RUTLEDGE, ECENIA, PURNELL & HOFFMAN

PROFESSIONAL ASSOCIATION
ATTORNEYS AND COUNSELORS AT LAW

STEPHEN A. ECENIA
JOHN R. ELLIS
KENNETH A. HOFFMAN
THOMAS W. KONRAD
MICHAEL G. MAIDA
J. STEPHEN MENTON
R. DAVID PRESCOTT
HAROLD F. X. PURNELL
GARY R. RUTLEDGE

POST OFFICE BOX 551, 32302-0551 215 SOUTH MONROE STREET, SUITE 420 TALLAHASSEE, FLORIDA 32301-134

> TELEPHONE (850) 681-6788 TELECOPIER (850) 681-6515

February 1, 2000

OF COUNSEL: CHARLES F. DUDLEY

GOYFFINMENTALICONSULTANTS:
PANGICK R. MATOY
ANY J. YOUNG
P. H. J. P. J. P. S. O. S.

Ms. Blanca S. Bayo, Director Division of Records and Reporting Florida Public Service Commission 2540 Shumard Oak Boulevard Betty Easley Conference Center, Room 110

Tallahassee, Florida 32399-0850

000120 -TI

HAND DELIVERY

Re: Application of Siesta Telecom, Inc. for Interexchange Certificate

Dear Ms. Bayo:

Enclosed for filing are the original and six copies of Siesta Telecom, Inc.'s application for an original certificate to provide interexchange telecommunications service, together with a check in the amount of \$250.00 for the application fee.

Please date stamp and return the enclosed copy of this letter and extra copy of the application, for our files.

Thank you for your assistance with this filing.

Sincerely,

John R. Ellis

JRE/rl

Enclosures

Siesta.tele

Check received with filing and forwarded to Fiscal for deposit. Fiscal to ferward a copy of check to RAR with preef of deposit.

Initials of person who forwarded check:

12.5.

DOCUMENT NUMBER-DATE

01378 FEB-18

FPSC-RECORDS/REPORTING

** FLORIDA PUBLIC SERVICE COMMISSION **

DIVISION OF TELECOMMUNICATIONS BUREAU OF CERTIFICATION AND SERVICE EVALUATION

Application Form for Authority to Provide Interexchange Telecommunications Service Between Points Within the State of Florida



Instructions

- This form is used as an application for an original certificate and for approval of assignment or transfer of an existing certificate. In the case of an assignment or transfer, the information provided shall be for the assignee or transferee (See Appendix A).
- Print or Type all responses to each item requested in the application and appendices. If an item is not applicable, please explain why.
- ♦ Use a separate sheet for each answer which will not fit the allotted space.
- Once completed, submit the original and six (6) copies of this form along with a non-refundable application fee of \$250,00 to:

Florida Public Service Commission Division of Records and Reporting 2540 Shumard Oak Bivd. Taliahassee, Florida 32399-0850 (850) 413-6770

Note: No filing fee is required for an assignment or transfer of an existing certificate to another certificated company.

• If you have questions about completing the form, contact:

Florida Public Service Commission
Division of Telecommunications
Bureau of Certification and Service Evaluation
2540 Shumard Oak Bivd.
Tallahassee, Florida 32399-0850
(850) 413-6600

FORM PSC/CMU 31 (12/96)
Required by Commission Rule Nos. 25.24-470, 25-24.471, and 25-24.473, 25-24.480(2). Page 1 of 16

DOCUMENT NUMBER-DATE
01378 FEB-18

	ľ	li	S	is	a	n application for √ (check one):
(V	/))		C	Original certificate (new company).
())		E	Approval of transfer of existing certificate: Example, a certificated company purchases an existing certificate company and desires to retain the authority of both certificates.
())		Ē	Approval of assignment of existing certificate: Example, a non-certificated company purchases an existing company and desires to retain the certificate of authority rather than apply for a new certificate.
{))		Ē	Approval of transfer of control: Example, a company purchases 51% of a certificated company. The Commission must approve the new controlling entity.
N	٧٤					
		3ľ	M)	0	of	f company:
-			m	<u>S</u>	un	esta Telecom, Inc. nder which applicant will do business (fictitious name, etc.):
-		ar	m <	<u>S</u>	un le	nder which applicant will do business (fictitious name, etc.): ESTA TELECOM, Inc. mailing address (including street name & number, post office both
-		ar	m <		un i e	esta Telecom, Inc. Inder which applicant will do business (fictitious name, etc.): Esta Telecom, Inc.
-		ar	m <		un zip	nder which applicant will do business (fictitious name, etc.): ESTA TELECOM, Inc. mailing address (including street name & number, post office be code): 951 CATTLERIAGE BLVA
-		ar	m <	<u>S</u>	un le	nder which applicant will do business (fictitious name, etc.): ESTA TELECOM, Inc. mailing address (including street name & number, post office both
-		ar	m <		un zip	nder which applicant will do business (fictitious name, etc.): ESTA TELECOM, Inc. mailing address (including street name & number, post office books):
- - - -	Na Official	ar ffi	m <i< td=""><td></td><td>un zip</td><td>esta Telecom, Inc. Inder which applicant will do business (fictitious name, etc.): Esta Telecom, Inc. mailing address (including street name & number, post office be code): 951 Cattlerible Blvb wite 100</td></i<>		un zip	esta Telecom, Inc. Inder which applicant will do business (fictitious name, etc.): Esta Telecom, Inc. mailing address (including street name & number, post office be code): 951 Cattlerible Blvb wite 100
- - - -	Na Official	ar ffi	ic te		un sie	nder which applicant will do business (fictitious name, etc.): ESTA TELECOM, Inc. mailing address (including street name & number, post office be code): 951 CATTLERIAGE BLVA wite 100 ARASOTA, FL 34232

6.	Select	type of business your company will be conducting √(check all that apply):
	(V)	Facilities-based carrier - company owns and operates or plans to own and operate telecommunications switches and transmission facilities in Florida.
	()	Operator Service Provider - company provides or plans to provide alternative operator services for IXCs; or toll operator services to call aggregator locations; or clearinghouse services to bill such calls.
	(V)	Reseller - company has or plans to have one or more switches but primarily leases the transmission facilities of other carriers. Bills its own customer base for services used.
	(N	Switchless Rebiller - company has no switch or transmission facilities but may have a billing computer. Aggregates traffic to obtain bulk discounts from underlying carrier. Rebills end users at a rate above its discount but generally below the rate end users would pay for unaggregated traffic.
	()	Multi-Location Discount Aggregator - company contracts with unaffiliated entities to obtain bulk/volume discounts under multi-location discount plans from certain underlying carriers, then offers resold service by enrolling unaffiliated customers.
	15	Prepaid Debit Card Provider - any person or entity that purchases 800 access from an underlying carrier or unaffiliated entity for use with prepaid debit card service and/or encodes the cards with personal identification numbers.
7.	Struct	ure of organization;
	() Individual) Foreign Corporation) General Partnership) Other
8.	lf indi	<u>vidual.</u> provide:

Name:	Not Applicable
Title:	
Address:	
City/State/2	Zip:
Telephone	No.: Fax No.:
Internet E-R	Mail Address:
Internet We	ebsite Address:
If incorpora	ated in Florida, provide proof of authority to operate in Florida:
(a)	The Florida Secretary of State Corporate Registration number EIN= 65-0797 444 / P970000 93960
if foreign c	orporation, provide proof of authority to operate in Florida:
(a)	The Florida Secretary of State Corporate Registration number
	ittious name-d/b/a, provide proof of compliance with fictitious name apter 865.09, FS) to operate in Florida:
(a) number:	The Florida Secretary of State fictitious name registration
If a limited Florida:	liability partnership, provide proof of registration to operate in
(a) The	Florida Secretary of State registration number: Not Applicable
	ship, provide name, title and address of all partners and a copy of ship agreement.
Name:	Not Applicable
Title:	
Address:	

	City/State/Zip:
	Telephone No.: Fax No.:
	Internet E-Mail Address:
	Internet Website Address:
4.	If a foreign limited partnership, provide proof of compliance with the foreign limited partnership statute (Chapter 620.169, FS), if applicable.
	(a) The Florida registration number: Not Applicable Provide F.E.I. Number (if applicable): Not Applicable
5 .	Provide F.E.I. Number (if applicable): Not Applicable
6.	Provide the following (if applicable):
	(a) Will the name of your company appear on the bill for your services? (') Yes () No
	(b) If not, who will bill for your services?
	Name: Not Applicable
	Title:
	Address:
	City/State/Zip:
	Telephone No.: Fax No.:
	(c) How is this information provided?
7.	Who will receive the bills for your service?
	() Residential Customers () PATs providers () PATs station end-users () Hotels & motels () Hotel & motel guests

FORM PSC/CMU 31 (12/96)
Required by Commission Rule Nos. 25.24-470, 25-24.471, and 25-24.473, 25-24.480(2). Page 5 of 16

(V Universities) Other: (specify)) Universities dormitory residents
Who will serve	as liaison to the Commis	sion with regard to the following?
(a) The ap	olication:	
Name: Rich	ard T. Seal	
Title: _ Che	f Financial Offe	ce C
Address: Sq	SI Cattleridge Blue	±100
City/State/Zip:	Sarasotu, FL	34234
Telephone No.	: 941-342-1712	Fax No.: 941-342-8210
Internet E-Mail	Address: nckseal	2 siesta teleconi. com
Internet Websi	te Address: <u>യയയ. ട</u>	vertatelicom, com
		ngoing operations of the company:
Name: Ric	hard T. Seal	
Title: Ch	nef Financial Of	ficer
Address: 5	951 Cattleridge BI	và., #100
	Sarasota, FL	
Telephone No.	941-342-1712	Fax No.: 941-341-8270
Internet E-Mail	Address: Vickseal	e siesta telecom. com
	te Address: <u>ഡഡം</u> ട	4
	ints/Inquiries from custor	
Name: Do	NNA CAMOBELL	
	TOMER SERVICE	Manager

Addr	** 5951 CATTLERIDUE BLUD SUITE 100
City/	State/Zip: SARASOTA FL 34232
Tele	phone No.: 941-342-1712 Fax No.: 941-342-9654
inten	net E-Mail Address: down & SiESTATELECOM. COM
inter	net Website Address: WWW. siestate Lecom. com
List t	he states in which the applicant:
(a)	has operated as an interexchange telecommunications company.
	- NONE-
(p)	has applications pending to be certificated as an interexchange
	telecommunications company. - NoNE
	14016
(c)	is certificated to operate as an interexchange telecommunications company.
	- NONE-
(d)	has been denied authority to operate as an interexchange telecommunications company and the circumstances involved.
	- NONE-
(e)	has had regulatory penalties imposed for violations of telecommunications statutes and the circumstances involved.

	-NONE-	
	(f) has been involved in civil court proceedings with an interexchange carrier, local exchange company or other telecommunications entity, ar the circumstances involved. See A Hachment A	_ nd
20.	Indicate if any of the officers, directors, or any of the ten largest stockholders have previously been: (a) adjudged bankrupt, mentally incompetent, or found guilty of any felony or of any crime, or whether such actions may result from pending proceedings. If so please explain.	
	(b) an officer, director, partner or stockholder in any other Florida certificated telephone company. If yes, give name of company and relationship. If no long associated with company, give reason why not. - None -	_ _ er
21.	The applicant will provide the following interexchange carrier services √ (check all that apply): a MTS with distance sensitive per minute rates	

	Method of access is FGA
	Method of access is FGB
	Method of access is FGD
	Method of access is 800
b	MTS with route specific rates per minute
	Method of access is FGA
	Method of access is FGB
	Method of access is FGD
	Method of access is 800
C	MTS with statewide flat rates per minute (i.e. not distance sensitive)
	Method of access is FGA
	Method of access is FGB
	Method of access is FGD
	Method of access is 800
d	MTS for pay telephone service providers
6	Biock-of-time cailing plan (Reach Out Florida, Ring America, etc.).
f	800 service (toll free)
g	WATS type service (bulk or volume discount)
	Method of access is via dedicated facilities Method of access is via switched facilities
h	Private line services (Channel Services) (For ex. 1.544 mbs., DS-3, etc.)
l	Travel service
	Method of access is 950 Method of access is 800
j	_ 900 service
k	_ Operator services

FORM PSC/CMU 31 (12/96)
Required by Commission Rule Nos. 25.24-470, 25-24.471, and 25-24.473, 25-24.480(2). Page 9 of 16

		Available to presubscribed customers Available to non presubscribed customers (for example, to patrons of hotels, students in universities, patients in hospitals). Available to inmates
	I.	Services included are:
		Station assistancePerson-to-person assistanceDirectory assistanceOperator verify and interruptConference calling
22.		nit the proposed tariff under which the company plans to begin operation. the format required by Commission Rule 25-24.485 (example enclosed).
23 .	Subn	nit the following:
	A.	Financial capability.
	the	e application should contain the applicant's audited financial statements for most recent 3 years. If the applicant does not have audited financial stated.
	exe	e unaudited financial statements should be signed by the applicant's chief ecutive officer and chief financial officer affirming that the financial tements are true and correct and should include:
	1.	the balance sheet;
	2.	income statement; and A Hachment B
	3.	statement of retained earnings.

NOTE: This documentation may include, but is not limited to, financial statements, a projected profit and loss statement, credit references, credit bureau reports, and descriptions of business relationships with financial institutions.

Further, the following (which includes supporting documentation) should be provided:

- 1. A written explanation that the applicant has sufficient financial capability to provide the requested service in the geographic area proposed to be served. Attachment
- 2. A written explanation that the applicant has sufficient financial capability to maintain the requested service. A House with D
- 3. A written explanation that the applicant has sufficient financial capability to meet its lease or ownership obligations. A Hockment E
- B. Managerial capability; give resumes of employees/officers of the company that would indicate sufficient managerial experiences of each.

Attachment F

C. Technical capability; give resumes of employees/officers of the company that would indicate sufficient technical experiences or indicate what company has been contracted to conduct technical maintenance.

Artach ment F

** APPLICANT ACKNOWLEDGMENT STATEMENT **

- 1. REGULATORY ASSESSMENT FEE: I understand that all telephone companies must pay a regulatory assessment fee in the amount of .15 of one percent of its gross operating revenue derived from intrastate business. Regardless of the gross operating revenue of a company, a minimum annual assessment fee of \$50 is required.
- GROSS RECEIPTS TAX: I understand that all telephone companies must pay a
 gross receipts tax of two and one-half percent on all intra and interstate business.
- 3. SALES TAX: I understand that a seven percent sales tax must be paid on intra and interstate revenues.
- 4. APPLICATION FEE: I understand that a non-refundable application fee of \$250.00 must be submitted with the application.

UTILITY OFFICIAL:	
Richard T. Seal	12/16/99
Signature	Date
Injet timencial Officer	941-342-1712
Title	Telephone No.
Address: 5951 Cattleridge Blvd.	941-342-8270
Suk 100	Fax No.
Sargsota, 7L 34234	

- ATTACHMENTS:
- A CERTIFICATE SALE, TRANSFER, OR ASSIGNMENT STATEMENT
- B CUSTOMER DEPOSITS AND ADVANCE PAYMENTS
- C CURRENT FLORIDA INTRASTATE NETWORK
- D AFFIDAVIT

** APPENDIX A **

CERTIFICATE TRANSFER, OR ASSIGNMENT STATEMENT

I, (Name) - NOT A	pplicable -
(Title)	of
(Name of Company)	
and current holder of Florida Public S	Service Commission Certificate Number
#, have	e reviewed this application and join in the
() transfer	
() assignment	
of the above-mentioned certificate.	•
UTILITY OFFICIAL:	
Signature	Date
7111	
Title	Telephone No.
Address:	Fax No.
	rax NV.

** APPENDIX B **

CUSTOMER DEPOSITS AND ADVANCE PAYMENTS

A statement of how the Commission can be assured of the security of the customer's deposits and advance payments may be provided in one of the following ways (applicant, please √ check one):

(~	()	The applicant will not collect deposits nor will it collect payments for service more than one month in advance.
()	The applicant intends to collect deposits and/or advance payments for more than one month's service and will file and maintain a surety bond with the Commission in an amount equal to the current balance of deposits and advance payments in excess of one month. (The bond must accompany the application.)

Kil J. Seal	12/16/99
Signature	Date '
Chief Financial Officer	941-342-1712
Title	Telephone No.
Address: 5951 Cattleriage Blvd.	941-342-8270
Sink 100	Fax No.
Sarasota, 7L 34234	

CURRENT FLORIDA INTRASTATE SERVICES

Applicant has (in Florida.) or has not (\checkmark) previously p	provided intrastate telecommunications
If the answer is	has, fully describe the following:	
a)		d and when did these services begin?
	- NOT Applicable -	-
b)	If the services are not currently of	fered, when were they discontinued?
	~	
UTILITY OFF	FICIAL:	12/16/99
Signature		Date
Chief	Financial Officer	<u>941-342-1712</u> Telephone No.
Title		Telephone No.
Address:	isi l'atteriège Blut.	941-342-8270
	inte 100	Fax No.
	Sarasota, 7L 34234	

FORM PSC/CMU 31 (12/96)
Required by Commission Rule Nos. 25.24-470,
25-24.471, and 25-24.473, 25-24.480(2). Page 15 of 16

AFFIDAVIT

By my signature below, I, the undersigned officer, attest to the accuracy of the information contained in this application and attached documents and that the applicant has the technical expertise, managerial ability, and financial capability to provide alternative local exchange company service in the State of Florida. I have read the foregoing and declare that, to the best of my knowledge and belief, the information is true and correct. I attest that I have the authority to sign on behalf of my company and agree to comply, now and in the future, with all applicable Commission rules and orders.

Further, I am aware that, pursuant to Chapter 837.06, Florida Statutes, "Whoever knowingly makes a false statement in writing with the intent to mislead a public servant in the performance of his official duty shall be guilty of a misdemeanor of the second degree, punishable as provided in s. 775.082 and s. 775.083."

UTILITY OFFICIAL:	, :
Relati Scal	12/16/99
Signature	Date
Chief Financial Officer	941-342-1712
Title	Telephone No.
Address: 5751 Cattleridge Blvd.	941-342-8270
Sut 100	Fax No.
Sarasota, 7L 34234	


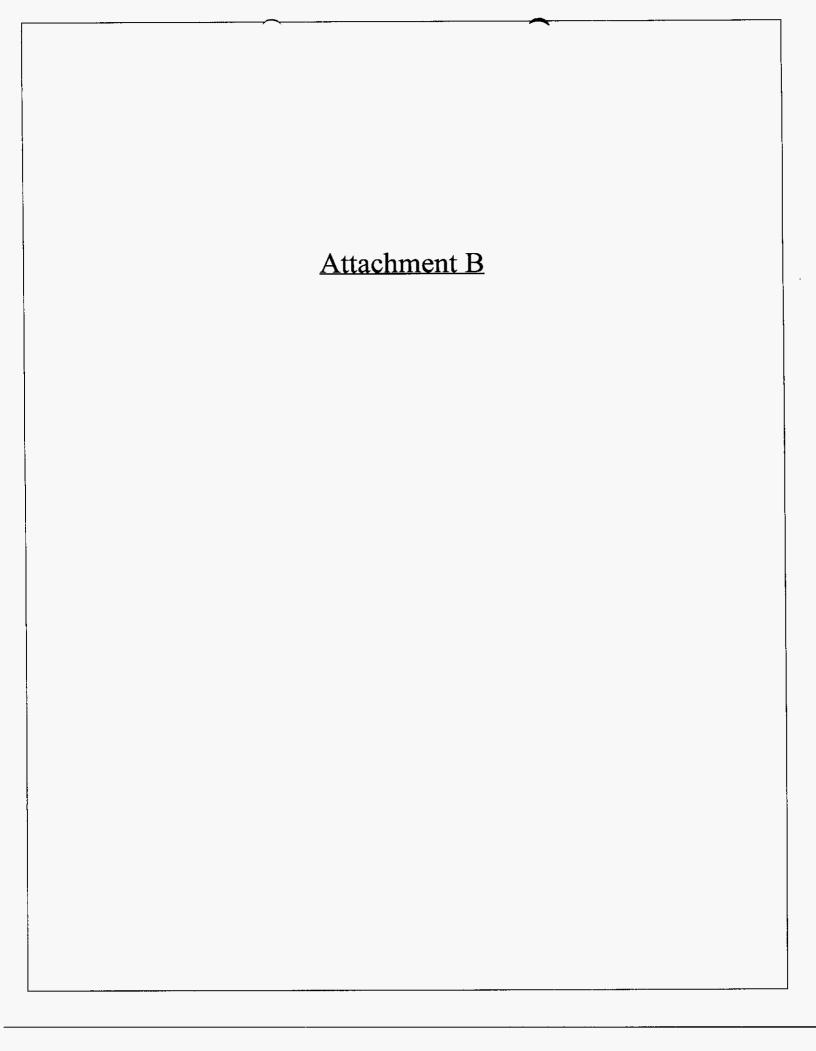


Exhibit 19 F

GPI provided network services to Siesta Telecom, Inc. from November '97 to June '98. All network billings from GPI to Siesta Telecom were paid in full per the credit terms extended to Siesta Telecom. GPI failed to pay its total network service bills to Worldcom. Worldcom discontinued all network services to GPI and filed suit against GPI for unpaid bills. GPI filed bankruptcy and Worldcom sued Siesta Telecom, Inc. for all monies due. Siesta Telecom maintains that no relationship between itself and Worldcom ever existed. Further, the monies due GPI were paid and the suit brought by Worldcom is malicious and without merit. Siesta Telecom is defending itself vigorously and expects to prevail in this matter.



SIESTA TELECOM, INC Income Statement For the Twelve Months Ending December 31, 1998

Davanuag	Current Month		Year to Date	
Revenues CARD SALES	3,420,776.01	99.98	27,062,496.49	99.88
Brokerage Fees Earned	0.00	0.00	0.00	0.00
Interest Income	573.69	0.00	25,534.31	0.00
Other Income	0.00	0.02	0.00	0.00
Finance Charge Income	0.00	0.00	25.00	0.00
Shipping Charges Reimbursed	0.00	0.00	5,216.65	0.02
Refunds	0.00	0.00	1,255.24	0.02
Fee Discounts	0.00	0.00	0.00	0.00
Total Revenues	3,421,349.70	100.00	27,094,527.69	100.00
Cost of Sales				
Cost of Sales	285,109.15	8.33	444,453.00	1.64
Cost of Sales- Salaries and Wa	0.00	0.00	0.00	0.00
network usage expense	2,634,519.55	77.00	23,145,691.28	85.43
Total Cost of Sales	2,919,628.70	85.34	23,590,144.28	87.07
Gross Profit	501,721.00	14.66	3,504,383.41	12.93
Expenses				
Advertising Expense	2,305.00	0.07	44,885.35	0.17
Amortization Expense	0.00	0.00	0.00	0.00
Auto Expenses	5,165.50	0.15	35,277.93	0.13
Bad Debt Expense	19,220.00	0.56	20,096.00	0.07
Bank Charges	177.90	0.01	8,150.74	0.03
Cash Over and Short	0.00	0.00	0.00	0.00
Charitable Contributions Exp	200.00	0.01	20,956.00	0.08
Commissions and Fees Exp	3,000.00	0.09	21,520.00	0.08
Depreciation Expense	0.00	0.00	0.00	0.00
Dues and Subscriptions Exp	0.00	0.00	1,687.45	0.01
Employee Benefit Programs Exp	0.00	0.00	20,654.17	0.08
Freight Expense	12,083.19	0.35	132,158.60	0.49
Gifts Expense	0.00	0.00	4,236.05	0.02
Income Tax Expense	0.00	0.00	0.00	0.00
Insurance Expense	2,944.46	0.09	37,966.48	0.14
Interest Expense	0.00	0.00 0.00	0.00	0.00 0.01
Laundry and Cleaning Exp Legal and Professional Expense	153.01 1,322.82	0.00	1,662.75 72,176.91	0.01
Licenses Expense	0.00	0.04	0.00	0.00
Loss on NSF Checks	0.00	0.00	19,220.00	0.07
Maintenance Expense	0.00	0.00	725.87	0.00
Meals and Entertainment Exp	4,466.25	0.13	47,557.64	0.18
Office Expense	0.00	0.00	6,255.02	0.02
Other Taxes	0.00	0.00	67.50	0.00
Payroll Tax Expense	<57.75>	0.00	45,152.37	0.17
Penalties and Fines Exp	0.00	0.00	0.00	0.00
Pension/Profit-Sharing Plan Ex	0.00	0.00	0.00	0.00
Postage Expense	0.00	0.00	709.93	0.00
Rent or Lease Expense	15,171.39	0.44	49,670.71	0.18
Repairs Expense	260.00	0.01	493.15	0.00
Salaries Expense	261,471.58	7.64	1,188,367.13	4.39
Supplies Expense	498.66	0.01	13,360.53	0.05
Telephone Expense	22,915.12	0.67	120,675.95	0.45
Travel Expense	5,817.45	0.17	29,436.60	0.11
Utilities Expense	507.07	0.01	5,240.10	0.02

For Management Purposes Only

SIESTA TELECOM, INC Income Statement For the Twelve Months Ending December 31, 1998

		Current Month		Year to Date	
Wages Expense		0.00	0.00	453.60	0.00
Other Expense		0.00	0.00	61.40	0.00
Purchase Disc- Expense Items		0.00	0.00	0.00	0.00
Gain/Loss on Sale of Assets		0.00	0.00	0.00	0.00
Total Expenses	_	357,621.65	10.45	1,948,875.93	7.19
Net Income	\$_	144,099.35	4.21	\$ 1,555,507.48	5.74
	_				

SIESTA TELECOM, INC Balance Sheet December 31, 1998

ASSETS

Current Assets Petty Cash Regular Checking Account Accounts Receivable Inventory Employee Advances Other Current Assets Total Current Assets	\$	510.22 804,934.12 764,377.85 75,921.86 59.90 13,792.50		1,659,596.45
Property and Equipment Furniture and Fixtures Equipment Automobiles Leasehold Improvements Building Improvements		12,211.76 74,117.53 27,068.76 1,504.44 143.92		
Total Property and Equipment		•		115,046.41
Other Assets Organization Costs		1,575.35		
Total Other Assets		•	_	1,575.35
Total Assets			\$ =	1,776,218.21
		LIABILITIES	AND	CAPITAL
Current Liabilities Accounts Payable Cafeteria Plan Federal Payroll Taxes Payable FUTA Tax Payable	\$	750,000.00 2,587.25 68,824.52 <901.04>	AND	CAPITAL
Accounts Payable Cafeteria Plan Federal Payroll Taxes Payable	\$	750,000.00 2,587.25 68,824.52	AND	820,510.73
Accounts Payable Cafeteria Plan Federal Payroll Taxes Payable FUTA Tax Payable	\$	750,000.00 2,587.25 68,824.52	AND	
Accounts Payable Cafeteria Plan Federal Payroll Taxes Payable FUTA Tax Payable Total Current Liabilities	\$ 	750,000.00 2,587.25 68,824.52	AND	
Accounts Payable Cafeteria Plan Federal Payroll Taxes Payable FUTA Tax Payable Total Current Liabilities Long-Term Liabilities	\$	750,000.00 2,587.25 68,824.52	AND	820,510.73
Accounts Payable Cafeteria Plan Federal Payroll Taxes Payable FUTA Tax Payable Total Current Liabilities Long-Term Liabilities Total Long-Term Liabilities Capital Common Stock Paid-in Capital Dividends Paid Net Income	\$	750,000.00 2,587.25 68,824.52	_	820,510.73 0.00 820,510.73
Accounts Payable Cafeteria Plan Federal Payroll Taxes Payable FUTA Tax Payable Total Current Liabilities Long-Term Liabilities Total Long-Term Liabilities Capital Common Stock Paid-in Capital Dividends Paid	\$	750,000.00 2,587.25 68,824.52 <901.04> 100.00 100,100.00 <700,000.00>	_	820,510.73 0.00

Unaudited - For Management Purposes Only




Exhibit 23-A

1. A written explanation that the applicant has sufficient financial capablity to provide the requested service in the geographic area proposed to be served.

Siesta Telecom, Inc. is headquartered in Sarasota, Florida with sales offices in Dallas, Texas and Lansing, Michigan. Almost all (90%) operations (sales, marketing, accounting, customer service, etc.) takes place in Sarasota. Siesta Telecom employs approximately one hundred and six (106) individuals eight five (85) of which are direct and twenty one (21) are fulltime temporaries trough TRC Temporaries Inc. Siesta Telecom has met all financial responsibilities to the government, its employees, venders and customers. Siesta Telecom's financial capability to provide services to our customer base has been and is strong.




Exhibit 23-A

2. A written explanation that the applicant has sufficient financial capability to maintain the requested service.

Siesta Telecom, Inc. acquires network services from multiple providers throughout the United States. The inbound and outbound costs are negotiated and the services Siesta provides are priced such that cash flow and profitability are sufficient to meet Board expectations.

Additionally, Siesta Telecom maintains \$100,000-\$500,000 in certificates of deposit to meet any short-term requirements. Siesta Telecom is seeking to establish a line of credit of \$500,000-\$1,000,000 that can be used in the event extraordinary circumstances arise. The placement of a line of credit is a precautionary strategy to insure operational continuity. The need for a credit line has here to fore neither been required nor is it anticipated in any plans or projections.

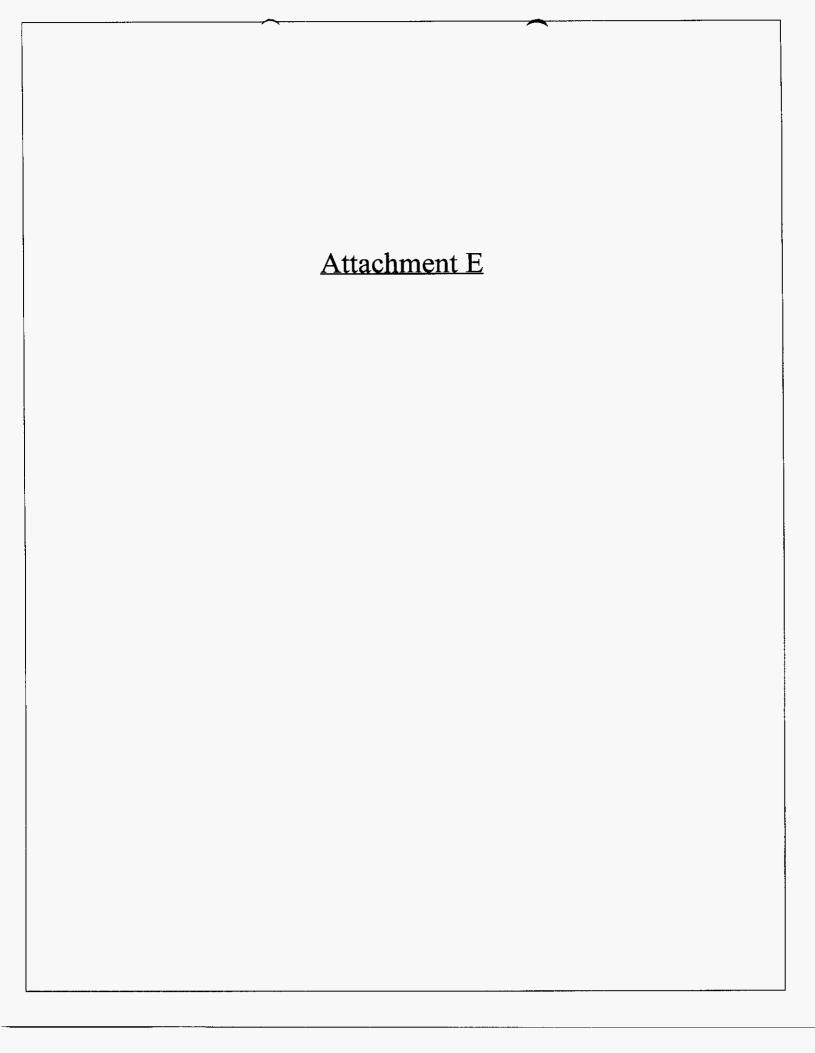



Exhibit 23-A

3. A written explanation that the applicant has sufficient financial capability to meet its lease or ownership obligations.

Currently, Siesta Telecom, Inc. aggregates and resells domestic and international long distance in the prepaid phone card industry. Siesta Telecom does not own or lease any equipment for this purpose. As Siesta Telecom's strategy includes facilities based services long-term leases will be arranged with venders.



Siesta Management

B. Stephen May President/CEO

Lloyd E. Slater (Peter) Chief Operating Officer

Richard T. Seal Chief Financial Officer

David Estep Vice President Sales/Marketing

William A. Shepherd Executive Vice President – Business Development

B. Stephen May

President and Chief Executive Officer

Mr. May is a long-standing telecommunications executive with more than 26 years experience in the long distance telephone business. He has held senior management positions in several large corporations, including MCI, where he served 12 years as Vice-President of Sales and Customer Service.

Mr. May was responsible for the start-up and growth of CTEC Corporation, a \$350 million dollar long distance company, where he served three years as the company's President and General Manager.

Mr. May has extensive experience in other telecommunications areas, including domestic and international wholesale carrier services and telemarketing strategies. Mr. May presently serves as President and CEO of Siesta Telecom, Inc.

Lloyd E. Slater

Chief Operating Officer

Mr. Slater is 54 years old and has been in the retail and distribution business for 28 years. At present, he is Chief Operating Officer for Siesta Telecom, Inc. He was General Manager for a division of Barnes and Noble Bookstores and later became President for Barnes and Noble Retail Bookstores. He has held several General Manager and Vice President positions for Brentano's and Hickory Farms where he was responsible for distribution, purchasing and the development of expansion locations. Mr. Slater held the position of Operations Manager for ST Long Distance, where he was responsible for the turn up of the prepaid card business.

Richard T. Seal

Chief Financial Officer

Mr. Seal is an industry veteran with experience in various telecommunications areas. He has extensive experience in operations management and financial controls. Mr. Seal was effective in the establishment and construction of unique telecommunications cost analysis proformas.

He was responsible for the development of operational strategies that created methods of cost reduction and improved cash flow. Mr. Seal served for three years as Chief Financial Officer of North American Telecommunications Corporation, a wholesale domestic and international carrier's carrier. Additionally, he served as Executive Vice-President of Finance for Continental Communications Corporation, a post he held for four years.

David M. Estep

Vice-President, Sales & Marketing

Mr. Estep is 51 years old with over 23 years experience in the telecommunications industry. He has served successfully in a number of strategic management roles within Sales, Marketing, Training and Sales Operations. He is currently responsible for leadership of the entire sales and marketing program at Siesta Telecom, Inc.

Mr. Estep has greatly improved the programs at several major corporations. This includes the complete reengineering of National accounts training and development at MCI Corporation, field sales operations design at WorldCom, Inc. and development of the new Bell South Advanced Systems division in Florida.

Mr. Estep is a recognized industry leader in the telecommunications business.

William A. Shepherd

Executive Vice-President, Business Development

Mr. Shepherd is a telecom industry veteran who began his telecommunications career in early 1980 as the long distance telephone business was undergoing deregulation.

He has extensive experience in domestic and international wholesale carrier services, high speed data services and retail long distance strategies.

Mr. Shepherd has held various senior management positions, specifically in the areas of the sales and marketing, business development and new product development. Additionally, Mr. Shepherd has industry experience working with foreign government telephone companies (PTT's).

He was instrumental in the growth and development of such companies as Allnet Communications, Telecom USA, North American Telecommunications.

Edward A. Guy

Vice-President, Operations

Mr. Guy holds the position of Vice-President of Operations for Siesta Telecom, Inc. Mr. Guy is responsible for all aspects of the Siesta Telecom switching systems, software and management information systems, and network configurations.

Mr. Guy has been in the computer industry for the past 9 years. At OSW, Inc., he built and maintained Tele-Radiology systems that allowed doctors and hospitals to share images from X-ray, CT, MRI, and Ultra-sound systems.

In 1995, Mr. Guy was a partner in a computer networking company and was directly responsible for all aspects of systems integration, from hardware build out to software instillation, upkeep and maintenance.

In January 1999, Mr. Guy joined Siesta Telecom, a former networking client, as Director of Information Services, and presently holds the position of Vice-President of Operations.

Kevin Gunderson

General Manager/Switch Technologies

Mr. Gunderson has and extensive background in telecommunications switching and network facilities.

Prior to joining Siesta Telecom, Inc., Mr. Gunderson performed specific network functions for Peoples Telephone Company/Ascom Communications. Additionally, Mr. Gunderson was MIS Manager for Custom Teleconnect, Inc. where his knowledge of Information Systems supported the companies' rapid growth.

As General Manager, Mr. Gunderson is responsible for all Siesta Telecom's switching equipment as well as managing the MIS and Operations for the Boca Raton office. He oversees all network engineering, DS3 and TI ordering and installation.

Scott Truong

Switch Technician

Mr. Truong holds a Bachelor of Science in Electrical Engineering from Rochester Institute of Technology. He is responsible for the maintenance of all of Siesta's system equipment as well as managing all the call records, rate and bill all CDR records.

As an engineering assistant at Digital Facility, Mr. Truong was responsible for troubleshooting communication circuit boards as well as redrawing schematics.

Prior to joining Siesta Telecom, Inc., Mr. Truong managed the use of 11000 payphones and has assisted technicians in troubleshooting problems while he was employed with Ascom Communications as the Director of Technical Support.

Siesta Telecom, Inc. Rate Table # 51 - LA VERDAD

Rate Ta	Rate Table # 51 -			
Country	Country Code	Minute 1st	Minute Addtn'l	
ALASKA INBOUND		0.220	0.220	
HAWAII INBOUND		0.220	0.220	
PUERTO RICO INBOUND		0.290	0.290	
US VIRGIN ISLANDS INBOUND		0.290	0.290	
CANADA INBOUND		0.470	0.470	
GUAM INBOUND	1	;		
	1+671	0.150	0.150	
US Continental		0.120	0.120	
Alaska		0.232	0.232	
Hawaii		0.232	0.23	
Puerto Rico		0.263	0.263	
US Virgin Islands		0.277	0.277	
CANADA	1+	0.181	0.18	
CANADA-Montreal	1+514	0.163	0.163	
CANADA-Toronto	1+416	0.163	0.163	
AFGHANISTAN	93	1.428	1.42	
ALBANIA	355	0.588	0.58	
ALGERIA	213	0.666	0.66	
AMERICAN SAMOA	684	0.625	0.62	
ANDORA	376	0.623		
			0.454	
ANGOLA	244	0.714	0.71	
ANGUILLA	1+264	0.833	0.83	
Antarctica (Casey Base)	672	0.555	0.55	
Antarctica (Scott Base)	672	0.555	0.55	
ANTIGUA & BARBUD	1+268	0.833	0.833	
ARGENTINA	54	0.769	0.769	
ARGENTINA-BA	541	0.476	0.476	
ARMENIA	374	1.111	1.11	
ARUBA	297	0.588	0.58	
ASCENSION ISLAND	247	1.111	1.11	
AUSTRALIA	61	0.188	0.18	
Australia Ext.	U 1	0.303	0.30	
AUSTRIA	43		0.30	
AUSTRIA-vienna		0.212		
	43-1	0.196	0.19	
AZERBAIJAN	994	0.769	0.76	
BAHAMAS	1+242	0.370	0.370	
BAHRAIN	973	1.111	1.11	
BANGLADESH	880	1.428	1.42	
BARBADOS	1+246	0.909	0.90	
BELARUS	375	0.666	0.66	
BELGIUM	32	0.217	0.21	
BELIZE	501	1.000	1.000	
BENIN	229	0.909	0.90	
BERMUDA	1+441	0.400	0.40	
BHUTAN	975	0.833	0.83	
BOLIVIA		-		
	591	1.000	1.000	
BOSNIA-HERZEGOVI	387	0.588	0.58	
BOTSWANA	267	0.666	0.66	
BRAZIL	55	0.588	0.58	
BRAZIL-Rio	55-210/21	0.454	0.45	
BRAZIL-Sao Palo	55-11	0.344	0.34	
BRITISH VIRGIN ISLES	1809/1284	0.588	0.58	
BRUNEI	673	0.666	0.666	

Siesta Telecom, Inc.

Rate Table # 51

	Country	Minute	Minute
Country	Code	1st	Addtn'l
BULGARIA	359	0.555	0.555
BURKINA FASO	226	1.000	1.000
BURUNDI	257	1.000	1.000
CAMBODIA	855	1.428	1.428
CAMEROON	237	1.250	1.250
CANARY ISLANDS	342	0.384	0.384
CAPE VERDE ISLAN	238	1.000	1.000
CAYMAN ISLANDS	1345	0.555	0.555
CENTRAL AFRICAN	236	1.666	1.666
CHAD	235	2.000	2.000
CHILE	56	0.357	0.357
CHINA(PEOPLE)	86	0.769	0.769
CHRISTMAS & COCOS	6724	0.555	0.555
COLOMBIA	57	0.625	0.625
COLOMBIA-Barranguilla	57-53	0.500	0.500
COLOMBIA-Bogota	57-1	0.330	0.277
COLOMBIA-Cali	57-2	0.344	0.344
COLOMBIA-Manizales	57-68/69	0.588	0.588
COLOMBIA-Medelin	57-4	0.357	0.357
COLOMBIA-Palmira	57-227	0.500	0.500
COLOMBIA-Pareira	57-63	0.476	0.476
COMOROS	269	1.111	1.111
CONGO	242	1.250	1.250
COOK ISLANDS	682	1.666	1.666
COSTA RICA	506	0.526	0.526
CROATIA	385	0.526	0.526
CUBA	53	0.909	0.909
CUBA-Guantanamo	53-9	0.833	0.833
CYPRUS	357	0.588	0.833
CZECH REPUBLIC	42	0.454	0.388
DENMARK	45	0.434	0.434
DIEGO GARCIA	246	1.250	
DJIBOUTI	253	1.428	1.250
DOMINICA			1.428
DOMINICAN REPUBLIC	1809/1767	0.909	0.909
ECUADOR	1+809	0.400	0.400
EGYPT	593	0.434	0.434
EL SALVADOR	20	1.111	1.111
EQUATORIAL GUINE	503	0.666	0.666
	240	1.428	1.428
ERITREA	291	1.666	1.666
ESTONIA ETHIODIA	372	0.500	0.500
ETHIOPIA EARDOE ISLANDS	251	1.250	1.250
FAEROE ISLANDS	298	0.500	0.500
FALKLAND ISLANDS	500	0.714	0.714
FIJI ISLANDS	679	1.250	1.250
FINLAND	358	0.227	0.227
FRANCE D.	33	0.200	0.200
FRANCE-Paris	33-1	0.200	0.200
FRENCH ANTILLES	596	0.714	0.714
FRENCH GUYANA	594	0.714	0.714
FRENCH POLYNESIA	689	1.000	1.000
GABON	241	1.111	1.111

Rate Table # 51

	Country	Minute	Minute
Country	Code	1st	Addtn'l
GAMBIA	220	0.909	0.909
GEORGIA	995	1.111	1.111
GERMANY	49	0.181	0.181
GERMANY-Berlin	49-30	0.175	0.175
GERMANY-Frankfurt	49-69	0.188	0.188
GHANA	233	0.769	0.769
GIBRALTER	350	0.625	0.625
GREECE	30	0.526	0.526
GREECE-Athens	30-1	0.500	0.500
GREENLAND	299	0.666	0.666
GRENADA & CARRIA	1809/1473	0.909	0.909
GUADELOUPE	590	0.714	0.714
GUAM	1+671	0.263	0.263
GUATEMALA	502	·	
GUINEA	224	0.476	0.476
GUINEA-BISSAU	245	0.909	0.909
GUYANA	~~~	1.428	1.428
	592	1.111	1.111
HAITI	509	0.909	0.909
HONDURAS	504	0.909	0.909
HONG KONG	852	0.294	0.294
HUNGARY	36	0.416	0.416
ICELAND	354	0.370	0.370
INDIA	91	1.250	1.250
INDIA-Bombay	91-22	1.000	1.000
INDIA-Madras	91-44	1.000	1.000
INDIA-New Delhi	91-11	1.000	1.000
INDONESIA	62	0.714	0.714
INDONESIA-Jakarta	62-21	0.526	0.526
IRAN	98	1.428	1.428
IRAQ	964	1.666	1.666
IRELAND	353	0.238	0.238
IRELAND-Dublin	353-1	0.243	0.243
ISRAEL	972	0.303	0.303
ISRAEL-Tel Aviv	972-3	0.303	0.303
ITALY	39	0.285	0.285
IVORY COAST	225	1.428	1.428
JAMAICA	1+876	0.909	0.909
JAPAN	81	0.238	0.238
JAPAN-Osaka	81-6	0.238	0.238
JAPAN-Tokyo	81-3	0.188	0.188
JORDAN	982	1.250	1.250
KAZAKHSTAN 7+310,312	7	1.000	1.000
KENYA	254	1.111	1.111
KIRIBATI	685	1.666	1.666
KOREA (SOUTH)	82-0,2,9	0.400	0.400
KOREA (SOUTH)Seoul	622	0.370	0.370
KOREA NORTH	650	1.250	1.250
KUWAIT	965	1.428	1.428
KYRGYSTAN 996 & 7+ all	996,7+	1.000	1.000
LAOS	856	1.428	1.428
LATVIA	371		
LEBANON		0.625	0.625
LEDATION	961	1.111	1.111

Siesta Telecom, Inc. Rate Table # 51

	Country	Minute	Minute
Country	Code	1st	Addtn'l
LESOTHO	266	0.714	0.714
LIBERIA	231	0.833	0.833
LIBYA	218	0.625	0.625
Liechtenstein	417-5	0.312	0.312
LITHUANIA	370	0.625	0.625
LUXEMBOURG	352	0.312	0.312
MACAO	853	0.666	0.666
MACEDONIA	389	0.666	0.666
MADAGASCAR	261	1.428	1.428
MALAWI	265	0.769	0.769
MALAYSIA	60	0.454	0.454
MALDIVES	960	1.250	1.250
MALI REPUBLIC	223	1.428	1.428
MALTA	356	0.434	0.434
MARIANA ISLANDS	1+670	0.588	0.588
MARISAT	17070	#DIV/0!	#DIV/0!
MARSHALL ISLAND	692		
MARTINIQUE		0.588	0.588
MAURITANIA	596	0.666	0.666
MAURITUS	222	1.000	1.000
MAYOTTE ISLANDS	230	1.250	1.250
	269-6	0.909	0.909
MEXICO Band 1	52	0.238	0.238
MEXICO Band 2	52	0.238	0.238
MEXICO Band 3	52	0.238	0.238
MEXICO Band 4	52	0.238	0.238
MEXICO Band 5	52	0.238	0.238
MEXICO Band 6	52	0.238	0.238
MEXICO Band 7	52	0.238	0.238
MEXICO Band 8	52	0.238	0.238
MEXICO CITY	525	0.238	0.238
MICRONESIA	691	1.250	1.250
MOLDOVA	373	0.833	0.833
MONACO	377	0.303	0.303
MONGOLIA	976	1.428	1.428
MONTSERRAT	1+664	1.111	1.111
MOROCCO	212	0.769	0.769
MOZAMBIQUE	258	0.833	0.833
MYANMAR (BURMA)	95	1.428	1.428
NAKHODA		1.666	1.666
NAMIBIA	264	0.666	0.666
NAURU	674	1.250	1.250
NEPAL	977	1.428	1.428
NETHERLANDS	31	0.188	0.188
NETHERLANDS ANTI	599	0.555	0.555
NEVIS ISLAND	1+869-469	0.769	0.769
NEW CALEDONIA	687	1.111	1.111
NEW ZEALAND	64	0.217	0.217
NICARAGUA	505	0.769	0.769
NIGER REPUBLIC	227	1.111	1.111
NIGERIA	234	1.250	1.250
NIUE ISLAND	683	1.666	1.666
NORFOLK ISLAND	003	0.666	0.666

Rate Table # 51

	Country	Minute	Minute
Country	Code	1st	Addtn'l
NORWAY & SVALBAR	47	0.200	0.200
OMAN	968	1.428	1.428
PAKISTAN	92	1.428	1.428
PAKISTAN-Islamabad	92	1.428	1.428
PAKISTAN-Karachi	92-21	1.250	1.250
PAKISTAN-Lahore	92-42	1.250	1.250
PALAU	680	1.428	1.428
PANAMA	507	0.833	0.833
PAPUA NEW GUNIEA	675	0.769	0.769
PARAGUAY	595	1.111	1.111
PERU	51	0.769	0.769
PERU-Lima	51-1	0.526	0.526
PHILIPPINES	63	0.580	0.580
PHILIPPINES-Manilla	63-2	0.550	0.550
POLAND	48	0.526	0.526
PORTUGAL	351	0.326	0.476
PORTUGAL-Lisbon	3511	0.434	0.476
PORTUGAL-Madeira	351(91)	0.434	0.434
QATAR	974	1.250	
REUNION ISLAND	262		1.250
ROMANIA		0.909	0.909
RUSSIA	40	0.714	0.714
RUSSIA-Moscow	7 7-095	0.714	0.714
RUSSIA-Woscow RUSSIA-St Petersburg	_1_	0.294	0.294
RWANDA	7-812	0.416	0.416
SAIPAN	250	1.250	1.250
SAKAHLIN	1670	0.555	0.555
SAN MARINO	270	2.500	2.500
SAO TOME	378	0.588	0.588
	239	1.666	1.666
SAUDIA ARABIA SENEGAL	966	1.250	1.250
SERBIA	221	1.666	1.666
	381	0.666	0.666
SEYCHELLES	248	1.428	1.428
SIERRA LEONE	232	1.428	1.428
SINGAPORE	65	0.416	0.416
SLOVAKIA	421	0.526	0.526
SLOVENIA	386	0.384	0.384
SOLOMON ISLANDS	677	1.250	1.250
Somalia	252	1.250	1.250
SOUTH AFRICA	27	0.666	0.666
SOUTH AFRICA-Johannesburg	27-11	0.476	0.476
SPAIN SPAIN A L. L	34	0.322	0.322
SPAIN-Madrid	34-1	0.357	0.357
SRI LANKA	94	1.428	1.428
ST HELENA	290	1.111	1.111
ST KITTS	1+869	0.769	0.769
ST LUCIA	1+758	1.000	1.000
ST VINCENT & GRENADINE	1809/1784	1.111	1.111
ST. PIERRE	508	0.526	0.526
SUDAN	249	0.769	0.769
SURINAME	597	1.666	1.666
SWAZILAND	268	0.500	0.500

Rate Table # 51

	Country	Minute	Minute
Country	Code	1st	Addtn'l
SWEDEN	46	0.169	0.169
SWITZERLAND	41	0.217	0.217
SYRIA	963	1.111	1.111
TAIWAN	886	0.434	0.434
TAIWAN-Taioei	886-2	0.294	0.294
TAJIKISTAN-7 &377	7	0.833	0.833
TANZANIA	255	0.909	0.909
THAILAND	66	0.769	0. <i>7</i> 69
THAILAND-Bangkok	66-2	0.714	0.714
TOGO	228	1.428	1.428
TONGA ISLANDS	676	1.666	1.666
TRINIDAD & TOBAGO	1+868	0.909	0.909
TUNISIA	216	0.714	0.714
TURKEY	90	0.625	0.625
TURKEY-Istanbul	90-212,216	0.625	0.625
TURKMENISTAN	993	1.000	1.000
TURKS & CAICOS I	1+649/1+469	0.833	0.833
TUVALU	688	1.428	1.428
UGANDA	256	0.714	0.714
UKRAINE	380	0.666	0.666
UNITED ARAB EMIR	971	0.909	0.909
UNITED KINGDOM	44	0.116	0.116
URUGUAY	598	1.000	1.000
UZBEKISTAN	998	1.000	1.000
VANUATU	678	1.428	1.428
VATICAN CITY	379/39-6	0.370	0.370
VENEZUELA	58	0.588	0.588
VENEZUELA-Caracas	58-2	0.322	0.322
VENEZUELA-Maricabo		0.312	0.312
VIETNAM	84	1.666	1.666
WALLIS/FUTUNA	681	0.666	0.666
WESTERN SAMOA	685	1.111	1.111
YEMEN ARAB REPUB	987	1.250	1.250
ZAIRE	243	1.111	1.111
ZAMBIA	260	1.111	1.111
ZIMBABWE	263	0.714	0.714

Siesta Telecom, Inc.

Rate Table # 52, 53, 54 - LLAMA A CASA

	Country	Minute	Minute
Country	Code	1st	Addtn'l
ALASKA INBOUND		0.220	0.220
HAWAII INBOUND		0.220	0.220
PUERTO RICO INBOUND		0.290	0.290
US VIRGIN ISLANDS INBOUND		0.290	0.290
CANADA INBOUND		0.470	0.470
GUAM INBOUND	1+671	0.150	0.150
US Continental	A	0.555	0.065
Alaska		0.519	0.129
Hawaii		0.519	0.129
Puerto Rico	* * * * * * * * * * * * * * * * * * *	0.540	0.150
US Virgin Islands	F = 11.2	0.550	0.160
CANADA	1+	0.595	0.095
CANADA-MONTREAL	1+514	0.595	0.095
CANADA-TORONTO	1+416	0.595	0.095
AFGHANISTAN	93	3.142	1.142
ALBANIA	355	1.450	0.450
ALGERIA	213	2.380	0.380
AMERICAN SAMOA	684	2.363	0.363
ANDORA	376	2.210	0.210
ANGOLA	244	2.500	0.500
ANGUILLA	1+264	2.500	0.500
Antarctica (Casey Base)	672	2.533	0.533
Antarctica (Scott Base)	672	2.533	0.533
ANTIGUA & BARBUD	1+268	2.500	0.500
ARGENTINA	54	2.533	0.533
ARGENTINA-BA	541	2.363	0.363
ARMENIA	374	2.666	0.666
ARUBA	297	2.347	0.347
ASCENSION ISLAND	247	2.888	0.888
AUSTRALIA	61	2.061	0.061
Australia Ext.		2.061	0.061
AUSTRIA	43	1.112	0.112
AUSTRIA-vienna	43-1	1.112	0.112
AZERBAIJAN	994	2.444	0.444
BAHAMAS	1+242	2.114	0.114
BAHRAIN	973	2.800	0.800
BANGLADESH	880	3.000	1.000
BARBADOS	1+246	2.571	0.571
BELARUS	375	2.400	0.400
BELGIUM	32	1.120	0.120
BELIZE	501	2.666	0.666
BENIN	229	2.727	0.727
BERMUDA	1+441	2.200	0.200
BHUTAN	975	2.533	0.533
BOLIVIA	591	2.666	0.666
BOSNIA-HERZEGOVI	387	1.473	0.473
BOTSWANA	267	2.400	0.400
BRAZIL	55	2.347	0.347
BRAZIL-Rio	55-210/21	2.347	0.347
BRAZIL-Sao Palo	55-11	2.177	0.177
BRITISH VIRGIN ISLES	1809/1284	2.363	0.363
BRUNEI	673	2.400	0.400

Rate Table # 52, 53, 54

	Country	Minute	Minute
Country	Code	1st	Addtn'l
BULGARIA	359	1.428	0.428
BURKINA FASO	226	2.727	0.727
BURUNDI	257	2.666	0.666
CAMBODIA	855	3.000	1.000
CAMEROON	237	2.888	0.888
CANARY ISLANDS	342	2,160	0.160
CAPE VERDE ISLAN	238	2.666	0.666
CAYMAN ISLANDS	1345	2.400	0.400
CENTRAL AFRICAN	236	3.142	1.142
CHAD	235	3.333	1.333
CHILE	56	2.145	0.145
CHINA(PEOPLE)	86	2.444	0.113
CHRISTMAS & COCOS	6724	2.320	0.320
COLOMBIA	57	2.320	0.320
COLOMBIA-Barranquilla	57-53	2.266	0.266
COLOMBIA-Bogota	57-1	2.266	0.266
COLOMBIA-Bogota COLOMBIA-Cali	57-2	2.114	0.114
COLOMBIA-Can COLOMBIA-Manizales	57-68/69	2.160	0.160
COLOMBIA-Medelin			
COLOMBIA-Medelin COLOMBIA-Palmira	57-4	2.160	0.160
COLOMBIA-Parmira	57-227	2.320	0.320
	57-63	2.320	0.320
COMOROS	269	3.000	1.000
CONGO	242	2.888	0.888
COOK ISLANDS	682	3.333	1.333
COSTA RICA	506	2.242	0.242
CROATIA	385	1.450	0.450
CUBA	53	2.727	0.727
CUBA-Guantanamo	53-9	2.500	0.500
CYPRUS	357	2.320	0.320
CZECH REPUBLIC	42	1.346	0.346
DENMARK	45	1.126	0.126
DIEGO GARCIA	246	2.888	0.888
DJIBOUTI	253	3.000	1.000
DOMINICA	1809/1767	2.666	0.666
DOMINICAN REPUBLIC	1+809	2.145	0.145
ECUADOR	593	2.266	0.266
ECUADOR-GUAYAQUILL		2.266	0.266
ECUADOR-QUITO		2.266	0.266
EGYPT	20	2.727	0.727
EL SALVADOR	503	2.363	0.363
EQUATORIAL GUINE	240	3.000	1.000
ERITREA	291	3.333	1.333
ESTONIA	372	1.360	0.360
ETHIOPIA	251	3.333	1.333
FAEROE ISLANDS	298	2.400	0.400
FALKLAND ISLANDS	500	1.562	0.562
FIJI ISLANDS	679	3.000	1.000
FINLAND	358	1.112	0.112
FRANCE	33	1.112	0.112
FRANCEParis	33-1	1.105	0.105
FRENCH ANTILLES	596	2.444	0.103
FRENCH GUYANA	594	2.444	0.444

Siesta Telecom, Inc. Rate Table # 52, 53, 54

	Country	Minute	Minute
Country	Code	1st	Addtn'l
FRENCH POLYNESIA	689	2.666	0.666
GABON	241	3.000	1.000
GAMBIA	220	2.666	0.666
GEORGIA	995	1.900	0.900
GERMANY	49	1.094	0.094
GERMANY-Berlin	49-30	1.094	0.094
GERMANY-Frankfurt	49-69	1.094	0.094
GHANA	233	2.470	0.470
GIBRALTER	350	1.562	0.562
GREECE	30	1.375	0.375
GREECE-Athens	30-1	1.375	0.375
GREENLAND	299	1.500	0.500
GRENADA & CARRIA	1809/1473	2.615	0.615
GUADELOUPE	590	2.444	0.444
GUAM	1+671	2.100	0.100
GUATEMALA	502	2.228	0.100
GUINEA	224	2.571	0.228
GUINEA-BISSAU	245	3.142	1.142
GUYANA	592	2.888	0.888
HAITI	509		
HONDURAS		2.571	0.571
HONG KONG	504	2.571	0.571
HUNGARY	852	2.088	0.088
ICELAND	36	1.300	0.300
	354	1.257	0.257
INDIA	91	2.888	0.888
INDIA-Bombay	91-22	2.888	0.888
INDIA-Madras	91-44	2.888	0.888
INDIA-New Delhi	91-11	2.888	0.888
INDONESIA	62	2.444	0.444
INDONESIA-Jakarta	62-21	2.444	0.444
INMARASAT			
IRAN	98	3.000	1.000
IRAQ	964	3.142	1.142
IRELAND	353	1.142	0.142
IRELAND-Dublin	353-1	1.142	0.142
ISRAEL	972	2.080	0.080
ISRAEL-Tel Aviv	972-3	2.080	0.080
ITALY	39	1.180	0.180
IVORY COAST	225	3.000	1.000
JAMAICA	1+876	2.571	0.571
JAPAN	81	2.088	0.088
JAPAN-Osaka	81-6	2.088	0.088
JAPAN-Tokyo	81-3	2.088	0.088
JORDAN	982	2.888	0.888
KAZAKHSTAN 7+310,312	7	2.666	0.666
KENYA	254	2.800	0.800
KIRIBATI	685	3.142	1.142
KOREA (SOUTH)	82-0,2,9	2.150	0.150
KOREA (SOUTH)Seoul	622	2.150	0.150
KOREA NORTH	650	2.888	0.888
KUWAIT	965	3.000	1.000
KYRGYSTAN 996 & 7+ all	996,7+	2.666	0.666

Siesta Telecom, Inc. Rate Table # 52, 53, 54

Code 856 371 961 266 231 218 417-5 370 352 853 389 261 265 60 960 223 356 1+670 692 596 222 230 269-6 52 691 373	1st 3.000 1.473 2.800 2.444 2.533 2.363 1.214 1.473 1.209 2.400 1.529 3.000 2.533 2.228 2.888 3.000 1.321 2.347 2.400 2.400 2.800 2.888 2.615 2.330 2.888 2.500	Addtn'l 1.000 0.473 0.800 0.444 0.533 0.363 0.214 0.473 0.209 0.400 0.529 1.000 0.533 0.228 0.888 1.000 0.321 0.347 0.400 0.800 0.888 0.615 0.080 0.888
371 961 266 231 218 417-5 370 352 853 389 261 265 60 960 223 356 1+670 692 596 222 230 269-6 52 691 373	1.473 2.800 2.444 2.533 2.363 1.214 1.473 1.209 2.400 1.529 3.000 2.533 2.228 2.888 3.000 1.321 2.347 2.400 2.400 2.800 2.888 2.888 2.888 2.888	0.473 0.800 0.444 0.533 0.363 0.214 0.473 0.209 0.400 0.529 1.000 0.533 0.228 0.888 1.000 0.321 0.347 0.400 0.400 0.800 0.888 0.615 0.080 0.888
961 266 231 218 417-5 370 352 853 389 261 265 60 960 223 356 1+670 692 596 222 230 269-6 52 691 373	2.800 2.444 2.533 2.363 1.214 1.473 1.209 2.400 1.529 3.000 2.533 2.228 2.888 3.000 1.321 2.347 2.400 2.800 2.888 2.615 2.330 2.888	0.800 0.444 0.533 0.363 0.214 0.473 0.209 0.400 0.529 1.000 0.533 0.228 0.888 1.000 0.321 0.347 0.400 0.800 0.888 0.615 0.0800 0.888
266 231 218 417-5 370 352 853 389 261 265 60 960 223 356 1+670 692 596 222 230 269-6 52 691 373	2.444 2.533 2.363 1.214 1.473 1.209 2.400 1.529 3.000 2.533 2.228 2.888 3.000 1.321 2.347 2.400 2.800 2.888 2.615 2.330 2.888	0.444 0.533 0.363 0.214 0.473 0.209 0.400 0.529 1.000 0.533 0.228 0.888 1.000 0.321 0.347 0.400 0.400 0.800 0.888 0.615 0.080
231 218 417-5 370 352 853 389 261 265 60 960 223 356 1+670 692 596 222 230 269-6 52 691 373	2.533 2.363 1.214 1.473 1.209 2.400 1.529 3.000 2.533 2.228 2.888 3.000 1.321 2.347 2.400 2.400 2.800 2.888 2.615 2.330 2.888	0.533 0.363 0.214 0.473 0.209 0.400 0.529 1.000 0.533 0.228 0.888 1.000 0.321 0.347 0.400 0.400 0.800 0.888 0.615 0.080
218 417-5 370 352 853 389 261 265 60 960 223 356 1+670 692 596 222 230 269-6 52 691 373	2.363 1.214 1.473 1.209 2.400 1.529 3.000 2.533 2.228 2.888 3.000 1.321 2.347 2.400 2.400 2.800 2.888 2.888 2.888	0.363 0.214 0.473 0.209 0.400 0.529 1.000 0.533 0.228 0.888 1.000 0.321 0.347 0.400 0.800 0.888 0.615 0.080
417-5 370 352 853 389 261 265 60 960 223 356 1+670 692 596 222 230 269-6 52 691 373	1.214 1.473 1.209 2.400 1.529 3.000 2.533 2.228 2.888 3.000 1.321 2.347 2.400 2.800 2.888 2.615 2.330 2.888	0.214 0.473 0.209 0.400 0.529 1.000 0.533 0.228 0.888 1.000 0.321 0.347 0.400 0.800 0.888 0.615 0.080
370 352 853 389 261 265 60 960 223 356 1+670 692 596 222 230 269-6 52 691 373	1.473 1.209 2.400 1.529 3.000 2.533 2.228 2.888 3.000 1.321 2.347 2.400 2.400 2.800 2.888 2.615 2.330 2.888	0.473 0.209 0.400 0.529 1.000 0.533 0.228 0.888 1.000 0.321 0.347 0.400 0.400 0.800 0.888 0.615 0.080
352 853 389 261 265 60 960 223 356 1+670 692 596 222 230 269-6 52 691 373	1.209 2.400 1.529 3.000 2.533 2.228 2.888 3.000 1.321 2.347 2.400 2.800 2.800 2.888 2.615 2.330 2.888	0.209 0.400 0.529 1.000 0.533 0.228 0.888 1.000 0.321 0.347 0.400 0.400 0.800 0.888 0.615 0.080
853 389 261 265 60 960 223 356 1+670 692 596 222 230 269-6 52 691 373	2.400 1.529 3.000 2.533 2.228 2.888 3.000 1.321 2.347 2.400 2.400 2.800 2.888 2.615 2.330 2.888	0.400 0.529 1.000 0.533 0.228 0.888 1.000 0.321 0.347 0.400 0.800 0.888 0.615 0.080 0.888
389 261 265 60 960 223 356 1+670 692 596 222 230 269-6 52 691 373	1.529 3.000 2.533 2.228 2.888 3.000 1.321 2.347 2.400 2.800 2.888 2.615 2.330 2.888	0.400 0.529 1.000 0.533 0.228 0.888 1.000 0.321 0.347 0.400 0.800 0.888 0.615 0.080 0.888
261 265 60 960 223 356 1+670 692 596 222 230 269-6 52 691 373	1.529 3.000 2.533 2.228 2.888 3.000 1.321 2.347 2.400 2.800 2.888 2.615 2.330 2.888	0.529 1.000 0.533 0.228 0.888 1.000 0.321 0.347 0.400 0.400 0.800 0.888 0.615 0.080
265 60 960 223 356 1+670 692 596 222 230 269-6 52 691 373	3.000 2.533 2.228 2.888 3.000 1.321 2.347 2.400 2.800 2.888 2.615 2.330 2.888	1.000 0.533 0.228 0.888 1.000 0.321 0.347 0.400 0.400 0.800 0.888 0.615 0.080
265 60 960 223 356 1+670 692 596 222 230 269-6 52 691 373	2.533 2.228 2.888 3.000 1.321 2.347 2.400 2.800 2.888 2.615 2.330 2.888	0.533 0.228 0.888 1.000 0.321 0.347 0.400 0.400 0.800 0.888 0.615 0.080
60 960 223 356 1+670 692 596 222 230 269-6 52 691 373	2.228 2.888 3.000 1.321 2.347 2.400 2.800 2.888 2.615 2.330 2.888	0.228 0.888 1.000 0.321 0.347 0.400 0.800 0.888 0.615 0.080
960 223 356 1+670 692 596 222 230 269-6 52 691 373	2.888 3.000 1.321 2.347 2.400 2.800 2.888 2.615 2.330 2.888	0.888 1.000 0.321 0.347 0.400 0.400 0.800 0.888 0.615 0.080
223 356 1+670 692 596 222 230 269-6 52 691 373	3.000 1.321 2.347 2.400 2.400 2.800 2.888 2.615 2.330 2.888	1.000 0.321 0.347 0.400 0.400 0.800 0.888 0.615 0.080
356 1+670 692 596 222 230 269-6 52 691 373	1.321 2.347 2.400 2.400 2.800 2.888 2.615 2.330 2.888	0.321 0.347 0.400 0.400 0.800 0.888 0.615 0.080
1+670 692 596 222 230 269-6 52 691 373	2.347 2.400 2.400 2.800 2.888 2.615 2.330 2.888	0.347 0.400 0.400 0.800 0.888 0.615 0.080
692 596 222 230 269-6 52 691 373	2.400 2.400 2.800 2.888 2.615 2.330 2.888	0.400 0.400 0.800 0.888 0.615 0.080
596 222 230 269-6 52 691 373	2.400 2.800 2.888 2.615 2.330 2.888	0.400 0.800 0.888 0.615 0.080 0.888
222 230 269-6 52 691 373	2.800 2.888 2.615 2.330 2.888	0.800 0.888 0.615 0.080 0.888
230 269-6 52 691 373	2.888 2.615 2.330 2.888	0.888 0.615 0.080 0.888
269-6 52 691 373	2.615 2.330 2.888	0.615 0.080 0.888
52 691 373	2.330 2.888	0.080
691 373	2.888	0.888
373		
	2.500	0.500
277		0.500
377	1.200	0.200
976	3.142	1.142
1+664	2.800	0.800
212	2.500	0.500
258	2.533	0.533
95	3.000	1.000
	3.142	1.142
264	2.400	0.400
674	3.000	1.000
977	3.000	1.000
31	1.128	0.128
599	2.320	0.320
+869-469	2.615	0.615
687	2.727	0.727
64	1.112	0.112
505	2.533	0.533
227	2.800	0.800
234	3.000	1.000
683		1.333
	2.444	0.444
672		0.112
672		1.000
672 47	.5.000	
672 47 968		1.000
672 47 968 92	3.000	
672 47 968		1.000 1.000 0.888
_	64 505 227 234 683 672 47	687 2.727 64 1.112 505 2.533 227 2.800 234 3.000 683 3.333 672 2.444 47 1.112 968 3.000

Siesta Telecom, Inc. Rate Table # 52, 53, 54

_	Country	Minute	Minute
Country	Code	1st	Addtn'l
PALAU	680	3.000	1.000
PANAMA	507	2.533	0.533
PAPUA NEW GUNIEA	675	2.470	0.470
PARAGUAY	595	2.666	0.666
PERU	51	2.444	0.444
PERU-Lima	51-1	2.444	0.444
PHILIPPINES	63	2.333	0.333
PHILIPPINES-Manilla	63-2	2.333	0.333
POLAND	48	1.391	0.39
PORTUGAL	351	1.360	0.360
PORTUGAL-Lisbon	3511	1.360	0.36
PORTUGAL-Madeira	351(91)	1.360	0.360
QATAR	974	2.888	0.88
REUNION ISLAND	262	2.615	0.61
ROMANIA	40	1.562	0.562
RUSSIA	7	1.500	0.500
RUSSIA-Moscow	7-095	1.200	0.200
RUSSIA-St Petersburg	7-812	1.360	0.360
RWANDA	250	3.000	1.000
SAIPAN	1670	2,400	0.40
SAKHALIN	10/0	2.400	
SAN MARINO	378	1.450	0.450
SAO TOME	239	3.333	1.33
SAUDIA ARABIA	966	2.888	0.88
SENEGAL	221	3.142	1.142
SERBIA			
SEYCHELLES	381 248	1.529	0.525
SIERRA LEONE		3.142	1.14
	232	3.000	1.00
SINGAPORE	65	2.173	0.17
SLOVAKIA	421	1.409	0.40
SLOVENIA	386	1.272	0.27
SOLOMON ISLANDS	677	2.888	0.88
Somalia	252	3.000	1.00
SOUTH AFRICA	27	2.444	0.44
SOUTH AFRICA-Johannesburg	27-11	2.444	0.44
SPAIN	34	1.214	0.21
SPAIN-Madrid	34-1	1.214	0.21
SRI LANKA	94	3.000	1.00
ST HELENA	290	2.888	0.88
ST KITTS	1+869	2.500	0.50
ST LUCIA	1+758	2.666	0.66
ST PIERRE	508	2.533	0.53
ST VINCENT & GRENADINE	1809/1784	2.666	0.66
SUDAN	249	2.470	0.47
SURINAME	597	3.142	1.14
SWAZILAND	268	2.307	0.30
SWEDEN	46	1.090	0.09
SWITZERLAND	41	1.120	0.12
SYRIA	963	2.888	0.88
TAIWAN	886	2.177	0.17
TAIWAN-Taioei	886-2	2.177	0.17
TAJIKISTAN-7 &377	7	2.615	0.61

Rate Table # 52, 53, 54

	Country	Minute	Minute
Country	Code	1st	Addtn'l
TANZANIA	255	2.533	0.533
THAILAND	66	2.470	0.470
THAILAND-Bangkok	66-2	2.470	0.470
TOGO	228	3.000	1.000
TONGA ISLANDS	676	3.142	1.142
TRINIDAD & TOBAGO	1+868	2.615	0.615
TUNISIA	216	2.444	0.444
TURKEY	90	2.363	0.363
TURKEY-Istanbul	90-212,216	2.363	0.363
TURKMENISTAN	993	2.666	0.666
TURKS & CAICOS I	1+649/1+469	2.533	0.533
TUVALU	688	3.142	1.142
UGANDA	256	2.470	0.470
UKRAINE	380	1.529	0.529
UNITED ARAB EMIR	971	2.533	0.533
UNITED KINGDOM	44	1.048	0.048
URUGUAY	598	2.666	0.666
UZBEKISTAN	998	2.666	0.666
VANUATU	678	3.142	1.142
VATICAN CITY	379/39-6	1.257	0.257
VENEZUELA	58	2.285	0.285
VENEZUELA-Caracas	58-2	2.210	0.210
VENEZUELA-Maricabo		2.210	0.210
VIETNAM	84	3.142	1.142
WALLIS/FUTUNA	681	2.421	0.421
WESTERN SAMOA	685	2.800	0.800
YEMEN ARAB REPUB	987	3.000	1.000
ZAIRE	243	2.888	0.888
ZAMBIA	260	2.727	0.727
ZANZIBAR	259	6.000	4.000
ZIMBABWE	263	2.470	0.470

Rate 1		ArribA	
Country	Country	Minute	Minute
Country ALASKA INBOUND	Code	1st	Addtn'l
HAWAII INBOUND		0.220	0.220
PUERTO RICO INBOUND		0.050	0.050
		0.150	0.150
US VIRGIN ISLANDS INBOUND	<u> </u>	0.150	0.150
CANADA INBOUND		0.470	0.470
GUAM INBOUND	1+671	0.150	0.150
US Continental		0.300	0.050
Alaska		0.519	0.129
Hawaii	·	0.519	0.129
Puerto Rico		0.458	0.068
US Virgin Islands		0.466	0.076
AFGHANISTAN	93	3.142	1.142
ALBANIA	355	1.450	0.450
ALGERIA	213	2.380	0.380
AMERICAN SAMOA	684	2.363	0.363
ANDORA	376	2.210	0.210
ANGOLA	244	2.500	0.500
ANGUILLA	1+264	1.925	0.425
Antarctica (Casey Base)	672	1.783	0.283
Antarctica (Scott Base)	672	1.783	0.283
ANTIGUA & BARBUD	1+268	1.972	0.472
ARGENTINA	54	1.803	0.303
ARGENTINA-BA	541	1.641	0.141
ARMENIA	374	2.666	0.666
ARUBA	297	1.757	0.257
ASCENSION ISLAND	247	2.888	0.888
AUSTRALIA	61	2.061	0.061
Australia Ext.		2.061	0.061
AUSTRIA	43	1.112	0.112
AUSTRIA-vienna	43-1	1.112	0.112
AZERBAIJAN	994	2.444	0.444
BAHAMAS	1+242	1.606	0.106
BAHRAIN	973	2.800	0.800
BANGLADESH	880	3.000	1.000
BARBADOS	1+246	1.886	0.386
BELARUS	375	2.400	0.386
BELGIUM	32		
BELIZE		1.120	0.120
BENIN	501 229	2.066	0.566
BERMUDA		2.727	0.727
BHUTAN	1+441	1.654	0.154
	975	2.533	0.533
BOLIVIA BOSNIA HEDZECOVI	591	2.320	0.320
BOSNIA-HERZEGOVI	387	1.473	0.473
BOTSWANA	267	2.400	0.400
BRAZII.	55	1.712	0.212
BRAZIL-Rio	55-210/21	1.670	0.170
BRAZIL-Sao Palo	55-11	1.570	0.070
BRITISH VIRGIN ISLES	1809/1284	1.840	0.340
BRUNEI	673	2.400	0.400
BULGARIA	359	1.428	0.428
BURKINA FASO	226	2.727	0.727
BURUNDI	257	2.666	0.666

Siesta Telecom, Inc. Rate Table #96

	Country	Minute	Minute
Country	Code	1st	Addtn'l
CAMBODIA	855	3.000	1.000
CAMEROON	237	2.888	0.888
CANADA	1+	0.595	0.095
CANADA-MONTREAL	1+514	0.595	0.095
CANADA-TORONTO	1+416	0.595	0.095
CANARY ISLANDS	342	2.160	0.160
CAPE VERDE ISLAN	238	2.666	0.666
CAYMAN ISLANDS	1345	1.712	0.212
CENTRAL AFRICAN	236	3.142	1.142
CHAD	235	3.333	1.333
CHILE	56	1.606	0.106
CHINA(PEOPLE)	86	2.444	0.144
CHRISTMAS & COCOS	6724	2.320	0.320
COLOMBIA	57	1.783	0.283
COLOMBIA-Barranquilla	57-53	1.641	0.283
COLOMBIA-Bogota	57-1	1.568	0.14
COLOMBIA-Cali	57-2	1.585	0.068
COLOMBIA-Manizales	57-68/69	1.783	
COLOMBIA-Medelin	57-4		0.283
COLOMBIA-Palmira	57-227	1.585 1.712	0.085
COLOMBIA-Pareira	57-63	1.712	0.212
COMOROS			0.212
CONGO	269	3.000	1.000
COOK ISLANDS	242	2.888	0.888
COSTA RICA	682	3.333	1.333
CROATIA	506	1.654	0.154
CUBA	385	1.450	0.450
	53	2.400	0.400
CUBA-Guantanamo CYPRUS	53-9	1.840	0.340
CZECH REPUBLIC	357	2.320	0.320
	42	1.346	0.346
DENMARK	45	1.126	0.126
DIEGO GARCIA	246	2.888	0.888
DJIBOUTI	253	3.000	1.000
DOMINICA	1809/1767	1.925	0.425
DOMINICAN REPUBLIC	1+809	1.600	0.100
ECUADOR	593	1.688	0.188
ECUADOR-GUAYAKILL	593	1.688	0.188
ECUADOR-QUITO	593	1.688	0.188
EGYPT	20	2.727	0.727
EL SALVADOR	503	1.783	0.283
EQUATORIAL GUINE	240	3.000	1.000
ERITREA	291	3.333	1.333
ESTONIA	372	1.360	0.360
ETHIOPIA	251	3.333	1.333
FAEROE ISLANDS	298	1.886	0.386
FALKLAND ISLANDS	500	1.562	0.562
FIJI ISLANDS	679	3.000	1.000
FINLAND	358	1.112	0.112
FRANCE	33	1.112	0.112
FRANCEParis	33-1	1.105	0.105
FRENCH ANTILLES	596	1.783	0.283
FRENCH GUYANA	594	1.886	0.386

Rate Table #96

	Country	Minute	Minute
Country	Code	1st	Addtn'l
FRENCH POLYNESIA	689	2.666	0.666
GABON	241	3.000	1.000
GAMBIA	220	2.666	0.666
GEORGIA	995	1.900	0.900
GERMANY	49	1.094	0.094
GERMANY-Berlin	49-30	1.094	0.094
GERMANY-Frankfurt	49-69	1.094	0.094
GHANA	233	2.470	0.470
GIBRALTER	350	1.562	0.562
GREECE	30	1.375	0.375
GREECE-Athens	30-1	1.375	0.375
GREENLAND	299	1.500	0.500
GRENADA & CARRIA	1809/1473	1.925	0.425
GUADELOUPE	590	1.840	0.340
GUAM	1+671	2.100	0.100
GUATEMALA	502	1.670	0.170
GUINEA	224	2.571	0.571
GUINEA-BISSAU	245	3.142	1.142
GUYANA	592	2.888	0.888
HAITI	509	1.925	0.425
HONDURAS	504	1.904	0.404
HONG KONG	852	2.088	0.088
HUNGARY	36	1.300	0.300
ICELAND	354	1.257	0.257
INDIA	91	2.888	0.888
INDIA-Bombay	91-22	2.888	0.888
INDIA-Madras	91-44	2.888	0.888
INDIA-New Delhi	91-11	2.888	0.888
INDONESIA	62	2.444	0.444
INDONESIA-Jakarta	62-21	2.444	0.444
INMARASAT		_,,,	
IRAN	98	3.000	1.000
IRAQ	964	3.142	1.142
IRELAND	353	1.142	0.142
IRELAND-Dublin	353-1	1.142	0.142
ISRAEL	972	2.080	0.080
ISRAEL-Tel Aviv	972-3	2.080	0.080
ITALY	39	1.180	0.180
IVORY COAST	225	3.000	1.000
JAMAICA	1+876	1.972	0.472
JAPAN	81	2.088	0.088
JAPAN-Osaka	81-6	2.088	0.088
JAPAN-Tokyo	81-3	2.088	0.088
JORDAN	982	2.888	0.888
KAZAKHSTAN 7+310,312	7	2.666	0.666
KENYA	254	2.800	0.800
KIRIBATI	685	3.142	1.142
KOREA (SOUTH)	82-0,2,9	2.150	0.150
KOREA (SOUTH)Seoul	622	2.150	0.150
KOREA NORTH	650	2.130	
KUWAIT	965		0.888
KYRGYSTAN 996 & 7+ all	996,7+	3.000 2.666	0.666

Siesta Telecom, Inc. Rate Table #96

	Country	Minute	Minute
Country	Code	1st	Addtn'l
LAOS	856	3.000	1.000
LATVIA	371	1.473	0.473
LEBANON	961	2.800	0.800
LESOTHO	266	2.444	0.444
LIBERIA	231	2.533	0.533
LIBYA	218	2.363	0.363
Liechtenstein	417-5	1.214	0.214
LITHUANIA	370	1.473	0.473
LUXEMBOURG	352	1.209	0.209
MACAO	853	2.400	0.400
MACEDONIA	389	1.529	0.529
MADAGASCAR	261	3.000	1.000
MALAWI	265	2.533	0.533
MALAYSIA	60	2.228	0.228
MALDIVES	960	2.888	0.888
MALI REPUBLIC	223	3.000	1.000
MALTA	356	1.321	0.321
MARIANA ISLANDS	1+670	2.347	0.347
MARSHALL ISLAND	692	2.400	0.400
MARTINIQUE	072	1.840	0.340
MAURITANIA	222	2.800	0.800
MAURITUS	230	2.888	0.888
MAYOTTE ISLANDS	269-6	2.615	0.615
MEXICO Band 1	52	+ +	0.065
MEXICO Band 2	52	2.065 2.065	0.065
MEXICO Band 2 MEXICO Band 3	52	2.065	0.065
MEXICO Band 3 MEXICO Band 4	52	——————————————————————————————————————	
MEXICO Band 4 MEXICO Band 5		2.065	0.065
MEXICO Band 5 MEXICO Band 6	52	2.065	0.065
MEXICO Band 6 MEXICO Band 7	52	2.065	0.065
MEXICO Band 8	52	2.065	0.065
MEXICO Band 8 MEXICO CITY	52	2.065	0.065
	525	2.065	0.065
MICRONESIA MOLDOVA	691	2.888	0.888
	373	2.500	0.500
MONGOLIA	377	1.200	0.200
MONGOLIA	976	3.142	1.142
MONTSERRAT	1+664	2.066	0.566
MOROCCO	212	2.500	0.500
MOZAMBIQUE	258	2.533	0.533
MYANMAR (BURMA)	95	3.000	1.000
NAKHODA		3.142	1.142
NAMIBIA	264	2.400	0.400
NAURU	674	3.000	1.000
NEPAL	977	3.000	1.000
NETHERLANDS	31	1.128	0.128
NETHERLANDS ANTI	599	1.783	0.283
NEVIS ISLAND	1+869-469	1.886	0.386
NEW CALEDONIA	687	2.727	0.727
NEW ZEALAND	64	1.112	0.112
NICARAGUA	505	2.347	0.347
NIGER REPUBLIC	227	2.800	0.800
NIGERIA	234	3.000	1.000

Siesta Telecom, Inc. Rate Table #96

	Country	Minute	Minute
Country	Code	1st	Addtn'l
NIUE ISLAND	683	3.333	1.333
NORFOLK ISLAND	672	1.925	0.425
NORWAY & SVALBAR	47	1.112	0.112
OMAN	968	3.000	1.000
PAKISTAN	92	3.000	1.000
PAKISTAN-Islamabad	92	3.000	1.000
PAKISTAN-Karachi	92-21	2.888	0.888
PAKISTAN-Lahore	92-42	3.000	1.000
PALAU	680	3.000	1.000
PANAMA		 	
	507	2.400	0.400
PAPUA NEW GUNIEA	675	2.470	0.470
PARAGUAY	595	1.972	0.472
PERU	51	1.840	0.340
PERU-Lima	51-1	1.670	0.170
PHILIPPINES	63	2.333	0.333
PHILIPPINES-Manilla	63-2	2.333	0.333
POLAND	48	1.391	0.391
PORTUGAL	351	1.360	0.360
PORTUGAL-Lisbon	3511	1.360	0.360
PORTUGAL-Madeira	351(91)	1.360	0.360
QATAR	974	2.888	0.88
reunion island	262	1.886	0.38
ROMANIA	40	1.562	0.562
RUSSIA	7	1.500	0.500
RUSSIA-Moscow	7-095	1.200	0.200
RUSSIA-St Petersburg	7-812	1.360	0.360
RWANDA	250	3.000	1.000
SAIPAN	1670	2.400	0.400
SAKHALIN			
SAN MARINO	378	1.450	0.450
SAO TOME	239	3.333	1.33
SAUDIA ARABIA	966	2.888	0.88
SENEGAL	221	3.142	1.142
SERBIA	381	1.529	0.529
SEYCHELLES	248	3.142	1.14
SIERRA LEONE	232	3.000	1.000
SINGAPORE	65	2.173	0.17
SLOVAKIA	421	1.409	0.40
SLOVENIA	386	1.272	0.27
SOLOMON ISLANDS	677	2.888	0.88
Somalia	252	3.000	1.000
SOUTH AFRICA	27	2.444	0.44
SOUTH AFRICA-Johannesburg	27-11	2.444	0.44
SPAIN	34	1.214	0.21
SPAIN-Madrid	34-1	1.214	0.21
SRI LANKA	94	3.000	
ST HELENA	290	2.066	0.56
ST KITTS			
	1+869	1.840	0.34
ST LUCIA	1+758	1.925	0.42
ST VINCENT & GRENADINE	1809/1784	1.925	0.42
ST. PIERRE	508	1.712	0.21
SUDAN	249	2.470	0.47

Rate Table #96

	Country	Minute	Minute
Country	Code	1st	Addtn'l
SURINAME	597	2.066	0.566
SWAZILAND	268	2.307	0.307
SWEDEN	46	1.090	0.090
SWITZERLAND	41	1.120	0.120
SYRIA	963	2.888	0.888
TAIWAN	886	2.177	0.177
TAIWAN-Taioei	886-2	2.177	0.177
TAJIKISTAN-7 &377	7	2.615	0.615
TANZANIA	255	2.533	0.533
THAILAND	66	2.470	0.470
THAILAND-Bangkok	66-2	2.470	0.470
TOGO	228	3.000	1.000
TONGA ISLANDS	676	3.142	1.142
TRINIDAD & TOBAGO	1+868	1.925	0.425
TUNISIA	216	2.444	0.444
TURKEY	90	2.363	0.363
TURKEY-Istanbul	90-212,216	2.363	0.363
TURKMENISTAN	993	2.666	0.666
TURKS & CAICOS I	1+649/1+469	1.925	0.425
TUVALU	688	3.142	1.142
UGANDA	256	2.470	0.470
UKRAINE	380	1.529	0.529
UNITED ARAB EMIR	971	2.533	0.533
UNITED KINGDOM	44	1.048	0.048
URUGUAY	598	2.000	0.500
UZBEKISTAN	998	2.666	0.666
VANUATU	678	3.142	1.142
VATICAN CITY	379/39-6	1.257	0.257
VENEZUELA	58	1.723	0.223
VENEZUELA-Caracas	58-2	1.606	0.106
VENEZUELA-Maricabo		1.606	0.106
VIETNAM	84	3.142	1.142
WALLIS/FUTUNA	681	2.421	0.421
WESTERN SAMOA	685	2.800	0.800
YEMEN ARAB REPUB	987	3.000	1.000
ZAIRE	243	2.888	0.888
ZAMBIA	260	2.727	0.727
ZANZIBAR	259	6.000	4.000
ZIMBABWE	263	2.470	0.470

Rate Table # 4, 5, 6 - LA GUADA Lupe

Rate Tab	016 # 4, 5, 6 -		ADHLU
Country	Country	Minute	Minute
Country	Code	1st	Addtn'l
ALASKA INBOUND		0.220	0.220
HAWAII INBOUND	VI	0.220	0.220
PUERTO RICO INBOUND		0.290	0.290
US VIRGIN ISLANDS INBOUND		0.290	0.290
CANADA INBOUND		0.470	0.470
GUAM INBOUND	1+671	0.150	0.150
US Continental	···	0.555	0.065
Alaska	<u> </u>	0.519	0.129
Hawaii		0.519	0.129
Puerto Rico	188	0.540	0.150
US Virgin Islands		0.550	0.160
CANADA	1+	0.595	0.095
CANADA-MONTREAL	1+514	0.595	0.095
CANADA-TORONTO	1+416	0.595	0.095
Antarctica (Casey Base)	672	2.533	0.533
AFGHANISTAN	93	3.142	1.142
ALBANIA	355	1.450	0.450
ALGERIA	213	2.380	0.380
AMERICAN SAMOA	684	2.363	0.363
ANDORA	376	2.210	0.210
ANGOLA	244	2.500	0.500
ANGUILLA	1+264	2.500	0.500
Antarctica (Scott Base)	672	2.533	0.533
ANTIGUA & BARBUD	1+268	2.500	0.500
ARGENTINA	54	2.533	0.533
ARGENTINA-BA	541	2.363	0.363
ARMENIA	374	2.666	0.666
ARUBA	297	2.347	0.347
ASCENSION ISLAND	247	2.888	0.888
AUSTRALIA	61	2.061	0.061
Australia Ext.		2.061	0.061
AUSTRIA	43	1.112	0.112
AUSTRIA-vienna	43-1	1.112	0.112
AZERBAIJAN	994	2.444	0.444
BAHAMAS	1+242	2.114	0.114
BAHRAIN	973	2.800	0.800
BANGLADESH	880	3.000	1.000
BARBADOS	1+246	2.571	0.571
BELARUS	375	2.400	0.400
BELGIUM	32	1.120	0.120
BELIZE	501	2.666	0.666
BENIN	229	2.727	
BERMUDA	1+441		0.727
BHUTAN		2.200	0.200
BOLIVIA	975	2.533	0.533
BOSNIA-HERZEGOVI	591	2.666	0.666
	387	1.473	0.473
BOTSWANA	267	2.400	0.400
BRAZIL BEAZIL BE	55	2.347	0.347
BRAZIL-Rio	55-210/21	2.347	0.347
BRAZIL-Sao Palo	55-11	2.177	0.177
BRITISH VIRGIN ISLES	1809/1284	2.363	0.363
BRUNEI	673	2.400	0.400

Rate Table # 4, 5, 6

C	Country	Minute	Minute
Country	Code	1st	Addtn'l
BULGARIA	359	1.428	0.428
BURKINA FASO	226	2.727	0.727
BURUNDI	257	2.666	0.666
CAMBODIA	855	3.000	1.000
CAMEROON	237	2.888	0.888
CANARY ISLANDS	342	2.160	0.160
CAPE VERDE ISLAN	238	2.666	0.666
CAYMAN ISLANDS	1345	2.400	0.400
CENTRAL AFRICAN	236	3.142	1.142
CHAD	235	3.333	1.333
CHILE	56	2.145	0.145
CHINA(PEOPLE)	86	2.444	0.444
CHRISTMAS & COCOS	6724	2.320	0.320
COLOMBIA	57	2.320	0.320
COLOMBIA-Barranquilla	57-53	2.266	0.266
COLOMBIA-Bogota	57-1	2.114	0.114
COLOMBIA-Cali	57-2	2.160	0.11
COLOMBIA-Manizales	57-68/69	2.320	0.320
COLOMBIA-Medelin	57-4	2.160	0.160
COLOMBIA-Palmira	57-227	2.320	0.100
COLOMBIA-Pareira	57-63	2.320	0.320
COMOROS	269	3.000	
CONGO	242		1.000
COOK ISLANDS	682	2.888	0.888
COSTA RICA		3.333	1.333
CROATIA	506	2.242	0.242
CUBA	385	1.450	0.450
	53	2.727	0.727
CUBA-Guantanamo	53-9	2.500	0.500
CYPRUS	357	2.320	0.320
CZECH REPUBLIC	42	1.346	0.346
DENMARK	45	1.126	0.126
DIEGO GARCIA	246	2.888	0.888
DJIBOUTI	253	3.000	1.000
DOMINICA	1809/1767	2.666	0.666
DOMINICAN REPUBLIC	1+809	2.145	0.145
ECUADOR	593	2.266	0.266
ECUADOR-GUAYAQUILL		2.266	0.266
ECUADOR-QUITO		2.266	0.266
EGYPT	20	2.727	0.727
EL SALVADOR	503	2.363	0.363
EQUATORIAL GUINE	240	3.000	1.000
ERITREA	291	3.333	1.333
ESTONIA	372	1.360	0.360
ETHIOPIA	251	3.333	1.333
faeroe islands	298	2.400	0.400
FALKLAND ISLANDS	500	1.562	0.562
FIJI ISLANDS	679	3.000	1.000
FINLAND	358	1.112	0.112
FRANCE	33	1.112	0.112
FRANCEParis	33-1	1.105	0.105
FRENCH ANTILLES	596	2.444	0.444
FRENCH GUYANA	594	2.444	0.444

Siesta Telecom, Inc. Rate Table # 4, 5, 6

Country Minute Minute				
Country	Code		Minute	
FRENCH POLYNESIA	689	1st	Addtn'l	
GABON		2.666	0.666	
GAMBIA	241	3.000	1.000	
GEORGIA	220	2.666	0.666	
GERMANY	995	1.900	0.900	
	49	1.094	0.094	
GERMANY-Berlin	49-30	1.094	0.094	
GERMANY-Frankfurt	49-69	1.094	0.094	
GHANA	233	2.470	0.470	
GIBRALTER	350	1.562	0.562	
GREECE	30	1.375	0.375	
GREECE-Athens	30-1	1.375	0.375	
GREENLAND	299	1.500	0.500	
GRENADA & CARRIA	1809/1473	2.615	0.615	
GUADELOUPE	590	2.444	0.444	
GUAM	1+671	2.100	0.100	
GUATEMALA	502	2.228	0.228	
GUINEA	224	2.571	0.571	
GUINEA-BISSAU	245	3.142	1.142	
GUYANA	592	2.888	0.888	
HAITI	509	2.571	0.571	
HONDURAS	504	2.571	0.571	
HONG KONG	852	2.088	0.088	
HUNGARY	36	1.300	0.300	
ICELAND	354	1.257	0.257	
INDIA	91	2.888	0.888	
INDIA-Bombay	91-22	2.888	0.888	
INDIA-Madras	91-44	2.888	0.888	
INDIA-New Delhi	91-11	2.888	0.888	
INDONESIA	62	2.444	0.444	
INDONESIA-Jakarta	62-21	2.444	0.444	
INMARASAT				
IRAN	98	3.000	1.000	
IRAQ	964	3.142	1.142	
IRELAND	353	1.142	0.142	
IRELAND-Dublin	353-1	1.142	0.142	
ISRAEL	972	2.080	0.080	
ISRAEL-Tel Aviv	972-3	2.080	0.080	
ITALY	39	1.180	0.180	
IVORY COAST	225	3.000	1.000	
JAMAICA	1+876	2.571	0.571	
JAPAN	81	2.088		
JAPAN-Osaka	81-6	2.088	0.088	
JAPAN-Tokyo			0.088	
JORDAN	81-3	2.088	0.088	
KAZAKHSTAN 7+310,312	982	2.888	0.888	
KENYA	7	2.666	0.666	
	254	2.800	0.800	
KIRIBATI	685	3.142	1.142	
KOREA (SOUTH)	82-0,2,9	2.150	0.150	
KOREA (SOUTH) Seoul	622	2.150	0.150	
KOREA NORTH	650	2.888	0.888	
KUWAIT	965	3.000	1.000	
KYRGYSTAN 996 & 7+ all	996,7+	2.666	0.666	

Siesta Telecom, Inc. Rate Table # 4, 5, 6

	Country	Minute	Minute
Country	Code	1st	Addtn'l
LAOS	856	3.000	1.000
LATVIA	371	1.473	0.473
LEBANON	961	2.800	0.800
LESOTHO	266	2.444	0.444
LIBERIA	231	2.533	0.533
LIBYA	218	2.363	0.363
Liechtenstein	417-5	1.214	0.214
LITHUANIA	370	1.473	0.473
LUXEMBOURG	352	1.209	0.209
MACAO	853	2.400	0.400
MACEDONIA	389	1.529	0.529
MADAGASCAR	261	3.000	1.000
MALAWI	265	2.533	0.533
MALAYSIA	60	2.228	0.228
MALDIVES	960	2.888	0.888
MALI REPUBLIC	223	3.000	1.000
MALTA	356	1.321	0.321
MARIANA ISLANDS	1+670	2.347	0.347
MARSHALL ISLAND	692	2.400	0.400
MARTINIQUE	596	2.400	0.400
MAURITANIA	222	2.800	0.800
MAURITUS	230	~~~~	
MAYOTTE ISLANDS		2.888	0.888
MEXICO All Bands	269-6	2.615	0.615
MICRONESIA	52	2.320	0.070
MOLDOVA	691	2.888	0.888
	373	2.500	0.500
MONGOLIA	377	1.200	0.200
MONGOLIA	976	3.142	1.142
MONTSERRAT	1+664	2.800	0.800
MOROCCO	212	2.500	0.500
MOZAMBIQUE	258	2.533	0.533
MYANMAR (BURMA)	95	3.000	1.000
NAKHODA		3.142	1.142
NAMIBIA	264	2.400	0.400
NAURU	674	3.000	1.000
NEPAL	977	3.000	1.000
NETHERLANDS	31	1.128	0.128
NETHERLANDS ANTI	599	2.320	0.320
nevis island	1+869-469	2.615	0.615
NEW CALEDONIA	687	2.727	0.727
NEW ZEALAND	64	1.112	0.112
NICARAGUA	505	2.533	0.533
NIGER REPUBLIC	227	2.800	0.800
NIGERIA	234	3.000	1.000
NIUE ISLAND	683	3.333	1.333
NORFOLK ISLAND	672	2.444	0.444
NORWAY & SVALBAR	47	1.112	0.112
OMAN	968	3.000	1.000
PAKISTAN	92	3.000	1.000
PAKISTAN-Islamabad	92	3.000	1.000
PAKISTAN-Karachi	92-21	2.888	0.888
PAKISTAN-Lahore	92-42	3.000	1.000

Rate Table # 4, 5, 6

	Country	Minute	Minute
Country	Code	1st	Addtn'l
PALAU	680	3.000	1.00
PANAMA	507	2.533	0.53
PAPUA NEW GUNIEA	675	2.470	0.470
PARAGUAY	595	2.666	0.66
PERU	51	2.444	0.44
PERU-Lima	51-1	2.444	0.44
PHILIPPINES	63	2.333	0.33
PHILIPPINES-Manilla	63-2	2.333	0.33
POLAND	48	1.391	0.39
PORTUGAL	351	1.360	0.36
PORTUGAL-Lisbon	3511	1.360	0.36
PORTUGAL-Madeira	351(91)	1.360	0.36
QATAR	974	2.888	0.88
REUNION ISLAND	262	2.615	0.61
ROMANIA	40	1.562	0.56
RUSSIA	7	1.500	0.50
RUSSIA-Moscow	7-095	1.200	0.20
RUSSIA-St Petersburg	7-812	1.360	0.36
RWANDA	250	3.000	1.00
SAIPAN	1670	2.400	0.40
SAKHALIN	10/0	2.400	0.40
SAN MARINO	378	1.450	0.45
SAO TOME	239	3.333	0.45
SAUDIA ARABIA	966		1.33
SENEGAL	221	2.888	0.88
SERBIA		3.142	1.14
	381	1.529	0.52
SEYCHELLES	248	3.142	1.14
SIERRA LEONE	232	3.000	1.00
SINGAPORE	65	2.173	0.17
SLOVAKIA	421	1.409	0.40
SLOVENIA	386	1.272	0.27
SOLOMON ISLANDS	677	2.888	0.88
Somalia	252	3.000	1.00
SOUTH AFRICA	27	2.444	0.44
SOUTH AFRICA-Johannesburg	27-11	2.444	0.44
SPAIN	34	1.214	0.21
SPAIN-Madrid	34-1	1.214	0.21
SRI LANKA	94	3.000	1.00
ST HELENA	290	2.888	0.88
ST KITTS	1+869	2.500	0.50
ST LUCIA	1+758	2.666	0.66
ST PIERRE	508	2.533	0.53
ST VINCENT & GRENADINE	1809/1784	2.666	0.66
SUDAN	249	2.470	0.47
SURINAME	597	3.142	1.14
SWAZILAND	268	2.307	0.30
SWEDEN	46	1.090	0.09
SWITZERLAND	41	1.120	0.12
SYRIA	963	2.888	0.88
TAIWAN	886	2.177	0.17
TAIWAN-Taioei	886-2	2.177	0.17
TAJIKISTAN-7 &377	7	2.615	0.61

Siesta Telecom, Inc. Rate Table # 4, 5, 6

	Country	Minute	Minute
Country	Code	1st	Addtn'l
TANZANIA	255	2.533	0.533
THAILAND	66	2.470	0.470
THAILAND-Bangkok	66-2	2.470	0.470
TOGO	228	3.000	1.000
TONGA ISLANDS	676	3.142	1.142
TRINIDAD & TOBAGO	1+868	2.615	0.615
TUNISIA	216	2.444	0.444
TURKEY	90	2.363	0.363
TURKEY-Istanbul	90-212,216	2.363	0.363
TURKMENISTAN	993	2.666	0.666
TURKS & CAICOS I	1+649/1+469	2,533	0.533
TUVALU	688	3.142	1.142
UGANDA	256	2.470	0.470
UKRAINE	380	1.529	0.529
UNITED ARAB EMIR	971	2.533	0.533
UNITED KINGDOM	44	1.048	0.048
URUGUAY	598	2.666	0.666
UZBEKISTAN	998	2.666	0.666
VANUATU	678	3.142	1.142
VATICAN CITY	379/39-6	1.257	0.257
VENEZUELA	58	2.285	0.285
VENEZUELA-Caracas	58-2	2.210	0.210
VENEZUELA-Maricabo		2.210	0.210
VIETNAM	84	3.142	1.142
WALLIS/FUTUNA	681	2.421	0.421
WESTERN SAMOA	685	2.800	0.800
YEMEN ARAB REPUB	987	3.000	1.000
ZAIRE	243	2.888	0.888
ZAMBIA	260	2,727	0.727
ZANZIBAR	259	6.000	4.000
ZIMBABWE	263	2.470	0.470

Siesta — ecom, Inc. Dime Card. Lots 3551, 3651, 3751

	Country	Minute	Minute
Country	Code	1st	Addtn'l
US Continental		0.100	0.100
Alaska		0.232	0.232
Hawaii		0.232	0.232
Puerto Rico		0.263	0.263
US Virgin Islands		0.277	0.277
AFGHANISTAN	93	1.428	1.428
ALBANIA	355	0.588	0.588
ALGERIA	213	0.666	0.666
AMERICAN SAMOA	684	0.625	0.625
ANDORA	376	0.454	0.454
ANGOLA	244	0.714	0.714
ANGUILLA	1+264	0.833	0.833
Antarctica (Casey Base)	672	0.555	0.555
Antarctica (Scott Base)	672	0.555	0.555
ANTIGUA & BARBUD	1+268	0.833	0.833
ARGENTINA	54	0.769	0.769
ARGENTINA-BA	541	0.769	0.476
ARMENIA	374	1.111	1.111
ARUBA	297	0.588	0.588
ASCENSION ISLAND	247	1.111	1.111
AUSTRALIA	·		
Australia Ext.	61	0.188	0.188
	42	0.303	0.303
AUSTRIA AUSTRIA-vienna	43	0.212	0.212
	43-1	0.196	0.196
AZERBAIJAN	994	0.769	0.769
BAHAMAS	1+242	0.370	0.370
BAHRAIN	973	1.111	1.111
BANGLADESH	880	1.428	1.428
BARBADOS	1+246	0.909	0.909
BELARUS	375	0.666	0.666
BELGIUM	32	0.217	0.217
BELIZE	501	1.000	1.000
BENIN	229	0.909	0.909
BERMUDA	1+441	0.400	0.400
BHUTAN	975	0.833	0.833
BOLIVIA	591	1.000	1.000
BOSNIA-HERZEGOVI	387	0.588	0.588
BOTSWANA	267	0.666	0.666
BRAZIL	55	0.588	0.588
BRAZIL-Rio	55-210/21	0.454	0.454
BRAZIL-Sao Palo	55-11	0.344	0.344
BRITISH VIRGIN ISLES	1809/1284	0.588	0.588
BRUNEI	673	0.666	0.666
BULGARIA	359	0.555	0.555
BURKINA FASO	226	1.000	1.000
BURUNDI	257	1.000	1.000
CAMBODIA	855	1.428	1.428
CAMEROON	237	1.250	1.250
CANADA	1+	0.181	0.181
CANADA-Montreal	1+514	0.163	0.163
CANADA-Toronto	1+416	0.163	0.163

Siesta recom, Inc.

Country	Country Code	Minute 1st	Minute Addtn'l
CANARY ISLANDS	342	0.384	0.384
CAPE VERDE ISLAN	238		
CAYMAN ISLANDS		1.000	1.000
CENTRAL AFRICAN	1345	0.555	0.555
	236	1.666	1.666
CHAD	235	2.000	2.000
CHILE	56	0.357	0.357
CHINA(PEOPLE)	86	0.769	0.769
CHRISTMAS & COCOS	6724	0.555	0.555
COLOMBIA	57	0.625	0.625
COLOMBIA-Barranquilla	57-53	0.500	0.500
COLOMBIA-Bogota	57-1	0.277	0.277
COLOMBIA-Cali	57-2	0.344	0.344
COLOMBIA-Manizales	57-68/69	0.588	0.588
COLOMBIA-Medelin	57-4	0.357	0.357
COLOMBIA-Palmira	57-227	0.500	0.500
COLOMBIA-Pareira	57-63	0.476	0.476
COMOROS	269	1.111	1.11
CONGO	242	1.250	1.250
COOK ISLANDS	682	1.666	1.666
COSTA RICA	506	0.526	0.52
CROATIA	385	0.526	0.526
CUBA	53	0.909	0.909
CUBA-Guantanamo	53-9	0.833	0.833
CYPRUS	357	0.588	0.588
CZECH REPUBLIC	42	0.454	0.454
DENMARK	45	0.222	0.222
DIEGO GARCIA	246	1.250	1.250
DJIBOUTI	253	1.428	1.428
DOMINICA	1809/1767	0.909	0.90
DOMINICAN REPUBLIC	1+809	0.400	0.400
ECUADOR	593	0.434	0.434
EGYPT	20	1.111	1.11
EL SALVADOR	503	0.666	0.666
EQUATORIAL GUINE	240	1.428	1.428
ERITREA	291	1.666	1.66
ESTONIA	372	0.500	0.500
ETHIOPIA	251	1.250	1.250
FAEROE ISLANDS	298		
FALKLAND ISLANDS		0.500	0.500
FIJI ISLANDS	500	0.714	0.714
FINLAND	679	1.250	1.250
	358	0.227	0.227
FRANCE Paris	33	0.200	0.200
FRANCE-Paris	33-1	0.200	0.200
FRENCH ANTILLES	596	0.714	0.71
FRENCH GUYANA	594	0.714	0.71
FRENCH POLYNESIA	689	1.000	1.000
GABON	241	1.111	1.11
GAMBIA	220	0.909	0.90
GEORGIA	995	1.111	1.11
GERMANY	49	0.181	0.18
GERMANY-Berlin	49-30	0.175	0.175
GERMANY-Frankfurt	49-69	0.188	0.18

Siesta recom, Inc.

Country	Country Code	Minute 1st	Minute Addtn'l
GHANA	233	0.769	0.769
GIBRALTER	350	0.625	0.625
GREECE	30	0.526	0.526
GREECE-Athens	30-1	0.500	0.500
GREENLAND	299	0.666	0.666
GRENADA & CARRIA	1809/1473	0.909	0.909
GUADELOUPE	590	0.714	0.714
GUAM	1+671	0.263	0.263
GUATEMALA	502	0.476	0.476
GUINEA	224	0.909	0.909
GUINEA-BISSAU	245	1.428	1.428
GUYANA	592	1.111	1.11
HAITI	509	0.909	0.909
HONDURAS	504	0.909	0.909
HONG KONG	852	0.294	0.294
HUNGARY	36	0.416	0.41
ICELAND	354	0.370	0.370
INDIA	91	1.250	1.250
INDIA-Bombay	91-22	1.000	1.000
INDIA-Madras	91-44	1.000	1.000
INDIA-New Delhi	91-11	1.000	1.000
INDONESIA	62	0.714	0.714
INDONESIA-Jakarta	62-21	0.526	0.52
IRAN	98	1.428	1.42
IRAQ	964	1.666	1.666
IRELAND	353	0.238	0.238
IRELAND-Dublin	353-1	0.238	0.23
ISRAEL	972	0.243	
ISRAEL-Tel Aviv	972-3		0.30
ITALY	39	0.303	0.30
IVORY COAST		0.285	0.28
	225	1.428	1.423
JAMAICA JADANI	1+876	0.909	0.909
JAPAN	81	0.238	0.23
JAPAN-Osaka	81-6	0.238	0.23
JAPAN-Tokyo	81-3	0.188	0.18
JORDAN	982	1.250	1.250
KAZAKHSTAN 7+310,312	7	1.000	1.000
KENYA	254	1.111	1.11
KIRIBATI	685	1.666	1.66
KOREA (SOUTH)	82-0,2,9	0.400	0.400
KOREA (SOUTH)Seoul	622	0.370	0.370
KOREA NORTH	650	1.250	1.250
KUWAIT	965	1.428	1.42
KYRGYSTAN 996 & 7+ all	996,7+	1.000	1.000
LAOS	856	1.428	1.42
LATVIA	371	0.625	0.62
LEBANON	961	1.111	1.11
LESOTHO	266	0.714	0.71
LIBERIA	231	0.833	0.83
LIBYA	218	0.625	0.62
Liechtenstein	417-5	0.312	0.31
LITHUANIA	370	0.625	0.62

	Country	Minute	Minute
Country	Code	1st	Addtn'l
LUXEMBOURG	352	0.312	0.312
MACAO	853	0.666	0.666
MACEDONIA	389	0.666	0.666
MADAGASCAR	261	1.428	1.428
MALAWI	265	0.769	0.769
MALAYSIA	60	0.454	0.454
MALDIVES	960	1.250	1.250
MALI REPUBLIC	223	1.428	1.428
MALTA	356	0.434	0.434
MARIANA ISLANDS	1+670	0.588	0.588
MARISAT		#DIV/0!	#DIV/0!
MARSHALL ISLAND	692	0.588	0.588
MARTINIQUE	596	0.666	0.666
MAURITANIA	222	1.000	1.000
MAURITUS	230	1.250	1.250
MAYOTTE ISLANDS	269-6	0.909	0.909
MEXICO Band 1	52	0.294	0.294
MEXICO Band 2	52	0.294	0.294
MEXICO Band 3	52	0.294	0.294
MEXICO Band 4	52	0.294	0.29
MEXICO Band 5	52	0.294	
MEXICO Band 6			0.294
MEXICO Band 7	52 52	0.294	0.294
MEXICO Band 8		0.294	0.294
	52	0.294	0.294
MEXICO CITY	525	0.294	0.294
MICRONESIA	691	1.250	1.250
MOLDOVA	373	0.833	0.83
MONACO	377	0.303	0.30
MONGOLIA	976	1.428	1.42
MONTSERRAT	1+664	1.111	1.11
MOROCCO	212	0.769	0.769
MOZAMBIQUE	258	0.833	0.83
MYANMAR (BURMA)	95	1.428	1.42
NAKHODA		1.666	1.66
NAMIBIA	264	0.666	0.66
NAURU	674	1.250	1.250
NEPAL	977	1.428	1.428
NETHERLANDS	31	0.188	0.18
NETHERLANDS ANTI	599	0.555	0.55
NEVIS ISLAND	1+869-469	0.769	0.769
NEW CALEDONIA	687	1.111	1.11
NEW ZEALAND	64	0.217	0.217
NICARAGUA	505	0.769	0.769
NIGER REPUBLIC	227	1.111	1.11
NIGERIA	234	1.250	1.250
niue island	683	1.666	1.660
NORFOLK ISLAND	672	0.666	0.660
NORWAY & SVALBAR	47	0.200	0.200
OMAN	968	1.428	1.42
PAKISTAN	92	1.428	1.42
PAKISTAN-Islamabad	92	1.428	1.428
PAKISTAN-Karachi	92-21	1.250	1.250

Siesta recom, Inc.

Country	Country Code	Minute	Minute Addtn'l
PAKISTAN-Lahore		1st	
PALAU	92-42	1.250	1.250
	680	1.428	1.421
PANAMA	507	0.833	0.83
PAPUA NEW GUNIEA	675	0.769	0.769
PARAGUAY	595	1.111	1.11
PERU	51	0.769	0.769
PERU-Lima	51-1	0.526	0.526
PHILIPPINES	63	0.555	0.55
PHILIPPINES-Manilla	63-2	0.555	0.55
POLAND	48	0.526	0.52
PORTUGAL	351	0.476	0.47
PORTUGAL-Lisbon	3511	0.434	0.43
PORTUGAL-Madeira	351(91)	0.555	0.55
QATAR	974	1.250	1.250
REUNION ISLAND	262	0.909	0.90
ROMANIA	40	0.714	0.71
RUSSIA	7	0.714	0.71
RUSSIA-Moscow	7-095	0.294	0.29
RUSSIA-St Petersburg	7-812	0.416	0.41
RWANDA	250	1.250	1.25
SAIPAN	1670	0.555	0.55
SAKAHLIN		2.500	2.50
SAN MARINO	378	0.588	0.58
SAO TOME	239	1.666	1.66
SAUDIA ARABIA	966	1,250	1.25
SENEGAL	221	1.666	1.66
SERBIA	381	0.666	0.66
SEYCHELLES	248	1.428	1.42
SIERRA LEONE	232	1.428	1.42
SINGAPORE	65	0.416	0.41
SLOVAKIA	421	0.526	0.52
SLOVANIA	386	0.324	0.32
SOLOMON ISLANDS	677	1,250	1.25
			
Somalia	252	1.250	1.25
SOUTH AFRICA	27	0.666	0.66
SOUTH AFRICA-Johannesburg	27-11	0.476	0.47
SPAIN	34	0.322	0.32
SPAIN-Madrid	34-1	0.357	0.35
SRI LANKA	94	1.428	1.42
ST HELENA	290	1.111	1.11
ST KITTS	1+869	0.769	0.76
ST LUCIA	1+758	1.000	1.00
ST VINCENT & GRENADINE	1809/1784	1.111	1.11
ST. PIERRE	508	0.526	0.52
SUDAN	249	0.769	0.76
SURINAME	597	1.666	1.66
SWAZILAND	268	0.500	0.50
SWEDEN	46	0.169	0.16
SWITZERLAND	41	0.217	0.21
SYRIA	963	1.111	1.11
TAIWAN	886	0.434	0.43
TAIWAN-Taioei	886-2	0.294	0.29

Siesta ecom, Inc. Dime Card. Lots 3551, 3651, 3751

	Country	Minute	Minute
Country	Code	1st	Addtn'l
TAJIKISTAN-7 &377	7	0.833	0.833
TANZANIA	255	0.909	0.909
THAILAND	66	0.769	0.769
THAILAND-Bangkok	66-2	0.714	0.714
TOGO	228	1.428	1.428
TONGA ISLANDS	676	1.666	1.666
TRINIDAD & TOBAGO	1+868	0.909	0.909
TUNISIA	216	0.714	0.714
TURKEY	90	0.625	0.625
TURKEY-Istanbul	90-212,216	0.625	0.625
TURKMENISTAN	993	1.000	1.000
TURKS & CAICOS I	1+649/1+469	0.833	0.833
TUVALU	688	1.428	1.428
UGANDA	256	0.714	0.714
UKRAINE	380	0.666	0.666
UNITED ARAB EMIR	971	0.909	0.909
UNITED KINGDOM	44	0.116	0.116
URUGUAY	598	1.000	1.000
UZBEKISTAN	998	1.000	1.000
VANUATU	678	1.428	1.428
VATICAN CITY	379/39-6	0.370	0.370
VENEZUELA	58	0.588	0.588
VENEZUELA-Caracas	58-2	0.322	0.322
VENEZUELA-Maricabo		0.312	0.312
VIETNAM	84	1.666	1.666
WALLIS/FUTUNA	681	0.666	0.666
WESTERN SAMOA	685	1.111	1.111
YEMEN ARAB REPUB	987	1.250	1.250
ZAIRE	243	1.111	1.11
ZAMBIA	260	1.111	1,11
ZIMBABWE	263	0.714	0.71

Siesta Telecom, Inc. Rate Table # 3# 38 39

	a Telecom, Inc.		
Rate	Table # 34 7 3 9 3 9	- Ama	Lica CALLINGT
	Country	Minute	Minute
Country	Code	1st	Addtn'l
US Continental		0.325	0.075
Alaska		0.519	0.129
Hawaii		0.519	0.129
Puerto Rico		0.540	0.150
US Virgin Islands		0.550	0.160
CANADA	1+	0.595	0.095
CANADA-MONTREAL	1+514	0.595	0.095
CANADA-TORONTO	1+416	0.595	0.095
AFGHANISTAN	93	3.142	1.142
ALBANIA	355	1.450	0.450
ALGERIA	213	2.380	0.380
AMERICAN SAMOA	684	2.363	0.363
ANDORA	376	2.210	0.210
ANGOLA	244	2.500	0.500
ANGUILLA	1+264	2.500	0.500
Antarctica (Casey Base)	672	2.533	0.533
Antarctica (Scott Base)	672	2.533	0.533
ANTIGUA & BARBUD	1+268	2.500	0.500
ARGENTINA	54	2.533	0.533
ARGENTINA-BA	541	2.363	0.363
ARMENIA	374	2.666	0.666
ARUBA	297	2.347	0.347
ASCENSION ISLAND	247	2.888	0.888
AUSTRALIA	61	2.061	0.061
Australia Ext.		2.061	0.061
AUSTRIA	43	1.112	0.112
AUSTRIA-vienna	43-1	1.112	0.112
AZERBAIJAN	994	2.444	0.444
BAHAMAS	1+242	2.114	0.114
BAHRAIN	973	2.800	0.800
BANGLADESH	880	3.000	1.000
BARBADOS	1+246	2.571	0.571
BELARUS	375	2.400	0.400
BELGIUM	32	1.120	0.120
BELIZE	501	2.666	0.666
BENIN	229	2.727	0.727
BERMUDA	1+441	2.200	0.200
BHUTAN	975	2.533	
BOLIVIA	591	2.666	0.533
BOSNIA-HERZEGOVI	387	1.473	0.666
BOTSWANA	267	2.400	0.473 0.400
BRAZIL	55	2.347	0.347
BRAZIL-Rio	55-210/21	2.347	0.347
BRAZIL-Sao Palo	55-11	2.177	
BRITISH VIRGIN ISLES	1809/1284	2.363	0.177
BRUNEI	673	2.363	0.363
BULGARIA	359	1.428	0.400
BURKINA FASO	226	2.727	0.428
BURUNDI	257	2.666	0.666
CAMBODIA	855	3.000	
CAMEROON	237	2.888	1.000 0.888
CANARY ISLANDS	342	2.888	
CITATEL INDIGENO	342	2.160	0.160

Siesta Telecom, Inc. Rate Table # 34, 35, 36

Country	Country Code	Minute	Minute
CAPE VERDE ISLAN		1st	Addtn'l
CAYMAN ISLANDS	238	2.666	0.666
CENTRAL AFRICAN	1345	2.400	0.400
CHAD	236	3.142	1.142
CHILE	235	3.333	1.333
	56	2.145	0.145
CHINA(PEOPLE)	86	2.444	0.444
CHRISTMAS & COCOS	6724	2.320	0.320
COLOMBIA	57	2.320	0.320
COLOMBIA-Barranquilla	57-53	2.266	0.266
COLOMBIA-Bogota	57-1	2.114	0.114
COLOMBIA-Cali	57-2	2.160	0.160
COLOMBIA-Manizales	57-68/69	2.320	0.320
COLOMBIA-Medelin	57-4	2.160	0.160
COLOMBIA-Palmira	57-227	2.320	0.320
COLOMBIA-Pareira	57-63	2.320	0.320
COMOROS	269	3.000	1.000
CONGO	242	2.888	0.888
COOK ISLANDS	682	3.333	1.333
COSTA RICA	506	2.242	0.242
CROATIA	385	1.450	0.450
CUBA	53	2.727	0.727
CUBA-Guantanamo	53-9	2.500	0.500
CYPRUS	357	2.320	0.320
CZECH REPUBLIC	42	1.346	0.346
DENMARK	45	1.126	0.126
DIEGO GARCIA	246	2.888	0.888
DJIBOUTI	253	3.000	1.000
DOMINICA	1809/1767	2.666	0.666
DOMINICAN REPUBLIC	1+809	2.145	0.145
ECUADOR	593	2.266	0.266
ECUADOR-GUAYAQUILL		2.266	0.266
ECUADOR-QUITO		2.266	0.266
EGYPT	20	2.727	0.727
EL SALVADOR	503	2.363	0.363
EQUATORIAL GUINE	240	3.000	1.000
ERITREA	291	3.333	1.333
ESTONIA	372	1.360	0.360
ETHIOPIA	251	3.333	1.333
FAEROE ISLANDS	298	2.400	0.400
FALKLAND ISLANDS	500	1.562	0.400
FIJI ISLANDS	679	3.000	1.000
FINLAND	358	1.112	
FRANCE	33		0.112
FRANCEParis	33-1	1.112	0.112
FRENCH ANTILLES		1.105	0.105
FRENCH GUYANA	596	2.444	0.444
FRENCH POLYNESIA	594	2.444	0.444
	689	2.666	0.666
GAMBIA	241	3.000	1.000
GAMBIA	220	2.666	0.666
GEORGIA	995	1.900	0.900
GERMANY P. I'	49	1.094	0.094
GERMANY-Berlin	49-30	1.094	0.094

Rate Table # 34, 35, 36

Country	Country	Minute	Minute
GERMANY-Frankfurt	Code	1st	Addtn'l
GHANA	49-69	1.094	0.094
GIBRALTER	233	2.470	0.470
GREECE	350	1.562	0.562
GREECE-Athens	30	1.375	0.375
GREENLAND	30-1	1.375	0.375
GRENADA & CARRIA	299	1.500	0.500
GUADELOUPE	1809/1473	2.615	0.615
	590	2.444	0.444
GUAM	1+671	2.100	0.100
GUATEMALA	502	2.228	0.228
GUINEA	224	2.571	0.571
GUINEA-BISSAU	245	3.142	1.142
GUYANA	592	2.888	0.888
HAITI	509	2.571	0.571
HONDURAS	504	2.571	0.571
HONG KONG	852	2.088	0.088
HUNGARY	36	1.300	0.300
ICELAND	354	1.257	0.257
INDIA	91	2.888	0.888
INDIA-Bombay	91-22	2.888	0.888
INDIA-Madras	91-44	2.888	0.888
NDIA-New Delhi	91-11	2.888	0.888
INDONESIA	62	2.444	0.444
NDONESIA-Jakarta	62-21	2.444	0.444
NMARASAT		10.000	8.000
RAN	98	3.000	1.000
RAQ	964	3.142	1.142
RELAND	353	1.142	0.142
RELAND-Dublin	353-1	1.142	0.142
SRAEL	972	2.080	0.080
SRAEL-Tel Aviv	972-3	2.080	0.080
TALY	39	1.180	0.180
VORY COAST	225	3.000	1.000
AMAICA	1+876	2.571	0.571
APAN	81	2.088	*****
APAN-Osaka	81-6	2.088	0.088
APAN-Tokyo	81-3		0.088
ORDAN		2.088	0.088
	982	2.888	0.888
KAZAKHSTAN 7+310,312 KENYA	7	2.666	0.666
KIRIBATI	254	2.800	0.800
	685	3.142	1.142
KOREA (SOUTH)	82-0,2,9	2.150	0.150
KOREA (SOUTH)Seoul	622	2.150	0.150
KOREA NORTH	650	2.888	0.888
KUWAIT	965	3.000	1.000
XYRGYSTAN 996 & 7+ all	996,7+	2.666	0.666
LAOS	856	3.000	1.000
LATVIA	371	1.473	0.473
LEBANON	961	2.800	0.800
ESOTHO	266	2.444	0.444
LIBERIA	231	2.533	0.533
LIBYA	218	2.363	0.363

Siesta Telecom, Inc. Rate Table # 34, 35, 36

Country	Country Code	Minute	Minute
Liechtenstein		1st	Addtn'l
LITHUANIA	417-5	1.214	0.214
LUXEMBOURG	370	1.473	0.473
MACAO	352	1.209	0.209
	853	2.400	0.400
MACEDONIA	389	1.529	0.529
MADAGASCAR	261	3.000	1.000
MALAWI	265	2.533	0.533
MALAYSIA	60	2.228	0.228
MALDIVES	960	2.888	0.888
MALI REPUBLIC	223	3.000	1.000
MALTA	356	1.321	0.321
MARIANA ISLANDS	1+670	2.347	0.347
MARSHALL ISLAND	692	2.400	0.400
MARTINIQUE	596	2.400	0.400
MAURITANIA	222	2.800	0.800
MAURITUS	230	2.888	0.888
MAYOTTE ISLANDS	269-6	2.615	0.615
MEXICO Band 1-8 & mex city	52	2.235	0.235
MICRONESIA	691	2.888	0.888
MOLDOVA	373	2.500	0.500
MONACO	377	1.200	0.200
MONGOLIA	976	3.142	1.142
MONTSERRAT	1+664	2.800	0.800
MOROCCO	212	2.500	0.500
MOZAMBIQUE	258	2.533	0.533
MYANMAR (BURMA)	95	3.000	1.000
NAKHODA		3.142	1.142
NAMIBIA	264	2.400	0.400
NAURU	674	3.000	1.000
NEPAL	977	3.000	1.000
NETHERLANDS	31	1.128	0.128
NETHERLANDS ANTI	599	2.320	
NEVIS ISLAND	1+869-469	2.615	0.320
NEW CALEDONIA	687		0.615
NEW ZEALAND		2.727	0.727
NICARAGUA	64	1.112	0.112
NIGER REPUBLIC	505	2.533	0.533
NIGERIA	227	2.800	0.800
NIUE ISLAND	234	3.000	1.000
	683	3.333	1.333
NORFOLK ISLAND	672	2.444	0.444
NORWAY & SVALBAR	47	1.112	0.112
OMAN DARICTANI	968	3.000	1.000
PAKISTAN	92	3.000	1.000
PAKISTAN-Islamabad	92	3.000	1.000
PAKISTAN-Karachi	92-21	2.888	0.888
PAKISTAN-Lahore	92-42	3.000	1.000
PALAU	680	3.000	1.000
PANAMA	507	2.533	0.533
PAPUA NEW GUNIEA	675	2.470	0.470
PARAGUAY	595	2.666	0.666
PERU	51	2.444	0.444
PERU-Lima	51-1	2.444	0.444

Siesta Telecom, Inc. Rate Table # 34, 35, 36

Country	Country Code	Minute 1st	Minute Addtn'l
PHILIPPINES	63	2.333	0.333
PHILIPPINES-Manilla	63-2	2.333	0.333
POLAND	48	1.375	0.375
PORTUGAL	351	1.360	0.360
PORTUGAL-Lisbon	3511	1.360	0.360
PORTUGAL-Madeira	351(91)	1.360	0.360
QATAR	974	2.888	
REUNION ISLAND	262	2.615	0.888
ROMANIA	40	1.562	0.615
RUSSIA	7	1.500	0.562
RUSSIA-Moscow	7-095		0.500
RUSSIA-St Petersburg		1.200	0.200
RWANDA	7-812	1.360	0.360
SAIPAN	250	3.000	1.000
SAKHALIN	1670	2.400	0.400
SAN MARINO	270	2.400	0.400
SAO TOME	378	1.450	0.450
	239	3.333	1.333
SAUDIA ARABIA	966	2.888	0.888
SENEGAL CERRIA	221	3.142	1.142
SERBIA	381	1.529	0.529
SEYCHELLES	248	3.142	1.142
SIERRA LEONE	232	3.000	1.000
SINGAPORE	65	2.173	0.173
SLOVAKIA	421	1.409	0.409
SLOVENIA	386	1.272	0.272
SOLOMON ISLANDS	677	2.888	0.888
Somalia	252	3.000	1.000
SOUTH AFRICA	27	2.444	0.444
SOUTH AFRICA-Johannesburg	27-11	2.444	0.444
SPAIN	34	1.214	0.214
SPAIN-Madrid	34-1	1.214	0.214
SRI LANKA	94	3.000	1.000
ST HELENA	290	2.888	0.888
ST KITTS	1+869	2.500	0.500
ST LUCIA	1+758	2.666	0.666
ST PIERRE	508	2.533	0.533
ST VINCENT & GRENADINE	1809/1784	2.666	0.666
SUDAN	249	2.470	0.470
SURINAME	597	3.142	1.142
SWAZILAND	268	2.307	0.307
SWEDEN	46	1.090	0.090
SWITZERLAND	41	1.120	0.120
SYRIA	963	2.888	0.888
ľAIWAN	886	2.177	0.177
TAIWAN-Taioei	886-2	2.177	0.177
l'AJIKISTAN-7 &377	7	2.615	0.615
l'ANZANIA	255	2.533	0.533
THAILAND	66	2.470	0.333
THAILAND-Bangkok	66-2		
rogo	228	2.470	0.470
TONGA ISLANDS		3.000	1.000
TRINIDAD & TOBAGO	676	3.142	1.142
TAIMIDAD & TORAGO	1+868	2.615	0.615

Rate Table # 34, 35, 36

_	Country	Minute	Minute
Country	Code	1st	Addtn'l
TUNISIA	216	2.444	0.444
TURKEY	90	2.363	0.363
TURKEY-Istanbul	90-212,216	2.363	0.363
TURKMENISTAN	993	2.666	0.666
TURKS & CAICOS I	1+649/1+469	2.533	0.533
TUVALU	688	3.142	1.142
UGANDA	256	2.470	0.470
UKRAINE	380	1.529	0.529
UNITED ARAB EMIR	971	2.533	0.533
UNITED KINGDOM	44	1.048	0.048
URUGUAY	598	2.666	0.666
UZBEKISTAN	998	2.666	0.666
VANUATU	678	3.142	1.142
VATICAN CITY	379/39-6	1.257	0.257
VENEZUELA	58	2.285	0.285
VENEZUELA-Caracas	58-2	2.210	0.210
VENEZUELA-Maricabo		2.210	0.210
VIETNAM	84	3.142	1.142
WALLIS/FUTUNA	681	2,444	0.444
WESTERN SAMOA	685	2.800	0.800
YEMEN ARAB REPUB	987	3.000	1.000
ZAIRE	243	2.888	0.888
ZAMBIA	260	2.727	0.727
ZIMBABWE	263	2.470	0.470

Siesta T	Telecom, Inc. ble # 34, 35, 36	- Amini	ICA CAL	Linu	2
Country	Country Code	Minute 1st	Minute Addtn'l		
ALASKA INBOUND		0.220	0.220	l	
HAWAII INBOUND	1	0.220	0.220		
PUERTO RICO INBOUND		0.290	0.290		

Country	Country	Minute	Minute
Country	Code	1st	Addtn'l
ALASKA INBOUND		0.220	0.220
HAWAII INBOUND		0.220	0.220
PUERTO RICO INBOUND		0.290	0.290
US VIRGIN ISLANDS INBOUND		0.290	0.290
CANADA INBOUND		0.470	0.470
GUAM INBOUND	1+671	0.150	0.150
US Continental		0.295	0.045
Alaska		0.500	0.110
Hawaii		0.500	0.110
Puerto Rico		0.525	0.135
US Virgin Islands		0.535	0.145
CANADA	1+	0.585	0.085
CANADA-MONTREAL	1+514	0.585	0.085
CANADA-TORONTO	1+416	0.585	0.085
AFGHANISTAN	93	3.142	1.142
ALBANIA	355	1.450	0.450
ALGERIA	213	2.380	0.450
AMERICAN SAMOA	684		
ANDORA		2.363	0.363
ANGOLA	376	2.210	0.210
ANGUILLA	244	2.500	0.500
	1+264	2.500	0.500
Antarctica (Casey Base)	672	2.533	0.533
Antarctica (Scott Base)	672	2.533	0.533
ANTIGUA & BARBUD	1+268	2.500	0.500
ARGENTINA	54	2.533	0.533
ARGENTINA-BA	541	2.363	0.363
ARMENIA	374	2.666	0.666
ARUBA	297	2.347	0.347
ASCENSION ISLAND	247	2.888	0.888
AUSTRALIA	61	2.061	0.061
Australia Ext.		2.061	0.061
AUSTRIA	43	1.112	0.112
AUSTRIA-vienna	43-1	1.112	0.112
AZERBAIJAN	994	2.444	0.444
BAHAMAS	1+242	2.114	0.114
BAHRAIN	973	2.800	0.800
BANGLADESH	880	3.000	1.000
BARBADOS	1+246	2.571	0.571
BELARUS	375	2.400	0.400
BELGIUM	32	1.120	0.120
BELIZE	501	2.666	0.666
BENIN	229	2.727	0.727
BERMUDA	1+441	2.200	0.200
BHUTAN	975	2.533	0.533
BOLIVIA	591	2.666	0.666
BOSNIA-HERZEGOVI	387	1.473	0.473
BOTSWANA	267	2.400	0.400
BRAZIL	55	2.400	0.400
BRAZIL-Rio	55-210/21		
BRAZIL-Sao Palo	55-210/21	2.347	0.347
BRITISH VIRGIN ISLES	1809/1284	2.177	0.177
BRUNEI		2.363	0.363
DICOLARI	673	2.400	0.400

Siesta Telecom, Inc. Rate Table # 34, 35, 36

Country	Country	Minute	Minute
Country	Code	1st	Addtn'l
BULGARIA	359	1.428	0.428
BURKINA FASO	226	2.727	0.72
BURUNDI	257	2.666	0.666
CAMBODIA	855	3.000	1.000
CAMEROON	237	2.888	0.888
CANARY ISLANDS	342	2.160	0.160
CAPE VERDE ISLAN	238	2.666	0.666
CAYMAN ISLANDS	1345	2.400	0.400
CENTRAL AFRICAN	236	3.142	1.142
CHAD	235	3.333	1.333
CHILE	56	2.145	0.145
CHINA(PEOPLE)	86	2,444	0.444
CHRISTMAS & COCOS	6724	2.320	0.320
COLOMBIA	57	2.320	0.320
COLOMBIA-Barranquilla	57-53	2.266	0.266
COLOMBIA-Bogota	57-1	2.114	0.114
COLOMBIA-Cali	57-2	2.160	0.160
COLOMBIA-Manizales	57-68/69	2.320	0.320
COLOMBIA-Medelin	57-4	2.160	0.160
COLOMBIA-Palmira	57-227	2.320	0.320
COLOMBIA-Pareira	57-63	2.320	0.320
COMOROS	269	3.000	1.000
CONGO	242	2.888	0.888
COOK ISLANDS	682		
COSTA RICA	506	3.333	1.333
CROATIA	385		0.242
CUBA	53	1.450	0.450
CUBA-Guantanamo	53-9	2.727	0.727
CYPRUS	357	2.500	0.500
CZECH REPUBLIC	42	2.320	0.320
DENMARK		1.346	0.346
DIEGO GARCIA	45	1.126	0.126
OJIBOUTI	246	2.888	0.888
T	253	3.000	1.000
DOMINICA NI PEDI IDI IC	1809/1767	2.666	0.666
DOMINICAN REPUBLIC	1+809	2.145	0.145
ECUADOR CHAVAOUTU	593	2.266	0.266
ECUADOR-GUAYAQUILL		2.266	0.266
ECUADOR-QUITO		2.266	0.266
EGYPT	20	2.727	0.727
EL SALVADOR	503	2.363	0.363
EQUATORIAL GUINE	240	3.000	1.000
ERITREA	291	3.333	1.333
ESTONIA	372	1.360	0.360
ETHIOPIA	251	3.333	1.333
FAEROE ISLANDS	298	2.400	0.400
FALKLAND ISLANDS	500	1.562	0.562
FIJI ISLANDS	679	3.000	1.000
INLAND	358	1.112	0.112
FRANCE	33	1.112	0.112
FRANCEParis	33-1	1.105	0.105
RENCH ANTILLES	596	2.444	0.444
RENCH GUYANA	594	2.444	0.444

Siesta Telecom, Inc. Rate Table # 34, 35, 36

Country	Country Code	Minute 1st	Minute Addtn'l
FRENCH POLYNESIA	689	2.666	0.666
GABON	241	3.000	1.000
GAMBIA	220	2.666	0.666
GEORGIA	995	1.900	0.900
GERMANY	49	1.094	0.094
GERMANY-Berlin	49-30	1.094	0.094
GERMANY-Frankfurt	49-69	1.094	0.094
GHANA	233	2.470	0.470
GIBRALTER	350	1.562	0.562
GREECE	30	1.375	0.375
GREECE-Athens	30-1	1.375	0.375
GREENLAND	299	1.500	0.500
GRENADA & CARRIA	1809/1473	2.615	0.615
GUADELOUPE	590	2.444	0.444
GUAM	1+671	2.100	0.100
GUATEMALA	502	2.228	0.138
GUINEA	224	2.571	0.571
GUINEA-BISSAU	245	3.142	1.142
GUYANA	592	2.888	0.888
HAITI	509	2.571	0.571
HONDURAS	504	2.571	0.571
HONG KONG	852	2.088	0.088
HUNGARY	36	1.300	0.300
ICELAND	354	1.257	0.257
INDIA	91	2.888	0.888
INDIA-Bombay	91-22	2.888	0.888
INDIA-Madras	91-44	2.888	0.888
NDIA-New Delhi	91-11	2.888	0.888
INDONESIA	62	2.444	0.444
NDONESIA-Jakarta	62-21	2.444	0.444
NMARASAT	- UZ-Z1	2.777	V.TTT
IRAN	98	3.000	1.000
RAQ	964	3.142	1.142
RELAND	353	1.142	0.142
RELAND-Dublin	353-1	1.142	0.142
SRAEL	972	2.080	0.142
SRAEL-Tel Aviv	972-3	2.080	0.080
TALY	39	1.180	0.080
VORY COAST	225	3.000	1.000
AMAICA	1+876	2.571	
APAN	81		0.571
APAN-Osaka	81-6	2.088	0.088
APAN-Tokyo	81-3	2.088	0.088
ORDAN	982	2.888	0.088
XAZAKHSTAN 7+310,312	7	2.666	
KENYA	254	2.800	0.666
KIRIBATI	685		0.800
KOREA (SOUTH)	82-0,2,9	3.142	1.142
KOREA (SOUTH)Seoul	622	2.150	0.150
COREA NORTH	650	2.150	0.150
CUWAIT	965	2.888	0.888
		3.000	1.000
KYRGYSTAN 996 & 7+ all	996,7+	2.666	0.666

Rate Table # 34, 35, 36

	Country	Minute	Minute
Country	Code	1st	Addtn'l
LAOS	856	3.000	1.000
LATVIA	371	1.473	0.473
LEBANON	961	2.800	0.800
LESOTHO	266	2.444	0.444
LIBERIA	231	2.533	0.533
LIBYA	218	2.363	0.363
Liechtenstein	417-5	1.214	0.214
LITHUANIA	370	1.473	0.473
LUXEMBOURG	352	1.209	0.209
MACAO	853	2.400	0.400
MACEDONIA	389	1.529	0.529
MADAGASCAR	261	3.000	1.000
MALAWI	265	2.533	0.533
MALAYSIA	60	2.228	0.228
MALDIVES	960	2.888	0.228
MALI REPUBLIC	223	3.000	
MALTA	356		1.000
MARIANA ISLANDS		1.321	0.321
MARSHALL ISLAND	1+670	2.347	0.347
MARTINIQUE	692	2.400	0.400
MAURITANIA	596	2.400	0.400
MAURITUS	222	2.800	0.800
MAYOTTE ISLANDS	230	2.888	0.888
	269-6	2.615	0.615
MEXICO Band 1	52	1.585	0.085
MEXICO Band 2	52	1.613	0.113
MEXICO Band 3	52	1.680	0.180
MEXICO Band 4	52	1.680	0.180
MEXICO Band 5	52	1.680	0.180
MEXICO Band 6	52	1.680	0.180
MEXICO Band 7	52	1.680	0.180
MEXICO Band 8	52	1.680	0.180
MEXICO CITY	525	1.613	0.113
MICRONESIA	691	2.888	0.888
MOLDOVA	373	2.500	0.500
MONACO	377	1.200	0.200
MONGOLIA	976	3.142	1.142
MONTSERRAT	1+664	2.800	0.800
MOROCCO	212	2.500	0.500
MOZAMBIQUE	258	2.533	0.533
MYANMAR (BURMA)	95	3.000	1.000
NAKHODA		3.142	1.142
NAMIBIA	264	2.400	0.400
NAURU	674	3.000	1.000
NEPAL	977	3.000	1.000
NETHERLANDS	31	1.128	0.128
NETHERLANDS ANTI	599	2.320	0.320
NEVIS ISLAND	1+869-469	2.615	0.615
NEW CALEDONIA	687	2.727	0.727
NEW ZEALAND	64	1.112	0.112
NICARAGUA	505	2.533	0.533
NIGER REPUBLIC	227	2.800	0.800
NIGERIA	234	3.000	1.000

Siesta Telecom, Inc. Rate Table # 34, 35, 36

	Country	Minute	Minute
Country	Code	1st	Addtn'l
NIUE ISLAND	683	3.333	1.333
NORFOLK ISLAND	672	2.444	0.444
NORWAY & SVALBAR	47	1.112	0.112
OMAN	968	3.000	1.000
PAKISTAN	92	3.000	1.000
PAKISTAN-Islamabad	92	3.000	1.000
PAKISTAN-Karachi	92-21	2.888	0.888
PAKISTAN-Lahore	92-42	3.000	1.000
PALAU	680	3.000	1.000
PANAMA	507	2.533	0.533
PAPUA NEW GUNIEA	675	2.470	0.470
PARAGUAY	595	2.666	0.666
PERU	51	2.444	0.444
PERU-Lima	51-1	2.444	0.444
PHILIPPINES	63	2.333	0.333
PHILIPPINES-Manilla	63-2	2.333	0.333
POLAND	48	1.391	0.391
PORTUGAL	351	1.360	
PORTUGAL-Lisbon	3511		0.360
PORTUGAL-Madeira		1.360	0.360
QATAR	351(91) 974	1.360	0.360
REUNION ISLAND		2.888	0.888
ROMANIA	262	2.615	0.615
RUSSIA	40	1.562	0.562
RUSSIA-Moscow	7	1.500	0.500
	7-095	1.200	0.200
RUSSIA-St Petersburg	7-812	1.360	0.360
RWANDA	250	3.000	1.000
SAIPAN	1670	2.400	0.400
SAKHALIN	ļ. <u>.</u>		
SAN MARINO	378	1.450	0.450
SAO TOME	239	3.333	1.333
SAUDIA ARABIA	966	2.888	0.888
SENEGAL	221	3.142	1.142
SERBIA	381	1.529	0.529
SEYCHELLES	248	3.142	1.142
SIERRA LEONE	232	3.000	1.000
SINGAPORE	65	2.173	0.173
SLOVAKIA	421	1.409	0.409
SLOVENIA	386	1.272	0.272
SOLOMON ISLANDS	677	2.888	0.888
Somalia	252	3.000	1.000
SOUTH AFRICA	27	2.444	0.444
SOUTH AFRICA-Johannesburg	27-11	2.444	0.444
SPAIN	34	1.214	0.214
SPAIN-Madrid	34-1	1.214	0.214
SRI LANKA	94	3.000	1.000
ST HELENA	290	2.888	0.888
ST KITTS	1+869	2.500	0.500
ST LUCIA	1+758	2.666	0.666
ST PIERRE	508	2.533	0.533
T VINCENT & GRENADINE	1809/1784	2.666	0.666
SUDAN	249	2.470	0.470

Siesta Telecom, Inc. Rate Table # 34, 35, 36

Country	Country	Minute	Minute
Country	Code	1st	Addtn'l
SURINAME	597	3.142	1.142
SWAZILAND	268	2.307	0.307
SWEDEN	46	1.090	0.090
SWITZERLAND	41	1.120	0.120
SYRIA	963	2.888	0.888
TAIWAN	886	2.177	0.177
TAIWAN-Taioei	886-2	2.177	0.177
TAJIKISTAN-7 &377	7	2.615	0.615
TANZANIA	255	2.533	0.533
THAILAND	66	2.470	0.470
THAILAND-Bangkok	66-2	2.470	0.470
TOGO	228	3.000	1.000
TONGA ISLANDS	676	3.142	1.142
TRINIDAD & TOBAGO	1+868	2.615	0.615
TUNISIA	216	2.444	0.444
ľURKEY	90	2.363	0.363
TURKEY-Istanbul	90-212,216	2.363	0.363
TURKMENISTAN	993	2.666	0.666
TURKS & CAICOS I	1+649/1+469	2.533	0.533
ΓUVALU	688	3.142	1.142
UGANDA	256	2.470	0.470
JKRAINE	380	1.529	0.529
JNITED ARAB EMIR	971	2.533	0.533
JNITED KINGDOM	44	1.048	0.048
JRUGUAY	598	2.666	0.666
JZBEKISTAN	998	2.666	0.666
VANUATU	678	3.142	1.142
VATICAN CITY	379/39-6	1.257	0.257
VENEZUELA	58	2.285	0.285
VENEZUELA-Caracas	58-2	2.210	0.210
VENEZUELA-Maricabo	302	2.210	0.210
VIETNAM	84	3.142	1.142
WALLIS/FUTUNA	681	2.421	0.421
WESTERN SAMOA	685	2.800	0.800
YEMEN ARAB REPUB	987	3.000	1.000
ZAIRE	243	2.888	0.888
ZAMBIA	260	2.727	0.888
ZANZIBAR	259	6.000	4.000
ZIMBABWE	263	2.470	0.470

Siest elecom, Inc.
Rate Table # 26 CALLING USA

Rate Table # 26	CALLING USA			
	Country	Minute	Minute	
Country	Code	1st	Addtn'l	
ALASKA INBOUND		0.220	0.220	
HAWAII INBOUND		0.050	0.050	
PUERTO RICO INBOUND		0.150	0.150	
US VIRGIN ISLANDS INBOUND		0.150	0.150	
CANADA INBOUND		0.470	0.470	
GUAM INBOUND	1+671	0.150	0.150	
US Continental		0.519	0.029	
Alaska		0.510	0.120	
Hawaii		0.510	0.120	
Puerto Rico		0.510	0.120	
US Virgin Islands		0.510	0.120	
AFGHANISTAN	93	2.340	0.840	
ALBANIA	355	2.266	0.266	
ALGERIA	213	2.285	0.285	
AMERICAN SAMOA	684	1.808	0.308	
ANDORA	376	1.694	0.194	
ANGOLA	244	2.363	0.363	
ANGUILLA	1+264	2.066	0.566	
Antarctica (Casey Base)	672	1.783	0.283	
Antarctica (Scott Base)	672	1.783	0.283	
ANTIGUA & BARBUD	1+268	1.972	0.472	
ARGENTINA	54	1.869	0.369	
ARGENTINA-BA	541	1.707	0.207	
ARMENIA	374	2.116	0.616	
ARUBA	297	1.840	0.340	
ASCENSION ISLAND	247	2.116	0.616	
AUSTRALIA	61	1.574	0.074	
AUSTRALIA EXT	61	1.574	0.074	
AUSTRIA	43	2.029	0.029	
AUSTRIA-VIENNA	43-1	2.029	0.029	
AZERBAIJAN	994	1.870	0.370	
BAHAMAS	1+242	1.606	0.106	
BAHRAIN	973	2.615	0.615	
BANGLADESH	880	2.818	0.818	
BARBADOS	1+246	2.000	0.500	
BELARUS	375	1.870	0.370	
BELGIUM	32	2.029	0.029	
BELIZE	501	2.066	0.566	
BENIN	229	2.533	0.533	
BERMUDA	1+441	1.688	0.188	
BHUTAN	975	2.444	0.188	
BOLIVIA	591	2.400	0.400	
BOSNIA-HERZEGOVI	387	2.320	0.320	
BOTSWANA	267	2.266	0.326	
BRAZIL	55	1.826	0.326	
BRAZIL-Rio	55-210/21	1.742	0.326	
BRAZIL-Sao Palo	55-11	1.585	0.085	
BRITISH VIRGIN ISLES	1809/1284	1.840	0.083	
BRUNEI	673	1.870	0.370	
BULGARIA	359	2.296		
BURKINA FASO	226		0.296	
BURUNDI	257	2.533	0.533	
CORUITOI	23/	2.533	0.533	

Siest elecom, Inc. Rate Table # 26

Country	Country Code	Minute 1st	Minute Addtn'l
CAMBODIA	855	2.692	
CAMEROON	237	2.692	0.692
CANADA	1+		0.727
CANADA-MONTREAL	1+514	0.550	0.050
CANADA-TORONTO	1+416	0.550	0.050
CANARY ISLANDS		0.550	0.050
CAPE VERDE ISLAN	342	2.133	0.133
CAYMAN ISLANDS	238	2.533	0.533
CENTRAL AFRICAN	1345	1.840	0.340
CHAD	236	2.800	0.800
CHILE	235	3.142	1.142
	56	1.630	0.130
CHINA(PEOPLE)	86	2.300	0.300
CHRISTMAS & COCOS	6724	1.836	0.336
COLOMBIA	57	1.783	0.283
COLOMBIA-Barranquilla	57-53	1.594	0.094
COLOMBIA-Bogota	57-1	1.577	0.077
COLOMBIA-Cali	57-2	1.594	0.094
COLOMBIA-Manizales	57-68/69	1.783	0.283
COLOMBIA-Medelin	57-4	1.594	0.094
COLOMBIA-Palmira	57-227	1.783	0.283
COLOMBIA-Pareira	57-63	1.783	0.283
COMOROS	269	2.666	0.666
CONGO	242	2.666	0.666
COOK ISLANDS	682	2.733	1.233
COSTA RICA	506	1.742	0.242
CROATIA	385	2.275	0.275
CUBA	53	2.400	0.400
CUBA-Guantanamo	53-9	1.925	0.425
CYPRUS	357	2.200	0.200
CZECH REPUBLIC	42	2.228	0.228
DENMARK	45	2.029	0.029
DIEGO GARCIA	246	2.727	0.727
DJIBOUTI	253	2.800	0.800
DOMINICA	1809/1767	2.066	0.566
DOMINICAN REPUBLIC	1+809	1.600	0.100
ECUADOR	593	1.688	0.188
ECUADOR-GUAYAKILL	593	1.688	0.188
ECUADOR-QUITO	593	1.688	0.188
EGYPT	20	2.571	0.188
EL SALVADOR	503	1.783	
EQUATORIAL GUINE	240		0.283
ERITREA	291	2.800	0.800
ESTONIA	372	3.000	1.000
ETHIOPIA		2.177	0.177
FAEROE ISLANDS	251	2.888	0.888
FAEROE ISLANDS	298	1.886	0.386
FIJI ISLANDS	500	2.285	0.285
	679	2.425	0.925
FINLAND	358	2.088	0.088
FRANCE	33	2.029	0.029
RANCE-PARIS	33-1	2.029	0.029
FRENCH ANTILLES	596	1.925	0.425
FRENCH GUYANA	594	1.925	0.425

Siest: :lecom, Inc. Rate Table # 26

Country	Country	Minute	Minute
FRENCH POLYNESIA	Code	1st	Addtn'l
GABON	689	2.116	0.616
GAMBIA	241	2.666	0.666
GEORGIA	220	2.533	0.533
GERMANY	995	2.533	0.533
	49	2.029	0.029
GERMANY-BERLIN	49-30	2.029	0.029
GERMANY-FRANKFURT	49-69	2.029	0.029
GHANA	233	2.347	0.347
GIBRALTER	350	2.347	0.347
GREECE	30	2.266	0.266
GREECE-ATHENS	30-1	2.160	0.160
GREENLAND	299	2.266	0.266
GRENADA & CARRIA	1809/1473	2.066	0.566
GUADELOUPE	590	1.925	0.425
GUAM	1+671	1.605	0.105
GUATEMALA	502	1.670	0.170
GUINEA	224	2.533	0.533
GUINEA-BISSAU	245	3.000	1.000
GUYANA	592	2.240	0.740
HAITI	509	1.947	0.447
HONDURAS	504	1.904	0.404
HONG KONG	852	2.064	0.064
HUNGARY	36	2.200	0.200
ICELAND	354	2.133	0.133
INDIA	91	2.580	0.580
INDIA-Bombay	91-22	2.514	0.514
INDIA-Madras	91-44	2.514	0.514
INDIA-New Delhi	91-11	2.514	0.514
INDONESIA	62	2.260	0.260
INDONESIA-Jakarta	62-21	2.260	0.260
INMARISAT		8.000	6.000
IRAN	98	2.571	0.571
IRAQ	964	2.888	0.888
IRELAND	353	2.029	0.029
RELAND-DUBLIN	353-1	2.029	0.029
ISRAEL.	972	2.061	0.061
SRAEL-Tel Aviv	972-3	2.061	0.061
TALY	39	2.080	0.080
VORY COAST	225	2.800	0.800
AMAICA	1+876	1.972	0.472
APAN	81	1.574	0.074
APAN-Osaka	81-6	1.574	0.074
APAN-Tokyo	81-3	1.574	0.074
ORDAN	982	2.533	0.533
KAZAKHSTAN 7+310,312	7	2.116	0.616
KENYA	254	2.666	0.666
KIRIBATI	685	2.733	1.233
KOREA (SOUTH)	82-0,2,9	2.090	0.090
KOREA (SOUTH)Seoul	622	2.090	0.090
KOREA NORTH	650	2.425	0.925
XUWAIT	965	2.666	0.666
CYRGYSTAN 996 & 7+ all	996,7+	2.240	0.740

Siest: lecom, Inc. Rate Table # 26

Country	Country	Minute	Minute
LAOS	Code	1st	Addtn'l
LATVIA	856	2.720	0.720
	371	2.320	0.320
LEBANON	961	2.470	0.470
LESOTHO	266	2.320	0.320
LIBERIA	231	2.444	0.444
LIBYA	218	2.320	0.320
Liechtenstein	417-5	2.080	0.080
LITHUANIA	370	2.320	0.320
LUXEMBOURG	352	2.080	0.080
MACAO	853	2.281	0.281
MACEDONIA	389	2.380	0.380
MADAGASCAR	261	2.425	0.925
MALAWI	265	2.444	0.444
MALAYSIA	60	2.156	0.156
MALDIVES	960	2.240	0.740
MALI REPUBLIC	223	2.888	0.888
MALTA	356	2.222	0.222
MARIANA ISLANDS	1+670	1.870	0.370
MARSHALL ISLAND	692	1.870	0.370
MARTINIQUE		1.854	0.354
MAURITANIA	222	2.240	0.740
MAURITUS	230	2.425	0.925
MAYOTTE ISLANDS	269-6	2.116	0.616
MEXICO Band 1	52	2.088	0.018
MEXICO Band 2	52	2.088	
MEXICO Band 3	52	2.088	0.088
MEXICO Band 4	52		0.088
MEXICO Band 5	52	2.088	0.088
MEXICO Band 6		2.088	0.088
MEXICO Band 7	52	2.088	0.088
MEXICO Band 8	52	2.088	0.088
MEXICO CITY	52	2.088	0.088
MICRONESIA	525	2.088	0.088
MOLDOVA	691	2.240	0.740
	373	2.028	0.528
MONACO	377	2.080	0.080
MONGOLIA	976	2.782	0.782
MONTSERRAT	1+664	2.208	0.708
MOROCCO	212	2.363	0.363
MOZAMIQUE	258	2.470	0.470
MYANMAR (BURMA)	95	2.720	0.720
NAKHODA		2.733	1.233
NAMIBIA	264	2.380	0.380
NAURU	674	2.425	0.925
NEPAL	977	2.425	0.925
NETHERLANDS	31	2.029	0.029
NETHERLANDS ANTI	599	1.783	0.283
NEVIS ISLAND	1+869-469	2.066	0.566
NEW CALEDONIA	687	2.240	0.740
NEW ZEALAND	64	1.627	0.127
VICARAGUA	505	2.320	0.320
NIGER REPUBLIC	227	2.666	0.666
VIGERIA	234	2.800	0.800

Siest: lecom, Inc. Rate Table # 26

	Country	Minute	Minute
Country	Code	1st	Addtn'l
NIUE ISLAND	683	2.733	1.233
NORFOLK ISLAND	672	1.925	0.425
NORWAY & SVALBAR	47	2.029	0.029
OMAN	968	2.800	0.800
PAKISTAN	92	2.692	0.692
PAKISTAN-Islamabad	92	2.692	0.692
PAKISTAN-Karachi	92-21	2.692	0.692
PAKISTAN-Lahore	92-42	2.692	0.692
PALAU	680	2.425	0.925
PANAMA	507	2.400	0.400
PAPUA NEW GUNIEA	675	2.028	0.528
PARAGUAY	595	2.066	0.566
PERU	51	1.840	0.340
PERU-Lima	51-1	1.712	0.212
PHILIPPINES	63	2.180	0.212
PHILIPPINES-Manilla	63-2	2.180	0.180
POLAND	48		·
PORTUGAL	351	2.266	0.266
PORTUGAL-LISBON	3511	2.250	0.250
PORTUGAL-MADEIRA		2.145	0.145
QATAR	351(91)	2.250	0.250
REUNION ISLAND	974	2.615	0.615
ROMANIA	262	1.972	0.472
RUSSIA	40	2.400	0.400
	7	2.333	0.333
RUSSIA-MOSCOW	7-095	2.080	0.080
RUSSIA-ST PETERSBURG	7-812	2.080	0.080
RWANDA	250	2.727	0.727
SAIPAN	1670	2.225	0.225
SAKAHLIN		3.350	1.850
SAN MARINO	378	2.320	0.320
SAO TOME	239	3.000	1.000
SAUDIA ARABIA	966	2.666	0.666
SENEGAL	221	3.000	1.000
SERBIA	381	2.380	0.380
SEYCHELLES	248	3.000	1.000
SIERRA LEONE	232	2.800	0.800
SINGAPORE	65	2.128	0.128
SLOVAKIA	421	2.266	0.266
SLOVENIA	386	2.177	0.177
SOLOMON ISLANDS	677	2.425	0.925
Somalia	252	2.727	0.727
SOUTH AFRICA	27	2.285	0.285
SOUTH AFRICA-JOHANNESBU	27-11	2.285	0.285
SPAIN	34	2.080	0.080
SPAIN-MADRID	34-1	2.080	0.080
SRI LANKA	94	2.425	0.925
ST HELENA	290	2.350	0.850
ST KITTS	1+869	1.925	0.425
ST LUCIA	1+758	2.066	0.566
ST VINCENT & GRENADINE	1809/1784	2.066	0.566
ST. PIERRE	508	1.783	0.283
SUDAN	249	2.363	0.363

Siesta lecom, Inc. Rate Table # 26

Country	Country	Minute	Minute
SURINAME	Code	1st	Addtn'l
SWAZILAND	597	2.562	1.062
SWEDEN	268	2.200	0.200
SWITZERLAND	46	2.029	0.029
SYRIA	41	2.029	0.029
TAIWAN	963	2.615	0.615
	886	2.120	0.120
TAIWAN-Taioei	886-2	2.120	0.120
TAJIKISTAN-7 &377 TANZANIA	7	2.028	0.528
	255	2.400	0.400
THAILAND	66	2.327	0.327
THAILAND-Bangkok	66-2	1.836	0.336
TOGO	228	2.425	0.925
TONGA ISLANDS	676	2.733	1.233
TRINIDAD & TOBAGO	1+868	2.066	0.566
TUNISIA	216	2.347	0.347
TURKEY	90	1.911	0.411
TURKEY-Istanbul	90-212,216	1.911	0.411
TURKMENISTAN	993	2.240	0.740
TURKS & CAICOS I	1+649/1+469	1.972	0.472
TUVALU	688	2.425	0.925
UGANDA	256	2.400	0.400
UKRAINE	380	2.363	0.363
UNITED ARAB EMIR	971	2.380	0.380
UNITED KINGDOM	44	2.025	0.025
URUGUAY	598	2.000	0.500
UZBEKISTAN	998	2.116	0.616
VANUATU	678	2.425	0.925
VATICAN CITY	379/39-6	2.177	0.177
VENEZUELA	58	1.712	0.212
VENEZUELA-Caracas	58-2	1.606	0.106
VENEZUELA-Maricabo		1.606	0.106
VIETNAM	84	2.857	0.857
WALLIS/FUTUNA	681	1.911	0.411
WESTERN SAMOA	685	2.116	0.616
YEMEN ARAB REPUB	987	2.666	0.666
ZAIRE	243	2.615	0.615
ZAMBIA	260	2.615	0.615
ZANZIBAR	259	4.666	2.666
ZIMBABWE	263	2.285	0.285

RUTLEDGE, ECENIA, PURNELL & HOFFMAN

PROFESSIONAL ASSOCIATION ATTORNEYS AND COUNSELORS AT LAW

STEPHEN A. ECENIA JOHN R. ELLIS KENNETH A. HOFFMAN THOMAS W. KONRAD MICHAEL G. MAIDA J. STEPHEN MENTON R. DAVID PRESCOTT

HAROLD F. X. PURNELL

GARY R. RUTLEDGE

POST OFFICE BOX 551, 32302-0551 215 SOUTH MONROE STREET, SUITE 420 TALLAHASSEE, FLORIDA 32301-1841

TELEPHONE (850) 681-6788

February 1, 2000

TELECOPIER (850) 681-6515

OF COUNSEL: CHARLES F. DUDLEY

Ms. Blanca S. Bayo, Director Division of Records and Reporting Florida Public Service Commission 2540 Shumard Oak Boulevard Betty Easley Conference Center, Room 110 Tallahassee, Florida 32399-0850

HAND DELIVERY

DATE

FEB 02 2003

Re: Application of Siesta Telecom, Inc. for Interexchange Certificate 000120-73

Dear Ms. Bayo:

Enclosed for filing are the original and six copies of Siesta Telecom, Inc.'s application for an original certificate to provide interexchange telecommunications service, together with a check in the amount of \$250.00 for the application fee.

Please date stamp and return the enclosed copy of this letter and extra copy of the application, for our files.

Thank you for your assistance with this filing.

Check received with filling and forwarded to Fleasi for Hopesil.

Fiscal to for the complete streets to RAIR value placeful of the large

3714

SIESTA TELECOM, IN Initials of person who forwarded 5951 CATTLERIDGE BLVD. SUITE 100 5.

SARASOTA, FL 34232 (941) 342-1712

63-1354/631

3714

Jan 31,

2000 ******\$250.00

DATE

AMOUNT

Memo:

Two Hundred Fifty and 0/100 Dollars

TO THE ORDER

Florida Public Service Comm.

215 S. Monroe St.

Suite 420

32301-1841 Tallahassee, FL