Nancy B. White General Counsel – Florida

BellSouth Telecommunications, Inc. 150 South Monroe Street Suite 400 Tallahassee, FL 32301 (305) 347-5558

July 15, 2005

Mrs. Blanco Bayo
Division of the Commission Clerk
& Administrative Services
2540 Shumard Oak Boulevard
Tallahassee, FL 32399-0850

RE: Undocketed Matter

2005 Local Competition Report Data Request (ILEC)

Dear Mrs. Bayo,

Enclosed are an original and fifteen copies of BellSouth Telecommunications, Inc.'s public responses to 2005 Local Competition Report Data Request (ILEC).

A copy of this letter is enclosed. Please mark it to indicate that the original was filed and return the copy to me. Copies have been served to the parties shown on the attached Certificate of Service.

Sincerely,

Nancy B. White

Manag Bluktery

CC: All Parties of Record Roberta Bass Beth Salak R. Douglas Lackey Jerry D. Hendrix

06756 JUL 158

FPSC-COMMISSION OF FRE

2005 Incumbent Local Exchange Carrier (ILEC) Data Request

(Due by July 15, 2005)

Company:	BellSouth Telecommunications, Inc.	
Contact name & title: _	Nancy H. Sims, Director	
Telephone number:	850 222-1201	
E-mail address:	Nancy.Sims@bellsouth.com	
Stock Symbol (if compa	my is publicly traded): BLS	

Bundled Services

1. Please complete the following table. For each residential and business package of bundled services you sell, list its name (.e.g., Sprint Solutions), mark the included services, and enter the price and take rate. The take rate is calculated by dividing the number of customers who have subscribed to the corresponding package by the number of customers that can obtain that package from your company. Examples have been shaded.

Residential	Name of Package	Local	LD	Broadband	Wireless	Video Service	Price	Take Rate
	Resphone	,	,			•	\$69.99	35%
	Value Answers – local/ld	x	х				\$13.75- \$108.9	18.2%
	Internet Answers – local/data	х		x			\$24.75- \$149.90	7%
	Internet Answers – local/ld/data	х	х	х			\$28.70- \$153.85	11.2%
	Wireless Answers – local/wireless	х			х		\$49.57- \$194	.1%
	Wireless Answers - local/ld/wireless	Х	X		X		\$53.74- 199.89	.5%
	Ultimate Answers local/wireless/data	Х		X	X		\$64.74- \$238.93	.1%
	Ultimate Answers Local/ld/wireless/data	х	х	x	×		\$68.69- \$243.88	.7%
	Local/video	X				X	51.79- 136.94	
	Local/video/wireless	х			×	x	91.78- 166.93	
	Local/Video/data	х		×		X	70.69- 185.84	
	Local/video/wireless/data	×		×	×	X	106.73- 198.92	
	Local/ld/video	x	X			х	55.74- 140.89	
	Local/ld/video/data	×	x	x		x	70.69- 185.84	
	Local/ld/video/wireless	×	х		x	x	96.73- 170.88	
	Local/ld/video/data/wireless	Х	X	X	Х	X		
Business	Name of Package	Local	Long Distan ce	Broadband	Wireless	Video Service	Price	Take Rate
	Buservice	~	~	-			\$89.99	25%

Classic Answers	Х	X			\$59.00
Wireless Answers	X	X		X	\$94.99
Internet Answers	Х	X	X (DSL 3.0)		\$113.95
Combined Answers	Х	X	X (DSL 3.0)	X	149.94
	1				
	1	1			

RESPONSE: Residential bundle prices and takes rates are based upon April 2005 data. Residential Bundle Prices are based on statewide average basic service rates, \$39.99 Cingular Wireless Plan, and most popular feature service. Prices set forth as broadband include dial-up internet access. Take rates are not available for video (DTV) bundles.

Business bundle prices are reflect the purchase of BellSouth Complete Choice for Business and affiliate products and services. The prices set forth above reflect a 36 month contract discount. BellSouth does not track the number of business customers that are purchasing both BellSouth products and affiliate products. Therefore, take rates cannot be calculated for business bundles.

VoIP

2.	Indicate	e below	whethe	r you	are off	ering or	providi	ng VoIP	service to	end-user	customer	s in
Flo	rida. Fo	r purpo	ses of th	his que	estion,	VoIP sea	rvice is	defined a	s IP-based	voice ser	vice provi	ded
ove	er a digita	al conn	ection.	VoIP	calls un	der this	definition	on may o	r may not	terminate	on the PS	TN.

	Not offering VoIP service in Florida.
X	Offering business VoIP services.
	Offering residential VoIP services.

If you are offering or providing VoIP service in Florida:

(a.) Provide the exchanges where you are offering VoIP service.

RESPONSE: BellSouth offers Enterprise Voice Over Network (VON) service in the Miami Rate Center.

(b.) Provide residential price(s) for VoIP service.

RESPONSE: Not Applicable.

(c.) Provide business price(s) for VoIP service.

RESPONSE: BellSouth's Enterprise VON is not a tariffed service. This service, including the rates, is negotiated with BellSouth's customer.

(d.) List all call features included with the service, e.g., call forwarding, caller ID, voice mail, etc.

RESPONSE: Enterprise VON call features depend on specific user requirements but will include messaging and web-based functionality.

(e.)	Check	all that apply to your VoIP service:
		Offer wireless VoIP service.
	X	Offer wireline VoIP service.
		911 (Location information not provided automatically to PSAP).
		E911 (Location information provided automatically to PSAP).
		CALEA (Communications Assistance for Law Enforcement Act).
		Telephone Relay Service.
		Power Backup (If so, identify time duration below, e.g., 4 hours, 8 hours).
		Time duration of power backup (in hours).
		Directory Assistance.
		Operator Services.
		Equal Access to long distance providers.
		Local Number Portability.
		Local Calling.
		Long Distance Calling.
		International Calling.
		Contribute to Universal Service Fund.
		Require VoIP subscriber to also purchase Broadband service.
		Offered as primary line service.
		Offered as secondary line service only.
		Interconnected with PSTN.
		Peer-to-Peer only (no interconnection with PSTN).
		Use of public Internet.
		Use of private IP network.
		Call uptime 99.999%.
		Use of numbers from the North American Numbering Plan Administrator.
	Λ	ose of hamoers from the riordi / microan rianoemig i am / talimistrator.

do you anticipate doing so? If yes, identify rollout month/year.

If you are not offering or providing VoIP service to end-user customers in Florida,

RESPONSE: Not Applicable.

Broadband Internet Access

(f.)

- 3. Information provided in your response to this question will be reported on an aggregate, statewide basis, not on a company-specific basis.
 - (a.) Please provide the percentage of residential households to which your broadband

service is available in your service area.

RESPONSE: 84%

(b.) Provide the total number of **residential** lines and wireless channels over which you or an affiliate are providing broadband service in your service area.

RESPONSE: 744,958

(c.) Provide the total number of **business** lines and wireless channels over which you or an affiliate are providing broadband service in your service area.

RESPONSE: 122,620

(d.) What type(s) of broadband connection(s) do you provide?

_X_xDSL
____ cable modem
____ satellite
____ fixed wireless
___ mobile wireless

Broadband over power line

__ Other (Specify)

(e.) Please fill out the following table providing the downstream and upstream data transfer rates and the monthly price for each tier of broadband service you offer.

Data Transfer Rate - Broadband Service

Residential	Downstream	Upstream	\$ Price/month
	Up to 256k	Up to 128k	\$34.95
	Up to 1.5M	Up to 256k	\$42.95
	Up to 3.0M	Up to 384k	\$54.95
Business	Downstream	Upstream	\$ Price/month
	Up to 256k	Up to 128k	\$49.95
	Up to 1.5M	Up to 256k	\$79.95
	Up to 3.0M	Up to 384k	\$89.95
	384k	384k	\$199.95
	768k	512k	\$219.95

Form 477

4. Please provide a copy of the Form 477 you filed with the FCC with data as of December 31, 2004.

RESPONSE: Document responsive to this request is provided in the enclosed Public CD-ROM.

Fiber Deployment

- 5. Do you have any fiber deployment projects to homes or businesses in Florida? If yes, please answer the following questions.
 - (a.) Where (e.g., name of development, wire center, and exchange) and what type of project (e.g., Fiber to the Home/Fiber to the Premise/Fiber to the Curb).

RESPONSE:

	New
	FTTC
Wire Center	Locations
BOCA RATON-BOCA TEECA	1
BOCA RATON-MAIN	1
BOCA RATON-SANDALFOOT	1
BOYONTON BEACH	6
BROOKSVILLE	4
BUNNELL	1
CANTONMENT	2
CHIEFLAND	1
COCOA BCHMAIN	2
COCOA MAIN	5
COCOA-MERRITT ISLAND	1
CORAL SPRINGS	3
DAYTONA BCHFENTRESS	2
DAYTONA BCHMAIN	1
DAYTONA BCHPORT ORANGE	2
DEERFIELD BEACH	1
DELAND	3
DELRAY BEACH	2
DELTONA	1
EAU GALLIE-BOWE GARDENS	4
FERNANDINA BEACH	5
FLAGLER BEACH	1
FORT PIERCE	2
FT. LAUDERDALE-MAIN RELIEF	3
GAINESVILLE MAIN	6
GAINESVILLE-NORTHWEST	9
HOLLY NAVARRE	5
HOMESTEAD	10
HOMESTEAD-EAST	5
HOMESTEAD-NARANJA	7
JACARANDA	2
JACKSONVILLE BCH ATLANTIC	1
JACKSONVILLE BCH-SAN PABLO	3
JACKSONVILLE-ARLINGTON	2
JACKSONVILLE-BEACHWOOD	5
JACKSONVILLE-BEACHWOOD	3

	JACKSONVILLE-CLAY	1
	JACKSONVILLE-FT. CAROLINE	1
	JACKSONVILLE-LAKE FORREST	4
1	JACKSONVILLE-NORMANDY	5
1	JACKSONVILLE-OCEANWAY	8
	JACKSONVILLE-SALISBURY	
	ROAD	3
1	JACKSONVILLE-SAN JOSE	2
	JACKSONVILLE-WESCONNETT	7
	JUPITER	2
-	KINGS POINT	4
ĺ	LAKE CITY	1
	LYNN HAVEN	2
	MANDARIN	5
	MANDARIN-AVENUES	1
	MANDARIN-LEMONWOOD	1
-	MARATHON-VACA KEY	1
	MARGATE	3
1	MELBORNE MAIN	6
ĺ	MIAMICANAL	4
	MIAMI-HIALEAH	5
	MIAMI-POINCIANA	1
	MIAMI-WEST DADE	1
	MIDDLEBURG	10
1	MILTON	6
	NEW SMYRNA BEACH	2
	NEWBERRY	1
	NORTH DADE-BRENTWOOD	1
	NORTH DADE-GOLDEN GLADES	3
	ORANGE PARK	3
	ORANGE PARK RIDGEWOOD	1
	ORLANDO-AZALEA PARK	18
	ORLANDO-PINE HILLS	4
	ORLANDO-PINECASTLE	10
	ORLANDO-SAND LAKE	1
	OVIEDO	1
l	PACE	4
	PANAMA CITY BEACH	5
	PEMBROKE PINES	10
	PENSACOLA-BELMONT	1
	PENSACOLA-FERRY PASS	2
	PENSACOLA-HILLCREST	3
	PENSACOLA-PERDIDO BAY	5
	PENSACOLA-WARRINGTON	3
	PERRINE	5
	PLANTATION	1
	POMPANO FEDERAL	3
	PORT SAINT LUCIE-MAIN	3
	PORT SAINT LUCIE-SOUTH	1
	SANFORD MAIN	5

ST AUGUSTINE - REMOTE SWITCH ST. AUGUSTINE-BEACHSIDE ST. AUGUSTINE-MAIN ST. AUGUSTINE-SHORES STUART SUNRISE TAMERAC TITUSVILLE VERO BEACH-BEACHLAND VERO BEACH-MAIN W. PALM BCHGARDENS W. PALM BCHGREENACRES W. PALM BCH-ROYAL PALM BH W. PALM BEACH-HAVERHILL W. PALM BEACH-RIVIERA BCH WEEKIWACHEE-HIGHLAND WEEKIWACHEE-SPRING HILL WEST HOLLYWOOD YULEE	SEBASTIAN-MAIN	3
ST. AUGUSTINE-BEACHSIDE ST. AUGUSTINE-MAIN ST. AUGUSTINE-SHORES STUART SUNRISE TAMERAC TITUSVILLE VERO BEACH-BEACHLAND VERO BEACH-MAIN W. PALM BCHGARDENS W. PALM BCHGREENACRES W. PALM BCH-ROYAL PALM BH W. PALM BEACH-HAVERHILL W. PALM BEACH-RIVIERA BCH WEEKIWACHEE-HIGHLAND WEEKIWACHEE-SPRING HILL WELAKA WEST HOLLYWOOD 1	ST AUGUSTINE - REMOTE	
ST. AUGUSTINE-MAIN ST. AUGUSTINE-SHORES 4 STUART SUNRISE 1 TAMERAC TITUSVILLE VERO BEACH-BEACHLAND VERO BEACH-MAIN W. PALM BCHGARDENS W. PALM BCHGREENACRES W. PALM BCH-ROYAL PALM BH W. PALM BEACH-HAVERHILL W. PALM BEACH-RIVIERA BCH WEEKIWACHEE-HIGHLAND WEEKIWACHEE-SPRING HILL WELAKA WEST HOLLYWOOD 1 WESTON 2	SWITCH	5
ST. AUGUSTINE-SHORES STUART SUNRISE TAMERAC TITUSVILLE VERO BEACH-BEACHLAND VERO BEACH-MAIN W. PALM BCHGARDENS W. PALM BCHGREENACRES W. PALM BCH-ROYAL PALM BH W. PALM BEACH-HAVERHILL W. PALM BEACH-RIVIERA BCH WEEKIWACHEE-HIGHLAND WEEKIWACHEE-SPRING HILL WELAKA WEST HOLLYWOOD 1 WESTON 2	ST. AUGUSTINE-BEACHSIDE	5
STUART SUNRISE TAMERAC TITUSVILLE VERO BEACH-BEACHLAND VERO BEACH-MAIN W. PALM BCHGARDENS W. PALM BCHGREENACRES W. PALM BCH-ROYAL PALM BH W. PALM BEACH-HAVERHILL W. PALM BEACH-RIVIERA BCH WEEKIWACHEE-HIGHLAND WEEKIWACHEE-SPRING HILL WELAKA WEST HOLLYWOOD WESTON	ST. AUGUSTINE-MAIN	, 7
SUNRISE TAMERAC TITUSVILLE VERO BEACH-BEACHLAND VERO BEACH-MAIN W. PALM BCHGARDENS W. PALM BCHGREENACRES W. PALM BCH-ROYAL PALM BH W. PALM BEACH-HAVERHILL W. PALM BEACH-RIVIERA BCH WEEKIWACHEE-HIGHLAND WEEKIWACHEE-SPRING HILL WELAKA WEST HOLLYWOOD 1 WESTON 2	ST. AUGUSTINE-SHORES	4
TAMERAC TITUSVILLE VERO BEACH-BEACHLAND VERO BEACH-MAIN W. PALM BCHGARDENS W. PALM BCHGREENACRES W. PALM BCH-ROYAL PALM BH W. PALM BEACH-HAVERHILL W. PALM BEACH-RIVIERA BCH WEEKIWACHEE-HIGHLAND WEEKIWACHEE-SPRING HILL WELAKA WEST HOLLYWOOD 1 WESTON 2	STUART	6
TITUSVILLE VERO BEACH-BEACHLAND 2 VERO BEACH-MAIN 7 W. PALM BCHGARDENS 4 W. PALM BCHGREENACRES 7 W. PALM BCH-ROYAL PALM BH 3 W. PALM BEACH-HAVERHILL 2 W. PALM BEACH-RIVIERA BCH 1 WEEKIWACHEE-HIGHLAND 1 WEEKIWACHEE-SPRING HILL 2 WELAKA 1 WEST HOLLYWOOD 1 WESTON 2	SUNRISE	1
VERO BEACH-BEACHLAND VERO BEACH-MAIN W. PALM BCHGARDENS W. PALM BCHGREENACRES W. PALM BCH-ROYAL PALM BH W. PALM BEACH-HAVERHILL W. PALM BEACH-RIVIERA BCH WEEKIWACHEE-HIGHLAND WEEKIWACHEE-SPRING HILL WELAKA WEST HOLLYWOOD 1	TAMERAC	3
VERO BEACH-MAIN W. PALM BCHGARDENS 4 W. PALM BCHGREENACRES 7 W. PALM BCH-ROYAL PALM BH 3 W. PALM BEACH-HAVERHILL 2 W. PALM BEACH-RIVIERA BCH 1 WEEKIWACHEE-HIGHLAND 1 WEEKIWACHEE-SPRING HILL 2 WELAKA 1 WEST HOLLYWOOD 1	TITUSVILLE	6
W. PALM BCHGARDENS 4 W. PALM BCHGREENACRES 7 W. PALM BCH-ROYAL PALM BH 3 W. PALM BEACH-HAVERHILL 2 W. PALM BEACH-RIVIERA BCH 1 WEEKIWACHEE-HIGHLAND 1 WEEKIWACHEE-SPRING HILL 2 WELAKA 1 WEST HOLLYWOOD 1 WESTON 2	VERO BEACH-BEACHLAND	2
W. PALM BCHGREENACRES W. PALM BCH-ROYAL PALM BH W. PALM BEACH-HAVERHILL W. PALM BEACH-RIVIERA BCH WEEKIWACHEE-HIGHLAND WEEKIWACHEE-SPRING HILL WELAKA WEST HOLLYWOOD 1 WESTON	VERO BEACH-MAIN	7
W. PALM BCH-ROYAL PALM BH W. PALM BEACH-HAVERHILL W. PALM BEACH-RIVIERA BCH WEEKIWACHEE-HIGHLAND WEEKIWACHEE-SPRING HILL WELAKA WEST HOLLYWOOD WESTON 2	W. PALM BCHGARDENS	4
W. PALM BEACH-HAVERHILL 2 W. PALM BEACH-RIVIERA BCH 1 WEEKIWACHEE-HIGHLAND 1 WEEKIWACHEE-SPRING HILL 2 WELAKA 1 WEST HOLLYWOOD 1 WESTON 2	W. PALM BCHGREENACRES	7
W. PALM BEACH-RIVIERA BCH WEEKIWACHEE-HIGHLAND WEEKIWACHEE-SPRING HILL WELAKA WEST HOLLYWOOD WESTON 2	W. PALM BCH-ROYAL PALM BH	3
WEEKIWACHEE-HIGHLAND 1 WEEKIWACHEE-SPRING HILL 2 WELAKA 1 WEST HOLLYWOOD 1 WESTON 2	W. PALM BEACH-HAVERHILL	2
WEEKIWACHEE-SPRING HILL 2 WELAKA 1 WEST HOLLYWOOD 1 WESTON 2	W. PALM BEACH-RIVIERA BCH	1
WELAKA 1 WEST HOLLYWOOD 1 WESTON 2	WEEKIWACHEE-HIGHLAND	1
WEST HOLLYWOOD 1 WESTON 2	WEEKIWACHEE-SPRING HILL	2
WESTON 2	WELAKA	1
	WEST HOLLYWOOD	1
	WESTON	2
	YULEE	2

(b.) How many customers do you expect to serve in each project?

RESPONSE: 200-300 Homes per location

(c.) What services do you expect to offer in each project?

RESPONSE: Standard BellSouth voice and data offerings.

Mergers

- 6. Several mergers have been announced in the past year, e.g., Sprint-Nextel, SBC-AT&T, and Verizon-MCI.
 - (a.) Do you anticipate more mergers? Why or why not?
 - RESPONSE: BellSouth has no basis for anticipating or not anticipating additional mergers.
 - (b.) What effects do you believe these mergers (if approved) will have on local competition in Florida?
 - RESPONSE: BellSouth believes that the SBC-AT&T and Verizon-MCI mergers are generally likely to enhance local competition in Florida.

(c.) Has your local competition strategy changed as a result of the merger announcements? If so, please explain how.

RESPONSE: BellSouth's local competition strategy has not changed as a result of the merger announcements.

(d.) How will these mergers (if approved) affect your local competition strategy in Florida?

RESPONSE: BellSouth anticipates that these mergers will generally cause BellSouth to increase its efforts to remain a leading, robust local competitor in Florida.

Comments

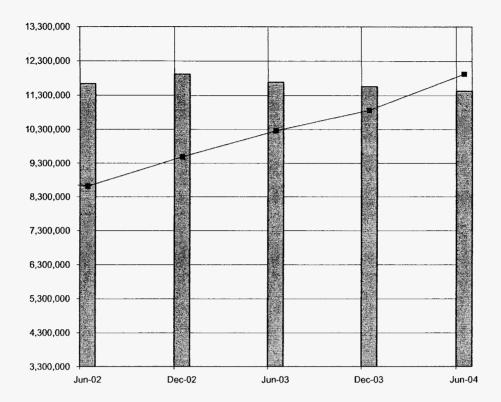
7. Please provide any comments, suggestions or information you believe will assist staff in evaluating and reporting on the development of local exchange competition in Florida. We would appreciate any comments or information on intermodal local competition (e.g., wireless, cable telephony), reports or studies you have completed on CLEC market share, or anything else that you believe to be relevant.

RESPONSE:

Wireless Competition:

Today, there are over 11.9 million wireless subscribers* in Florida according to the FCC's December 2004 Local Telephone Competition: Status as of June 30, 2004. According to this report, the number of wireless subscribers surpassed the number wireline access lines by June 30 2004. The following chart depicts this milestone in intermodal competition:

Wireless vs. Wireline - Florida



Wireline
Wireless

According to the same report, Florida is served by at least 12 wireless providers*. Also, the Cellular Telecommunications and Internet Association (CTIA), in a December 2003 study, reported that wireless minutes of use per subscriber increased from 119 minutes per month at year end 1995 to 507 minutes per month at year end 2003. However, over the same period of time, the FCC reports that average minutes of use per subscriber per month jumped even higher to 599 minutes, or 10 hours of use for the average subscriber Another recent report indicates the significance of wireless competition. In-Stat/MDR, a market research firm, release a February 2004 report that finds that 14.4% of US consumers currently use their wireless phones as their primary phone. Of those consumers that still use their wireline phone as their primary phone, 26.4% say they would consider replacing their wireline service with a wireless phone. They go on further to state that the data demonstrates a significant potential for wireline displacement over the next five years.

A recent report by CIBC World markets Corp issued May 3, 2005, titled *Transfer of Coverage: We Favor Wireless and Cable Over Wireline*, projects a 9.7% wireless substitution for wireline rate in the United States by year end 2005.

¹ FCC's Ninth Report, WT Docket No. 04-216, released September 28, 2004, \P 181, Footnote 485, NextGen VII, at 22.

Cable Competition:

Cable TV companies are well positioned to take significant market share provide telephone service to their subscribers. The largest cable telephony provider nationally is Cox Communications. It provides telephone service to over 1.4 million of its cable customers nationally. Comcast is the second largest provider nationally with 1.2 million customers. Cox and Comcast both provide cable telephone via circuit switched technology. Cox serves Ft. Walton Beach and the Gainesville/Ocala area. However, they are not currently providing cable telephony to these areas yet. Comcast serves Jacksonville and Pompano Beach. They are currently providing cable telephony to customers in these areas.

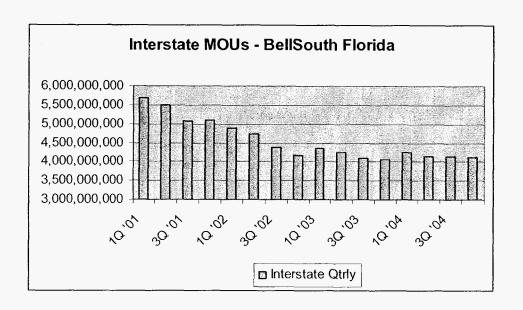
Cable TV companies are not only providing telephony to their customers via circuit switched technology but also are utilizing a new technology, VoIP, to provide local telecommunications to their customers. Advanced Cable is providing telephone service through VoIP in partnership with Vonage in Coral Springs and Weston. Bright House Networks is providing VoIP service in Tampa/Pinellas County and Orlando. Bright House Networks has partnered with Cisco and Motorola for the equipment to support VoIP.

Unlike heavily regulated telephone companies, Cable companies can provide what is known in the industry as the triple play - voice, data, and video - to their customers. Competition is increasing significantly as more and more competitors sell bundles of multiple services including the triple play. Cablevision just recently announced that it had dropped its one-year for its voice, video and data bundle to \$89.95 per month. Previously, combined introductory prices for the same three services totaled \$104.80 monthly for the first six months and \$119.80 for the second six months.

The Cable TV industry has the greatest market share in the high speed internet access market. The FCC's High Speed Report (released December 2004) reveals that Cable providers have 52% of the market for high speed internet access in Florida. It also states there are eight providers for high speed lines by coaxial cable.

Impacts of Intermodal Competition:

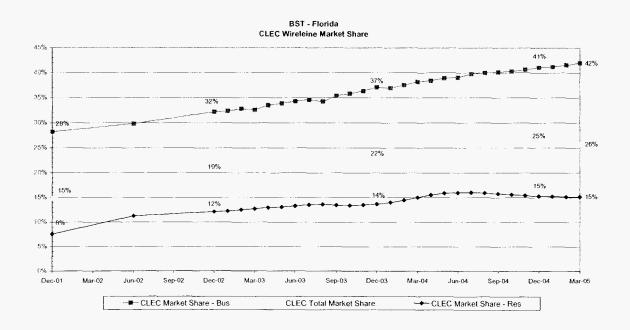
According to the FCC's August 2003 Trends in Telephone Service report, interstate switched access minutes of use (MOU) declined dramatically from 2000 to 2004. Total 2000 switched access minutes were 567 billion while total 2002 switched access minutes were only 486 billion. The latest Trends in Telephone Service (June 2005) continues to show that interstate switched access minutes are dropping. They dropped nearly 5% from EOY 2003 (444 billion) to EOY 2004 (422.4 billion). BellSouth interstate MOUs have also tremendously declined over this period.



* - Providers with less than 10,000 subscribers are not required to report.

Wireline Competition:

BellSouth uses the quantity of E911 listings as an estimate of CLEC lines which are not served by BST end offices. The chart below shows CLEC wireline market share. CLEC line quantities are resold lines, UNE-P lines, and CLEC E911 listings. (Note that UNE Loops are included in CLEC E911 listings.)



CC Form 477	Local	Competition	and	Broadband	Reporting

Cover Page - Name & Contact Information

OMB NO: 3060-0816 EXPIRATION DATE: 01/31/2007

All filers must complete Items 1 - 11 of this Cover Page. File data as of: Meet broadband and local competition thresholds Filing status BellSouth Telecommunications, Inc. Company Indicate the category that best describes the operations covered by this filing. Wireline Local Exchange Carrier Filers must report separate data for ILEC and non-ILEC operations. Use the following drop-down box to indicate whether this worksheet contains data for ILEC or for non-ILEC operations. ILEC operations Use the following drop-down box to select your company, parent or controlling entity name. Select "not shown" if it is not in the list. See instructions Section IV-B-1 for information on preparing file names. BellSouth Corporation If you selected "not shown" above, then provide the following: Name of company, parent or controlling entity. Florida State. Contact person (person who prepared the data contained below). Ken Minzenberger Contact person telephone number and e-mail address. 404-927-1397 phone ken.minzenberger@bellsouth.com e-mail

10. Indicate whether you request non-disclosure of some or all of the information in this file

11. Indicate if this is a complete file or a redacted version of a complete file. Complete version of file

because you believe that this information is privileged and confidential and public disclosure of such information would likely cause substantial harm to the competitive position of the filer. All data in this report may be made public

Indicate whether this is an original or revised filing. Original Filing

December 31, 2004

Please review instructions before completing form.

- Ensure files are virus free by using up-to-date virus detection software. Filers are encouraged to submit files via e-mail (address: FCC477@fcc.gov).
- 2) If you are filing original or revised data for an earlier semi-annual reporting period, do not use this particular form (which is only for data as of December 31, 2004). See reminder 4.
- 3) You may not insert or delete columns or rows, move cells, or edit text or numbers outside the cells provided for data entries. Files that cannot be opened in EXCEL97, files whose structure has been altered, and files with improper names will have to be refiled.
- 4) If you have questions about the form, contact the Wireline Competition Bureau, Industry Analysis and Technology Division at (202) 418-0940; via e-mail at 477INFO@fcc.gov; or via TTY at (202) 418-0484.
- 5) You must submit a Certification Statement signed by an officer of your company. A single statement may cover all files submitted. See Instructions sections IV & V.
- 6) If you request non-disclosure of some data, you must file a public version of the form with such information redacted. See Instructions sections IV.B and IV.C for information on preparing a redacted file.

7)

Name your files as specified in Instructions section IV.B.1. To assist you, complete this Cover Page to generate an "example" name, below. Replace the character "#" in this example name with a sequence number as specified in the instructions. This numb

•		
Example >>> FLB#D04BeilSouth	Telecommunications, IncXLS	3

EXPIRATION DATE: 01/31/2007	
OMB NO: 3060-0816	

Part I: Broadband

FCC Form 477 -- Local Competition and Broadband Reporting

BellSouth Telecommunications, Inc. ILEC operations for Florida December 31, 2004

Complete Part I if you and all affiliates (including commonly controlled entities) provide 250 or more broadband lines or wireless channels in the state over your own facilities or over lines you provisioned as broadband. See instructions for definitions of "own facilities", "broadband", "end user", and "residential and

If you provide data in Part I, you must provide in Part V a list containing the 5-digit Zip Codes of the end-user locations in which you provide the

broadband services reported herein. See instructions.

%0	%0	%0	%0	%0	0
%0	%0	%0		%0	0
%0	%0	%0	%0	%0	0
%0	%0	%0		%0	0
%09	%00 l	%9Z	%00l	%0	15,302
%0	%0	%0	%0	%0	0
%0	%00L	%4	%00 l	%0	699'†9
%91	%64	%86	%00L	%76	869,047
(f) % of (a) providing customers greater than greater than Cumps in both both	(e) % of (a) providing cusfomers greater than both both	(d) % of (a) provided (i.e. billed directly) to end users	(c) % of (a) provided over your own facilities	(b) % of (a) used by residential & small business customers	Total one-way and two-way (full) broadband lines and wireless channels
Percentages of lines and wireless channels reported in (a)					(9)

A. Lines and wireless channels of broadband service that you provided over your own facilities, or over UNE loops or other lines and wireless channels that you obtained from other service providers and equipped as broadband, categorized by technology at the end-user location.

I - 1. Asymmetric xDSL.

Asymmetric xDSL.

 Other traditional wireline including symmetric xDSL.

 S. Coaxial carrier systems including hybrid fiber-coaxial systems.

 S. Coaxial carrier systems including hybrid fiber-coaxial systems.

1 - 4. Optical carrier (fiber to the end user).

1 - 5. Satellite.1 - 6. Terrestrial wireless fixed.

Data as of December 31, 2004

small business".

1 - 7. Terrestrial wireless mobile.
 1 - 8. All other technologies, such as distribution.

- 8. All other technologies, such as distribution over electric power lines.

Note: In Part I, report actual counts. Do not report voice-grade equivalent measures.

FCC Form 477	Local C	Competition	and Broadband	Reporting

Part II: Wireline and Fixed Wireless Local Telephone

OMB NO: 3060-0816 EXPIRATION DATE: 01/31/2007

BellSouth Telecommunications, Inc. ILEC operations for Florida December 31, 2004

Complete Part II if you and all affiliates (including commonly controlled entities) provide 10,000 or more voice-grade equivalent lines or wireless voice-grade equivalent channels used for local exchange or exchange access service in the state. See instructions for definitions of "voice telephone service", "voice-grade equivalent lines", "residential and small business", "owned facilities", "COLO switching centers", and "end users".

If you provide data in Part II, you must provide in Part V a list containing the 5-digit Zip Codes of the end-user locations in which you provide the wireline or fixed wireless voice grade services reported herein. See instructions.

WIIG	inie or naec	Wildiess voice grade services reported herein. God mondesone.					
			(a)	Percentages of	lines and wireless cha	nnels reported in (a	a)
Data		ember 31, 2004 ephone service provided to end users.	Total voice-grade equivalent lines and voice-grade equivalent wireless channels in service	(b) % of (a) used for residential & small busines service		(d) % of (a) provided over UNE loops	(e) % of (a) in ILEC COLO switching centers
		Total lines and channels you provided to end users.	5,273,196	849	6 100%	0%	91%
В.	Voice tel	ephone service provided to other communications carriers, categorized by:					
		Lines and channels that you provided under a Total Service Resale arrangement. See instructions.	40,121	83%	6 100%		89%
		Lines and channels you provided under other resale arrangements, such as resold Centrex.	0	09	6 0%	0%	0%
C.	,	os, special access lines, and those private lines that to carriers, categorized by:	(a) Total lines and wireless channels				
		Lines and channels that you provided under a UNE loop arrangement, where you do not provide switching for the line.	154,480	09	6		100%
		Lines and channels that you provided under a UNE loop arrangement, where you also provided switching for the line.	734,649	97%	6		95%
	11 - 6.	Special access lines not provided as broadband and	18,639	09	6 100%	0%	91%
		private lines that connect an end-user premises to a telecommunications common carrier and is not provided as broadband.					
				Percentage of channels reported in of facilities categorized by the vireless channel at the end-user lo	technology used		
D.		eline voice-grade equivalent lines & fixed wireless ade equivalent channels in service.		(f) Cable coaxial	(g) Wireless		(h) All other including raditional wireline
	II - 7.	Total lines and channels provided. [line II-1+line II-2 + line II-3]	5,313,317	0%	0%		100%

OMB NO: 3060-0816 EXPIRATION DATE: 01/31/2007

Part III: Mobile Local Telephone

- Local Competition and Broadband Reporting

(b)
Percentage of (a)
provided
(i.e. billed directly)
to end users BellSouth Telecommunications, Inc. ILEC operations for Florida December 31, 2004 Complete Part III if you and all affiliates (including commonly controlled entities) serve 10,000 or more mobile voice telephony subscribers in the state over your own facilities. See instructions for definitions of "mobile voice telephony subscribers" and "own facilities". (a)
Network telephone
service subscribers Mobile voice telephony subscribers in service and served III - 1. Cellular, PCS & other mobile telephony. Data as of December 31, 2004 over your own facilities. FCC Form 477 ∢

****			··········

·			
			~~~
**************************************			******

			- Control Control
	Comment	₽uiJ	Part
	Space for comments or explanatory notes.		
	ations, Inc. ILEC operations for Florida December 31, 2004	Signification	e i unosiiea!
EXPIRATION DATE: 01/31/2007			
OMB NO: 3060-0816	ocal Competition and Broadband Reporting Part IV: Explanations and Comments	עז בכ	FCC Form 4

FCC Form 477 -- Local Competition and Broadband Reporting

Part V: Zip Code Listings

OMB NO: 3060-0816 EXPIRATION DATE: 01/31/2007

BellSouth Telecommunications, Inc. ILEC operations for Florida December 31, 2004

Filers completing Part I or Part II must supply a list of 5-digit Zip Codes in which the filer has at least one customer. Do not provide customer counts by Zip Code.

Data as of December 31, 2004

V - 1. 5-digit Zip Codes in the state in which you provide service to end-user locations:

	(a) Broadband service	(b) Wireline & fixed wireless exchange telephone
		The later was a second to the later with the later was a second to the later w
1	32003	32003
2	32009	32008
3	32024	32009
4	32025	32011
5	32033	32024
6	32034	32025
7	32043	32033
8	32054	32034
9	32055	32040
10	32065	32043
11	32068	32044
12	32073	32046
13	32080	32052
14	32082	32053
15	32084	32054
16	32086	32055
17	32092	32058
18	32095	32061
19	32096	32063
20	32097	32065
21	32110	32066
22	32112	32068
23	32114	32071
24	32117	32073
25	32118	32080
26	32119	32082
27	32124	32084
28	32127	32086
29	32128	32087
30	32129	32091
31	32130	32092
32	32131	32094
33	32132	32095
34	32136	32096