FPSC FORM 423-1(A)

MONTHLY REPORT OF COST AND QUALITY OF FUEL FOR ELECTRIC PLANTS ORIGIN, VOLUM-, DELIVERED PRICE AND AS RECEIVED QUALITY

SUPPLIER NAME

(c)

Transfer Facility

Transfer Facility

Transfer Facility

Transfer Facility

Automated Petroleum & Energy

Western Fuels & Asphalt Supply

Western Fuels & Asphalt Supply

Hightower Petroleum Corp

Indigo Energy Partners

Mansfield Oil Company

Mansfield Oil Company

Mansfield Oil Company

Martin Product Sales

Transfer Facility

Transfer Facility

1. REPORTING MONTH:

06/2009

2. REPORTING COMPANY

PLANT NAME

Avon Park Peakers

Bayboro Peakers

DeBary Peakers

DeBary Peakers

DeBary Peakers

DeBary Peakers

DeBary Peakers

Higgins Peakers

Turner Peakers

Intersession City Peakers

Martin Gas Terminal

Suwannee Steam Plant

Suwannee Steam Plant

Crystal River

Anclote

LIN

NO

(a)

2

3

4

5

6

9

11

12

13

14

15

FLORIDA POWER CORPORATION

DELIVERY

LOCATION

(d)

FOB PLANT

FOB PLANT

FOB TERMINAL

DELIVERY TYP

OIL

(f)

DATE

(e)

06/2009

06/2009

06/2009

06/2009

06/2009

06/2009

06/2009

06/2009

06/2009

06/2009

06/2009

06/2009

06/2009

06/2009

06/2009

3. NAME, TITLE, TELEPHONE NUMBER OF CONTACT PERSON CONCERNING DATA SUBMITTED ON THIS FORM: Jill Allyson Senior Business Financial Analyst (919) 546-7949

4. SIGNATURE OF OFFICIAL SUBMITTED REPORT

DISCOUNT

(\$)

(j)

\$0.00

\$0.00

20.00

\$0.00

\$0.00

\$0.00

\$0.00

\$0.00

\$0.00

\$0.00

\$0.00

\$0.00

\$0.00

\$0.00

Denise Hards

Lead Business Financial Analyst

5. DATE COMPLETED:

INVOICE

AMOUNT

(\$)

(i)

\$118.19

\$264.08

\$55.00

\$1,600.89

\$1,446,430.88

\$138,095.01

\$716,204.61

\$137,278,30

\$137,034.13

\$1,116,348.52

\$1,299,416.64

\$79,115.85

\$235,433.65

\$3,406.79

\$95.76

INVOICE

PRICE

(\$/Bbls)

(h)

\$0.13

\$0.14

\$0.00

\$0.16

\$78.59

\$79.79

\$81.28

\$77.95

\$79.51

\$0.08

\$75.24

\$75.85

\$52.68

\$52.68

\$0.20

VOLUME

(Bbls)

(g)

884

1,907

18,768

10,020

18,404

1,731

8,812

1.761

1,724

1,224

14,836

17,132

1,502

4,469

16,802

07/20/2009

NET

AMOUNT

(\$)

(k)

\$118.19

\$264.08

\$1,500.89

\$1,446,430,88

\$138,095.01

\$716,204.61

\$137,278.30

\$137,034.13

\$1,116,348.52

\$1,299,416.64

\$95.76

\$55.00

NET

PRICE

(\$/Bbls)

(1)

\$0 13

\$0.1

\$0.00

\$0.1

\$78 5

\$79.7

\$81.2

\$77.9

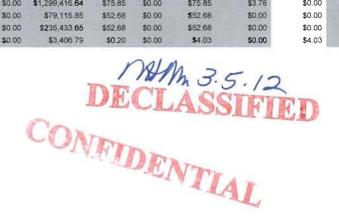
\$79.5

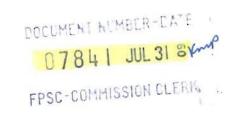
\$0.0

\$75.2

\$75.8

		EFFECTIVE	TRANSPORT			
	QUALITY	PURCHASE	TO	ADDITIONAL	OTHER	DELIVERED
	ADJUST	PRICE	TERMINAL	TRANSPORT	CHARGES	PRICE
)	(\$/Bbls)	(\$/Bbls)	(\$/Bbls)	(\$/Bbls)	(\$/Bbls)	(\$/Bbls)
	(m)	(n)	(0)	(p)	(q)	(r)
3	\$0.00	\$2.35	\$0.00	\$2.35	\$0.00	\$2.35
4	\$0.00	\$3.83	\$0.00	\$3.83	\$0.00	\$3.83
10	\$0.00	\$7,89	\$0.00	\$7.89	\$0.00	\$7.89
6	\$0.00	\$3,44	\$0.00	\$3.44	\$0.00	\$3.44
9	\$0.00	\$78.59	\$2.11	\$0.00	\$0.00	\$80.70
9	\$0.00	\$79.79	\$1,59	\$0.00	\$0.00	\$81.38
8	\$0.00	\$81.28	\$0.00	\$0 00	\$0.00	\$81.28
5	\$0.00	\$77.95	\$3.26	\$0.00	\$0.00	\$81.21
1	\$0.00	\$79.51	\$1.75	\$0 00	\$0.00	\$81.26
8	\$0.00	\$2.68	\$0.00	\$2.68	\$0.00	\$2.68
4	\$0.00	\$75.24	\$0.00	\$0.00	\$5.19	\$80 43
15	\$0.00	\$75.85	\$3.78	\$0.00	\$69.16	\$148.79
8	\$0.00	\$52.68	\$0.00	\$0.00	\$0.00	\$52.68







\$0.00

\$0.00

\$52 68

\$4.03



1. Report for: Mo. 06/2009

2. Reporting Company: Florida Power Corporation

3. Plant Name: Crystal River 1 & 2

4. NAME, TITLE, TELEPHONE NUMBER OF CONTACT PERSON CONCERNING DATA SUBMITTED ON THIS FORM: Kelly Jo Irons, Associate Business Financial Analyst, (919) 546-5028

5. Signature of Official Submitting Report:

Denise Hards - Lead Business Financial Analyst

6. DATE COMPLETED: 7/16/2009

						Effective	Total Transpor-	F.O.B. [A	s Received	Coal Quality	
Lin No	Supplier Name	Mine Location	Purchas Type	Transpor- tation Mode	Tons	Purchase Price (\$/Ton)	tation Cost (\$/Ton)	Plant Price (\$/Ton)	Percent Sulfur (%)	Btu Content (Btu/lb)	Percent Ash (%)	Percent Moisture (%)
(a)	(b)	(c)	(d)	(e)	(f)	(g)	(h)	(i)	(j)	(k)	(1)	(m)
1	B&W Resources Inc	8, KY, 51	MTC	UR	11,524	\$50.07	\$28.19	\$78.26	1.02	12,218	10.90	6.56
2	B&W Resources Inc	8, KY, 51	MTC	UR	11,392	\$111.35	\$28.19	\$139.54	0.94	12,147	11.20	6.84
3	Constellation Energy Commodities Group Inc.	8, WV, 45	MTC	UR	11,797	\$51.98	\$30.23	\$82.21	0.89	12,539	11.20	6.41
4	Constellation Energy Commodities Group Inc.	8, KY, 195	MTC	UR	11,538	\$51.98	\$29.18	\$81.16	0.95	12,281	9.65	7.12
5	Constellation Energy Commodities Group Inc.	8, WV, 39	MTC	UR	11,774	\$51.98	\$30.23	\$82.21	0.94	12,216	13.17	5.68
6	ICG LLC	8, KY, 193	MTC	UR	34,933	\$48.09	\$29.83	\$77.92	1.17	12,103	11.24	6.85
7	ICG LLC	8, VA, 105	MTC	UR	22,983	\$119.14	\$28.19	\$147.33	0.94	12,498	8.40	7.99
8	Massey Utility Sales Company	8, WV, 5	MTC	UR	9,944	\$52.54	\$31.28	\$83.82	1.16	12,386	12.38	5.43
9	Transfer Facility	N/A	N/A	GB	16,168	\$114.68	\$21.25	\$135.93	0.90	11,754	10.60	9.56
10	Trinity Coal Marketing LLC	8, KY, 71	LTC	UR	21,772	\$50.50	\$28.33	\$78.83	1.08	12,291	9.02	7.87
11	Trinity Coal Marketing LLC	8, KY, 71	MTC	UR	23,198	\$112.77	\$28.33	\$141.10	1.11	12,083	10.53	7.29





1. Report for: Mo.

06/2009

2. Reporting Company:

Florida Power Corporation

3. Plant Name:

Crystal River 4 & 5

4. NAME, TITLE, TELEPHONE NUMBER OF CONTACT PERSON CONCERNING DATA

SUBMITTED ON THIS FORM: Kelly Jo Irons, Associate Business Financial Analyst, (919) 546-5028

5. Signature of Official Submitting Report :

Denise Hards - Lead Business Financial Analyst

6. DATE COMPLETED:

						Effective	Total Transpor-	_{F.O.B.} [Α	s Received	Coal Quality	,
Lin		Mine	Purchas	Transpor- tation		Purchase Price	tation Cost	Plant Price	Percent Sulfur	Btu Content	Percent Ash	Percent Moisture
No	Supplier Name	Location	Type	Mode	Tons	(\$ /Ton)	(\$/Ton)	(\$/Ton)	(%)	(Btu/lb)	(%)	(%)
(a)	(b)	(c)	(d)	(e)	(f)	(g)	(h)	(i)	(j)	(k)	(1)	(m)
1	Alpha Coal Sales Co. LLC	8, KY, 119	MTC	UR	11,034	\$112.21	\$32.88	\$145.08	0.70	12,627	8.41	6.56
2	Massey Utility Sales Company	8, KY, 195	MTC	UR	11,726	\$60.39	\$31.91	\$92.30	0.71	12,068	12.84	6.14
3	MC Mining LLC	8, KY, 195	MTC	UR	22,203	\$59.58	\$31.11	\$90.69	0.55	12,563	8.86	7.00
4	Transfer Facility	N/A	N/A	GB	96,881	\$73.07	\$11.94	\$85.01	0.60	11,502	10.77	9.70
5	Transfer Facility	N/A	N/A	GB	147,787	\$73.56	\$11.22	\$84.79	0.62	11,622	11.35	9.44





1. Report for: Mo.

06/2009

2. Reporting Company:

Florida Power Corporation

3. Plant Name:

Transfer Facility - IMT

4. NAME, TITLE, TELEPHONE NUMBER OF CONTACT PERSON CONCERNING DATA

SUBMITTED ON THIS FORM: Kelly Jo Irons, Associate Business Financial Analyst, (919) 546-5028

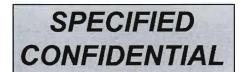
5. Signature of Official Submitting Report:

Denise Hards - Lead Business Financial Analyst

6. DATE COMPLETED:

						Effective	Total Transpor-	F.O.B. [Α	s Received	Coal Quality	
Lin No	Supplier Name	Mine Location	Purchas Type	Transpor- tation Mode	Tons	Purchase Price (\$/Ton)	tation Cost (\$/Ton)	Plant Price (\$/Ton)	Percent Sulfur (%)	Btu Content (Btu/lb)	Percent Ash (%)	Percent Moisture (%)
(a)	(b)	(c)	(d)	(e)	(f)	(g)	(h)	(i)	(j)	(k)	(I)	(m)
1	Apex Coal Sales	8, WV, 45	MTC	В	19,477	\$40.50	\$11.73	\$52.23	0.51	9,804	27.65	5.86
2	Coalsales LLC	N/A	MTC	В	10,408	\$91.97	\$11.30	\$103.27	0.50	10,750	11.70	11.65
3	Coalsales LLC	N/A	MTC	В	36,561	\$91.97	\$11.22	\$103.19	0.46	11,052	10.39	11.11
4	Coalsales LLC	17, CO, 107	MTC	В	13,000	\$75.75	\$11.68	\$87.43	0.48	11,462	9.51	9.38
5	Constellation Energy Commodities Group Inc.	8, WV, 45	S	В	7,166	\$62.27	\$10.25	\$72.52	0.90	12,112	12.72	6.47
6	Glencore Ltd.	999, IM, 45	MTC	OB	13,837	\$63.04	\$7.00	\$70.04	0.66	12,465	5.68	8.23
7	Glencore Ltd.	999, IM, 45	MTC	OB	65,600	\$63.05	\$7.09	\$70.14	0.66	12,465	5.68	8.23
8	Keystone Industries LLC	8, WV, 39	MTC	В	6,924	\$63.52	\$11.46	\$74.98	0.66	12,061	11.73	8.90
9	Magnum Coal Sales LLC	8, WV, 45	MTC	В	19,003	\$58.94	\$11.48	\$70.43	0.66	12,154	12.03	7.76
10	Oak Hill Corporation	N/A	MTC	В	21,070	\$89.56	\$11.86	\$101.42	0.98	11,997	11.14	7.08
11	Patriot Coal Sales	8, WV, 39	MTC	В	34,785	\$60.43	\$11.55	\$71.98	0.63	12,247	12.60	5.83





1. Report for: Mo.

06/2009

2. Reporting Company:

Florida Power Corporation

3. Plant Name:

Transfer Facility - UBT

4. NAME, TITLE, TELEPHONE NUMBER OF CONTACT PERSON CONCERNING DATA

SUBMITTED ON THIS FORM: Kelly Jo Irons, Associate Business Financial Analyst, (919) 546-5028

5. Signature of Official Submitting Report:

Denise Hards - Lead Business Financial Analyst

6. DATE COMPLETED:

						Effective	Total Transpor-	_{F.O.B.} [A	s Received	Coal Quality	
				Transpor-		Purchase	tation	Plant	Percent	Btu	Percent	Percent
Lin		Mine	Purchas	tation		Price	Cost	Price	Sulfur	Content	Ash	Moisture
No	Supplier Name	Location	Туре	Mode	Tons	(\$/Ton)	(\$/Ton)	(\$/Ton)	(%)	(Btu/lb)	(%)	(%)
(a)	(b)	(c)	(d)	(e)	(f)	(g)	(h)	(i)	(j)	(k)	(1)	(m)
1	Coalsales LLC	N/A	MTC	В	9,361	\$91.97	\$8.82	\$100.79	0.49	11,042	10.79	10.85
2	Coalsales LLC	17, CO, 107	MTC	В	20,381	\$75.75	\$9.78	\$85.53	0.46	11,380	9.37	9.78
3	Constellation Energy Commodities Group Inc.	8, WV, 45	S	В	7,759	\$62.27	\$10.25	\$72.52	0.86	11,978	13.23	6.97
4	Magnum Coal Sales LLC	8, WV, 45	MTC	В	1,825	\$59.02	\$10.25	\$69.27	0.61	12,147	12.80	6.74





1. Report for: Mo. 06/2009

2. Reporting Company: Florida Power Corporation

3. Plant Name:

Crystal River 1 & 2

4. NAME, TITLE, TELEPHONE NUMBER OF CONTACT PERSON CONCERNING DATA

SUBMITTED ON THIS FORM: Kelly Jo Irons, Associate Business Financial Analyst, (919) 546-5028

5. Signature of Official Submitting Report :

Denise Hards - Lead Business Financial Analyst

6. DATE COMPLETED: 7/16/2009

								Retro-			
					F.O.B.	Short Haul	Original	active		Quality	Effective
					Mine	& Loading	Invoice	Price	Base	Adjust-	Purchase
Lin		Mine	Purchas		Price	Charges	Price	Inc(Dec)	Price	ments	Price
No	Supplier Name	Location	Type	Tons	(\$/Ton)	(\$/Ton)	(\$/Ton)	(\$/Ton)	(\$/Ton)	(\$/Ton)	(\$/Ton)
(a)	(b)	(c)	(d)	(e)	(f)	(g)	(h)	(i)	(j)	(k)	(1)
1	B&W Resources Inc	8, KY, 51	MTC	11,524	\$50.00	N/A	\$50.00	\$0.00	\$50.00	\$0.07	\$50.07
2	B&W Resources Inc	8, KY, 51	MTC	11,392	\$110.00	N/A	\$110.00	\$0.00	\$110.00	\$1.35	\$111.35
3	Constellation Energy Commodities Group Inc.	8, WV, 45	MTC	11,797	\$52.50	N/A	\$52.50	\$0.00	\$52.50	\$(0.52)	\$51.98
4	Constellation Energy Commodities Group Inc.	8, KY, 195	MTC	11,538	\$52.50	N/A	\$52.50	\$0.00	\$52.50	\$(0.52)	\$51.98
5	Constellation Energy Commodities Group Inc.	8, WV, 39	MTC	11,774	\$52.50	N/A	\$52.50	\$0.00	\$52.50	\$(0.52)	\$51.98
6	ICG LLC	8, KY, 193	MTC	34,933	\$48.90	N/A	\$48.90	\$0.00	\$48.90	\$(0.81)	\$48.09
7	ICG LLC	8, VA, 105	MTC	22,983	\$115.00	N/A	\$115.00	\$0.00	\$115.00	\$4.14	\$119.14
8	Massey Utility Sales Company	8, WV, 5	MTC	9,944	\$51.75	N/A	\$51.75	\$0.00	\$51.75	\$0.79	\$52.54
9	Transfer Facility	N/A	N/A	16,168	\$114.68	N/A	\$114.68	\$0.00	\$114.68	N/A	\$114.68
10	Trinity Coal Marketing LLC	8, KY, 71	LTC	21,772	\$50.50	N/A	\$50.50	\$0.00	\$50.50	\$0.00	\$50.50
11	Trinity Coal Marketing LLC	8, KY, 71	MTC	23,198	\$112.00	N/A	\$112.00	\$0.00	\$112.00	\$0.77	\$112.77





1. Report for: Mo.

06/2009

2. Reporting Company:

Florida Power Corporation

3. Plant Name:

Crystal River 4 & 5

4. NAME, TITLE, TELEPHONE NUMBER OF CONTACT PERSON CONCERNING DATA

SUBMITTED ON THIS FORM: Kelly Jo Irons, Associate Business Financial Analyst, (919) 546-5028


5. Signature of Official Submitting Report:

Denise Hards - Lead Business Financial Analyst

6. DATE COMPLETED:

					F.O.B. Mine	Short Haul & Loading	Original Invoice	Retro- active Price	Base	Quality Adjust-	Effective Purchase
Lin		Mine	Purchas		Price	Charges	Price	Inc(Dec)	Price	ments	Price
No	Supplier Name	Location	Туре	Tons	(\$/Ton)	(\$/Ton)	(\$/Ton)	(\$/Ton)	(\$/Ton)	(\$/Ton)	(\$/Ton)
(a)	(b)	(c)	(d)	(e)	(f)	(g)	(h)	(i)	(j)	(k)	(1)
1	Alpha Coal Sales Co. LLC	8, KY, 119	MTC	11,034	\$111.00	N/A	\$111.00	\$0.00	\$111.00	\$1.21	\$112.21
2	Massey Utility Sales Company	8, KY, 195	MTC	11,726	\$60.50	N/A	\$60.50	\$0.00	\$60.50	\$(0.11)	\$60.39
3	MC Mining LLC	8, KY, 195	MTC	22,203	\$59.00	N/A	\$59.00	\$0.00	\$59.00	\$0.58	\$59.58
4	Transfer Facility	N/A	N/A	96,881	\$73.07	N/A	\$73.07	\$0.00	\$73.07	N/A	\$73.07
5	Transfer Facility	N/A	N/A	147,787	\$73.56	N/A	\$73.56	\$0.00	\$73.56	N/A	\$73.56





1. Report for: Mo.

06/2009

2. Reporting Company:

Florida Power Corporation

3. Plant Name:

Transfer Facility - IMT

4. NAME, TITLE, TELEPHONE NUMBER OF CONTACT PERSON CONCERNING DATA

7/16/2009

SUBMITTED ON THIS FORM: Kelly Jo Irons, Associate Business Financial Analyst, (919) 546-5028

5. Signature of Official Submitting Report:

Denise Hards - Lead Business Financial Analyst

6. DATE COMPLETED:

Lin No	Supplier Name	Mine Location	Purchas Type	Tons	F.O.B. Mine Price (\$/Ton)	Short Haul & Loading Charges (\$/Ton)	Original Invoice Price (\$/Ton)	Retro- active Price Inc(Dec) (\$/Ton)	Base Price (\$/Ton)	Quality Adjust- ments (\$/Ton)	Effective Purchase Price (\$/Ton)
(a)	(b)	(c)	(d)	(e)	(f)	(g)	(h)	(i)	(j)	(k)	(1)
1	Apex Coal Sales	8, WV, 45	MTC	19,477	\$40.50	N/A	\$40.50	\$0.00	\$40.50	\$0.00	\$40.50
2	Coalsales LLC	N/A	MTC	10,408	\$94.50	N/A	\$94.50	\$0.00	\$94.50	\$(2.53)	\$91.97
3	Coalsales LLC	N/A	MTC	36,561	\$94.50	N/A	\$94.50	\$0.00	\$94.50	\$(2.53)	\$91.97
4	Coalsales LLC	17, CO, 107	MTC	13,000	\$74.95	N/A	\$74.95	\$0.00	\$74.95	\$0.80	\$75.75
5	Constellation Energy Commodities Group Inc.	8, WV, 45	S	7,166	\$62.05	N/A	\$62.05	\$0.00	\$62.05	\$0.22	\$62.27
6	Glencore Ltd.	999, IM, 45	MTC	13,837	\$62.75	N/A	\$62.75	\$0.00	\$62.75	\$0.29	\$63.04
7	Glencore Ltd.	999, IM, 45	MTC	65,600	\$62.76	N/A	\$62.76	\$0.00	\$62.76	\$0.29	\$63.05
8	Keystone Industries LLC	8, WV, 39	MTC	6,924	\$64.25	N/A	\$64.25	\$0.00	\$64.25	\$(0.73)	\$63.52
9	Magnum Coal Sales LLC	8, WV, 45	MTC	19,003	\$59.07	N/A	\$59.07	\$0.00	\$59.07	\$(0.13)	\$58.94
10	Oak Hill Corporation	N/A	MTC	21,070	\$89.58	N/A	\$89.58	\$0.00	\$89.58	\$(0.02)	\$89.56
11	Patriot Coal Sales	8. WV. 39	MTC	34.785	\$59.07	N/A	\$59.07	\$0.00	\$59.07	\$1.35	\$60.43



FPSC FORM 423-2A

MONTHLY REPORT OF COST AND QUALITY OF COAL FOR ELECTRIC PLANTS ORIGIN, TONNAGE, DELIVERED PRICE AND AS RECEIVED QUALITY



1. Report for: Mo.

06/2009

2. Reporting Company:

Florida Power Corporation

3. Plant Name:

Transfer Facility - UBT

4. NAME, TITLE, TELEPHONE NUMBER OF CONTACT PERSON CONCERNING DATA

SUBMITTED ON THIS FORM: Kelly Jo Irons, Associate Business Financial Analyst, (919) 546-5028

5. Signature of Official Submitting Report:

Denise Hards - Lead Business Financial Analyst

6. DATE COMPLETED: 7/16/2009

								Retro-			
					F.O.B.	Short Haul	Original	active		Quality	Effective
					Mine	& Loading	Invoice	Price	Base	Adjust-	Purchase
Lin		Mine	Purchas		Price	Charges	Price	Inc(Dec)	Price	ments	Price
No	Supplier Name	Location	Type	Tons	(\$/Ton)	(\$/Ton)	(\$/Ton)	(\$/Ton)	(\$/Ton)	(\$/Ton)	(\$/Ton)
(a)	(b)	(c)	(d)	(e)	(f)	(g)	(h)	(i)	(j)	(k)	(1)
1	Coalsales LLC	N/A	MTC	9,361	\$94.50	N/A	\$94.50	\$0.00	\$94.50	\$(2.53)	\$91.97
2	Coalsales LLC	17, CO, 107	MTC	20,381	\$74.95	N/A	\$74.95	\$0.00	\$74.95	\$0.80	\$75.75
3	Constellation Energy Commodities Group Inc.	8, WV, 45	S	7,759	\$62.05	N/A	\$62.05	\$0.00	\$62.05	\$0.22	\$62.27
4	Magnum Coal Sales LLC	8, WV, 45	MTC	1,825	\$59.07	N/A	\$59.07	\$0.00	\$59.07	\$(0.06)	\$59.02





1. Report for: Mo.

06/2009

2. Reporting Company:

Florida Power Corporation

3. Plant Name:

Crystal River 1 & 2

4. NAME, TITLE, TELEPHONE NUMBER OF CONTACT PERSON CONCERNING DATA

SUBMITTED ON THIS FORM: Kelly Jo Irons, Associate Business Financial Analyst, (919) 546-5028

5. Signature of Official Submitting Report:

Denise Hards - Lead Business Financial Analyst

6. DATE COMPLETED:

Line No.	Supplier Name	Mine Location	Shipping Point	Transpor- tation Mode	Tons	Effective Purchase Price (\$/Ton)	Additional Shorthaul & Loading Charges (\$/Ton)	Rail Rate (\$/Ton)	Other Rail Charges (\$/Ton)	River Barge Rate (\$/Ton)	Trans- loading Rate (\$/Ton)	Ocean Barge Rate (\$/Ton)	Other Water Charges (\$/Ton)	Other Related Charges (\$/Ton)	Transport- tation Charges (\$/Ton)	F.O.B. Plant Price (\$/Ton)
(a)	(b)	(c)	(d)	(e)	(f)	(g)	(h)	(i)	(j)	(k)	(1)	(m)	(n)	(0)	(p)	(p)
1	B&W Resources Inc	8, KY, 51	Resource	UR	11,524	\$50.07	N/A	\$26.92	\$1.27	N/A	N/A	N/A	N/A	N/A	\$28.19	\$78.26
2	B&W Resources Inc	8, KY, 51	Resource	UR	11,392	\$111.35	N/A	\$26.92	\$1.27	N/A	N/A	N/A	N/A	N/A	\$28.19	\$139.54
3	Constellation Energy Commodities Group In	8, WV, 45	Mt Laurel	UR	11,797	\$51.98	N/A	\$28.96	\$1.27	N/A	N/A	N/A	N/A	N/A	\$30.23	\$82.21
4	Constellation Energy Commodities Group In	8, KY, 195	Damron Fork	UR	11,538	\$51.98	N/A	\$27.06	\$2.12	N/A	N/A	N/A	N/A	N/A	\$29.18	\$81.16
5	Constellation Energy Commodities Group In	8, WV, 39	Toms Fork	UR	11,774	\$51.98	N/A	\$28.96	\$1.27	N/A	N/A	N/A	N/A	N/A	\$30.23	\$82.21
6	ICG LLC	8, KY, 193	Туро	UR	34,933	\$48.09	N/A	\$28.56	\$1.27	N/A	N/A	N/A	N/A	N/A	\$29.83	\$77.92
7	ICG LLC	8, VA, 105	Mayflower CSX	UR	22,983	\$119.14	N/A	\$26.92	\$1.27	N/A	N/A	N/A	N/A	N/A	\$28.19	\$147.33
8	Massey Utility Sales Company	8, WV, 5	Homer	UR	9,944	\$52.54	N/A	\$29.21	\$2.07	N/A	N/A	N/A	N/A	N/A	\$31.28	\$83.82
9	Transfer Facility	N/A	Myrtle Grove, La	GB	16,168	\$114.68	N/A	N/A	N/A	N/A	\$1.68	\$6.95	\$12.63	N/A	\$21.25	\$135.93
10	Trinity Coal Marketing LLC	8, KY, 71	Banner	UR	21,772	\$50.50	N/A	\$27.06	\$1.27	N/A	N/A	N/A	N/A	N/A	\$28.33	\$78.83
11	Trinity Coal Marketing LLC	8, KY, 71	Banner	UR	23,198	\$112.77	N/A	\$27.06	\$1.27	N/A	N/A	N/A	N/A	N/A	\$28.33	\$141.10



FPSC FORM 423-2B

MONTHLY REPORT OF COST AND QUALITY OF COAL FOR ELECTRIC PLANTS ORIGIN, TONNAGE, DELIVERED PRICE AND AS RECEIVED QUALITY



1. Report for: Mo.

06/2009

2. Reporting Company:

Florida Power Corporation

3. Plant Name:

Crystal River 4 & 5

4. NAME, TITLE, TELEPHONE NUMBER OF CONTACT PERSON CONCERNING DATA

SUBMITTED ON THIS FORM: Kelly Jo Irons, Associate Buşiness Financial Analyst, (919) 546-5028

5. Signature of Official Submitting Report:

Denise Hards - Lead Business Financial Analyst

6. DATE COMPLETED:

7/16/2009

A 31 (92)

							Additional									
						Effective	Shorthaul		Other	River	Trans-	Ocean	Other	Other	Transport-	F.O.B.
				Transpor-		Purchase	& Loading	Rail	Rail	Barge	loading	Barge	Water	Related	tation	Plant
Line		Mine	Shipping	tation		Price	Charges	Rate	Charges	Rate	Rate	Rate	Charges	Charges	Charges	Price
No.	Supplier Name	Location	Point	Mode	Tons	(\$/Ton)	(\$/Ton)	(\$/Ton)	(\$/Ton)	(\$/Ton)	(\$/Ton)	(\$/Ton)	(\$/Ton)	(\$/Ton)	(\$/Ton)	(\$/Ton)
(a)	(b)	(c)	(d)	(e)	(f)	(g)	(h)	(i)	(j)	(k)	(1)	(m)	(n)	(0)	(p)	(p)
1	Alpha Coal Sales Co. LLC	8, KY, 119	Yellow Creek	UR	11,034	\$112.21	N/A	\$28.56	\$4.32	N/A	N/A	N/A	N/A	N/A	\$32.88	\$145.08
2	Massey Utility Sales Company	8, KY, 195	Goff	UR	11,726	\$60.39	N/A	\$27.06	\$4.85	N/A	N/A	N/A	N/A	N/A	\$31.91	\$92.30
3	MC Mining LLC	8, KY, 195	Scotts Branch	UR	22,203	\$59.58	N/A	\$27.06	\$4.05	N/A	N/A	N/A	N/A	N/A	\$31,11	\$90.69
4	Transfer Facility	N/A	Davant, La	GB	96,881	\$73.07	N/A	N/A	N/A	N/A	\$2.38	\$7.36	\$2.21	N/A	\$11.94	\$85.01
5	Transfer Facility	N/A	Myrtle Grove, La	GB	147,787	\$73.56	N/A	N/A	N/A	N/A	\$2.49	\$7.22	\$1.51	N/A	\$11.22	\$84.79





1. Report for: Mo.

06/2009

2. Reporting Company:

Florida Power Corporation

3. Plant Name:

Transfer Facility - IMT

4. NAME, TITLE, TELEPHONE NUMBER OF CONTACT PERSON CONCERNING DATA

SUBMITTED ON THIS FORM: Kelly Jo Irons, Associate Business Financial Analyst, (919) 546-5028

5. Signature of Official Submitting Report:

Denise Hards - Lead Business Financial Analyst

6. DATE COMPLETED:

							Additional									
						Effective	Shorthaul		Other	River	Trans-	Ocean	Other	Other	Transport-	F.O.B.
				Transpor-		Purchase	& Loading	Rail	Rail	Barge	loading	Barge	Water	Related	tation	Plant
Line		Mine	Shipping	tation		Price	Charges	Rate	Charges	Rate	Rate	Rate	Charges	Charges	Charges	Price
No.	Supplier Name	Location	Point	Mode	Tons	(\$/Ton)	(\$/Ton)	(\$/Ton)	(\$/Ton)	(\$/Ton)	(\$/Ton)	(\$/Ton)	(\$/Ton)	(\$/Ton)	(\$/Ton)	(\$/Ton)
(a)	(b)	(c)	(d)	(e)	(f)	(g)	(h)	(i)	(j)	(k)	(1)	(m)	(n)	(o)	(p)	(p)
1	Apex Coal Sales	8, WV, 45	Amherstdale	В	19,477	\$40.50	N/A	N/A	N/A	\$10.25	\$1.48	N/A	\$0.00	N/A	\$11.73	\$52.23
2	Coalsales LLC	N/A	Cahokia Colorado	В	10,408	\$91.97	N/A	N/A	N/A	\$9.78	\$1.52	N/A	\$0.00	N/A	\$11.30	\$103.27
3	Coalsales LLC	N/A	Cora Dock Colora	В	36,561	\$91.97	N/A	N/A	N/A	\$8.82	\$2.40	N/A	\$0.00	N/A	\$11.22	\$103.19
4	Coalsales LLC	17, CO, 107	Twenty Mile	В	13,000	\$75.75	N/A	N/A	N/A	\$9.78	\$1.90	N/A	\$0.00	N/A	\$11.68	\$87.43
5	Constellation Energy Commodities Group In	8, WV, 45	Amherstdale	В	7,166	\$62.27	N/A	N/A	N/A	\$10.25	\$0.00	N/A	\$0.00	N/A	\$10.25	\$72.52
6	Glencore Ltd.	999, IM, 45	La Jagua	OB	13,837	\$63.04	N/A	N/A	N/A	N/A	\$3.50	N/A	\$0.00	N/A	\$7.00	\$70.04
7	Glencore Ltd.	999, IM, 45	La Jagua	OB	65,600	\$63.05	N/A	N/A	N/A	N/A	\$3.50	N/A	\$0.09	N/A	\$7.09	\$70.14
8	Keystone Industries LLC	8, WV, 39	Marmet Dock	В	6,924	\$63.52	N/A	N/A	N/A	\$10.25	\$1.21	N/A	\$0.00	N/A	\$11.46	\$74.98
9	Magnum Coal Sales LLC	8, WV, 45	Panther Mining	В	19,003	\$58.94	N/A	N/A	N/A	\$10.25	\$1.23	N/A	\$0.00	N/A	\$11.48	\$70.43
10	Oak Hill Corporation	N/A	Nymex Pool	В	21,070	\$89.56	N/A	N/A	N/A	\$10.25	\$1.61	N/A	\$0.00	N/A	\$11.86	\$101.42
11	Patriot Coal Sales	8, WV, 39	Kanahwa Eagle	В	34,785	\$60.43	N/A	N/A	N/A	\$10.25	\$1.30	N/A	\$0.00	N/A	\$11.55	\$71.98



FPSC FORM 423-2B

MONTHLY REPORT OF COST AND QUALITY OF COAL FOR ELECTRIC PLANTS ORIGIN, TONNAGE, DELIVERED PRICE AND AS RECEIVED QUALITY



1. Report for: Mo.

06/2009

2. Reporting Company:

Florida Power Corporation

3. Plant Name:

Transfer Facility - UBT

4. NAME, TITLE, TELEPHONE NUMBER OF CONTACT PERSON CONCERNING DATA

SUBMITTED ON THIS FORM: Kelly Jo Irons, Associate Business Financial Analyst, (919) 546-5028

5. Signature of Official Submitting Report:

Denise Hards - Lead Business Financial Analyst

6. DATE COMPLETED:

							Additional									
						Effective	Shorthaul		Other	River	Trans-	Ocean	Other	Other	Transport-	F.O.B.
				Transpor-		Purchase	& Loading	Rail	Rail	Barge	loading	Barge	Water	Related	tation	Plant
Line		Mine	Shipping	tation		Price	Charges	Rate	Charges	Rate	Rate	Rate	Charges	Charges	Charges	Price
No.	Supplier Name	Location	Point	Mode	Tons	(\$/Ton)	(\$/Ton)	(\$/Ton)	(\$/Ton)	(\$/Ton)	(\$/Ton)	(\$/Ton)	(\$/Ton)	(\$/Ton)	(\$/Ton)	(\$/Ton)
(a)	(b)	(c)	(d)	(e)	(f)	(g)	(h)	(i)	(j)	(k)	(1)	(m)	(n)	(0)	(p)	(p)
1	Coalsales LLC	N/A	Cora Dock Colora	В	9,361	\$91.97	N/A	N/A	N/A	\$8.82	\$0.00	N/A	\$0.00	N/A	\$8.82	\$100.79
2	Coalsales LLC	17, CO, 107	Twenty Mile	В	20,381	\$75.75	N/A	N/A	N/A	\$9.78	\$0.00	N/A	\$0.00	N/A	\$9.78	\$85.53
3	Constellation Energy Commodities Group In	8, WV, 45	Amherstdale	В	7,759	\$62.27	N/A	N/A	N/A	\$10.25	\$0.00	N/A	\$0.00	N/A	\$10.25	\$72.52
4	Magnum Coal Sales LLC	8, WV, 45	Panther Mining	В	1,825	\$59.02	N/A	N/A	N/A	\$10.25	\$0.00	N/A	\$0.00	N/A	\$10.25	\$69.27

