MONTHLY REPORT OF COST AND QUALITY OF FUEL FOR ELECTRIC PLANTS

ORIGIN, VOLUME, DELIVERED PRICE AND AS RECEIVED QUALITY

1. REPORTING MONTH:

2. REPORTING COMPANY

07/2009

FLORIDA POWER CORPORATION

090001-EI

SPECIFIED CONFIDENTIAL

3. NAME, TITLE, TELEPHONE NUMBER OF CONTACT PERSON CONCERNING DATA SUBMITTED ON THIS FORM: Jill Allyson Senior Business Financial Analyst (919) 546-7949

4. SIGNATURE OF OFFICIAL SUBMITTED REPORT.

Denise Hards

Lead Business Financial Analyst

5. DATE COMPLETED:

08/18/2009


EFFECTIVE	TRANSPORT
-----------	-----------

							INVOICE	INVOICE		NET	NET	QUALITY I	PURCHASE	TO	ADDITIONAL	OTHER	DELIVERED
LIN			DELIVERY	DELIVERY	TYP	VOLUME	PRICE	AMOUNT	DISCOUNT	AMOUNT	PRICE	ADJUST	PRICE	TERMINAL	TRANSPORT	CHARGES	PRICE
NO	PLANT NAME	SUPPLIER NAME	LOCATION	DATE	OIL	(Bbls)	(\$/Bbls)	(\$)	(\$)	(\$)	(\$/Bbls)	(\$/Bbls)	(\$/Bbls)	(\$/Bbls)	(\$/Bbls)	(\$/Bbls)	(\$/Bbls)
(a)	(b)	(c)	(d)	(e)	(f)	(g)	(h)	(i)	(i)	(k)	(1)	(m)	(n)	(0)	(p)	(p)	(r)
1	Anciote	Transfer Facility	FOB PLANT	07/2009		530	\$0.15	\$76.89	\$0.00	\$76.89	\$0.15	\$0.00	\$2.41	\$0.00	\$2.41	\$0.00	\$2.41
2	Bartow Steam Plant	RIO Energy International Inc.	FOB TERMINAL	07/2009		112,532	\$57.89	\$6,514,380.05	\$0,00	\$6,514,380.05	\$57.89	\$(0.11)	\$57.77	\$0.00	\$0.00	\$31.12	\$88.89
3	Crystal River	Midstream Fuel Service	FOB PLANT	07/2009		94	\$84.11	\$7,896.75	\$0.00	\$7,896.75	\$84.11	\$0.00	\$84.11	\$0.00	\$0.00	\$1.50	\$85 61
4	Crystal River	Transfer Facility	FOB PLANT	07/2009		10,846	\$0.15	\$1,611.25	\$0.00	\$1,511.25	\$0.15	\$0.00	\$3.56	\$0.00	\$3.56	\$0.00	\$3.56
5	DeBary Peakers	Automated Petroleum & Energy	FOB PLANT	07/2009		1,250	\$78.54	\$98,207.00	\$0.00	\$98,207.00	\$78.54	\$0.00	\$78.54	\$2.11	\$0.00	\$0.00	\$80 66
6	DeBary Peakers	Hightower Petrofeum Corp	FOB PLANT	07/2009		1,731	\$78.79	\$136,413,92	\$0,00	\$136,413.92	\$78.79	\$0.00	\$78.79	\$1.59	\$0.00	\$0.00	\$80.38
7	DeBary Peakers	Indigo Energy Partners	FOB PLANT	07/2009		3,709	\$81.49	\$302,224.08	\$0.00	\$302,224.08	\$81,49	\$0,00	\$81.49	\$0.00	\$0.00	\$0.00	\$81 49
8	Higgins Peakers	Transfer Facility	FOB PLANT	07/2009		7,675	\$0.07	\$502.98	\$0.00	\$502.98	\$0.07	\$0.00	\$2.74	. \$0.00	\$2.74	\$0.00	\$2.74
9	Intersession City Peakers	Mansfield Oil Company	FOB PLANT	07/2009		9,853	\$66.97	\$659,823.38	\$0.00	\$659,823.38	\$66.97	\$0.00	\$66.97	\$0.00	\$0.00	\$5.19	\$72.16
10	Martin Gas Terminal	Martin Product Sales	FOB TERMINAL	07/2009		44,158	\$71.53	\$3,158,771.04	\$0.00	\$3,158,771.04	\$71.53	\$0.00	\$71.53	\$3.78	\$0.00	\$57.14	\$132.45
11	Rio Pinar Peakers	Transfer Facility	FOB PLANT	07/2009		526	\$0.23	\$123.32	\$0.00	\$123.32	\$0.23	\$0.00	\$3,46	\$0.00	\$3.46	\$0.00	\$3.46
12	Suwannee Steam Plant	Western Fuels & Asphalt Supply	FOB PLANT	07/2009		1,000	\$52.68	\$52,654.69	\$0.00	\$52,654.69	\$52.68	\$0.00	\$52.68	\$0.00	\$0.00	\$0.00	\$52 68
13	Suwannee Steam Plant	Western Fuels & Asphalt Supply	FOB PLANT	07/2009		2,517	\$52.68	\$132,599.63	\$0.00	\$132,599.63	\$52.68	\$0.00	\$52.68	\$0.00	\$0.00	\$0.00	\$52.68
14	Suwannee Steam Plant	Western Fuels & Asphalt Supply	FOB PLANT	07/2009		1,008	\$52.68	\$53,089.82	\$0.00	\$53,089,82	\$52.68	\$0.00	\$52.68	\$0.00	\$0.00	\$0.00	\$52.68
15	Tumer Peakers	Automated Petroleum & Energy	FOB PLANT	07/2009		3,557	\$79.31	\$282,127.83	\$0.00	\$282,127.83	\$79.31	\$0.00	\$79,31	\$2.11	\$0.00	\$0.00	\$81.42
16	Tumer Peakers	Hightower Petroleum Corp	FOB PLANT	07/2009		3,499	\$79.98	\$279,880.44	\$0.00	\$279,880.44	\$79.98	\$0.00	\$79.98	\$1.59	\$0.00	\$0.00	\$81.57
17	Tumer Peakers	Indigo Energy Partners	FOB PLANT	07/2009		3,537	\$80.34	\$284,142.95	\$0.00	\$284,142.95	\$80.34	\$0.00	\$80.34	\$1.93	\$0.00	\$0.00	\$82 27
18	Tumer Peakers	Transfer Facility	FOB PLANT	07/2009		3,319	\$0.21	\$706.36	\$0.00	\$706.36	\$0.21	\$0.00	\$4.04	\$0.00	\$4.04	\$0.00	\$4.04

DOCUMENT NUMBER-DATE

09125 SEP-28 Km

FPSC-COMMISSION CLERK



1. Report for: Mo. 07/2009

2. Reporting Company: Florida Power Corporation

3. Plant Name: Crystal River 1 & 2

4. NAME, TITLE, TELEPHONE NUMBER OF CONTACT PERSON CONCERNING DATA

_ , ,

SUBMITTED ON THIS FORM: Kelly Jo Irons, Associate Business Financial Analyst, (919) 546-5028

5. Signature of Official Submitting Report:

Denise Hards - Lead Business Financial Analyst

6. DATE COMPLETED:

						Effective	Total Transpor-	F.O.B. [A	s Received	Coal Quality	
Lin No	Supplier Name	Mine Location	Purchas Type	Transpor- tation Mode	Tons	Purchase Price (\$/Ton)	tation Cost (\$/Ton)	Plant Price (\$/Ton)	Percent Sulfur (%)	Btu Content (Btu/lb)	Percent Ash (%)	Percent Moisture (%)
(a)	(b)	(c)	(d)	(e)	(f)	(g)	(h)	(i)	(j)	(k)	(1)	(m)
1	B&W Resources Inc	8, KY, 51	MTC	UR	11,196	\$49.32	\$29.84	\$79.16	0.84	11,965	13.22	5.49
2	B&W Resources Inc	8, KY, 51	MTC	UR	11,519	\$49.57	\$29.80	\$79.37	1.02	12,101	10.45	7.57
3	B&W Resources Inc	8, KY, 51	MTC	UR	11,572	\$112.27	\$29.80	\$142.08	1.02	12,251	10.55	6.59
4	Consol Energy Sales Company	8, KY, 119	MTC	UR	11,610	\$51.31	\$30.17	\$81.48	1.05	12,252	9.25	8.40
5	Constellation Energy Commodities Group Inc.	8, KY, 195	MTC	UR	11,485	\$51.86	\$30.80	\$82.66	0.90	12,447	8.57	7.73
6	Constellation Energy Commodities Group Inc.	8, WV, 39	MTC	UR	11,641	\$51.86	\$31.83	\$83.69	0.90	12,180	12.53	5.87
7	ICG LLC	8, KY, 193	MTC	UR	22,694	\$48.12	\$31,43	\$79.56	1.12	12,096	11.48	6.53
8	ICG LLC	8, VA, 105	MTC	UR	10,750	\$121.96	\$29.85	\$151.81	0.85	12,779	7.97	7.13
9	Massey Utility Sales Company	8, WV, 5	MTC	UR	9,933	\$51.61	\$32.87	\$84.48	1.13	12,167	12.00	6.83
10	Transfer Facility	N/A	N/A	GB	32,641	\$90.54	\$12.16	\$102.69	0.83	11,842	10.63	9.08
11	Trinity Coal Marketing LLC	8, KY, 71	LTC	UR	44,761	\$50.04	\$29.95	\$79.99	1.11	12,089	10.06	7.84





1. Report for: Mo. 07/2009

2. Reporting Company: Florida Power Corporation

3. Plant Name: Crystal River 1 & 2

4. NAME, TITLE, TELEPHONE NUMBER OF CONTACT PERSON CONCERNING DATA

SUBMITTED ON THIS FORM: Kelly Jo Irons, Associate Business Financial Analyst, (919) 546-5028

5. Signature of Official Submitting Report:

Denise Hards - Lead Business Financial Analyst

6. DATE COMPLETED: 8/14/2009

								Retro-			
					F.O.B.	Short Haul	Original	active		Quality	Effective
					Mine	& Loading	Invoice	Price	Base	Adjust-	Purchase
Lin		Mine	Purchas		Price	Charges	Price	Inc(Dec)	Price	ments	Price
No	Supplier Name	Location	Type	Tons	(\$/Ton)	(\$/Ton)	(\$/Ton)	(\$/Ton)	(\$/Ton)	(\$/Ton)	(\$/Ton)
(a)	(b)	(c)	(d)	(e)	(f)	(g)	(h)	(i)	(j)	(k)	(1)
1	B&W Resources Inc	8, KY, 51	MTC	11,196	\$50.00	N/A	\$50.00	\$0.00	\$50.00	\$(0.68)	\$49.32
2	B&W Resources Inc	8, KY, 51	MTC	11,519	\$50.25	N/A	\$50.25	\$0.00	\$50.25	\$(0.68)	\$49.57
3	B&W Resources Inc	8, KY, 51	MTC	11,572	\$110.00	N/A	\$110.00	\$0.00	\$110.00	\$2.27	\$112.27
4	Consol Energy Sales Company	8, KY, 119	MTC	11,610	\$52.00	N/A	\$52.00	\$0.00	\$52.00	\$(0.69)	\$51.31
5	Constellation Energy Commodities Group Inc.	8, KY, 195	MTC	11,485	\$52.50	N/A	\$52.50	\$0.00	\$52.50	\$(0.64)	\$51.86
6	Constellation Energy Commodities Group Inc.	8, WV, 39	MTC	11,641	\$52.50	N/A	\$52.50	\$0.00	\$52.50	\$(0.64)	\$51.86
7	ICG LLC	8, KY, 193	MTC	22,694	\$48.90	N/A	\$48.90	\$0.00	\$48.90	\$(0.78)	\$48.12
8	ICG LLC	8, VA, 105	MTC	10,750	\$115.00	N/A	\$115.00	\$0.00	\$115.00	\$6.96	\$121.96
9	Massey Utility Sales Company	8, WV, 5	MTC	9,933	\$51.75	N/A	\$51.75	\$0.00	\$51.75	\$(0.14)	\$51.61
10	Transfer Facility	N/A	N/A	32,641	\$90.54	N/A	\$90.54	\$0.00	\$90.54	N/A	\$90.54
11	Trinity Coal Marketing LLC	8, KY, 71	LTC	44,761	\$50.50	N/A	\$50.50	\$0.00	\$50.50	\$(0.46)	\$50.04





Report for: Mo.

07/2009

2. Reporting Company:

Florida Power Corporation

3. Plant Name:

Crystal River 1 & 2

4. NAME, TITLE, TELEPHONE NUMBER OF CONTACT PERSON CONCERNING DATA

SUBMITTED ON THIS FORM: Kelly Jo Irons, Associate Business Financial Analyst, (919) 546-5028

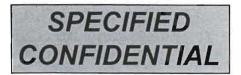
5. Signature of Official Submitting Report:

Denise Hards - Lead Business Financial Analyst

6. DATE COMPLETED:

Line		Mine	Shipping	Transpor- tation		Effective Purchase Price	Additional Shorthaul & Loading Charges	Rail Rate	Other Rail Charges	River Barge Rate	Trans- loading Rate	Ocean Barge Rate	Other Water Charges	Other Related Charges	Transport- tation Charges	F.O.B. Plant Price
No.	Supplier Name	Location	Point	Mode	Tons	(\$/Ton)	(\$/Ton)	(\$/Ton)	(\$/Ton)	(\$/Ton)	(\$/Ton)	(\$/Ton)	(\$/Ton)	(\$/Ton)	(\$/Ton)	(\$/Ton)
(a)	(b)	(c)	(d)	(e)	(f)	(g)	(h)	(i)	(j)	(k)	(1)	(m)	(n)	(o)	(p)	(p)
1	B&W Resources Inc	8, KY, 51	Resource	UR	11,196	\$49.32	N/A	\$26.55	\$3.29	N/A	N/A	N/A	N/A	N/A	\$29.84	\$79.16
2	B&W Resources Inc	8, KY, 51	Resource	UR	11,519	\$49.57	N/A	\$26.55	\$3.25	N/A	N/A	N/A	N/A	N/A	\$29.80	\$79.37
3	B&W Resources Inc	8, KY, 51	Resource	UR	11,572	\$112.27	N/A	\$26.55	\$3.25	N/A	N/A	N/A	N/A	N/A	\$29.80	\$142.08
4	Consol Energy Sales Company	8, KY, 119	Mousie	UR	11,610	\$51.31	N/A	\$26.69	\$3.48	N/A	N/A	N/A	N/A	N/A	\$30.17	\$81.48
5	Constellation Energy Commodities Group In	8, KY, 195	Damron Fork	UR	11,485	\$51.86	N/A	\$26.69	\$4.11	N/A	N/A	N/A	N/A	N/A	\$30.80	\$82.66
6	Constellation Energy Commodities Group In	8, WV, 39	Toms Fork	UR	11,641	\$51.86	N/A	\$28.55	\$3.28	N/A	N/A	N/A	N/A	N/A	\$31.83	\$83.69
7	ICG LLC	8, KY, 193	Туро	UR	22,694	\$48.12	N/A	\$28.16	\$3.27	N/A	N/A	N/A	N/A	N/A	\$31.43	\$79.56
8	ICG LLC	8, VA, 105	Mayflower CSX	UR	10,750	\$121,96	N/A	\$26.55	\$3.30	N/A	N/A	N/A	N/A	N/A	\$29.85	\$151.81
9	Massey Utility Sales Company	8, WV, 5	Homer	UR	9,933	\$51.61	N/A	\$28.80	\$4.07	N/A	N/A	N/A	N/A	N/A	\$32.87	\$84.48
10	Transfer Facility	N/A	Myrtle Grove, La	GB	32,641	\$90.54	N/A	N/A	N/A	N/A	\$2.12	\$7.77	\$2.28	N/A	\$12.16	\$102.69
11	Trinity Coal Marketing LLC	8, KY, 71	Banner	UR	44,761	\$50.04	N/A	\$26.69	\$3.26	N/A	N/A	N/A	N/A	N/A	\$29.95	\$79.99





1. Report for: Mo.

07/2009

2. Reporting Company:

Florida Power Corporation

3. Plant Name:

Crystal River 4 & 5

4. NAME, TITLE, TELEPHONE NUMBER OF CONTACT PERSON CONCERNING DATA SUBMITTED ON THIS FORM: Kelly Jo Irons, Associate Business/Financial Analyst, (9/19) 546-5028

5. Signature of Official Submitting Report:

Denise Hards - Lead Business Financial Analyst

6. DATE COMPLETED:

						⊏#a atius	Total	FOR [A	s Received	Coal Quality	
				Transpor-		Effective Purchase	Transpor- tation	F.O.B. L Plant	Percent	Btu	Percent	Percent
Lin		Mine	Purchas	tation		Price	Cost	Price	Sulfur	Content	Ash	Moisture
No	Supplier Name	Location	Type	Mode	Tons	(\$/Ton)	(\$/Ton)	(\$/Ton)	(%)	(Btu/lb)	(%)	(%)
(a)	(b)	(c)	(d)	(e)	(f)	(g)	(h)	(i)	(j)	(k)	(1)	(m)
1	Alpha Coal Sales Co. LLC	8, KY, 119	MTC	UR	10,973	\$112.61	\$50.93	\$163.54	0.69	12,670	8.66	6.75
2	MC Mining LLC	8, KY, 195	MTC	UR	11,493	\$60.01	\$49.18	\$109.19	0.58	12,604	8.69	6.94
3	Transfer Facility	N/A	N/A	GB	245,904	\$79.34	\$10.43	\$89.77	0.59	11,500	11.65	9.55



FPSC FORM 423-2A

MONTHLY REPORT OF COST AND QUALITY OF COAL FOR ELECTRIC PLANTS ORIGIN, TONNAGE, DELIVERED PRICE AND AS RECEIVED QUALITY



1. Report for: Mo.

07/2009

2. Reporting Company:

Florida Power Corporation

3. Plant Name:

Crystal River 4 & 5

4. NAME, TITLE, TELEPHONE NUMBER OF CONTACT PERSON CONCERNING DATA

SUBMITTED ON THIS FORM: Kelly Jo Irons, Associate Business) Financial Analyst, (919) 546-5028

5. Signature of Official Submitting Report:

Denise Hards - Lead Business Financial Analyst

6. DATE COMPLETED:

								Retro-			
					F.O.B.	Short Haul	Original	active		Quality	Effective
					Mine	& Loading	Invoice	Price	Base	Adjust-	Purchase
Lin		Mine	Purchas		Price	Charges	Price	Inc(Dec)	Price	ments	Price
No	Supplier Name	Location	Type	Tons	(\$/Ton)	(\$/Ton)	(\$/Ton)	(\$/Ton)	(\$/Ton)	(\$/Ton)	(\$/Ton)
(a)	(b)	(c)	(d)	(e)	(f)	(g)	(h)	(i)	(j)	(k)	(1)
1	Alpha Coal Sales Co. LLC	8, KY, 119	MTC	10,973	\$111.00	N/A	\$111.00	\$0.00	\$111.00	\$1.61	\$112.61
2	MC Mining LLC	8, KY, 195	MTC	11,493	\$59.00	N/A	\$59.00	\$0.00	\$59.00	\$1.01	\$60.01
3	Transfer Facility	N/A	N/A	245,904	\$79.34	N/A	\$79.34	\$0.00	\$79.34	N/A	\$79.34



FPSC FORM 423-2B

MONTHLY REPORT OF COST AND QUALITY OF COAL FOR ELECTRIC PLANTS ORIGIN, TONNAGE, DELIVERED PRICE AND AS RECEIVED QUALITY



1. Report for: Mo.

07/2009

2. Reporting Company:

Florida Power Corporation

3. Plant Name:

Crystal River 4 & 5

4. NAME, TITLE, TELEPHONE NUMBER OF CONTACT PERSON CONCERNING DATA

SUBMITTED ON THIS FORM: Kelly Jo Irons, Associate Business-Financial Analyst, (919) 546-5028

5. Signature of Official Submitting Report:

Denise Hards - Lead Business Financial Analyst

6. DATE COMPLETED:

							Additional									
						Effective	Shorthaul		Other	River	Trans-	Ocean	Other	Other	Transport-	F.O.B.
				Transpor-		Purchase	& Loading	Rail	Rail	Barge	loading	Barge	Water	Related	tation	Plant
Line		Mine	Shipping	tation		Price	Charges	Rate	Charges	Rate	Rate	Rate	Charges	Charges	Charges	Price
No.	Supplier Name	Location	Point	Mode	Tons	(\$/Ton)	(\$/Ton)	(\$/Ton)	(\$/Ton)	(\$/Ton)	(\$/Ton)	(\$/Ton)	(\$/Ton)	(\$/Ton)	(\$/Ton)	(\$/Ton)
(a)	(b)	(c)	(d)	(e)	(f)	(g)	(h)	(i)	(j)	(k)	(1)	(m)	(n)	(o)	(p)	(p)
1	Alpha Coal Sales Co. LLC	8, KY, 119	Yellow Creek	UR	10,973	\$112.61	N/A	\$28.16	\$22.77	N/A	N/A	N/A	N/A	N/A	\$50.93	\$163.54
2	MC Mining LLC	8, KY, 195	Scotts Branch	UR	11,493	\$60.01	N/A	\$26.69	\$22.49	N/A	N/A	N/A	N/A	N/A	\$49.18	\$109.19
3	Transfer Facility	N/A	Myrtle Grove, La	GB	245,904	\$79.34	N/A	N/A	N/A	N/A	\$2.34	\$7.25	\$0.84	N/A	\$10,43	\$89.77





1. Report for: Mo.

07/2009

2. Reporting Company:

Florida Power Corporation

3. Plant Name:

Transfer Facility - IMT

4. NAME, TITLE, TELEPHONE NUMBER OF CONTACT PERSON CONCERNING DATA SUBMITTED ON THIS FORM: Kelly Jo Irons, Associate Business Financial Analyst, (919) 546-5028

5. Signature of Official Submitting Report :

Denise Hards - Lead Business Financial Analyst

6. DATE COMPLETED:

						Effective	Total Transpor-	_{F.O.B.} [A	s Received	Coal Quality	
Lin		Mine	Purchas	Transpor- tation		Purchase Price	tation Cost	Plant Price	Percent Sulfur	Btu Content	Percent Ash	Percent Moisture
No	Supplier Name	Location	Type	Mode	Tons	(\$/Ton)	(\$/Ton)	(\$/Ton)	(%)	(Btu/lb)	(%)	(%)
(a)	(b)	(c)	(d)	(e)	(f)	(g)	(h)	(i)	(j)	(k)	(1)	(m)
1	Apex Coal Sales	8, WV, 45	MTC	В	17,285	\$40.50	\$11.87	\$52.37	0.53	9,949	26.20	6.20
2	Coalsales LLC	17, CO, 107	MTC	В	18,548	\$92.83	\$10.27	\$103.10	0.50	10,942	10.60	11.70
3	Coalsales LLC	17, CO, 107	MTC	В	26,706	\$73.72	\$12.55	\$86.26	0.49	11,076	9.95	11.31
4	Glencore Ltd.	999, IM, 45	MTC	ОВ	15,000	\$62.73	\$7.42	\$70.15	0.64	12,341	6.88	8.00
5	Magnum Coal Sales LLC	8, WV, 45	MTC	В	17,678	\$59.24	\$11.80	\$71.04	0.71	12,226	11.33	7.91





1. Report for: Mo.

07/2009

2. Reporting Company:

Florida Power Corporation

3. Plant Name:

Transfer Facility - IMT

4. NAME, TITLE, TELEPHONE NUMBER OF CONTACT PERSON CONCERNING DATA

SUBMITTED ON THIS FORM: Kelly Jo Irons, Associate Business-Financial Analyst, (919) 546-5028


5. Signature of Official Submitting Report :

Denise Hards - Lead Business Financial Analyst

6. DATE COMPLETED:

								Retro-			
					F.O.B.	Short Haul	Original	active		Quality	Effective
					Mine	& Loading	Invoice	Price	Base	Adjust-	Purchase
Lin		Mine	Purchas		Price	Charges	Price	Inc(Dec)	Price	ments	Price
No	Supplier Name	Location	Type	Tons	(\$/Ton)	(\$/Ton)	(\$/Ton)	(\$/Ton)	(\$/Ton)	(\$/Ton)	(\$/Ton)
(a)	(b)	(c)	(d)	(e)	(f)	(g)	(h)	(i)	(j)	(k)	(1)
1	Apex Coal Sales	8, WV, 45	MTC	17,285	\$40.50	N/A	\$40.50	\$0.00	\$40.50	\$0.00	\$40.50
2	Coalsales LLC	17, CO, 107	MTC	18,548	\$94.50	N/A	\$94.50	\$0.00	\$94.50	\$(1.67)	\$92.83
3	Coalsales LLC	17, CO, 107	MTC	26,706	\$74.95	N/A	\$74.95	\$0.00	\$74.95	\$(1.23)	\$73.72
4	Glencore Ltd.	999, IM, 45	MTC	15,000	\$63.00	N/A	\$63.00	\$0.00	\$63.00	\$(0.27)	\$62.73
5	Magnum Coal Sales LLC	8, WV, 45	MTC	17,678	\$59.07	N/A	\$59.07	\$0.00	\$59.07	\$0.16	\$59.24





1. Report for: Mo.

07/2009

2. Reporting Company:

Florida Power Corporation

3. Plant Name:

Transfer Facility - IMT

4. NAME, TITLE, TELEPHONE NUMBER OF CONTACT PERSON CONCERNING DATA SUBMITTED ON THIS FORM: Kelly Jo Irons, Associate Business Financial Analyst, (919) 546-5028

5. Signature of Official Submitting Report :

Denise Hards - Lead Business Financial Analyst

6. DATE COMPLETED:

							Additional									
						Effective	Shorthaul		Other	River	Trans-	Ocean	Other	Other	Transport-	F.O.B.
				Transpor-		Purchase	& Loading	Rail	Rail	Barge	loading	Barge	Water	Related	tation	Plant
Line		Mine	Shipping	tation		Price	Charges	Rate	Charges	Rate	Rate	Rate	Charges	Charges	Charges	Price
No.	Supplier Name	Location	Point	Mode	Tons	(\$/Ton)	(\$/Ton)	(\$/Ton)	(\$/Ton)	(\$/Ton)	(\$/Ton)	(\$/Ton)	(\$/Ton)	(\$/Ton)	(\$/Ton)	(\$/Ton)
(a)	(b)	(c)	(d)	(e)	(f)	(g)	(h)	(i)	(j)	(k)	(I)	(m)	(n)	(o)	(p)	(p)
1	Apex Coal Sales	8, WV, 45	Amherstdale	В	17,285	\$40.50	N/A	N/A	N/A	\$10.73	\$1.14	N/A	\$0.00	N/A	\$11.87	\$52.37
2	Coalsales LLC	17, CO, 107	Cora Dock Colora	В	18,548	\$92.83	N/A	N/A	N/A	\$9.23	\$1.86	N/A	\$(0.82)	N/A	\$10.27	\$103.10
3	Coalsales LLC	17, CO, 107	Twenty Mile	В	26,706	\$73.72	N/A	N/A	N/A	\$10.23	\$2.32	N/A	\$0.00	N/A	\$12.55	\$86.26
4	Glencore Ltd.	999, IM, 45	La Jagua	OB	15,000	\$62.73	N/A	N/A	N/A	N/A	\$3.50	N/A	\$0.42	N/A	\$7.42	\$70.15
5	Magnum Coal Sales LLC	8, WV, 45	Panther Mining	В	17,678	\$59.24	N/A	N/A	N/A	\$10.73	\$1.03	N/A	\$0.04	N/A	\$11.80	\$71.04





1. Report for: Mo.

07/2009

2. Reporting Company:

Florida Power Corporation

3. Plant Name:

Transfer Facility - UBT

4. NAME, TITLE, TELEPHONE NUMBER OF CONTACT PERSON CONCERNING DATA

SUBMITTED ON THIS FORM: Kelly Jo Irons, Associate Business Financial Adalyst, (919) 546-5028

5. Signature of Official Submitting Report:

Denise Hards - Lead Business Financial Analyst

6. DATE COMPLETED:

						Effective	Total Transpor-	F.O.B. [A	s Received	Coal Quality	
Lin		Mine	Purchas	Transpor- tation	T 2000	Purchase Price	tation Cost	Plant Price	Percent Sulfur	Btu Content	Percent Ash	Percent Moisture
No	Supplier Name	Location	Type	Mode	Tons	(\$/Ton)	(\$/Ton)	(\$/Ton)	(%)	(Btu/lb)	(%)	(%)
(a)	(b)	(c)	(d)	(e)	(f)	(g)	(h)	(i)	(j)	(k)	(1)	(m)
1	Coalsales LLC	17, CO, 107	MTC	В	18,531	\$92.83	\$8.41	\$101.24	0.49	11,062	10.95	10.49
2	Coalsales LLC	17, CO, 107	MTC	В	11,659	\$73.72	\$10.23	\$83.95	0.49	11,197	10.51	10.02
3	Constellation Energy Commodities Group Inc.	8, WV, 45	S	В	16,013	\$61.03	\$10.73	\$71.76	0.90	11,802	12.62	7.26
4	Keystone Industries LLC	8, WV, 39	MTC	В	3,496	\$63.66	\$10.78	\$74.44	0.70	12,087	10.65	9.63
5	Oak Hill Corporation	N/A	MTC	В	18,779	\$89.41	\$10.73	\$100.14	0.92	11,907	11.45	7.34
6	Patriot Coal Sales	8, WV, 39	MTC	В	26,638	\$59.67	\$10.81	\$70.48	0.66	12,102	12.98	6.16



FPSC FORM 423-2A

MONTHLY REPORT OF COST AND QUALITY OF COAL FOR ELECTRIC PLANTS ORIGIN, TONNAGE, DELIVERED PRICE AND AS RECEIVED QUALITY



1. Report for: Mo.

07/2009

2. Reporting Company:

Florida Power Corporation

3. Plant Name:

Transfer Facility - UBT

4. NAME, TITLE, TELEPHONE NUMBER OF CONTACT PERSON CONCERNING DATA

SUBMITTED ON THIS FORM: Kelly Jo Irons, Associate Business Financial Analyst, (919) 546-5028

5. Signature of Official Submitting Report:

Denise Hards - Lead Business Financial Analyst

6. DATE COMPLETED:

								Retro-				
					F.O.B.	Short Haul	Original	active		Quality	Effective	
					Mine	& Loading	Invoice	Price	Base	Adjust-	Purchase	
Lin		Mine	Purchas		Price	Charges	Price	Inc(Dec)	Price	ments	Price	
No	Supplier Name	Location	Type	Tons	(\$/Ton)	(\$/Ton)	(\$/Ton)	(\$/Ton)	(\$/Ton)	(\$/Ton)	(\$/Ton)	
(a)	(b)	(c)	(d)	(e)	(f)	(g)	(h)	(i)	(j)	(k)	(1)	
1	Coalsales LLC	17, CO, 107	MTC	18,531	\$94.50	N/A	\$94.50	\$0.00	\$94.50	\$(1.67)	\$92.83	
2	Coalsales LLC	17, CO, 107	MTC	11,659	\$74.95	N/A	\$74.95	\$0.00	\$74.95	\$(1.23)	\$73.72	
3	Constellation Energy Commodities Group Inc.	8, WV, 45	S	16,013	\$62.05	N/A	\$62.05	\$0.00	\$62.05	\$(1.02)	\$61.03	
4	Keystone Industries LLC	8, WV, 39	MTC	3,496	\$64.25	N/A	\$64.25	\$0.00	\$64.25	\$(0.60)	\$63.66	
5	Oak Hill Corporation	N/A	MTC	18,779	\$90.11	N/A	\$90.11	\$0.00	\$90.11	\$(0.70)	\$89.41	
6	Patriot Coal Sales	8, WV, 39	MTC	26,638	\$59.07	N/A	\$59.07	\$0.00	\$59.07	\$0.59	\$59.67	





1. Report for: Mo.

07/2009

2. Reporting Company:

Florida Power Corporation

3. Plant Name:

Transfer Facility - UBT

4. NAME, TITLE, TELEPHONE NUMBER OF CONTACT PERSON CONCERNING DATA

SUBMITTED ON THIS FORM: Kelly Jo Irons, Associate Buginess Financial Analyst, (919) 546-5028

5. Signature of Official Submitting Report:

Denise Hards - Yead Business Financial Analyst

6. DATE COMPLETED:

							Additional									
						Effective	Shorthaul		Other	River	Trans-	Ocean	Other	Other	Transport-	F.O.B.
			-	Transpor-		Purchase	& Loading	Rail	Rail	Barge	loading	Barge	Water	Related	tation	Plant
Line	*	Mine	Shipping	tation		Price	Charges	Rate	Charges	Rate	Rate	Rate	Charges	Charges	Charges	Price
No.	Supplier Name	Location	Point	Mode	Tons	(\$/Ton)	(\$/Ton)	(\$/Ton)	(\$/Ton)	(\$/Ton)	(\$/Ton)	(\$/Ton)	(\$/Ton)	(\$/Ton)	(\$/Ton)	(\$/Ton)
(a)	(p)	(c)	(d)	(e)	(f)	(g)	(h)	(i)	(j)	(k)	(1)	(m)	(n)	(o)	(p)	(p)
1	Coalsales LLC	17, CO, 107	Cora Dock Colora	В	18,531	\$92.83	N/A	N/A	N/A	\$9.23	\$0.00	N/A	\$(0.82)	N/A	\$8.41	\$101.24
2	Coalsales LLC	17, CO, 107	Twenty Mile	В	11,659	\$73.72	N/A	N/A	N/A	\$10.23	\$0.00	N/A	\$0.00	N/A	\$10.23	\$83.95
3	Constellation Energy Commodities Group In	8, WV, 45	Amherstdale	В	16,013	\$61.03	N/A	N/A	N/A	\$10.73	\$0.00	N/A	\$0.00	N/A	\$10.73	\$71.76
4	Keystone Industries LLC	8, WV, 39	Marmet Dock	В	3,496	\$63.66	N/A	N/A	N/A	\$10.73	\$0.00	N/A	\$0.05	N/A	\$10.78	\$74.44
5	Oak Hill Corporation	N/A	Nymex Pool	В	18,779	\$89.41	N/A	N/A	N/A	\$10.73	\$0.00	N/A	\$(0.00)	N/A	\$10.73	\$100.14
6	Patriot Coal Sales	8, WV, 39	Kanahwa Eagle	В	26,638	\$59.67	N/A	N/A	N/A	\$10.73	\$0.00	N/A	\$0.08	N/A	\$10.81	\$70.48

