FPSC FORM 423-1(A)

MONTHLY REPORT OF COST AND QUALITY OF FUEL FOR ELECTRIC PLANTS ORIGIN, VOLUME, DE VERED PRICE AND AS RECEIVED QUALITY

1 REPORTING MONTH:

08/2009

3. NAME, TITLE, TELEPHONE NUMBER OF CONTACT PERSON CONCERNING DATA SUBMITTED ON THIS FORM. Jill Allyson Senior Business Financial Analyst (919) 546-7949

090001-EI

CONCERNING DATA

SPECIFIED CONFIDENTIAL

2. REPORTING COMPANY:

FLORIDA POWER CORPORATION

NHM 3.5-12 CONTIDENTIAL

4. SIGNA
DECLASSIFIED

5. DATE:

4. SIGNATURE OF OFFICIAL SUBMITTED REPORT.

Denise Hards

Lead Business Financial Analyst

5. DATE COMPLETED

09/17/2009

EFFECTIVE TRANSPORT

		The same of the sa											LITEOTIVE	110 4101 0111			
							INVOICE	INVOICE		NET	NET	QUALITY	PURCHASE	TO	ADDITIONAL	OTHER	DELIVERED
LIN			DELIVERY	DELIVERY	TYP	VOLUME	PRICE	AMOUNT	DISCOUNT	AMOUNT	PRICE	ADJUST	PRICE	TERMINAL	TRANSPORT	CHARGES	PRICE
NO	PLANT NAME	SUPPLIER NAME	<b>LOCATION</b>	DATE	OIL	(Bbls)	(\$/Bbls)	(\$)	(\$)	(\$)	(\$/Bbls)	(\$/Bbls)	(\$/Bbls)	(\$/Bbls)	(\$/Bbls)	(\$/Bbls)	(\$/Bbls)
(a)	(b)	(c)	(d)	(e)	<b>(f)</b>	(g)	(h)	(i)	(I)	(k)	(1)	(m)	(n)	(0)	(p)	(p)	(r)
1	Anclote	HRSI d/b/a FCC Environmental	FOB PLANT	08/2009		53	\$58.80	\$3,130,41	\$0.00	\$3,130.41	\$58.80	\$0.00	\$58.80	\$0.00	\$0.00	\$0.00	\$58.80
2	Anctote	Transfer Facility	FOB PLANT	08/2009		322	\$0.00	\$0.00	\$0.00	\$0.00	\$0.00	\$0.00	\$3.74	\$0.00	\$3.74	\$0.00	\$3.74
3	Bartow Steam Plant	HRSI d/b/a FCC Environmental	FOB PLANT	08/2009		786	\$39.90	\$31,361.78	\$0.00	\$31,361.78	\$39.90	\$0.00	\$39.90	\$0.00	\$0.00	\$0.00	\$39.90
4	Bartow Steam Plant	Martin Product Sales	FOB PLANT	08/2009		44,148	\$80.09	\$3,536,027.15	\$0.00	\$3,536,027.15	\$80.09	\$0.00	\$80.09	\$3.70	\$0.00	\$(0.00)	\$83.79
5	Bartow Steam Plant	Safety-Kleen Systems Inc	FOB PLANT	08/2009		821	\$34.44	\$28,291.06	\$0.00	\$28,291.06	\$34.44	\$0.00	\$34.44	\$0.00	\$0.00	\$0.00	\$34.44
6	Bartow Steam Plant	Synergy Recycling LLC	FOB PLANT	08/2009		843	\$39.90	\$33,649.68	\$0.00	\$33,649.68	\$39.90	\$0.00	\$39.90	\$0.00	\$0.00	\$0.00	\$39.90
7	Bartow Steam Plant	TexPar Energy LLC	FOB PLANT	08/2009		794	\$36.54	\$28,997.09	\$0.00	\$28,997.09	\$36.54	\$0.00	\$36.54	\$0.00	\$0.00	\$0.00	\$36.54
8	Crystal River	Midstream Fuel Service	FOB PLANT	08/2009		59	\$85.29	\$5,007.49	\$0.00	\$5,007.49	\$85.29	\$0.00	\$85.29	\$17.03	\$0.00	\$3.41	\$105.72
9	Crystal River	Transfer Facility	FOB PLANT	08/2009		7,144	\$0.12	\$837.92	\$0.00	\$837.92	\$0.12	\$0.00	\$3.65	\$0.00	\$3 65	\$0.00	\$3.65
10	DeBary Peakers	Automated Petroleum & Energy	FOB PLANT	08/2009		878	\$82,93	\$72,825.70	\$0.00	\$72,825.70	\$82.93	\$0.00	\$82.93	\$2.42	\$0.00	\$0.00	\$85.35
11	DeBary Peakers	Hightower Petroleum Corp	FOB PLANT	08/2009		867	\$84.19	\$73,007.90	\$0.00	\$73,007.90	\$84.19	\$0,00	\$84.19	\$1.63	\$0.00	\$0.00	\$85.83
12	DeBary Peakers	Indigo Energy Partners	FOB PLANT	08/2009		531	\$82.45	\$43,814.98	\$0.00	\$43,814.98	\$82.45	\$0.00	\$82.45	\$2.15	\$0.00	\$0.00	\$84 60
13	Intersession City Peakers	Mansfield Oil Company	FOB PLANT	08/2009		9,903	\$88.45	\$875,971.51	\$0.00	\$875.971.51	\$88.45	\$0.00	\$88.45	\$0.00	\$0.00	\$0.00	\$88.45
14	Martin Gas Terminal	Martin Product Sales	FOB TERMINAL	08/2009		44,228	\$82.14	\$3,633,079.50	\$0.00	\$3,633,079.50	\$82.14	\$0.00	\$82.14	\$3.78	\$0.00	\$43.17	\$129.09
15	Tumer Peakers	Automated Petroleum & Energy	FOB PLANT	08/2009		3,563	\$84.52	\$301,146.76	\$0.00	\$301,146.76	\$84.52	\$0.00	\$84.52	\$2.11	\$0.00	\$0.00	\$86 63
16	Tumer Peakers	Hightower Petroleum Corp	FOB PLANT	08/2009		6,993	\$84.79	\$592,999.45	\$0.00	\$592,999.45	\$84.79	\$0.00	\$84.79	\$1.50	\$0.00	\$0.00	\$86.29
17	Turner Peakers	Indigo Energy Partners	FOB PLANT	08/2009		3,353	\$84.47	\$283,216.53	\$0.00	\$283,216.53	\$84.47	\$0.00	\$84.47	\$2.10	\$0.00	\$0.00	\$86.57
										2010-0010							

MY 10450 OCT 128



1. Report for: Mo.

08/2009

2. Reporting Company:

Florida Power Corporation

3. Plant Name:

Crystal River 1 & 2

4. NAME, TITLE, TELEPHONE NUMBER OF CONTACT PERSON CONCERNING DATA

SUBMITTED ON THIS FORM: Kelly Jo Irons, Associate Business Financial Analyst, (919) 546-5028

5. Signature of Official Submitting Report:

Denise Hards - Lead Business Financial Analyst

6. DATE COMPLETED: 9/15/2009

						Effective	Total Transpor-	<sub>F.O.B.</sub> [	Α	s Received	Coal Quality	
Lin No	Supplier Name	Mine Location	Purchas Type	Transpor- tation Mode	Tons	Purchase Price (\$/Ton)	tation Cost (\$/Ton)	Plant Price (\$/Ton)	Percent Sulfur (%)	Btu Content (Btu/lb)	Percent Ash (%)	Percent Moisture (%)
(a)	(b)	(c)	(d)	(e)	(f)	(g)	(h)	(i)	(j)	(k)	(1)	(m)
1	B&W Resources Inc	8, KY, 51	MTC	UR	11,629	\$50.14	\$23.78	\$73.92	1.01	12,217	12.04	5.55
2	B&W Resources Inc	8, KY, 51	MTC	UR	11,711	\$50.39	\$23.81	\$74.20	1.03	12,250	11.48	6.45
3	Constellation Energy Commodities Group Inc.	8, KY, 195	MTC	UR	11,544	\$53.05	\$23.91	\$76.96	0.83	12,903	8.39	6.10
4	Constellation Energy Commodities Group Inc.	8, WV, 45	MTC	UR	11,460	\$53.05	\$25.78	\$78.83	0.78	12,511	10.15	7.61
5	Constellation Energy Commodities Group Inc.	8, WV, 5	MTC	UR	11,459	\$53.05	\$25.79	\$78.83	0.91	12,334	10.83	6.20
6	ICG LLC	8, KY, 193	MTC	UR	11,755	\$48.67	\$25.47	\$74.14	1.13	12,229	12.16	4.93
7	ICG LLC	8, VA, 105	MTC	UR	23,033	\$122.12	\$23.80	\$145.93	0.89	12,796	7.79	7.03
8	Transfer Facility	N/A	N/A	GB	3,247	\$87.21	\$11.04	\$98.24	0.66	11,045	10.67	12.07
9	Transfer Facility	N/A	N/A	GB	34,422	\$96.06	\$10.17	\$106.23	0.84	11,794	11.30	9.15
10	Trinity Coal Marketing LLC	8, KY, 71	LTC	UR	34,535	\$50.50	\$23.93	\$74.43	1.10	12,165	10.06	7.47
11	Trinity Coal Marketing LLC	8, KY, 71	MTC	UR	10,782	\$113.33	\$23.94	\$137.28	0.98	12,143	8.42	8.73

### DECLASSIFIED



1. Report for: Mo. 08/2009

2. Reporting Company: Florida Power Corporation

3. Plant Name: Crystal River 1 & 2

4. NAME, TITLE, TELEPHONE NUMBER OF CONTACT PERSON CONCERNING DATA

SUBMITTED ON THIS FORM: Kelly Jo Irons, Associate Business Financial Analyst, (919) 546-5028

5. Signature of Official Submitting Report :

Denise Hards - Lead Business Financial Analyst

								Retro-			
					F.O.B.	Short Haul	Original	active		Quality	Effective
					Mine	& Loading	Invoice	Price	Base	Adjust-	Purchase
Lin		Mine	Purchas		Price	Charges	Price	Inc(Dec)	Price	ments	Price
No	Supplier Name	Location	Туре	Tons	(\$/Ton)	(\$/Ton)	(\$/Ton)	(\$/Ton)	(\$/Ton)	(\$/Ton)	(\$/Ton)
(a)	(b)	(c)	(d)	(e)	(f)	(g)	(h)	(i)	(j)	(k)	(1)
1	B&W Resources Inc	8, KY, 51	MTC	11,629	\$50.00	N/A	\$50.00	\$0.00	\$50.00	\$0.14	\$50.14
2	B&W Resources Inc	8, KY, 51	MTC	11,711	\$50.25	N/A	\$50.25	\$0.00	\$50.25	\$0.14	\$50.39
3	Constellation Energy Commodities Group Inc.	8, KY, 195	MTC	11,544	\$52.50	N/A	\$52.50	\$0.00	\$52.50	\$0.55	\$53.05
4	Constellation Energy Commodities Group Inc.	8, WV, 45	MTC	11,460	\$52.50	N/A	\$52.50	\$0.00	\$52.50	\$0.55	\$53.05
5	Constellation Energy Commodities Group Inc.	8, WV, 5	MTC	11,459	\$52.50	N/A	\$52.50	\$0.00	\$52.50	\$0.55	\$53.05
6	ICG LLC	8, KY, 193	MTC	11,755	\$48.90	N/A	\$48.90	\$0.00	\$48.90	\$(0.23)	\$48.67
7	ICG LLC	8, VA, 105	MTC	23,033	\$115.00	N/A	\$115.00	\$0.00	\$115.00	\$7.12	\$122.12
8	Transfer Facility	N/A	N/A	3,247	\$87.21	N/A	\$87.21	\$0.00	\$87.21	N/A	\$87.21
9	Transfer Facility	N/A	N/A	34,422	\$96.06	N/A	\$96.06	\$0.00	\$96.06	N/A	\$96.06
10	Trinity Coal Marketing LLC	8, KY, 71	LTC	34,535	\$50.50	N/A	\$50.50	\$0.00	\$50.50	\$0.00	\$50.50
11	Trinity Coal Marketing LLC	8, KY, 71	MTC	10,782	\$112.00	N/A	\$112.00	\$0.00	\$112.00	\$1.33	\$113.33





Report for: Mo.

08/2009

2. Reporting Company:

Florida Power Corporation

3. Plant Name:

Crystal River 1 & 2

4. NAME, TITLE, TELEPHONE NUMBER OF CONTACT PERSON CONCERNING DATA

SUBMITTED ON THIS FORM: Kelly Jo Irons, Associate Business Financial Analyst, (919) 546-5028

Signature of Official Submitting Report :

Denise Hards - Lead Business Financial Analyst

6. DATE COMPLETED:

							Additional									
						Effective	Shorthaul		Other	River	Trans-	Ocean	Other	Other	Transport-	F.O.B.
				Transpor-		Purchase	& Loading	Rail	Rail	Barge	loading	Barge	Water	Related	tation	Plant
Line		Mine	Shipping	tation		Price	Charges	Rate	Charges	Rate	Rate	Rate	Charges	Charges	Charges	Price
No.	Supplier Name	Location	Point	Mode	Tons	(\$/Ton)	(\$/Ton)	(\$/Ton)	(\$/Ton)	(\$/Ton)	(\$/Ton)	(\$/Ton)	(\$/Ton)	(\$/Ton)	(\$/Ton)	(\$/Ton)
(a)	(b)	(c)	(d)	(e)	(f)	(g)	(h)	(i)	(j)	(k)	(1)	(m)	(n)	(0)	(p)	(p)
1	B&W Resources Inc	8, KY, 51	Resource	UR	11,629	\$50.14	N/A	\$27.22	\$(3.44)	N/A	N/A	N/A	N/A	N/A	\$23.78	\$73.92
2	B&W Resources Inc	8, KY, 51	Resource	UR	11,711	\$50.39	N/A	\$27.22	\$(3.41)	N/A	N/A	N/A	N/A	N/A	\$23.81	\$74.20
3	Constellation Energy Commodities Group Ir	8, KY, 195	Myra	UR	11,544	\$53,05	N/A	\$27.37	\$(3.46)	N/A	N/A	N/A	N/A	N/A	\$23.91	\$76.96
4	Constellation Energy Commodities Group Ir	8, WV, 45	Mt Laurel	UR	11,460	\$53.05	N/A	\$29.28	\$(3.50)	N/A	N/A	N/A	N/A	N/A	\$25.78	\$78.83
5	Constellation Energy Commodities Group Ir	8, WV, 5	Fork Creek CSX	UR	11,459	\$53.05	N/A	\$29.28	\$(3.49)	N/A	N/A	N/A	N/A	N/A	\$25.79	\$78.83
6	ICG LLC	8, KY, 193	Туро	UR	11,755	\$48.67	N/A	\$28.88	\$(3.41)	N/A	N/A	N/A	N/A	N/A	\$25.47	\$74.14
7	ICG LLC	8, VA, 105	Mayflower CSX	UR	23,033	\$122.12	N/A	\$27.22	\$(3.42)	N/A	N/A	N/A	N/A	N/A	\$23.80	\$145.93
8	Transfer Facility	N/A	Davant, La	GB	3,247	\$87.21	N/A	N/A	N/A	N/A	\$3.20	\$8.44	\$(0.61)	N/A	\$11.04	\$98.24
9	Transfer Facility	N/A	Myrtle Grove, La	GB	34,422	\$96.06	N/A	N/A	N/A	N/A	\$2.07	\$7.74	\$0.37	N/A	\$10.17	\$106.23
10	Trinity Coal Marketing LLC	8, KY, 71	Banner	UR	34,535	\$50.50	N/A	\$27.37	\$(3.44)	N/A	N/A	N/A	N/A	N/A	\$23.93	\$74.43
11	Trinity Coal Marketing LLC	8, KY, 71	Banner	UR	10,782	\$113.33	N/A	\$27.37	\$(3.43)	N/A	N/A	N/A	N/A	N/A	\$23.94	\$137.28



### FPSC FORM 423-2

## MONTHLY REPORT OF COST AND QUALITY OF COAL FOR ELECTRIC PLANTS ORIGIN, TONNAGE, DELIVERED PRICE AND AS RECEIVED QUALITY



1. Report for: Mo.

08/2009

2. Reporting Company:

Florida Power Corporation

3. Plant Name:

Crystal River 4 & 5

4. NAME, TITLE, TELEPHONE NUMBER OF CONTACT PERSON CONCERNING DATA

SUBMITTED ON THIS FORM: Kelly Jo Irons, Associate Business Financial Analyst, (919) 546-5028

5. Signature of Official Submitting Report:

Denise Hards - Lead Business Financial Analyst

						Effective	Total Transpor-	<sub>F.O.B.</sub> [	A	s Received	Coal Quality	
Lin No	Supplier Name	Mine Location	Purchas Type	Transpor- tation Mode	Tons	Purchase Price (\$/Ton)	tation Cost (\$/Ton)	Plant Price (\$/Ton)	Percent Sulfur (%)	Btu Content (Btu/lb)	Percent Ash (%)	Percent Moisture (%)
(a)	(b)	(c)	(d)	(e)	(f)	(g)	(h)	(i)	(j)	(k)	(1)	(m)
1	Alpha Coal Sales Co. LLC	8, KY, 119	MTC	UR	11,207	\$111.48	\$18.54	\$130.01	0.72	12,548	8.25	7.70
2	Massey Utility Sales Company	8, WV, 5	MTC	UR	22,651	\$62.72	\$19.47	\$82.19	0.68	12,444	12.39	5.52
3	MC Mining LLC	8, KY, 195	MTC	UR	11,188	\$59.48	\$16.77	\$76.26	0.65	12,567	8.41	7.40
4	Transfer Facility	N/A	N/A	GB	94,368	\$82.24	\$13.98	\$96.21	0.56	11,390	11.34	10.23
5	Transfer Facility	N/A	N/A	GB	146,423	\$68.59	\$17.03	\$85.61	0.61	11,399	11.89	9.99



### FPSC FORM 423-2A

# MONTHLY REPORT OF COST AND QUALITY OF COAL FOR ELECTRIC PLANTS ORIGIN, TONNAGE, DELIVERED PRICE AND AS RECEIVED QUALITY



1. Report for: Mo.

08/2009

2. Reporting Company:

Florida Power Corporation

3. Plant Name:

Crystal River 4 & 5

4. NAME, TITLE, TELEPHONE NUMBER OF CONTACT PERSON CONCERNING DATA

SUBMITTED ON THIS FORM: Kelly Jo Irons, Associate Business Financial Analyst, (919) 546-5028

5. Signature of Official Submitting Report:

Denise Hards - Lead Business Financial Analyst

6. DATE COMPLETED:

								Retro-			
					F.O.B.	Short Haul	Original	active		Quality	Effective
					Mine	& Loading	Invoice	Price	Base	Adjust-	Purchase
Lin		Mine	Purchas		Price	Charges	Price	Inc(Dec)	Price	ments	Price
No	Supplier Name	Location	Type	Tons	(\$/Ton)	(\$/Ton)	(\$/Ton)	(\$/Ton)	(\$/Ton)	(\$/Ton)	(\$/Ton)
(a)	(b)	(c)	(d)	(e)	(f)	(g)	(h)	(i)	(j)	(k)	(1)
1	Alpha Coal Sales Co. LLC	8, KY, 119	MTC	11,207	\$111.00	N/A	\$111.00	\$0.00	\$111.00	\$0.48	\$111.48
2	Massey Utility Sales Company	8, WV, 5	MTC	22,651	\$60.50	N/A	\$60.50	\$0.00	\$60.50	\$2.22	\$62.72
3	MC Mining LLC	8, KY, 195	MTC	11,188	\$59.00	N/A	\$59.00	\$0.00	\$59.00	\$0.48	\$59.48
4	Transfer Facility	N/A	N/A	94,368	\$82.24	N/A	\$82.24	\$0.00	\$82.24	N/A	\$82.24
5	Transfer Facility	N/A	N/A	146,423	\$68.59	N/A	\$68.59	\$0.00	\$68.59	N/A	\$68.59



### FPSC FORM 423-2B

# MONTHLY REPORT OF COST AND QUALITY OF COAL FOR ELECTRIC PLANTS ORIGIN, TONNAGE, DELIVERED PRICE AND AS RECEIVED QUALITY



1. Report for: Mo.

08/2009

2. Reporting Company:

Florida Power Corporation

3. Plant Name:

Crystal River 4 & 5

4. NAME, TITLE, TELEPHONE NUMBER OF CONTACT PERSON CONCERNING DATA

SUBMITTED ON THIS FORM: Kelly Jo Irons, Associate Business Financial Analyst, (919) 546-5028

5. Signature of Official Submitting Report:

Denise Hards - Lead Business Financial Analyst


6. DATE COMPLETED:

							Additional									
						Effective	Shorthaul		Other	River	Trans-	Ocean	Other	Other	Transport-	F.O.B.
				Transpor-		Purchase	& Loading	Rail	Rail	Barge	loading	Barge	Water	Related	tation	Plant
Line		Mine	Shipping	tation		Price	Charges	Rate	Charges	Rate	Rate	Rate	Charges	Charges	Charges	Price
No.	Supplier Name	Location	Point	Mode	Tons	(\$/Ton)	(\$/Ton)	(\$/Ton)	(\$/Ton)	(\$/Ton)	(\$/Ton)	(\$/Ton)	(\$/Ton)	(\$/Ton)	(\$/Ton)	(\$/Ton)
(a)	(b)	(c)	(d)	(0)	(f)	(a)	(h)	(i)	(j)	(k)	(1)	(m)	(n)	(o)	(p)	(p)
(a)	(0)	(0)	(u)	(e)	(1)	(g)	(11)	(1)	U)	(1/)	(1)	(111)	(11)	(0)	(P)	(4)
1	Alpha Coal Sales Co. LLC	8, KY, 119	Yellow Creek	UR	11,207	\$111.48	N/A	\$28.88	\$(10.34)	N/A	N/A	N/A	N/A	N/A	\$18.54	\$130.01
2	Massey Utility Sales Company	8, WV, 5	Sylvester	UR	22,651	\$62.72	N/A	\$29,28	\$(9.81)	N/A	N/A	N/A	N/A	N/A	\$19.47	\$82.19
3	MC Mining LLC	8, KY, 195	Scotts Branch	UR	11,188	\$59.48	N/A	\$27.37	\$(10.60)	N/A	N/A	N/A	N/A	N/A	\$16.77	\$76.26
4	Transfer Facility	N/A	Davant, La	GB	94,368	\$82.24	N/A	N/A	N/A	N/A	\$3.17	\$7.52	\$3.29	N/A	\$13.98	\$96.21
5	Transfer Facility	N/A	Myrtle Grove, La	GB	146,423	\$68.59	N/A	N/A	N/A	N/A	\$2.75	\$7.26	\$7.02	N/A	\$17.03	\$85.61
							•									



#### FPSC FORM 423-2

## MONTHLY REPORT OF COST AND QUALITY OF COAL FOR ELECTRIC PLANTS ORIGIN, TONNAGE, DELIVERED PRICE AND AS RECEIVED QUALITY



1. Report for: Mo.

08/2009

2. Reporting Company:

Florida Power Corporation

3. Plant Name:

Transfer Facility - IMT

4. NAME, TITLE, TELEPHONE NUMBER OF CONTACT PERSON CONCERNING DATA

SUBMITTED ON THIS FORM: Kelly Jo Irons, Associate Bysiness Financial Analyst, (919) 546-5028

5. Signature of Official Submitting Report:


Denise Hards - Lead Business Financial Analyst

						Effective	Total Transpor-	<sub>F.O.B.</sub> [	A	s Received	Coal Quality	
Lin No	Supplier Name	Mine Location	Purchas Type	Transpor- tation Mode	Tons	Purchase Price (\$/Ton)	tation Cost (\$/Ton)	Plant Price (\$/Ton)	Percent Sulfur (%)	Btu Content (Btu/lb)	Percent Ash (%)	Percent Moisture (%)
(a)	(b)	(c)	(d)	(e)	(f)	(g)	(h)	(i)	(j)	(k)	(1)	(m)
1	Apex Coal Sales	8, WV, 45	MTC	В	13,749	\$40.50	\$12.54	\$53.04	0.51	9,778	28.39	5.40
2	Coalsales LLC	17, CO, 107	MTC	В	37,185	\$93.51	\$11.51	\$105.02	0.48	11,176	9.93	10.67
3	Glencore Ltd.	999, IM, 45	MTC	ОВ	86,128	\$62.73	\$6.79	\$69.52	0.64	12,341	6.88	8.00
4	Keystone Industries LLC	8, WV, 39	MTC	В	3,340	\$64.45	\$10.77	\$75.22	0.70	12,238	10.04	8.91
5	Oak Hill Corporation	N/A	MTC	В	19,287	\$90.99	\$11.80	\$102.80	0.97	12,118	11.39	6.34
6	Patriot Coal Sales	8, WV, 39	MTC	В	18,902	\$59.57	\$11.46	\$71.03	0.69	12,076	13.18	5.87
7	Patriot Coal Sales	8, WV, 39	MTC	В	10,935	\$59.57	\$11.20	\$70.77	0.70	12,144	13.08	5.73



#### FPSC FORM 423-2A

# MONTHLY REPORT OF COST AND QUALITY OF COAL FOR ELECTRIC PLANTS ORIGIN, TONNAGE, DELIVERED PRICE AND AS RECEIVED QUALITY



1. Report for: Mo.

08/2009

2. Reporting Company:

Florida Power Corporation

3. Plant Name:

Transfer Facility - IMT

4. NAME, TITLE, TELEPHONE NUMBER OF CONTACT PERSON CONCERNING DATA SUBMITTED ON THIS FORM: Kelly Jo Irons, Associate Business Financial Analyst, (919) 546-5028

5. Signature of Official Submitting Report :

Denise Hards - Lead Business Financial Analyst

					F.O.B. Mine	Short Haul & Loading	Original Invoice	Retro- active Price	Base	Quality Adjust-	Effective Purchase
Lin		Mine	Purchas		Price	Charges	Price	Inc(Dec)	Price	ments	Price
No	Supplier Name	Location	Туре	Tons	(\$/Ton)	(\$/Ton)	(\$/Ton)	(\$/Ton)	(\$/Ton)	(\$/Ton)	(\$/Ton)
(a)	(b)	(c)	(d)	(e)	(f)	(g)	(h)	(i)	(j)	(k)	(1)
1	Apex Coal Sales	8, WV, 45	MTC	13,749	\$40.50	N/A	\$40.50	\$0.00	\$40.50	\$0.00	\$40.50
2	Coalsales LLC	17, CO, 107	MTC	37,185	\$93.47	N/A	\$93.47	\$0.00	\$93.47	\$0.03	\$93.51
3	Glencore Ltd.	999, IM, 45	MTC	86,128	\$63.00	N/A	\$63.00	\$0.00	\$63.00	\$(0.27)	\$62.73
4	Keystone Industries LLC	8, WV, 39	MTC	3,340	\$64.25	N/A	\$64.25	\$0.00	\$64.25	\$0.20	\$64.45
5	Oak Hill Corporation	N/A	MTC	19,287	\$90.11	N/A	\$90.11	\$0.00	\$90.11	\$0.88	\$90.99
6	Patriot Coal Sales	8, WV, 39	MTC	18,902	\$59.01	N/A	\$59.01	\$0.00	\$59.01	\$0.55	\$59.57
7	Patriot Coal Sales	8, WV, 39	MTC	10,935	\$59.02	N/A	\$59.02	\$0.00	\$59.02	\$0.55	\$59.57



#### FPSC FORM 423-2B

## MONTHLY REPORT OF COST AND QUALITY OF COAL FOR ELECTRIC PLANTS ORIGIN, TONNAGE, DELIVERED PRICE AND AS RECEIVED QUALITY



1. Report for: Mo.

08/2009

2. Reporting Company:

Florida Power Corporation

3. Plant Name:

Transfer Facility - IMT

4. NAME, TITLE, TELEPHONE NUMBER OF CONTACT PERSON CONCERNING DATA

SUBMITTED ON THIS FORM: Kelly Jo Irons, Associate Business Financial Analyst, (919) 546-5028

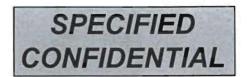
5. Signature of Official Submitting Report:

Denise Hards - Lead Business Financial Analyst

6. DATE COMPLETED:

							Additional									
						Effective	Shorthaul		Other	River	Trans-	Ocean	Other	Other	Transport-	F.O.B.
				Transpor-		Purchase	& Loading	Rail	Rail	Barge	loading	Barge	Water	Related	tation	Plant
Line		Mine	Shipping	tation		Price	Charges	Rate	Charges	Rate	Rate	Rate	Charges	Charges	Charges	Price
No.	Supplier Name	Location	Point	Mode	Tons	(\$/Ton)	(\$/Ton)	(\$/Ton)	(\$/Ton)	(\$/Ton)	(\$/Ton)	(\$/Ton)	(\$/Ton)	(\$/Ton)	(\$/Ton)	(\$/Ton)
(a)	(b)	(c)	(d)	(e)	(f)	(g)	(h)	(i)	(j)	(k)	(1)	(m)	(n)	(0)	(p)	(q)
1	Apex Coal Sales	8, WV, 45	Amherstdale	В	13,749	\$40.50	N/A	N/A	N/A	\$10.73	\$1.81	N/A	\$0.00	N/A	\$12.54	\$53.04
2	Coalsales LLC	17, CO, 107	Cora Dock Colora	В	37,185	\$93.51	N/A	N/A	N/A	\$9.23	\$2.28	N/A	\$0.00	N/A	\$11.51	\$105.02
3	Glencore Ltd.	999, IM, 45	La Jagua	ОВ	86,128	\$62.73	N/A	N/A	N/A	N/A	\$3.39	N/A	\$0.00	N/A	\$6.79	\$69.52
4	Keystone Industries LLC	8, WV, 39	Marmet Dock	В	3,340	\$64.45	N/A	N/A	N/A	\$10.73	\$0.00	N/A	\$0.04	N/A	\$10.77	\$75.22
5	Oak Hill Corporation	N/A	Nymex Pool	В	19,287	\$90.99	N/A	N/A	N/A	\$10.73	\$1.07	N/A	\$0.00	N/A	\$11.80	\$102.80
6	Patriot Coal Sales	8, WV, 39	Kanahwa Eagle	В	18,902	\$59.57	N/A	N/A	N/A	\$10.73	\$0.66	N/A	\$0.07	N/A	\$11.46	\$71.03
7	Patriot Coal Sales	8, WV, 39	Kanahwa Eagle	В	10,935	\$59.57	N/A	N/A	N/A	\$10.73	\$0.39	N/A	\$0.08	N/A	\$11.20	\$70.77





1. Report for: Mo.

08/2009

2. Reporting Company:

Florida Power Corporation

3. Plant Name:

Transfer Facility - UBT

4. NAME, TITLE, TELEPHONE NUMBER OF CONTACT PERSON CONCERNING, DATA

SUBMITTED ON THIS FORM: Kelly Jo Irons, Associate Business Financial Analyst, (919) 546-5028

5. Signature of Official Submitting Report:

Denise Hards - Lead Business Financial Analyst

						Effective	Total Transpor-	<sub>F.O.B.</sub> [	A	s Received	Coal Quality	
Lin		Mine	Purchas	Transpor- tation		Purchase Price	tation Cost	Plant Price	Percent Sulfur	Btu Content	Percent Ash	Percent Moisture
No	Supplier Name	Location	Type	Mode	Tons	(\$/Ton)	(\$/Ton)	(\$/Ton)	(%)	(Btu/lb)	(%)	(%)
(a)	(b)	(c)	(d)	(e)	(f)	(g)	(h)	(i)	(j)	(k)	(1)	(m)
1	Coalsales LLC	17, CO, 107	MTC	В	55,386	\$75.00	\$10.23	\$85.23	0.47	11,246	10.06	10.10
2	Constellation Energy Commodities Group Inc.	8, WV, 45	S	В	15,695	\$62.22	\$10.81	\$73.03	0.96	12,033	13.19	6.43
3	Magnum Coal Sales LLC	8, WV, 45	MTC	В	21,068	\$58.58	\$10.77	\$69.34	0.69	12,086	11.52	8.54
4	Patriot Coal Sales	8, WV, 39	MTC	В	3,754	\$59.57	\$10.78	\$70.36	0.65	12,099	13.15	6.81



### FPSC FORM 423-2A

# MONTHLY REPORT OF COST AND QUALITY OF COAL FOR ELECTRIC PLANTS ORIGIN, TONNAGE, DELIVERED PRICE AND AS RECEIVED QUALITY



1. Report for: Mo.

08/2009

2. Reporting Company:

Florida Power Corporation

3. Plant Name:

Transfer Facility - UBT

4. NAME, TITLE, TELEPHONE NUMBER OF CONTACT PERSON CONCERNING DATA

SUBMITTED ON THIS FORM: Kelly Jo Irons, Associate Business Financial Analyst, (919) 546-5028

5. Signature of Official Submitting Report:

Denise Hards - Lead Business Financial Analyst

Lin No	Supplier Name	Mine Location	Purchas Type	Tons	F.O.B. Mine Price (\$/Ton)	Short Haul & Loading Charges (\$/Ton)	Original Invoice Price (\$/Ton)	Retro- active Price Inc(Dec) (\$/Ton)	Base Price (\$/Ton)	Quality Adjust- ments (\$/Ton)	Effective Purchase Price (\$/Ton)
(a)	(b)	(c)	(d)	(e)	(f)	(g)	(h)	(i)	(j)	(k)	(1)
1	Coalsales LLC	17, CO, 107	MTC	55,386	\$74.95	N/A	\$74.95	\$0.00	\$74.95	\$0.05	\$75.00
2	Constellation Energy Commodities Group Inc.	8, WV, 45	S	15,695	\$62.05	N/A	\$62.05	\$0.00	\$62.05	\$0.17	\$62.22
3	Magnum Coal Sales LLC	8, WV, 45	MTC	21,068	\$59.07	N/A	\$59.07	\$0.00	\$59.07	\$(0.50)	\$58.58
4	Patriot Coal Sales	8, WV, 39	MTC	3,754	\$59.02	N/A	\$59.02	\$0.00	\$59.02	\$0.55	\$59.57



#### FPSC FORM 423-2B

## MONTHLY REPORT OF COST AND QUALITY OF COAL FOR ELECTRIC PLANTS ORIGIN, TONNAGE, DELIVERED PRICE AND AS RECEIVED QUALITY



1. Report for: Mo.

08/2009

2. Reporting Company:

Florida Power Corporation

3. Plant Name:

Transfer Facility - UBT

4. NAME, TITLE, TELEPHONE NUMBER OF CONTACT PERSON CONCERNING DATA

SUBMITTED ON THIS FORM: Kelly Jo Irons, Associate Business Financial Analyst, (919) 546-5028

5. Signature of Official Submitting Report:

Denise Hards - Lead Business Financial Analyst

6. DATE COMPLETED:

							Additional									
						Effective	Shorthaul		Other	River	Trans-	Ocean	Other	Other	Transport-	F.O.B.
				Transpor-		Purchase	& Loading	Rail	Rail	Barge	loading	Barge	Water	Related	tation	Plant
Line		Mine	Shipping	tation		Price	Charges	Rate	Charges	Rate	Rate	Rate	Charges	Charges	Charges	Price
No.	Supplier Name	Location	Point	Mode	Tons	(\$/Ton)	(\$/Ton)	(\$/Ton)	(\$/Ton)	(\$/Ton)	(\$/Ton)	(\$/Ton)	(\$/Ton)	(\$/Ton)	(\$/Ton)	(\$/Ton)
(a)	(b)	(c)	(d)	(e)	(f)	(g)	(h)	(i)	(j)	(k)	(1)	(m)	(n)	(0)	(p)	(p)
1	Coalsales LLC	17, CO, 107	Twenty Mile	В	55,386	\$75.00	N/A	N/A	N/A	\$10.23	\$0.00	N/A	\$0.00	N/A	\$10.23	\$85.23
2	Constellation Energy Commodities Group Ir	8, WV, 45	Amherstdale	В	15,695	\$62.22	N/A	N/A	N/A	\$10.73	\$0.00	N/A	\$0.08	N/A	\$10.81	\$73.03
3	Magnum Coal Sales LLC	8, WV, 45	Panther Mining	В	21,068	\$58.58	N/A	N/A	N/A	\$10.73	\$0.00	N/A	\$0.04	N/A	\$10.77	\$69.34
4	Patriot Coal Sales	8, WV, 39	Kanahwa Eagle	В	3,754	\$59.57	N/A	N/A	N/A	\$10.73	\$0.00	N/A	\$0.05	N/A	\$10.78	\$70.36

