

FILED 5/26/2021
DOCUMENT NO. 04293-2021
FPSC - COMMISSION CLERK R. Wade Litchfield

Vice President & General Counsel Florida Power & Light Company 700 Universe Boulevard Juno Beach, FL 33408-0420 (561) 691-7101

May 26, 2021

VIA ELECTRONIC FILING

Adam Teitzman, Commission Clerk Division of the Commission Clerk and Administrative Services Florida Public Service Commission 2540 Shumard Oak Boulevard Tallahassee, FL 32399-0850

Re: Docket No. 20210015-EI – Supplemental MFRs C-31, F-1, and F-3

Dear Mr. Teitzman:

Attached for filing on behalf of Florida Power & Light Company ("FPL") in the above referenced docket is FPL's supplemental MFRs C-31, F-1, and F3. These supplemental MFRs reflect FPL's 2020 Diversification Report and Annual Report that were filed with the Commission pursuant to Rule 25-6.135, F.A.C, on April 30, 2021.

Sincerely,

R. Wade Litchfield

Vice President & General Counsel Florida Power & Light Company

RWL:ec

CERTIFICATE OF SERVICE 20210015-EI

I HEREBY CERTIFY that a true and correct copy of the foregoing has been furnished by electronic mail this 26th day of May 2021 to the following parties:

Suzanne Brownless
Bianca Lherisson
Shaw Stiller
Florida Public Service Commission
Office of the General Counsel
2540 Shumard Oak Boulevard
Tallahassee, Florida 32399-0850
sbrownle@psc.state.fl.us
blheriss@psc.state.fl.us
sstiller@psc.state.fl.us

ULFSC
Robert J. Friedman, Capt., USAF
Arnold Braxton, TSgt, USAF
Ebony M. Payton
Scott L. Kirk, Maj, USAF
139 Barnes Drive, Suite 1
Tyndall Air Force Base, Florida 32403
ULFSC.Tyndall@us.af.mil
thomas.jernigan.3@us.af.mil
Holly.buchanan.1@us.af.mil
robert.friedman.5@us.af.mil
arnold.braxton@us.af.mil
ebony.payton.ctr@us.af.mil
scott.kirk.2@us.af.mil
Attorneys for Federal Executive Agencies

Thomas A. Jernigan, GS-13, DAF AFIMSC/JA

Holly L. Buchanan, Maj, USAF AF/JAOE-

Office of Public Counsel
Richard Gentry
Patricia A. Christensen
Anastacia Pirrello
c/o The Florida Legislature
111 W. Madison St., Rm 812
Tallahassee FL 32399-1400
gentry.richard@leg.state.fl.us
christensen.patty@leg.state.fl.us
pirrello.anastacia@leg.state.fl.us
Attorneys for the Citizens
of the State of Florida

Jon C. Moyle, Jr.
Karen A. Putnal
Moyle Law Firm, P.A.
118 North Gadsden Street
Tallahassee, Florida 32301
jmoyle@moylelaw.com
kputnal@moylelaw.com
mqualls@moylelaw.com
Attorneys for Florida Industrial Power Users
Group

James W. Brew
Laura Wynn Baker
Joseph R. Briscar
Stone Mattheis Xenopoulos & Brew, PC
1025 Thomas Jefferson St, NW
Suite 800 West
Washington, D.C. 20007
jbrew@smxblaw.com
lwb@smxblaw.com
jrb@smxblaw.com

Attorneys for Florida Retail Federation

George Cavros
Southern Alliance for Clean Energy
120 E. Oakland Park Blvd., Suite 105
Fort Lauderdale, Florida 33334
george@cavros-law.com
Attorney for Southern Alliance for Clean
Energy

Nathan A. Skop, Esq. 420 NW 50th Blvd. Gainesville, FL 32607 n_skop@hotmail.com

Attorney for Mr. & Mrs. Daniel R. Larson

Katie Chiles Ottenweller Southeast Director Vote Solar 838 Barton Woods Road Atlanta, GA 30307 katie@votesolar.org Attorney for Vote Solar

William C. Garner Law Office of William C. Garner, PLLC 3425 Bannerman Road Unit 105, #414 Tallahassee, FL 32312 bgarner@wcglawoffice.com Attorney for The CLEO Institute Inc.

Barry A. Naum
SPILMAN THOMAS & BATTLE, PLLC
1100 Bent Creek Boulevard, Suite 101
Mechanicsburg, PA 17050
bnaum@spilmanlaw.com

Bradley Marshall
Jordan Luebkemann
Earthjustice
111 S. Martin Luther King Jr. Blvd.
Tallahassee, Florida 32301
bmarshall@earthjustice.org
jluebkemann@earthjustice.org
Attorneys for Florida Rising, Inc.
League of United Latin American Citizens of
Florida
Environmental Confederation of Southwest
Florida, Inc.

Robert Scheffel Wright
John T. LaVia, III
Gardner, Bist, Bowden, Dee, LaVia, Wright &
Perry, P.A.
1300 Thomaswood Drive
Tallahassee, Florida 32308
schef@gbwlegal.com
jlavia@gbwlegal.com
Attorneys for Floridians Against Increased
Rates, Inc.

Stephanie U. Eaton
SPILMAN THOMAS & BATTLE, PLLC
110 Oakwood Drive, Suite 500
Winston-Salem, NC 27103
seaton@spilmanlaw.com
Attorney for Walmart

R. Wade Litchfield

Authorized House Counsel No. 0062190

Florida Power & Light Company

Attorney for Walmart

FLORIDA PUBLIC SERVICE COMMISSION EXPLANATION: Provide a copy of the Diversification Report included in the Type of Data Shown: company's most recently filed Annual Report as required by X Projected Test Year Ended 12/31/22 COMPANY: FLORIDA POWER & LIGHT COMPANY Rule 25-6.135, Florida Administrative Code. Provide any Prior Year Ended ___/__/_ AND SUBSIDIARIES (CONSOLIDATED) X Historical Test Year Ended 12/31/20 subsequent changes affecting the test year. DOCKET NO.: 20210015-EI Witness: Keith Ferguson Line No. (1) SEE ATTACHMENTS 1 AND 2 FOR THE MOST RECENTLY FILED DIVERSIFICATION REPORTS FOR FPL AND GULF. 1 2 3 4 5 6 7 8 9 10 11 12 13 14 15 16 17 18 19 20 21 22 23 24 25 26 27 28 29

Supporting Schedules: C-30

30

FLORIDA PUBLIC SERVICE COMMISSION SIGNATURE PAGE

I certify that I am the responsible accounting officer of

FLORIDA POWER & LIGHT COMPANY:

That I have examined the following report; that to the best of my knowledge, information, and belief, all statements of fact contained in the said report are true and the said report is a correct statement of the business and affairs of the above named respondent in respect to each and every matter set forth therein during the period from January 1, 2020 to December 31, 2020, inclusive.

I also certify that all affiliated transfer prices and affiliated cost allocations were determined consistent with the methods reported to this Commission on the appropriate forms included in this report.

I am aware that Section 837.06, Florida Statutes, provides:

Whoever knowingly makes a false statement in writing with the intent to mislead a public servant in the performance of his official duty shall be guilty of a misdemeanor of the second degree, punishable as provided in s. 775.082, s. 775.083 or s. 775.084.

11-11

| April 30,2021 | Kuth Fung |
|---------------|-----------|
| Date | Signature |
| | |

Keith Ferguson Vice President Accounting and Controller
Name Title

Florida Power & Light Company For the Year Ended December 31, 2020

For each of the officials named in Part 1 of the Executive Summary, list the principal occupation or business affiliation if other than listed in Part 1 of the Executive Summary and all affiliations or connections with any other business or financial organizations, firms, or partnerships. For purposes of this part, the official will be considered to have an affiliation with any business or financial organization, firm or partnership in which he is an officer, director, trustee, partner, or a person exercising similar functions.

OFFICERS & DIRECTORS OF FLORIDA POWER & LIGHT COMPANY

(Unless otherwise noted address for all is 700 Universe Blvd, Juno Beach, FL 33408)

Robo, James L. - Director and Chairman of the Board

700 Universe, LLC - President and Chief Executive Officer

ClearSky Power & Technology Fund I LLC - Member, Board of Members

ClearSky Power & Technology Fund II LLC - Member, Board of Members

Contra Costa Capital, LLC - Vice President

EFH Merger Co., LLC - Chief Executive Officer

FPL Investments, LLC - President

Gulf Power Company - Director; Chairman of the Board

Mendocino Capital, LLC - Vice President

NEE Acquisition Sub I, LLC - Chief Executive Officer

NEE Acquisition Sub II, Inc. - Director, Chairman of the Board and Chief Executive Officer

NextEra Energy Capital Holdings, Inc. - Director; Chairman of the Board, President and Chief Executive Officer

NextEra Energy Equipment Leasing, LLC - Vice President

NextEra Energy Foundation, Inc. - Director; Chairman of the Board

NextEra Energy, Inc. - Director: Chairman of the Board: President and Chief Executive Officer: Executive

Committee Chairman

NextEra Energy Partners GP, Inc. - Director; Chairman of the Board and Chief Executive Officer

NextEra Energy Partners, LP - Chairman of the Board and Chief Executive Officer

Surry Capital LLC - Member, Board of Members

JB Hunt Transportation, Inc.- Director (P.O. Box 130, Lowell, AR 72745)

Silagy, Eric E. - Director, President and Chief Executive Officer

Gulf Power Company - Director

NextEra Energy Foundation, Inc. - Director, President and Treasurer

Enterprise Florida, Inc. - Director (800 N. Magnolia Ave, Suite 1100, Orlando, FL 32803)

Florida Chamber of Commerce – Director (136 S. Bronough Street, Tallahassee, FL 32301)

The Florida Council of 100, Inc. – Director (400 North Tampa Street, Suite 1010, Tampa, FL 33602)

State University System of Florida – Board of Governors (325 West Gaines Street, Suite 1614 Tallahassee, FL 32399)

Tallariassee, FL 32399)

U.S. Chamber of Commerce – Director (1615 H Street, NW, Washington, DC 20062)

Kujawa, Rebecca J. - Director, Executive Vice President, Finance and Chief Financial Officer

700 Universe, LLC - Vice President and Chief Financial Officer

Contra Costa Capital, LLC - Vice President

EFH Merger Co., LLC - Chief Financial Officer

FPL Historical Museum. Inc. - Vice President

FPL Recovery Funding LLC - President

Gulf Power Company - Director

KPB Financial Corp. – President

MBWGD Holdings, LLC - Vice President

MBWGD Investments, LLC - Vice President

Florida Power & Light Company For the Year Ended December 31, 2020

Mendocino Capital, LLC - Vice President

NextEra Energy Capital Holdings, Inc. - Director; Senior Vice President, Finance & Chief Financial Officer

NextEra Energy Equity Partners GP, LLC - Chief Financial Officer

NextEra Energy Foundation, Inc. - Director; Vice President

NextEra Energy Operating Partners GP, LLC - Vice President

NextEra Energy Partners GP, Inc. - Director; Chief Financial Officer

NextEra Energy Partners, LP - Director; Chief Financial Officer

NextEra Energy, Inc. - Executive Vice President, Finance and Chief Financial Officer

Bowline Products, Inc. - Director (19080 Loxahatchee River Road, Jupiter, FL 33458)

Nuclear Electric Insurance Limited – Director (1201 N. Market Street Suite 1100 Wilmington, DE)

Cutler, Paul I. - Treasurer

237 State Route 96 Site 1, LLC - Vice President

237 State Route 96 Site 2, LLC - Vice President

45 North Solar, LLC - Vice President

700 Universe II, LLC - Vice President & Treasurer

700 Universe, LLC - Treasurer

Adelanto Solar Funding, LLC - Vice President

Adelanto Solar Holdings, LLC - Vice President

Adelanto Solar II, LLC - Vice President

Adelanto Solar, LLC - Vice President

Alandco I, Inc. - Treasurer

Alandco Inc. - Treasurer

Alandco/Cascade, Inc. - Treasurer

ALDH Realty Holdings, LLC - Treasurer

Altamont Power LLC - Vice President

Alton Leigh Investments, LLC - Treasurer

Amite Solar, LLC - Vice President

Antelope Gap Wind, LLC - Vice President

Apple Tree Knot, LLC - Vice President

Appleseed Solar, LLC - Vice President

Aquei Development WRF FM Drive LLC - Vice President

Aquei Operating Company LLC - Vice President

Aquei Technologies LLC - Vice President

Aquilo Holdings LP, ULC - Vice President

Aquilo LP, ULC - Director; Vice President

Arlington Energy Center I, LLC - Vice President

Arlington Energy Center II, LLC - Vice President

Arlington Energy Center III, LLC - Vice President

Arlington Solar, LLC - Vice President

Armadillo Flats Wind Project, LLC - Vice President

Ashtabula Wind I, LLC - Vice President

Ashtabula Wind II, LLC - Vice President

Ashtabula Wind III, LLC - Vice President

Ashtabula Wind IV. LLC - Vice President

Ashtabula Wind, LLC - Vice President and Assistant Treasurer

Avocet Solar, LLC - Vice President

BAC Investment Corp. - Vice President

Baldwin Wind Energy, LLC - Vice President

Baldwin Wind Holdings, LLC - Vice President

Baldwin Wind, LLC - Vice President

Barrett Repowering, LLC - Vice President

Battersea Solar LP, ULC - Vice President

Battery Testing and Modeling, LLC - Vice President

Bauer Community Solar LLC - Vice President

Florida Power & Light Company For the Year Ended December 31, 2020

Baxley Solar, LLC - Vice President

Bay Area Transmission Holdings, LLC - Vice President

Bayhawk Wind Funding, LLC - Vice President

Bayhawk Wind Holdings, LLC - Vice President

Bayhawk Wind SellCo, LLC - Vice President

Bavhawk Wind, LLC - Vice President

Beargrass Wind Class A Holdings, LLC - Vice President

Beargrass Wind Holdings, LLC - Vice President

Beargrass Wind, LLC - Vice President

Beech Hill Solar, LLC - Vice President

Beechwood Split, LLC - Vice President

Bell Ridge Solar, LLC - Vice President

Bellefonte Solar, LLC - Vice President

Bellflower-Lenoir Solar, LLC - Vice President

Beltran Solar, LLC - Vice President

Belvoir Ranch Wind, LLC - Vice President

Big Blue Nebraska Wind, LLC - Vice President

Big Cypress Solar, LLC - Vice President

Bison Wind Holdings, LLC - Vice President and Treasurer

Bison Wind Investments, LLC - Vice President & Treasurer

Bison Wind Portfolio, LLC - Vice President & Treasurer

Bison Wind, LLC - Vice President and Treasurer

Black Hill Point Energy Center, LLC - Vice President

Black Water Tea, LLC - Vice President

Blackburn Solar, LLC - Vice President

Blackwell Wind, LLC - Vice President

Blandford Sun, LLC - Vice President

Blue Granite Development, LLC - Vice President

Blue Indigo Solar, LLC - Vice President

Blue Iris Wind Holdings, LLC - Vice President

Blue Iris Wind, LLC - Vice President

Blue Ridge Solar, LLC - Vice President

Blue Summit I Wind, LLC - Vice President

Blue Summit II Wind, LLC - Vice President

Blue Summit III Wind, LLC - Vice President

Blue Summit Interconnection, LLC - Vice President

Blue Summit Storage, LLC - Vice President

Blue Summit Wind III Funding, LLC - Vice President

Blue Summit Wind, LLC - Vice President

Blue Wind Holdings, LLC - Vice President

Bluebell Solar Class A Holdings II, LLC - Vice President

Bluebell Solar Funding II, LLC - Vice President

Bluebell Solar Holdings II, LLC - Vice President & Treasurer

Bluebell Solar II, LLC - Vice President

Bluebell Solar, LLC - Vice President

Bluestar Solar, LLC - Vice President

Blythe Energy Storage 110, LLC - Vice President

Blythe Energy Storage II. LLC - Vice President

Blythe Energy Storage III, LLC - Vice President

Blythe Solar 110, LLC - Vice President

Blythe Solar Funding II, LLC - Vice President

Blythe Solar Funding, LLC - Vice President

Blythe Solar Holdings II, LLC - Vice President

Blythe Solar Holdings III-IV, LLC - Vice President

Blythe Solar Holdings, LLC - Vice President

Florida Power & Light Company For the Year Ended December 31, 2020

Blythe Solar II, LLC - Vice President

Blythe Solar III, LLC - Vice President

Blythe Solar IV, LLC - Vice President

Boggy Branch Solar, LLC - Vice President

Bonita Wind, LLC - Vice President

Borderlands Wind Holdings. LLC - Vice President

Borderlands Wind, LLC - Vice President

Bornish Wind BC Holdings, ULC - Vice President

Bornish Wind Funding GP, LLC - Vice President

Bornish Wind GP, LLC - Vice President

Brady Interconnection, LLC - Vice President

Brady Wind II, LLC - Vice President

Brady Wind, LLC - Vice President

Breckinridge Wind Class A Holdings, LLC - Vice President

Breckinridge Wind Funding, LLC - Vice President

Breckinridge Wind Holdings, LLC - Vice President

Breckinridge Wind Project, LLC - Vice President

Brickyard Solar, LLC - Vice President

Bright Wind Class A Holdings, LLC - Vice President

Bright Wind Funding, LLC - Vice President

Bright Wind Holdings, LLC - Vice President

Bright Wind Portfolio, LLC - Vice President

Bright Wind, LLC - Vice President

Bristol Solar One, LLC - Vice President

Brokaw Solar, LLC - Vice President

Bronco Plains Wind, LLC - Vice President

Brookview Solar I, LLC - Vice President

BTAC Holdingz, LLC - Vice President

Buena Vista Energy Center II, LLC - Vice President

Buena Vista Energy Center, LLC - Vice President

Buffalo Jump Wind, LLC - Vice President

Buffalo Ridge Wind, LLC - Vice President

Buffalo Trail Solar LP, ULC - Vice President

Burton Hill Solar, LLC - Vice President

Butler Ridge Wind Energy Center, LLC - Vice President

CA BTM Energy Storage, LLC - Vice President

CA Energy Storage Holdings, LLC - Vice President

Cabo Solar Farm, LLC - Vice President

CalCity Solar I LLC - Vice President

Caldwell Solar 1, LLC - Vice President

Callahan Wind Divide, LLC - Vice President

Callahan Wind, LLC - Vice President

Cap Ridge Interconnection, LLC - Vice President

Cap Ridge Wind I, LLC - Vice President

Cap Ridge Wind II, LLC - Vice President

Cap Ridge Wind III, LLC - Vice President

Cap Ridge Wind IV, LLC - Vice President

Capon Solar, LLC - Vice President

Capricorn Bell Interconnection, LLC - Vice President

Capricorn Ridge Power Seller, LLC - Vice President

Capricorn Ridge Wind Holdings, LLC - Vice President

Cardinal Solar, LLC - Vice President

Carousel Wind Farm, LLC - Vice President

Carousel Wind Holdings, LLC - Vice President

Carousel Wind II, LLC - Vice President

Florida Power & Light Company For the Year Ended December 31, 2020

Carpenter Creek Wind, LLC - Vice President

Casa Mesa Wind Investments, LLC - Vice President

Casa Mesa Wind, LLC - Vice President

Catamount Wind LLC - Vice President

Cattle Ridge Wind Farm, LLC - Vice President

Cattle Ridge Wind Holdings, LLC - Vice President

Cattle Run, LLC - Vice President

Cavalry Energy Center Holdings, LLC - Vice President

Cavalry Energy Center, LLC - Vice President

CCUA Solar LLC - Vice President

Cedar Bay Cogeneration, LLC - Treasurer

Cedar Bay Holdings, LLC - Treasurer

Cedar Bluff Wind, LLC - Vice President

Cedar II Power, LLC - Treasurer

Cedar River Transmission, LLC - Vice President

Cedar Springs Transmission LLC - Vice President

Cedar Springs Wind Holdings, LLC - Vice President

Cedar Springs Wind III, LLC - Vice President

Cedar Springs Wind IV, LLC - Vice President

Cedar Springs Wind, LLC - Vice President

Centennial Wind Funding, LLC - Vice President

Centennial Wind Holdings, LLC - Vice President

Centennial Wind, LLC - Vice President

Central States Wind Holdings, LLC - Vice President

Central States Wind, LLC - Vice President

Cerro Gordo Wind, LLC - Vice President

Chariot Solar, LLC - Vice President

Charlie Creek Wind Farm LLC - Vice President

Chaves County Solar Holdings, LLC - Vice President

Chaves County Solar II Holdings, LLC - Vice President

Chaves County Solar II, LLC - Vice President

Chaves County Solar, LLC - Vice President

Cherry Ridge Solar, LLC - Vice President

Cherrywood Solar I, LLC - Vice President

Cherrywood Solar II, LLC - Vice President

Chesapeake Solar Project, LLC - Vice President

Cheyenne Wind Holdings, LLC - Vice President

Cheyenne Wind, LLC - Vice President

Chickadee Energy Center, LLC - Vice President

Chicot Solar Holdings, LLC - Vice President

Chicot Solar, LLC - Vice President

Chinook Solar, LLC - Vice President

Chugwater Wind, LLC - Vice President

Cimarron Wind Energy, LLC - Vice President

Clarabelle I Solar LP, ULC - Vice President

Clarabelle II Solar LP, ULC - Vice President

Clarabelle III Solar LP, ULC - Vice President

Clearwater Energy Resources LLC - Vice President

Clearwater Wind Holdings, LLC - Vice President

Clover Creek Holdings, LLC - Vice President

Coldwater Creek Wind Energy, LLC - Vice President

Colwich Solar, LLC - Vice President

Common Unit Holdings, LLC - Treasurer

Constitution Solar, LLC - Vice President

Cool Springs Solar, LLC - Vice President

Florida Power & Light Company For the Year Ended December 31, 2020

Coolidge Solar I, LLC - Vice President

Corby Energy Storage, LLC - Vice President

Cordukes Solar LP, ULC - Vice President

Core Solar SPV VII. LLC - Vice President

Core Solar SPV XIX, LLC - Vice President

Cortland Energy Center, LLC - Vice President

Costigan Wind LP, ULC - Vice President

Cottonwood Wind Project Holdings, LLC - Vice President

Cottonwood Wind Project, LLC - Vice President

County Line Solar, LLC - Vice President

CP II CAD Holdings LP GP, LLC - Vice President

CP II Funding GP, LLC - Vice President

CP II Funding GP, ULC - Vice President

CP II Holdings LP, ULC - Vice President

Crow Creek Solar, LLC - Vice President

Crowder Wind, LLC - Vice President

Crowned Ridge Interconnection, LLC - Vice President

Crowned Ridge Wind II, LLC - Vice President

Crowned Ridge Wind, LLC - Vice President

Crystal Lake Wind Energy I, LLC - Vice President

Crystal Lake Wind Energy II, LLC - Vice President

Crystal Lake Wind II, LLC - Vice President

Crystal Lake Wind, LLC - Vice President and Assistant Treasurer

Cypress Solar Energy, LLC - Vice President

Dallas County Solar, LLC - Vice President

Data Center Investments, LLC - Vice President

Data Center Logistics, LLC - Vice President; Vice President & Treasurer

Davenport Solar, LLC - Vice President

Dawn Land Solar, LLC - Vice President

Day County Wind I, LLC - Vice President

Decatur Solar Energy Center, LLC - Vice President

Declaration Energy Center, LLC - Vice President

Desert Peak Energy Center, LLC - Vice President

Desert Peak Energy Storage I, LLC - Vice President

Desert Peak Energy Storage II, LLC - Vice President

Desert Peak Energy Storage III, LLC - Vice President

Desert Sunlight 250, LLC - Vice President

Desert Sunlight 300, LLC - Vice President

Desert Sunlight Holdings, LLC - Vice President

DG 1 Acquisition Co., LLC - Vice President

DG 1, LLC - Vice President

DG Amaze New Jersey, LLC - Vice President

DG Amaze, LLC - Vice President

DG AMP Solar, LLC - Vice President

DG Blooming Grove Solar, LLC - Vice President

DG Build Transfer Holdings, LLC - Vice President

DG California Solar, LLC - Vice President

DG Camden, LLC - Vice President

DG Central 1, LLC - Vice President

DG Central NJ Solar, LLC - Vice President

DG Cherry Hill, LLC - Vice President

DG Clean Energy Solutions, LLC - Vice President

DG Colorado Solar, LLC - Vice President

DG Connecticut Solar II, LLC - Vice President

DG Development & Acquisition, LLC - Vice President

Florida Power & Light Company For the Year Ended December 31, 2020

- DG Edison New Jersey, LLC Vice President
- DG Florham Park Solar, LLC Vice President
- DG Fuel Cell, LLC Vice President
- DG GSA Solar, LLC Vice President
- DG H2CA, LLC Vice President
- DG Harvest Solar. LLC Vice President
- DG Hydrogen, LLC Vice President
- DG Illinois Solar, LLC Vice President
- DG LF Portfolio 2020. LLC Vice President
- DG LF Solar, LLC Vice President
- DG Linden New Jersey, LLC Vice President
- DG Linear West I, LLC Vice President
- DG MAC 1, LLC Vice President
- DG Maine CS, LLC Vice President
- DG Massachusetts CS, LLC Vice President
- DG Meridian Solar, LLC Vice President
- DG Minnesota CS II, LLC Vice President
- DG Minnesota CSG 1, LLC Vice President
- DG Minnesota CSG, LLC Vice President
- DG Nebraska Energy Storage, LLC Vice President
- DG New Jersey CS, LLC Vice President
- DG New Jersey K Int Rooftop CS, LLC Vice President
- DG New Jersey MSP CS, LLC Vice President
- DG New Jersey Solar II, LLC Vice President
- DG New Jersey Solar, LLC Vice President
- DG New Jersey THP Rooftop CS, LLC Vice President
- DG New Mexico CS, LLC Vice President
- DG New York CS II, LLC Vice President
- DG New York CS III, LLC Vice President
- DG New York CS IV, LLC Vice President
- DG New York CS V, LLC Vice President
- DG New York CS, LLC Vice President
- DG New York Energy Storage, LLC Vice President
- DG New York Solar, LLC Vice President
- DG NF Central 1, LLC Vice President
- DG NF MAC 1. LLC Vice President
- DG NF Northeast 1, LLC Vice President
- DG NF West 1, LLC Vice President
- DG Northeast 1, LLC Vice President
- DG Northeast 2020 Holdings, LLC Vice President
- DG Northeast Solar II, LLC Vice President
- DG Northeast Solar III, LLC Vice President
- DG Northeast Solar, LLC Vice President
- DG Oregon CS I, LLC Vice President
- DG PCNJ, LLC Vice President
- DG Portfolio 2019 Holdings, LLC Vice President
- DG Portfolio 2019, LLC Vice President
- DG Portfolio Acquisition. LLC Vice President
- DG Project Construction Co., LLC Vice President
- DG Rhode Island Solar, LLC Vice President
- DG Rodeo Solar, LLC Vice President
- DG South Carolina Solar, LLC Vice President
- DG Southwest Solar Portfolio 2019, LLC Vice President
- DG Spartan Solar, LLC Vice President
- DG SUNY Solar 1, LLC Vice President

Florida Power & Light Company For the Year Ended December 31, 2020

DG VEMV, LLC - Vice President

DG Vermont Solar, LLC - Vice President

DG Virginia CS, LLC - Vice President

DG Waipio, LLC - Vice President

DG Walnut Creek, LLC - Vice President

DG West 1. LLC - Vice President

DG West Valley Holdings, LLC - Vice President

DG Willowbrook, LLC - Vice President

DG Woodbury Solar, LLC - Vice President

Diamondback Solar, LLC - Vice President

Distributed Energy Storage Associates, LLC - Vice President

Dodge County Wind, LLC - Vice President

Dodge Flat Solar, LLC - Vice President

Dogwood Wind Funding II, LLC - Vice President

Dogwood Wind Holdings, LLC - Vice President

Dogwood Wind, LLC - Vice President

Dogwood-Newberry Solar, LLC - Vice President

Dooly Solar, LLC - Vice President

Dothan Solar, LLC - Vice President

Double Hook Realty, LLC - Treasurer

Dougherty County Solar LLC - Vice President

Duane Arnold Solar, LLC - Vice President

Dunn Wind, LLC - Vice President

Dunns Bridge Energy Storage, LLC - Vice President

Dunns Bridge Holdings II, LLC - Vice President

Dunns Bridge Holdings, LLC - Vice President

Dunns Bridge Solar Center, LLC - Vice President

Dunns Bridge Solar LLC - Vice President

E. Goenner Community Solar LLC - Vice President

Eagle Crest Energy Acquisitions, LLC - Vice President

Eagle Crest Energy Company - Vice President

East Durham Wind BC Holdings, ULC - Vice President

East Durham Wind Funding GP, LLC - Vice President

East Durham Wind GP, LLC - Vice President

East Light Energy Center, LLC - Vice President

East Point Energy Center, LLC - Vice President

Edmondson Ranch Wind Holdings, LLC - Vice President

EFH Merger Co., LLC - Treasurer

Eight Point Wind, LLC - Vice President

elQ Mobility, Inc. - Vice President

Elk City II Wind Holdings, LLC - Vice President and Treasurer

Elk City Renewables II, LLC - Vice President

Elk City Wind Holdings, LLC - Vice President and Treasurer

Elk City Wind, LLC - Vice President

Ellwood Energy Center, LLC - Vice President

Elmira Energy Storage GP, LLC - Vice President

Elmira Energy Storage LP, ULC - Vice President

Elmsthorpe Wind LP, ULC - Vice President

Elora Solar, LLC - Vice President

EMB Investments, Inc. - Vice President & Treasurer; Director

Emmons-Logan Wind Class A Holdings, LLC - Vice President

Emmons-Logan Wind Funding, LLC - Vice President

Emmons-Logan Wind Holdings, LLC - Vice President

Emmons-Logan Wind II, LLC - Vice President

Emmons-Logan Wind Interconnection, LLC - Vice President

Florida Power & Light Company For the Year Ended December 31, 2020

Emmons-Logan Wind Portfolio, LLC - Vice President

Emmons-Logan Wind, LLC - Vice President

Endeavor Wind I, LLC - Vice President

Endeavor Wind II, LLC - Vice President

Energy Storage Holdings, LLC - Vice President

Energy Storage Projects (Distributed), LLC - Vice President

Energy Storage Projects (Utility), LLC - Vice President

Energy Storage Systems Holdings, LLC - Vice President

Enfield Solar, LLC - Vice President

Ensign Wind, LLC - Vice President

ESI Energy, LLC - Treasurer

ESI Mojave LLC - Vice President

ESI Northeast Energy GP, LLC - Vice President

ESI Vansycle GP, Inc. - Vice President and Treasurer

ESI Vansycle LP, Inc. - Vice President and Treasurer

ESI West Texas Energy LP, LLC - Vice President; Treasurer

ESI West Texas Energy, Inc. - Vice President; Treasurer

EV Battery Storage, LLC - Vice President

Excelsior Energy Center, LLC - Vice President

Fairfield Solar II, LLC - Vice President

Fairfield Solar, LLC - Vice President

Farmington Solar, LLC - Vice President

Finchville Tpke LLC - Vice President

Firewheel Holdings, LLC - Vice President

Firewheel Transmission, LLC - Vice President

Firewheel Wind Energy A1, LLC - Vice President

Firewheel Wind Energy, LLC - Vice President

First State Solar, LLC - Vice President

Fish Springs Ranch Solar, LLC - Vice President

Flat Fork Solar, LLC - Vice President

Florence Solar, LLC - Vice President

Florida Power & Light Company - Treasurer

Florida Renewable Partners, LLC - Vice President

Florida Southeast Connection, LLC - Treasurer

FN Investments, LLC - Treasurer

Fort White PV1. LLC - Vice President

Fortuna GP, LLC - Vice President

Fortuna GP, ULC - Vice President

FPL Energy American Wind Holdings, LLC - Vice President & Treasurer

FPL Energy American Wind, LLC - Vice President & Treasurer

FPL Energy Burleigh County Wind, LLC - Vice President and Treasurer

FPL Energy Cowboy Wind, LLC - Vice President and Treasurer

FPL Energy Hancock County Wind, LLC - Vice President; Treasurer

FPL Energy Horse Hollow Wind II, LLC - Vice President and Treasurer

FPL Energy Illinois Wind, LLC - Vice President

FPL Energy Montezuma Wind, LLC - Vice President

FPL Energy Morwind, LLC - Vice President

FPL Energy National Wind Holdings, LLC - Vice President and Treasurer

FPL Energy National Wind Investments, LLC - Vice President

FPL Energy National Wind Portfolio, LLC - Vice President

FPL Energy National Wind, LLC - Vice President and Treasurer

FPL Energy New Mexico Holdings, LLC - Vice President & Treasurer

FPL Energy New Mexico Wind Financing, LLC - Vice President & Treasurer

FPL Energy New Mexico Wind Holdings II, LLC - Vice President & Treasurer

FPL Energy New Mexico Wind II, LLC - Vice President & Treasurer

Florida Power & Light Company For the Year Ended December 31, 2020

Glennville Solar, LLC - Vice President Glenridge Wind LP, ULC - Vice President

```
FPL Energy New Mexico Wind, LLC - Vice President
FPL Energy New York, LLC - Vice President; Treasurer
FPL Energy North Dakota Wind II. LLC - Vice President and Treasurer
FPL Energy North Dakota Wind, LLC - Vice President and Treasurer
FPL Energy Oklahoma Wind Finance, LLC - Vice President and Treasurer
FPL Energy Oklahoma Wind, LLC - Vice President and Treasurer
FPL Energy Post Wind GP, LLC - Vice President and Treasurer
FPL Energy Post Wind LP, LLC - Vice President and Treasurer
FPL Energy SEGS III-VII GP. LLC - Vice President
FPL Energy SEGS III-VII LP, LLC - Vice President
FPL Energy Services, Inc. - Treasurer
FPL Energy Sooner Wind, LLC - Vice President and Treasurer
FPL Energy South Dakota Wind, LLC - Vice President and Treasurer
FPL Energy Stateline Holdings, L.L.C. - Vice President; Treasurer
FPL Energy Stateline II Holdings, LLC - Vice President & Treasurer
FPL Energy Stateline II, Inc. - Vice President; Treasurer
FPL Energy Tyler Texas LP, LLC - Vice President and Treasurer
FPL Energy Upton Wind I, LLC - Vice President
FPL Energy Upton Wind II, LLC - Vice President
FPL Energy Upton Wind III, LLC - Vice President
FPL Energy Upton Wind IV, LLC - Vice President
FPL Energy Vansycle L.L.C. - Vice President
FPL Energy Wind Financing, LLC - Vice President & Treasurer
FPL Energy Wind Funding Holdings, LLC - Vice President & Treasurer
FPL Energy Wind Funding, LLC - Vice President & Treasurer
FPL Enersys, Inc. - Treasurer
FPL Historical Museum, Inc. - Director; Vice President and Assistant Treasurer
FPL Investments, LLC - Treasurer and Controller
FPL Readi-Power, LLC - Treasurer
FPL Recovery Funding LLC - Manager; Treasurer
FPL Services, LLC - Treasurer
FPL Smart Services, LLC - Treasurer
FRP Columbia County Solar, LLC - Vice President
FRP Gadsden County Solar, LLC - Vice President
FRP Gilchrist County Solar, LLC - Vice President
FRP Tupelo Solar, LLC - Vice President
FSC Pipeline Holdings, LLC - Vice President & Treasurer
Fusion Solar, LLC - Vice President
Garden City Solar, LLC - Vice President
Garden Plain Solar, LLC - Vice President
Garnet Energy Center, LLC - Vice President
Gateway Energy Center Holdings, LLC - Vice President
Genesis Purchaser Holdings, LLC - Vice President
Genesis Purchaser, LLC - Vice President
Genesis Solar Funding Holdings, LLC - Vice President
Genesis Solar Funding, LLC - Vice President
Genesis Solar Holdings, LLC - Vice President
Genesis Solar, LLC - Vice President
Georgia Longleaf Solar 1, LLC - Vice President
Ghost Pine Energy Storage LP, ULC - Vice President
Gila Holdings, LLC - Vice President
Glass Hills Wind Project, LLC - Vice President
Glenn St Mary Solar, LLC - Vice President & Treasurer
```

Florida Power & Light Company For the Year Ended December 31, 2020

Golden Hills Energy Storage, LLC - Vice President

Golden Hills Interconnection, LLC - Vice President

Golden Hills North Wind, LLC - Vice President

Golden Hills Wind, LLC - Vice President

Golden Plains Class A Holdings, LLC - Vice President

Golden Plains Funding, LLC - Vice President

Golden Plains, LLC - Vice President

Golden Sage Solar, LLC - Vice President

Golden West Power Partners II. LLC - Vice President

Golden West Power Partners, LLC - Vice President

Golden West Wind Holdings, LLC - Vice President

Golden Winds Funding, LLC - Vice President

Golden Winds Holdings, LLC - Vice President

Golden Winds, LLC - Vice President

Goldenrod Solar, LLC - Vice President

Goleta Grove Energy Storage, LLC - Vice President

Gopher Energy Storage, LLC - Vice President

Goshen Wind BC Holdings, ULC - Vice President

Goshen Wind Funding GP, LLC - Vice President

Goshen Wind GP, LLC - Vice President

GR Woodford Properties, LLC - Treasurer

Graceville PV1, LLC - Vice President & Treasurer

Grant County Solar Holdings, LLC - Vice President

Grant County Solar, LLC - Vice President

Grant Park Wind Farm LLC - Vice President

Grant Park Wind Holdings, LLC - Vice President

Gray County Wind Energy, LLC - Vice President

Gray County Wind, LLC - Vice President

Gray Sky Investments, LLC - Treasurer

Grayhawk Wind Class A Holdings, LLC - Vice President

Grayhawk Wind Holdings, LLC - Vice President

Grayhawk Wind, LLC - Vice President

Grazing Yak Solar, LLC - Vice President

Great Plains Wind Class A Holdings, LLC - Vice President

Great Plains Wind Funding, LLC - Vice President

Great Plains Wind Holdings, LLC - Vice President

Great Plains Wind Portfolio, LLC - Vice President

Great Plains Wind, LLC - Vice President

Great Prairie Wind, LLC - Vice President

Green Light Wind Holdings, LLC - Vice President

Green Mountain Storage, LLC - Vice President

Green Racer Wind Holdings, LLC - Vice President

Green Racer Wind, LLC - Vice President

Green Ridge Power LLC - Vice President

Green Ridge Services LLC - Vice President

Green River Solar, LLC - Vice President

Greenbrier Solar, LLC - Vice President

Greensboro Solar Center, LLC - Vice President

Greenwood Solar I, LLC - Vice President

GSA Solar, LLC - Vice President

Gulf Power Company - Treasurer

Gulf Power Economic Development Fund, Inc. - Treasurer

Gulf Power Foundation, Inc. - Treasurer

Hale Wind Energy II, LLC - Vice President

Hale Wind Energy III, LLC - Vice President

Florida Power & Light Company For the Year Ended December 31, 2020

Hale Wind Energy, LLC - Vice President

Hancock County Wind, LLC - Vice President

Hardy Creek Wind, ULC - Vice President

Harmony Florida Solar II, LLC - Vice President

Harmony Florida Solar, LLC - Vice President

Harquahala Flats Holdings, LLC - Vice President

Harquahala Flats Solar, LLC - Vice President

Hartland North Dakota Wind, LLC - Vice President

Hartmann Community Solar LLC - Vice President

Heartland Divide Wind II, LLC - Vice President

Heartland Divide Wind Project, LLC - Vice President

Heartland Wind Funding, LLC - Vice President and Assistant Treasurer

Heartland Wind Holding II, LLC - Vice President and Assistant Treasurer

Heartland Wind Holding, LLC - Vice President and Assistant Treasurer

Heartland Wind II, LLC - Vice President and Assistant Treasurer

Heartland Wind, LLC - Vice President and Assistant Treasurer

Heritage Wind LP, ULC - Vice President

High Banks Wind, LLC - Vice President

High Bluff Solar, LLC - Vice President

High Hills Wind LP, ULC - Vice President

High Lonesome Mesa Investments, LLC - Vice President

High Lonesome Mesa Wind Holdings, LLC - Vice President

High Lonesome Mesa Wind, LLC - Vice President

High Lonesome Mesa, LLC - Vice President

High Majestic II Funding, LLC - Vice President

High Majestic II Holdings, LLC - Vice President

High Majestic II Wind Properties, LLC - Vice President

High Majestic Interconnection Services, LLC - Vice President

High Majestic Wind Energy Center, LLC - Vice President

High Majestic Wind I, LLC - Vice President

High Majestic Wind II, LLC - Vice President

High River Energy Center, LLC - Vice President

High Tree Solar, LLC - Vice President

High Winds, LLC - Vice President; Treasurer

Highgate Solar I, LLC - Vice President

Hinckley Solar, LLC - Vice President

HL Solar LLC - Vice President

Home Warranty of the Midwest, Inc. - Director; Vice President & Treasurer

Hope Energy Center, LLC - Vice President

Horse Hollow Generation Tie Holdings, LLC - Vice President

Horse Hollow Generation Tie, LLC - Assistant Treasurer

Horse Hollow Wind I, LLC - Vice President

Horse Hollow Wind II, LLC - Vice President

Horse Hollow Wind III, LLC - Vice President

Horse Hollow Wind IV. LLC - Vice President

Horse Hollow Wind, LLC - Vice President; Vice President & Treasurer

Horse Ridge Wind Class A Holdings, LLC - Vice President

Horse Ridge Wind Funding, LLC - Vice President

Horse Ridge Wind Holdings, LLC - Vice President

Horse Ridge Wind Portfolio, LLC - Vice President

Horse Ridge Wind, LLC - Vice President

Hubbard Wind, LLC - Vice President

Huron Wind, LLC - Vice President

HWFII, LLC - Vice President and Assistant Treasurer

Indian Mesa Wind, LLC - Vice President

Florida Power & Light Company For the Year Ended December 31, 2020

Indian Springs Solar, LLC - Vice President

Indiantown Cogeneration Funding Corporation - Vice President & Treasurer

Indiantown Cogeneration, L.P. - Vice President and Treasurer; Alternate Representative, Management Committee

Indigo Plains Solar Funding, LLC - Vice President; Assistant Treasurer

Indigo Plains Solar Holdings, LLC - Vice President

Indigo Plains Solar, LLC - Vice President

Inventus Holdings, LLC - Vice President

Irish Creek Wind, LLC - Vice President

Iron City Solar, LLC - Vice President

Ivy Solar, LLC - Vice President

Jackson Solar Energy, LLC - Vice President

Jasper White Wind, LLC - Vice President

Java Solar, LLC - Vice President

Javelina Interconnection, LLC - Vice President

Javelina Wind Energy Holdings, LLC - Vice President

Javelina Wind Energy II, LLC - Vice President

Javelina Wind Energy, LLC - Vice President

Javelina Wind Funding, LLC - Vice President

Javelina Wind Holdings II, LLC - Vice President

Javelina Wind Holdings III, LLC - Vice President

Jefferson County Solar, LLC - Vice President

J-HAJ Entourage, LLC - Vice President

Jogee Road LLC - Vice President

Jordan Creek Wind Farm LLC - Vice President

Joshua Tree Solar Farm, LLC - Vice President

Jupiter-Tequesta A/C, Plumbing & Electric, LLC - Treasurer

Keay Brook Energy Center, LLC - Vice President

Kennebec Solar, LLC - Vice President

Kepler Energy Storage, LLC - Vice President

Kerwood Wind BC Holdings, ULC - Vice President

Kerwood Wind Funding GP, LLC - Vice President

Kerwood Wind GP, LLC - Vice President

Keystone State Renewables, LLC - Vice President

Kinderwood Wind Funding, LLC - Vice President

Kinderwood Wind Holdings, LLC - Vice President

Kinderwood Wind, LLC - Vice President

King Mountain Solar, LLC - Vice President

King Mountain Upton Wind, LLC - Vice President

Kingman Wind Energy I, LLC - Vice President

Kingman Wind Energy II, LLC - Vice President

Kinnick Wind Class A Holdings, LLC - Vice President

Kinnick Wind Funding, LLC - Vice President

Kinnick Wind Holdings, LLC - Vice President

Kinnick Wind Portfolio Holdings, LLC - Vice President

Kinnick Wind Portfolio, LLC - Vice President

Kinnick Wind, LLC - Vice President

Kitscoty Wind LP, ULC - Vice President

Kola Energy Storage, LLC - Vice President

Kolach Creek Wind, LLC - Vice President

Kontiki Holdings, LLC - Vice President

KPB Financial Corp. - Treasurer

Kramer Junction Solar Funding, LLC - Treasurer; Assistant Treasurer

Krona Solar Holdings, LLC - Vice President

La Frontera Ventures, LLC - Vice President

Lakeco Holding, LLC - Vice President

Florida Power & Light Company For the Year Ended December 31, 2020

Langdon Renewables, LLC - Vice President

Langdon Wind, LLC - Vice President and Assistant. Treasurer

Lapeer-Cortland Solar, LLC - Vice President

Lee North, LLC - Vice President

Legacy Holdings Ventures, LLC - Vice President

Legacy Renewables Holdings, LLC - Vice President

Legacy Renewables, LLC - Vice President

Legends Wind Funding, LLC - Vice President

Legends Wind Holdings, LLC - Vice President

Legends Wind, LLC - Vice President

Lightstream Solar, LLC - Vice President

Limon Wind II, LLC - Vice President

Limon Wind III Funding, LLC - Vice President

Limon Wind III Holdings, LLC - Vice President

Limon Wind III, LLC - Vice President

Limon Wind, LLC - Vice President

Lincoln Mill Solar, LLC - Vice President

Linear DG, LLC - Vice President

Little Blue Wind Project, LLC - Vice President

Live Oak Solar, LLC - Vice President

Living Skies Solar 10 LP, ULC - Vice President

LMR Solar, LLC - Vice President

Logan Branch Solar, LLC - Vice President

Logan Wind Energy LLC - Vice President

Lone Pine Solar, LLC - Vice President

Lone Star Transmission Capital, LLC - Vice President & Treasurer

Lone Star Transmission Holdings, LLC - Vice President and Treasurer

Lone Star Transmission, LLC - Vice President

Lone Star Wind Holdings, LLC - Vice President and Treasurer

Lone Star Wind, LLC - Vice President and Treasurer

Long Branch Solar, LLC - Vice President

Long Island Energy Generation, LLC - Vice President

Long Island Energy Storage Holdings, LLC - Vice President

Long Island Peaker Holdings, LLC - Vice President

Long Island Solar Holdings, LLC - Vice President

Longleaf Solar Funding, LLC - Vice President

Longleaf Solar Holdings, LLC - Vice President

Longleaf Solar, LLC - Vice President

Lorenzo Wind, LLC - Vice President

Loring Solar, LLC - Vice President

Lotus Energy Center, LLC - Vice President

Lovington Solar, LLC - Vice President

Lower Road II LLC - Vice President

Lower Road III LLC - Vice President

LSDP 12 LLC - Vice President

LSE Dorado LLC - Vice President

LSE Draco LLC - Vice President

Luz LP Acquisition. LLC - Vice President

Magnolia State Solar, LLC - Vice President

Mahogany Solar, LLC - Vice President

Mammoth Plains Wind Project Holdings, LLC - Vice President

Mammoth Plains Wind Project, LLC - Vice President

Mantua Creek Solar, LLC - Vice President

Marmaton Wind I, LLC - Vice President

Marmaton Wind II, LLC - Vice President

Florida Power & Light Company For the Year Ended December 31, 2020

Mars Energy Storage 1 LLC - Vice President

Mars Energy Storage 2 LLC - Vice President

Mars Energy Storage 3 LLC - Vice President

Mars Energy Storage 4 LLC - Vice President

Marshall Solar, LLC - Vice President

Maverick Wind Class A Holdings, LLC - Vice President

Maverick Wind Funding, LLC - Vice President

Maverick Wind Holdings, LLC - Vice President

Maverick Wind, LLC - Vice President

MBWGD Holdings, LLC - Vice President

MBWGD Investments, LLC - Vice President

McAdam Wind LP, ULC - Vice President

McCoy Energy Storage, LLC - Vice President

McCoy Solar Funding, LLC - Vice President

McCoy Solar Holdings, LLC - Vice President

McCoy Solar, LLC - Vice President

McKay Wind Class A Holdings, LLC - Vice President

McKay Wind Funding, LLC - Vice President

McKay Wind Holdings, LLC - Vice President

McKay Wind Portfolio, LLC - Vice President

McKay Wind, LLC - Vice President

McMullen Road LLC - Vice President

Meade Pipeline Co LLC - Vice President

Meade Pipeline Investment Holdings, LLC - Vice President

Meade Pipeline Investment, LLC - Vice President

Meadowlark Wind Holdings, LLC - Vice President

Meadowlark Wind, LLC - Vice President

Meridian Wind Energy, LLC - Vice President

Mesaville Solar, LLC - Vice President

Meyersdale Wind II, LLC - Vice President

Michigan Wind Renewables, LLC - Vice President

Minco IV & V Interconnection, LLC - Vice President

Minco Redwood Holdings, LLC - Vice President

Minco Wind I, LLC - Vice President

Minco Wind II, LLC - Vice President

Minco Wind III. LLC - Vice President

Minco Wind Interconnection Services, LLC - Vice President

Minco Wind IV, LLC - Vice President

Minco Wind V, LLC - Vice President

Minco Wind, LLC - Vice President

Minudie Wind LP, ULC - Vice President

Minuteman Energy Storage, LLC - Vice President

Mistflower Solar, LLC - Vice President

Moca Solar Farm, LLC - Vice President

Mohave County Wind Farm Holdings, LLC - Vice President

Mohave County Wind Farm LLC - Vice President

Mohawk View Solar, LLC - Vice President

Monarch Wind Funding, LLC - Vice President

Monarch Wind Holdings, LLC - Vice President

Monarch Wind, LLC - Vice President

Montgomery Solar, LLC - Vice President

Montville Energy Center, LLC - Vice President

Moose Creek Wind, LLC - Vice President

Moose Wind, LLC - Vice President

Morning Star Blue, LLC - Vice President

Florida Power & Light Company For the Year Ended December 31, 2020

Moss Creek Solar, LLC - Vice President

Mount Miller Holdco, LLC - Vice President

Mount Miller Holdings GP, LLC - Vice President

Mount Storm Acquisition Company, LLC - Vice President

Mountain Prairie Wind Holdings, LLC - Vice President

Mountain Prairie Wind, LLC - Vice President

Mountain Sunrise Funding, LLC - Vice President

Mountain Sunrise Portfolio, LLC - Vice President

Mountain Sunrise Solar, LLC - Vice President

Mountain View Solar Holdings, LLC - Vice President

Mountain View Solar, LLC - Vice President

MSAP 13 LLC - Vice President

MSAP 15 LLC - Vice President

Mt. Storm Wind Force Holdings, LLC - Vice President

Muhlenberg Solar, LLC - Vice President

Muskingum Solar, LLC - Vice President

NAPS Wind, LLC - Vice President

NEE Acquisition Sub I, LLC - Treasurer

NEE Acquisition Sub II, Inc. - Treasurer

NEP DC Holdings, LLC - Vice President

NEP Renewables Holdings II, LLC - Vice President

NEP Renewables Holdings, LLC - Vice President

NEP Renewables II, LLC - Vice President

NEP Renewables, LLC - Vice President

NEP US SellCo II, LLC - Vice President

NEP US SellCo, LLC - Vice President

Neptune Energy Center, LLC - Vice President

NET General Partners, LLC - Vice President

NET Holdings Management, LLC - Vice President

NET Midstream, LLC - Vice President

NET Pipeline Holdings LLC - Vice President

New England Energy Storage, LLC - Vice President

New Liberty Energy, LLC - Vice President

New Madrid Solar, LLC - Vice President

New Mexico Wind, LLC - Vice President

New Nightingale, LLC - Vice President

New Salem Wind Project, LLC - Vice President

NextCity Networks Holdings, LLC - Vice President & Treasurer

NextCity Networks, LLC - Vice President & Treasurer

NextEra Blythe Solar Energy Center, LLC - Vice President

NextEra Canada Constructors, LLC - Vice President

NextEra Canada Development GP, LLC - Vice President

NextEra DG QOF Holdco, LLC - Vice President

NextEra Energy Bluff Point, LLC - Vice President

NextEra Energy Canada GP, LLC - Vice President & Treasurer

NextEra Energy Canada Storage LP, ULC - Vice President

NextEra Energy Canadian Holdings, ULC - Vice President & Treasurer

NextEra Energy Canadian Operating Services, Inc. - Vice President

NextEra Energy Capital Holdings, Inc. - Vice President and Treasurer; Director

NextEra Energy DG Qualified Opportunity Zone Business, LLC - Vice President

NextEra Energy Engineering & Construction II, LLC - Vice President

NextEra Energy Engineering & Construction, LLC - Vice President

NextEra Energy Equipment Leasing, LLC - Treasurer

NextEra Energy Equity Partners GP, LLC - Treasurer

NextEra Energy Foundation, Inc. - Vice President and Assistant Treasurer

Florida Power & Light Company For the Year Ended December 31, 2020

NextEra Energy Infrastructure, LLC - Treasurer NextEra Energy Maine, LLC - Vice President NextEra Energy Management Partners GP. LLC - Treasurer NextEra Energy Montezuma II Wind, LLC - Vice President NextEra Energy Mt. Storm, LLC - Vice President NextEra Energy NextBridge Holding, ULC - Vice President NextEra Energy Oklahoma Transmission Holdings, LLC - Vice President NextEra Energy Operating Partners GP, LLC - Treasurer NextEra Energy Partners Acquisitions, LLC - Vice President NextEra Energy Partners Constructors, LLC - Vice President NextEra Energy Partners GP, Inc. - Treasurer and Assistant Secretary NextEra Energy Partners Pipelines Holdings, LLC - Vice President NextEra Energy Partners Pipelines, LLC - Vice President NextEra Energy Partners Solar Acquisitions, LLC - Vice President NextEra Energy Partners Ventures, LLC - Vice President NextEra Energy Partners, LP - Treasurer and Assistant Secretary NextEra Energy Pipeline Holdings (Lowman), Inc. - Treasurer NextEra Energy Pipeline Holdings, LLC - Treasurer NextEra Energy Pipeline Services, LLC - Vice President & Treasurer NextEra Energy Qualified Opportunity Fund III, LLC - Vice President NextEra Energy Qualified Opportunity Fund, LLC - Vice President NextEra Energy Qualified Opportunity Zone Business I, LLC - Vice President NextEra Energy Qualified Opportunity Zone Business III, LLC - Vice President NextEra Energy Qualified Opportunity Zone Business IV, LLC - Vice President NextEra Energy Renewables Holdings, LLC - Vice President NextEra Energy Resources Acquisitions, LLC - Vice President NextEra Energy Resources Development, LLC - Vice President NextEra Energy Resources Interconnection Holdings, LLC - Vice President NextEra Energy Resources Partners Holdings, LLC - Treasurer NextEra Energy Resources Partners, LLC - Treasurer NextEra Energy Resources, LLC - Treasurer NextEra Energy Solar Development, LLC - Vice President NextEra Energy Solar Holdings, LLC - Vice President NextEra Energy Transmission MidAtlantic Holdings, LLC - Vice President NextEra Energy Transmission, LLC - Vice President NextEra Energy US Partners Holdings, LLC - Treasurer NextEra Energy Victory Solar I, LLC - Vice President NextEra Energy, Inc. - Assistant Secretary; Treasurer NextEra Maine Fossil, LLC - Vice President NextEra QOF Holdco, LLC - Vice President NextEra Qualified Opportunity Fund DG, LLC - Vice President NextEra Qualified Opportunity Fund II, LLC - Vice President Ninnescah Wind Energy LLC - Vice President Niyol Wind, LLC - Vice President Nokota Wind Funding, LLC - Vice President Nokota Wind Holdings, LLC - Vice President Nokota Wind, LLC - Vice President North Brunswick Solar LLC - Vice President North Central Valley Energy Storage, LLC - Vice President North Coast Solar, LLC - Vice President North Fork Wind Farm, LLC - Vice President North Park Energy, LLC - Vice President North Plains Wind I, LLC - Vice President

North Side Energy Center, LLC - Vice President North Sky River Energy Holdings, LLC - Vice President

Florida Power & Light Company For the Year Ended December 31, 2020

North Sky River Energy, LLC - Vice President

Northern Colorado Holdings, LLC - Vice President

Northern Colorado Interconnect, LLC - Vice President

Northern Colorado Wind Energy Center II, LLC - Vice President

Northern Colorado Wind Energy Center, LLC - Vice President

Northern Colorado Wind Energy, LLC - Vice President

Northern Cross Investments, Inc. - Vice President

Northern Divide Interconnection, LLC - Vice President

Northern Divide Wind, LLC - Vice President

Northern Frontier Wind Funding, LLC - Vice President

Northern Frontier Wind, LLC - Vice President

Northern Light Solar, LLC - Vice President

Northpoint I Wind LP, ULC - Vice President

Northpoint II Wind LP, ULC - Vice President

Northwest Light, LLC - Vice President

Northwest Wind Holdings, LLC - Vice President

Novus Wind V, LLC - Vice President

Novus Wind VI, LLC - Vice President

NSF Angelica Site 1, LLC - Vice President

NSF Angelica Site 2, LLC - Vice President

NSF Angelica Site 3, LLC - Vice President

NSF Angelica Site 4, LLC - Vice President

Nutmeg Solar, LLC - Vice President

NWE Holding, LLC - Vice President

Oklahoma Land Acquisition Company, LLC - Vice President

Oklahoma Wind Portfolio, LLC - Vice President

Oklahoma Wind, LLC - Vice President

Old Mill Holdings, LLC - Vice President

Old Mill Solar Partners, LLC - Vice President

Old Mill Solar, LLC - Vice President

Oleander Holdings, LLC - Vice President

Oleander Power Project GP, LLC - Vice President

Oleander Power Project LP, LLC - Vice President

Oliver Wind Energy Center II, LLC - Vice President

Oliver Wind I, LLC - Vice President

Oliver Wind III. LLC - Vice President

Orange County Distributed Energy Storage I, LLC - Vice President

Orange County Distributed Energy Storage II, LLC - Vice President

Orange Grove Title Holdings, LLC - Vice President

Orbit Bloom Energy, LLC - Vice President

Ord Mountain Solar, LLC - Vice President

Osborn Wind Energy, LLC - Vice President

Osborn Wind II, LLC - Vice President

Oslo Wind Acquisition, LLC - Vice President

Oslo Wind, LLC - Vice President

OYA 2643 Moore Road LLC - Vice President

OYA Blanchard Road 2 LLC - Vice President

OYA Blanchard Road LLC - Vice President

OYA Great Lakes Seaway LLC - Vice President

OYA NYS RTE 12 LLC - Vice President

Pacific Energy Solutions LLC - Vice President

Pacific Plains Wind Class A Holdings, LLC - Vice President

Pacific Plains Wind Funding, LLC - Vice President

Pacific Plains Wind Holdings, LLC - Vice President

Pacific Plains Wind Portfolio, LLC - Vice President

Florida Power & Light Company For the Year Ended December 31, 2020

Pacific Plains Wind. LLC - Vice President

Pacific Power Investments, LLC - Vice President

Palm Power LLC - Vice President & Treasurer

Palmetto Vines Solar, LLC - Vice President

Palms Bridge Investments, LLC - Director; Vice President & Treasurer

Palms Insurance Company, Limited - Director: Treasurer

Palms Portfolio Holdings, LLC - Director; Vice President & Treasurer

Palms SC Insurance Company, LLC - Manager; Vice President & Treasurer

Palmwood Wind Class A Holdings, LLC - Vice President

Palmwood Wind Funding, LLC - Vice President

Palmwood Wind Holdings, LLC - Vice President

Palmwood Wind Portfolio, LLC - Vice President

Palmwood Wind, LLC - Vice President

Palo Duro Wind Energy II, LLC - Vice President

Palo Duro Wind Energy, LLC - Vice President

Palo Duro Wind Holdings SellCo, LLC - Vice President

Palo Duro Wind Interconnection Services, LLC - Vice President

Palo Duro Wind Portfolio, LLC - Vice President

Palo Duro Wind Project Holdings, LLC - Vice President

Palomino Wind Funding, LLC - Vice President

Palomino Wind Holdings, LLC - Vice President

Palomino Wind, LLC - Vice President

Pamplico-Florence Solar, LLC - Vice President

Pana Solar, LLC - Vice President

Panama Wind, LLC - Vice President

Pandora Solar, LLC - Vice President

Paradise Solar Urban Renewal, L.L.C. - Vice President

Parcel 5A Property Owners Association, Inc. - Treasurer

Parrish 1 Solar, LLC - Vice President & Treasurer

Parrish 2 Solar, LLC - Vice President & Treasurer

Parry Energy Storage GP, LLC - Vice President

Parry Energy Storage LP, ULC - Vice President

Paxton Solar, LLC - Vice President

Peace Garden Wind Funding, LLC - Vice President and Treasurer

Peace Garden Wind Holdings, LLC - Vice President and Treasurer

Peace Garden Wind, LLC - Vice President

Pee Dee Solar Center, LLC - Vice President

Peetz Logan Interconnect, LLC - Vice President

Peetz Table Wind Energy, LLC - Vice President

Peetz Table Wind, LLC - Vice President

Pegasus Energy B, LLC - Vice President

Pegasus Shared Facilities, LLC - Vice President

Pegasus Wind A, LLC - Vice President

Pegasus Wind, LLC - Vice President

Pennsylvania Windfarms, LLC - Vice President

Penobscot Wind, LLC - Vice President

Penta Wind Holding, LLC - Vice President and Assistant Treasurer

Penta Wind, LLC - Vice President and Assistant Treasurer

Perry County Solar, LLC - Vice President

Pheasant Run Wind Holdings II, LLC - Vice President

Pheasant Run Wind Holdings, LLC - Vice President

Pheasant Run Wind, LLC - Vice President

Piedmont Solar, LLC - Vice President

Piedmont Waterhub, LLC - Vice President

Pima Energy Storage System, LLC - Vice President

Florida Power & Light Company For the Year Ended December 31, 2020

Pinal Central Energy Center Holdings, LLC - Vice President

Pinal Central Energy Center, LLC - Vice President

Pine Brooke Class A Holdings, LLC - Vice President

Pine Brooke Funding, LLC - Vice President

Pine Brooke, LLC - Vice President

Pinehurst Solar, LLC - Vice President

Pinewood Solar, LLC - Vice President

Pioneer Creek Wind Project, LLC - Vice President

Pioneer Plains Wind Funding, LLC - Vice President

Pioneer Plains Wind Holdings, LLC - Vice President

Pioneer Plains Wind, LLC - Vice President

Pivotal Utility Holdings, Inc. - Treasurer

Plains and Eastern Clean Line Oklahoma LLC - Vice President

Platte Wind, LLC - Vice President

Pocatello Road LLC - Vice President

Pocomoke Solar, LLC - Vice President

Poinsett Solar, LLC - Vice President

Point Beach Solar, LLC - Vice President

Ponderosa Wind, LLC - Vice President

Port Royal Solar, LLC - Vice President

Porta del Sol Solar, LLC - Vice President

Poseidon SW Holdings, LLC - Vice President

Post Wind, LLC - Vice President

Potomac Solar, LLC - Vice President

Power Wizard, LLC - Vice President

Prairie View Wind Holdings, LLC - Vice President

Pratt Wind, LLC - Vice President

Prawer Community Solar LLC - Vice President

Premier Power Solutions, LLC - Vice President

Pretty Prairie Wind, LLC - Vice President

Project Vista, Inc. - Vice President

Proxima Solar Holdings, LLC - Vice President

Proxima Solar, LLC - Vice President

Pubnico Point Wind Farm Inc. - Vice President

Quinebaug Solar, LLC - Vice President

Quitman Energy Storage, LLC - Vice President

Quitman II Solar, LLC - Vice President

Quitman Solar, LLC - Vice President

Randolph Center Solar, LLC - Vice President

Reclaim Wind Holdings, LLC - Vice President

Red Bluff Solar, LLC - Vice President

Red Brick Road, LLC - Vice President

Red Butte Transmission Line, LLC - Vice President

Red Butte Wind Holdings, LLC - Vice President

Red Butte Wind, LLC - Vice President

Red Deer Solar LP, ULC - Vice President

Red Hill Solar, LLC - Vice President

Red Mesa Wind Investments, LLC - Vice President

Red Mesa Wind, LLC - Vice President

Red Raider Wind Holdings, LLC - Vice President

Red Raider Wind, LLC - Vice President

Red River Solar, LLC - Vice President

Red River Wind Funding, LLC - Vice President

Red River Wind Holdings, LLC - Vice President

Red River Wind, LLC - Vice President

Florida Power & Light Company For the Year Ended December 31, 2020

Red Sky Solar Class A Holdings, LLC - Vice President

Red Sky Solar Funding, LLC - Vice President

Red Sky Solar Holdings, LLC - Vice President

Red Sky Solar, LLC - Vice President

Redwood Meade Midstream MPC, LLC - Vice President

Redwood Meade Pipeline. LLC - Vice President

Redwood Midstream, LLC - Vice President

Redwood Trails Wind Holdings, LLC - Vice President

Redwood Trails Wind, LLC - Vice President

Renewable Choice Services, LLC - Vice President

Renewable Portfolio Holdings, LLC - Vice President

Residential Energy Holdings, LLC - Vice President

Resurgence Solar I, LLC - Vice President

Retail Consulting Holdco, LLC - Vice President

Retail Consulting Project Co. 1, LLC - Vice President

Retail Consulting Project Co. 2, LLC - Vice President

Retail Consulting Project Co. 3, LLC - Vice President

RGS Realty Holdings, LLC - Treasurer

RGS Realty, LLC - Treasurer

Rice Community Solar Two LLC - Vice President

Rising Star Solar Holdings, LLC - Vice President

Rising Star Solar, LLC - Vice President

River Bend Solar, LLC - Vice President

River Road Interests LLC - Vice President

Riverline Energy Center, LLC - Vice President

Roadrunner Solar Portfolio Holdings, LLC - Vice President

Roadrunner Solar Portfolio, LLC - Vice President

Rock County Energy, LLC - Vice President

Rocksdrift Energy Center, LLC - Vice President

Rodeo Wind Class A Holdings, LLC - Vice President

Rodeo Wind Funding, LLC - Vice President

Rodeo Wind Holdings, LLC - Vice President

Rodeo Wind, LLC - Vice President

Rosales Solar Funding, LLC - Vice President

Rosales Solar Holdings, LLC - Vice President

Rosales Solar Partners. LLC - Vice President

Rose Wind Class A Holdings, LLC - Vice President

Rose Wind Funding, LLC - Vice President

Rose Wind Holdings, LLC - Vice President

Rose Wind, LLC - Vice President

Rosmar Class A Funding, LLC - Vice President

Rosmar Class A Holdings, LLC - Vice President

Rosmar Class B Funding, LLC - Vice President

Rosmar Class B Holdings, LLC - Vice President

Rosmar Holdings, LLC - Vice President

Rosmar Portfolio, LLC - Vice President

Roswell Solar Holdings, LLC - Vice President

Roswell Solar, LLC - Vice President

Roundhouse Renewable Energy, LLC - Vice President

Roundhouse Renewables Holdings, LLC - Vice President

Route 66 Solar Energy Center, LLC - Vice President

Route 66 Solar Holdings, LLC - Vice President

Rush Springs Energy Storage, LLC - Vice President

Rush Springs Wind Energy, LLC - Vice President

Rush Springs Wind Expansion, LLC - Vice President

Florida Power & Light Company For the Year Ended December 31, 2020

S4 Funding Holdings, LLC - Vice President S4 Funding, LLC - Vice President Saint Solar II. LLC - Vice President Saint Solar, LLC - Vice President San Jacinto Solar 14.5, LLC - Vice President San Jacinto Solar 5.5. LLC - Vice President Sand Hill Energy Center, LLC - Vice President Sandy Solar, LLC - Vice President Sanford Airport Solar, LLC - Vice President SCal Acquisition LLC - Vice President Schueler Community Solar LLC - Vice President Schwinghamer Community Solar LLC - Vice President SCP 2 LLC - Vice President SCP 23 LLC - Vice President SCP 24 LLC - Vice President SCP 26 LLC - Vice President SCP 27 LLC - Vice President SCP 28 LLC - Vice President SCP 29 LLC - Vice President SCP 3 LLC - Vice President SCP 30 LLC - Vice President SCP 31 LLC - Vice President SCP 35 LLC - Vice President SCP 4 LLC - Vice President SCP 5 LLC - Vice President SCP 7 LLC - Vice President Searcy Solar, LLC - Vice President Sebree Solar, LLC - Vice President SEC Amherst Solar One, LLC - Vice President SEC ESSD Solar One, LLC - Vice President SEC HSD Solar One, LLC - Vice President SEC MC Solar One, LLC - Vice President SEC PASD Solar One, LLC - Vice President SEC SUSD Solar One, LLC - Vice President Seiling Wind Holdings, LLC - Vice President Seiling Wind II, LLC - Vice President Seiling Wind Interconnection Services, LLC - Vice President Seiling Wind Investments, LLC - Vice President Seiling Wind Portfolio, LLC - Vice President Seiling Wind, LLC - Vice President Shafter Solar Holdings, LLC - Vice President Shafter Solar SellCo, LLC - Vice President Shafter Solar, LLC - Vice President Shamrock Wind, LLC - Vice President Shaw Creek Funding, LLC - Vice President Shaw Creek Investments, LLC - Vice President Shaw Creek Solar Holdings, LLC - Vice President Shaw Creek Solar, LLC - Vice President Sheldon Solar, LLC - Vice President Shellman Solar, LLC - Vice President Sholes Wind Class A Holdings, LLC - Vice President Sholes Wind Funding, LLC - Vice President Sholes Wind Holdings, LLC - Vice President

Sholes Wind Portfolio, LLC - Vice President

Sholes Wind, LLC - Vice President

Florida Power & Light Company For the Year Ended December 31, 2020

Sidney Solar, LLC - Vice President

Siems Community Solar LLC - Vice President

Sierra Solar Funding, LLC - Vice President

Sierra Solar Holdings, LLC - Vice President

Sighten, Inc. - Vice President

Silver Maple Wind, LLC - Vice President

Silver State Solar Power South, LLC - Vice President

Silver State South Solar, LLC - Vice President

Silverline Energy Center, LLC - Vice President

SIP Management, LLC - Treasurer

SIP SellCo, LLC - Vice President

Sirius Solar, LLC - Vice President

Skeleton Creek Energy Center, LLC - Vice President

Skeleton Creek Wind, LLC - Vice President

Sky River LLC - Vice President

Sky River Wind, LLC - Vice President

Skylight Solar, LLC - Vice President

Smart Energy Capital, LLC - Vice President

Solar Holdings Portfolio 12, LLC - Vice President

Solar Holdings SellCo, LLC - Vice President

Solar Round Pond, LLC - Vice President

Solar Star Palo Alto I, LLC - Vice President

Soldier Creek Wind, LLC - Vice President

Sonoran Solar Energy, LLC - Vice President

Sooner Wind, LLC - Vice President

South Lake Solar, LLC - Vice President

South Texas Gen-Tie, LLC - Vice President

South Texas Midstream Holdings, LLC - Vice President

South Texas Midstream, LLC - Vice President

South Texas Wind Holdings, LLC - Vice President

Southern Grove Solar, LLC - Vice President

Southland Solar, LLC - Vice President

Southwest Atlanta Energy Storage, LLC - Vice President

Southwest Solar Holdings, LLC - Vice President

Southwest Wind Class A Holdings, LLC - Vice President

Southwest Wind Funding, LLC - Vice President

Southwest Wind, LLC - Vice President

Spade Run, LLC - Vice President

Spencer Solar Farm, LLC - Vice President

Sponsor Holdings, LLC - Vice President

Square Lake Holdings, Inc. - Vice President

SSSS Holdings, LLC - Vice President

St. Landry Solar, LLC - Vice President

STAG Mendota Community Solar LLC - Vice President

STAG St. Paul Community Solar LLC - Vice President

Stagecoach-Cassatt Solar, LLC - Vice President

Stallion Solar, LLC - Vice President

Stanton Clean Energy, LLC - Vice President

Stark Wind, LLC - Vice President

Stateline Solar, LLC - Vice President

Steel River Solar, LLC - Vice President

Steele Flats Wind Project, LLC - Vice President

Sterling Wind Class A Holdings, LLC - Vice President

Sterling Wind Funding, LLC - Vice President

Sterling Wind Holdings, LLC - Vice President

Florida Power & Light Company For the Year Ended December 31, 2020

Sterling Wind, LLC - Vice President

Storey Bend Solar, LLC - Vice President

Storey Energy Center, LLC - Vice President

Story County Wind, LLC - Vice President

Story Wind, LLC - Vice President and Assistant Treasurer

Sturbridge Road Solar Farm, LLC - Vice President

Stuttgart Solar Holdings, LLC - Vice President

Stuttgart Solar, LLC - Vice President

Sugar Creek Solar, LLC - Vice President

Sullivan Street Investments, Inc. - Vice President

Sumter County Solar, LLC - Vice President

Sustainable Water Consultants, LLC - Vice President

Sustainable Water Holdings LLC - Vice President

Swaggart Energy Transmission, LLC - Vice President

Swamp Fox Solar I, LLC - Vice President

Sweetgrass Solar, LLC - Vice President

Swift Wind LP, ULC - Vice President

Sycamore Solar, LLC - Vice President

Sylvie Wind Energy, LLC - Vice President

Talladega Solar, LLC - Vice President

Taylor Creek Solar, LLC - Vice President

TES Cove Solar 23 LLC - Vice President

TES Sports Solar 23 LLC - Vice President

TET Holdings, LLC - Vice President

Texas WaterHub, LLC - Vice President

Thaleia, LLC - Vice President & Treasurer

Thames Solar LP, ULC - Vice President

Three Waters Wind Farm Holdings, LLC - Vice President

Three Waters Wind Farm, LLC - Vice President

Thunder Wolf Energy Center, LLC - Vice President

Tilton Heights Energy Center, LLC - Vice President

Timberwolf Wind, LLC - Vice President

Titan Solar, LLC - Vice President

Topaz Wind Class A Holdings, LLC - Vice President

Topaz Wind Funding, LLC - Vice President

Topaz Wind Holdings, LLC - Vice President

Topaz Wind, LLC - Vice President

Torrecillas Interconnection, LLC - Vice President

Torrecillas Wind Energy, LLC - Vice President

Torrington Solar One, LLC - Vice President

Toyan Enterprises, LLC - Vice President & Treasurer

Trailblazer Wind Class A Holdings, LLC - Vice President

Trailblazer Wind Funding, LLC - Vice President

Trailblazer Wind Holdings, LLC - Vice President

Trailblazer Wind, LLC - Vice President

Trans Bay Cable LLC - Vice President

Trans Bay Funding II LLC - Vice President

Transmission Services Holdings LLC - Vice President

Trelina Solar Energy Center, LLC - Vice President

Trout Lake I Solar LP, ULC - Vice President

Trout Lake II Solar LP, ULC - Vice President

Trout Lake III Solar LP, ULC - Vice President

Tsuga Pine Wind Holdings, LLC - Vice President

Tsuga Pine Wind, LLC - Vice President

Tuscola Wind II, LLC - Vice President

Florida Power & Light Company For the Year Ended December 31, 2020

Tuscola Wind III, LLC - Vice President

Two Creeks Solar Holdings, LLC - Vice President

Two Creeks Solar, LLC - Vice President

Umatilla Depot Solar, LLC - Vice President

UniEnergy Properties II, LLC - Vice President

United HomeVu Holdings, LLC - Treasurer

United HomeVu Illinois, LLC - Treasurer

United HomeVu Kansas, LLC - Treasurer

United HomeVu Marvland, LLC - Treasurer

United HomeVu Michigan, LLC - Treasurer

United HomeVu Mississippi, LLC - Treasurer

United HomeVu Ohio, LLC - Treasurer

United HomeVu Pennsylvania, LLC - Treasurer

United HomeVu Tennessee, LLC - Treasurer

United HomeVu Texas, LLC - Treasurer

USG Energy Gas Producer Holdings, LLC - Vice President

USG Properties Mississippian Lime I, LLC - Vice President

Usource, Inc. - Director; Vice President

Usource, L.L.C. - Vice President

Valencia Energy Storage, LLC - Vice President

Valley Farms Solar, LLC - Vice President

Van Epps Solar, LLC - Vice President

Vaquero Wind Class A Holdings, LLC - Vice President

Vaquero Wind Funding, LLC - Vice President

Vaquero Wind Holdings, LLC - Vice President

Vaguero Wind, LLC - Vice President

Vasco Winds, LLC - Vice President

Victory Renewables, LLC - Vice President

Virginia WaterHub, LLC - Vice President

W Portsmouth St Solar I, LLC - Vice President

Wadley Solar, LLC - Vice President

Walleye Wind, LLC - Vice President

Wallingford Renewable Energy LLC - Vice President

Washington County Solar, LLC - Vice President

Washington Republic Wind, LLC - Vice President

Watertown Solar One, LLC - Vice President

Watkins Glen Solar Energy Center, LLC - Vice President

Watkins Glen Wind, LLC - Vice President

Waymart Wind II, LLC - Vice President

Weatherford Wind, LLC - Vice President

Wessington Springs Wind, LLC - Vice President

Wessington Wind Energy Center, LLC - Vice President

West Branch Wind Project, LLC - Vice President

West Deptford Distributed Solar, LLC - Vice President

West Fork Wind, LLC - Vice President

West Gardner Solar, LLC - Vice President

West Hills Wind, LLC - Vice President

West Memphis Solar, LLC - Vice President

Western Wind Holdings, LLC - Vice President

Westside Solar, LLC - Vice President

Wheatbelt Wind, LLC - Vice President

Wheatridge East Wind, LLC - Vice President

Wheatridge Interconnection, LLC - Vice President

Wheatridge Solar Energy Center, LLC - Vice President

Wheatridge Wind Energy, LLC - Vice President

Florida Power & Light Company For the Year Ended December 31, 2020

Wheatridge Wind Holdings, LLC - Vice President

Wheatridge Wind II, LLC - Vice President

Whiptail Wind, LLC - Vice President

White Butte Wind Project, LLC - Vice President

White Mesa Holdings, LLC - Vice President

White Mesa Wind, LLC - Vice President

White Oak B Company, LLC - Vice President; Assistant Treasurer

White Oak Energy Backleverage Holding, LLC - Vice President; Assistant Treasurer

White Oak Energy Funding Holding, LLC - Vice President and Assistant Treasurer

White Oak Energy Funding, LLC - Vice President

White Oak Solar, LLC - Vice President

White Pine Solar, LLC - Vice President

White Rose Blanket, LLC - Vice President

Whitehurst Solar, LLC - Vice President

Whitney Point Solar, LLC - Vice President

Wild Plains Wind Project, LLC - Vice President

Wild Prairie Wind Holdings, LLC - Vice President

Wild Prairie Wind, LLC - Vice President

Wildcat Ranch Wind Project, LLC - Vice President

Wildflower Wind Class A Holdings, LLC - Vice President

Wildflower Wind Funding, LLC - Vice President

Wildflower Wind Holdings, LLC - Vice President

Wildflower Wind Portfolio, LLC - Vice President

Wildflower Wind, LLC - Vice President

Wildwood Solar, LLC - Vice President

Willow Creek Wind Project, LLC - Vice President

Wilmot Energy Center, LLC - Vice President

Wilsonville Solar, LLC - Vice President

Wilton Wind Energy I, LLC - Vice President

Wilton Wind Energy II, LLC - Vice President

Wilton Wind II, LLC - Vice President

Wilton Wind IV, LLC - Vice President

Winchendon Energy Center, LLC - Vice President

WindCo LLC - Vice President

Windpower Partners 1993, LLC - Vice President

Winslow Solar, LLC - Vice President

Wisteria Solar, LLC - Vice President

Wolf Creek Wind Energy, LLC - Vice President

Wolf Ridge Wind Energy, LLC - Vice President

Wolf Ridge Wind, LLC - Vice President

Wooden Horse, LLC - Vice President

Woods Wind Class A Holdings, LLC - Vice President

Woods Wind Funding, LLC - Vice President

Woods Wind Holdings, LLC - Vice President

Woods Wind, LLC - Vice President

Woodward Mountain Wind, LLC - Vice President

Wyman Cape Holdings, LLC - Vice President

Yellow House Solar, LLC - Vice President

Yellow Pine Energy Center I, LLC - Vice President

Yellow Pine Energy Center II, LLC - Vice President

Yellow Pine Energy Center III, LLC - Vice President

Yellow Pine Solar, LLC - Vice President

York Energy Center, LLC - Vice President

Youland Solar Barrel, LLC - Vice President

Zapata Wind Energy, LLC - Vice President

Florida Power & Light Company For the Year Ended December 31, 2020

Zephyrus Wind LP, ULC - Vice President

Zion Solar, LLC - Vice President

ZNE Energy Storage, LLC - Vice President

Florida Council on Economic Education - Director (501 S. Dakota Avenue, Suite 1, Tampa, FL 33606)

University of Florida Advisory Board, Florida MBA Programs - Board Member (P.O. Box 117152, Gainesville, FL 32611)

Seeley, W. Scott - Vice President, Compliance & Corporate Secretary

237 State Route 96 Site 1, LLC - Assistant Secretary

237 State Route 96 Site 2, LLC - Assistant Secretary

4263766 Canada Inc. - Secretary

45 North Solar, LLC - Assistant Secretary

700 Universal, S. de R.L. de C.V. - Secretary

700 Universe II, LLC – Member, Board of Managers; Vice President & Corporate Secretary

700 Universe, LLC - Secretary

Adelanto CA I, LLC - Vice President & Secretary

Adelanto CA II, LLC - Vice President & Secretary

Adelanto Solar Funding, LLC - Assistant Secretary

Adelanto Solar Holdings, LLC - Assistant Secretary

Adelanto Solar II, LLC - Assistant Secretary

Adelanto Solar, LLC - Assistant Secretary

Alandco I, Inc. - President; Director; Secretary

Alandco Inc. - President; Director; Secretary

Alandco/Cascade, Inc. - President and Secretary; Director;

ALDH Realty Holdings, LLC - Assistant Secretary

Altamont Power LLC - Assistant Secretary

Alton Leigh Investments, LLC - Assistant Secretary

Amite Solar, LLC - Assistant Secretary

Antelope Gap Wind, LLC - Assistant Secretary

Apple Tree Knot, LLC - Assistant Secretary

Appleseed Solar, LLC - Assistant Secretary

Aquei Development WRF FM Drive LLC - Assistant Secretary

Aquei Operating Company LLC - Assistant Secretary

Aquei Technologies LLC - Assistant Secretary

Aquilo Holdings LP, ULC - Secretary

Aquilo LP, ULC - Secretary

Aries Solar Holding, LLC - Assistant Secretary

Arlington Energy Center I, LLC - Assistant Secretary

Arlington Energy Center II, LLC - Assistant Secretary

Arlington Energy Center III, LLC - Assistant Secretary

Arlington Solar, LLC - Assistant Secretary

Armadillo Flats Wind Project, LLC - Assistant Secretary

Ashtabula Wind I, LLC - Assistant Secretary

Ashtabula Wind II, LLC - Assistant Secretary

Ashtabula Wind III, LLC - Assistant Secretary

Ashtabula Wind IV, LLC - Assistant Secretary

Ashtabula Wind, LLC - Assistant Secretary

Avocet Solar, LLC - Assistant Secretary

BAC Investment Corp. - Assistant Secretary

Baldwin Wind Energy, LLC - Assistant Secretary

Baldwin Wind Holdings, LLC - Assistant Secretary

Baldwin Wind, LLC - Assistant Secretary

Barrett Repowering, LLC - Assistant Secretary

Florida Power & Light Company For the Year Ended December 31, 2020

Battersea Solar LP, ULC - Secretary

Battery Testing and Modeling, LLC - Assistant Secretary

Bauer Community Solar LLC - Assistant Secretary

Baxley Solar, LLC - Assistant Secretary

Bayhawk Wind Funding, LLC - Assistant Secretary

Bayhawk Wind Holdings, LLC - Assistant Secretary

Bayhawk Wind Portfolio, LLC - Vice President & Secretary

Bayhawk Wind SellCo, LLC - Assistant Secretary

Bayhawk Wind, LLC - Assistant Secretary

Beargrass Wind Class A Holdings, LLC - Assistant Secretary

Beargrass Wind Holdings, LLC - Assistant Secretary

Beargrass Wind, LLC - Assistant Secretary

Beech Hill Solar, LLC - Assistant Secretary

Beechwood Split, LLC - Assistant Secretary

Bell Ridge Solar, LLC - Assistant Secretary

Bellefonte Solar, LLC - Assistant Secretary

Bellflower-Lenoir Solar, LLC - Assistant Secretary

Beltran Solar, LLC - Assistant Secretary

Belvoir Ranch Wind, LLC - Assistant Secretary

Big Blue Nebraska Wind, LLC - Assistant Secretary

Big Cypress Solar, LLC - Assistant Secretary

Bison Wind Holdings, LLC - Assistant Secretary

Bison Wind Investments, LLC - Assistant Secretary

Bison Wind Portfolio, LLC - Assistant Secretary

Bison Wind, LLC - Assistant Secretary

Black Hill Point Energy Center, LLC - Assistant Secretary

Black Water Tea, LLC - Assistant Secretary

Blackburn Solar, LLC - Assistant Secretary

Blackwell Wind, LLC - Assistant Secretary

Blandford Sun, LLC - Assistant Secretary

Blue Granite Development, LLC - Assistant Secretary

Blue Heron Land Associates, LLC - Assistant Secretary

Blue Indigo Solar, LLC - Assistant Secretary

Blue Iris Wind Holdings, LLC - Assistant Secretary

Blue Iris Wind Portfolio, LLC - Vice President & Secretary

Blue Iris Wind, LLC - Assistant Secretary

Blue Ridge Solar, LLC - Assistant Secretary

Blue Summit I Wind, LLC - Assistant Secretary

Blue Summit II Wind, LLC - Assistant Secretary

Blue Summit III Wind, LLC - Assistant Secretary

Blue Summit Interconnection, LLC - Assistant Secretary

Blue Summit Storage, LLC - Assistant Secretary

Blue Summit Wind III Funding, LLC - Assistant Secretary

Blue Summit Wind, LLC - Assistant Secretary

Blue Wind Holdings, LLC - Assistant Secretary

Bluebell Solar Class A Holdings II, LLC - Assistant Secretary

Bluebell Solar Funding II, LLC - Assistant Secretary

Bluebell Solar Holdings II, LLC - Assistant Secretary

Bluebell Solar II, LLC - Assistant Secretary

Bluebell Solar, LLC - Assistant Secretary

Bluestar Solar, LLC - Assistant Secretary

Blythe Energy Storage 110, LLC - Assistant Secretary

Blythe Energy Storage II, LLC - Assistant Secretary

Blythe Energy Storage III, LLC - Assistant Secretary

Blythe Portfolio II, LLC - Vice President & Secretary

Florida Power & Light Company For the Year Ended December 31, 2020

Blythe Portfolio, LLC - Vice President & Secretary Blythe Solar 110, LLC - Assistant Secretary Blythe Solar Funding II. LLC - Assistant Secretary Blythe Solar Funding, LLC - Assistant Secretary Blythe Solar Holdings II, LLC - Assistant Secretary Blythe Solar Holdings III-IV, LLC - Assistant Secretary Blythe Solar Holdings, LLC - Assistant Secretary Blythe Solar II, LLC - Assistant Secretary Blythe Solar III, LLC - Assistant Secretary Blythe Solar IV, LLC - Assistant Secretary Boggy Branch Solar, LLC - Assistant Secretary Bonita Wind, LLC - Assistant Secretary Borderlands Wind Holdings, LLC - Assistant Secretary Borderlands Wind, LLC - Assistant Secretary Bornish Wind BC Holdings, ULC - Secretary Bornish Wind Funding GP, LLC - Assistant Secretary Bornish Wind GP, LLC - Assistant Secretary Boulevard Associates, LLC - Assistant Secretary Boulevard Gas Associates, LLC - Assistant Secretary Brady Interconnection, LLC - Assistant Secretary Brady Wind II, LLC - Assistant Secretary Brady Wind, LLC - Assistant Secretary Breckinridge Wind Class A Holdings, LLC - Assistant Secretary Breckinridge Wind Funding, LLC - Assistant Secretary Breckinridge Wind Holdings, LLC - Assistant Secretary Breckinridge Wind Project, LLC - Assistant Secretary Brickyard Solar, LLC - Assistant Secretary Bright Wind Class A Holdings, LLC - Assistant Secretary Bright Wind Funding, LLC - Assistant Secretary Bright Wind Holdings, LLC - Assistant Secretary Bright Wind Portfolio, LLC - Assistant Secretary Bright Wind, LLC - Assistant Secretary Bristol Solar One, LLC - Assistant Secretary Brokaw Solar, LLC - Assistant Secretary Bronco Plains Wind, LLC - Assistant Secretary Brookview Solar I, LLC - Assistant Secretary BSGA Gas Producing, LLC - Assistant Secretary BTAC Holdingz, LLC - Assistant Secretary Buena Vista Energy Center II, LLC - Assistant Secretary Buena Vista Energy Center, LLC - Assistant Secretary Buffalo Jump Wind, LLC - Assistant Secretary Buffalo Ridge Wind Energy, LLC - Assistant Secretary Buffalo Ridge Wind, LLC - Assistant Secretary Buffalo Trail Solar LP, ULC - Secretary Burton Hill Solar, LLC - Assistant Secretary Butler Ridge Wind Energy Center, LLC - Assistant Secretary CA BTM Energy Storage, LLC - Assistant Secretary CA Energy Storage Holdings, LLC - Assistant Secretary Cabo Solar Farm, LLC - Assistant Secretary Caddeaux Gathering, LLC - Secretary CalCity Solar I LLC - Assistant Secretary Caldwell Solar 1, LLC - Assistant Secretary Callahan Wind Divide, LLC - Assistant Secretary Callahan Wind, LLC - Assistant Secretary

Cap Ridge Interconnection, LLC - Assistant Secretary

Florida Power & Light Company For the Year Ended December 31, 2020

Cap Ridge Wind I, LLC - Assistant Secretary Cap Ridge Wind II, LLC - Assistant Secretary

Cap Ridge Wind III. LLC - Assistant Secretary Cap Ridge Wind IV, LLC - Assistant Secretary Capricorn Bell Interconnection, LLC - Assistant Secretary Capricorn Ridge Power Seller, LLC - Assistant Secretary Capricorn Ridge Wind Holdings, LLC - Assistant Secretary Capricorn Ridge Wind II, LLC - Assistant Secretary Capricorn Ridge Wind, LLC - Assistant Secretary Cardinal Solar, LLC - Assistant Secretary Carousel Wind Farm, LLC - Assistant Secretary Carousel Wind Holdings, LLC - Assistant Secretary Carousel Wind II, LLC - Assistant Secretary Carpenter Creek Wind, LLC - Assistant Secretary Casa Mesa Wind Investments, LLC - Assistant Secretary Casa Mesa Wind, LLC - Assistant Secretary Catamount Wind LLC - Assistant Secretary Cattle Ridge Wind Farm, LLC - Assistant Secretary Cattle Ridge Wind Holdings, LLC - Assistant Secretary Cattle Run, LLC - Assistant Secretary Cavalry Energy Center Holdings, LLC - Assistant Secretary Cavalry Energy Center, LLC - Assistant Secretary CCUA Solar LLC - Assistant Secretary Cedar Bay Cogeneration, LLC - Secretary Cedar Bay Holdings, LLC - Secretary Cedar Bluff Wind, LLC - Assistant Secretary Cedar II Power, LLC - Secretary Cedar River Transmission, LLC - Assistant Secretary Cedar Springs Transmission LLC - Assistant Secretary Cedar Springs Wind Holdings, LLC - Assistant Secretary Cedar Springs Wind III, LLC - Assistant Secretary Cedar Springs Wind IV, LLC - Assistant Secretary Cedar Springs Wind, LLC - Assistant Secretary Centennial Wind Funding, LLC - Assistant Secretary Centennial Wind Holdings, LLC - Assistant Secretary Centennial Wind, LLC - Assistant Secretary Central States Wind Holdings, LLC - Assistant Secretary Central States Wind, LLC - Assistant Secretary Cerro Gordo Wind, LLC - Assistant Secretary Chariot Solar, LLC - Assistant Secretary Charlie Creek Wind Farm LLC - Assistant Secretary Chaves County Solar Holdings, LLC - Assistant Secretary Chaves County Solar II Holdings, LLC - Assistant Secretary Chaves County Solar II, LLC - Assistant Secretary Chaves County Solar, LLC - Assistant Secretary Cherry Ridge Solar, LLC - Assistant Secretary Cherrywood Solar I, LLC - Assistant Secretary Cherrywood Solar II. LLC - Assistant Secretary Chesapeake Solar Project, LLC - Assistant Secretary Cheyenne Wind Holdings, LLC - Assistant Secretary Cheyenne Wind, LLC - Assistant Secretary Chickadee Energy Center, LLC - Assistant Secretary Chicot Solar Holdings, LLC - Assistant Secretary Chicot Solar, LLC - Assistant Secretary Chinook Solar, LLC - Assistant Secretary

Florida Power & Light Company For the Year Ended December 31, 2020

Chugwater Wind, LLC - Assistant Secretary Cimarron Wind Energy Holdings II, LLC - Assistant Secretary Cimarron Wind Energy Holdings, LLC - Assistant Secretary Cimarron Wind Energy, LLC - Assistant Secretary Clarabelle I Solar LP, ULC - Secretary Clarabelle II Solar LP, ULC - Secretary Clarabelle III Solar LP, ULC - Secretary Clearwater Energy Resources LLC - Assistant Secretary Clearwater Wind Holdings, LLC - Assistant Secretary Clover Creek Holdings, LLC - Assistant Secretary Coldwater Creek Wind Energy, LLC - Assistant Secretary Colwich Solar, LLC - Assistant Secretary Common Unit Holdings, LLC - Assistant Secretary Constitution Solar, LLC - Assistant Secretary Contra Costa Capital, LLC - Assistant Secretary Cool Springs Solar, LLC - Assistant Secretary Coolidge Solar I, LLC - Assistant Secretary Corby Energy Storage, LLC - Assistant Secretary Cordukes Solar LP, ULC - Secretary Core Solar SPV VII, LLC - Assistant Secretary Core Solar SPV XIX, LLC - Assistant Secretary Cortland Energy Center, LLC - Assistant Secretary Costigan Wind LP, ULC - Secretary Cottonwood Wind Project Holdings, LLC - Assistant Secretary Cottonwood Wind Project, LLC - Assistant Secretary County Line Solar, LLC - Assistant Secretary CP II CAD Holdings LP GP, LLC - Assistant Secretary CP II Funding GP, LLC - Assistant Secretary CP II Holdings LP, ULC - Secretary Crow Creek Solar, LLC - Assistant Secretary Crowder Wind, LLC - Assistant Secretary Crowned Ridge Interconnection, LLC - Assistant Secretary Crowned Ridge Wind II, LLC - Assistant Secretary Crowned Ridge Wind, LLC - Assistant Secretary Crystal Lake Wind Energy I, LLC - Assistant Secretary Crystal Lake Wind Energy II, LLC - Assistant Secretary Crystal Lake Wind II, LLC - Assistant Secretary Crystal Lake Wind III, LLC - Assistant Secretary Crystal Lake Wind, LLC - Assistant Secretary Cypress Solar Energy, LLC - Assistant Secretary Dallas County Solar, LLC - Assistant Secretary Data Center Investments, LLC - Assistant Secretary Data Center Logistics, LLC - Vice President & Secretary Davenport Solar, LLC - Assistant Secretary Dawn Land Solar, LLC - Assistant Secretary Day County Wind I, LLC - Assistant Secretary Day County Wind II, LLC - Assistant Secretary Day County Wind, LLC - Assistant Secretary Decatur Solar Energy Center, LLC - Assistant Secretary Declaration Energy Center, LLC - Assistant Secretary Delaware Mountain Wind Farm, LLC - Assistant Secretary Desert Peak Energy Center, LLC - Assistant Secretary

Desert Peak Energy Storage I, LLC - Assistant Secretary Desert Peak Energy Storage II, LLC - Assistant Secretary Desert Peak Energy Storage III, LLC - Assistant Secretary

Florida Power & Light Company For the Year Ended December 31, 2020

```
Desert Sunlight 250, LLC - Assistant Secretary
Desert Sunlight 300, LLC - Assistant Secretary
Desert Sunlight Holdings, LLC - Assistant Secretary
DG 1 Acquisition Co., LLC - Assistant Secretary
DG 1, LLC - Assistant Secretary
DG Amaze New Jersey, LLC - Assistant Secretary
DG Amaze, LLC - Assistant Secretary
DG AMP Solar, LLC - Assistant Secretary
DG Blooming Grove Solar, LLC - Assistant Secretary
DG Build Transfer Holdings, LLC - Assistant Secretary
DG California Solar, LLC - Assistant Secretary
DG Camden, LLC - Assistant Secretary
DG Central 1, LLC - Assistant Secretary
DG Central NJ Solar, LLC - Assistant Secretary
DG Cherry Hill, LLC - Assistant Secretary
DG Clean Energy Solutions, LLC - Assistant Secretary
DG Colorado Solar, LLC - Assistant Secretary
DG Connecticut Solar II, LLC - Assistant Secretary
DG Development & Acquisition, LLC - Assistant Secretary
DG Edison New Jersey, LLC - Assistant Secretary
DG Florham Park Solar, LLC - Assistant Secretary
DG Fuel Cell, LLC - Assistant Secretary
DG GSA Solar, LLC - Assistant Secretary
DG H2CA, LLC - Assistant Secretary
DG Harvest Solar, LLC - Assistant Secretary
DG Hydrogen, LLC - Assistant Secretary
DG Illinois Solar, LLC - Assistant Secretary
DG LF Portfolio 2020, LLC - Assistant Secretary
DG LF Solar, LLC - Assistant Secretary
DG Linden New Jersey, LLC - Assistant Secretary
DG Linear West I, LLC - Assistant Secretary
DG MAC 1, LLC - Assistant Secretary
DG Maine CS, LLC - Assistant Secretary
DG Massachusetts CS, LLC - Assistant Secretary
DG Meridian Solar, LLC - Assistant Secretary
DG Minnesota CS II, LLC - Assistant Secretary
DG Minnesota CSG 1, LLC - Assistant Secretary
DG Minnesota CSG, LLC - Assistant Secretary
DG Nebraska Energy Storage, LLC - Assistant Secretary
DG New Jersey CS, LLC - Assistant Secretary
DG New Jersey K Int Rooftop CS, LLC - Assistant Secretary
DG New Jersey MSP CS, LLC - Assistant Secretary
DG New Jersey Solar II, LLC - Assistant Secretary
DG New Jersey Solar, LLC - Assistant Secretary
DG New Jersey THP Rooftop CS, LLC - Assistant Secretary
DG New Mexico CS, LLC - Assistant Secretary
DG New York CS II, LLC - Assistant Secretary
DG New York CS III. LLC - Assistant Secretary
DG New York CS IV, LLC - Assistant Secretary
DG New York CS V, LLC - Assistant Secretary
DG New York CS, LLC - Assistant Secretary
DG New York Energy Storage, LLC - Assistant Secretary
DG New York Solar, LLC - Assistant Secretary
DG NF Central 1, LLC - Assistant Secretary
```

DG NF MAC 1, LLC - Assistant Secretary

Florida Power & Light Company For the Year Ended December 31, 2020

```
DG NF Northeast 1, LLC - Assistant Secretary
DG NF West 1, LLC - Assistant Secretary
DG Northeast 1. LLC - Assistant Secretary
DG Northeast 2020 Holdings, LLC - Assistant Secretary
DG Northeast Solar II, LLC - Assistant Secretary
DG Northeast Solar III, LLC - Assistant Secretary
DG Northeast Solar, LLC - Assistant Secretary
DG Oregon CS I, LLC - Assistant Secretary
DG PCNJ, LLC - Assistant Secretary
DG Portfolio 2019 Holdings, LLC - Assistant Secretary
DG Portfolio 2019, LLC - Assistant Secretary
DG Portfolio Acquisition, LLC - Assistant Secretary
DG Project Construction Co., LLC - Assistant Secretary
DG Rhode Island Solar, LLC - Assistant Secretary
DG Rodeo Solar, LLC - Assistant Secretary
DG South Carolina Solar, LLC - Assistant Secretary
DG Southwest Solar Portfolio 2019, LLC - Assistant Secretary
DG Spartan Solar, LLC - Assistant Secretary
DG SUNY Solar 1, LLC - Assistant Secretary
DG VEMV, LLC - Assistant Secretary
DG Vermont Solar, LLC - Assistant Secretary
DG Virginia CS, LLC - Assistant Secretary
DG Waipio, LLC - Assistant Secretary
DG Walnut Creek, LLC - Assistant Secretary
DG West 1, LLC - Assistant Secretary
DG West Valley Holdings, LLC - Assistant Secretary
DG Willowbrook, LLC - Assistant Secretary
DG Woodbury Solar, LLC - Assistant Secretary
Diamondback Solar, LLC - Assistant Secretary
Distributed Energy Storage Associates, LLC - Assistant Secretary
Dodge County Wind, LLC - Assistant Secretary
Dodge Flat Solar, LLC - Assistant Secretary
Dogwood Wind Funding II, LLC - Assistant Secretary
Dogwood Wind Holdings, LLC - Assistant Secretary
Dogwood Wind, LLC - Assistant Secretary
Dogwood-Newberry Solar, LLC - Assistant Secretary
Dooly Solar, LLC - Assistant Secretary
Dothan Solar, LLC - Assistant Secretary
Double Hook Realty, LLC - Assistant Secretary
Dougherty County Solar LLC - Assistant Secretary
Duane Arnold Solar, LLC - Assistant Secretary
Dunn Wind, LLC - Assistant Secretary
Dunns Bridge Energy Storage, LLC - Assistant Secretary
Dunns Bridge Holdings II, LLC - Assistant Secretary
Dunns Bridge Holdings, LLC - Assistant Secretary
Dunns Bridge Solar Center, LLC - Assistant Secretary
Dunns Bridge Solar LLC - Assistant Secretary
E. Goenner Community Solar LLC - Assistant Secretary
Eagle Crest Energy Acquisitions, LLC - Assistant Secretary
Eagle Crest Energy Company - Assistant Secretary
EarthEra, LLC - Assistant Secretary
East Durham Wind BC Holdings, ULC - Secretary
East Durham Wind Funding GP, LLC - Assistant Secretary
```

East Durham Wind GP, LLC - Assistant Secretary East Durham Wind GP, ULC - Assistant Secretary

Florida Power & Light Company For the Year Ended December 31, 2020

East Light Energy Center, LLC - Assistant Secretary East Point Energy Center, LLC - Assistant Secretary Edmondson Ranch Wind Holdings, LLC - Assistant Secretary EFH Merger Co., LLC - Secretary

Eight Point Wind, LLC - Assistant Secretary

elQ Mobility, Inc. - Assistant Secretary

Elk City II Wind Holdings, LLC - Assistant Secretary

Elk City II Wind, LLC - Assistant Secretary

Elk City Renewables II, LLC - Assistant Secretary

Elk City Wind Holdings III, LLC - Assistant Secretary

Elk City Wind Holdings, LLC - Assistant Secretary

Elk City Wind III, LLC - Assistant Secretary

Elk City Wind, LLC - Assistant Secretary

Ellwood Energy Center, LLC - Assistant Secretary

Elmira Energy Storage GP, LLC - Assistant Secretary

Elmira Energy Storage LP, ULC - Secretary

Elmsthorpe Wind LP, ULC - Secretary

Elora Solar, LLC - Assistant Secretary

EMB Investments, Inc. - Director; President and Secretary

Emmons-Logan Wind Class A Holdings, LLC - Assistant Secretary

Emmons-Logan Wind Funding, LLC - Assistant Secretary

Emmons-Logan Wind Holdings, LLC - Assistant Secretary

Emmons-Logan Wind II, LLC - Assistant Secretary

Emmons-Logan Wind Interconnection, LLC - Assistant Secretary

Emmons-Logan Wind Portfolio, LLC - Assistant Secretary

Emmons-Logan Wind, LLC - Assistant Secretary

Endeavor Wind I, LLC - Assistant Secretary

Endeavor Wind II, LLC - Assistant Secretary

Energy Storage Holdings, LLC - Assistant Secretary

Energy Storage Projects (Distributed), LLC - Assistant Secretary

Energy Storage Projects (Utility), LLC - Assistant Secretary

Energy Storage Systems Holdings, LLC - Assistant Secretary

Enfield Solar, LLC - Assistant Secretary

Ensign Wind, LLC - Assistant Secretary

ESI Altamont Acquisitions, Inc. - Assistant Secretary

ESI Bay Area GP, Inc. - Assistant Secretary

ESI Bay Area, Inc. - Assistant Secretary

ESI California Holdings, Inc. - Assistant Secretary

ESI Energy, LLC - Assistant Secretary

ESI Mojave LLC - Assistant Secretary

ESI Mojave, Inc. - Assistant Secretary

ESI Northeast Energy GP, Inc. - Assistant Secretary

ESI Northeast Energy GP, LLC - Assistant Secretary

ESI Northeast Energy LP, LLC - Assistant Secretary

ESI Northeast Fuel Management, Inc. - Assistant Secretary

ESI Tehachapi Acquisitions, Inc. - Assistant Secretary

ESI Tractebel Urban Renewal Corporation - Assistant Secretary

ESI Vansycle GP, Inc. - Assistant Secretary

ESI Vansycle LP, Inc. - Assistant Secretary

ESI West Texas Energy LP, LLC - Assistant Secretary

ESI West Texas Energy, Inc. - Assistant Secretary

EV Battery Storage, LLC - Assistant Secretary

Excelsior Energy Center, LLC - Assistant Secretary

Fairfield Solar II, LLC - Assistant Secretary

Fairfield Solar, LLC - Assistant Secretary

Florida Power & Light Company For the Year Ended December 31, 2020

Farmington Solar, LLC - Assistant Secretary Finchville Tpke LLC - Assistant Secretary Firewheel Holdings, LLC - Assistant Secretary

```
Firewheel Transmission, LLC - Assistant Secretary
Firewheel Wind Energy A1, LLC - Assistant Secretary
Firewheel Wind Energy, LLC - Assistant Secretary
First State Solar, LLC - Assistant Secretary
Fish Springs Ranch Solar, LLC - Assistant Secretary
Flat Fork Solar, LLC - Assistant Secretary
Florence Solar, LLC - Assistant Secretary
Florida Power & Light Company - Vice President, Compliance & Corporate Secretary
Florida Renewable Partners, LLC - Assistant Secretary
Florida Southeast Connection, LLC - Assistant Secretary
FN Investments, LLC - Secretary
Fort White PV1, LLC - Assistant Secretary
Fortuna GP, LLC - Assistant Secretary
FPL Energy American Wind Holdings, LLC - Assistant Secretary
FPL Energy American Wind, LLC - Assistant Secretary
FPL Energy Burleigh County Wind, LLC - Assistant Secretary
FPL Energy Cape, LLC - Assistant Secretary
FPL Energy Cowboy Wind, LLC - Assistant Secretary
FPL Energy Green Power Wind, LLC - Assistant Secretary
FPL Energy Hancock County Wind, LLC - Assistant Secretary
FPL Energy Horse Hollow Wind II, LLC - Assistant Secretary
FPL Energy Illinois Wind, LLC - Assistant Secretary
FPL Energy Mason LLC - Assistant Secretary
FPL Energy Mojave Operating Services, LLC - Assistant Secretary
FPL Energy Montezuma Wind, LLC - Assistant Secretary
FPL Energy Morwind, LLC - Assistant Secretary
FPL Energy Mower County, LLC - Assistant Secretary
FPL Energy National Wind Holdings, LLC - Assistant Secretary
FPL Energy National Wind Investments, LLC - Assistant Secretary
FPL Energy National Wind Portfolio, LLC - Assistant Secretary
FPL Energy National Wind, LLC - Assistant Secretary
FPL Energy New Mexico Holdings, LLC - Assistant Secretary
FPL Energy New Mexico Wind Financing, LLC - Assistant Secretary
FPL Energy New Mexico Wind Holdings II, LLC - Assistant Secretary
FPL Energy New Mexico Wind II, LLC - Assistant Secretary
FPL Energy New Mexico Wind, LLC - Assistant Secretary
FPL Energy New York, LLC - Assistant Secretary
FPL Energy North Dakota Wind II, LLC - Assistant Secretary
FPL Energy North Dakota Wind, LLC - Assistant Secretary
FPL Energy Oklahoma Wind Finance, LLC - Assistant Secretary
FPL Energy Oklahoma Wind, LLC - Assistant Secretary
FPL Energy Oliver Wind I, LLC - Assistant Secretary
FPL Energy Oliver Wind II, LLC - Assistant Secretary
FPL Energy Pecos Wind I, LLC - Assistant Secretary
FPL Energy Pecos Wind II, LLC - Assistant Secretary
FPL Energy Post Wind GP, LLC - Assistant Secretary
FPL Energy Post Wind LP, LLC - Assistant Secretary
FPL Energy SEGS III-VII GP, LLC - Assistant Secretary
FPL Energy SEGS III-VII LP, LLC - Assistant Secretary
FPL Energy Services, Inc. - Secretary
FPL Energy Solar Partners III-VII, LLC - Assistant Secretary
FPL Energy Sooner Wind, LLC - Assistant Secretary
```

Florida Power & Light Company For the Year Ended December 31, 2020

FPL Energy South Dakota Wind, LLC - Assistant Secretary

```
FPL Energy Spruce Point LLC - Assistant Secretary
FPL Energy Stateline Holdings, L.L.C. - Assistant Secretary
FPL Energy Stateline II Holdings, LLC - Assistant Secretary
FPL Energy Stateline II, Inc. - Assistant Secretary
FPL Energy Texas Keir, LLC - Assistant Secretary
FPL Energy Texas Wind Marketing, LLC - Assistant Secretary
FPL Energy Texas, LLC - Assistant Secretary
FPL Energy Tyler Texas LP, LLC - Assistant Secretary
FPL Energy Upton Wind I, LLC - Assistant Secretary
FPL Energy Upton Wind II, LLC - Assistant Secretary
FPL Energy Upton Wind III, LLC - Assistant Secretary
FPL Energy Upton Wind IV, LLC - Assistant Secretary
FPL Energy Vansycle L.L.C. - Assistant Secretary
FPL Energy VG Wind, LLC - Assistant Secretary
FPL Energy Wind Financing, LLC - Assistant Secretary
FPL Energy Wind Funding Holdings, LLC - Assistant Secretary
FPL Energy Wind Funding, LLC - Assistant Secretary
FPL Energy Wyman IV LLC - Assistant Secretary
FPL Energy Wyman LLC - Assistant Secretary
FPL Enersys, Inc. - Secretary
FPL Group International, Inc. - Assistant Secretary
FPL Historical Museum, Inc. - Secretary
FPL Investments, LLC - Assistant Secretary
FPL Readi-Power, LLC - Secretary
FPL Services, LLC - Secretary
FPL Smart Services, LLC - Secretary
FPLE Texas Wind I, LLC - Assistant Secretary
Frontier Utilities Intermediate Holding Company, LLC - Assistant Secretary
Frontier Utilities Northeast LLC - Assistant Secretary
Frontier Utilities, LLC - Assistant Secretary
FRP Columbia County Solar, LLC - Assistant Secretary
FRP Gadsden County Solar, LLC - Assistant Secretary
FRP Gilchrist County Solar, LLC - Assistant Secretary
FRP Tupelo Solar, LLC - Assistant Secretary
FSC Pipeline Holdings, LLC - Assistant Secretary
Fusion Solar, LLC - Assistant Secretary
Garden City Solar, LLC - Assistant Secretary
Garden Plain Solar, LLC - Assistant Secretary
Garden Wind, LLC - Assistant Secretary
Garnet Energy Center, LLC - Assistant Secretary
Gateway Energy Center Holdings, LLC - Assistant Secretary
Generation Repair and Service, LLC - Assistant Secretary
Genesis Purchaser Holdings, LLC - Assistant Secretary
Genesis Purchaser, LLC - Assistant Secretary
Genesis Solar Funding Holdings, LLC - Assistant Secretary
Genesis Solar Funding, LLC - Assistant Secretary
Genesis Solar Holdings, LLC - Assistant Secretary
Genesis Solar, LLC - Assistant Secretary
Georgia Longleaf Solar 1, LLC - Assistant Secretary
Gexa Energy California, LLC - Assistant Secretary
GEXA Energy GP, LLC - Assistant Secretary
Gexa Energy Solutions, LLC - Assistant Secretary
Ghost Pine Energy Storage LP, ULC - Secretary
Gila Holdings, LLC - Assistant Secretary
```

Florida Power & Light Company For the Year Ended December 31, 2020

Glass Hills Wind Project, LLC - Assistant Secretary Glenn St Mary Solar, LLC - Vice President & Secretary Glennville Solar, LLC - Assistant Secretary Glenridge Wind LP, ULC - Secretary Golden Hills Energy Storage, LLC - Assistant Secretary Golden Hills Interconnection, LLC - Assistant Secretary Golden Hills North Wind, LLC - Assistant Secretary Golden Hills Wind, LLC - Assistant Secretary Golden Plains Class A Holdings, LLC - Assistant Secretary Golden Plains Funding, LLC - Assistant Secretary Golden Plains, LLC - Assistant Secretary Golden Sage Solar, LLC - Assistant Secretary Golden West Power Partners II, LLC - Assistant Secretary Golden West Power Partners, LLC - Assistant Secretary Golden West Wind Holdings, LLC - Assistant Secretary Golden Winds Funding, LLC - Assistant Secretary Golden Winds Holdings, LLC - Assistant Secretary Golden Winds, LLC - Assistant Secretary Goldenrod Solar, LLC - Assistant Secretary Goleta Grove Energy Storage, LLC - Assistant Secretary Gopher Energy Storage, LLC - Assistant Secretary Goshen Wind BC Holdings, ULC - Secretary Goshen Wind Funding GP, LLC - Assistant Secretary Goshen Wind GP, LLC - Assistant Secretary GR Bage (DE), LLC - President; Assistant Secretary GR Bage (FL), Inc. - Director; President GR Woodford Properties, LLC - Secretary Graceville PV1, LLC - Vice President & Secretary Grant County Solar Holdings, LLC - Assistant Secretary Grant County Solar, LLC - Assistant Secretary Grant Park Wind Farm LLC - Assistant Secretary Grant Park Wind Holdings, LLC - Assistant Secretary Gray County Wind Energy, LLC - Assistant Secretary Gray County Wind, LLC - Assistant Secretary Gray Sky Investments, LLC - Assistant Secretary Grayhawk Wind Class A Holdings, LLC - Assistant Secretary Grayhawk Wind Holdings, LLC - Assistant Secretary Grayhawk Wind, LLC - Assistant Secretary Grazing Yak Solar, LLC - Assistant Secretary Great Plains Wind Class A Holdings, LLC - Assistant Secretary Great Plains Wind Funding, LLC - Assistant Secretary Great Plains Wind Holdings, LLC - Assistant Secretary Great Plains Wind Portfolio, LLC - Assistant Secretary Great Plains Wind, LLC - Assistant Secretary Great Prairie Wind, LLC - Assistant Secretary Green Light Wind Holdings, LLC - Assistant Secretary Green Mountain Storage, LLC - Assistant Secretary Green Power CA Holdings, LLC - Vice President & Secretary Green Racer Wind Holdings, LLC - Assistant Secretary Green Racer Wind, LLC - Assistant Secretary Green Ridge Power LLC - Assistant Secretary Green Ridge Services LLC - Assistant Secretary

Green River Solar, LLC - Assistant Secretary Greenbrier Solar, LLC - Assistant Secretary

Greensboro Solar Center, LLC - Assistant Secretary

Florida Power & Light Company For the Year Ended December 31, 2020

Greenwood Solar I, LLC - Assistant Secretary GSA Solar, LLC - Assistant Secretary Gulf Power Company - Corporate Secretary Gulf Power Economic Development Fund, Inc. - Director; Secretary Gulf Power Foundation, Inc. - Trustee; Secretary Hale Wind Energy II, LLC - Assistant Secretary Hale Wind Energy III, LLC - Assistant Secretary Hale Wind Energy, LLC - Assistant Secretary Hancock County Wind, LLC - Assistant Secretary Hardy Creek Wind, ULC - Assistant Secretary Harmony Florida Solar II, LLC - Assistant Secretary Harmony Florida Solar, LLC - Assistant Secretary Harper Lake Company VIII - Assistant Secretary Harquahala Flats Holdings, LLC - Assistant Secretary Harquahala Flats Solar, LLC - Assistant Secretary Hartland North Dakota Wind, LLC - Assistant Secretary Hartmann Community Solar LLC - Assistant Secretary Hatch Solar Energy Center I LLC - Assistant Secretary Hawkeye Power Partners, LLC - Assistant Secretary Heartland Divide Wind II, LLC - Assistant Secretary Heartland Divide Wind Project, LLC - Assistant Secretary Heartland Wind Funding, LLC - Assistant Secretary Heartland Wind Holding II, LLC - Assistant Secretary Heartland Wind Holding, LLC - Assistant Secretary Heartland Wind II, LLC - Assistant Secretary Heartland Wind, LLC - Assistant Secretary Heritage Wind LP, ULC - Secretary High Banks Wind, LLC - Assistant Secretary High Bluff Solar, LLC - Assistant Secretary High Ground Investments, LLC - Assistant Secretary High Hills Wind LP, ULC - Secretary High Lonesome Mesa Investments, LLC - Assistant Secretary High Lonesome Mesa Wind Holdings, LLC - Assistant Secretary High Lonesome Mesa Wind, LLC - Assistant Secretary High Lonesome Mesa, LLC - Assistant Secretary High Majestic II Funding, LLC - Assistant Secretary High Majestic II Holdings, LLC - Assistant Secretary High Majestic II Wind Properties, LLC - Assistant Secretary High Majestic Interconnection Services, LLC - Assistant Secretary High Majestic Wind Energy Center, LLC - Assistant Secretary High Majestic Wind I, LLC - Assistant Secretary High Majestic Wind II, LLC - Assistant Secretary High Point Wind, LLC - Assistant Secretary High River Energy Center, LLC - Assistant Secretary High Tree Solar, LLC - Assistant Secretary High Winds, LLC - Assistant Secretary Highgate Solar I, LLC - Assistant Secretary Hinckley Solar, LLC - Assistant Secretary HL Solar LLC - Assistant Secretary HLC IX Company - Assistant Secretary Home Warranty of the Midwest, Inc. - Director; Secretary Hope Energy Center, LLC - Assistant Secretary Horizon West Transmission, LLC - Vice President & Secretary Horse Hollow Generation Tie Holdings, LLC - Assistant Secretary

Horse Hollow Generation Tie, LLC - Assistant Secretary

Florida Power & Light Company For the Year Ended December 31, 2020

Horse Hollow Wind I, LLC - Assistant Secretary Horse Hollow Wind II, LLC - Assistant Secretary Horse Hollow Wind III. LLC - Assistant Secretary Horse Hollow Wind IV, LLC - Assistant Secretary Horse Hollow Wind, LLC - Assistant Secretary Horse Ridge Wind Class A Holdings, LLC - Assistant Secretary Horse Ridge Wind Funding, LLC - Assistant Secretary Horse Ridge Wind Holdings, LLC - Assistant Secretary Horse Ridge Wind Portfolio, LLC - Assistant Secretary Horse Ridge Wind, LLC - Assistant Secretary Hubbard Wind, LLC - Assistant Secretary Huron Wind, LLC - Assistant Secretary HW CA Holdings, LLC - Vice President & Secretary HWFII, LLC - Assistant Secretary Hyperion IX, Inc. - Assistant Secretary Hyperion VIII, Inc. - Assistant Secretary Indian Mesa Wind Farm, LLC - Assistant Secretary Indian Mesa Wind, LLC - Assistant Secretary Indian Springs Solar, LLC - Assistant Secretary Indiantown Cogeneration Funding Corporation - Secretary Indiantown Cogeneration, L.P. - Secretary Indigo Plains Solar Funding, LLC - Assistant Secretary Indigo Plains Solar Holdings, LLC - Assistant Secretary Indigo Plains Solar, LLC - Assistant Secretary Inventus Holdings, LLC - Assistant Secretary Irish Creek Wind, LLC - Assistant Secretary Iron City Solar, LLC - Assistant Secretary Ivy Solar, LLC - Assistant Secretary Jackson Solar Energy, LLC - Assistant Secretary Jasper White Wind, LLC - Assistant Secretary Java Solar, LLC - Assistant Secretary Javelina Interconnection, LLC - Assistant Secretary Javelina Wind Energy Holdings, LLC - Assistant Secretary Javelina Wind Energy II, LLC - Assistant Secretary Javelina Wind Energy, LLC - Assistant Secretary Javelina Wind Funding, LLC - Assistant Secretary Javelina Wind Holdings II, LLC - Assistant Secretary Javelina Wind Holdings III, LLC - Assistant Secretary Jefferson County Solar, LLC - Assistant Secretary J-HAJ Entourage, LLC - Assistant Secretary Jogee Road LLC - Assistant Secretary Jones Falls Wetland and Stream Mitigation, LLC - Assistant Secretary Jordan Creek Wind Farm LLC - Assistant Secretary Joshua Tree Solar Farm, LLC - Assistant Secretary Jupiter-Tequesta A/C, Plumbing & Electric, LLC - Vice President & Secretary Keay Brook Energy Center, LLC - Assistant Secretary Kennebec Solar, LLC - Assistant Secretary Kepler Energy Storage, LLC - Assistant Secretary Kerwood Wind BC Holdings, ULC - Secretary Kerwood Wind Funding GP, LLC - Assistant Secretary Kerwood Wind GP, LLC - Assistant Secretary Keystone State Renewables, LLC - Assistant Secretary Kinderwood Wind Funding, LLC - Assistant Secretary Kinderwood Wind Holdings, LLC - Assistant Secretary

Kinderwood Wind, LLC - Assistant Secretary

Florida Power & Light Company For the Year Ended December 31, 2020

King Mountain Solar, LLC - Assistant Secretary King Mountain Upton Wind, LLC - Assistant Secretary Kingman Wind Energy I. LLC - Assistant Secretary Kingman Wind Energy II, LLC - Assistant Secretary Kinnick Wind Class A Holdings, LLC - Assistant Secretary Kinnick Wind Funding, LLC - Assistant Secretary Kinnick Wind Holdings, LLC - Assistant Secretary Kinnick Wind Portfolio Holdings, LLC - Assistant Secretary Kinnick Wind Portfolio, LLC - Assistant Secretary Kinnick Wind, LLC - Assistant Secretary Kitscoty Wind LP, ULC - Secretary Kola Energy Storage, LLC - Assistant Secretary Kolach Creek Wind, LLC - Assistant Secretary Kontiki Holdings, LLC - Assistant Secretary Krona Solar Holdings, LLC - Assistant Secretary KW San Gorgonio Transmission, Inc. - Assistant Secretary La Frontera Ventures, LLC - Assistant Secretary La Salle County Gas Producing, LLC - Assistant Secretary Lakeco Holding, LLC - Assistant Secretary Lamar Power Partners II, LLC - Assistant Secretary Langdon Renewables, LLC - Assistant Secretary Langdon Wind, LLC - Assistant Secretary Lapeer-Cortland Solar, LLC - Assistant Secretary Lee North, LLC - Assistant Secretary Legacy Holdings Ventures, LLC - Assistant Secretary Legacy Renewables Holdings, LLC - Assistant Secretary Legacy Renewables, LLC - Assistant Secretary Legends Wind Funding, LLC - Assistant Secretary Legends Wind Holdings, LLC - Assistant Secretary Legends Wind, LLC - Assistant Secretary LET Holdings, LLC - Assistant Secretary Lightstream Solar, LLC - Assistant Secretary Limon Wind II, LLC - Assistant Secretary Limon Wind III Funding, LLC - Assistant Secretary Limon Wind III Holdings, LLC - Assistant Secretary Limon Wind III, LLC - Assistant Secretary Limon Wind, LLC - Assistant Secretary Lincoln Mill Solar, LLC - Assistant Secretary Linear DG, LLC - Assistant Secretary Little Blue Wind Project, LLC - Assistant Secretary Live Oak Solar, LLC - Assistant Secretary Living Skies Solar 10 LP, ULC - Secretary LMR Solar, LLC - Assistant Secretary Logan Branch Solar, LLC - Assistant Secretary Logan Connect LLC - Assistant Secretary Logan Energy Holdings, LLC - Assistant Secretary Logan Wind Energy LLC - Assistant Secretary Lone Pine Solar, LLC - Assistant Secretary Lone Star Transmission Capital, LLC - Assistant Secretary Lone Star Transmission Holdings, LLC - Assistant Secretary Lone Star Transmission, LLC - Secretary Lone Star Wind Holdings, LLC - Assistant Secretary

Lone Star Wind, LLC - Assistant Secretary Long Branch Solar, LLC - Assistant Secretary

Long Island Energy Generation, LLC - Assistant Secretary

Florida Power & Light Company For the Year Ended December 31, 2020

Long Island Energy Storage Holdings, LLC - Assistant Secretary Long Island Peaker Holdings, LLC - Assistant Secretary Long Island Solar Holdings, LLC - Assistant Secretary Longleaf Solar Funding, LLC - Assistant Secretary Longleaf Solar Holdings, LLC - Assistant Secretary Longleaf Solar, LLC - Assistant Secretary Lorenzo Wind, LLC - Assistant Secretary Loring Solar, LLC - Assistant Secretary Lotus Energy Center, LLC - Assistant Secretary Lovington Solar, LLC - Assistant Secretary Lower Road II LLC - Assistant Secretary Lower Road III LLC - Assistant Secretary LSDP 12 LLC - Assistant Secretary LSE Dorado LLC - Assistant Secretary LSE Draco LLC - Assistant Secretary Lucerne Solar, LLC - Assistant Secretary Luz LP Acquisition, LLC - Assistant Secretary Magnolia State Solar, LLC - Assistant Secretary Mahogany Solar, LLC - Assistant Secretary Mammoth Plains Wind Project Holdings, LLC - Assistant Secretary Mammoth Plains Wind Project, LLC - Assistant Secretary Mantua Creek Solar, LLC - Assistant Secretary Marmaton Wind I, LLC - Assistant Secretary Marmaton Wind II, LLC - Assistant Secretary Mars Energy Storage 1 LLC - Assistant Secretary Mars Energy Storage 2 LLC - Assistant Secretary Mars Energy Storage 3 LLC - Assistant Secretary Mars Energy Storage 4 LLC - Assistant Secretary Marshall Solar, LLC - Assistant Secretary Maverick Wind Class A Holdings, LLC - Assistant Secretary Maverick Wind Funding, LLC - Assistant Secretary Maverick Wind Holdings, LLC - Assistant Secretary Maverick Wind, LLC - Assistant Secretary MBWGD Holdings, LLC - Assistant Secretary MBWGD Investments, LLC - Assistant Secretary McAdam Wind LP, ULC - Secretary McCoy CA I, LLC - Vice President & Secretary McCoy CA II, LLC - Vice President & Secretary McCoy Energy Storage, LLC - Assistant Secretary McCoy Solar Funding, LLC - Assistant Secretary McCoy Solar Holdings, LLC - Assistant Secretary McCoy Solar, LLC - Assistant Secretary McElroy Green Marketing, LLC - Assistant Secretary McKay Wind Class A Holdings, LLC - Assistant Secretary McKay Wind Funding, LLC - Assistant Secretary McKay Wind Holdings, LLC - Assistant Secretary McKay Wind Portfolio, LLC - Assistant Secretary McKay Wind, LLC - Assistant Secretary McMullen Road LLC - Assistant Secretary Meade Pipeline Co LLC - Assistant Secretary Meade Pipeline Investment Holdings, LLC - Assistant Secretary Meade Pipeline Investment, LLC - Assistant Secretary Meadowlark Wind Holdings, LLC - Assistant Secretary

Meadowlark Wind, LLC - Assistant Secretary Mendocino Capital, LLC - Assistant Secretary

Florida Power & Light Company For the Year Ended December 31, 2020

Meridian Wind Energy, LLC - Assistant Secretary

Mesaville Solar, LLC - Assistant Secretary

Meyersdale Wind II, LLC - Assistant Secretary

Michigan Wind Renewables, LLC - Assistant Secretary

Minco IV & V Interconnection, LLC - Assistant Secretary

Minco Redwood Holdings, LLC - Assistant Secretary

Minco Wind I, LLC - Assistant Secretary

Minco Wind II, LLC - Assistant Secretary

Minco Wind III, LLC - Assistant Secretary

Minco Wind Interconnection Services, LLC - Assistant Secretary

Minco Wind IV, LLC - Assistant Secretary

Minco Wind V, LLC - Assistant Secretary

Minco Wind, LLC - Assistant Secretary

Minudie Wind LP, ULC - Secretary

Minuteman Energy Storage, LLC - Assistant Secretary

Mistflower Solar, LLC - Assistant Secretary

Mobility Energy Holdings, LLC - Assistant Secretary

Moca Solar Farm, LLC - Assistant Secretary

Mohave County Wind Farm Holdings, LLC - Assistant Secretary

Mohave County Wind Farm LLC - Assistant Secretary

Mohawk View Solar, LLC - Assistant Secretary

Monarch Wind Funding, LLC - Assistant Secretary

Monarch Wind Holdings, LLC - Assistant Secretary

Monarch Wind, LLC - Assistant Secretary

Montezuma Wind Holdings II, LLC - Vice President & Secretary

Montgomery Solar, LLC - Assistant Secretary

Montville Energy Center, LLC - Assistant Secretary

Moose Creek Wind, LLC - Assistant Secretary

Moose Wind, LLC - Assistant Secretary

Morning Star Blue, LLC - Assistant Secretary

Moss Creek Solar, LLC - Assistant Secretary

Mount Miller Holdco, LLC - Assistant Secretary

Mount Miller Holdco, ULC - Assistant Secretary

Mount Miller Holdings GP, LLC - Assistant Secretary

Mount Storm Acquisition Company, LLC - Assistant Secretary

Mountain Prairie Wind Holdings, LLC - Assistant Secretary

Mountain Prairie Wind, LLC - Assistant Secretary

Mountain Sunrise Funding, LLC - Assistant Secretary

Mountain Sunrise Portfolio, LLC - Assistant Secretary

Mountain Sunrise Solar, LLC - Assistant Secretary

Mountain View Solar Holdings, LLC - Assistant Secretary

Mountain View Solar, LLC - Assistant Secretary

MSAP 13 LLC - Assistant Secretary

MSAP 15 LLC - Assistant Secretary

Mt. Storm Wind Force Holdings, LLC - Assistant Secretary

Muhlenberg Solar, LLC - Assistant Secretary

Muskingum Solar, LLC - Assistant Secretary

NAPS Wind, LLC - Assistant Secretary

NEE Acquisition Sub I, LLC - Secretary

NEE Acquisition Sub II, Inc. - Secretary

NEM Mitigation, LLC - Assistant Secretary

NEP Renewables Holdings II, LLC - Assistant Secretary

NEP Renewables Holdings, LLC - Assistant Secretary

NEP Renewables II, LLC - Assistant Secretary

NEP Renewables, LLC - Assistant Secretary

Florida Power & Light Company For the Year Ended December 31, 2020

NEP US SellCo II, LLC - Assistant Secretary NEP US SellCo, LLC - Assistant Secretary NEPM II Holdings. LLC - Assistant Secretary NEPM II, LLC - Assistant Secretary Neptune Energy Center, LLC - Assistant Secretary NET General Partners, LLC - Secretary NET Holdings Management, LLC - Secretary NET Mexico Pipeline Partners, LLC - Secretary NET Midstream, LLC - Secretary NET Pipeline Holdings LLC - Secretary New England Energy Storage, LLC - Assistant Secretary New Hampshire Transmission, LLC - Assistant Secretary New Liberty Energy, LLC - Assistant Secretary New Madrid Solar, LLC - Assistant Secretary New Mexico Energy Investments, LLC - Assistant Secretary New Mexico Wind Investments, LLC - Assistant Secretary New Mexico Wind, LLC - Assistant Secretary New Nightingale, LLC - Assistant Secretary New Salem Wind Project, LLC - Assistant Secretary NextCity Networks Holdings, LLC - Vice President & Secretary NextCity Networks, LLC - Vice President & Secretary NextEra Analytics, Inc. - Assistant Secretary NextEra Blythe Solar Energy Center, LLC - Assistant Secretary NextEra Canada Constructors GP, ULC - Assistant Secretary NextEra Canada Constructors, LLC - Assistant Secretary NextEra Canada Development GP, LLC - Assistant Secretary NextEra Canadian IP, Inc. - Assistant Secretary NextEra Desert Center Blythe, LLC - Assistant Secretary NextEra Desert Sunlight Holdings, LLC - Assistant Secretary NextEra DG QOF Holdco, LLC - Assistant Secretary NextEra Energy Bluff Point, LLC - Assistant Secretary NextEra Energy Canada Equipment, ULC - Assistant Secretary NextEra Energy Canada GP, LLC - Secretary NextEra Energy Canada Storage LP, ULC - Secretary NextEra Energy Canadian Holdings, ULC - Assistant Secretary NextEra Energy Canadian Operating Services, Inc. - Assistant Secretary NextEra Energy Capital Holdings, Inc. - Secretary NextEra Energy Constructors, LLC - Assistant Secretary NextEra Energy DG Qualified Opportunity Zone Business, LLC - Assistant Secretary NextEra Energy Duane Arnold, LLC - Assistant Secretary NextEra Energy Engineering & Construction II, LLC - Assistant Secretary NextEra Energy Engineering & Construction, LLC - Assistant Secretary NextEra Energy Equipment Leasing, LLC - Secretary NextEra Energy Equity Partners GP, LLC - Assistant Secretary NextEra Energy Foundation, Inc. - Secretary NextEra Energy Gas Producing Wyoming, LLC - Assistant Secretary NextEra Energy Gas Producing, LLC - Assistant Secretary NextEra Energy Honey Creek Wind, LLC - Assistant Secretary NextEra Energy Infrastructure, LLC - Assistant Secretary NextEra Energy Maine Operating Services, LLC - Assistant Secretary NextEra Energy Maine, LLC - Assistant Secretary NextEra Energy Management Partners GP, LLC - Assistant Secretary NextEra Energy Marketing, LLC - Secretary

NextEra Energy Montezuma II Wind, LLC - Assistant Secretary

NextEra Energy Mt. Storm, LLC - Assistant Secretary

Florida Power & Light Company For the Year Ended December 31, 2020

```
NextEra Energy New Mexico Operating Services, LLC - Assistant Secretary
NextEra Energy NextBridge Holding, ULC - Assistant Secretary
NextEra Energy NextBridge Holdings GP. LLC - Assistant Secretary
NextEra Energy NextBridge Holdings GP, ULC - Assistant Secretary
NextEra Energy Oklahoma Transmission Holdings, LLC - Assistant Secretary
NextEra Energy Operating Partners GP, LLC - Assistant Secretary
NextEra Energy Operating Services, LLC - Assistant Secretary
NextEra Energy Partners Acquisitions, LLC - Assistant Secretary
NextEra Energy Partners Constructors, LLC - Assistant Secretary
NextEra Energy Partners GP, Inc. - Corporate Secretary
NextEra Energy Partners Pipelines Holdings, LLC - Assistant Secretary
NextEra Energy Partners Pipelines, LLC - Assistant Secretary
NextEra Energy Partners Solar Acquisitions, LLC - Assistant Secretary
NextEra Energy Partners Ventures, LLC - Assistant Secretary
NextEra Energy Partners, LP - Corporate Secretary
NextEra Energy Pipeline Development and Acquisitions, LLC - Assistant Secretary
NextEra Energy Pipeline Holdings (Lowman), Inc. - Secretary
NextEra Energy Pipeline Holdings, LLC - Secretary
NextEra Energy Pipeline Services, LLC - Assistant Secretary
NextEra Energy Point Beach, LLC - Assistant Secretary
NextEra Energy Producer Services, LLC - Assistant Secretary
NextEra Energy Project Management, LLC - Assistant Secretary
NextEra Energy Qualified Opportunity Fund III, LLC - Assistant Secretary
NextEra Energy Qualified Opportunity Fund, LLC - Assistant Secretary
NextEra Energy Qualified Opportunity Zone Business I, LLC - Assistant Secretary
NextEra Energy Qualified Opportunity Zone Business III, LLC - Assistant Secretary
NextEra Energy Qualified Opportunity Zone Business IV, LLC - Assistant Secretary
NextEra Energy Renewables Holdings, LLC - Assistant Secretary
NextEra Energy Resources Acquisitions, LLC - Assistant Secretary
NextEra Energy Resources Development, LLC - Assistant Secretary
NextEra Energy Resources Interconnection Holdings, LLC - Assistant Secretary
NextEra Energy Resources O&M Services, LLC - Assistant Secretary
NextEra Energy Resources Partners Holdings, LLC - Assistant Secretary
NextEra Energy Resources Partners, LLC - Assistant Secretary
NextEra Energy Resources, LLC - Secretary
NextEra Energy Sabal Trail Transmission Holdings, LLC - Assistant Secretary
NextEra Energy Seabrook, LLC - Assistant Secretary
NextEra Energy Services Arizona, LLC - Assistant Secretary
NextEra Energy Services Connecticut, LLC - Assistant Secretary
NextEra Energy Services Delaware, LLC - Assistant Secretary
NextEra Energy Services District of Columbia, LLC - Assistant Secretary
NextEra Energy Services Holdings, LLC - Assistant Secretary
NextEra Energy Services Illinois, LLC - Assistant Secretary
NextEra Energy Services Maine, LLC - Assistant Secretary
NextEra Energy Services Maryland, LLC - Assistant Secretary
NextEra Energy Services Massachusetts, LLC - Assistant Secretary
NextEra Energy Services New Hampshire, LLC - Assistant Secretary
NextEra Energy Services New Jersey, LLC - Assistant Secretary
NextEra Energy Services New York, LLC - Assistant Secretary
NextEra Energy Services Ohio, LLC - Assistant Secretary
NextEra Energy Services Pennsylvania, LLC - Assistant Secretary
NextEra Energy Services Rhode Island, LLC - Assistant Secretary
NextEra Energy Services, LLC - Assistant Secretary
NextEra Energy Solar Development, LLC - Assistant Secretary
NextEra Energy Solar Holdings, LLC - Assistant Secretary
```

Florida Power & Light Company For the Year Ended December 31, 2020

NextEra Energy Solutions, LLC - Assistant Secretary NextEra Energy Transmission MidAtlantic Holdings, LLC - Assistant Secretary NextEra Energy Transmission MidAtlantic Indiana. Inc. - Assistant Secretary NextEra Energy Transmission Midwest, LLC - Assistant Secretary NextEra Energy Transmission New England, LLC - Assistant Secretary NextEra Energy Transmission New York, Inc. - Assistant Secretary NextEra Energy Transmission Southwest, LLC - Assistant Secretary NextEra Energy Transmission Vermont, LLC - Assistant Secretary NextEra Energy UCT Holding, Inc. - Assistant Secretary NextEra Energy US Partners Holdings, LLC - Assistant Secretary NextEra Energy Victory Solar I, LLC - Assistant Secretary NextEra Energy, Inc. - Vice President, Compliance & Corporate Secretary NextEra Maine Fossil, LLC - Assistant Secretary NextEra QOF Holdco, LLC - Assistant Secretary NextEra Qualified Opportunity Fund DG, LLC - Assistant Secretary NextEra Qualified Opportunity Fund II, LLC - Assistant Secretary NextEra Registered Agency, LLC - President NextEra Retail of Texas GP, LLC - Assistant Secretary NextEra Texas Acquisition Holdco, LLC - Assistant Secretary NextEra Texas Acquisition LP, LLC - Assistant Secretary NextEra Transmission Asset Acquisition Holdings, LLC - Assistant Secretary NextEra US Gas Assets, LLC - Assistant Secretary Ninnescah Wind Energy LLC - Assistant Secretary Niyol Wind, LLC - Assistant Secretary Nokota Wind Funding, LLC - Assistant Secretary Nokota Wind Holdings, LLC - Assistant Secretary Nokota Wind, LLC - Assistant Secretary North American Power Systems Solar, LLC - Assistant Secretary North American Power Systems, LLC - Assistant Secretary North Brunswick Solar LLC - Assistant Secretary North Central Valley Energy Storage, LLC - Assistant Secretary North Coast Solar, LLC - Assistant Secretary North Fork Wind Farm, LLC - Assistant Secretary North Park Energy, LLC - Assistant Secretary North Plains Wind I, LLC - Assistant Secretary North Side Energy Center, LLC - Assistant Secretary North Sky River Energy Holdings, LLC - Assistant Secretary North Sky River Energy, LLC - Assistant Secretary North Sky River Land Holdings, LLC - Assistant Secretary Northern Colorado Holdings, LLC - Assistant Secretary Northern Colorado Interconnect, LLC - Assistant Secretary Northern Colorado Wind Energy Center II, LLC - Assistant Secretary Northern Colorado Wind Energy Center, LLC - Assistant Secretary Northern Colorado Wind Energy, LLC - Assistant Secretary Northern Cross Investments. Inc. - Assistant Secretary Northern Divide Interconnection, LLC - Assistant Secretary Northern Divide Wind, LLC - Assistant Secretary Northern Frontier Wind Funding, LLC - Assistant Secretary Northern Frontier Wind Holding, LLC - Assistant Secretary Northern Frontier Wind, LLC - Assistant Secretary Northern Light Solar, LLC - Assistant Secretary Northpoint I Wind LP, ULC - Secretary Northpoint II Wind LP, ULC - Secretary Northwest Light, LLC - Assistant Secretary

Northwest Wind Holdings, LLC - Assistant Secretary

Florida Power & Light Company For the Year Ended December 31, 2020

Novus Wind V, LLC - Assistant Secretary Novus Wind VI, LLC - Assistant Secretary NSF Angelica Site 1. LLC - Assistant Secretary NSF Angelica Site 2, LLC - Assistant Secretary NSF Angelica Site 3, LLC - Assistant Secretary NSF Angelica Site 4, LLC - Assistant Secretary Nutmeg Solar, LLC - Assistant Secretary NWE Holding, LLC - Assistant Secretary Oklahoma Land Acquisition Company, LLC - Assistant Secretary Oklahoma Wind Portfolio, LLC - Assistant Secretary Oklahoma Wind, LLC - Assistant Secretary Old Mill Holdings, LLC - Assistant Secretary Old Mill Solar Partners, LLC - Assistant Secretary Old Mill Solar, LLC - Assistant Secretary Oleander Holdings, LLC - Vice President & Assistant Secretary Oleander Power Project GP, LLC - Vice President & Assistant Secretary Oleander Power Project LP, LLC - Vice President & Assistant Secretary Oliver Wind Energy Center II, LLC - Assistant Secretary Oliver Wind I, LLC - Assistant Secretary Oliver Wind III, LLC - Assistant Secretary Orange County Distributed Energy Storage I, LLC - Assistant Secretary Orange County Distributed Energy Storage II, LLC - Assistant Secretary Orange Grove Title Holdings, LLC - Secretary Orange Grove Title, LLC - Secretary Orbit Bloom Energy, LLC - Assistant Secretary Ord Mountain Solar, LLC - Assistant Secretary Osborn Wind Energy, LLC - Assistant Secretary Osborn Wind II, LLC - Assistant Secretary Osceola Windpower II, LLC - Assistant Secretary Osceola Windpower, LLC - Assistant Secretary Oslo Wind Acquisition, LLC - Assistant Secretary Oslo Wind, LLC - Assistant Secretary OTG, LLC - Assistant Secretary OYA 2643 Moore Road LLC - Assistant Secretary OYA Blanchard Road 2 LLC - Assistant Secretary OYA Blanchard Road LLC - Assistant Secretary OYA Great Lakes Seaway LLC - Assistant Secretary OYA NYS RTE 12 LLC - Assistant Secretary Pacific Energy Solutions LLC - Assistant Secretary Pacific Plains Wind Class A Holdings, LLC - Assistant Secretary Pacific Plains Wind Funding, LLC - Assistant Secretary Pacific Plains Wind Holdings, LLC - Assistant Secretary Pacific Plains Wind Portfolio, LLC - Assistant Secretary Pacific Plains Wind, LLC - Assistant Secretary Pacific Power Investments, LLC - Assistant Secretary Palm Power LLC - Secretary Palmetto Vines Solar, LLC - Assistant Secretary Palms Bridge Investments, LLC - Director; Vice President & Secretary Palms Portfolio Holdings, LLC - Director; Vice President & Secretary Palms SC Insurance Company, LLC - Secretary; Assistant Secretary Palmwood Wind Class A Holdings, LLC - Assistant Secretary Palmwood Wind Funding, LLC - Assistant Secretary Palmwood Wind Holdings, LLC - Assistant Secretary Palmwood Wind Portfolio, LLC - Assistant Secretary

Palmwood Wind, LLC - Assistant Secretary

Florida Power & Light Company For the Year Ended December 31, 2020

Palo Duro Wind Energy II, LLC - Assistant Secretary

Palo Duro Wind Energy, LLC - Assistant Secretary

Palo Duro Wind Holdings SellCo, LLC - Assistant Secretary

Palo Duro Wind Interconnection Services, LLC - Assistant Secretary

Palo Duro Wind Portfolio, LLC - Assistant Secretary

Palo Duro Wind Project Holdings, LLC - Assistant Secretary

Palomino Wind Funding, LLC - Assistant Secretary

Palomino Wind Holdings, LLC - Assistant Secretary

Palomino Wind, LLC - Assistant Secretary

Pamplico-Florence Solar, LLC - Assistant Secretary

Pana Solar, LLC - Assistant Secretary

Panama Wind, LLC - Assistant Secretary

Pandora Solar, LLC - Assistant Secretary

Paradise Solar Urban Renewal, L.L.C. - Assistant Secretary

Parcel 5A Property Owners Association, Inc. - President; Director; Assistant Secretary

Parrish 1 Solar, LLC - Vice President & Secretary

Parrish 2 Solar, LLC - Vice President & Secretary

Parry Energy Storage GP, LLC - Assistant Secretary

Parry Energy Storage LP, ULC - Secretary

Patuxent Wetland and Stream Mitigation, LLC - Assistant Secretary

Paxton Solar, LLC - Assistant Secretary

Peace Garden Wind Funding, LLC - Assistant Secretary

Peace Garden Wind Holdings, LLC - Assistant Secretary

Peace Garden Wind, LLC - Assistant Secretary

Pee Dee Solar Center, LLC - Assistant Secretary

Pee Dee Wetland and Stream Mitigation, LLC - Assistant Secretary

Peetz Logan Interconnect, LLC - Assistant Secretary

Peetz Table Transmission Line, LLC - Assistant Secretary

Peetz Table Wind Energy, LLC - Assistant Secretary

Peetz Table Wind, LLC - Assistant Secretary

Pegasus Energy B, LLC - Assistant Secretary

Pegasus Shared Facilities, LLC - Assistant Secretary

Pegasus Wind A, LLC - Assistant Secretary

Pegasus Wind, LLC - Assistant Secretary

Pennsylvania Windfarms, LLC - Assistant Secretary

Penobscot Wind, LLC - Assistant Secretary

Penta Wind Holding, LLC - Assistant Secretary

Penta Wind, LLC - Assistant Secretary

Perrin Ranch Wind, LLC - Assistant Secretary

Perry County Solar, LLC - Assistant Secretary

Pheasant Run Wind Holdings II, LLC - Assistant Secretary

Pheasant Run Wind Holdings, LLC - Assistant Secretary

Pheasant Run Wind, LLC - Assistant Secretary

Piedmont Solar, LLC - Assistant Secretary

Piedmont Waterhub, LLC - Assistant Secretary

Pima Energy Storage System, LLC - Assistant Secretary

Pinal Central Energy Center Holdings, LLC - Assistant Secretary

Pinal Central Energy Center, LLC - Assistant Secretary

Pine Brooke Class A Holdings, LLC - Assistant Secretary

Pine Brooke Funding, LLC - Assistant Secretary

Pine Brooke, LLC - Assistant Secretary

Pinehurst Solar, LLC - Assistant Secretary

Pinewood Solar, LLC - Assistant Secretary

Pioneer Creek Wind Project, LLC - Assistant Secretary

Pioneer Plains Wind Funding, LLC - Assistant Secretary

Florida Power & Light Company For the Year Ended December 31, 2020

Pioneer Plains Wind Holdings, LLC - Assistant Secretary

Pioneer Plains Wind, LLC - Assistant Secretary

Pivotal Utility Holdings, Inc. - Vice President & Corporate Secretary

Plains and Eastern Clean Line Oklahoma LLC - Assistant Secretary

Platte Wind, LLC - Assistant Secretary

Pocatello Road LLC - Assistant Secretary

Pocomoke Solar, LLC - Assistant Secretary

Poinsett Solar, LLC - Assistant Secretary

Point Beach Solar, LLC - Assistant Secretary

Ponderosa Gathering, LLC - Assistant Secretary

Ponderosa Wind, LLC - Assistant Secretary

Port Royal Solar, LLC - Assistant Secretary

Porta del Sol Solar, LLC - Assistant Secretary

Poseidon SW Holdings, LLC - Assistant Secretary

Post Wind, LLC - Assistant Secretary

Potomac Solar, LLC - Assistant Secretary

Power Wizard, LLC - Assistant Secretary

Prairie View Wind Holdings, LLC - Assistant Secretary

Pratt Wind, LLC - Assistant Secretary

Prawer Community Solar LLC - Assistant Secretary

Premier Power Solutions, LLC - Assistant Secretary

Pretty Prairie Wind, LLC - Assistant Secretary

Project Vista, Inc. - Assistant Secretary

Proxima Solar Holdings, LLC - Assistant Secretary

Proxima Solar, LLC - Assistant Secretary

Pubnico Point Wind Farm Inc. - Assistant Secretary

PWD & PWP, LLC - Assistant Secretary

PWEC, LLC - Assistant Secretary

Quinebaug Solar, LLC - Assistant Secretary

Quitman Energy Storage, LLC - Assistant Secretary

Quitman II Solar, LLC - Assistant Secretary

Quitman Solar, LLC - Assistant Secretary

Randolph Center Solar, LLC - Assistant Secretary

Reclaim Wind Holdings, LLC - Secretary

Red Bluff Solar, LLC - Assistant Secretary

Red Brick Road, LLC - Assistant Secretary

Red Butte Transmission Line, LLC - Assistant Secretary

Red Butte Wind Holdings, LLC - Assistant Secretary

Red Butte Wind, LLC - Assistant Secretary

Red Deer Solar LP, ULC - Secretary

Red Hill Solar, LLC - Assistant Secretary

Red Mesa Wind Investments, LLC - Assistant Secretary

Red Mesa Wind, LLC - Assistant Secretary

Red Raider Wind Holdings, LLC - Assistant Secretary

Red Raider Wind, LLC - Assistant Secretary

Red River Solar, LLC - Assistant Secretary

Red River Wind Funding, LLC - Assistant Secretary

Red River Wind Holdings, LLC - Assistant Secretary

Red River Wind, LLC - Assistant Secretary

Red Sky Portfolio, LLC - Vice President & Secretary

Red Sky Solar Class A Holdings, LLC - Assistant Secretary

Red Sky Solar Funding, LLC - Assistant Secretary

Red Sky Solar Holdings, LLC - Assistant Secretary

Red Sky Solar, LLC - Assistant Secretary

Redwood Meade Midstream MPC, LLC - Assistant Secretary

Florida Power & Light Company For the Year Ended December 31, 2020

Redwood Meade Pipeline, LLC - Assistant Secretary Redwood Midstream, LLC - Assistant Secretary Redwood Trails Portfolio, LLC - Vice President & Secretary Redwood Trails Wind Holdings, LLC - Assistant Secretary Redwood Trails Wind, LLC - Assistant Secretary Renewable Choice Services, LLC - Assistant Secretary Renewable Portfolio Holdings, LLC - Assistant Secretary Residential Energy Holdings, LLC - Assistant Secretary Resurgence Solar I, LLC - Assistant Secretary Retail Consulting Holdco, LLC - Assistant Secretary Retail Consulting Project Co. 1, LLC - Assistant Secretary Retail Consulting Project Co. 2, LLC - Assistant Secretary Retail Consulting Project Co. 3, LLC - Assistant Secretary RGS Realty Holdings, LLC - Assistant Secretary RGS Realty, LLC - Assistant Secretary Rice Community Solar Two LLC - Assistant Secretary Rising Star Solar Holdings, LLC - Assistant Secretary Rising Star Solar, LLC - Assistant Secretary River Bend Solar, LLC - Assistant Secretary River Road Interests LLC - Assistant Secretary Riverline Energy Center, LLC - Assistant Secretary Roadrunner Solar Portfolio Holdings, LLC - Assistant Secretary Roadrunner Solar Portfolio, LLC - Assistant Secretary Rock County Energy, LLC - Assistant Secretary Rocksdrift Energy Center, LLC - Assistant Secretary Rodeo Wind Class A Holdings, LLC - Assistant Secretary Rodeo Wind Funding, LLC - Assistant Secretary Rodeo Wind Holdings, LLC - Assistant Secretary Rodeo Wind, LLC - Assistant Secretary Rosales Solar Funding, LLC - Assistant Secretary Rosales Solar Holdings, LLC - Assistant Secretary Rosales Solar Partners, LLC - Assistant Secretary Rose Wind Class A Holdings, LLC - Assistant Secretary Rose Wind Funding, LLC - Assistant Secretary Rose Wind Holdings, LLC - Assistant Secretary Rose Wind, LLC - Assistant Secretary Rosmar Class A Funding, LLC - Assistant Secretary Rosmar Class A Holdings, LLC - Assistant Secretary Rosmar Class B Funding, LLC - Assistant Secretary Rosmar Class B Holdings, LLC - Assistant Secretary Rosmar Holdings, LLC - Assistant Secretary Rosmar Portfolio, LLC - Assistant Secretary Roswell Solar Holdings, LLC - Assistant Secretary Roswell Solar, LLC - Assistant Secretary Roundhouse Renewable Energy, LLC - Assistant Secretary Roundhouse Renewables Holdings, LLC - Assistant Secretary Route 66 Solar Energy Center, LLC - Assistant Secretary Route 66 Solar Holdings, LLC - Assistant Secretary Rush Springs Energy Storage, LLC - Assistant Secretary Rush Springs Wind Energy, LLC - Assistant Secretary Rush Springs Wind Expansion, LLC - Assistant Secretary S4 Funding Holdings, LLC - Assistant Secretary

S4 Funding, LLC - Assistant Secretary Saint Solar II, LLC - Assistant Secretary Saint Solar, LLC - Assistant Secretary

Florida Power & Light Company For the Year Ended December 31, 2020

```
San Jacinto Solar 14.5, LLC - Assistant Secretary
San Jacinto Solar 5.5, LLC - Assistant Secretary
Sand Hill Energy Center, LLC - Assistant Secretary
Sandy Solar, LLC - Assistant Secretary
Sanford Airport Solar, LLC - Assistant Secretary
SCal Acquisition LLC - Secretary
Schueler Community Solar LLC - Assistant Secretary
Schwinghamer Community Solar LLC - Assistant Secretary
SCP 2 LLC - Assistant Secretary
SCP 23 LLC - Assistant Secretary
SCP 24 LLC - Assistant Secretary
SCP 26 LLC - Assistant Secretary
SCP 27 LLC - Assistant Secretary
SCP 28 LLC - Assistant Secretary
SCP 29 LLC - Assistant Secretary
SCP 3 LLC - Assistant Secretary
SCP 30 LLC - Assistant Secretary
SCP 31 LLC - Assistant Secretary
SCP 35 LLC - Assistant Secretary
SCP 4 LLC - Assistant Secretary
SCP 5 LLC - Assistant Secretary
SCP 7 LLC - Assistant Secretary
Searcy Solar, LLC - Assistant Secretary
Sebree Solar, LLC - Assistant Secretary
SEC Amherst Solar One, LLC - Assistant Secretary
SEC ESSD Solar One, LLC - Assistant Secretary
SEC HSD Solar One, LLC - Assistant Secretary
SEC MC Solar One, LLC - Assistant Secretary
SEC PASD Solar One, LLC - Assistant Secretary
SEC SUSD Solar One, LLC - Assistant Secretary
Seiling Wind Holdings, LLC - Assistant Secretary
Seiling Wind II, LLC - Assistant Secretary
Seiling Wind Interconnection Services, LLC - Assistant Secretary
Seiling Wind Investments, LLC - Assistant Secretary
Seiling Wind Portfolio, LLC - Assistant Secretary
Seiling Wind, LLC - Assistant Secretary
Sentry Solar, LLC - Assistant Secretary
Shafter Solar Holdings, LLC - Assistant Secretary
Shafter Solar Portfolio, LLC - Vice President & Secretary
Shafter Solar SellCo, LLC - Assistant Secretary
Shafter Solar, LLC - Assistant Secretary
Shamrock Wind, LLC - Assistant Secretary
Shaw Creek Funding, LLC - Assistant Secretary
Shaw Creek Investments, LLC - Assistant Secretary
Shaw Creek Solar Holdings, LLC - Assistant Secretary
Shaw Creek Solar, LLC - Assistant Secretary
Sheldon Solar, LLC - Assistant Secretary
Shellman Solar, LLC - Assistant Secretary
Sholes Wind Class A Holdings, LLC - Assistant Secretary
Sholes Wind Funding, LLC - Assistant Secretary
Sholes Wind Holdings, LLC - Assistant Secretary
Sholes Wind Portfolio, LLC - Assistant Secretary
Sholes Wind, LLC - Assistant Secretary
Sidney Solar, LLC - Assistant Secretary
Siems Community Solar LLC - Assistant Secretary
```

Florida Power & Light Company For the Year Ended December 31, 2020

Sierra Solar Funding, LLC - Assistant Secretary Sierra Solar Holdings, LLC - Assistant Secretary Sighten, Inc. - Assistant Secretary Silver Maple Wind, LLC - Assistant Secretary Silver State Solar Power South, LLC - Assistant Secretary Silver State South Solar, LLC - Assistant Secretary Silverline Energy Center, LLC - Assistant Secretary SIP Management, LLC - Assistant Secretary SIP SellCo, LLC - Assistant Secretary Sirius Solar, LLC - Assistant Secretary Skeleton Creek Energy Center, LLC - Assistant Secretary Skeleton Creek Wind, LLC - Assistant Secretary Sky River LLC - Assistant Secretary Sky River Wind Holdings, LLC - Vice President & Secretary Sky River Wind, LLC - Assistant Secretary Skylight Solar, LLC - Assistant Secretary Smart Energy Capital, LLC - Assistant Secretary Solar Holdings Portfolio 12, LLC - Assistant Secretary Solar Holdings SellCo, LLC - Assistant Secretary Solar Round Pond, LLC - Assistant Secretary Solar Star Palo Alto I, LLC - Assistant Secretary Soldier Creek Wind, LLC - Assistant Secretary Sonoran Solar Energy, LLC - Assistant Secretary Sooner Wind, LLC - Assistant Secretary South Lake Solar, LLC - Assistant Secretary South Texas Energy Supply Holdings II, LLC - Secretary South Texas Energy Supply Holdings, LLC - Secretary South Texas Gen-Tie, LLC - Assistant Secretary South Texas Midstream Holdings, LLC - Assistant Secretary South Texas Midstream, LLC - Assistant Secretary South Texas Wind Holdings, LLC - Assistant Secretary Southern Grove Solar, LLC - Assistant Secretary Southland Solar, LLC - Assistant Secretary Southwest Atlanta Energy Storage, LLC - Assistant Secretary Southwest Solar Holdings, LLC - Assistant Secretary Southwest Wind Class A Holdings, LLC - Assistant Secretary Southwest Wind Funding, LLC - Assistant Secretary Southwest Wind, LLC - Assistant Secretary Spade Run, LLC - Assistant Secretary Spencer Solar Farm, LLC - Assistant Secretary Sponsor Holdings, LLC - Assistant Secretary Square Lake Holdings, Inc. - Assistant Secretary SR Wind Holdings, LLC - Vice President & Secretary SSSS Holdings, LLC - Assistant Secretary St. Landry Solar, LLC - Assistant Secretary STAG Mendota Community Solar LLC - Assistant Secretary STAG St. Paul Community Solar LLC - Assistant Secretary Stagecoach-Cassatt Solar, LLC - Assistant Secretary Stallion Solar, LLC - Assistant Secretary Stanton Clean Energy, LLC - Vice President & Assistant Secretary Stark Wind, LLC - Assistant Secretary Stateline Solar, LLC - Assistant Secretary

Steel River Solar, LLC - Assistant Secretary

Steele Flats Wind Project, LLC - Assistant Secretary Sterling Wind Class A Holdings, LLC - Assistant Secretary

Florida Power & Light Company For the Year Ended December 31, 2020

Sterling Wind Funding, LLC - Assistant Secretary

Sterling Wind Holdings, LLC - Assistant Secretary

Sterling Wind, LLC - Assistant Secretary

Storey Bend Solar, LLC - Assistant Secretary

Storey Energy Center, LLC - Assistant Secretary

Story County Wind, LLC - Assistant Secretary

Story Wind, LLC - Assistant Secretary

Sturbridge Road Solar Farm, LLC - Assistant Secretary

Stuttgart Solar Holdings, LLC - Assistant Secretary

Stuttgart Solar, LLC - Assistant Secretary

Sugar Creek Solar, LLC - Assistant Secretary

Sullivan Street Investments, Inc. - Assistant Secretary

Sumter County Solar, LLC - Assistant Secretary

Sustainable Water Consultants, LLC - Assistant Secretary

Sustainable Water Holdings LLC - Assistant Secretary

Swaggart Energy Transmission, LLC - Assistant Secretary

Swamp Fox Solar I, LLC - Assistant Secretary

Sweetgrass Solar, LLC - Assistant Secretary

Swift Wind LP, ULC - Secretary

Sycamore Solar, LLC - Assistant Secretary

Sylvie Wind Energy, LLC - Assistant Secretary

Talladega Solar, LLC - Assistant Secretary

Taylor Creek Solar, LLC - Assistant Secretary

TES Cove Solar 23 LLC - Assistant Secretary

TES Sports Solar 23 LLC - Assistant Secretary

TET Holdings, LLC - Assistant Secretary

Texas WaterHub, LLC - Assistant Secretary

Thaleia, LLC - Secretary

Thames Solar LP, ULC - Secretary

Three Waters Wind Farm Holdings, LLC - Assistant Secretary

Three Waters Wind Farm, LLC - Assistant Secretary

Thunder Wolf Energy Center, LLC - Assistant Secretary

Tilton Heights Energy Center, LLC - Assistant Secretary

Timberwolf Wind, LLC - Assistant Secretary

Titan Solar, LLC - Assistant Secretary

Topaz Wind Class A Holdings, LLC - Assistant Secretary

Topaz Wind Funding, LLC - Assistant Secretary

Topaz Wind Holdings, LLC - Assistant Secretary

Topaz Wind, LLC - Assistant Secretary

Torrecillas Interconnection, LLC - Assistant Secretary

Torrecillas Wind Energy, LLC - Assistant Secretary

Torrington Solar One, LLC - Assistant Secretary

Tower Associates, LLC - Assistant Secretary

Toyan Enterprises, LLC - Secretary

Trailblazer Wind Class A Holdings, LLC - Assistant Secretary

Trailblazer Wind Funding, LLC - Assistant Secretary

Trailblazer Wind Holdings, LLC - Assistant Secretary

Trailblazer Wind, LLC - Assistant Secretary

Trans Bay Cable LLC - Secretary

Trans Bay Funding II LLC - Secretary

Transmission Services Holdings LLC - Secretary

Trelina Solar Energy Center, LLC - Assistant Secretary

Trinity Operating (USG), LLC - Assistant Secretary

Trout Lake I Solar LP, ULC - Secretary

Trout Lake II Solar LP, ULC - Secretary

Florida Power & Light Company For the Year Ended December 31, 2020

Trout Lake III Solar LP. ULC - Secretary

Tsuga Pine Wind Holdings, LLC - Assistant Secretary Tsuga Pine Wind, LLC - Assistant Secretary Tuscola Bay Wind, LLC - Assistant Secretary Tuscola Wind II, LLC - Assistant Secretary Tuscola Wind III, LLC - Assistant Secretary Two Creeks Solar Holdings, LLC - Assistant Secretary Two Creeks Solar, LLC - Assistant Secretary U. S. Windpower Transmission Corporation - Assistant Secretary Umatilla Depot Solar, LLC - Assistant Secretary UniEnergy Properties II, LLC - Assistant Secretary United HomeVu Holdings, LLC - Vice President & Secretary United HomeVu Illinois, LLC - Vice President & Secretary United HomeVu Kansas, LLC - Vice President & Secretary United HomeVu Maryland, LLC - Vice President & Secretary United HomeVu Michigan, LLC - Vice President & Secretary United HomeVu Mississippi, LLC - Vice President & Secretary United HomeVu Ohio, LLC - Vice President & Secretary United HomeVu Pennsylvania, LLC - Vice President & Secretary United HomeVu Tennessee, LLC - Vice President & Secretary United HomeVu Texas, LLC - Vice President & Secretary US Marcellus Gas Infrastructure, LLC - Assistant Secretary US Southeastern Gas Infrastructure, LLC - Assistant Secretary USA LNG Holdings, LLC - Assistant Secretary USA RNG Holdings, LLC - Assistant Secretary USG Barnett Midstream I, LLC - Assistant Secretary USG Energy Gas Investment, LLC - Assistant Secretary USG Energy Gas Producer Holdings, LLC - Assistant Secretary USG Midstream Bakken I, LLC - Assistant Secretary USG Midstream Haynesville Sands I, LLC - Assistant Secretary USG Midstream Holdings, LLC - Assistant Secretary USG Midstream Mississippian Lime I, LLC - Assistant Secretary USG Properties Austin Chalk Holdings, LLC - Assistant Secretary USG Properties Austin Chalk I, LLC - Assistant Secretary USG Properties Austin Chalk II, LLC - Assistant Secretary USG Properties Bakken Holdings, LLC - Assistant Secretary USG Properties Bakken I, LLC - Assistant Secretary USG Properties Bakken II, LLC - Assistant Secretary USG Properties Barnett Holdings, LLC - Assistant Secretary USG Properties Barnett II, LLC - Assistant Secretary USG Properties Eagle Ford Holdings, LLC - Assistant Secretary USG Properties Eagle Ford III, LLC - Assistant Secretary USG Properties Eagle Ford IV, LLC - Assistant Secretary USG Properties Granite Wash Holdings, LLC - Assistant Secretary USG Properties Granite Wash I, LLC - Assistant Secretary USG Properties Haynesville Sand I, LLC - Assistant Secretary USG Properties Haynesville Sands Holdings, LLC - Assistant Secretary USG Properties Haynesville, LLC - Assistant Secretary USG Properties Jackfork Holdings, LLC - Assistant Secretary USG Properties Jackfork I, LLC - Assistant Secretary USG Properties Marcellus Holdings, LLC - Assistant Secretary USG Properties Mississippian Lime Holdings, LLC - Assistant Secretary USG Properties Mississippian Lime I, LLC - Assistant Secretary USG Properties Mississippian Lime II, LLC - Assistant Secretary USG Properties Niobrara Holdings, LLC - Assistant Secretary

Florida Power & Light Company For the Year Ended December 31, 2020

USG Properties Permian Basin Holdings, LLC - Assistant Secretary USG Properties Permian Basin I, LLC - Assistant Secretary USG Properties Permian Basin II. LLC - Assistant Secretary USG Properties Wilcox Holdings, LLC - Assistant Secretary USG Properties Wilcox I, LLC - Assistant Secretary USG Properties Woodford Holdings, LLC - Assistant Secretary USG Properties Woodford I, LLC - Assistant Secretary USG Properties Woodford II, LLC - Assistant Secretary USG Surface Facilities Holdings, LLC - Assistant Secretary USG Surface Facilities I, LLC - Assistant Secretary USG Surface Facilities II, LLC - Assistant Secretary USG Surface Facilities Mississippian Lime I, LLC - Assistant Secretary USG Technology Holdings, LLC - Assistant Secretary USG West Relay, LLC - Assistant Secretary USG Wheatland Pipeline, LLC - Assistant Secretary Usource, Inc. - Assistant Secretary Usource, L.L.C. - Assistant Secretary **USW Land Corporation - Assistant Secretary** Valencia Energy Storage, LLC - Assistant Secretary Valley Farms Solar, LLC - Assistant Secretary Van Epps Solar, LLC - Assistant Secretary Vansycle III Wind, LLC - Assistant Secretary Vaguero Wind Class A Holdings, LLC - Assistant Secretary Vaguero Wind Funding, LLC - Assistant Secretary Vaguero Wind Holdings, LLC - Assistant Secretary Vaquero Wind, LLC - Assistant Secretary Vasco Winds Holdings, LLC - Vice President & Secretary Vasco Winds, LLC - Assistant Secretary Victory Renewables, LLC - Assistant Secretary Virginia WaterHub, LLC - Assistant Secretary W Portsmouth St Solar I, LLC - Assistant Secretary W2 Solar Holdings, LLC - Vice President & Secretary Wadley Solar, LLC - Assistant Secretary Walleye Wind, LLC - Assistant Secretary Wallingford Renewable Energy LLC - Assistant Secretary Washington County Solar, LLC - Assistant Secretary Washington Republic Wind, LLC - Assistant Secretary Watertown Solar One, LLC - Assistant Secretary Watkins Glen Solar Energy Center, LLC - Assistant Secretary Watkins Glen Wind, LLC - Assistant Secretary Watonga Wind, LLC - Assistant Secretary Waymart Wind II, LLC - Assistant Secretary Weatherford Wind, LLC - Assistant Secretary Wessington Springs Wind, LLC - Assistant Secretary Wessington Wind Energy Center, LLC - Assistant Secretary West Branch Wind Project, LLC - Assistant Secretary West Deptford Distributed Solar, LLC - Assistant Secretary West Fork Wind, LLC - Assistant Secretary West Gardner Solar, LLC - Assistant Secretary West Hills Wind, LLC - Assistant Secretary West Memphis Solar, LLC - Assistant Secretary Western Wind Holdings, LLC - Assistant Secretary Westside Solar, LLC - Assistant Secretary Wheatbelt Wind, LLC - Assistant Secretary

Wheatridge East Wind, LLC - Assistant Secretary

Florida Power & Light Company For the Year Ended December 31, 2020

Wheatridge Interconnection, LLC - Assistant Secretary Wheatridge Solar Energy Center, LLC - Assistant Secretary Wheatridge Wind Energy, LLC - Assistant Secretary Wheatridge Wind Holdings, LLC - Assistant Secretary Wheatridge Wind II, LLC - Assistant Secretary Whiptail Wind, LLC - Assistant Secretary White Butte Wind Project, LLC - Assistant Secretary White Mesa Holdings, LLC - Assistant Secretary White Mesa Wind, LLC - Assistant Secretary White Oak B Company, LLC - Assistant Secretary White Oak Energy Backleverage Holding, LLC - Assistant Secretary White Oak Energy Funding Holding, LLC - Assistant Secretary White Oak Energy Funding, LLC - Assistant Secretary White Oak Energy Holdings, LLC - Assistant Secretary White Oak Energy LLC - Assistant Secretary White Oak Solar, LLC - Assistant Secretary White Pine Solar, LLC - Assistant Secretary White Rose Blanket, LLC - Assistant Secretary Whitehurst Solar, LLC - Assistant Secretary Whitney Point Solar, LLC - Assistant Secretary Wild Plains Wind Project, LLC - Assistant Secretary Wild Prairie Wind Holdings, LLC - Assistant Secretary Wild Prairie Wind, LLC - Assistant Secretary Wildcat Ranch Wind Project, LLC - Assistant Secretary Wildflower Wind Class A Holdings, LLC - Assistant Secretary Wildflower Wind Funding, LLC - Assistant Secretary Wildflower Wind Holdings, LLC - Assistant Secretary Wildflower Wind Portfolio, LLC - Assistant Secretary Wildflower Wind, LLC - Assistant Secretary Wildwood Solar, LLC - Assistant Secretary Willow Creek Wind Project, LLC - Assistant Secretary Wilmot Energy Center, LLC - Assistant Secretary Wilsonville Solar, LLC - Assistant Secretary Wilton Wind Energy I, LLC - Assistant Secretary Wilton Wind Energy II, LLC - Assistant Secretary Wilton Wind II, LLC - Assistant Secretary Wilton Wind IV, LLC - Assistant Secretary Winchendon Energy Center, LLC - Assistant Secretary Wind Holdings, Inc. - Assistant Secretary WindCo LLC - Assistant Secretary Windpower Partners 1993, LLC - Assistant Secretary Windpower Partners 1994, LLC - Assistant Secretary Winslow Solar, LLC - Assistant Secretary Wisteria Solar, LLC - Assistant Secretary Wolf Creek Wind Energy, LLC - Assistant Secretary Wolf Ridge Wind Energy, LLC - Assistant Secretary Wolf Ridge Wind, LLC - Assistant Secretary Wooden Horse, LLC - Assistant Secretary Woods Wind Class A Holdings, LLC - Assistant Secretary Woods Wind Funding, LLC - Assistant Secretary Woods Wind Holdings, LLC - Assistant Secretary Woods Wind, LLC - Assistant Secretary Woodward Mountain Wind, LLC - Assistant Secretary WPP 1993 Holdings, LLC - Vice President & Secretary

WSGP Gas Producing (Arkoma), LLC - Assistant Secretary

Florida Power & Light Company For the Year Ended December 31, 2020

WSGP Gas Producing, LLC - Assistant Secretary

Wyman Cape Holdings, LLC - Assistant Secretary

Yellow House Solar, LLC - Assistant Secretary

Yellow Pine Energy Center I, LLC - Assistant Secretary

Yellow Pine Energy Center II, LLC - Assistant Secretary

Yellow Pine Energy Center III, LLC - Assistant Secretary

Yellow Pine Solar, LLC - Assistant Secretary

York Energy Center, LLC - Assistant Secretary

Youland Solar Barrel, LLC - Assistant Secretary

Zapata Wind Energy, LLC - Assistant Secretary

Zephyrus Wind LP, ULC - Secretary

Zion Solar, LLC - Assistant Secretary

ZNE Energy Storage, LLC - Assistant Secretary

Maltz Jupiter Theater (a non-profit charity) - Trustee (1001 East Indiantown Road, Jupiter, FL 33477)

Arechabala, Miguel - Executive Vice President, Power Generation Division

Cedar II Power, LLC - President

Cedar Bay Cogeneration, LLC - President

ESI Northeast Energy LP, LLC - President

FPL Energy Mojave Operating Services, LLC - President

FPL Historical Museum, Inc. - Director; President

Gulf Power Company - Vice President Power Generation Division

Gulf Power Economic Development Fund, Inc. - Director

Indiantown Cogeneration, L.P. - Representative, Management Committee; President

Indiantown Cogeneration Funding Corporation - Director, President

NextEra Energy, Inc. - Executive Vice President, Power Generation Division

NextEra Energy Canadian Operating Services, Inc. - Director; President

NextEra Energy Maine Operating Services, LLC - President

NextEra Energy New Mexico Operating Services, LLC - President

NextEra Energy Operating Services, LLC - President

NextEra Energy Pipeline Services, LLC - President

NextEra Energy Resources O&M Services, LLC - President

Palm Power LLC - President

Thaleia, LLC - President

Toyan Enterprises, LLC - President

Miranda, Manuel B. - Senior Vice President, Power Delivery

N/A

Moul, Donald A - Vice President & Chief Nuclear Officer

NextEra Energy, Inc. – Executive Vice President, Nuclear Division and Chief Nuclear Officer

NextEra Energy Duane Arnold, LLC - Vice President & Chief Nuclear Officer

NextEra Energy Point Beach, LLC - Vice President & Chief Nuclear Officer

NextEra Energy Seabrook, LLC - Vice President & Chief Nuclear Officer

Nazar, Manoochehr K. – President, Nuclear Division (through 4/1/2020)

NextEra Energy, Inc. - President, Nuclear Division (through 4/1/2020)

NextEra Energy Duane Arnold, LLC - Vice President (through 4/1/2020)

NextEra Energy Point Beach, LLC - Vice President (through 4/1/2020)

NextEra Energy Seabrook, LLC - Senior Vice President (through 4/1/2020)

Business Contracts with Officers, Directors and Affiliates

Florida Power & Light Company For the Year Ended December 31, 2020

List all contracts, agreements, or other business arrangements* entered into during the calendar year (other than compensation-related to position with respondent) between the respondent and each officer and director listed in Part 1 of the Executive Summary. In addition, provide the same information with respect to professional services for each firm, partnership, or organization with which the officer or director is affiliated.

Note: * Business agreement, for this schedule, shall mean any oral or written business deal which binds the concerned parties for products or services during the reporting year or future years.

| Name of Officer or Director | Name and Address of Affiliated Entity | Amount | Identification of Product or Service |
|--------------------------------|--|------------------------------|---|
| | | | |
| | | | |
| No such contracts, agr | eements or other business a । | arrangements to repo | ort. |
| | | | |
| | | | |
| | | | |
| | | | |
| | | | |
| | | | |
| | | | |
| | | | |
| | | | |
| industry associa | g excludes contributions, pay ations and other dues. See p I | | l institutions, hospitals and 3 for disclosure of diversification I |
| activity. | | | |
| | | | |
| | | | |

Company: Florida Power & Light Company

Reconciliation of Gross Operating Revenues Annual Report versus Regulatory Assessment Fee Return

For the YTD period ended December 31, 2020

| For the current year, reconcile the gross operating revenues as reported on Page 300 of | f this |
|---|--------|
| report with the gross operating revenues as reported on the utility's regulatory assessme | nt fee |
| return. Explain and justify any differences between the reported gross operating revenu | es in |
| column (h). | |

| | (a) | (b) | (c) | (d) | (e) | (f) | (g) | (h) |
|------|--|------------------|------------------|---------------------|------------------|------------------|---------------------|----------------|
| | | Gross Operating | Interstate and | Adjusted Intrastate | Gross Operating | Interstate and | Adjusted Intrastate | |
| Line | Description | Revenues per | Sales for Resale | Gross Operating | Revenues per | Sales for Resale | Gross Operating | Difference |
| No. | | Page 300 | Adjustments | Revenues | RAF Return | Adjustments | Revenues | (d) - (g) |
| 1 | Total Sales to Ultimate Customers (440-446, 448) | \$10,637,050,900 | | \$10,637,050,900 | \$10,637,050,900 | | \$10,637,050,900 | \$0 |
| 2 | Sales for Resale (447) | 478,147,424 | 478,147,424 | 0 | 478,147,424 | 478,147,424 | 0 | 0 |
| 3 | Total Sales of Electricity | 11,115,198,324 | 478,147,424 | 10,637,050,900 | 11,115,198,324 | 478,147,424 | 10,637,050,900 | 0 |
| 4 | Provision for Rate Refunds (449.1) | (31,190,642) | (8,801,348) | (22,389,295) | (\$31,190,643) | (8,801,348) | (22,389,295) | (0) |
| 5 | Total Net Sales of Electricity | 11,084,007,682 | 469,346,076 | 10,614,661,605 | 11,084,007,681 | 469,346,076 | 10,614,661,605 | (0) |
| 6 | Total Other Operating Revenues (450-456) | 276,008,154 | 69,025,997 | 206,982,157 | \$289,391,453 | 69,025,997 | 220,365,456 | (13,383,299) |
| 7 | Other (Specify) | | | | | | | |
| 8 | Total Gross Operating Revenues | \$11,360,015,836 | \$538,372,073 | \$10,821,643,762 | \$11,373,399,134 | \$538,372,072 | \$10,835,027,061 | (\$13,383,299) |

Notes: The differences are due to:

The Regulatory Assessment Fee (RAF) return is required to be filed on a consolidated basis, versus the requirement for the FERC Form 1 to be unconsolidated. Based on this, the following adjustments have been made: Revenues generated by FPL's Service and Indiantown Cogeneration subsidiary.

(13,383,299)

4 5 3

Analysis of Diversification Activity Changes in Corporate Structure

Florida Power & Light Company For the Year Ended December 31, 2020

| ENTITIES | FORMED | | | |
|------------------------|---|----------------------|---|--------------|
| DATE | ENTITY | JURISDICTION | OWNER | % OWNED |
| 1/7/2020 | NextEra Energy Solar Development, LLC | Delaware | ESI Energy, LLC | 100% |
| 1/7/2020 | Gila Holdings, LLC | Delaware | ESI Energy, LLC | 100% |
| 1/7/2020 | Zion Solar, LLC | Delaware | ESI Energy, LLC | 100% 100% |
| 1/7/2020 1/8/2020 | DG New York CS II, LLC DG Maine CS, LLC | Delaware Delaware | DG 1 Acquisition Co., LLC DG 1 Acquisition Co., LLC | 100% |
| 1/10/2010 | DG Minnesota CS II, LLC | Delaware | DG 1 Acquisition Co., LLC | 100% |
| 1/10/2020 | DG Oregon CS I, LLC | Delaware | DG 1 Acquisition Co., LLC | 100% |
| 1/14/2020 | Pegasus Wind A, LLC | Delaware | Pegasus Wind, LLC | 100% |
| 1/14/2020 | Pegasus Energy B, LLC | Delaware | Pegasus Wind, LLC | 100% |
| 1/14/2020 | Flat Fork Solar, LLC | Delaware | ESI Energy, LLC | 100% |
| 1/17/2020 | DG Connecticut Solar II, LLC | Delaware | DG Northeast 1, LLC | 100% |
| 1/24/2020 | Pegasus Shared Facilities, LLC | Delaware | Pegasus Wind, LLC | 100% |
| 1/27/2020 | Fairfield Solar II, LLC | Delaware | ESI Energy, LLC | 100% |
| 1/30/2020 | DG Central NJ Solar, LLC | Delaware | DG MAC I, LLC | 100% |
| 1/31/2020 | McCoy Energy Storage, LLC | Delaware | ESI Energy, LLC | 100% 100% |
| 1/31/2020 1/31/2020 | Blythe Energy Storage II, LLC Blythe Energy Storage III, LLC | Delaware Delaware | ESI Energy, LLC ESI Energy, LLC | 100% |
| 2/13/2020 | Peetz Table Wind, LLC | Delaware | Woods Wind Class A Holdings, LLC | 100% |
| 2/13/2020 | Woods Wind Class A Holdings, LLC | Delaware | Woods Wind Holdings, LLC | 100% |
| 2/13/2020 | Woods Wind Holdings, LLC | Delaware | Woods Wind Funding, LLC | 100% |
| 2/19/2020 | Buena Vista Energy Center II, LLC | Delaware | ESI Energy, LLC | 100% |
| 3/13/2020 | Bay Area Transmission Holdings, LLC | Delaware | NextEra Energy Transmission, LLC | 100% |
| 3/16/2020 | High Banks Wind, LLC | Delaware | ESI Energy, LLC | 100% |
| 4/3/2020 | Bluestar Solar, LLC | Delaware | ESI Energy, LLC | 100% |
| 4/3/2020 | Greenbrier Solar, LLC | Delaware | ESI Energy, LLC | 100% |
| 4/3/2020 | Ivy Solar, LLC | Delaware | ESI Energy, LLC | 100% |
| 4/3/2020 | New Salem Wind Project, LLC | Delaware | ESI Energy, LLC | 100% |
| 4/3/2020 | Sandy Solar, LLC | Delaware Delaware | ESI Energy, LLC | 100% 100% |
| 4/7/2020 | Sebree Solar, LLC DG New York CS III, LLC | Delaware Delaware | ESI Energy, LLC DG 1 Acquisition Co., LLC | |
| 4/7/2020 4/8/2020 | DG New York CS III, LLC DG Northeast 2020 Holdings, LLC | Delaware Delaware | DG 1 Acquisition Co., LLC DG 1 Acquisition Co., LLC | 100% 100% |
| 4/8/2020 | Sand Hill Energy Center, LLC | Delaware | ESI Energy, LLC | 100% |
| 4/9/2020 | York Energy Center, LLC | Delaware | ESI Energy, LLC | 100% |
| 4/9/2020 | Yellow Pine Energy Center I, LLC | Delaware | ESI Energy, LLC | 100% |
| 4/9/2020 | Yellow Pine Energy Center II, LLC | Delaware | ESI Energy, LLC | 100% |
| 4/9/2020 | Yellow Pine Energy Center III, LLC | Delaware | ESI Energy, LLC | 100% |
| 4/9/2020 | Chickadee Energy Center, LLC | Delaware | ESI Energy, LLC | 100% |
| 4/9/2020 | Declaration Energy Center, LLC | Delaware | ESI Energy, LLC | 100% |
| 4/13/2020 | Grant County Solar Holdings, LLC | Delaware | ESI Energy, LLC | 100% |
| 4/15/2020 | Timberwolf Wind, LLC | Delaware | ESI Energy, LLC | 100% |
| 4/15/2020 4/21/2020 | Twin Wind, LLC | Delaware | ESI Energy, LLC | 100% 100% |
| 4/21/2020 | Beargrass Wind Class A Holdings, LLC Beargrass Wind, LLC | Delaware Delaware | ESI Energy, LLC Beargrass Wind Class A Holdings, LLC | 100% |
| 4/21/2020 | Minco Wind I, LLC | Delaware | Beargrass Wind Class A Holdings, LLC | 100% |
| 4/21/2020 | Weatherford Wind, LLC | Delaware | Beargrass Wind Class A Holdings, LLC | 100% |
| 4/21/2020 | High Majestic Wind I, LLC | Delaware | Beargrass Wind Class A Holdings, LLC | 100% |
| 4/30/2020 | Blythe Energy Storage 110, LLC | Delaware | ESI Energy, LLC | 100% |
| 4/30/2020 | West Memphis Solar II, LLC | Delaware | ESI Energy, LLC | 100% |
| 5/7/2020 | Renewable Portfolio Holdings, LLC | Delaware | ESI Energy, LLC | 100% |
| 5/7/2020 | SIP SellCo, LLC | Delaware | Renewable Portfolio Holdings, LLC | 100% |
| 5/8/2020 | Caddeaux Gathering, LLC | Delaware | USG Midstream Holdings, LLC | 100% |
| 5/8/2020 | Grayhawk Wind Holdings, LLC | Delaware | ESI Energy, LLC | 100% |
| 5/8/2020 5/8/2020 | Grayhawk Wind Class A Holdings, LLC Grayhawk Wind, LLC | Delaware Delaware | Grayhawk Wind Holdings, LLC Grayhawk Wind Class A Holdings, LLC | 100% 100% |
| 5/8/2020 | Gray County Wind, LLC | Delaware Delaware | Grayhawk Wind, LLC | 100% |
| 5/8/2020 | Oliver Wind I, LLC | Delaware Delaware | Grayhawk Wind, LLC | 100% |
| 5/15/2020 | DG Fuel Cell, LLC | Delaware | DG 1, LLC | 100% |
| 5/15/2020 | Borderlands Wind Holdings, LLC | Delaware | Borderlands Wind, LLC | 100% |
| 5/18/2020 | Rose Wind Funding, LLC | Delaware | ESI Energy, LLC | 100% |
| 5/18/2020 | Rose Wind Holdings, LLC | Delaware | Rose Wind Funding, LLC | 100% |
| 5/18/2020 | Rose Wind Class A Holdings, LLC | Delaware | Rose Wind Holdings, LLC | 100% |
| 5/18/2020 | Rose Wind, LLC | Delaware | Rose Wind Class A Holdings, LLC | 100% |
| 5/18/2020 | Cerro Gordo Wind, LLC | Delaware | Rose Wind, LLC | 100% |
| 5/28/2020 | Dunns Bridge Holdings, LLC | Delaware | ESI Energy, LLC | 100% |
| 5/28/2020 | Golden Plains, LLC | Delaware | Golden Plains Class A Holdings, LLC | 100% |
| 5/28/2020 5/28/2020 | Golden Plains Funding, LLC Golden Plains Class A Holdings, LLC | Delaware Delaware | NextEra Energy Partners Acquisitions, LLC Golden Plains Funding, LLC | 100% 100% |
| 5/28/2020 | Northern Colorado Wind Energy Center II, LLC | Delaware Delaware | Golden Plains Funding, LLC Golden Plains, LLC | 100% |
| 6/8/2020 | Silverline Energy Center, LLC | Delaware | ESI Energy, LLC | 100% |
| 6/8/2020 | Rocksdrift Energy Center, LLC | Delaware | ESI Energy, LLC | 100% |
| 6/8/2020 | Riverline Energy Center, LLC | Delaware | ESI Energy, LLC | 100% |
| 6/9/2020 | Crow Creek Solar, LLC | Delaware | Proxima Solar Holdings, LLC | 100% |
| 6/10/2020 | White Mesa Holdings, LLC | Delaware | ESI Energy, LLC | 100% |
| 6/15/2020 | Green River Solar, LLC | Delaware | ESI Energy, LLC | 100% |
| 6/15/2020 | Brickyard Solar, LLC | Delaware | ESI Energy, LLC | 100% |
| 6/15/2020 | Cedar Springs Wind IV, LLC | Delaware | ESI Energy, LLC | 100% |
| 6/16/2020 | Northern Colorado Interconnect, LLC | Delaware | Northern Colorado Wind Energy Center, LLC | 50% |
| 6/2///2020 | Wolf Didgo Wind Engrav LLC | Dolowero | Northern Colorado Wind Energy Center II, LLC | 50% |
| 6/24/2020 | Wolf Ridge Wind Energy, LLC | Delaware | Beargrass Wind Class A Holdings, LLC | 100% |
| 6/24/2020 6/30/2020 | Clover Creek Holdings, LLC Cavalry Energy Center, LLC | Delaware Delaware | ESI Energy, LLC ESI Energy, LLC | 100% 100% |
| 7/8/2020 | Steel River Solar, LLC | Delaware Delaware | ESI Energy, LLC ESI Energy, LLC | 100% |
| 7/8/2020 | Valley Farms Solar, LLC | Delaware Delaware | ESI Energy, LLC ESI Energy, LLC | 100% |
| 7/13/2020 | Silver Maple Wind, LLC | Delaware | ESI Energy, LLC | 100% |
| 7/13/2020 | Marmaton Wind I, LLC | Delaware | ESI Energy, LLC | 100% |
| 7/13/2020 | Marmaton Wind II, LLC | Delaware | ESI Energy, LLC | 100% |
| | | | | |

| 7/22/2020 | Data Center Investments, LLC | Delaware | ESI Energy, LLC | 100% |
|------------|--|----------|---|--------|
| 7/23/2020 | Beargrass Wind Holdings, LLC | Delaware | ESI Energy, LLC | 100% |
| 7/23/2020 | Cavalry Energy Center Holdings, LLC | Delaware | ESI Energy, LLC | 100% |
| 7/23/2020 | Dunns Bridge Solar Center, LLC | Delaware | Dunns Bridge Holdings, LLC | 100% |
| 7/23/2020 | Dunns Bridge Holdings II, LLC | Delaware | ESI Energy, LLC | 100% |
| 7/24/2020 | Sponsor Holdings, LLC | Delaware | ESI Energy, LLC | 100% |
| 7/24/2020 | Rodeo Wind Funding, LLC | Delaware | ESI Energy, LLC | 100% |
| 7/24/2020 | Rodeo Wind Holdings, LLC | Delaware | Rodeo Wind Funding, LLC | 100% |
| 7/24/2020 | Rodeo Wind Class A Holdings, LLC | Delaware | Rodeo Wind Holdings, LLC | 100% |
| 7/24/2020 | Rodeo Wind, LLC | Delaware | | |
| | | | Rodeo Wind Class A Holdings, LLC | 100% |
| 7/28/2020 | Dunns Bridge Energy Storage, LLC | Delaware | Dunns Bridge Holdings II, LLC | 100% |
| 8/7/2020 | United HomeVu Kansas, LLC | Delaware | United HomeVu Holdings, LLC | 100% |
| 8/7/2020 | United HomeVu Maryland, LLC | Delaware | United HomeVu Holdings, LLC | 100% |
| 8/7/2020 | United HomeVu Michigan, LLC | Delaware | United HomeVu Holdings, LLC | 100% |
| 8/7/2020 | United HomeVu Mississippi, LLC | Delaware | United HomeVu Holdings, LLC | 100% |
| 8/7/2020 | United HomeVu Tennessee, LLC | Delaware | United HomeVu Holdings, LLC | 100% |
| 8/10/2020 | DG Virginia CS, LLC | Delaware | DG 1 Acquisition Co., LLC | 100% |
| | | | Bright Wind Funding, LLC | |
| 8/12/2020 | Bright Wind Holdings, LLC | Delaware | 0 | 100% |
| 8/12/2020 | Bright Wind Funding, LLC | Delaware | ESI Energy, LLC | 100% |
| 8/12/2020 | Bright Wind Class A Holdings, LLC | Delaware | Bright Wind Holdings, LLC | 100% |
| 8/12/2020 | Bright Wind, LLC | Delaware | Bright Wind Class A Holdings, LLC | 100% |
| 8/12/2020 | DG Meridian Solar, LLC | Delaware | DG 1 Acquisition Co., LLC | 100% |
| 8/14/2020 | PNR Wind Holdings, LLC | Delaware | ESI Energy, LLC | 100% |
| 8/14/2020 | Kontiki Holdings, LLC | Delaware | ESI Energy, LLC | 100% |
| 8/14/2020 | Northwest Wind Holdings, LLC | Delaware | ESI Energy, LLC | 100% |
| 8/14/2020 | | Delaware | ESI Energy, LLC | 100% |
| | Reclaim Wind Holdings, LLC | | | |
| 8/14/2020 | DG Build Transfer Holdings, LLC | Delaware | DG 1, LLC | 100% |
| 8/14/2020 | DG Blooming Grove Solar, LLC | Delaware | DG Build Transfer Holdings, LLC | 100% |
| 8/17/2020 | DG VEMV, LLC | Delaware | DG 1 Acquisition Co., LLC | 100% |
| 8/18/2020 | Desert Peak Energy Storage I, LLC | Delaware | ESI Energy, LLC | 100% |
| 8/17/2020 | Desert Peak Energy Storage II, LLC | Delaware | ESI Energy, LLC | 100% |
| 8/17/2020 | Desert Peak Energy Storage III, LLC | Delaware | ESI Energy, LLC | 100% |
| 8/20/2020 | DG Spartan Solar, LLC | Delaware | DG MAC 1, LLC | 100% |
| 8/20/2020 | Wheatridge East Wind, LLC | Delaware | Wheatridge Wind Holdings, LLC | 100% |
| 8/20/2020 | | Delaware | Wheatridge Solar Energy Center, LLC | 7.04% |
| 0/20/2020 | Wheatridge Interconnection, LLC | Delaware | | |
| | | | Wheatridge Wind Holdings, LLC | 64.79% |
| | | | Wheatridge Wind II, LLC | 28.17% |
| 8/21/2020 | Poseidon SW Holdings, LLC | Delaware | DG 1, LLC | 100% |
| 8/27/2020 | SIP Management, LLC | Delaware | ESI Energy, LLC | 100% |
| 8/31/2020 | Blue Indigo Solar, LLC | Delaware | ESI Energy, LLC | 100% |
| 9/21/2020 | Harquahala Flats Holdings, LLC | Delaware | ESI Energy, LLC | 100% |
| | • | | •• | |
| 9/23/2020 | Arlington Energy Center III, LLC | Delaware | ESI Energy, LLC | 100% |
| 9/24/2020 | DG Rodeo Solar, LLC | Delaware | DG West 1, LLC, | 100% |
| 9/25/2020 | South Texas Energy Supply Holdings, LLC | Delaware | NextEra Energy Marketing, LLC | 100% |
| 9/25/2020 | South Texas Energy Supply Holdings II, LLC | Delaware | NextEra Energy Marketing, LLC | 100% |
| 9/25/2020 | Palms Holdings, LLC | Delaware | NextEra Energy Capital Holdings, Inc. | 100% |
| 9/25/2020 | Palms Bridge Investments, LLC | Delaware | Palms Portfolio Holdings, LLC | 100% |
| | | | | |
| 9/25/2020 | Project Vista, Inc. | Delaware | DG Residential Acquisition Co., LLC | 100% |
| 9/29/2020 | Bluebell Solar Holdings II, LLC | Delaware | Bluebell Solar Funding II, LLC | 100% |
| 9/29/2020 | Bluebell Solar Class A Holdings II, LLC | Delaware | Bluebell Solar Holdings II, LLC | 100% |
| 9/29/2020 | Bluebell Solar Funding II, LLC | Delaware | ESI Energy, LLC | 100% |
| 9/30/2020 | Southwest Atlanta Energy Storage, LLC | Delaware | Energy Storage Projects (Utility), LLC | 100% |
| 10/2/2020 | Quitman Energy Storage, LLC | Delaware | Energy Storage Projects (Utility), LLC | 100% |
| 10/5/2020 | Safanad NEER Data Center LLC | Delaware | Data Center Investments, LLC | 85% |
| 10/14/2020 | DG Mobility Holdings, LLC | Delaware | DG 1, LLC | 100% |
| | NextEra Energy Qualified Opportunity Fund III, LLC | | | 99% |
| 10/14/2020 | Nextera Energy Qualified Opportunity Fund III, LLC | Delaware | ESI Energy, LLC | |
| | | | NextEra QOF Holdco, LLC | 1% |
| 10/15/2020 | Blue Summit I Wind, LLC | Delaware | Beargrass Wind Class A Holdings, LLC | 100% |
| 10/22/2020 | Blue Iris Wind Holdings, LLC | Delaware | ESI Energy, LLC | 100% |
| 10/22/2020 | Blue Iris Wind, LLC | Delaware | Blue Iris Wind Holdings, LLC | 100% |
| 11/9/2020 | DG West Valley Holdings, LLC | Delaware | DG 1 Acquisition Co., LLC | 100% |
| 11/12/2020 | DG New York CS IV, LLC | Delaware | DG New York CS, LLC | 100% |
| 11/12/2020 | USA RNG Holdings, LLC | Delaware | NextEra Energy Marketing, LLC | 100% |
| 11/16/2020 | Great Prairie Wind, LLC | Delaware | ESI Energy, LLC | 100% |
| 11/17/2020 | DG Portfolio Acquisition, LLC | Delaware | DG 1, LLC | 100% |
| | Resurgence Solar I, LLC | | ESI Energy, LLC | |
| 11/19/2020 | | Delaware | 6,7 | 100% |
| 11/20/2020 | DG Linear West I, LLC | Delaware | Linear DG, LLC | 100% |
| 11/20/2020 | Nutmeg Solar Funding, LLC | Delaware | ESI Energy, LLC | 100% |
| 11/20/2020 | Nutmeg Solar Holdings, LLC | Delaware | ESI Energy, LLC | 100% |
| 11/23/2020 | Descendant Ranch Energy Center, LLC | Delaware | ESI Energy, LLC | 100% |
| 12/8/2020 | Edmondson Ranch Wind Holdings, LLC | Delaware | ESI Energy, LLC | 100% |
| 12/8/2020 | Moss Creek Solar, LLC | Delaware | ESI Energy, LLC | 100% |
| 12/9/2020 | Sky River Wind Holdings, LLC | Delaware | ESI Energy, LLC | 100% |
| 12/9/2020 | SR Wind Holdings, LLC | Delaware | ESI Energy, LLC | 100% |
| | 5 · | | 63. | |
| 12/9/2020 | Vasco Winds Holdings, LLC | Delaware | ESI Energy, LLC | 100% |
| 12/9/2020 | Bayhawk Wind Portfolio, LLC | Delaware | NextEra Energy Partners Acquisitions, LLC | 100% |
| 12/10/2020 | W2 Solar Holdings, LLC | Delaware | ESI Energy, LLC | 100% |
| 12/10/2020 | HW CA Holdings, LLC | Delaware | ESI Energy, LLC | 100% |
| 12/10/2020 | Montezuma Wind Holdings II, LLC | Delaware | ESI Energy, LLC | 100% |
| 12/10/2020 | McCoy CA I, LLC | Delaware | Solar Holdings SellCo, LLC | 100% |
| 12/10/2020 | McCoy CA II, LLC | Delaware | NextEra Energy Partners Solar Acquisitions, LLC | 100% |
| 12/11/2020 | Redwood Trails Portfolio, LLC | Delaware | ESI Energy, LLC | 100% |
| | | | | |
| 12/11/2020 | WPP 1993 Holdings, LLC | Delaware | ESI Energy, LLC | 100% |
| 12/11/2020 | Shafter Solar Portfolio, LLC | Delaware | NextEra Energy US Partners Holdings, LLC | 100% |
| 12/11/2020 | Adelanto CA I, LLC | Delaware | Solar Holdings SellCo, LLC | 100% |
| 12/11/2020 | Adelanto CA II, LLC | Delaware | NextEra Energy Partners Solar Acquisitions, LLC | 100% |
| 12/11/2020 | Red Sky Portfolio, LLC | Delaware | ESI Energy, LLC | 100% |
| 12/11/2020 | Blythe Portfolio, LLC | Delaware | ESI Energy, LLC | 100% |
| 12/11/2020 | Blythe Portfolio II, LLC | Delaware | ESI Energy, LLC | 100% |
| 12/11/2020 | Bright Wind Portfolio, LLC | Delaware | Bright Wind Holdings, LLC | 100% |
| | | | | |
| 12/14/2020 | Shamrock Wind, LLC | Delaware | ESI Energy, LLC | 100% |
| 12/17/2020 | Harmony Florida Solar II, LLC | Delaware | ESI Energy, LLC | 100% |
| 12/17/2020 | Storey Bend Solar, LLC | Delaware | ESI Energy, LLC | 100% |
| | | | | |

| 12/17/2020 | DG New Mexico CS, LLC | Delaware | DG 1 Acquisition Co., LLC | 100% |
|--------------------------|--|---|--|----------------------------------|
| 12/21/2020 | Green Power CA Holdings, LLC | Delaware | ESI Energy, LLC | 100% |
| 12/22/2020 | DG New Jersey MSP CS, LLC | Delaware | DG New Jersey CS, LLC | 100% 100% |
| 12/22/2020 12/22/2020 | DG New Jersey THP Rooftop CS, LLC DG New Jersey K Int Rooftop CS, LLC | Delaware Delaware | DG New Jersey CS, LLC DG New Jersey CS, LLC | 100% |
| 12/28/2020 | DG H2CA, LLC | Delaware | DG Hydrogen, LLC | 100% |
| 12/28/2020 | DG Hydrogen, LLC | Delaware | DG 1, LLC | 100% |
| 12/29/2020 | Solar Holdings Portfolio 12, LLC | Delaware | ESI Energy, LLC | 100% |
| 12/29/2020 | Blue Iris Wind Portfolio, LLC | Delaware | ESI Energy, LLC | 100% |
| ACQUISITION | ONS | | | |
| DATE | ENTITY | STATE OF FORMATION | OWNER | % OWNED |
| 1/24/2020 | North Brunswick Solar LLC | New Jersey | DG MAC 1, LLC | 100% |
| 2/18/2020 3/19/2020 | Wild Plains Wind Project, LLC Wallingford Renewable Energy LLC | Delaware Delaware | Hope Energy Center, LLC DG LF Portfolio 2020, LLC | 100% 100% |
| 3/26/2020 | Caldwell Solar 1, LLC | Delaware | DG 1 Acquisition Co., LLC | 100% |
| 3/27/2020 | Rice Community Solar Two LLC | Minnesota | DG 1 Acquisition Co., LLC | 100% |
| 4/24/2020 | Sturbridge Road Solar Farm, LLC | Delaware | DG Northeast 2020 Holdings, LLC | 100% |
| 4/28/2020 | SCP 24 LLC | Delaware | DG 1 Acquisition Co., LLC | 100% |
| 4/28/2020 | Spencer Solar Farm, LLC | Delaware | DG Massachusetts Solar, LLC | 100% |
| 5/1/2020 | Home Warranty of the Midwest, Inc. | lowa | United HomeVu Holdings, LLC | 100% |
| 5/18/2020 6/2/2020 | CCUA Solar LLC Youland Solar Barrel, LLC | New Jersey Maine | DG MAC 1, LLC DG Maine CS, LLC | 100% 100% |
| 6/9/2020 | Orbit Bloom Energy, LLC | Delaware | DG Wallie C3, LLC | 100% |
| 6/25/2020 | NSF Angelica Site 1, LLC | New York | DG New York CS, LLC | 100% |
| 6/25/2020 | NSF Angelica Site 2, LLC | New York | DG New York CS, LLC | 100% |
| 6/25/2020 | NSF Angelica Site 3, LLC | New York | DG New York CS, LLC | 100% |
| 6/25/2020 | NSF Angelica Site 4, LLC | New York | DG New York CS, LLC | 100% |
| 6/30/2020 | Solar Round Pond, LLC | Maine | DG Maine CS, LLC | 100% |
| 7/14/2020 | Three Waters Wind Farm, LLC | Delaware | Twin Wind, LLC | 100% |
| 7/20/2020 9/2/2020 | White Mesa Wind, LLC Mohawk View Solar, LLC | Delaware New York | White Mesa Holdings, LLC DG VEMV, LLC | 100% 100% |
| 9/2/2020 | Van Epps Solar, LLC | New York | DG VEMV, LLC | 100% |
| 9/4/2020 | Lincoln Mill Solar, LLC | Maine | DG Maine CS, LLC | 100% |
| 9/14/2020 | Dunns Bridge Solar, LLC | Delaware | Dunns Bridge Holdings, LLC | 100% |
| 9/15/2020 | Torrington Solar One, LLC | Connecticut | DG Connecticut Solar II, LLC | 100% |
| 9/29/2020 | Bauer Community Solar, LLC | Minnesota | DG 1 Acquisition Co., LLC | 100% |
| 10/1/2020 | UES Trestles LLC | Delaware | Harquahala Flats Holdings, LLC | 100% |
| 10/5/2020 | Charlotte Enterprise, LLC | Delaware | Safanad NEER Data Center LLC | 100% |
| 10/5/2020 10/30/2020 | Houston Enterprise, LLC Sighten, Inc. | Delaware Delaware | Safanad NEER Data Center LLC DG Residential Acquisition Co., LLC | 100% 100% |
| 10/27/2020 | Fort White PV1, LLC | Florida | Florida Renewables Partners, LLC | 100% |
| 10/27/2020 | Glenn St. Mary Solar, LLC | Florida | Florida Power & Light Company | 100% |
| 10/27/2020 | Graceville PV1, LLC | Florida | Florida Power & Light Company | 100% |
| 10/27/2020 | Parrish 1 Solar, LLC | Florida | Florida Power & Light Company | 100% |
| 10/27/2020 | Parrish 2 Solar, LLC | Florida | Florida Power & Light Company | 100% |
| 11/5/2020 | Sustainable Water Holdings LLC | Delaware | Poseidon SW Holdings, LLC | 100% |
| 11/5/2020 11/5/2020 | Sustainable Water Consultants, LLC Aquei Operating Company LLC | Virginia Delaware | Sustainable Water Holdings LLC Sustainable Water Holdings LLC | 100% 100% |
| 11/5/2020 | Aquei Technologies LLC | Delaware | Sustainable Water Holdings LLC | 100% |
| 11/5/2020 | Aquei Development WRF FM Drive LLC | Delaware | Sustainable Water Holdings LLC | 100% |
| 11/5/2020 | Virginia WaterHub, LLC | Georgia | Sustainable Water Holdings LLC | 100% |
| 11/5/2020 | Piedmont WaterHub, LLC | Virginia | Sustainable Water Holdings LLC | 100% |
| 11/5/2020 | Texas WaterHub, LLC | Texas | Sustainable Water Holdings LLC | 100% |
| 11/16/2020 | Bristol Solar One, LLC | Connecticut | DG Connecticut Solar II, LLC | 100% |
| 11/20/2020 | West Valley Solar LLC | New York | DG West Valley Holdings, LLC | 100% |
| 11/23/2020 12/4/2020 | eIQ Mobility, Inc. Helios Energy New York 5 LLC | Delaware Delaware | DG Mobility Holdings, LLC DG New York CS, LLC | 100% 100% |
| 12/11/2020 | Watertown Solar One, LLC | Connecticut | DG New York CS, LLC DG Connecticut Solar II, LLC | 100% |
| 12/18/2020 | Pine Bend RNG LLC | Delaware | USA RNG Holdings, LLC | 50% Class B |
| 12/21/2020 | Java Solar, LLC | Delaware | DG West 1, LLC | 100% |
| 12/28/2020 | Catskill View Solar, LLC | New York | DG VEMV, LLC | 100% |
| 12/28/2020 | Claverack Creek Solar, LLC | New York | DG VEMV, LLC | 100% |
| OWNERSH | IP CHANGES | | | |
| DATE | ENTITY | ASSIGNOR | ASSIGNEE | % OWNED |
| 1/1/2020 | Horse Hollow Generation Tie Holdings, LLC | South Texas Gen Tie, LLC | NextEra Energy Infrastructure, LLC | 100% |
| 2/10/2020 | North Brunswick Solar LLC | DG MAC 1, LLC | DG Central NJ Solar, LLC | 100% |
| 2/11/2020 | Day County Wind I, LLC | Woods Wind Funding, LLC | ESI Energy, LLC | 100% |
| 2/20/2020 | SCal Acquisition LLC | Trans Bay Funding II LLC | NextEra Energy Transmission, LLC | 100% |
| 3/2/2020 3/2/2020 | North Jersey Energy Associates, A Limited Partnership North Jersey Energy Associates, A Limited Partnership | Northeast Energy, LP Northeast Energy, LLC | North Jersey Energy Holdings, LLC Northeast Energy, LP | 1% GP interest 1% LP Interest |
| 3/2/2020 | Northeast Energy, LP | Dynegy Northeast Generation GP, Inc. | ESI Northeast Energy GP, LLC | 1% GP interest |
| 3/2/2020 | Northeast Energy, LP | Dynegy Associates Northeast LP, Inc. | ESI Northeast Energy LP, LLC | 49% LP interest |
| 3/2/2020 | North Jersey Energy Associates, A Limited Partnership | Northeast Energy, LP | Dynegy Northeast Associates LP, Inc. | 98% LP Interest |
| 3/2/2020 | North Jersey Energy Holdings, LLC | Northeast Energy, LP | Dynegy Northeast Generation GP, Inc. | 100% |
| 3/2/2020 | North Jersey Energy Associates, A Limited Partnership | Northeast Energy, LP | Dynegy Northeast Generation GP, Inc. | 1% LP Interest |
| 3/5/2020 | Sugar Creek Solar, LLC | ESI Energy, LLC | BTAC Holdingz, LLC | 100% |
| 3/5/2020 | Wilton Wind Energy I, LLC | Woods Wind Funding, LLC | Woods Wind Class A Holdings, LLC | 100% |
| 3/5/2020 3/5/2020 | Woods Wind, LLC Oliver Wind II, LLC | Woods Wind Funding, LLC Woods Wind Funding, LLC | Woods Wind Class A Holdings, LLC Woods Wind Class A Holdings, LLC | 100% 100% |
| 3/5/2020 | Sooner Wind, LLC | Woods Wind Funding, LLC Woods Wind Funding, LLC | Woods Wind Class A Holdings, LLC Woods Wind Class A Holdings, LLC | 100% |
| 3/5/2020 | Oklahoma Wind, LLC | Woods Wind Funding, LLC | Woods Wind Class A Holdings, LLC | 100% |
| | | • | | |

| 3/5/2020 | Wilton Wind Energy I, LLC | Woods Wind Class A Holdings, LLC | Woods Wind, LLC | 100% |
|--|--|---|---|--|
| 3/5/2020 | Sooner Wind, LLC | Woods Wind Class A Holdings, LLC | Woods Wind, LLC | 100% |
| 3/5/2020 | Oklahoma Wind, LLC | Woods Wind Class A Holdings, LLC | Woods Wind, LLC | 100% |
| 3/5/2020 | Blue Summit III Wind, LLC | Blue Summit Wind III Portfolio, LLC | Blue Summit Wind III Funding, LLC | 95% |
| 3/5/2020 | Blue Summit III Wind, LLC | Blue Summit Wind III Funding, LLC | Pine Brooke, LLC | 95% |
| 3/16/2020 | Pine Brooke Class A Holdings, LLC | Blue Summit Wind III Funding, LLC | ESI Energy, LLC | 100% |
| 3/22/2020 | Harmony Florida Solar, LLC | ESI Energy, LLC | Pine Brooke, LLC | 100% |
| 3/22/2020 | Taylor Creek Solar, LLC | ESI Energy, LLC | Pine Brooke, LLC | 100% |
| 3/24/2020 | NextEra Energy Qualified Opportunity Zone Business III, LLC | NextEra Energy Qualified Opportunity Fund, LLC | ESI Energy, LLC | 99% |
| 3/24/2020 | NextEra Energy Qualified Opportunity Zone Business III, LLC | ESI Energy, LLC | NextEra Qualified Opportunity Fund II, LLC | 99% |
| 3/26/2020 3/26/2020 | Blythe Solar III, LLC Blythe Solar IV, LLC | Blythe Solar Holdings III-IV, LLC | ESI Energy, LLC | 100% 100% |
| 3/26/2020 | | Blythe Solar Holdings III-IV, LLC | ESI Energy, LLC | 100% |
| 3/26/2020 | Blythe Solar III, LLC Blythe Solar IV, LLC | ESI Energy, LLC ESI Energy, LLC | Red Sky Solar, LLC Red Sky Solar, LLC | 100% |
| 3/20/2020 | Blyttle Golar IV, LLC | Loi Lifeigy, LLC | Ned Sky Solar, LLG | 10070 |
| 3/20/2020 | Kitscoty Wind, LP | Métis Economic Trade and Industries Services Corporation | Kitscoty Wind LP, ULC | 25% |
| | | | | |
| 3/20/2020 | Heritage Wind, LP | Métis Economic Trade and Industries Services Corporation | Heritage Wind LP, ULC | 25% |
| 2/20/2020 | Ded Deer Colon I D | Métic Economic Trade and Industries Convises Corneration | Ded Deer Color I D. I II C | 250/ |
| 3/20/2020 | Red Deer Solar, LP | Métis Economic Trade and Industries Services Corporation | Red Deer Solar LP, ULC | 25% |
| 3/30/2020 | Pine Brooke Funding, LLC | Blue Summit Wind III Funding, LLC | ESI Energy, LLC | 100% |
| 3/30/2020 | Pine Brooke Class A Holdings, LLC Horse Ridge Wind, LLC | ESI Energy, LLC | Pine Brooke Funding, LLC | 100% |
| 3/31/2020 4/1/2020 | • | BNP Paribas US Wholesale Holdings, Corp. | Capricorn Ridge Power Seller, LLC | 33.3% Class B 100% |
| 4/1/2020 | Trans Bay Funding II LLC | NextEra Energy Transmission, LLC | Bay Area Transmission Holdings, LLC | 100% 100% Class B |
| 5/1/2020 | Red Sky Solar, LLC | Red Sky Solar Class A Holdings, LLC Central States Wind, LLC | JPM Capital Corporation Central States Wind Holdings, LLC | 100% Class B |
| 5/1/2020 | Butler Ridge Wind Energy Center, LLC | Central States Wind, LLC Central States Wind Holdings, LLC | 3 . | 100% |
| 5/1/2020 | Butler Ridge Wind Energy Center, LLC | Central States Willia Holdings, LLC | ESI Energy, LLC | 100% |
| 5/1/2020 | Blue Summit Interconnection, LLC | Blue Summit Wind, LLC | Blue Summit III Wind, LLC | 25% |
| | | Blue Summit II Wind, LLC | | 25% |
| | | Blue Summit Storage, LLC | | 25% |
| 5/8/2020 | Pine Brooke Funding, LLC | ESI Energy, LLC | Renewable Portfolio Holdings, LLC | 100% |
| 5/11/2020 | Grant County Solar, LLC | ESI Energy, LLC | Grant County Solar Holdings, LLC | 100% |
| 5/15/2020 | Minco Wind, LLC | Minco Redwood Holdings, LLC | Redwood Trails Wind, LLC | 100% |
| 5/15/2020 | Minco Wind II, LLC | Minco Redwood Holdings, LLC | Redwood Trails Wind, LLC | 100% |
| 5/15/2020 | Butler Ridge Wind Energy Center, LLC | ESI Energy, LLC | Redwood Trails Wind Holdings, LLC | 100% |
| 5/15/2020 | Butler Ridge Wind Energy Center, LLC | Redwood Trails Wind Holdings, LLC | Redwood Trails Wind, LLC | 100% |
| 5/15/2020 | Minco Wind Interconnection Services, LLC | Minco Redwood Holdings, LLC | Minco Wind, LLC | 50% |
| 5/15/2020 | Minco Wind Interconnection Services, LLC | Minco Redwood Holdings, LLC | Minco Wind II, LLC | 50% |
| 5/15/2020 | Minco Wind, LLC | Minco Redwood Holdings, LLC | Redwood Trail Wind, LLC | 100% |
| 5/15/2020 | Minco Wind II, LLC | Minco Redwood Holdings, LLC | Redwood Trails Wind, LLC | 100% |
| 5/15/2020 | Minco Redwood Holdings, LLC | Redwood Trails Wind, LLC | Redwood Trails Wind Holdings, LLC | 100% |
| 5/15/2020 | Minco Redwood Holdings, LLC | Redwood Trails Wind Holdings, LLC | ESI Energy, LLC | 100% |
| 5/15/2020 | Minco Wind, LLC | Redwood Trails Wind, LLC | Redwood Trails Wind Holdings, LLC | 100% |
| 5/15/2020 | Minco Wind, LLC | Redwood Trails Wind Holdings, LLC | ESI Energy, LLC | 100% |
| 5/20/2020 | Pine Brooke, LLC | Pine Brooke Class A Holdings, LLC | BAL Investment & Advisory, Inc. | 100% Class B |
| 6/2/2020 | FPL Energy Oklahoma Wind Finance, LLC | FPL Energy Oklahoma Wind, LLC | Oklahoma Wind, LLC | 100% |
| 6/2/2020 | Woods Wind Holdings, LLC | FPL Energy Oklahoma Wind, LLC | FPL Energy Sooner Wind, LLC | 25% |
| 6/2/2020 | Woods Wind Holdings, LLC | FPL Energy Oklahoma Wind, LLC | FPL Energy Burleigh County Wind, LLC | 25% |
| 6/2/2020 | Woods Wind Holdings, LLC | FPL Energy Oklahoma Wind, LLC | Woods Wind Funding, LLC | 25% |
| 6/2/2020 | Woods Wind Holdings, LLC | FPL Energy Oklahoma Wind, LLC | FPL Energy Oklahoma Wind, LLC | 25% |
| 6/3/2020 | | Wheatridge Wind Holdings, LLC | | |
| 6/3/2020 | Wheatridge Wind II, LLC | | ESI Energy, LLC | 100% |
| | Jordan Creek Wind Farm, LLC | NextEra Energy Renewables Holdings, LLC | ESI Energy, LLC | 100% 100% |
| 6/3/2020 | Jordan Creek Wind Farm, LLC Northern Divide Wind, LLC | NextEra Energy Renewables Holdings, LLC ESI Energy, LLC | ESI Energy, LLC Rose Wind Funding, LLC | 100% 100% 100% |
| 6/3/2020 6/3/2020 | Jordan Creek Wind Farm, LLC Northern Divide Wind, LLC Northern Divide Wind, LLC | NextEra Energy Renewables Holdings, LLC ESI Energy, LLC Rose Wind Funding, LLC | ESI Energy, LLC Rose Wind Funding, LLC Rose Wind Holdings, LLC | 100% 100% 100% 100% |
| 6/3/2020 6/3/2020 6/3/2020 | Jordan Creek Wind Farm, LLC Northern Divide Wind, LLC Northern Divide Wind, LLC Northern Divide Wind, LLC | NextEra Energy Renewables Holdings, LLC ESI Energy, LLC Rose Wind Funding, LLC Rose Wind Holdings, LLC | ESI Energy, LLC Rose Wind Funding, LLC Rose Wind Holdings, LLC Rose Wind Class A Holdings, LLC | 100% 100% 100% 100% 100% |
| 6/3/2020 6/3/2020 6/3/2020 6/3/2020 | Jordan Creek Wind Farm, LLC Northern Divide Wind, LLC Northern Divide Wind, LLC Northern Divide Wind, LLC Northern Divide Wind, LLC | NextEra Energy Renewables Holdings, LLC ESI Energy, LLC Rose Wind Funding, LLC Rose Wind Holdings, LLC Rose Wind Class A Holdings, LLC | ESI Energy, LLC Rose Wind Funding, LLC Rose Wind Holdings, LLC Rose Wind Class A Holdings, LLC Rose Wind, LLC | 100% 100% 100% 100% 100% 100% |
| 6/3/2020 6/3/2020 6/3/2020 6/3/2020 6/3/2020 | Jordan Creek Wind Farm, LLC Northern Divide Wind, LLC Jordan Creek Wind Farm, LLC | NextEra Energy Renewables Holdings, LLC ESI Energy, LLC Rose Wind Funding, LLC Rose Wind Holdings, LLC Rose Wind Class A Holdings, LLC ESI Energy, LLC | ESI Energy, LLC Rose Wind Funding, LLC Rose Wind Holdings, LLC Rose Wind Class A Holdings, LLC Rose Wind, LLC Rose Wind Funding, LLC | 100% 100% 100% 100% 100% 100% 100% |
| 6/3/2020 6/3/2020 6/3/2020 6/3/2020 6/3/2020 6/3/2020 | Jordan Creek Wind Farm, LLC Northern Divide Wind, LLC Northern Divide Wind, LLC Northern Divide Wind, LLC Northern Divide Wind, LLC Jordan Creek Wind Farm, LLC Jordan Creek Wind Farm, LLC | NextEra Energy Renewables Holdings, LLC ESI Energy, LLC Rose Wind Funding, LLC Rose Wind Holdings, LLC Rose Wind Class A Holdings, LLC ESI Energy, LLC Rose Wind Funding, LLC | ESI Energy, LLC Rose Wind Funding, LLC Rose Wind Holdings, LLC Rose Wind Class A Holdings, LLC Rose Wind, LLC Rose Wind Funding, LLC Rose Wind Funding, LLC | 100% 100% 100% 100% 100% 100% 100% |
| 6/3/2020 6/3/2020 6/3/2020 6/3/2020 6/3/2020 6/3/2020 6/3/2020 | Jordan Creek Wind Farm, LLC Northern Divide Wind, LLC Northern Divide Wind, LLC Northern Divide Wind, LLC Northern Divide Wind, LLC Jordan Creek Wind Farm, LLC Jordan Creek Wind Farm, LLC Jordan Creek Wind Farm, LLC | NextEra Energy Renewables Holdings, LLC ESI Energy, LLC Rose Wind Funding, LLC Rose Wind Holdings, LLC Rose Wind Class A Holdings, LLC ESI Energy, LLC Rose Wind Funding, LLC Rose Wind Holdings, LLC | ESI Energy, LLC Rose Wind Funding, LLC Rose Wind Holdings, LLC Rose Wind Class A Holdings, LLC Rose Wind, LLC Rose Wind Funding, LLC Rose Wind Holdings, LLC Rose Wind Class A Holdings, LLC | 100% 100% 100% 100% 100% 100% 100% 100% |
| 6/3/2020 6/3/2020 6/3/2020 6/3/2020 6/3/2020 6/3/2020 6/3/2020 6/3/2020 | Jordan Creek Wind Farm, LLC Northern Divide Wind, LLC Northern Divide Wind, LLC Northern Divide Wind, LLC Northern Divide Wind, LLC Jordan Creek Wind Farm, LLC | NextEra Energy Renewables Holdings, LLC ESI Energy, LLC Rose Wind Funding, LLC Rose Wind Holdings, LLC Rose Wind Class A Holdings, LLC ESI Energy, LLC Rose Wind Funding, LLC Rose Wind Holdings, LLC Rose Wind Holdings, LLC | ESI Energy, LLC Rose Wind Funding, LLC Rose Wind Holdings, LLC Rose Wind Class A Holdings, LLC Rose Wind, LLC Rose Wind Funding, LLC Rose Wind Holdings, LLC Rose Wind Class A Holdings, LLC Rose Wind Class A Holdings, LLC | 100% 100% 100% 100% 100% 100% 100% 100% |
| 6/3/2020 6/3/2020 6/3/2020 6/3/2020 6/3/2020 6/3/2020 6/3/2020 6/3/2020 6/3/2020 | Jordan Creek Wind Farm, LLC Northern Divide Wind, LLC Northern Divide Wind, LLC Northern Divide Wind, LLC Northern Divide Wind, LLC Jordan Creek Wind Farm, LLC Wheatridge Wind II, LLC | NextEra Energy Renewables Holdings, LLC ESI Energy, LLC Rose Wind Funding, LLC Rose Wind Holdings, LLC Rose Wind Class A Holdings, LLC ESI Energy, LLC Rose Wind Funding, LLC Rose Wind Holdings, LLC Rose Wind Holdings, LLC | ESI Energy, LLC Rose Wind Funding, LLC Rose Wind Holdings, LLC Rose Wind Class A Holdings, LLC Rose Wind, LLC Rose Wind Holdings, LLC Rose Wind Holdings, LLC Rose Wind Holdings, LLC Rose Wind Class A Holdings, LLC Rose Wind, LLC Rose Wind, LLC | 100% 100% 100% 100% 100% 100% 100% 100% |
| 6/3/2020 6/3/2020 6/3/2020 6/3/2020 6/3/2020 6/3/2020 6/3/2020 6/3/2020 6/3/2020 6/3/2020 | Jordan Creek Wind Farm, LLC Northern Divide Wind, LLC Northern Divide Wind, LLC Northern Divide Wind, LLC Northern Divide Wind, LLC Jordan Creek Wind Farm, LLC Jordan Creek Wind Farm, LLC Jordan Creek Wind Farm, LLC Wheatridge Wind II, LLC Wheatridge Wind II, LLC | NextEra Energy Renewables Holdings, LLC ESI Energy, LLC Rose Wind Funding, LLC Rose Wind Holdings, LLC Rose Wind Class A Holdings, LLC ESI Energy, LLC Rose Wind Funding, LLC Rose Wind Holdings, LLC Rose Wind Class A Holdings, LLC Rose Wind Fundings, LLC Rose Wind Fundings, LLC ESI Energy, LLC Rose Wind Funding, LLC | ESI Energy, LLC Rose Wind Funding, LLC Rose Wind Holdings, LLC Rose Wind Class A Holdings, LLC Rose Wind, LLC Rose Wind Funding, LLC Rose Wind Holdings, LLC Rose Wind Class A Holdings, LLC Rose Wind, LLC Rose Wind Funding, LLC Rose Wind Funding, LLC Rose Wind Funding, LLC Rose Wind Holdings, LLC | 100% 100% 100% 100% 100% 100% 100% 100% |
| 6/3/2020 6/3/2020 6/3/2020 6/3/2020 6/3/2020 6/3/2020 6/3/2020 6/3/2020 6/3/2020 6/3/2020 6/3/2020 | Jordan Creek Wind Farm, LLC Northern Divide Wind, LLC Northern Divide Wind, LLC Northern Divide Wind, LLC Northern Divide Wind, LLC Jordan Creek Wind Farm, LLC Wheatridge Wind II, LLC Wheatridge Wind II, LLC Wheatridge Wind II, LLC | NextEra Energy Renewables Holdings, LLC ESI Energy, LLC Rose Wind Funding, LLC Rose Wind Holdings, LLC Rose Wind Class A Holdings, LLC ESI Energy, LLC Rose Wind Funding, LLC Rose Wind Holdings, LLC Rose Wind Holdings, LLC Rose Wind Funding, LLC Rose Wind Funding, LLC Rose Wind Funding, LLC Rose Wind Funding, LLC Rose Wind Holdings, LLC Rose Wind Holdings, LLC | ESI Energy, LLC Rose Wind Funding, LLC Rose Wind Holdings, LLC Rose Wind Class A Holdings, LLC Rose Wind, LLC Rose Wind Funding, LLC Rose Wind Holdings, LLC Rose Wind Class A Holdings, LLC Rose Wind, LLC Rose Wind Funding, LLC Rose Wind Funding, LLC Rose Wind Funding, LLC Rose Wind Holdings, LLC Rose Wind Holdings, LLC | 100% 100% 100% 100% 100% 100% 100% 100% |
| 6/3/2020 6/3/2020 6/3/2020 6/3/2020 6/3/2020 6/3/2020 6/3/2020 6/3/2020 6/3/2020 6/3/2020 6/3/2020 | Jordan Creek Wind Farm, LLC Northern Divide Wind, LLC Northern Divide Wind, LLC Northern Divide Wind, LLC Northern Divide Wind, LLC Jordan Creek Wind Farm, LLC Wheatridge Wind II, LLC | NextEra Energy Renewables Holdings, LLC ESI Energy, LLC Rose Wind Funding, LLC Rose Wind Holdings, LLC Rose Wind Class A Holdings, LLC ESI Energy, LLC Rose Wind Funding, LLC Rose Wind Holdings, LLC Rose Wind Class A Holdings, LLC ESI Energy, LLC Rose Wind Funding, LLC Rose Wind Funding, LLC ESI Energy, LLC Rose Wind Funding, LLC Rose Wind Funding, LLC Rose Wind Funding, LLC Rose Wind Foldings, LLC Rose Wind Class A Holdings, LLC | ESI Energy, LLC Rose Wind Funding, LLC Rose Wind Holdings, LLC Rose Wind Class A Holdings, LLC Rose Wind, LLC Rose Wind Funding, LLC Rose Wind Holdings, LLC Rose Wind Class A Holdings, LLC Rose Wind Funding, LLC Rose Wind Funding, LLC Rose Wind Holdings, LLC Rose Wind Holdings, LLC Rose Wind Class A Holdings, LLC Rose Wind Class A Holdings, LLC Rose Wind Class A Holdings, LLC Rose Wind, LLC | 100% 100% 100% 100% 100% 100% 100% 100% |
| 6/3/2020 6/3/2020 6/3/2020 6/3/2020 6/3/2020 6/3/2020 6/3/2020 6/3/2020 6/3/2020 6/3/2020 6/3/2020 6/3/2020 6/3/2020 6/3/2020 | Jordan Creek Wind Farm, LLC Northern Divide Wind, LLC Northern Divide Wind, LLC Northern Divide Wind, LLC Northern Divide Wind, LLC Jordan Creek Wind Farm, LLC Wheatridge Wind II, LLC Wheatridge Wind II, LLC Wheatridge Wind II, LLC Wheatridge Wind II, LLC Sanford Airport Solar, LLC | NextEra Energy Renewables Holdings, LLC ESI Energy, LLC Rose Wind Funding, LLC Rose Wind Holdings, LLC Rose Wind Class A Holdings, LLC ESI Energy, LLC Rose Wind Funding, LLC Rose Wind Funding, LLC Rose Wind Holdings, LLC Rose Wind Class A Holdings, LLC ESI Energy, LLC Rose Wind Funding, LLC Rose Wind Holdings, LLC Rose Wind Funding, LLC Rose Wind Holdings, LLC Rose Wind Class A Holdings, LLC Rose Wind Class A Holdings, LLC NextEra Energy Renewables Holdings, LLC | ESI Energy, LLC Rose Wind Funding, LLC Rose Wind Holdings, LLC Rose Wind Class A Holdings, LLC Rose Wind, LLC Rose Wind Funding, LLC Rose Wind Holdings, LLC Rose Wind Class A Holdings, LLC Rose Wind LLC Rose Wind Funding, LLC Rose Wind Holdings, LLC Rose Wind Funding, LLC Rose Wind Class A Holdings, LLC Rose Wind Class A Holdings, LLC Rose Wind Class A Holdings, LLC Rose Wind, LLC ESI Energy, LLC | 100% 100% 100% 100% 100% 100% 100% 100% |
| 6/3/2020 6/3/2020 6/3/2020 6/3/2020 6/3/2020 6/3/2020 6/3/2020 6/3/2020 6/3/2020 6/3/2020 6/3/2020 6/3/2020 6/3/2020 6/16/2020 6/16/2020 | Jordan Creek Wind Farm, LLC Northern Divide Wind, LLC Northern Divide Wind, LLC Northern Divide Wind, LLC Northern Divide Wind, LLC Jordan Creek Wind Farm, LLC Wheatridge Wind II, LLC Wheatridge Wind II, LLC Wheatridge Wind II, LLC Wheatridge Wind II, LLC Sanford Airport Solar, LLC Sanford Airport Solar, LLC | NextEra Energy Renewables Holdings, LLC ESI Energy, LLC Rose Wind Funding, LLC Rose Wind Holdings, LLC Rose Wind Class A Holdings, LLC ESI Energy, LLC Rose Wind Funding, LLC Rose Wind Funding, LLC Rose Wind Holdings, LLC Rose Wind Glass A Holdings, LLC ESI Energy, LLC Rose Wind Funding, LLC Rose Wind Holdings, LLC Rose Wind Funding, LLC Rose Wind Class A Holdings, LLC Rose Wind Class A Holdings, LLC Rose Wind Class A Holdings, LLC Rose Energy Renewables Holdings, LLC ESI Energy, LLC | ESI Energy, LLC Rose Wind Funding, LLC Rose Wind Holdings, LLC Rose Wind Class A Holdings, LLC Rose Wind, LLC Rose Wind Funding, LLC Rose Wind Holdings, LLC Rose Wind Class A Holdings, LLC Rose Wind LLC Rose Wind Funding, LLC Rose Wind Funding, LLC Rose Wind Funding, LLC Rose Wind Funding, LLC Rose Wind Class A Holdings, LLC Rose Wind Class A Holdings, LLC Rose Wind, LLC | 100% 100% 100% 100% 100% 100% 100% 100% |
| 6/3/2020 6/3/2020 6/3/2020 6/3/2020 6/3/2020 6/3/2020 6/3/2020 6/3/2020 6/3/2020 6/3/2020 6/3/2020 6/3/2020 6/16/2020 6/16/2020 6/16/2020 | Jordan Creek Wind Farm, LLC Northern Divide Wind, LLC Northern Divide Wind, LLC Northern Divide Wind, LLC Northern Divide Wind, LLC Jordan Creek Wind Farm, LLC Wheatridge Wind II, LLC Wheatridge Wind II, LLC Wheatridge Wind II, LLC Sanford Airport Solar, LLC Sanford Airport Solar, LLC Sanford Airport Solar, LLC | NextEra Energy Renewables Holdings, LLC ESI Energy, LLC Rose Wind Funding, LLC Rose Wind Holdings, LLC Rose Wind Class A Holdings, LLC ESI Energy, LLC Rose Wind Funding, LLC Rose Wind Funding, LLC Rose Wind Glass A Holdings, LLC ESI Energy, LLC Rose Wind Funding, LLC Rose Wind Funding, LLC Rose Wind Funding, LLC Rose Wind Funding, LLC Rose Wind Holdings, LLC Rose Wind Class A Holdings, LLC Rose Wind Class A Holdings, LLC Rose Inergy, LLC Rose Wind Class A Holdings, LLC Rose Energy, LLC Rose Wind Class A Holdings, LLC Rose Wind Class A Holdings, LLC Rose Wind Class A Holdings, LLC | ESI Energy, LLC Rose Wind Funding, LLC Rose Wind Holdings, LLC Rose Wind Class A Holdings, LLC Rose Wind Funding, LLC Rose Wind Funding, LLC Rose Wind Holdings, LLC Rose Wind Class A Holdings, LLC Rose Wind Funding, LLC Rose Wind Funding, LLC Rose Wind Funding, LLC Rose Wind Holdings, LLC Rose Wind LC Rose Wind Holdings, LLC Rose Wind LLC Rose Wind Class A Holdings, LLC Rose Wind LLC ESI Energy, LLC Renewable Portfolio Holdings, LLC Pine Brooke Funding, LLC | 100% 100% 100% 100% 100% 100% 100% 100% |
| 6/3/2020 6/3/2020 6/3/2020 6/3/2020 6/3/2020 6/3/2020 6/3/2020 6/3/2020 6/3/2020 6/3/2020 6/3/2020 6/3/2020 6/16/2020 6/16/2020 6/16/2020 6/16/2020 | Jordan Creek Wind Farm, LLC Northern Divide Wind, LLC Jordan Creek Wind Farm, LLC Jordan Creek Wind Farm, LLC Jordan Creek Wind Farm, LLC Wheatridge Wind II, LLC Wheatridge Wind II, LLC Wheatridge Wind II, LLC Wheatridge Wind II, LLC Sanford Airport Solar, LLC Sanford Airport Solar, LLC Sanford Airport Solar, LLC Sanford Airport Solar, LLC | NextEra Energy Renewables Holdings, LLC ESI Energy, LLC Rose Wind Funding, LLC Rose Wind Holdings, LLC Rose Wind Class A Holdings, LLC ESI Energy, LLC Rose Wind Funding, LLC Rose Wind Funding, LLC Rose Wind Holdings, LLC Rose Wind Holdings, LLC Rose Wind Funding, LLC Rose Wind Fundings, LLC Rose Wind Class A Holdings, LLC NextEra Energy Renewables Holdings, LLC ESI Energy, LLC Renewable Portfolio Holdings, LLC Pine Brooke Funding, LLC | ESI Energy, LLC Rose Wind Funding, LLC Rose Wind Holdings, LLC Rose Wind Class A Holdings, LLC Rose Wind, LLC Rose Wind Funding, LLC Rose Wind Holdings, LLC Rose Wind Holdings, LLC Rose Wind Class A Holdings, LLC Rose Wind Funding, LLC Rose Wind Funding, LLC Rose Wind Fundings, LLC Rose Wind Holdings, LLC Rose Wind LLC Rose Wind Class A Holdings, LLC Rose Wind, LLC Rose Wind, LLC ESI Energy, LLC Renewable Portfolio Holdings, LLC Pine Brooke Funding, LLC | 100% 100% 100% 100% 100% 100% 100% 100% |
| 6/3/2020 6/3/2020 6/3/2020 6/3/2020 6/3/2020 6/3/2020 6/3/2020 6/3/2020 6/3/2020 6/3/2020 6/3/2020 6/16/2020 6/16/2020 6/16/2020 6/16/2020 6/16/2020 | Jordan Creek Wind Farm, LLC Northern Divide Wind, LLC Jordan Creek Wind Farm, LLC Jordan Creek Wind Farm, LLC Jordan Creek Wind Farm, LLC Wheatridge Wind II, LLC Wheatridge Wind II, LLC Wheatridge Wind II, LLC Wheatridge Wind II, LLC Sanford Airport Solar, LLC | NextEra Energy Renewables Holdings, LLC ESI Energy, LLC Rose Wind Funding, LLC Rose Wind Holdings, LLC Rose Wind Class A Holdings, LLC ESI Energy, LLC Rose Wind Funding, LLC Rose Wind Funding, LLC Rose Wind Glass A Holdings, LLC ESI Energy, LLC Rose Wind Funding, LLC Rose Wind Foldings, LLC Rose Wind Foldings, LLC Rose Wind Funding, LLC Rose Wind Funding, LLC Rose Wind Funding, LLC Rose Wind Funding, LLC Rose Wind Fundings, LLC Rose Wind Fundings, LLC Rose Wind Fundings, LLC ESI Energy, LLC ESI Energy, LLC ESI Energy, LLC ESI Energy, LLC | ESI Energy, LLC Rose Wind Funding, LLC Rose Wind Holdings, LLC Rose Wind Class A Holdings, LLC Rose Wind, LLC Rose Wind Funding, LLC Rose Wind Holdings, LLC Rose Wind Holdings, LLC Rose Wind Class A Holdings, LLC Rose Wind Funding, LLC Rose Wind Holdings, LLC Rose Wind LLC ESI Energy, LLC Renewable Portfolio Holdings, LLC Pine Brooke Class A Holdings, LLC Renewable Portfolio Holdings, LLC Renewable Portfolio Holdings, LLC | 100% 100% 100% 100% 100% 100% 100% 100% |
| 6/3/2020 6/3/2020 6/3/2020 6/3/2020 6/3/2020 6/3/2020 6/3/2020 6/3/2020 6/3/2020 6/3/2020 6/3/2020 6/16/2020 6/16/2020 6/16/2020 6/16/2020 6/16/2020 6/16/2020 | Jordan Creek Wind Farm, LLC Northern Divide Wind, LLC Jordan Creek Wind Farm, LLC Jordan Creek Wind Farm, LLC Jordan Creek Wind Farm, LLC Wheatridge Wind II, LLC Wheatridge Wind II, LLC Wheatridge Wind II, LLC Wheatridge Wind II, LLC Sanford Airport Solar, LLC Saint Solar, LLC Saint Solar, LLC | NextEra Energy Renewables Holdings, LLC ESI Energy, LLC Rose Wind Funding, LLC Rose Wind Holdings, LLC Rose Wind Class A Holdings, LLC ESI Energy, LLC Rose Wind Funding, LLC Rose Wind Holdings, LLC Rose Wind Holdings, LLC Rose Wind Class A Holdings, LLC ESI Energy, LLC Rose Wind Funding, LLC ESI Energy, LLC Rose Wind Holdings, LLC Rose Wind Holdings, LLC Rose Wind Holdings, LLC Rose Wind Funding, LLC Rose Wind Class A Holdings, LLC Rest Energy Renewables Holdings, LLC ESI Energy, LLC Renewable Portfolio Holdings, LLC ESI Energy, LLC Renewable Portfolio Holdings, LLC Renewable Portfolio Holdings, LLC | ESI Energy, LLC Rose Wind Funding, LLC Rose Wind Holdings, LLC Rose Wind Class A Holdings, LLC Rose Wind, LLC Rose Wind Funding, LLC Rose Wind Funding, LLC Rose Wind Foldings, LLC Rose Wind Funding, LLC Rose Wind Funding, LLC Rose Wind Holdings, LLC Rose Wind, LLC ESI Energy, LLC Renewable Portfolio Holdings, LLC Pine Brooke Funding, LLC Renewable Portfolio Holdings, LLC | 100% 100% 100% 100% 100% 100% 100% 100% |
| 6/3/2020 6/3/2020 6/3/2020 6/3/2020 6/3/2020 6/3/2020 6/3/2020 6/3/2020 6/3/2020 6/3/2020 6/3/2020 6/16/2020 6/16/2020 6/16/2020 6/16/2020 6/16/2020 6/16/2020 6/16/2020 6/16/2020 | Jordan Creek Wind Farm, LLC Northern Divide Wind, LLC Jordan Creek Wind Farm, LLC Jordan Creek Wind Farm, LLC Jordan Creek Wind Farm, LLC Wheatridge Wind II, LLC Wheatridge Wind II, LLC Wheatridge Wind II, LLC Wheatridge Wind II, LLC Sanford Airport Solar, LLC Saint Solar, LLC Saint Solar, LLC Saint Solar, LLC | NextEra Energy Renewables Holdings, LLC ESI Energy, LLC Rose Wind Funding, LLC Rose Wind Holdings, LLC Rose Wind Class A Holdings, LLC ESI Energy, LLC Rose Wind Funding, LLC Rose Wind Funding, LLC Rose Wind Holdings, LLC Rose Wind Class A Holdings, LLC ESI Energy, LLC Rose Wind Funding, LLC ESI Energy, LLC Rose Wind Holdings, LLC Rose Wind Funding, LLC Rose Wind Holdings, LLC Rose Wind Class A Holdings, LLC Rose Wind Class A Holdings, LLC Rose Wind Class A Holdings, LLC ESI Energy, LLC Renewable Portfolio Holdings, LLC ESI Energy, LLC Renewable Portfolio Holdings, LLC Pine Brooke Funding, LLC Pine Brooke Funding, LLC | ESI Energy, LLC Rose Wind Funding, LLC Rose Wind Holdings, LLC Rose Wind Class A Holdings, LLC Rose Wind, LLC Rose Wind Funding, LLC Rose Wind Funding, LLC Rose Wind Holdings, LLC Rose Wind Class A Holdings, LLC Rose Wind Holdings, LLC Rose Wind Holdings, LLC Rose Wind Holdings, LLC Rose Wind Class A Holdings, LLC Rose Wind Class A Holdings, LLC Rose Wind Class A Holdings, LLC Pine Brooke Funding, LLC Renewable Portfolio Holdings, LLC | 100% 100% 100% 100% 100% 100% 100% 100% |
| 6/3/2020 6/3/2020 6/3/2020 6/3/2020 6/3/2020 6/3/2020 6/3/2020 6/3/2020 6/3/2020 6/3/2020 6/3/2020 6/16/2020 6/16/2020 6/16/2020 6/16/2020 6/16/2020 6/16/2020 6/16/2020 6/16/2020 6/16/2020 6/16/2020 | Jordan Creek Wind Farm, LLC Northern Divide Wind, LLC Northern Divide Wind, LLC Northern Divide Wind, LLC Northern Divide Wind, LLC Jordan Creek Wind Farm, LLC Wheatridge Wind II, LLC Wheatridge Wind II, LLC Wheatridge Wind II, LLC Wheatridge Wind II, LLC Sanford Airport Solar, LLC Sanford Airport Solar, LLC Sanford Airport Solar, LLC Sanford Airport Solar, LLC Saint Solar, LLC Ponderosa Wind, LLC | NextEra Energy Renewables Holdings, LLC ESI Energy, LLC Rose Wind Funding, LLC Rose Wind Holdings, LLC Rose Wind Class A Holdings, LLC ESI Energy, LLC Rose Wind Funding, LLC Rose Wind Holdings, LLC Rose Wind Holdings, LLC Rose Wind Class A Holdings, LLC Rose Wind Class A Holdings, LLC Rose Wind Class A Holdings, LLC Renewable Portfolio Holdings, LLC Pine Brooke Funding, LLC Renewable Portfolio Holdings, LLC Pine Brooke Funding, LLC ESI Energy, LLC ESI Energy, LLC | ESI Energy, LLC Rose Wind Funding, LLC Rose Wind Holdings, LLC Rose Wind Class A Holdings, LLC Rose Wind, LLC Rose Wind Funding, LLC Rose Wind Funding, LLC Rose Wind Holdings, LLC Rose Wind Funding, LLC Rose Wind Funding, LLC Rose Wind Funding, LLC Rose Wind Class A Holdings, LLC Rose Wind Funding, LLC Rose Wind Class A Holdings, LLC Rose Wind Class A Holdings, LLC Rose Wind, LLC ESI Energy, LLC Renewable Portfolio Holdings, LLC Pine Brooke Funding, LLC Pine Brooke Funding, LLC Pine Brooke Funding, LLC Pine Brooke Class A Holdings, LLC Pine Brooke Class A Holdings, LLC Renewable Portfolio Holdings, LLC Renewable Portfolio Holdings, LLC Renewable Portfolio Holdings, LLC Renewable Portfolio Holdings, LLC | 100% 100% 100% 100% 100% 100% 100% 100% |
| 6/3/2020 6/3/2020 6/3/2020 6/3/2020 6/3/2020 6/3/2020 6/3/2020 6/3/2020 6/3/2020 6/3/2020 6/3/2020 6/3/2020 6/16/2020 6/16/2020 6/16/2020 6/16/2020 6/16/2020 6/16/2020 6/16/2020 6/16/2020 6/16/2020 6/16/2020 6/16/2020 | Jordan Creek Wind Farm, LLC Northern Divide Wind, LLC Jordan Creek Wind Farm, LLC Wheatridge Wind II, LLC Wheatridge Wind II, LLC Wheatridge Wind II, LLC Wheatridge Wind II, LLC Sanford Airport Solar, LLC Sanford Airport Solar, LLC Sanford Airport Solar, LLC Saint Solar, LLC Saint Solar, LLC Saint Solar, LLC Saint Solar, LLC Ponderosa Wind, LLC Ponderosa Wind, LLC | NextEra Energy Renewables Holdings, LLC ESI Energy, LLC Rose Wind Funding, LLC Rose Wind Holdings, LLC Rose Wind Class A Holdings, LLC ESI Energy, LLC Rose Wind Funding, LLC Rose Wind Funding, LLC Rose Wind Glass A Holdings, LLC ESI Energy, LLC Rose Wind Funding, LLC Rose Wind Class A Holdings, LLC Rose Wind Class A Holdings, LLC RestEra Energy, LLC Renewable Portfolio Holdings, LLC ESI Energy, LLC Renewable Portfolio Holdings, LLC Pine Brooke Funding, LLC ESI Energy, LLC Renewable Portfolio Holdings, LLC ESI Energy, LLC Renewable Portfolio Holdings, LLC ESI Energy, LLC Renewable Portfolio Holdings, LLC | ESI Energy, LLC Rose Wind Funding, LLC Rose Wind Holdings, LLC Rose Wind Class A Holdings, LLC Rose Wind, LLC Rose Wind Funding, LLC Rose Wind Holdings, LLC Rose Wind Holdings, LLC Rose Wind Glass A Holdings, LLC Rose Wind Funding, LLC Rose Wind Funding, LLC Rose Wind Funding, LLC Rose Wind Fundings, LLC Rose Wind Funding, LLC Rose Wind Class A Holdings, LLC Rose Wind, LLC ESI Energy, LLC Renewable Portfolio Holdings, LLC Pine Brooke Funding, LLC Pine Brooke Funding, LLC Pine Brooke Class A Holdings, LLC Pine Brooke Class A Holdings, LLC Renewable Portfolio Holdings, LLC Pine Brooke Funding, LLC | 100% 100% 100% 100% 100% 100% 100% 100% |
| 6/3/2020 6/3/2020 6/3/2020 6/3/2020 6/3/2020 6/3/2020 6/3/2020 6/3/2020 6/3/2020 6/3/2020 6/3/2020 6/16/2020 6/16/2020 6/16/2020 6/16/2020 6/16/2020 6/16/2020 6/16/2020 6/16/2020 6/16/2020 6/16/2020 6/16/2020 6/16/2020 6/16/2020 | Jordan Creek Wind Farm, LLC Northern Divide Wind, LLC Jordan Creek Wind Farm, LLC Wheatridge Wind II, LLC Wheatridge Wind II, LLC Wheatridge Wind II, LLC Wheatridge Wind II, LLC Sanford Airport Solar, LLC Sanford Airport Solar, LLC Sanford Airport Solar, LLC Saint Solar, LLC Saint Solar, LLC Saint Solar, LLC Ponderosa Wind, LLC Ponderosa Wind, LLC Ponderosa Wind, LLC | NextEra Energy Renewables Holdings, LLC ESI Energy, LLC Rose Wind Funding, LLC Rose Wind Holdings, LLC Rose Wind Class A Holdings, LLC ESI Energy, LLC Rose Wind Funding, LLC Rose Wind Funding, LLC Rose Wind Funding, LLC Rose Wind Glass A Holdings, LLC ESI Energy, LLC Rose Wind Funding, LLC ESI Energy, LLC ESI Energy, LLC ESI Energy, LLC ESI Energy, LLC Renewable Portfolio Holdings, LLC Pine Brooke Funding, LLC ESI Energy, LLC Renewable Portfolio Holdings, LLC Pine Brooke Funding, LLC ESI Energy, LLC Renewable Portfolio Holdings, LLC Pine Brooke Funding, LLC Renewable Portfolio Holdings, LLC Pine Brooke Funding, LLC Pine Brooke Funding, LLC | ESI Energy, LLC Rose Wind Funding, LLC Rose Wind Holdings, LLC Rose Wind Class A Holdings, LLC Rose Wind, LLC Rose Wind Funding, LLC Rose Wind Holdings, LLC Rose Wind Holdings, LLC Rose Wind Holdings, LLC Rose Wind Funding, LLC Rose Wind Funding, LLC Rose Wind Holdings, LLC Rose Wind LLC ESI Energy, LLC Pine Brooke Funding, LLC Pine Brooke Class A Holdings, LLC Pine Brooke Funding, LLC Pine Brooke Class A Holdings, LLC Pine Brooke Class A Holdings, LLC Pine Brooke Class A Holdings, LLC | 100% 100% 100% 100% 100% 100% 100% 100% |
| 6/3/2020 6/3/2020 6/3/2020 6/3/2020 6/3/2020 6/3/2020 6/3/2020 6/3/2020 6/3/2020 6/3/2020 6/3/2020 6/3/2020 6/16/2020 6/16/2020 6/16/2020 6/16/2020 6/16/2020 6/16/2020 6/16/2020 6/16/2020 6/16/2020 6/16/2020 6/16/2020 | Jordan Creek Wind Farm, LLC Northern Divide Wind, LLC Jordan Creek Wind Farm, LLC Wheatridge Wind II, LLC Wheatridge Wind II, LLC Wheatridge Wind II, LLC Wheatridge Wind II, LLC Sanford Airport Solar, LLC Sanford Airport Solar, LLC Sanford Airport Solar, LLC Saint Solar, LLC Saint Solar, LLC Saint Solar, LLC Saint Solar, LLC Ponderosa Wind, LLC Ponderosa Wind, LLC | NextEra Energy Renewables Holdings, LLC ESI Energy, LLC Rose Wind Funding, LLC Rose Wind Holdings, LLC Rose Wind Class A Holdings, LLC ESI Energy, LLC Rose Wind Funding, LLC Rose Wind Funding, LLC Rose Wind Glass A Holdings, LLC ESI Energy, LLC Rose Wind Funding, LLC Rose Wind Class A Holdings, LLC Rose Wind Class A Holdings, LLC RestEra Energy, LLC Renewable Portfolio Holdings, LLC ESI Energy, LLC Renewable Portfolio Holdings, LLC Pine Brooke Funding, LLC ESI Energy, LLC Renewable Portfolio Holdings, LLC ESI Energy, LLC Renewable Portfolio Holdings, LLC ESI Energy, LLC Renewable Portfolio Holdings, LLC | ESI Energy, LLC Rose Wind Funding, LLC Rose Wind Holdings, LLC Rose Wind Class A Holdings, LLC Rose Wind, LLC Rose Wind Funding, LLC Rose Wind Holdings, LLC Rose Wind Holdings, LLC Rose Wind Glass A Holdings, LLC Rose Wind Funding, LLC Rose Wind Funding, LLC Rose Wind Funding, LLC Rose Wind Fundings, LLC Rose Wind Funding, LLC Rose Wind Class A Holdings, LLC Rose Wind, LLC ESI Energy, LLC Renewable Portfolio Holdings, LLC Pine Brooke Funding, LLC Pine Brooke Funding, LLC Pine Brooke Class A Holdings, LLC Pine Brooke Class A Holdings, LLC Renewable Portfolio Holdings, LLC Pine Brooke Funding, LLC | 100% 100% 100% 100% 100% 100% 100% 100% |
| 6/3/2020 6/3/2020 6/3/2020 6/3/2020 6/3/2020 6/3/2020 6/3/2020 6/3/2020 6/3/2020 6/3/2020 6/3/2020 6/16/2020 6/16/2020 6/16/2020 6/16/2020 6/16/2020 6/16/2020 6/16/2020 6/16/2020 6/16/2020 6/16/2020 6/16/2020 6/16/2020 6/16/2020 6/16/2020 | Jordan Creek Wind Farm, LLC Northern Divide Wind, LLC Jordan Creek Wind Farm, LLC Wheatridge Wind II, LLC Wheatridge Wind II, LLC Wheatridge Wind II, LLC Wheatridge Wind II, LLC Sanford Airport Solar, LLC Saint Solar, LLC Saint Solar, LLC Saint Solar, LLC Ponderosa Wind, LLC Ponderosa Wind, LLC Ponderosa Wind, LLC Soldier Creek Wind, LLC | NextEra Energy Renewables Holdings, LLC ESI Energy, LLC Rose Wind Funding, LLC Rose Wind Holdings, LLC Rose Wind Class A Holdings, LLC ESI Energy, LLC Rose Wind Funding, LLC ESI Energy, LLC Rose Wind Funding, LLC ESI Energy, LLC ESI Energy, LLC Renewable Portfolio Holdings, LLC Pine Brooke Funding, LLC ESI Energy, LLC Renewable Portfolio Holdings, LLC Pine Brooke Funding, LLC ESI Energy, LLC Renewable Portfolio Holdings, LLC Pine Brooke Funding, LLC ESI Energy, LLC Renewable Portfolio Holdings, LLC Pine Brooke Funding, LLC ESI Energy, LLC Renewable Portfolio Holdings, LLC Pine Brooke Funding, LLC ESI Energy, LLC Renewable Portfolio Holdings, LLC Pine Brooke Funding, LLC ESI Energy, LLC Renewable Portfolio Holdings, LLC Pine Brooke Funding, LLC ESI Energy, LLC | ESI Energy, LLC Rose Wind Funding, LLC Rose Wind Holdings, LLC Rose Wind Class A Holdings, LLC Rose Wind, LLC Rose Wind Funding, LLC Rose Wind Funding, LLC Rose Wind Holdings, LLC Rose Wind Holdings, LLC Rose Wind Funding, LLC Rose Wind Funding, LLC Rose Wind Holdings, LLC Rose Wind Funding, LLC Rose Wind Funding, LLC Rose Wind LC ESI Energy, LLC Renewable Portfolio Holdings, LLC Pine Brooke Class A Holdings, LLC Renewable Portfolio Holdings, LLC Pine Brooke Class A Holdings, LLC Renewable Portfolio Holdings, LLC Renewable Portfolio Holdings, LLC Renewable Portfolio Holdings, LLC Renewable Portfolio Holdings, LLC Pine Brooke Class A Holdings, LLC Renewable Portfolio Holdings, LLC Renewable Portfolio Holdings, LLC Renewable Portfolio Holdings, LLC Renewable Portfolio Holdings, LLC | 100% 100% 100% 100% 100% 100% 100% 100% |
| 6/3/2020 6/3/2020 6/3/2020 6/3/2020 6/3/2020 6/3/2020 6/3/2020 6/3/2020 6/3/2020 6/3/2020 6/3/2020 6/16/2020 6/16/2020 6/16/2020 6/16/2020 6/16/2020 6/16/2020 6/16/2020 6/16/2020 6/16/2020 6/16/2020 6/16/2020 6/16/2020 6/16/2020 6/16/2020 6/16/2020 6/16/2020 6/16/2020 | Jordan Creek Wind Farm, LLC Northern Divide Wind, LLC Jordan Creek Wind Farm, LLC Wheatridge Wind II, LLC Wheatridge Wind II, LLC Wheatridge Wind II, LLC Wheatridge Wind II, LLC Sanford Airport Solar, LLC Sanford Airport Solar, LLC Sanford Airport Solar, LLC Sanford Airport Solar, LLC Saint Solar, LLC Saint Solar, LLC Saint Solar, LLC Ponderosa Wind, LLC Ponderosa Wind, LLC Ponderosa Wind, LLC Soldier Creek Wind, LLC Soldier Creek Wind, LLC | NextEra Energy Renewables Holdings, LLC ESI Energy, LLC Rose Wind Funding, LLC Rose Wind Holdings, LLC Rose Wind Class A Holdings, LLC ESI Energy, LLC Rose Wind Funding, LLC Rose Wind Funding, LLC Rose Wind Holdings, LLC Rose Wind Holdings, LLC Rose Wind Funding, LLC Rose Wind Funding, LLC ESI Energy, LLC Rose Wind Holdings, LLC Rose Wind Holdings, LLC Rose Wind Funding, LLC Rose Wind Holdings, LLC Rose Wind Class A Holdings, LLC Rose Wind Class A Holdings, LLC ESI Energy, LLC Renewable Portfolio Holdings, LLC ESI Energy, LLC Renewable Portfolio Holdings, LLC Pine Brooke Funding, LLC ESI Energy, LLC Renewable Portfolio Holdings, LLC Pine Brooke Funding, LLC ESI Energy, LLC Renewable Portfolio Holdings, LLC Pine Brooke Funding, LLC ESI Energy, LLC Renewable Portfolio Holdings, LLC ESI Energy, LLC Renewable Portfolio Holdings, LLC Renewable Portfolio Holdings, LLC Renewable Portfolio Holdings, LLC | ESI Energy, LLC Rose Wind Funding, LLC Rose Wind Holdings, LLC Rose Wind Class A Holdings, LLC Rose Wind, LLC Rose Wind Funding, LLC Rose Wind Funding, LLC Rose Wind Funding, LLC Rose Wind Glass A Holdings, LLC Rose Wind Funding, LLC Rose Wind Funding, LLC Rose Wind Holdings, LLC Rose Wind Holdings, LLC Rose Wind Class A Holdings, LLC Rose Wind, LLC ESI Energy, LLC Renewable Portfolio Holdings, LLC Pine Brooke Funding, LLC Pine Brooke Class A Holdings, LLC Pine Brooke Class A Holdings, LLC Pine Brooke Class A Holdings, LLC Pine Brooke Funding, LLC Pine Brooke Funding, LLC Pine Brooke Class A Holdings, LLC Renewable Portfolio Holdings, LLC Pine Brooke Class A Holdings, LLC Renewable Portfolio Holdings, LLC Renewable Portfolio Holdings, LLC Pine Brooke Funding, LLC | 100% 100% 100% 100% 100% 100% 100% 100% |
| 6/3/2020 6/3/2020 6/3/2020 6/3/2020 6/3/2020 6/3/2020 6/3/2020 6/3/2020 6/3/2020 6/3/2020 6/3/2020 6/16/2020 6/16/2020 6/16/2020 6/16/2020 6/16/2020 6/16/2020 6/16/2020 6/16/2020 6/16/2020 6/16/2020 6/16/2020 6/16/2020 6/16/2020 6/16/2020 6/16/2020 6/16/2020 6/16/2020 6/16/2020 6/16/2020 | Jordan Creek Wind Farm, LLC Northern Divide Wind, LLC Jordan Creek Wind Farm, LLC Jordan Creek Wind Farm, LLC Jordan Creek Wind Farm, LLC Wheatridge Wind II, LLC Wheatridge Wind II, LLC Wheatridge Wind II, LLC Wheatridge Wind II, LLC Sanford Airport Solar, LLC Solar Solar, LLC Solar Solar, LLC Solar Solar, LLC Soldier Creek Wind, LLC Soldier Creek Wind, LLC Soldier Creek Wind, LLC Soldier Creek Wind, LLC | NextEra Energy Renewables Holdings, LLC ESI Energy, LLC Rose Wind Funding, LLC Rose Wind Holdings, LLC Rose Wind Class A Holdings, LLC ESI Energy, LLC Rose Wind Funding, LLC Rose Wind Funding, LLC Rose Wind Holdings, LLC Rose Wind Holdings, LLC Rose Wind Funding, LLC Rose Wind Funding, LLC Rose Wind Funding, LLC Rose Wind Holdings, LLC Rose Wind Funding, LLC Rose Wind Class A Holdings, LLC ESI Energy, LLC Renewable Portfolio Holdings, LLC ESI Energy, LLC Renewable Portfolio Holdings, LLC Pine Brooke Funding, LLC ESI Energy, LLC Renewable Portfolio Holdings, LLC Pine Brooke Funding, LLC ESI Energy, LLC Renewable Portfolio Holdings, LLC Pine Brooke Funding, LLC ESI Energy, LLC Renewable Portfolio Holdings, LLC Pine Brooke Funding, LLC Renewable Portfolio Holdings, LLC Pine Brooke Funding, LLC | ESI Energy, LLC Rose Wind Funding, LLC Rose Wind Holdings, LLC Rose Wind Class A Holdings, LLC Rose Wind, LLC Rose Wind Funding, LLC Rose Wind Funding, LLC Rose Wind Holdings, LLC Rose Wind Class A Holdings, LLC Rose Wind Class A Holdings, LLC Rose Wind Class A Holdings, LLC Rose Wind LLC ESI Energy, LLC Renewable Portfolio Holdings, LLC Pine Brooke Funding, LLC Pine Brooke Class A Holdings, LLC Pine Brooke Class A Holdings, LLC Pine Brooke Funding, LLC Pine Brooke Class A Holdings, LLC Pine Brooke Class A Holdings, LLC Pine Brooke Class A Holdings, LLC | 100% 100% 100% 100% 100% 100% 100% 100% |
| 6/3/2020 6/3/2020 6/3/2020 6/3/2020 6/3/2020 6/3/2020 6/3/2020 6/3/2020 6/3/2020 6/3/2020 6/3/2020 6/3/2020 6/16/2020 | Jordan Creek Wind Farm, LLC Northern Divide Wind, LLC Jordan Creek Wind Farm, LLC Wheatridge Wind II, LLC Wheatridge Wind II, LLC Wheatridge Wind II, LLC Wheatridge Wind II, LLC Sanford Airport Solar, LLC Sanford Airport Solar, LLC Sanford Airport Solar, LLC Saint Solar, LLC Saint Solar, LLC Saint Solar, LLC Saint Solar, LLC Soint Solar, LLC Soidier Creek Wind, LLC Soldier Creek Wind, LLC FPL Energy Mower County, LLC | NextEra Energy Renewables Holdings, LLC ESI Energy, LLC Rose Wind Funding, LLC Rose Wind Holdings, LLC Rose Wind Class A Holdings, LLC ESI Energy, LLC Rose Wind Funding, LLC Rose Wind Funding, LLC Rose Wind Funding, LLC Rose Wind Glass A Holdings, LLC ESI Energy, LLC Rose Wind Funding, LLC ESI Energy, LLC Renewable Portfolio Holdings, LLC ESI Energy, LLC Renewable Portfolio Holdings, LLC Pine Brooke Funding, LLC ESI Energy, LLC Renewable Portfolio Holdings, LLC Pine Brooke Funding, LLC ESI Energy, LLC Renewable Portfolio Holdings, LLC Pine Brooke Funding, LLC ESI Energy, LLC Renewable Portfolio Holdings, LLC Pine Brooke Funding, LLC ESI Energy, LLC Renewable Portfolio Holdings, LLC Pine Brooke Funding, LLC Renewable Portfolio Holdings, LLC Pine Brooke Funding, LLC Pine Brooke Funding, LLC Rose Wind Funding, | ESI Energy, LLC Rose Wind Funding, LLC Rose Wind Holdings, LLC Rose Wind Class A Holdings, LLC Rose Wind LLC Rose Wind Funding, LLC Rose Wind Funding, LLC Rose Wind Holdings, LLC Rose Wind Holdings, LLC Rose Wind Funding, LLC Rose Wind LIC ESI Energy, LLC ESI Energy, LLC ENE Brooke Funding, LLC Pine Brooke Funding, LLC Pine Brooke Class A Holdings, LLC Pine Brooke Class A Holdings, LLC Pine Brooke Class A Holdings, LLC Renewable Portfolio Holdings, LLC Pine Brooke Funding, LLC Pine Brooke Class A Holdings, LLC Pine Brooke Funding, LLC Pine Brooke Funding, LLC Pine Brooke Class A Holdings, LLC | 100% 100% 100% 100% 100% 100% 100% 100% |
| 6/3/2020 6/3/2020 6/3/2020 6/3/2020 6/3/2020 6/3/2020 6/3/2020 6/3/2020 6/3/2020 6/3/2020 6/3/2020 6/3/2020 6/16/2020 | Jordan Creek Wind Farm, LLC Northern Divide Wind, LLC Jordan Creek Wind Farm, LLC Wheatridge Wind II, LLC Wheatridge Wind II, LLC Wheatridge Wind II, LLC Wheatridge Wind II, LLC Sanford Airport Solar, LLC Sanford Airport Solar, LLC Sanford Airport Solar, LLC Saint Solar, LLC Saint Solar, LLC Saint Solar, LLC Soint Solar, LLC Soint Solar, LLC Soint Solar, LLC Soint Creek Wind, LLC Soldier Creek Wind, LLC Soldier Creek Wind, LLC FPL Energy Mower County, LLC FPL Energy Mower County, LLC FPL Energy Mower County, LLC | NextEra Energy Renewables Holdings, LLC ESI Energy, LLC Rose Wind Funding, LLC Rose Wind Holdings, LLC Rose Wind Class A Holdings, LLC ESI Energy, LLC Rose Wind Funding, LLC Rose Wind Funding, LLC Rose Wind Funding, LLC Rose Wind Glass A Holdings, LLC ESI Energy, LLC Rose Wind Funding, LLC Rose Wind Funding, LLC Rose Wind Funding, LLC Rose Wind Holdings, LLC Rose Wind Funding, LLC ESI Energy, LLC Renewable Portfolio Holdings, LLC ESI Energy, LLC Renewable Portfolio Holdings, LLC Pine Brooke Funding, LLC ESI Energy, LLC Renewable Portfolio Holdings, LLC Pine Brooke Funding, LLC ESI Energy, LLC Renewable Portfolio Holdings, LLC Pine Brooke Funding, LLC ESI Energy, LLC Renewable Portfolio Holdings, LLC Pine Brooke Funding, LLC Rose Funding, LLC Rose Funding, LLC Northern Frontier Wind, LLC Northern Frontier Wind, LLC | ESI Energy, LLC Rose Wind Funding, LLC Rose Wind Holdings, LLC Rose Wind Class A Holdings, LLC Rose Wind, LLC Rose Wind Funding, LLC Rose Wind Funding, LLC Rose Wind Holdings, LLC Rose Wind Holdings, LLC Rose Wind Funding, LLC Rose Wind LLC ESI Energy, LLC ESI Energy, LLC Pine Brooke Funding, LLC Pine Brooke Class A Holdings, LLC Pine Brooke Funding, LLC Pine Brooke Funding, LLC Pine Brooke Funding, LLC Pine Brooke Class A Holdings, LLC Pine Brooke Funding, LLC Pine Brooke Funding, LLC Pine Brooke Funding, LLC Pine Brooke Class A Holdings, LLC Pine Brooke Funding, LLC Pine Brooke Funding, LLC Pine Brooke Class A Holdings, LLC Northern Frontier Wind Funding, LLC Northern Frontier Wind Funding, LLC | 100% 100% 100% 100% 100% 100% 100% 100% |

| 6/16/2020 | Hancock County Wind, LLC | Grayhawk Wind Holdings, LLC | Grayhawk Wind Class A Holdings, LLC | 100% |
|---|--|---|---|--|
| 6/16/2020 | Hancock County Wind, LLC | Grayhawk Wind Class A Holdings, LLC | Grayhawk Wind, LLC | 100% |
| 6/18/2020 | Monarch Wind Funding, LLC | NEP US SellCo, LLC | ESI Energy, LLC | 100% |
| 6/18/2020 | 5. | | | 100% |
| | Palomino Wind Funding, LLC | NEP US SellCo, LLC | ESI Energy, LLC | |
| 6/18/2020 | Pacific Plains Wind Funding, LLC | NEP US SellCo, LLC | ESI Energy, LLC | 100% |
| 6/18/2020 | White Oak Energy Backleverage Holding, LLC | NEP US SellCo, LLC | ESI Energy, LLC | 100% |
| 6/18/2020 | Monarch Wind Funding, LLC | ESI Energy, LLC | GR Bage (DE), LLC | 100% |
| 6/18/2020 | Palomino Wind Funding, LLC | ESI Energy, LLC | GR Bage (DE), LLC | 100% |
| 6/18/2020 | Pacific Plains Wind Funding, LLC | ESI Energy, LLC | GR Bage (DE), LLC | 100% |
| 6/18/2020 | White Oak Energy Backleverage Holding, LLC | ESI Energy, LLC | GR Bage (DE), LLC | 100% |
| 6/18/2020 | Wilmot Energy Center, LLC | ESI Energy, LLC | NEP US SellCo, LLC | 100% |
| 6/18/2020 | NEP US SellCo, LLC | ESI Energy, LLC | Renewable Portfolio Holdings, LLC | 100% |
| 7/8/2020 | Woods Wind, LLC | Woods Wind Class A Holdings, LLC | EFS Renewables Holdings, LLC | 100% Class B |
| 7/22/2020 | FPL Energy Oliver Wind II, LLC | Northern Frontier Wind, LLC | Northern Frontier Wind Funding, LLC | 100% |
| 7/22/2020 | FPL Energy Oliver Wind II, LLC | Northern Frontier Wind Funding, LLC | Northern Frontier Wind Holdings, LLC | 100% |
| 7/22/2020 | - | Northern Frontier Wind Holdings, LLC | • | 100% |
| | FPL Energy Oliver Wind II, LLC | | ESI Energy, LLC | |
| 7/22/2020 | FPL Energy Oliver Wind II, LLC | ESI Energy, LLC | Woods Wind Funding, LLC | 100% |
| 7/22/2020 | FPL Energy Oliver Wind II, LLC | Woods Wind Funding, LLC | Woods Wind Holdings, LLC | 100% |
| 7/22/2020 | Peetz Table Wind Energy, LLC | Northern Frontier Wind, LLC | Northern Frontier Wind Funding, LLC | 100% |
| 7/22/2020 | Peetz Table Wind Energy, LLC | Northern Frontier Wind Funding, LLC | Northern Frontier Wind Holdings, LLC | 100% |
| 7/22/2020 | Peetz Table Wind Energy, LLC | Northern Frontier Wind Holdings, LLC | ESI Energy, LLC | 100% |
| 7/22/2020 | Peetz Table Wind Energy, LLC | ESI Energy, LLC | Woods Wind Funding, LLC | 100% |
| 7/22/2020 | Peetz Table Wind Energy, LLC | Woods Wind Funding, LLC | Woods Wind Holdings, LLC | 100% |
| 7/31/2020 | Horse Ridge Wind, LLC | Capricorn Ridge Power Seller, LLC | Wells Fargo Central Pacific Holdings, Inc. | 100% Class B |
| 8/3/2020 | Beargrass Wind Class A Holdings, LLC | ESI Energy, LLC | Beargrass Wind Holdings, LLC | 100% |
| 8/3/2020 | Day County Wind I, LLC | ESI Energy, LLC | Beargrass Wind, LLC | 100% |
| 8/3/2020 | Minco Wind I, LLC | Beargrass Wind Class A Holdings, LLC | Beargrass Wind, LLC | 100% |
| 8/4/2020 | Northern Colorado Wind Energy Center, LLC | NextEra Energy US Partners Holdings, LLC | Golden Plains Class A Holdings, LLC | 100% |
| 8/4/2020 | Baldwin Wind Energy, LLC | NextEra Energy US Partners Holdings, LLC | Golden Plains Class A Holdings, LLC | 100% |
| | | | <u> </u> | |
| 8/4/2020 | Cavalry Energy Center, LLC | ESI Energy, LLC | Cavalry Energy Center Holdings, LLC | 100% |
| 8/7/2020 | Bell Ridge Solar, LLC | Florida Renewable Partners, LLC | ESI Energy, LLC | 100% |
| 9/4/2020 | Mount Storm Acquisition Company, LLC | Mt. Storm Wind Force Holdings, LLC | NextEra Energy Mt. Storm, LLC | 100% |
| 9/24/2020 | Sanford Airport Solar, LLC | Pine Brooke Class A Holdings, LLC | Pine Brooke, LLC | 100% |
| 9/30/2020 | Peetz Logan Interconnection, LLC | Peetz Table Wind Energy, LLC | Peetz Table Wind, LLC | 50% |
| 9/30/2020 | Red River Wind, LLC | JPM Capital Corporation | Red River Wind Holdings, LLC | 100% Class B |
| 10/6/2020 | Pegasus Wind, LLC | ESI Energy, LLC | Bright Wind Funding, LLC | 100% |
| 10/6/2020 | Pegasus Wind, LLC | Bright Wind Funding, LLC | Bright Wind Holdings, LLC | 100% |
| 10/6/2020 | Pegasus Wind, LLC | Bright Wind Holdings, LLC | Bright Wind Class A Holdings, LLC | 100% |
| 10/6/2020 | Pegasus Wind, LLC | Bright Wind Class A Holdings, LLC | Bright Wind, LLC | 100% |
| 10/6/2020 | Skeleton Creek Wind, LLC | ESI Energy, LLC | Bright Wind Funding, LLC | 100% |
| | | | | |
| 10/6/2020 | Skeleton Creek Wind, LLC | Bright Wind Funding, LLC | Bright Wind Holdings, LLC | 100% |
| 10/6/2020 | Skeleton Creek Wind, LLC | Bright Wind Holdings, LLC | Bright Wind Class A Holdings, LLC | 100% |
| 10/6/2020 | Skeleton Creek Wind, LLC | Bright Wind Class A Holdings, LLC | Bright Wind, LLC | 100% |
| 10/6/2020 | Northern Colorado Wind Energy Center, LLC | Golden Plains Class A Holdings, LLC | Golden Plains, LLC | 100% |
| 10/6/2020 | Baldwin Wind Energy, LLC | Golden Plains Class A Holdings, LLC | Golden Plains, LLC | 100% |
| 10/6/2020 | Bluebell Solar II, LLC | ESI Energy, LLC | Bluebell Solar Funding II, LLC | 100% |
| 10/6/2020 | Bluebell Solar II, LLC | Bluebell Solar Funding II, LLC | Bluebell Solar Holdings II, LLC | 100% |
| 10/6/2020 | Bluebell Solar II, LLC | Bluebell Solar Holdings II, LLC | Bluebell Class A Holdings II, LLC | 100% |
| | | • | NextEra Energy Qualified Opportunity Zone | |
| 10/9/2020 | Quitman II Solar, LLC | ESI Energy, LLC | Business III, LLC | 100% |
| 10/13/2020 | Day County Wind, LLC | Wild Prairie Wind, LLC | ESI Energy, LLC | 100% |
| 10/13/2020 | Day County Wind, LLC | ESI Energy, LLC | Beargrass Wind Holdings, LLC | 100% |
| 10/10/2020 | Buy County Wind, EEC | Lot Lifety, LLO | Boargrado Wina Holaingo, EEO | 100% Class A and |
| 10/19/2020 | Palms Insurance Company, Limited | NextEra Energy Capital Holdings, Inc. | Palms Portfolio Holdings, LLC | B Common |
| 10/16/2020 | Roundhouse Renewable Energy, LLC | Roundhouse Renewable Holdings, LLC | ESI Energy, LLC | 100% |
| 10/16/2020 | Roundhouse Renewable Energy, LLC | ESI Energy, LLC | Rodeo Wind Holdings, LLC | 100% |
| | | | Rodeo Wind Holdings, EEG | 10070 |
| 10/16/2020 | Roundhouse Renewable Energy, LLC | Rodeo Wind Holdings, LLC | ISOOMO VVIIIO 111. | 100% |
| | | | | 100% |
| 10/16/2020 | Mohave County Wind Farm, LLC | Mohave County Wind Farm Holdings, LLC | ESI Energy, LLC | 100% |
| 10/16/2020 | Mohave County Wind Farm, LLC Mohave County Wind Farm, LLC | Mohave County Wind Farm Holdings, LLC ESI Energy, LLC | ESI Energy, LLC Rodeo Wind Holdings, LLC | 100% 100% |
| 10/16/2020 10/16/2020 | Mohave County Wind Farm, LLC Mohave County Wind Farm, LLC Cedar Springs Wind III, LLC | Mohave County Wind Farm Holdings, LLC ESI Energy, LLC ESI Energy, LLC | ESI Energy, LLC Rodeo Wind Holdings, LLC Rodeo Wind Holdings, LLC | 100% 100% 100% |
| 10/16/2020 10/16/2020 10/28/2020 | Mohave County Wind Farm, LLC Mohave County Wind Farm, LLC Cedar Springs Wind III, LLC Elk City Wind, LLC | Mohave County Wind Farm Holdings, LLC ESI Energy, LLC ESI Energy, LLC Elk City Wind Holdings, LLC | ESI Energy, LLC Rodeo Wind Holdings, LLC Rodeo Wind Holdings, LLC NextEra Energy US Partners Holdings, LLC | 100% 100% 100% 100% |
| 10/16/2020 10/16/2020 10/28/2020 10/28/2020 | Mohave County Wind Farm, LLC Mohave County Wind Farm, LLC Cedar Springs Wind III, LLC Elk City Wind, LLC Elk City Wind, LLC | Mohave County Wind Farm Holdings, LLC ESI Energy, LLC ESI Energy, LLC EIk City Wind Holdings, LLC NextEra Energy US Partners Holdings, LLC | ESI Energy, LLC Rodeo Wind Holdings, LLC Rodeo Wind Holdings, LLC NextEra Energy US Partners Holdings, LLC Genesis Solar Funding, LLC | 100% 100% 100% 100% 100% |
| 10/16/2020 10/16/2020 10/28/2020 10/28/2020 10/28/2020 | Mohave County Wind Farm, LLC Mohave County Wind Farm, LLC Cedar Springs Wind III, LLC Elk City Wind, LLC Elk City Wind, LLC Oliver Wind Energy Center II, LLC | Mohave County Wind Farm Holdings, LLC ESI Energy, LLC ESI Energy, LLC Elk City Wind Holdings, LLC NextEra Energy US Partners Holdings, LLC Woods Wind Class A Holdings, LLC | ESI Energy, LLC Rodeo Wind Holdings, LLC Rodeo Wind Holdings, LLC NextEra Energy US Partners Holdings, LLC Genesis Solar Funding, LLC Woods Wind, LLC | 100% 100% 100% 100% 100% 100% |
| 10/16/2020 10/16/2020 10/28/2020 10/28/2020 10/28/2020 10/28/2020 | Mohave County Wind Farm, LLC Mohave County Wind Farm, LLC Cedar Springs Wind III, LLC Elk City Wind, LLC Elk City Wind, LLC Oliver Wind Energy Center II, LLC Peetz Table Wind, LLC | Mohave County Wind Farm Holdings, LLC ESI Energy, LLC ESI Energy, LLC Elk City Wind Holdings, LLC NextEra Energy US Partners Holdings, LLC Woods Wind Class A Holdings, LLC Woods Wind Class A Holdings, LLC | ESI Energy, LLC Rodeo Wind Holdings, LLC Rodeo Wind Holdings, LLC NextEra Energy US Partners Holdings, LLC Genesis Solar Funding, LLC Woods Wind, LLC Woods Wind, LLC | 100% 100% 100% 100% 100% 100% 100% |
| 10/16/2020 10/16/2020 10/28/2020 10/28/2020 10/28/2020 10/28/2020 10/30/2020 | Mohave County Wind Farm, LLC Mohave County Wind Farm, LLC Cedar Springs Wind III, LLC Elk City Wind, LLC Elk City Wind, LLC Oliver Wind Energy Center II, LLC Peetz Table Wind, LLC Bluebell Solar II, LLC | Mohave County Wind Farm Holdings, LLC ESI Energy, LLC ESI Energy, LLC EIk City Wind Holdings, LLC NextEra Energy US Partners Holdings, LLC Woods Wind Class A Holdings, LLC Bluebell Solar Class A Holdings II, LLC | ESI Energy, LLC Rodeo Wind Holdings, LLC Rodeo Wind Holdings, LLC NextEra Energy US Partners Holdings, LLC Genesis Solar Funding, LLC Woods Wind, LLC Woods Wind, LLC Wells Fargo Central Pacific Holdings, Inc. | 100% 100% 100% 100% 100% 100% 100% 100% |
| 10/16/2020 10/16/2020 10/28/2020 10/28/2020 10/28/2020 10/28/2020 | Mohave County Wind Farm, LLC Mohave County Wind Farm, LLC Cedar Springs Wind III, LLC Elk City Wind, LLC Elk City Wind, LLC Oliver Wind Energy Center II, LLC Peetz Table Wind, LLC | Mohave County Wind Farm Holdings, LLC ESI Energy, LLC ESI Energy, LLC Elk City Wind Holdings, LLC NextEra Energy US Partners Holdings, LLC Woods Wind Class A Holdings, LLC Woods Wind Class A Holdings, LLC | ESI Energy, LLC Rodeo Wind Holdings, LLC Rodeo Wind Holdings, LLC NextEra Energy US Partners Holdings, LLC Genesis Solar Funding, LLC Woods Wind, LLC Woods Wind, LLC | 100% 100% 100% 100% 100% 100% 100% |
| 10/16/2020 10/16/2020 10/28/2020 10/28/2020 10/28/2020 10/28/2020 10/30/2020 11/5/2020 11/5/2020 | Mohave County Wind Farm, LLC Mohave County Wind Farm, LLC Cedar Springs Wind III, LLC Elk City Wind, LLC Elk City Wind, LLC Oliver Wind Energy Center II, LLC Peetz Table Wind, LLC Bluebell Solar II, LLC DG New York CS II, LLC DG New York CS III, LLC | Mohave County Wind Farm Holdings, LLC ESI Energy, LLC ESI Energy, LLC EIk City Wind Holdings, LLC NextEra Energy US Partners Holdings, LLC Woods Wind Class A Holdings, LLC Woods Wind Class A Holdings, LLC Bluebell Solar Class A Holdings II, LLC DG 1 Acquisition Co., LLC DG 1 Acquisition Co., LLC | ESI Energy, LLC Rodeo Wind Holdings, LLC Rodeo Wind Holdings, LLC NextEra Energy US Partners Holdings, LLC Genesis Solar Funding, LLC Woods Wind, LLC Woods Wind, LLC Wells Fargo Central Pacific Holdings, Inc. DG New York CS, LLC DG New York CS, LLC | 100% 100% 100% 100% 100% 100% 100% 100% |
| 10/16/2020 10/16/2020 10/28/2020 10/28/2020 10/28/2020 10/28/2020 10/30/2020 11/5/2020 11/5/2020 11/5/2020 | Mohave County Wind Farm, LLC Mohave County Wind Farm, LLC Cedar Springs Wind III, LLC EIk City Wind, LLC EIk City Wind, LLC Oliver Wind Energy Center II, LLC Peetz Table Wind, LLC Bluebell Solar II, LLC DG New York CS II, LLC DG New York CS III, LLC DG Development & Acquisition, LLC | Mohave County Wind Farm Holdings, LLC ESI Energy, LLC ESI Energy, LLC EIK City Wind Holdings, LLC NextEra Energy US Partners Holdings, LLC Woods Wind Class A Holdings, LLC Woods Wind Class A Holdings, LLC Bluebell Solar Class A Holdings II, LLC DG 1 Acquisition Co., LLC | ESI Energy, LLC Rodeo Wind Holdings, LLC Rodeo Wind Holdings, LLC Rodeo Wind Holdings, LLC NextEra Energy US Partners Holdings, LLC Genesis Solar Funding, LLC Woods Wind, LLC Woods Wind, LLC Wells Fargo Central Pacific Holdings, Inc. DG New York CS, LLC DG New York CS, LLC DG 1, LLC | 100% 100% 100% 100% 100% 100% 100% 100% |
| 10/16/2020 10/16/2020 10/28/2020 10/28/2020 10/28/2020 10/28/2020 10/30/2020 11/5/2020 11/5/2020 11/5/2020 11/5/2020 11/15/2020 | Mohave County Wind Farm, LLC Mohave County Wind Farm, LLC Cedar Springs Wind III, LLC Elk City Wind, LLC Elk City Wind, LLC Oliver Wind Energy Center II, LLC Peetz Table Wind, LLC Bluebell Solar II, LLC DG New York CS III, LLC DG New York CS III, LLC CGlowell Solar 1, LLC | Mohave County Wind Farm Holdings, LLC ESI Energy, LLC ESI Energy, LLC EIK City Wind Holdings, LLC NextEra Energy US Partners Holdings, LLC Woods Wind Class A Holdings, LLC Woods Wind Class A Holdings, LLC Bluebell Solar Class A Holdings II, LLC DG 1 Acquisition Co., LLC | ESI Energy, LLC Rodeo Wind Holdings, LLC Rodeo Wind Holdings, LLC NextEra Energy US Partners Holdings, LLC Genesis Solar Funding, LLC Woods Wind, LLC Woods Wind, LLC Wells Fargo Central Pacific Holdings, Inc. DG New York CS, LLC DG New York CS, LLC DG 1, LLC DG MAC 1, LLC | 100% 100% 100% 100% 100% 100% 100% Class B 100% 100% |
| 10/16/2020 10/16/2020 10/28/2020 10/28/2020 10/28/2020 10/28/2020 10/30/2020 11/5/2020 11/5/2020 11/5/2020 | Mohave County Wind Farm, LLC Mohave County Wind Farm, LLC Cedar Springs Wind III, LLC EIk City Wind, LLC EIk City Wind, LLC Oliver Wind Energy Center II, LLC Peetz Table Wind, LLC Bluebell Solar II, LLC DG New York CS II, LLC DG New York CS III, LLC DG Development & Acquisition, LLC | Mohave County Wind Farm Holdings, LLC ESI Energy, LLC ESI Energy, LLC ESI Energy, LLC EIk City Wind Holdings, LLC NextEra Energy US Partners Holdings, LLC Woods Wind Class A Holdings, LLC Woods Wind Class A Holdings, LLC Bluebell Solar Class A Holdings II, LLC DG 1 Acquisition Co., LLC DG 1 Acquisition Co., LLC | ESI Energy, LLC Rodeo Wind Holdings, LLC Rodeo Wind Holdings, LLC Rodeo Wind Holdings, LLC NextEra Energy US Partners Holdings, LLC Genesis Solar Funding, LLC Woods Wind, LLC Woods Wind, LLC Wells Fargo Central Pacific Holdings, Inc. DG New York CS, LLC DG New York CS, LLC DG 1, LLC | 100% 100% 100% 100% 100% 100% 100% 100% |
| 10/16/2020 10/16/2020 10/28/2020 10/28/2020 10/28/2020 10/28/2020 10/30/2020 11/5/2020 11/5/2020 11/5/2020 11/5/2020 11/15/2020 | Mohave County Wind Farm, LLC Mohave County Wind Farm, LLC Cedar Springs Wind III, LLC Elk City Wind, LLC Elk City Wind, LLC Oliver Wind Energy Center II, LLC Peetz Table Wind, LLC Bluebell Solar II, LLC DG New York CS III, LLC DG New York CS III, LLC CGlowell Solar 1, LLC | Mohave County Wind Farm Holdings, LLC ESI Energy, LLC ESI Energy, LLC EIK City Wind Holdings, LLC NextEra Energy US Partners Holdings, LLC Woods Wind Class A Holdings, LLC Woods Wind Class A Holdings, LLC Bluebell Solar Class A Holdings II, LLC DG 1 Acquisition Co., LLC | ESI Energy, LLC Rodeo Wind Holdings, LLC Rodeo Wind Holdings, LLC NextEra Energy US Partners Holdings, LLC Genesis Solar Funding, LLC Woods Wind, LLC Woods Wind, LLC Wells Fargo Central Pacific Holdings, Inc. DG New York CS, LLC DG New York CS, LLC DG 1, LLC DG MAC 1, LLC | 100% 100% 100% 100% 100% 100% 100% Class B 100% 100% |
| 10/16/2020 10/16/2020 10/28/2020 10/28/2020 10/28/2020 10/28/2020 10/30/2020 11/5/2020 11/5/2020 11/5/2020 11/5/2020 11/15/2020 11/15/2020 11/15/2020 | Mohave County Wind Farm, LLC Mohave County Wind Farm, LLC Cedar Springs Wind III, LLC Elk City Wind, LLC Elk City Wind, LLC Oliver Wind Energy Center II, LLC Peetz Table Wind, LLC Bluebell Solar II, LLC DG New York CS II, LLC DG Development & Acquisition, LLC Caldwell Solar I, LLC Saint Solar, LLC | Mohave County Wind Farm Holdings, LLC ESI Energy, LLC ESI Energy, LLC EIk City Wind Holdings, LLC NextEra Energy US Partners Holdings, LLC Woods Wind Class A Holdings, LLC Woods Wind Class A Holdings, LLC Bluebell Solar Class A Holdings II, LLC DG 1 Acquisition Co., LLC Pine Brooke Class A Holdings, LLC | ESI Energy, LLC Rodeo Wind Holdings, LLC Rodeo Wind Holdings, LLC Roter Energy US Partners Holdings, LLC Genesis Solar Funding, LLC Woods Wind, LLC Woods Wind, LLC Wells Fargo Central Pacific Holdings, Inc. DG New York CS, LLC DG New York CS, LLC DG 1, LLC DG MAC 1, LLC Pine Brooke, LLC | 100% 100% 100% 100% 100% 100% 100% 100% |
| 10/16/2020 10/16/2020 10/28/2020 10/28/2020 10/28/2020 10/28/2020 10/30/2020 11/5/2020 11/5/2020 11/15/2020 11/15/2020 11/15/2020 11/15/2020 11/15/2020 | Mohave County Wind Farm, LLC Mohave County Wind Farm, LLC Cedar Springs Wind III, LLC Elk City Wind, LLC Elk City Wind, LLC Oliver Wind Energy Center II, LLC Peetz Table Wind, LLC Bluebell Solar II, LLC DG New York CS II, LLC DG New York CS III, LLC DG Development & Acquisition, LLC Caldwell Solar 1, LLC High Majestic II Holdings, LLC | Mohave County Wind Farm Holdings, LLC ESI Energy, LLC ESI Energy, LLC EIk City Wind Holdings, LLC NextEra Energy US Partners Holdings, LLC Woods Wind Class A Holdings, LLC Woods Wind Class A Holdings, LLC Bluebell Solar Class A Holdings II, LLC DG 1 Acquisition Co., LLC High Majestic II Funding, LLC | ESI Energy, LLC Rodeo Wind Holdings, LLC Rodeo Wind Holdings, LLC Roteo Wind Holdings, LLC NextEra Energy US Partners Holdings, LLC Genesis Solar Funding, LLC Woods Wind, LLC Woods Wind, LLC Wells Fargo Central Pacific Holdings, Inc. DG New York CS, LLC DG New York CS, LLC DG 1, LLC DG MAC 1, LLC Pine Brooke, LLC ESI Energy, LLC | 100% 100% 100% 100% 100% 100% 100% Class B 100% 100% 100% |
| 10/16/2020 10/16/2020 10/28/2020 10/28/2020 10/28/2020 10/28/2020 10/30/2020 11/5/2020 11/5/2020 11/15/2020 11/12/2020 11/13/2020 11/19/2020 11/19/2020 | Mohave County Wind Farm, LLC Mohave County Wind Farm, LLC Cedar Springs Wind III, LLC Elk City Wind, LLC Elk City Wind, LLC Oliver Wind Energy Center II, LLC Peetz Table Wind, LLC Bluebell Solar II, LLC DG New York CS II, LLC DG New York CS III, LLC DG Development & Acquisition, LLC Caldwell Solar 1, LLC Saint Solar, LLC High Majestic II Holdings, LLC DG West Valley Holdings, LLC | Mohave County Wind Farm Holdings, LLC ESI Energy, LLC ESI Energy, LLC ESI Energy, LLC Elk City Wind Holdings, LLC NextEra Energy US Partners Holdings, LLC Woods Wind Class A Holdings, LLC Woods Wind Class A Holdings, LLC Bluebell Solar Class A Holdings II, LLC DG 1 Acquisition Co., LLC DG 1 Acquisition Co., LLC DG 1 Acquisition Co., LLC High Majestic II Funding, LLC High Majestic II Funding, LLC DG 1 Acquisition Co., LLC | ESI Energy, LLC Rodeo Wind Holdings, LLC Rodeo Wind Holdings, LLC Rodeo Wind Holdings, LLC NextEra Energy US Partners Holdings, LLC Genesis Solar Funding, LLC Woods Wind, LLC Woods Wind, LLC Wells Fargo Central Pacific Holdings, Inc. DG New York CS, LLC DG New York CS, LLC DG 1, LLC DG MAC 1, LLC Pine Brooke, LLC ESI Energy, LLC DG New York CS, LLC | 100% 100% 100% 100% 100% 100% 100% 100% |
| 10/16/2020 10/16/2020 10/28/2020 10/28/2020 10/28/2020 10/28/2020 10/30/2020 11/5/2020 11/5/2020 11/13/2020 11/13/2020 11/19/2020 11/23/2020 11/23/2020 | Mohave County Wind Farm, LLC Mohave County Wind Farm, LLC Cedar Springs Wind III, LLC Elk City Wind, LLC Elk City Wind, LLC Cliver Wind Energy Center II, LLC Peetz Table Wind, LLC Bluebell Solar II, LLC DG New York CS III, LLC DG New York CS III, LLC DG Development & Acquisition, LLC Caldwell Solar 1, LLC High Majestic II Holdings, LLC DG West Valley Holdings, LLC Rodeo Wind, LLC | Mohave County Wind Farm Holdings, LLC ESI Energy, LLC ESI Energy, LLC Elk City Wind Holdings, LLC NextEra Energy US Partners Holdings, LLC Woods Wind Class A Holdings, LLC Woods Wind Class A Holdings, LLC Bluebell Solar Class A Holdings II, LLC DG 1 Acquisition Co., LLC Rode Wind Class A Holdings, LLC Rodeo Wind Class A Holdings, LLC | ESI Energy, LLC Rodeo Wind Holdings, LLC Rodeo Wind Holdings, LLC Rodeo Wind Holdings, LLC NextEra Energy US Partners Holdings, LLC Genesis Solar Funding, LLC Woods Wind, LLC Woods Wind, LLC Wells Fargo Central Pacific Holdings, Inc. DG New York CS, LLC DG New York CS, LLC DG 1, LLC DG MAC 1, LLC Pine Brooke, LLC ESI Energy, LLC DG New York CS, LLC JPM Capital Corporation | 100% 100% 100% 100% 100% 100% 100% 100% |
| 10/16/2020 10/16/2020 10/28/2020 10/28/2020 10/28/2020 10/28/2020 10/30/2020 11/5/2020 11/5/2020 11/5/2020 11/15/2020 11/19/2020 11/20/2020 11/20/2020 11/24/2020 | Mohave County Wind Farm, LLC Mohave County Wind Farm, LLC Cedar Springs Wind III, LLC Elk City Wind, LLC Elk City Wind, LLC Clic Wind, LLC Oliver Wind Energy Center II, LLC Peetz Table Wind, LLC Bluebell Solar II, LLC DG New York CS III, LLC DG New York CS III, LLC DG Development & Acquisition, LLC Caldwell Solar 1, LLC Saint Solar, LLC High Majestic II Holdings, LLC DG West Valley Holdings, LLC Rodeo Wind, LLC Nutmeg Solar Holdings, LLC | Mohave County Wind Farm Holdings, LLC ESI Energy, LLC ESI Energy, LLC EIK City Wind Holdings, LLC NextEra Energy US Partners Holdings, LLC Woods Wind Class A Holdings, LLC Woods Wind Class A Holdings, LLC Bluebell Solar Class A Holdings II, LLC DG 1 Acquisition Co., LLC Pine Brooke Class A Holdings, LLC High Majestic II Funding, LLC DG 1 Acquisition Co., LLC Rodeo Wind Class A Holdings, LLC ESI Energy, LLC | ESI Energy, LLC Rodeo Wind Holdings, LLC Rodeo Wind Holdings, LLC Rodeo Wind Holdings, LLC NextEra Energy US Partners Holdings, LLC Genesis Solar Funding, LLC Woods Wind, LLC Woods Wind, LLC Wells Fargo Central Pacific Holdings, Inc. DG New York CS, LLC DG New York CS, LLC DG 1, LLC DG MAC 1, LLC Pine Brooke, LLC ESI Energy, LLC DG New York CS, LLC JPM Capital Corporation Nutmeg Solar Funding, LLC | 100% 100% 100% 100% 100% 100% 100% 100% |
| 10/16/2020 10/16/2020 10/28/2020 10/28/2020 10/28/2020 10/28/2020 10/30/2020 11/5/2020 11/5/2020 11/5/2020 11/13/2020 11/19/2020 11/20/2020 11/23/2020 11/23/2020 11/24/2020 11/24/2020 | Mohave County Wind Farm, LLC Mohave County Wind Farm, LLC Cedar Springs Wind III, LLC Elk City Wind, LLC Elk City Wind, LLC Cliver Wind Energy Center II, LLC Peetz Table Wind, LLC Bluebell Solar II, LLC DG New York CS II, LLC DG New York CS III, LLC DG Development & Acquisition, LLC Caldwell Solar 1, LLC Saint Solar, LLC High Majestic II Holdings, LLC DG West Valley Holdings, LLC Rodeo Wind, LLC Nutmeg Solar Holdings, LLC Nutmeg Solar, LLC | Mohave County Wind Farm Holdings, LLC ESI Energy, LLC ESI Energy, LLC EIk City Wind Holdings, LLC NextEra Energy US Partners Holdings, LLC Woods Wind Class A Holdings, LLC Woods Wind Class A Holdings, LLC Bluebell Solar Class A Holdings II, LLC DG 1 Acquisition Co., LLC DG 1 Acquisition Co., LLC DG 1 Acquisition Co., LLC Pine Brooke Class A Holdings, LLC High Majestic II Funding, LLC DG 1 Acquisition Co., LLC Solar Acquisition Co., LLC ESI Energy, LLC NextEra Energy Renewables Holdings, LLC | ESI Energy, LLC Rodeo Wind Holdings, LLC Rodeo Wind Holdings, LLC Rodeo Wind Holdings, LLC NextEra Energy US Partners Holdings, LLC Genesis Solar Funding, LLC Woods Wind, LLC Woods Wind, LLC Wells Fargo Central Pacific Holdings, Inc. DG New York CS, LLC DG New York CS, LLC DG 1, LLC DG MAC 1, LLC Pine Brooke, LLC ESI Energy, LLC DG New York CS, LLC JPM Capital Corporation Nutmeg Solar Funding, LLC ESI Energy, LLC ESI Energy, LLC | 100% 100% 100% 100% 100% 100% 100% 100% |
| 10/16/2020 10/16/2020 10/28/2020 10/28/2020 10/28/2020 10/28/2020 10/30/2020 11/5/2020 11/5/2020 11/5/2020 11/12/2020 11/12/2020 11/23/2020 11/23/2020 11/23/2020 11/24/2020 11/24/2020 11/24/2020 | Mohave County Wind Farm, LLC Mohave County Wind Farm, LLC Cedar Springs Wind III, LLC Elk City Wind, LLC Elk City Wind, LLC Clk City Wind, LLC Oliver Wind Energy Center II, LLC Peetz Table Wind, LLC Bluebell Solar II, LLC DG New York CS II, LLC DG New York CS III, LLC DG Development & Acquisition, LLC Caldwell Solar 1, LLC Saint Solar, LLC High Majestic II Holdings, LLC DG West Valley Holdings, LLC Rodeo Wind, LLC Nutmeg Solar, LLC Nutmeg Solar, LLC Nutmeg Solar, LLC Nutmeg Solar, LLC | Mohave County Wind Farm Holdings, LLC ESI Energy, LLC ESI Energy, LLC EIk City Wind Holdings, LLC NextEra Energy US Partners Holdings, LLC Woods Wind Class A Holdings, LLC Woods Wind Class A Holdings, LLC Bluebell Solar Class A Holdings II, LLC DG 1 Acquisition Co., LLC DG 1 Acquisition Co., LLC DG 1 Acquisition Co., LLC Pine Brooke Class A Holdings, LLC High Majestic II Funding, LLC DG 1 Acquisition Co., LLC Rodeo Wind Class A Holdings, LLC ESI Energy, LLC NextEra Energy Renewables Holdings, LLC ESI Energy, LLC | ESI Energy, LLC Rodeo Wind Holdings, LLC Rodeo Wind Holdings, LLC NextEra Energy US Partners Holdings, LLC Genesis Solar Funding, LLC Woods Wind, LLC Woods Wind, LLC Wells Fargo Central Pacific Holdings, Inc. DG New York CS, LLC DG New York CS, LLC DG MAC 1, LLC Pine Brooke, LLC ESI Energy, LLC DG New York CS, LLC JPM Capital Corporation Nutmeg Solar Funding, LLC ESI Energy, LLC Nutmeg Solar Holdings, LLC | 100% 100% 100% 100% 100% 100% 100% 100% |
| 10/16/2020 10/16/2020 10/28/2020 10/28/2020 10/28/2020 10/28/2020 10/30/2020 11/5/2020 11/5/2020 11/5/2020 11/15/2020 11/12/2020 11/13/2020 11/20/2020 11/20/2020 11/24/2020 11/24/2020 11/24/2020 11/24/2020 12/4/2020 | Mohave County Wind Farm, LLC Mohave County Wind Farm, LLC Cedar Springs Wind III, LLC Elk City Wind, LLC Elk City Wind, LLC Coliver Wind Energy Center II, LLC Peetz Table Wind, LLC Bluebell Solar II, LLC DG New York CS II, LLC DG New York CS III, LLC DG Development & Acquisition, LLC Caldwell Solar 1, LLC High Majestic II Holdings, LLC DG West Valley Holdings, LLC Nutmeg Solar Holdings, LLC Nutmeg Solar, LLC Nutmeg Solar, LLC Nutmeg Solar, LLC Ponderosa Wind, LLC Ponderosa Wind, LLC | Mohave County Wind Farm Holdings, LLC ESI Energy, LLC ESI Energy, LLC Elk City Wind Holdings, LLC NextEra Energy US Partners Holdings, LLC Woods Wind Class A Holdings, LLC Woods Wind Class A Holdings, LLC Bluebell Solar Class A Holdings II, LLC DG 1 Acquisition Co., LLC Pine Brooke Class A Holdings, LLC High Majestic II Funding, LLC DG 1 Acquisition Co., LLC Rodeo Wind Class A Holdings, LLC ESI Energy, LLC NextEra Energy Renewables Holdings, LLC ESI Energy, LLC Pine Brooke Class A Holdings, LLC | ESI Energy, LLC Rodeo Wind Holdings, LLC Rodeo Wind Holdings, LLC Rodeo Wind Holdings, LLC NextEra Energy US Partners Holdings, LLC Genesis Solar Funding, LLC Woods Wind, LLC Woods Wind, LLC Wells Fargo Central Pacific Holdings, Inc. DG New York CS, LLC DG New York CS, LLC DG 1, LLC DG MAC 1, LLC Pine Brooke, LLC ESI Energy, LLC DG New York CS, LLC JPM Capital Corporation Nutmeg Solar Funding, LLC ESI Energy, LLC Nutmeg Solar Holdings, LLC Pine Brooke, LLC | 100% 100% 100% 100% 100% 100% 100% 100% |
| 10/16/2020 10/16/2020 10/28/2020 10/28/2020 10/28/2020 10/28/2020 10/30/2020 11/5/2020 11/5/2020 11/5/2020 11/15/2020 11/13/2020 11/20/2020 11/20/2020 11/24/2020 11/24/2020 11/24/2020 12/4/2020 12/4/2020 12/9/2020 | Mohave County Wind Farm, LLC Mohave County Wind Farm, LLC Cedar Springs Wind III, LLC Elk City Wind, LLC Elk City Wind, LLC Clic Wind, LLC Oliver Wind Energy Center II, LLC Peetz Table Wind, LLC Bluebell Solar II, LLC DG New York CS III, LLC DG New York CS III, LLC DG Development & Acquisition, LLC Caldwell Solar 1, LLC Saint Solar, LLC High Majestic II Holdings, LLC Rodeo Wind, LLC Nutmeg Solar Holdings, LLC Nutmeg Solar, LLC Nutmeg Solar, LLC Nutmeg Solar, LLC Ponderosa Wind, LLC Volf Ridge Wind Energy, LLC | Mohave County Wind Farm Holdings, LLC ESI Energy, LLC ESI Energy, LLC Elk City Wind Holdings, LLC NextEra Energy US Partners Holdings, LLC Woods Wind Class A Holdings, LLC Woods Wind Class A Holdings, LLC Bluebell Solar Class A Holdings II, LLC DG 1 Acquisition Co., LLC Pine Brooke Class A Holdings, LLC High Majestic II Funding, LLC DG 1 Acquisition Co., LLC Rodeo Wind Class A Holdings, LLC ESI Energy, LLC NextEra Energy Renewables Holdings, LLC ESI Energy, LLC Pine Brooke Class A Holdings, LLC Beargrass Wind Class A Holdings, LLC Beargrass Wind Class A Holdings, LLC | ESI Energy, LLC Rodeo Wind Holdings, LLC Rodeo Wind Holdings, LLC NextEra Energy US Partners Holdings, LLC Genesis Solar Funding, LLC Woods Wind, LLC Woods Wind, LLC Wells Fargo Central Pacific Holdings, Inc. DG New York CS, LLC DG New York CS, LLC DG MAC 1, LLC Pine Brooke, LLC ESI Energy, LLC DG New York CS, LLC JPM Capital Corporation Nutmeg Solar Funding, LLC ESI Energy, LLC Nutmeg Solar Holdings, LLC Pine Brooke, LLC Beargrass Wind, LLC Beargrass Wind, LLC | 100% 100% 100% 100% 100% 100% 100% 100% |
| 10/16/2020 10/16/2020 10/28/2020 10/28/2020 10/28/2020 10/28/2020 10/30/2020 11/5/2020 11/5/2020 11/5/2020 11/15/2020 11/19/2020 11/19/2020 11/20/2020 11/24/2020 11/24/2020 11/24/2020 12/4/2020 12/9/2020 12/9/2020 | Mohave County Wind Farm, LLC Mohave County Wind Farm, LLC Cedar Springs Wind III, LLC Elk City Wind, LLC Elk City Wind, LLC Clic Wind, LLC Oliver Wind Energy Center II, LLC Peetz Table Wind, LLC Bluebell Solar II, LLC DG New York CS III, LLC DG New York CS III, LLC DG Development & Acquisition, LLC Caldwell Solar 1, LLC Saint Solar, LLC High Majestic II Holdings, LLC DG West Valley Holdings, LLC Rodeo Wind, LLC Nutmeg Solar Holdings, LLC Nutmeg Solar, LLC Nutmeg Solar, LLC Nutmeg Solar, LLC Nutmed Solar, LLC Nu | Mohave County Wind Farm Holdings, LLC ESI Energy, LLC ESI Energy, LLC EIk City Wind Holdings, LLC NextEra Energy US Partners Holdings, LLC Woods Wind Class A Holdings, LLC Woods Wind Class A Holdings, LLC Bluebell Solar Class A Holdings II, LLC DG 1 Acquisition Co., LLC DG 1 Acquisition Co., LLC DG 1 Acquisition Co., LLC Pine Brooke Class A Holdings, LLC High Majestic II Funding, LLC DG 1 Acquisition Co., LLC ESI Energy, LLC NextEra Energy Renewables Holdings, LLC ESI Energy, LLC Pine Brooke Class A Holdings, LLC ESI Energy, LLC Beargrass Wind Class A Holdings, LLC | ESI Energy, LLC Rodeo Wind Holdings, LLC Rodeo Wind Holdings, LLC NextEra Energy US Partners Holdings, LLC Genesis Solar Funding, LLC Woods Wind, LLC Woods Wind, LLC Wols Fargo Central Pacific Holdings, Inc. DG New York CS, LLC DG New York CS, LLC DG 1, LLC DG MAC 1, LLC Pine Brooke, LLC ESI Energy, LLC DG New York CS, LLC JPM Capital Corporation Nutmeg Solar Funding, LLC ESI Energy, LLC Nutmeg Solar Holdings, LLC Pine Brooke, LLC Beargrass Wind, LLC Beargrass Wind, LLC Beargrass Wind, LLC | 100% 100% 100% 100% 100% 100% 100% 100% |
| 10/16/2020 10/16/2020 10/28/2020 10/28/2020 10/28/2020 10/28/2020 10/30/2020 11/5/2020 11/5/2020 11/5/2020 11/12/2020 11/12/2020 11/20/2020 11/20/2020 11/24/2020 11/24/2020 11/24/2020 12/9/2020 12/9/2020 12/9/2020 | Mohave County Wind Farm, LLC Mohave County Wind Farm, LLC Cedar Springs Wind III, LLC Elk City Wind, LLC Elk City Wind, LLC Cliver Wind Energy Center II, LLC Peetz Table Wind, LLC Bluebell Solar II, LLC DG New York CS II, LLC DG New York CS III, LLC DG Development & Acquisition, LLC Caldwell Solar 1, LLC Saint Solar, LLC High Majestic II Holdings, LLC DG West Valley Holdings, LLC Rodeo Wind, LLC Nutmeg Solar Holdings, LLC Nutmeg Solar, LLC Nutmeg Solar, LLC Wolf Ridge Wind Energy, LLC High Majestic Wind I, LLC Wolf Ridge Wind I, LLC Weatherford Wind, LLC Weatherford Wind, LLC | Mohave County Wind Farm Holdings, LLC ESI Energy, LLC ESI Energy, LLC Elk City Wind Holdings, LLC NextEra Energy US Partners Holdings, LLC Woods Wind Class A Holdings, LLC Woods Wind Class A Holdings, LLC Bluebell Solar Class A Holdings II, LLC DG 1 Acquisition Co., LLC Pine Brooke Class A Holdings, LLC High Majestic II Funding, LLC DG 1 Acquisition Co., LLC Rodeo Wind Class A Holdings, LLC ESI Energy, LLC NextEra Energy Renewables Holdings, LLC ESI Energy, LLC Pine Brooke Class A Holdings, LLC Beargrass Wind Class A Holdings, LLC | ESI Energy, LLC Rodeo Wind Holdings, LLC Rodeo Wind Holdings, LLC Rodeo Wind Holdings, LLC NextEra Energy US Partners Holdings, LLC Genesis Solar Funding, LLC Woods Wind, LLC Woods Wind, LLC Wells Fargo Central Pacific Holdings, Inc. DG New York CS, LLC DG New York CS, LLC DG 1, LLC DG MAC 1, LLC Pine Brooke, LLC ESI Energy, LLC DG New York CS, LLC JPM Capital Corporation Nutmeg Solar Funding, LLC ESI Energy, LLC Nutmeg Solar Holdings, LLC Pine Brooke, LLC Beargrass Wind, LLC Beargrass Wind, LLC Beargrass Wind, LLC Beargrass Wind, LLC | 100% 100% 100% 100% 100% 100% 100% 100% |
| 10/16/2020 10/16/2020 10/28/2020 10/28/2020 10/28/2020 10/28/2020 10/30/2020 11/5/2020 11/5/2020 11/5/2020 11/12/2020 11/12/2020 11/23/2020 11/23/2020 11/24/2020 11/24/2020 11/24/2020 12/4/2020 12/9/2020 12/9/2020 12/9/2020 | Mohave County Wind Farm, LLC Mohave County Wind Farm, LLC Cedar Springs Wind III, LLC Elk City Wind, LLC Elk City Wind, LLC Clic Wind Energy Center II, LLC Peetz Table Wind, LLC Bluebell Solar II, LLC DG New York CS II, LLC DG New York CS III, LLC DG Development & Acquisition, LLC Caldwell Solar 1, LLC Saint Solar, LLC High Majestic II Holdings, LLC Rodeo Wind, LLC Nutmeg Solar Holdings, LLC Nutmeg Solar, LLC Nutmeg Solar, LLC Volf Ridge Wind Energy, LLC High Majestic Wind I, LLC Wolf Ridge Wind Energy, LLC Weatherford Wind, LLC Weatherford Wind, LLC Blue Summit I Wind, LLC | Mohave County Wind Farm Holdings, LLC ESI Energy, LLC ESI Energy, LLC EIk City Wind Holdings, LLC NextEra Energy US Partners Holdings, LLC Woods Wind Class A Holdings, LLC Woods Wind Class A Holdings, LLC Bluebell Solar Class A Holdings II, LLC DG 1 Acquisition Co., LLC DG 1 Acquisition Co., LLC DG 1 Acquisition Co., LLC Pine Brooke Class A Holdings, LLC High Majestic II Funding, LLC DG 1 Acquisition Co., LLC Rodeo Wind Class A Holdings, LLC ESI Energy, LLC NextEra Energy Renewables Holdings, LLC ESI Energy, LLC Pine Brooke Class A Holdings, LLC Beargrass Wind Class A Holdings, LLC | ESI Energy, LLC Rodeo Wind Holdings, LLC Rodeo Wind Holdings, LLC Rodeo Wind Holdings, LLC NextEra Energy US Partners Holdings, LLC Genesis Solar Funding, LLC Woods Wind, LLC Wols Fargo Central Pacific Holdings, Inc. DG New York CS, LLC DG New York CS, LLC DG 1, LLC DG MAC 1, LLC Pine Brooke, LLC ESI Energy, LLC DG New York CS, LLC JPM Capital Corporation Nutmeg Solar Funding, LLC ESI Energy, LLC Nutmeg Solar Holdings, LLC Pine Brooke, LLC Beargrass Wind, LLC | 100% 100% 100% 100% 100% 100% 100% 100% |

| | | | | 95% Class A; |
|--------------------------|--|---|--|------------------------------|
| 12/10/2020 | Grayhawk Wind, LLC | Grayhawk Wind Class A Holdings, LLC | Sponsor Holdings, LLC | 100% Class B |
| 12/11/2020 | Golden Plains, LLC | Golden Plains Class A Holdings, LLC | BAL Investment & Advisory, Inc. | 100% Class B |
| 12/11/2020 | Grayhawk Wind, LLC | Sponsor Holdings, LLC | Wells Fargo Central Pacific Holdings, LLC | 100% Class B |
| 12/14/2020 | Minco Wind Interconnection Services, LLC | Minco Wind, LLC | Minco Wind I, LLC | 50% |
| 12/16/2020 | Soldier Creek Wind, LLC | Pine Brooke Class A Holdings, LLC | Pine Brooke, LLC | 100% |
| 12/16/2020 | Pine Brooke Class A Holdings, LLC | Pine Brooke Funding, LLC | Renewable Portfolio Holdings, LLC | 100% Class B |
| 12/16/2020 | Pine Brooke Class A Holdings, LLC | Pine Brooke Funding, LLC | Renewable Portfolio Holdings, LLC | 100% Class C |
| 12/16/2020 | Pine Brooke Class A Holdings, LLC | Renewable Portfolio Holdings, LLC | SIP SellCo, LLC | 100% Class B |
| 12/16/2020 | Pine Brooke Class A Holdings, LLC | Renewable Portfolio Holdings, LLC | NEP US SellCo, LLC | 100% Class C |
| 12/18/2020 | Pine Brooke Class A Holdings, LLC | NEP US SellCo, LLC | NextEra Energy Partners Acquisitions, LLC | 100% Class C |
| 12/18/2020 | Wilmot Energy Center, LLC | NEP US SellCo, LLC | NextEra Energy Partners Acquisitions, LLC | 100% |
| 12/16/2020 | Golden Plains Class A Holdings, LLC | Golden Plains Funding, LLC | NextEra Energy Partners Acquisitions, LLC | 100% |
| 12/18/2020 | Pine Brooke Class A Holdings, LLC | NextEra Energy Partners Acquisitions, LLC | NextEra Energy US Partners Holdings, LLC | 100% Class C |
| 12/18/2020 | Golden Plains Class A Holdings, LLC | NextEra Energy Partners Acquisitions, LLC | NextEra Energy US Partners Holdings, LLC | 100% |
| 12/18/2020 12/18/2020 | Pine Brooke Class A Holdings, LLC Golden Plains Class A Holdings, LLC | NextEra Energy US Partners Holdings, LLC NextEra Energy US Partners Holdings, LLC | Genesis Purchaser Holdings, LLC Genesis Purchaser Holdings, LLC | 100% Class C 100% |
| 12/18/2020 | Pine Brooke Class A Holdings, LLC | Genesis Purchaser Holdings, LLC | Genesis Purchaser, LLC | 100 % 100 % Class C |
| 12/18/2020 | Golden Plains Class A Holdings, LLC | Genesis Purchaser Holdings, LLC | Genesis Purchaser, LLC | 100% Class C |
| 12/18/2020 | Pine Brooke Class A Holdings, LLC | Genesis Purchaser, LLC | Genesis Funding Holdings, LLC | 100% 100% Class C |
| 12/18/2020 | Golden Plains Class A Holdings, LLC | Genesis Purchaser, LLC | Genesis Solar Funding Holdings, LLC | 100% Class C |
| 12/18/2020 | Pine Brooke Class A Holdings, LLC | Genesis Solar Funding Holdings, LLC | Genesis Solar Funding, LLC | 100% Class C |
| 12/18/2020 | Golden Plains Class A Holdings, LLC | Genesis Solar Funding Holdings, LLC | Genesis Solar Funding, LLC | 100% |
| 12/18/2020 | Pine Brooke Class A Holdings, LLC | Genesis Solar Funding, LLC | Genesis Solar Holdings, LLC | 100% Class C |
| 12/18/2020 | Pine Brooke Class A Holdings, LLC | SIP SellCo, LLC | KKR Pine Brooke Issuer, LLC | 100% Class B |
| 12/18/2020 | Elk City Wind, LLC | Genesis Solar Funding, LLC | Genesis Solar Holdings, LLC | 100% |
| 12/18/2020 | Golden Plains Class A Holdings, LLC | Genesis Solar Funding, LLC | Genesis Solar Holdings, LLC | 100% |
| | · 3-, | 5, · | g-, | |
| 12/18/2020 | Genesis Solar Holdings, LLC | Genesis Solar Funding, LLC | KKR Genesis TL Borrower LLC | 68.4869% Class B |
| 12/18/2020 | Wilmot Energy Center, LLC | NextEra Energy Partners Acquisitions, LLC | Genesis Solar Holdings, LLC | 100% |
| 12/18/2020 | Wilmot Energy Center, LLC | Genesis Solar Holdings, LLC | Golden Plains Class A Holdings, LLC | 100% |
| | | | | 100% Class B; |
| 12/19/2020 | Bright Wind, LLC | Bright Wind Class A Holdings, LLC | Bright Wind Portfolio, LLC | 95% Class A |
| 12/23/2020 | Blue Summit Interconnection, LLC | Blue Summit Wind, LLC | Blue Summit I Wind, LLC | 25% |
| 12/23/2020 | Vasco Winds, LLC | Golden Winds Holdings, LLC | ESI Energy, LLC | 100% |
| 12/23/2020 | Windpower Partners 1993, LLC | Golden Winds Holdings, LLC | ESI Energy, LLC | 100% |
| 12/23/2020 | NextEra Energy Montezuma II Wind, LLC | Golden Winds Holdings, LLC | ESI Energy, LLC | 100% |
| 12/23/2020 | Sky River LLC | Legacy Renewables, LLC | ESI Energy, LLC | 100% |
| 12/23/2020 | High Winds, LLC | FPL Energy American Wind, LLC | ESI Energy, LLC | 100% |
| 12/23/2020 12/27/2020 | FPL Energy Green Power Wind, LLC Tuscola Wind II, LLC | ESI California Holdings, Inc. Green Racer Wind, LLC | ESI Energy, LLC ESI Energy, LLC | 100% 100% |
| 12/27/2020 | North Sky River Energy, LLC | North Sky River Energy Holdings, LLC | ESI Energy, LLC | 100% |
| 12/27/2020 | Red Mesa Wind Investments, LLC | Tsuga Pine Wind, LLC | ESI Energy, LLC | 100% |
| 12/28/2020 | Lee North, LLC | Tsuga Pine Wind, LLC | ESI Energy, LLC | 100% |
| 12/29/2020 | Red Mesa Wind Investments, LLC | ESI Energy, LLC | Blue Iris Wind, LLC | 100% |
| 12/30/2020 | Lee North, LLC | ESI Energy, LLC | Blue Iris Wind, LLC | 100% |
| 12/31/2020 | Tuscola Wind II, LLC | ESI Energy, LLC | Blue Iris Wind, LLC | 100% |
| 1/1/2021 | North Sky River Energy, LLC | ESI Energy, LLC | Blue Iris Wind, LLC | 100% |
| 12/29/2020 12/29/2020 | Bright Wind, LLC | Bright Wind Portfolio, LLC | Wells Fargo Central Pacific Holdings, Inc. | 100% Class B 100% Class B |
| 12/29/2020 | Rose Wind, LLC Beargrass Wind, LLC | Rose Wind Class A Holdings, LLC Beargrass Wind Class A Holdings, LLC | JPM Capital Corporation EFS Renewables Holdings, LLC | 100% Class B |
| 12/30/2020 | NextEra Energy Qualified Opportunity Zone Business I, LLC | ESI Energy, LLC | Rodeo Wind, LLC | 100% Class B |
| 12/30/2020 | Cedar Springs Wind III, LLC | Rodeo Wind Holdings, LLC | Rodeo Wind, LLC | 100% |
| 12/30/2020 | Mohave County Wind Farm LLC | Rodeo Wind Holdings, LLC | Rodeo Wind, LLC | 100% |
| 12/31/2020 | Wilmot Energy Center, LLC | Golden Plains Class A Holdings, LLC | Golden Plains, LLC | 100% |
| 12/31/2020 | High Majestic II Wind Properties, LLC | JPM Capital Corporation | High Majestic II Funding, LLC | 100% Class B |
| 12/31/2020 | DG Portfolio 2019 Holdings, LLC | DG 1 Acquisition Co., LLC | ESI Energy, LLC | 100% |
| 12/31/2020 | DG Waipio, LLC | DG 1 Acquisition Co., LLC | ESI Energy, LLC | 100% |
| 12/31/2020 | Chicot Solar Holdings, LLC W2 Solar Holdings, LLC | ESI Energy, LLC | Solar Holdings Portfolio 12, LLC | 100% |
| 1/1/2021 1/2/2021 | DG Portfolio 2019 Holdings, LLC | ESI Energy, LLC ESI Energy, LLC | Solar Holdings Portfolio 12, LLC Solar Holdings Portfolio 12, LLC | 100% 100% |
| 1/3/2021 | DG Waipio, LLC | ESI Energy, LLC | Solar Holdings Portfolio 12, LLC | 100% |
| 12/31/2020 | Solar Holdings Portfolio 12, LLC | ESI Energy, LLC | NEP US SellCo II, LLC | 66% Class A |
| 12/31/2020 | Solar Holdings Portfolio 12, LLC | ESI Energy, LLC | NEP US SellCo II, LLC | 33% Class C |
| 12/31/2020 | Solar Holdings Portfolio 12, LLC | ESI Energy, LLC | Renewable Portfolio Holdings, LLC | 1% Class B |
| 12/31/2020 | Sky River LLC | ESI Energy, LLC | Sky River Wind Holdings, LLC | 100% |
| 12/31/2020 | Sky River Wind, LLC | ESI Energy, LLC | SR Wind Holdings, LLC | 100% |
| 12/31/2020 | Vasco Winds, LLC | ESI Energy, LLC | Vasco Winds Holdings, LLC | 100% |
| 12/31/2020 12/31/2020 | Bayhawk Wind Holdings, LLC Blue Iris Wind Holdings, LLC | NextEra Energy Partners Acquisitions, LLC ESI Energy, LLC | Bayhawk Wind Portfolio, LLC Blue Iris Wind Portfolio, LLC | 100% 100% |
| 12/31/2020 | Sierra Solar Fundings, LLC | ESI Energy, LLC | W2 Solar Holdings, LLC | 100% |
| 12/31/2020 | Blythe Solar Funding, LLC | ESI Energy, LLC | Blythe Portfolio, LLC | 100% |
| 12/31/2020 | Blythe Solar Funding II, LLC | ESI Energy, LLC | Blythe Portfolio II, LLC | 100% |
| 12/31/2020 | Red Sky Solar Funding, LLC | ESI Energy, LLC | Red Sky Portfolio, LLC | 100% |
| 12/31/2020 | FPL Energy Green Power Wind, LLC | ESI Energy, LLC | Green Power CA Holdings, LLC | 100% |
| 12/31/2020 | Redwood Trails Wind Holdings, LLC | ESI Energy, LLC | Redwood Trails Portfolio, LLC | 100% |
| 12/31/2020 | High Winds, LLC | ESI Energy, LLC | HW CA Holdings, LLC | 100% |
| 12/31/2020 | NextEra Energy Montezuma II Wind, LLC | ESI Energy, LLC | Montezuma Wind Holdings II, LLC | 100% |
| 12/31/2020 | Windpower Partners 1993, LLC | ESI Energy, LLC | WPP 1993 Holdings, LLC | 100% |
| 12/31/2020 | Shafter Solar Holdings, LLC | NextEra Energy US Partners Holdings, LLC | Shafter Solar Portfolio, LLC | 100% |
| 12/31/2020 | McCoy Solar Holdings, LLC | Solar Holdings SellCo, LLC | McCoy CA II, LLC | 49.99% |
| 12/31/2020 | McCoy Solar Holdings, LLC | NextEra Energy Solar Partners Acquisitions, LLC | McCoy CA II, LLC | 50.01% |
| 12/31/2020 | Adelanto Solar Funding, LLC | Solar Holdings SellCo, LLC | Adelanto CA II, LLC | 49.99% |
| 12/31/2020 | Adelanto Solar Funding, LLC | NextEra Energy Solar Partners Acquisitions, LLC | Adelanto CA II, LLC | 50.01% |
| | | | | |

CONVERSIONS

DATE ENTIT

3/1/2020 ESI N CONVERTED TO (Jurisdiction)
ESI Northeast Energy GP, LLC (DE LLC) ENTITY (Jurisdiction) ESI Northeast Energy GP, Inc. (FL corp)

| NAME CHA | ANGES | |
|------------|--|--|
| DATE | FORMER NAME | CHANGED TO |
| 1/10/2020 | Alcove Springs Wind, LLC | Irish Creek Wind, LLC |
| 1/28/2020 | Hallam Wind, LLC | Gage Wind, LLC |
| 2/10/2020 | Granite Energy Center, LLC | High Tree Solar, LLC |
| 3/5/2020 | Blue Summit Wind III Class A Holdings, LLC | Pine Brooke, LLC |
| 3/5/2020 | Blue Summit Wind III Holdings, LLC | Pine Brooke Class A Holdings, LLC |
| 3/20/2020 | Table Top Wind Project LLC | Platte Wind, LLC |
| 3/30/2020 | Blue Summit Wind III Portfolio, LLC | Pine Brooke Funding, LLC |
| 4/21/2020 | Oliver Wind II, LLC | Oliver Wind Energy Center II, LLC |
| 6/4/2020 | Burke Wind Interconnection, LLC | Northern Divide Interconnection, LLC |
| 6/8/2020 | DG Massachusetts Solar, LLC | DG Massachusetts CS, LLC |
| 8/19/2020 | Twin Wind, LLC | Three Waters Wind Farm Holdings, LLC |
| 9/29/2020 | Palms Holdings, LLC | Palms Portfolio Holdings, LLC |
| 10/22/2020 | Safanad NEER Data Center LLC | Safanad DC I LLC |
| 11/12/2020 | UES Trestles LLC | Harquahala Flats Solar, LLC |
| 12/9/2020 | Houston Enterprise, LLC | Houston Enterprise DC, LLC |
| MERGERS | | |
| DATE | MERGING ENTITY | MERGED WITH AND INTO |
| 6/17/2020 | Logan Connect LLC | Logan Wind Energy LLC |
| 6/17/2020 | Peetz Table Transmission Line, LLC | Peetz Table Wind Energy, LLC |
| 6/30/2020 | Pegasus Wind A, LLC | Pegasus Wind, LLC |
| 6/30/2020 | Pegasus Shared Facilities, LLC | Pegasus Wind, LLC |
| 6/30/2020 | Pegasus Energy B, LLC | Pegasus Wind, LLC |
| 10/30/2020 | Project Vista, Inc. | Sighten, Inc. |
| 12/18/2020 | Northern Divide Interconnection, LLC | GR Bage (DE), LLC |
| _ | | |
| DISSOLUT | IONS | |
| DATE | ENTITY | JURISDICTION |
| 12/31/2020 | Parrish 1 Solar, LLC | Florida |
| 12/31/2020 | Parrish 2 Solar, LLC | Florida |
| 12/31/2020 | Graceville PV1, LLC | Florida |
| 12/31/2020 | Glenn St. Mary Solar, LLC | Florida |
| | | |
| ENTITIES S | | |
| DATE | ENTITY | SOLD TO |
| 2/11/2020 | NextEra Energy Espana, S.L.(1) | Saeta, a subsidiary of Brookfield |
| 4/27/2020 | Sugar Creek Solar, LLC | Railsplitter Solar, LLC |
| 9/16/2020 | Cherrywood Solar II, LLC | Blue Planet Renewable Energy, LLC |
| 9/25/2020 | Mt. Storm Wind Force Holdings, LLC (2) | Renew Development Holdco LLC |
| 12/17/2020 | Mount Storm Acquisition Company, LLC | Renew Development Holdco LLC |
| 12/17/2020 | Crowned Ridge Wind II, LLC (3) | Northern States Power Company |
| Notes | | |
| Note 1 | | Espana Operating Services, S.L., Planta Termosolar Extremadura, S.L.U. and Planta Termosola Extremadura 2 S.L.U. and partial ownership |
| | interest in Evacuacion Valdecabelleros, S.L. | |
| Note 2 | Included 100% membership interest in Mt. Storm Wind F | |
| Note 3 | Included 50% ownership interest in Crowned Ridge Inter | rconnection, LLC |
| | | |

```
NextEra Energy, Inc.
 700 Universe, LLC (100%; Sole Member)
 Gulf Power Company (100%; Shareholder)
   Gulf Power Economic Development Fund, Inc. (100%; Member)
   Gulf Power Foundation, Inc. (100%; Shareholder)
 EFH Merger Co., LLC (100%; Sole Member)
 FPL Historical Museum, Inc. (100%; Member)
 Florida Power & Light Company (100%; Shareholder)
   ALDH Realty Holdings, LLC (100%; Sole Member)
     Alton Leigh Investments, LLC (100%; Sole Member)
     Double Hook Realty, LLC (100%; Sole Member)
   APOG, LLC (25%; Member)
   Cedar Bay Holdings, LLC (100%; Sole Member)
     Cedar Bay Cogeneration, LLC (100%; Sole Member)
      Cedar Bay Generating Company, Limited Partnership (2%; Limited Partner)
      Cedar Bay Generating Company, Limited Partnership (78%; General Partner)
     Cedar II Power, LLC (100%; Sole Member)
      Cedar Bay Generating Company, Limited Partnership (20%; Managing General
      Partner)
   FPL Energy Services, Inc. (100%; Shareholder)
     FPL Readi-Power, LLC (100%; Sole Member)
     FPL Smart Services, LLC (100%; Sole Member)
     Jupiter-Tequesta A/C, Plumbing & Electric, LLC (100%; Sole Member)
   FPL Enersys, Inc. (100%; Shareholder)
     FPL Services, LLC (100%; Sole Member)
   FPL Recovery Funding LLC (100%; Sole Member)
   Florida Maid Drainage and Irrigation Association (100%; Sole Member)
   GR Woodford Properties, LLC (100%; Sole Member)
   KPB Financial Corp. (100%; Shareholder)
   Palm Power LLC (100%; Sole Member)
     Indiantown Cogeneration, L.P. (10%; General Partner)
      Indiantown Cogeneration Funding Corporation (100%; Shareholder)
     Thaleia, LLC (100%; Sole Member)
      Indiantown Cogeneration, L.P. (40%; Limited Partner)
        Indiantown Cogeneration Funding Corporation (100%; Shareholder)
      Indiantown Project Investment Partnership, L.P. (75.19%; Limited Partner)
        Indiantown Cogeneration, L.P. (19.95%; General Partner)
          Indiantown Cogeneration Funding Corporation (100%; Shareholder)
   Parcel 5A Property Owners Association, Inc. (100%; Member)
   Pivotal Utility Holdings, Inc. (100%; Shareholder)
   Private Fuel Storage L.L.C. (12.5%; Member)
   RGS Realty Holdings, LLC (100%; Sole Member)
     Gray Sky Investments, LLC (100%; Sole Member)
     RGS Realty, LLC (100%; Sole Member)
   Toyan Enterprises, LLC (100%; Sole Member)
     Indiantown Cogeneration, L.P. (30.05%; Limited Partner)
      Indiantown Cogeneration Funding Corporation (100%; Shareholder)
     Indiantown Project Investment Partnership, L.P. (24.81%; General Partner)
      Indiantown Cogeneration, L.P. (19.95%; General Partner)
        Indiantown Cogeneration Funding Corporation (100%; Shareholder)
 NEE Acquisition Sub I, LLC (100%; Sole Member)
 NEE Acquisition Sub II, Inc. (100%; Shareholder)
 NextEra Energy Capital Holdings, Inc. (100%; Shareholder)
```

```
Alandco Inc. (100%; Shareholder)
 Alandco I, Inc. (100%; Shareholder)
 Alandco/Cascade, Inc. (100%; Shareholder)
Data Center Logistics, LLC (100%; Sole Member)
EMB Investments, Inc. (100%; Shareholder)
FN Investments, LLC (100%; Sole Member)
FPL Investments, LLC (100%; Sole Member)
NextCity Networks Holdings, LLC (100%; Sole Member)
 NextCity Networks, LLC (100%; Sole Member)
NextEra Energy Equipment Leasing, LLC (100%; Sole Member)
NextEra Energy Infrastructure, LLC (100%; Sole Member)
 Horse Hollow Generation Tie Holdings, LLC (100%; Sole Member)
   Horse Hollow Generation Tie, LLC (100%; Sole Member)
 NextEra Energy Transmission, LLC (100%; Sole Member)
   Bay Area Transmission Holdings, LLC (100%; Sole Member)
     Trans Bay Funding II LLC (100%; Sole Member)
      Transmission Services Holdings LLC (100%; Sole Member)
        Trans Bay Cable LLC (100%; Sole Member)
   Blue Heron Land Associates, LLC (100%; Sole Member)
   Horizon West Transmission, LLC (100%; Sole Member)
   Lone Star Transmission Holdings, LLC (100%; Sole Member)
     Lone Star Transmission Capital, LLC (100%; Sole Member)
      Lone Star Transmission, LLC (100%; Sole Member)
   New Hampshire Transmission, LLC (100%; Sole Member)
   NextEra Energy Hawaii, LLC (100%; Sole Member)
   NextEra Energy Transmission Investments, LLC (100%; Sole Member)
   NextEra Energy Transmission MidAtlantic Holdings, LLC (100%; Sole Member)
    NextEra Energy Transmission MidAtlantic Indiana, Inc. (100%; Shareholder)
   NextEra Energy Transmission Midwest, LLC (100%; Sole Member)
   NextEra Energy Transmission New England, LLC (100%; Sole Member)
    NextEra Energy Transmission Vermont, LLC (100%; Sole Member)
   NextEra Energy Transmission New York, Inc. (100%; Shareholder)
   NextEra Energy Transmission Southwest, LLC (100%; Sole Member)
   NextEra Transmission Asset Acquisition Holdings, LLC (100%; Sole Member)
   PWD & PWP, LLC (100%; Sole Member)
   SCal Acquisition LLC (100%; Sole Member)
NextEra Energy Resources, LLC (100%; Sole Member)
 BAC Investment Corp. (100%; Shareholder)
 Common Unit Holdings, LLC (100%; Sole Member)
   NextEra Energy Partners, LP (0.817091994%; Limited Partner)
    NextEra Energy Operating Partners GP, LLC (100%; Sole Member)
      NextEra Energy Operating Partners, LP (100%; General Partner)
        NextEra Energy US Partners Holdings, LLC (100%; Sole Member)
          Elk City Wind Holdings, LLC (100%; Sole Member)
          Genesis Purchaser Holdings, LLC (100%; Sole Member)
           Genesis Purchaser, LLC (100%; Sole Member)
             Genesis Solar Funding Holdings, LLC (100%; Sole Member)
               Genesis Solar Funding, LLC (100%; Sole Member)
                 Genesis Solar Holdings, LLC (31.5131%; Class B Member)
                  Elk City Wind, LLC (100%; Sole Member)
                  Genesis Solar, LLC (100%; Sole Member)
                    NextEra Desert Center Blythe, LLC (50%; Member)
```

```
Golden Plains, LLC (100%; Class A Member)
            Baldwin Wind Energy, LLC (100%; Sole Member)
           Northern Colorado Wind Energy Center II, LLC (100%; Sole
             Northern Colorado Interconnect, LLC (12.9%; Member)
           Northern Colorado Wind Energy Center, LLC (100%; Sole
             Northern Colorado Interconnect, LLC (87.1%; Managing
             Member)
           Wilmot Energy Center, LLC (100%; Sole Member)
        Pine Brooke Class A Holdings, LLC (40%; Class C
        Member)
          Pine Brooke, LLC (100%; Class A Member)
           Blue Summit III Wind, LLC (100%; Sole Member)
             Blue Summit Interconnection, LLC (25%; Member)
           Harmony Florida Solar, LLC (100%; Sole Member)
            Ponderosa Wind, LLC (100%; Sole Member)
            Saint Solar, LLC (100%; Sole Member)
            Sanford Airport Solar, LLC (100%; Sole Member)
            Soldier Creek Wind, LLC (100%; Sole Member)
            Taylor Creek Solar, LLC (100%; Sole Member)
      Genesis Solar Holdings, LLC (100% Class A Member)
        Elk City Wind, LLC (100%; Sole Member)
        Genesis Solar, LLC (100%; Sole Member)
          NextEra Desert Center Blythe, LLC (50%; Member)
        Golden Plains Class A Holdings, LLC (100%; Sole Member)
          Golden Plains, LLC (100%; Class A Member)
            Baldwin Wind Energy, LLC (100%; Sole Member)
           Northern Colorado Wind Energy Center II, LLC (100%; Sole
             Northern Colorado Interconnect, LLC (12.9%; Member)
           Northern Colorado Wind Energy Center, LLC (100%; Sole
           Member)
             Northern Colorado Interconnect, LLC (87.1%; Managing
             Member)
            Wilmot Energy Center, LLC (100%; Sole Member)
        Pine Brooke Class A Holdings, LLC (40%; Class C Member)
          Pine Brooke, LLC (100%; Class A Member)
            Blue Summit III Wind, LLC (100%; Sole Member)
             Blue Summit Interconnection, LLC (25%; Member)
            Harmony Florida Solar, LLC (100%; Sole Member)
            Ponderosa Wind, LLC (100%; Sole Member)
            Saint Solar, LLC (100%; Sole Member)
            Sanford Airport Solar, LLC (100%; Sole Member)
            Soldier Creek Wind, LLC (100%; Sole Member)
            Taylor Creek Solar, LLC (100%; Sole Member)
Mountain Prairie Wind Holdings, LLC (100%; Sole Member)
 Mountain Prairie Wind, LLC (100%; Sole Member)
   Northern Colorado Wind Energy, LLC (100%; Sole Member)
NextEra Energy Partners Acquisitions, LLC (100%; Sole Member)
 Baldwin Wind Holdings, LLC (100%; Sole Member)
   Baldwin Wind, LLC (100%; Sole Member)
```

Golden Plains Class A Holdings, LLC (100%; Sole Member)

```
Bayhawk Wind Portfolio, LLC (100%; Sole Member)
 Bayhawk Wind Holdings, LLC (100%; Sole Member)
   Bayhawk Wind, LLC (100%; Class A Member)
     Cedar Bluff Wind, LLC (100%; Sole Member)
     Golden Hills Wind, LLC (100%; Sole Member)
      Golden Hills Interconnection, LLC (67.6%; Managing Member)
Golden Plains Funding, LLC (100%; Sole Member)
Golden West Wind Holdings, LLC (100%; Sole Member)
 Golden West Power Partners, LLC (100%; Class A Member)
Javelina Wind Funding, LLC (100%; Sole Member)
 Javelina Wind Energy Holdings, LLC (100%; Class A Member)
   Javelina Wind Energy, LLC (100%; Sole Member)
     Javelina Interconnection, LLC (55%; Managing Member)
Mammoth Plains Wind Project Holdings, LLC (100%; Sole Member)
 Mammoth Plains Wind Project, LLC (100%; Class A
 Member)
Meadowlark Wind Holdings, LLC (100%; Sole Member)
 Meadowlark Wind, LLC (100%; Sole Member)
   FPL Energy Stateline Holdings, L.L.C. (100%; Sole Member)
NEP Renewables Holdings II, LLC (100%; Sole Member)
 NEP Renewables II, LLC (100% Class A; Managing Member)
   Ashtabula Wind II, LLC (100%; Sole Member)
   Ashtabula Wind III, LLC (100%; Sole Member)
   FPL Energy Vansycle L.L.C. (100%; Sole Member)
   Garden Wind, LLC (100%; Sole Member)
   Perrin Ranch Wind, LLC (100%; Sole Member)
   Rosmar Portfolio, LLC (100%; Sole Member)
     Rosmar Holdings, LLC (100% Class C; Member)
      Marshall Solar, LLC (100%; Sole Member)
      Roswell Solar, LLC (100%; Sole Member)
        Roswell Solar Holdings, LLC (100%; Sole Member)
   SSSS Holdings, LLC (100%; Sole Member)
     Silver State South Solar, LLC (49.99%; Managing Member)
      Silver State Solar Power South, LLC (100%; Sole Member)
   Tuscola Bay Wind, LLC (100%; Sole Member)
   White Oak Energy Holdings, LLC (100%; Sole Member)
     White Oak Energy LLC (100%; Sole Member)
NEP Renewables Holdings, LLC (100%; Sole Member)
 NEP Renewables, LLC (100% Class A; Managing Member)
   Breckinridge Wind Class A Holdings, LLC (100%; Sole Member)
     Breckinridge Wind Project, LLC (100%; Class A Member)
   Carousel Wind Holdings, LLC (100%; Sole Member)
     Carousel Wind Farm, LLC (100%; Class A Member)
   Monarch Wind Holdings, LLC (100%; Sole Member)
     Monarch Wind, LLC (100%; Class A Member)
      Javelina Wind Holdings II, LLC (100%; Sole Member)
        Javelina Wind Energy II, LLC (100%; Sole Member)
          Javelina Interconnection, LLC (45%; Member)
      Rush Springs Wind Energy, LLC (100%; Sole Member)
   Mountain View Solar Holdings, LLC (100%; Sole Member)
     Mountain View Solar, LLC (100%; Sole Member)
```

```
Pacific Plains Wind Class A Holdings, LLC (100%; Sole Member)
      Pacific Plains Wind, LLC (100%; Class A Member)
        Cottonwood Wind Project Holdings, LLC (100%; Sole Member)
          Cottonwood Wind Project, LLC (100%; Sole Member)
        Golden Hills North Wind, LLC (100%; Sole Member)
          Golden Hills Interconnection, LLC (32.4%; Member)
        NextEra Energy Bluff Point, LLC (100%; Sole Member)
     Palomino Wind Holdings, LLC (100%; Sole Member)
      Palomino Wind, LLC (100%; Class A Member)
        Kingman Wind Energy I, LLC (100%; Sole Member)
        Kingman Wind Energy II, LLC (100%; Sole Member)
        Prairie View Wind Holdings, LLC (100%; Sole Member)
          Ninnescah Wind Energy LLC (100%; Sole Member)
 NextEra Desert Sunlight Holdings, LLC (99.8%; Member)
   Desert Sunlight Investment Holdings, LLC (50%; Managing Member)
     Desert Sunlight Holdings, LLC (100%; Sole Member)
      Desert Sunlight 250, LLC (100%; Sole Member)
      Desert Sunlight 300, LLC (100%; Sole Member)
 Nokota Wind Holdings, LLC (100%; Sole Member)
   Nokota Wind, LLC (100%; Class A Member)
     Brady Wind II, LLC (100%; Sole Member)
      Brady Interconnection, LLC (50%; Member)
     Brady Wind, LLC (100%; Sole Member)
      Brady Interconnection, LLC (50%; Managing Member)
 Seiling Wind Investments, LLC (100%; Sole Member)
   Seiling Wind Holdings, LLC (100%; Sole Member)
     Seiling Wind Portfolio, LLC (100%; Class A Member)
      Seiling Wind II, LLC (100%; Sole Member)
        Seiling Wind Interconnection Services, LLC (33%; Member)
      Seiling Wind, LLC (100%; Sole Member)
        Seiling Wind Interconnection Services, LLC (67%; Managing
        Member)
NextEra Energy Partners Constructors, LLC (100%; Sole Member)
NextEra Energy Partners Solar Acquisitions, LLC (100%; Sole Member)
 Adelanto CA II, LLC (100%; Sole Member)
   Adelanto Solar Funding, LLC (50.01%; Member)
     Adelanto Solar Holdings, LLC (100%; Sole Member)
      Adelanto Solar II, LLC (100%; Sole Member)
      Adelanto Solar, LLC (100%; Sole Member)
 McCoy CA II, LLC (100%; Sole Member)
   McCoy Solar Holdings, LLC (50.01%; Member)
     McCoy Solar Funding, LLC (100%; Sole Member)
      McCoy Solar, LLC (100%; Sole Member)
        NextEra Desert Center Blythe, LLC (50%; Member)
NextEra Energy Partners Ventures, LLC (100%; Sole Member)
 NEP DC Holdings, LLC (100%; Sole Member)
   Dos Caminos, LLC (50%; Member)
 NET Holdings Management, LLC (100%; Sole Member)
 NextEra Energy Partners Pipelines Holdings, LLC (100%; Sole Member)
   NextEra Energy Partners Pipelines, LLC (100% Class A; Managing
     Meade Pipeline Investment Holdings, LLC (100%; Sole Member)
      Meade Pipeline Investment, LLC (100%; Sole Member)
        Meade Pipeline Co LLC (75%; Managing Member)
```

```
Redwood Meade Pipeline, LLC (100%; Sole Member)
               Redwood Midstream, LLC (90%; Managing Member)
                 Redwood Meade Midstream MPC, LLC (100%; Sole Member)
                  Meade Pipeline Co LLC (15%; Member)
                 River Road Interests LLC (100%; Sole Member)
                  Meade Pipeline Co LLC (10%; Member)
             Redwood Midstream, LLC (10%; Member)
               Redwood Meade Midstream MPC, LLC (100%; Sole Member)
                 Meade Pipeline Co LLC (15%; Member)
               River Road Interests LLC (100%; Sole Member)
                Meade Pipeline Co LLC (10%; Member)
      South Texas Midstream Holdings, LLC (100%; Sole Member)
        South Texas Midstream, LLC (100% Class A; Managing Member)
          NET Midstream, LLC (100%; Sole Member)
           NET General Partners, LLC (100%; Sole Member)
             Eagle Ford Midstream, LP (0.1%; General Partner)
             LaSalle Pipeline, LP (0.1%; General Partner)
             Mission Natural Gas Company, LP (0.1%; General Partner)
             Mission Valley Pipeline Company, LP (0.1%; General Partner)
             Monument Pipeline, LP (0.1%; General Partner)
             NET Mexico Pipeline, LP (0.1%; General Partner)
               NET Mexico Pipeline Partners, LLC (90%; Member)
             Red Gate Pipeline, LP (0.1%; General Partner)
             South Shore Pipeline L.P. (0.1%; General Partner)
           NET Pipeline Holdings LLC (100%; Sole Member)
             Eagle Ford Midstream, LP (99.9%; Limited Partner)
             LaSalle Pipeline, LP (99.9%; Limited Partner)
             Mission Natural Gas Company, LP (99.9%; Limited Partner)
             Mission Valley Pipeline Company, LP (99.9%; Limited Partner)
             Monument Pipeline, LP (99.9%; Limited Partner)
             NET Mexico Pipeline, LP (99.9%; Limited Partner)
               NET Mexico Pipeline Partners, LLC (90%; Member)
             Red Gate Pipeline, LP (99.9%; Limited Partner)
             South Shore Pipeline L.P. (99.9%; Limited Partner)
     Palo Duro Wind Portfolio, LLC (100%; Sole Member)
      Palo Duro Wind Project Holdings, LLC (100%; Sole Member)
        Palo Duro Wind Energy, LLC (100%; Class A Member)
          Palo Duro Wind Interconnection Services, LLC (88%; Managing
          Member)
     Shafter Solar Portfolio, LLC (100%; Sole Member)
      Shafter Solar Holdings, LLC (100%; Sole Member)
        Shafter Solar, LLC (100%; Sole Member)
NextEra Energy Operating Partners, LP (Limited Partner)
 NextEra Energy US Partners Holdings, LLC (100%; Sole Member)
   Elk City Wind Holdings, LLC (100%; Sole Member)
   Genesis Purchaser Holdings, LLC (100%; Sole Member)
     Genesis Purchaser, LLC (100%; Sole Member)
      Genesis Solar Funding Holdings, LLC (100%; Sole Member)
        Genesis Solar Funding, LLC (100%; Sole Member)
          Genesis Solar Holdings, LLC (31.5131%; Class B Member)
           Elk City Wind, LLC (100%; Sole Member)
           Genesis Solar, LLC (100%; Sole Member)
             NextEra Desert Center Blythe, LLC (50%; Member)
```

```
Golden Plains Class A Holdings, LLC (100%; Sole Member)
          Golden Plains, LLC (100%; Class A Member)
            Baldwin Wind Energy, LLC (100%; Sole Member)
           Northern Colorado Wind Energy Center II, LLC (100%; Sole
             Northern Colorado Interconnect, LLC (12.9%; Member)
           Northern Colorado Wind Energy Center, LLC (100%; Sole
           Member)
             Northern Colorado Interconnect, LLC (87.1%; Managing
             Member)
           Wilmot Energy Center, LLC (100%; Sole Member)
        Pine Brooke Class A Holdings, LLC (40%; Class C Member)
          Pine Brooke, LLC (100%; Class A Member)
           Blue Summit III Wind, LLC (100%; Sole Member)
             Blue Summit Interconnection, LLC (25%; Member)
           Harmony Florida Solar, LLC (100%; Sole Member)
           Ponderosa Wind, LLC (100%; Sole Member)
            Saint Solar, LLC (100%; Sole Member)
            Sanford Airport Solar, LLC (100%; Sole Member)
            Soldier Creek Wind, LLC (100%; Sole Member)
            Taylor Creek Solar, LLC (100%; Sole Member)
      Genesis Solar Holdings, LLC (100%; Class A Member)
        Elk City Wind, LLC (100%; Sole Member)
        Genesis Solar, LLC (100%; Sole Member)
          NextEra Desert Center Blythe, LLC (50%; Member)
        Golden Plains Class A Holdings, LLC (100%; Sole Member)
          Golden Plains, LLC (100%; Class A Member)
           Baldwin Wind Energy, LLC (100%; Sole Member)
           Northern Colorado Wind Energy Center II, LLC (100%; Sole
           Member)
             Northern Colorado Interconnect, LLC (12.9%; Member)
           Northern Colorado Wind Energy Center, LLC (100%; Sole
           Member)
             Northern Colorado Interconnect, LLC (87.1%; Managing
             Member)
           Wilmot Energy Center, LLC (100%; Sole Member)
        Pine Brooke Class A Holdings, LLC (40%; Class C Member)
          Pine Brooke, LLC (100%; Class A Member)
           Blue Summit III Wind, LLC (100%; Sole Member)
             Blue Summit Interconnection, LLC (25%; Member)
           Harmony Florida Solar, LLC (100%; Sole Member)
           Ponderosa Wind, LLC (100%; Sole Member)
            Saint Solar, LLC (100%; Sole Member)
            Sanford Airport Solar, LLC (100%; Sole Member)
            Soldier Creek Wind, LLC (100%; Sole Member)
            Taylor Creek Solar, LLC (100%; Sole Member)
Mountain Prairie Wind Holdings, LLC (100%; Sole Member)
 Mountain Prairie Wind, LLC (100%; Sole Member)
   Northern Colorado Wind Energy, LLC (100%; Sole Member)
NextEra Energy Partners Acquisitions, LLC (100%; Sole Member)
 Baldwin Wind Holdings, LLC (100%; Sole Member)
   Baldwin Wind, LLC (100%; Sole Member)
 Bayhawk Wind Portfolio, LLC (100%; Sole Member)
```

```
Bayhawk Wind Holdings, LLC (100%; Sole Member)
   Bayhawk Wind, LLC (100%; Class A Member)
     Cedar Bluff Wind, LLC (100%; Sole Member)
     Golden Hills Wind, LLC (100%; Sole Member)
      Golden Hills Interconnection, LLC (67.6%; Managing Member)
Golden Plains Funding, LLC (100%; Sole Member)
Golden West Wind Holdings, LLC (100%; Sole Member)
 Golden West Power Partners, LLC (100%; Class A Member)
Javelina Wind Funding, LLC (100%; Sole Member)
 Javelina Wind Energy Holdings, LLC (100%; Class A Member)
   Javelina Wind Energy, LLC (100%; Sole Member)
     Javelina Interconnection, LLC (55%; Managing Member)
Mammoth Plains Wind Project Holdings, LLC (100%; Sole Member)
 Mammoth Plains Wind Project, LLC (100%; Class A Member)
Meadowlark Wind Holdings, LLC (100%; Sole Member)
 Meadowlark Wind, LLC (100%; Sole Member)
   FPL Energy Stateline Holdings, L.L.C. (100%; Sole Member)
NEP Renewables Holdings II, LLC (100%; Sole Member)
 NEP Renewables II, LLC (100% Class A; Managing Member)
   Ashtabula Wind II, LLC (100%; Sole Member)
   Ashtabula Wind III, LLC (100%; Sole Member)
   FPL Energy Vansycle L.L.C. (100%; Sole Member)
   Garden Wind, LLC (100%; Sole Member)
   Perrin Ranch Wind, LLC (100%; Sole Member)
   Rosmar Portfolio, LLC (100%; Sole Member)
     Rosmar Holdings, LLC (100% Class C; Member)
      Marshall Solar, LLC (100%; Sole Member)
      Roswell Solar, LLC (100%; Sole Member)
        Roswell Solar Holdings, LLC (100%; Sole Member)
   SSSS Holdings, LLC (100%; Sole Member)
     Silver State South Solar, LLC (49.99%; Managing Member)
      Silver State Solar Power South, LLC (100%; Sole Member)
   Tuscola Bay Wind, LLC (100%; Sole Member)
   White Oak Energy Holdings, LLC (100%; Sole Member)
     White Oak Energy LLC (100%; Sole Member)
NEP Renewables Holdings, LLC (100%; Sole Member)
 NEP Renewables, LLC (100% Class A; Managing Member)
   Breckinridge Wind Class A Holdings, LLC (100%; Sole Member)
     Breckinridge Wind Project, LLC (100%; Class A Member)
   Carousel Wind Holdings, LLC (100%; Sole Member)
     Carousel Wind Farm, LLC (100%; Class A Member)
   Monarch Wind Holdings, LLC (100%; Sole Member)
     Monarch Wind, LLC (100%; Class A Member)
      Javelina Wind Holdings II, LLC (100%; Sole Member)
        Javelina Wind Energy II, LLC (100%; Sole Member)
          Javelina Interconnection, LLC (45%; Member)
      Rush Springs Wind Energy, LLC (100%; Sole Member)
   Mountain View Solar Holdings, LLC (100%; Sole Member)
     Mountain View Solar, LLC (100%; Sole Member)
   Pacific Plains Wind Class A Holdings, LLC (100%; Sole Member)
     Pacific Plains Wind, LLC (100%; Class A Member)
      Cottonwood Wind Project Holdings, LLC (100%; Sole Member)
        Cottonwood Wind Project, LLC (100%; Sole Member)
```

```
Golden Hills North Wind, LLC (100%; Sole Member)
          Golden Hills Interconnection, LLC (32.4%; Member)
        NextEra Energy Bluff Point, LLC (100%; Sole Member)
     Palomino Wind Holdings, LLC (100%; Sole Member)
      Palomino Wind, LLC (100%; Class A Member)
        Kingman Wind Energy I, LLC (100%; Sole Member)
        Kingman Wind Energy II, LLC (100%; Sole Member)
        Prairie View Wind Holdings, LLC (100%; Sole Member)
          Ninnescah Wind Energy LLC (100%; Sole Member)
 NextEra Desert Sunlight Holdings, LLC (99.8%; Member)
   Desert Sunlight Investment Holdings, LLC (50%; Managing Member)
     Desert Sunlight Holdings, LLC (100%; Sole Member)
      Desert Sunlight 250, LLC (100%; Sole Member)
      Desert Sunlight 300, LLC (100%; Sole Member)
 Nokota Wind Holdings, LLC (100%; Sole Member)
   Nokota Wind, LLC (100%; Class A Member)
     Brady Wind II, LLC (100%; Sole Member)
      Brady Interconnection, LLC (50%; Member)
     Brady Wind, LLC (100%; Sole Member)
      Brady Interconnection, LLC (50%; Managing Member)
 Seiling Wind Investments, LLC (100%; Sole Member)
   Seiling Wind Holdings, LLC (100%; Sole Member)
     Seiling Wind Portfolio, LLC (100%; Class A Member)
       Seiling Wind II, LLC (100%; Sole Member)
        Seiling Wind Interconnection Services, LLC (33%; Member)
      Seiling Wind, LLC (100%; Sole Member)
        Seiling Wind Interconnection Services, LLC (67%; Managing
        Member)
NextEra Energy Partners Constructors, LLC (100%; Sole Member)
NextEra Energy Partners Solar Acquisitions, LLC (100%; Sole Member)
 Adelanto CA II, LLC (100%; Sole Member)
   Adelanto Solar Funding, LLC (50.01%; Member)
     Adelanto Solar Holdings, LLC (100%; Sole Member)
      Adelanto Solar II, LLC (100%; Sole Member)
      Adelanto Solar, LLC (100%; Sole Member)
 McCoy CA II, LLC (100%; Sole Member)
   McCoy Solar Holdings, LLC (50.01%; Member)
     McCoy Solar Funding, LLC (100%; Sole Member)
      McCoy Solar, LLC (100%; Sole Member)
        NextEra Desert Center Blythe, LLC (50%; Member)
NextEra Energy Partners Ventures, LLC (100%; Sole Member)
 NEP DC Holdings, LLC (100%; Sole Member)
   Dos Caminos, LLC (50%; Member)
 NET Holdings Management, LLC (100%; Sole Member)
 NextEra Energy Partners Pipelines Holdings, LLC (100%; Sole Member)
   NextEra Energy Partners Pipelines, LLC (100% Class A; Managing
     Meade Pipeline Investment Holdings, LLC (100%; Sole Member)
      Meade Pipeline Investment, LLC (100%; Sole Member)
        Meade Pipeline Co LLC (75%; Managing Member)
        Redwood Meade Pipeline, LLC (100%; Sole Member)
          Redwood Midstream, LLC (90%; Managing Member)
            Redwood Meade Midstream MPC, LLC (100%; Sole Member)
             Meade Pipeline Co LLC (15%; Member)
            River Road Interests LLC (100%; Sole Member)
```

```
Meade Pipeline Co LLC (10%; Member)
           Redwood Midstream, LLC (10%; Member)
             Redwood Meade Midstream MPC, LLC (100%; Sole Member)
               Meade Pipeline Co LLC (15%; Member)
             River Road Interests LLC (100%; Sole Member)
               Meade Pipeline Co LLC (10%; Member)
     South Texas Midstream Holdings, LLC (100%; Sole Member)
      South Texas Midstream, LLC (100% Class A; Managing Member)
        NET Midstream, LLC (100%; Sole Member)
          NET General Partners, LLC (100%; Sole Member)
           Eagle Ford Midstream, LP (0.1%; General Partner)
           LaSalle Pipeline, LP (0.1%; General Partner)
           Mission Natural Gas Company, LP (0.1%; General Partner)
           Mission Valley Pipeline Company, LP (0.1%; General Partner)
           Monument Pipeline, LP (0.1%; General Partner)
           NET Mexico Pipeline, LP (0.1%; General Partner)
             NET Mexico Pipeline Partners, LLC (90%; Member)
           Red Gate Pipeline, LP (0.1%; General Partner)
           South Shore Pipeline L.P. (0.1%; General Partner)
          NET Pipeline Holdings LLC (100%; Sole Member)
           Eagle Ford Midstream, LP (99.9%; Limited Partner)
           LaSalle Pipeline, LP (99.9%; Limited Partner)
           Mission Natural Gas Company, LP (99.9%; Limited Partner)
           Mission Valley Pipeline Company, LP (99.9%; Limited Partner)
           Monument Pipeline, LP (99.9%; Limited Partner)
           NET Mexico Pipeline, LP (99.9%; Limited Partner)
             NET Mexico Pipeline Partners, LLC (90%; Member)
           Red Gate Pipeline, LP (99.9%; Limited Partner)
           South Shore Pipeline L.P. (99.9%; Limited Partner)
   Palo Duro Wind Portfolio, LLC (100%; Sole Member)
     Palo Duro Wind Project Holdings, LLC (100%; Sole Member)
      Palo Duro Wind Energy, LLC (100%; Class A Member)
        Palo Duro Wind Interconnection Services, LLC (88%; Managing
        Member)
   Shafter Solar Portfolio, LLC (100%; Sole Member)
     Shafter Solar Holdings, LLC (100%; Sole Member)
      Shafter Solar, LLC (100%; Sole Member)
NextEra Energy Operating Partners, LP (Limited Partner)
 NextEra Energy US Partners Holdings, LLC (100%; Sole Member)
   Elk City Wind Holdings, LLC (100%; Sole Member)
   Genesis Purchaser Holdings, LLC (100%; Sole Member)
     Genesis Purchaser, LLC (100%; Sole Member)
      Genesis Solar Funding Holdings, LLC (100%; Sole Member)
        Genesis Solar Funding, LLC (100%; Sole Member)
          Genesis Solar Holdings, LLC (31.5131%; Class B Member)
           Elk City Wind, LLC (100%; Sole Member)
           Genesis Solar, LLC (100%; Sole Member)
             NextEra Desert Center Blythe, LLC (50%; Member)
           Golden Plains Class A Holdings, LLC (100%; Sole Member)
             Golden Plains, LLC (100%; Class A Member)
               Baldwin Wind Energy, LLC (100%; Sole Member)
               Northern Colorado Wind Energy Center II, LLC (100%; Sole
               Member)
```

```
Northern Colorado Interconnect, LLC (12.9%; Member)
           Northern Colorado Wind Energy Center, LLC (100%; Sole
           Member)
             Northern Colorado Interconnect, LLC (87.1%; Managing
             Member)
           Wilmot Energy Center, LLC (100%; Sole Member)
        Pine Brooke Class A Holdings, LLC (40%; Class C Member)
          Pine Brooke, LLC (100%; Class A Member)
            Blue Summit III Wind, LLC (100%; Sole Member)
             Blue Summit Interconnection, LLC (25%; Member)
           Harmony Florida Solar, LLC (100%; Sole Member)
            Ponderosa Wind, LLC (100%; Sole Member)
            Saint Solar, LLC (100%; Sole Member)
            Sanford Airport Solar, LLC (100%; Sole Member)
            Soldier Creek Wind, LLC (100%; Sole Member)
            Taylor Creek Solar, LLC (100%; Sole Member)
      Genesis Solar Holdings, LLC (100%; Class A Member)
        Elk City Wind, LLC (100%; Sole Member)
        Genesis Solar, LLC (100%; Sole Member)
          NextEra Desert Center Blythe, LLC (50%; Member)
        Golden Plains Class A Holdings, LLC (100%; Sole Member)
          Golden Plains, LLC (100%; Class A Member)
           Baldwin Wind Energy, LLC (100%; Sole Member)
           Northern Colorado Wind Energy Center II, LLC (100%; Sole
           Member)
             Northern Colorado Interconnect, LLC (12.9%; Member)
           Northern Colorado Wind Energy Center, LLC (100%; Sole
           Member)
             Northern Colorado Interconnect, LLC (87.1%; Managing
             Member)
            Wilmot Energy Center, LLC (100%; Sole Member)
        Pine Brooke Class A Holdings, LLC (40%; Class C Member)
          Pine Brooke, LLC (100%; Class A Member)
           Blue Summit III Wind, LLC (100%; Sole Member)
             Blue Summit Interconnection, LLC (25%; Member)
           Harmony Florida Solar, LLC (100%; Sole Member)
           Ponderosa Wind, LLC (100%; Sole Member)
            Saint Solar, LLC (100%; Sole Member)
            Sanford Airport Solar, LLC (100%; Sole Member)
            Soldier Creek Wind, LLC (100%; Sole Member)
            Taylor Creek Solar, LLC (100%; Sole Member)
Mountain Prairie Wind Holdings, LLC (100%; Sole Member)
 Mountain Prairie Wind, LLC (100%; Sole Member)
   Northern Colorado Wind Energy, LLC (100%; Sole Member)
NextEra Energy Partners Acquisitions, LLC (100%; Sole Member)
 Baldwin Wind Holdings, LLC (100%; Sole Member)
   Baldwin Wind, LLC (100%; Sole Member)
 Bayhawk Wind Portfolio, LLC (100%; Sole Member)
   Bayhawk Wind Holdings, LLC (100%; Sole Member)
     Bayhawk Wind, LLC (100%; Class A Member)
      Cedar Bluff Wind, LLC (100%; Sole Member)
      Golden Hills Wind, LLC (100%; Sole Member)
        Golden Hills Interconnection, LLC (67.6%; Managing Member)
```

```
Golden Plains Funding, LLC (100%; Sole Member)
Golden West Wind Holdings, LLC (100%; Sole Member)
 Golden West Power Partners, LLC (100%; Class A Member)
Javelina Wind Funding, LLC (100%; Sole Member)
 Javelina Wind Energy Holdings, LLC (100%; Class A Member)
   Javelina Wind Energy, LLC (100%; Sole Member)
     Javelina Interconnection, LLC (55%; Managing Member)
Mammoth Plains Wind Project Holdings, LLC (100%; Sole Member)
 Mammoth Plains Wind Project, LLC (100%; Class A Member)
Meadowlark Wind Holdings, LLC (100%; Sole Member)
 Meadowlark Wind, LLC (100%; Sole Member)
   FPL Energy Stateline Holdings, L.L.C. (100%; Sole Member)
NEP Renewables Holdings II, LLC (100%; Sole Member)
 NEP Renewables II, LLC (100% Class A; Managing Member)
   Ashtabula Wind II, LLC (100%; Sole Member)
   Ashtabula Wind III, LLC (100%; Sole Member)
   FPL Energy Vansycle L.L.C. (100%; Sole Member)
   Garden Wind, LLC (100%; Sole Member)
   Perrin Ranch Wind, LLC (100%; Sole Member)
   Rosmar Portfolio, LLC (100%; Sole Member)
     Rosmar Holdings, LLC (100% Class C; Member)
      Marshall Solar, LLC (100%; Sole Member)
      Roswell Solar, LLC (100%; Sole Member)
        Roswell Solar Holdings, LLC (100%; Sole Member)
   SSSS Holdings, LLC (100%; Sole Member)
     Silver State South Solar, LLC (49.99%; Managing Member)
      Silver State Solar Power South, LLC (100%; Sole Member)
   Tuscola Bay Wind, LLC (100%; Sole Member)
   White Oak Energy Holdings, LLC (100%; Sole Member)
     White Oak Energy LLC (100%; Sole Member)
NEP Renewables Holdings, LLC (100%; Sole Member)
 NEP Renewables, LLC (100% Class A; Managing Member)
   Breckinridge Wind Class A Holdings, LLC (100%; Sole Member)
     Breckinridge Wind Project, LLC (100%; Class A Member)
   Carousel Wind Holdings, LLC (100%; Sole Member)
     Carousel Wind Farm, LLC (100%; Class A Member)
   Monarch Wind Holdings, LLC (100%; Sole Member)
     Monarch Wind, LLC (100%; Class A Member)
      Javelina Wind Holdings II, LLC (100%; Sole Member)
        Javelina Wind Energy II, LLC (100%; Sole Member)
          Javelina Interconnection, LLC (45%; Member)
      Rush Springs Wind Energy, LLC (100%; Sole Member)
   Mountain View Solar Holdings, LLC (100%; Sole Member)
     Mountain View Solar, LLC (100%; Sole Member)
   Pacific Plains Wind Class A Holdings, LLC (100%; Sole Member)
     Pacific Plains Wind, LLC (100%; Class A Member)
      Cottonwood Wind Project Holdings, LLC (100%; Sole Member)
        Cottonwood Wind Project, LLC (100%; Sole Member)
      Golden Hills North Wind, LLC (100%; Sole Member)
        Golden Hills Interconnection, LLC (32.4%; Member)
      NextEra Energy Bluff Point, LLC (100%; Sole Member)
   Palomino Wind Holdings, LLC (100%; Sole Member)
     Palomino Wind, LLC (100%; Class A Member)
```

```
Kingman Wind Energy I, LLC (100%; Sole Member)
        Kingman Wind Energy II, LLC (100%; Sole Member)
        Prairie View Wind Holdings, LLC (100%; Sole Member)
          Ninnescah Wind Energy LLC (100%; Sole Member)
 NextEra Desert Sunlight Holdings, LLC (99.8%; Member)
   Desert Sunlight Investment Holdings, LLC (50%; Managing Member)
     Desert Sunlight Holdings, LLC (100%; Sole Member)
      Desert Sunlight 250, LLC (100%; Sole Member)
      Desert Sunlight 300, LLC (100%; Sole Member)
 Nokota Wind Holdings, LLC (100%; Sole Member)
   Nokota Wind, LLC (100%; Class A Member)
     Brady Wind II, LLC (100%; Sole Member)
      Brady Interconnection, LLC (50%; Member)
     Brady Wind, LLC (100%; Sole Member)
      Brady Interconnection, LLC (50%; Managing Member)
 Seiling Wind Investments, LLC (100%; Sole Member)
   Seiling Wind Holdings, LLC (100%; Sole Member)
     Seiling Wind Portfolio, LLC (100%; Class A Member)
      Seiling Wind II, LLC (100%; Sole Member)
        Seiling Wind Interconnection Services, LLC (33%; Member)
      Seiling Wind, LLC (100%; Sole Member)
        Seiling Wind Interconnection Services, LLC (67%; Managing
        Member)
NextEra Energy Partners Constructors, LLC (100%; Sole Member)
NextEra Energy Partners Solar Acquisitions, LLC (100%; Sole Member)
 Adelanto CA II, LLC (100%; Sole Member)
   Adelanto Solar Funding, LLC (50.01%; Member)
     Adelanto Solar Holdings, LLC (100%; Sole Member)
      Adelanto Solar II, LLC (100%; Sole Member)
      Adelanto Solar, LLC (100%; Sole Member)
 McCoy CA II, LLC (100%; Sole Member)
   McCoy Solar Holdings, LLC (50.01%; Member)
     McCoy Solar Funding, LLC (100%; Sole Member)
      McCoy Solar, LLC (100%; Sole Member)
        NextEra Desert Center Blythe, LLC (50%; Member)
NextEra Energy Partners Ventures, LLC (100%; Sole Member)
 NEP DC Holdings, LLC (100%; Sole Member)
   Dos Caminos, LLC (50%; Member)
 NET Holdings Management, LLC (100%; Sole Member)
 NextEra Energy Partners Pipelines Holdings, LLC (100%; Sole Member)
   NextEra Energy Partners Pipelines, LLC (100% Class A; Managing
     Meade Pipeline Investment Holdings, LLC (100%; Sole Member)
      Meade Pipeline Investment, LLC (100%; Sole Member)
        Meade Pipeline Co LLC (75%; Managing Member)
        Redwood Meade Pipeline, LLC (100%; Sole Member)
          Redwood Midstream, LLC (90%; Managing Member)
            Redwood Meade Midstream MPC, LLC (100%; Sole Member)
             Meade Pipeline Co LLC (15%; Member)
           River Road Interests LLC (100%; Sole Member)
             Meade Pipeline Co LLC (10%; Member)
        Redwood Midstream, LLC (10%; Member)
          Redwood Meade Midstream MPC, LLC (100%; Sole Member)
           Meade Pipeline Co LLC (15%; Member)
          River Road Interests LLC (100%; Sole Member)
```

```
Meade Pipeline Co LLC (10%; Member)
        South Texas Midstream Holdings, LLC (100%; Sole Member)
          South Texas Midstream, LLC (100% Class A; Managing Member)
           NET Midstream, LLC (100%; Sole Member)
             NET General Partners, LLC (100%; Sole Member)
               Eagle Ford Midstream, LP (0.1%; General Partner)
               LaSalle Pipeline, LP (0.1%; General Partner)
               Mission Natural Gas Company, LP (0.1%; General Partner)
               Mission Valley Pipeline Company, LP (0.1%; General Partner)
               Monument Pipeline, LP (0.1%; General Partner)
               NET Mexico Pipeline, LP (0.1%; General Partner)
                NET Mexico Pipeline Partners, LLC (90%; Member)
               Red Gate Pipeline, LP (0.1%; General Partner)
               South Shore Pipeline L.P. (0.1%; General Partner)
             NET Pipeline Holdings LLC (100%; Sole Member)
               Eagle Ford Midstream, LP (99.9%; Limited Partner)
               LaSalle Pipeline, LP (99.9%; Limited Partner)
               Mission Natural Gas Company, LP (99.9%; Limited Partner)
               Mission Valley Pipeline Company, LP (99.9%; Limited Partner)
               Monument Pipeline, LP (99.9%; Limited Partner)
               NET Mexico Pipeline, LP (99.9%; Limited Partner)
                NET Mexico Pipeline Partners, LLC (90%; Member)
               Red Gate Pipeline, LP (99.9%; Limited Partner)
               South Shore Pipeline L.P. (99.9%; Limited Partner)
      Palo Duro Wind Portfolio, LLC (100%; Sole Member)
        Palo Duro Wind Project Holdings, LLC (100%; Sole Member)
          Palo Duro Wind Energy, LLC (100%; Class A Member)
           Palo Duro Wind Interconnection Services, LLC (88%; Managing
           Member)
      Shafter Solar Portfolio, LLC (100%; Sole Member)
        Shafter Solar Holdings, LLC (100%; Sole Member)
          Shafter Solar, LLC (100%; Sole Member)
ESI Energy, LLC (100%; Sole Member)
 Amite Solar, LLC (100%; Sole Member)
 Antelope Gap Wind, LLC (100%; Sole Member)
 Apple Tree Knot, LLC (100%; Sole Member)
 Appleseed Solar, LLC (100%; Sole Member)
 Aries Solar Holding, LLC (100%; Sole Member)
   Joshua Tree Solar Farm, LLC (100%; Sole Member)
   San Jacinto Solar 14.5, LLC (100%; Sole Member)
   San Jacinto Solar 5.5, LLC (100%; Sole Member)
   Shafter Solar SellCo, LLC (100%; Sole Member)
 Arlington Energy Center I, LLC (100%; Sole Member)
 Arlington Energy Center II, LLC (100%; Sole Member)
 Arlington Energy Center III, LLC (100%; Sole Member)
 Arlington Solar, LLC (100%; Sole Member)
 Ashtabula Wind IV, LLC (100%; Sole Member)
 Avocet Solar, LLC (100%; Sole Member)
 BTAC Holdingz, LLC (100%; Sole Member)
 Battery Testing and Modeling, LLC (100%; Sole Member)
 Baxley Solar, LLC (100%; Sole Member)
 Bayhawk Wind Funding, LLC (100%; Sole Member)
   Bayhawk Wind SellCo, LLC (100%; Sole Member)
 Beargrass Wind Holdings, LLC (100%; Sole Member)
```

```
Beargrass Wind Class A Holdings, LLC (100%; Sole Member)
   Beargrass Wind, LLC (100%; Class A Member)
    Blue Summit I Wind, LLC (100%; Sole Member)
      Blue Summit Interconnection, LLC (25%; Managing Member)
    Day County Wind I, LLC (100%; Sole Member)
    High Majestic Wind I, LLC (100%; Sole Member)
      High Majestic Interconnection Services, LLC (50%; Member)
    Minco Wind I, LLC (100%; Sole Member)
      Minco Wind Interconnection Services, LLC (50%; Member)
    Weatherford Wind, LLC (100%; Sole Member)
    Wolf Ridge Wind Energy, LLC (100%; Sole Member)
 Day County Wind, LLC (100%; Sole Member)
Beech Hill Solar, LLC (100%; Sole Member)
Beechwood Split, LLC (100%; Sole Member)
Bell Ridge Solar, LLC (100%; Sole Member)
Bellefonte Solar, LLC (100%; Sole Member)
Bellflower-Lenoir Solar, LLC (100%; Sole Member)
Belvoir Ranch Wind, LLC (100%; Sole Member)
Bison Wind Investments, LLC (100%; Sole Member)
 Bison Wind Portfolio, LLC (100%; Sole Member)
   Bison Wind Holdings, LLC (100%; Sole Member)
     Bison Wind, LLC (100%; Sole Member)
      FPL Energy Burleigh County Wind, LLC (100%; Sole Member)
        Woods Wind Holdings, LLC (25%; Member)
          FPL Energy Oliver Wind II, LLC (100%; Sole Member)
          Peetz Table Wind Energy, LLC (100%; Sole Member)
          Woods Wind Class A Holdings, LLC (100%; Sole Member)
           Woods Wind, LLC (100%; Class A Member)
             Oklahoma Wind, LLC (100%; Sole Member)
               FPL Energy Oklahoma Wind Finance, LLC (100%; Sole Member)
             Oliver Wind Energy Center II, LLC (100%; Sole Member)
             Peetz Table Wind, LLC (100%; Sole Member)
               Peetz Logan Interconnect, LLC (50%; Managing Member)
             Sooner Wind, LLC (100%; Sole Member)
             Wilton Wind Energy I, LLC (100%; Sole Member)
      FPL Energy Cowboy Wind, LLC (100%; Sole Member)
Black Hill Point Energy Center, LLC (100%; Sole Member)
Black Water Tea, LLC (100%; Sole Member)
Blackburn Solar, LLC (100%; Sole Member)
Blue Granite Development, LLC (100%; Sole Member)
Blue Indigo Solar, LLC (100%; Sole Member)
Blue Iris Wind Portfolio, LLC (100%; Sole Member)
 Blue Iris Wind Holdings, LLC (100%; Sole Member)
   Blue Iris Wind, LLC (100%; Sole Member)
    Lee North, LLC (100%; Sole Member)
      FPL Energy Illinois Wind, LLC (100%; Sole Member)
    North Sky River Energy, LLC (100%; Sole Member)
    Red Mesa Wind Investments, LLC (100%; Sole Member)
      Red Mesa Wind, LLC (100%; Sole Member)
     Tuscola Wind II, LLC (100%; Sole Member)
Blue Ridge Solar, LLC (100%; Sole Member)
Blue Summit Wind III Funding, LLC (100%; Sole Member)
Blue Wind Holdings, LLC (100%; Sole Member)
 Big Blue Nebraska Wind, LLC (100%; Sole Member)
```

```
Gage Wind, LLC (100%; Sole Member)
Bluebell Solar Funding II, LLC (100%; Sole Member)
 Bluebell Solar Holdings II, LLC (100%; Sole Member)
   Bluebell Solar Class A Holdings II, LLC (100%; Sole Member)
     Bluebell Solar II, LLC (100%; Class A Member)
      Capricorn Bell Interconnection, LLC (25%; Member)
Bluestar Solar, LLC (100%; Sole Member)
Blythe Energy Storage 110, LLC (100%; Sole Member)
Blythe Energy Storage II, LLC (100%; Sole Member)
Blythe Energy Storage III, LLC (100%; Sole Member)
Blythe Portfolio II, LLC (100%; Sole Member)
 Blythe Solar Funding II, LLC (100%; Sole Member)
   Blythe Solar Holdings II, LLC (100%; Sole Member)
    Blythe Solar 110, LLC (49.9%; Member)
      NextEra Blythe Solar Energy Center, LLC (25%; Managing Member)
    Blythe Solar II, LLC (49.9%; Member)
      NextEra Blythe Solar Energy Center, LLC (25%; Member)
Blythe Portfolio, LLC (100%; Sole Member)
 Blythe Solar Funding, LLC (100%; Sole Member)
   Blythe Solar Holdings, LLC (100%; Sole Member)
    Blythe Solar 110, LLC (50.1%; Managing Member)
      NextEra Blythe Solar Energy Center, LLC (25%; Managing Member)
    Blythe Solar II, LLC (50.1%; Managing Member)
      NextEra Blythe Solar Energy Center, LLC (25%; Member)
Blythe Solar Holdings III-IV, LLC (100%; Sole Member)
Boggy Branch Solar, LLC (100%; Sole Member)
Borderlands Wind, LLC (100%; Sole Member)
 Borderlands Wind Holdings, LLC (100%; Sole Member)
Boulevard Associates, LLC (100%; Sole Member)
Breckinridge Wind Funding, LLC (100%; Sole Member)
 Breckinridge Wind Holdings, LLC (100%; Sole Member)
Brickyard Solar, LLC (100%; Sole Member)
Bright Wind Funding, LLC (100%; Sole Member)
 Bright Wind Holdings, LLC (100%; Sole Member)
   Bright Wind Class A Holdings, LLC (100%; Sole Member)
    Bright Wind, LLC (5%; Class A Member)
      Pegasus Wind, LLC (100%; Sole Member)
      Skeleton Creek Wind, LLC (100%; Sole Member)
   Bright Wind Portfolio, LLC (100%; Sole Member)
    Bright Wind, LLC (95%; Class A Member)
      Pegasus Wind, LLC (100%; Sole Member)
      Skeleton Creek Wind, LLC (100%; Sole Member)
Brokaw Solar, LLC (100%; Sole Member)
Buena Vista Energy Center II, LLC (100%; Sole Member)
Buena Vista Energy Center, LLC (100%; Sole Member)
Buffalo Jump Wind, LLC (100%; Sole Member)
Buffalo Ridge Wind Energy, LLC (100%; Sole Member)
Buffalo Ridge Wind, LLC (100%; Sole Member)
Capon Solar, LLC (100%; Sole Member)
Capricorn Ridge Power Seller, LLC (100%; Sole Member)
Capricorn Ridge Wind Holdings, LLC (100%; Sole Member)
 Capricorn Ridge Wind II, LLC (100%; Sole Member)
 Capricorn Ridge Wind, LLC (100%; Sole Member)
Cardinal Solar, LLC (100%; Sole Member)
```

```
Carpenter Creek Wind, LLC (100%; Sole Member)
Cattle Ridge Wind Holdings, LLC (100%; Sole Member)
 Cattle Ridge Wind Farm, LLC (100%; Sole Member)
Cattle Run, LLC (100%; Sole Member)
Cavalry Energy Center Holdings, LLC (100%; Sole Member)
 Cavalry Energy Center, LLC (100%; Sole Member)
Cedar River Transmission, LLC (100%; Sole Member)
Cedar Springs Wind Holdings, LLC (100%; Sole Member)
 Cedar Springs Transmission LLC (100%; Sole Member)
Cedar Springs Wind IV, LLC (100%; Sole Member)
Chaves County Solar II Holdings, LLC (100%; Sole Member)
 Chaves County Solar II, LLC (100%; Sole Member)
Cherry Ridge Solar, LLC (100%; Sole Member)
Cheyenne Wind Holdings, LLC (100%; Sole Member)
 Cheyenne Wind, LLC (100%; Sole Member)
Chickadee Energy Center, LLC (100%; Sole Member)
Chugwater Wind, LLC (100%; Sole Member)
Cimarron Wind Energy Holdings, LLC (100%; Sole Member)
 Cimarron Wind Energy Holdings II, LLC (100%; Sole Member)
   Cimarron Wind Energy, LLC (1%; Member)
 Cimarron Wind Energy, LLC (99%; Managing Member)
Clearwater Wind Holdings, LLC (100%; Sole Member)
 Clearwater Energy Resources LLC (100%; Sole Member)
Clover Creek Holdings, LLC (100%; Sole Member)
Colwich Solar, LLC (100%; Sole Member)
Cool Springs Solar, LLC (100%; Sole Member)
County Line Solar, LLC (100%; Sole Member)
Crowder Wind, LLC (100%; Sole Member)
Crowned Ridge Wind II, LLC (100%; Sole Member)
 Crowned Ridge Interconnection, LLC (50%; Member)
Crystal Lake Wind II, LLC (100%; Sole Member)
Crystal Lake Wind III, LLC (100%; Sole Member)
Cypress Solar Energy, LLC (100%; Sole Member)
DG 1, LLC (100%; Sole Member)
 DG 1 Acquisition Co., LLC (100%; Sole Member)
   Bauer Community Solar LLC (100%; Sole Member)
   CalCity Solar I LLC (100%; Sole Member)
   DG AMP Solar, LLC (100%; Sole Member)
   DG Amaze New Jersey, LLC (100%; Sole Member)
   DG Camden, LLC (100%; Sole Member)
   DG Central 1, LLC (100%; Sole Member)
   DG Cherry Hill, LLC (100%; Sole Member)
   DG Clean Energy Solutions, LLC (100%; Sole Member)
   DG Edison New Jersey, LLC (100%; Sole Member)
   DG Florham Park Solar, LLC (100%; Sole Member)
   DG GSA Solar, LLC (100%; Sole Member)
    GSA Solar, LLC (100%; Sole Member)
   DG Harvest Solar, LLC (100%; Sole Member)
   DG Illinois Solar, LLC (100%; Sole Member)
   DG LF Portfolio 2020, LLC (100%; Sole Member)
    MSAP 13 LLC (100%; Sole Member)
    Wallingford Renewable Energy LLC (100%; Sole Member)
   DG Linden New Jersey, LLC (100%; Sole Member)
   DG MAC 1, LLC (100%; Sole Member)
```

```
CCUA Solar LLC (100%; Sole Member)
 Caldwell Solar 1, LLC (100%; Sole Member)
 DG Central NJ Solar, LLC (100%; Sole Member)
   North Brunswick Solar LLC (100%; Sole Member)
 DG PCNJ, LLC (100%; Sole Member)
 DG Spartan Solar, LLC (100%; Sole Member)
 West Deptford Distributed Solar, LLC (100%; Sole Member)
DG Maine CS, LLC (100%; Sole Member)
 Lincoln Mill Solar, LLC (100%; Sole Member)
  Solar Round Pond, LLC (100%; Sole Member)
 Youland Solar Barrel, LLC (100%; Sole Member)
DG Massachusetts CS, LLC (100%; Sole Member)
 Blandford Sun, LLC (100%; Sole Member)
  Spencer Solar Farm, LLC (100%; Sole Member)
DG Meridian Solar, LLC (100%; Sole Member)
DG Minnesota CS II, LLC (100%; Sole Member)
DG NF Central 1, LLC (100%; Sole Member)
DG NF MAC 1, LLC (100%; Sole Member)
DG NF Northeast 1, LLC (100%; Sole Member)
DG NF West 1, LLC (100%; Sole Member)
DG New Jersey CS, LLC (100%; Sole Member)
 DG New Jersey K Int Rooftop CS, LLC (100%; Sole Member)
 DG New Jersey MSP CS, LLC (100%; Sole Member)
 DG New Jersey THP Rooftop CS, LLC (100%; Sole Member)
DG New Jersey Solar II, LLC (100%; Sole Member)
DG New Mexico CS, LLC (100%; Sole Member)
DG New York CS, LLC (100%; Sole Member)
 DG New York CS II, LLC (100%; Sole Member)
 DG New York CS III, LLC (100%; Sole Member)
 DG New York CS IV, LLC (100%; Sole Member)
 DG West Valley Holdings, LLC (100%; Sole Member)
   West Valley Solar LLC (100%; Sole Member)
 Finchville Tpke LLC (100%; Sole Member)
 Helios Energy New York 5 LLC (100%; Sole Member)
 Jogee Road LLC (100%; Sole Member)
 Lapeer-Cortland Solar, LLC (100%; Sole Member)
 Lower Road II LLC (100%; Sole Member)
 Lower Road III LLC (100%; Sole Member)
 McMullen Road LLC (100%; Sole Member)
 NSF Angelica Site 1, LLC (100%; Sole Member)
 NSF Angelica Site 2, LLC (Sole Member)
 NSF Angelica Site 3, LLC (100%; Sole Member)
 NSF Angelica Site 4, LLC (100%; Sole Member)
 OYA 2643 Moore Road LLC (100%; Sole Member)
 OYA Blanchard Road 2 LLC (100%; Sole Member)
 OYA Blanchard Road, LLC (100%; Sole Member)
 OYA Great Lakes Seaway LLC (100%; Sole Member)
 OYA NYS RTE 12 LLC (100%; Sole Member)
 Pocatello Road LLC (100%; Sole Member)
DG Northeast 1, LLC (100%; Sole Member)
 DG Connecticut Solar II, LLC (100%; Sole Member)
   Bristol Solar One, LLC (100%; Sole Member)
   Torrington Solar One, LLC (100%; Sole Member)
   Watertown Solar One, LLC (100%; Sole Member)
```

```
DG Vermont Solar, LLC (100%; Sole Member)
 MSAP 15 LLC (100%; Sole Member)
DG Northeast 2020 Holdings, LLC (100%; Sole Member)
  Sturbridge Road Solar Farm, LLC (100%; Sole Member)
DG Northeast Solar II, LLC (100%; Sole Member)
DG Northeast Solar III, LLC (100%; Sole Member)
DG Oregon CS I, LLC (100%; Sole Member)
DG Rhode Island Solar, LLC (100%; Sole Member)
DG South Carolina Solar, LLC (100%; Sole Member)
DG VEMV, LLC (100%; Sole Member)
 Catskill View Solar, LLC (100%; Sole Member)
 Claverack Creek Solar, LLC (100%; Sole Member)
 Mohawk View Solar, LLC (100%; Sole Member)
 Van Epps Solar, LLC (100%; Sole Member)
DG Virginia CS, LLC (100%; Sole Member)
DG Walnut Creek, LLC (100%; Sole Member)
DG West 1, LLC (100%; Sole Member)
 DG Rodeo Solar, LLC (100%; Sole Member)
 Java Solar, LLC (100%; Sole Member)
DG Willowbrook, LLC (100%; Sole Member)
DG Woodbury Solar, LLC (100%; Sole Member)
E. Goenner Community Solar LLC (100%; Sole Member)
Hartmann Community Solar LLC (100%; Sole Member)
LSDP 12 LLC (100%; Sole Member)
LSE Dorado LLC (100%; Sole Member)
LSE Draco LLC (100%; Sole Member)
NextEra DG QOF Holdco, LLC (100%; Sole Member)
 NextEra Qualified Opportunity Fund DG, LLC (1%; Managing Member)
   NextEra Energy DG Qualified Opportunity Zone Business, LLC (99%;
   Member)
     237 State Route 96 Site 1, LLC (100%; Sole Member)
     237 State Route 96 Site 2, LLC (100%; Sole Member)
NextEra Energy DG Qualified Opportunity Zone Business, LLC (1%; Managing
Member)
  237 State Route 96 Site 1, LLC (100%; Sole Member)
  237 State Route 96 Site 2, LLC (100%; Sole Member)
NextEra Qualified Opportunity Fund DG, LLC (99%; Member)
 NextEra Energy DG Qualified Opportunity Zone Business, LLC (99%;
 Member)
   237 State Route 96 Site 1, LLC (100%; Sole Member)
   237 State Route 96 Site 2, LLC (100%; Sole Member)
Old Mill Holdings, LLC (100%; Sole Member)
  Old Mill Solar, LLC (99%; Managing Member)
Old Mill Solar Partners, LLC (100%; Sole Member)
 Old Mill Solar, LLC (1%; Member)
Prawer Community Solar LLC (100%; Sole Member)
Rice Community Solar Two LLC (100%; Sole Member)
SCP 2 LLC (100%; Sole Member)
SCP 23 LLC (100%; Sole Member)
SCP 24 LLC (100%; Sole Member)
SCP 26 LLC (100%; Sole Member)
SCP 27 LLC (100%; Sole Member)
SCP 28 LLC (100%; Sole Member)
SCP 29 LLC (100%; Sole Member)
```

```
SCP 3 LLC (100%; Sole Member)
   SCP 30 LLC (100%; Sole Member)
   SCP 31 LLC (100%; Sole Member)
   SCP 35 LLC (100%; Sole Member)
   SCP 4 LLC (100%; Sole Member)
   SCP 5 LLC (100%; Sole Member)
   SCP 7 LLC (100%; Sole Member)
   SEC HSD Solar One, LLC (100%; Sole Member)
   STAG Mendota Community Solar LLC (100%; Sole Member)
   STAG St. Paul Community Solar LLC (100%; Sole Member)
   Schueler Community Solar LLC (100%; Sole Member)
   Schwinghamer Community Solar LLC (100%; Sole Member)
   Siems Community Solar LLC (100%; Sole Member)
   Smart Energy Capital, LLC (100%; Sole Member)
    Lakeco Holding, LLC (100%; Sole Member)
     SEC Amherst Solar One, LLC (100%; Sole Member)
     SEC ESSD Solar One, LLC (100%; Sole Member)
     SEC MC Solar One, LLC (100%; Sole Member)
     SEC PASD Solar One, LLC (100%; Sole Member)
     SEC SUSD Solar One, LLC (100%; Sole Member)
   Solar Star Palo Alto I, LLC (100%; Sole Member)
   TES Cove Solar 23 LLC (100%; Sole Member)
   TES Sports Solar 23 LLC (100%; Sole Member)
   UniEnergy Properties II, LLC (100%; Sole Member)
 DG Build Transfer Holdings, LLC (100%; Sole Member)
   DG Blooming Grove Solar, LLC (100%; Sole Member)
 DG Development & Acquisition, LLC (100%; Sole Member)
 DG Fuel Cell, LLC (100%; Sole Member)
   Orbit Bloom Energy, LLC (100%; Sole Member)
 DG Hydrogen, LLC (100%; Sole Member)
   DG H2CA, LLC (100%; Sole Member)
 DG Mobility Holdings, LLC (100%; Sole Member)
   eIQ Mobility, Inc. (100%; Shareholder)
 DG Portfolio Acquisition, LLC (100%; Sole Member)
 DG Project Construction Co., LLC (100%; Sole Member)
 DG Residential Acquisition Co., LLC (100%; Sole Member)
   Sighten, Inc. (100%; Shareholder)
 Linear DG, LLC (100%; Sole Member)
   DG Linear West I, LLC (100%; Sole Member)
 Poseidon SW Holdings, LLC (100%; Sole Member)
   Sustainable Water Holdings LLC (100%; Sole Member)
     Aquei Development WRF FM Drive LLC (100%; Sole Member)
     Aquei Operating Company LLC (100%; Sole Member)
     Aquei Technologies LLC (100%; Sole Member)
     Piedmont Waterhub, LLC (100%; Sole Member)
     Sustainable Water Consultants, LLC (100%; Sole Member)
     Texas WaterHub, LLC (100%; Sole Member)
     Virginia WaterHub, LLC (100%; Sole Member)
Data Center Investments, LLC (100%; Sole Member)
 Safanad DC I LLC (85%; Member)
   Houston Enterprise DC, LLC (100%; Sole Member)
   Charlotte Enterprise, LLC (100%; Member)
Day County Wind II, LLC (100%; Sole Member)
Decatur Solar Energy Center, LLC (100%; Sole Member)
```

```
Declaration Energy Center, LLC (100%; Sole Member)
Descendant Ranch Energy Center, LLC (100%; Sole Member)
Desert Peak Energy Storage I, LLC (100%; Sole Member)
Desert Peak Energy Storage II, LLC (100%; Sole Member)
Desert Peak Energy Storage III, LLC (100%; Sole Member)
Diamondback Solar, LLC (100%; Sole Member)
Dodge County Wind, LLC (100%; Sole Member)
Dodge Flat Solar, LLC (100%; Sole Member)
Dogwood Wind Funding II, LLC (100%; Sole Member)
 Dogwood Wind Holdings, LLC (100%; Sole Member)
   Dogwood Wind, LLC (100%; Class A Member)
     Oliver Wind III, LLC (100%; Sole Member)
     Osborn Wind Energy, LLC (100%; Sole Member)
Dogwood-Newberry Solar, LLC (100%; Sole Member)
Dooly Solar, LLC (100%; Sole Member)
Dothan Solar, LLC (100%; Sole Member)
Duane Arnold Solar, LLC (100%; Sole Member)
Dunn Wind, LLC (100%; Sole Member)
Dunns Bridge Holdings II, LLC (100%; Sole Member)
 Dunns Bridge Energy Storage, LLC (100%; Sole Member)
Dunns Bridge Holdings, LLC (100%; Sole Member)
 Dunns Bridge Solar Center, LLC (100%; Sole Member)
 Dunns Bridge Solar LLC (100%; Sole Member)
ESI Altamont Acquisitions, Inc. (100%; Shareholder)
 Green Ridge Power LLC (100%; Sole Member)
   Altamont Infrastructure Company LLC (8.97%; Managing Member)
     U. S. Windpower Transmission Corporation (100%; Shareholder)
   USW Land Corporation (100%; Shareholder)
ESI Bay Area GP, Inc. (100%; Shareholder)
 Windpower Partners 1990, L.P. (1%; General Partner)
   Altamont Infrastructure Company LLC (6.74%; Member)
     U. S. Windpower Transmission Corporation (100%; Shareholder)
 Windpower Partners 1991, L.P. (1%; General Partner)
   Altamont Infrastructure Company LLC (11.83%; Member)
     U. S. Windpower Transmission Corporation (100%; Shareholder)
   KW San Gorgonio Transmission, Inc. (100%; Shareholder)
 Windpower Partners 1991-2, L.P. (1%; General Partner)
   Altamont Infrastructure Company LLC (13.84%; Member)
     U. S. Windpower Transmission Corporation (100%; Shareholder)
 Windpower Partners 1992, L.P. (1%; General Partner)
   Altamont Infrastructure Company LLC (12.3%; Member)
     U. S. Windpower Transmission Corporation (100%; Shareholder)
ESI Bay Area, Inc. (100%; Shareholder)
 Windpower Partners 1990, L.P. (99%; Limited Partner)
   Altamont Infrastructure Company LLC (6.74%; Member)
     U. S. Windpower Transmission Corporation (100%; Shareholder)
 Windpower Partners 1991, L.P. (99%; Limited Partner)
   Altamont Infrastructure Company LLC (11.83%; Member)
     U. S. Windpower Transmission Corporation (100%; Shareholder)
   KW San Gorgonio Transmission, Inc. (100%; Shareholder)
 Windpower Partners 1991-2, L.P. (99%; Limited Partner)
   Altamont Infrastructure Company LLC (13.84%; Member)
     U. S. Windpower Transmission Corporation (100%; Shareholder)
 Windpower Partners 1992, L.P. (99%; Limited Partner)
```

```
Altamont Infrastructure Company LLC (12.3%; Member)
     U. S. Windpower Transmission Corporation (100%; Shareholder)
ESI California Holdings, Inc. (100%; Shareholder)
ESI Mojave LLC (99%; Member)
ESI Mojave, Inc. (100%; Shareholder)
 ESI Mojave LLC (1%; Member)
ESI Northeast Energy GP, LLC (100%; Sole Member)
 Northeast Energy, LP (2%; General Partner)
   Northeast Energy Associates, A Limited Partnership (1%; General Partner)
   Northeast Energy Associates, A Limited Partnership (98%; Limited
   Partner)
   Northeast Energy, LLC (100%; Sole Member)
    Northeast Energy Associates, A Limited Partnership (1%; Limited
     Partner)
ESI Northeast Energy LP, LLC (100%; Sole Member)
 New Mexico Energy Investments, LLC (99%; Member)
   FPL Energy New Mexico Wind Holdings II, LLC (100%; Sole Member)
    FPL Energy New Mexico Wind II, LLC (100%; Sole Member)
      FPL Energy New Mexico Wind Financing, LLC (100%; Sole Member)
        FPL Energy New Mexico Holdings, LLC (100%; Sole Member)
          FPL Energy New Mexico Wind, LLC (100%; Sole Member)
 New Mexico Wind Investments, LLC (100%; Sole Member)
   New Mexico Energy Investments, LLC (1%; Member)
    FPL Energy New Mexico Wind Holdings II, LLC (100%; Sole Member)
      FPL Energy New Mexico Wind II, LLC (100%; Sole Member)
        FPL Energy New Mexico Wind Financing, LLC (100%; Sole Member)
          FPL Energy New Mexico Holdings, LLC (100%; Sole Member)
           FPL Energy New Mexico Wind, LLC (100%; Sole Member)
 NextEra Energy New Mexico Operating Services, LLC (100%; Sole Member)
 North American Power Systems, LLC (100%; Sole Member)
   NAPS Wind, LLC (100%; Sole Member)
 Northeast Energy, LP (98%; Limited Partner)
   Northeast Energy Associates, A Limited Partnership (1%; General Partner)
   Northeast Energy Associates, A Limited Partnership (98%; Limited
   Northeast Energy, LLC (100%; Sole Member)
    Northeast Energy Associates, A Limited Partnership (1%; Limited
     Partner)
ESI Northeast Fuel Management, Inc. (100%; Shareholder)
ESI Tehachapi Acquisitions, Inc. (100%; Shareholder)
 WindCo LLC (100%; Sole Member)
   Altamont Power LLC (100%; Sole Member)
EV Battery Storage, LLC (100%; Sole Member)
Eagle Crest Energy Acquisitions, LLC (100%; Sole Member)
 Eagle Crest Energy Company (70%; Shareholder)
Edmondson Ranch Wind Holdings, LLC (100%; Sole Member)
Eight Point Wind, LLC (100%; Sole Member)
Elk City II Wind Holdings, LLC (100%; Sole Member)
 Elk City II Wind, LLC (100%; Sole Member)
Elk City Wind Holdings III, LLC (100%; Sole Member)
 Elk City Wind III, LLC (100%; Sole Member)
Ellwood Energy Center, LLC (100%; Sole Member)
Elora Solar, LLC (100%; Sole Member)
Emmons-Logan Wind Funding, LLC (100%; Sole Member)
```

```
Emmons-Logan Wind Holdings, LLC (100%; Sole Member)
   Emmons-Logan Wind Class A Holdings, LLC (100%; Sole Member)
     Emmons-Logan Wind, LLC (5% Class A; Managing Member)
      Emmons-Logan Wind Interconnection, LLC (100%; Sole Member)
 Emmons-Logan Wind Portfolio, LLC (100%; Sole Member)
   Emmons-Logan Wind, LLC (95%; Class A Member)
     Emmons-Logan Wind Interconnection, LLC (100%; Sole Member)
Emmons-Logan Wind II, LLC (100%; Sole Member)
Energy Storage Holdings, LLC (100%; Sole Member)
Energy Storage Systems Holdings, LLC (100%; Sole Member)
 Energy Storage Projects (Distributed), LLC (100%; Sole Member)
   CA BTM Energy Storage, LLC (100%; Sole Member)
   CA Energy Storage Holdings, LLC (100%; Sole Member)
    Mars Energy Storage 1 LLC (100%; Sole Member)
    Mars Energy Storage 2 LLC (100%; Sole Member)
    Mars Energy Storage 3 LLC (100%; Sole Member)
    Mars Energy Storage 4 LLC (100%; Sole Member)
   DG Nebraska Energy Storage, LLC (100%; Sole Member)
   DG New York Energy Storage, LLC (100%; Sole Member)
   Distributed Energy Storage Associates, LLC (100%; Sole Member)
   Kepler Energy Storage, LLC (100%; Sole Member)
   New England Energy Storage, LLC (100%; Sole Member)
   Orange County Distributed Energy Storage I, LLC (100%; Sole Member)
   Orange County Distributed Energy Storage II, LLC (100%; Sole Member)
   ZNE Energy Storage, LLC (100%; Sole Member)
 Energy Storage Projects (Utility), LLC (100%; Sole Member)
   Blue Summit Storage, LLC (100%; Sole Member)
     Blue Summit Interconnection, LLC (25%; Member)
   Corby Energy Storage, LLC (100%; Sole Member)
   Desert Peak Energy Center, LLC (100%; Sole Member)
   Goleta Grove Energy Storage, LLC (100%; Sole Member)
   Gopher Energy Storage, LLC (100%; Sole Member)
   Kola Energy Storage, LLC (100%; Sole Member)
   Minuteman Energy Storage, LLC (100%; Sole Member)
   North Central Valley Energy Storage, LLC (100%; Sole Member)
   Pima Energy Storage System, LLC (100%; Sole Member)
   Quitman Energy Storage, LLC (100%; Sole Member)
   Southwest Atlanta Energy Storage, LLC (100%; Sole Member)
FPL Energy Mojave Operating Services, LLC (100%; Sole Member)
FPL Energy Morwind, LLC (100%; Sole Member)
FPL Energy Mower County, LLC (100%; Sole Member)
FPL Energy National Wind Investments, LLC (100%; Sole Member)
 FPL Energy National Wind Portfolio, LLC (100%; Sole Member)
   FPL Energy National Wind Holdings, LLC (100%; Sole Member)
FPL Energy National Wind, LLC (100%; Sole Member)
 ESI Vansycle GP, Inc. (100%; Shareholder)
   ESI Vansycle Partners, L.P. (1%; General Partner)
 ESI Vansycle LP, Inc. (100%; Shareholder)
   ESI Vansycle Partners, L.P. (99%; Limited Partner)
 FPL Energy North Dakota Wind II, LLC (100%; Sole Member)
 FPL Energy North Dakota Wind, LLC (100%; Sole Member)
 FPL Energy Oklahoma Wind, LLC (100%; Sole Member)
   Woods Wind Holdings, LLC (25%; Member)
     FPL Energy Oliver Wind II, LLC (100%; Sole Member)
```

```
Peetz Table Wind Energy, LLC (100%; Sole Member)
    Woods Wind Class A Holdings, LLC (100%; Sole Member)
      Woods Wind, LLC (100%; Class A Member)
        Oklahoma Wind, LLC (100%; Sole Member)
          FPL Energy Oklahoma Wind Finance, LLC (100%; Sole Member)
        Oliver Wind Energy Center II, LLC (100%; Sole Member)
        Peetz Table Wind, LLC (100%; Sole Member)
          Peetz Logan Interconnect, LLC (50%; Managing Member)
        Sooner Wind, LLC (100%; Sole Member)
        Wilton Wind Energy I, LLC (100%; Sole Member)
 FPL Energy Sooner Wind, LLC (100%; Sole Member)
   Woods Wind Holdings, LLC (25%; Member)
     FPL Energy Oliver Wind II, LLC (100%; Sole Member)
     Peetz Table Wind Energy, LLC (100%; Sole Member)
    Woods Wind Class A Holdings, LLC (100%; Sole Member)
      Woods Wind, LLC (100%; Class A Member)
        Oklahoma Wind, LLC (100%; Sole Member)
          FPL Energy Oklahoma Wind Finance, LLC (100%; Sole Member)
        Oliver Wind Energy Center II, LLC (100%; Sole Member)
        Peetz Table Wind, LLC (100%; Sole Member)
          Peetz Logan Interconnect, LLC (50%; Managing Member)
        Sooner Wind, LLC (100%; Sole Member)
        Wilton Wind Energy I, LLC (100%; Sole Member)
 FPL Energy South Dakota Wind, LLC (100%; Sole Member)
FPL Energy New York, LLC (100%; Sole Member)
FPL Energy SEGS III-VII GP, LLC (100%; Sole Member)
 Kramer Junction Solar Funding, LLC (25%; Member)
 Luz Solar Partners Ltd., III, a California Limited Partnership (0.333%;
 General Partner)
 Luz Solar Partners Ltd., IV, a California Limited Partnership (0.25%;
 General Partner)
 Luz Solar Partners Ltd., V, a California Limited Partnership (0.25%;
 General Partner)
 Luz Solar Partners Ltd., VI, a California Limited Partnership (0.583%;
 General Partner)
 Luz Solar Partners Ltd., VII, a California Limited Partnership (0.679%;
 General Partner)
FPL Energy SEGS III-VII LP, LLC (100%; Sole Member)
 Kramer Junction Solar Funding, LLC (25%; Member)
 Luz Solar Partners Ltd., III, a California Limited Partnership (45.1216%;
 Limited Partner)
 Luz Solar Partners Ltd., IV, a California Limited Partnership (37.5788%;
 Limited Partner)
 Luz Solar Partners Ltd., V, a California Limited Partnership (45.5862%;
 Limited Partner)
 Luz Solar Partners Ltd., VI, a California Limited Partnership (40.5793%;
 Limited Partner)
 Luz Solar Partners Ltd., VII, a California Limited Partnership (49.321%;
 Limited Partner)
FPL Energy Solar Partners III-VII, LLC (100%; Sole Member)
FPL Energy Stateline II Holdings, LLC (100%; Sole Member)
 FPL Energy Stateline II, Inc. (100%; Shareholder)
FPL Energy Texas Keir, LLC (100%; Sole Member)
FPL Energy Texas Wind Marketing, LLC (100%; Sole Member)
FPL Energy Texas, LLC (100%; Sole Member)
```

```
FPL Energy Tyler Texas LP, LLC (100%; Sole Member)
 Delaware Mountain Wind Farm, LLC (100%; Sole Member)
 FPL Energy Pecos Wind I, LLC (100%; Sole Member)
 FPL Energy Pecos Wind II, LLC (100%; Sole Member)
 Indian Mesa Wind Farm, LLC (100%; Sole Member)
 La Frontera Ventures, LLC (100%; Sole Member)
 Lamar Power Partners II, LLC (100%; Sole Member)
FPL Energy VG Wind, LLC (100%; Sole Member)
FPL Energy Wind Funding Holdings, LLC (100%; Sole Member)
 FPL Energy Wind Funding, LLC (100%; Sole Member)
   FPL Energy Wind Financing, LLC (100%; Sole Member)
    FPL Energy American Wind Holdings, LLC (100%; Sole Member)
      FPL Energy American Wind, LLC (100%; Sole Member)
        ESI West Texas Energy LP, LLC (100%; Sole Member)
          West Texas Wind Energy Partners, L.P. (99%; Limited Partner)
        ESI West Texas Energy, Inc. (100%; Shareholder)
          West Texas Wind Energy Partners, L.P. (1%; General Partner)
        FPL Energy Hancock County Wind, LLC (100%; Sole Member)
        Hawkeye Power Partners, LLC (100%; Sole Member)
FPLE Texas Wind I, LLC (100%; Sole Member)
FRP Columbia County Solar, LLC (100%; Sole Member)
FRP Gadsden County Solar, LLC (100%; Sole Member)
FRP Gilchrist County Solar, LLC (100%; Sole Member)
FRP Putnam County Solar, LLC (100%; Sole Member)
Fairfield Solar II, LLC (100%; Sole Member)
Fairfield Solar, LLC (100%; Sole Member)
Firewheel Holdings, LLC (100%; Sole Member)
Fish Springs Ranch Solar, LLC (100%; Sole Member)
Flat Fork Solar, LLC (100%; Sole Member)
Florida Renewable Partners Holdings, LLC (100%; Sole Member)
Florida Renewable Partners, LLC (100%; Sole Member)
 Fort White PV1, LLC (100%; Sole Member)
 LMR Solar, LLC (100%; Sole Member)
Fusion Solar, LLC (100%; Sole Member)
 Chesapeake Solar Project, LLC (100%; Sole Member)
 Core Solar SPV VII, LLC (100%; Sole Member)
 Core Solar SPV XIX, LLC (100%; Sole Member)
 Dallas County Solar, LLC (100%; Sole Member)
 Perry County Solar, LLC (100%; Sole Member)
GR Bage (DE), LLC (100%; Sole Member)
 Callahan Wind, LLC (100%; Sole Member)
 FPL Energy Horse Hollow Wind II, LLC (100%; Sole Member)
 Horse Hollow Wind, LLC (100%; Sole Member)
 Monarch Wind Funding, LLC (100%; Sole Member)
 Nokota Wind Funding, LLC (100%; Sole Member)
 Pacific Plains Wind Funding, LLC (100%; Sole Member)
   Pacific Plains Wind Holdings, LLC (100%; Sole Member)
   Pacific Plains Wind Portfolio, LLC (100%; Sole Member)
 Palomino Wind Funding, LLC (100%; Sole Member)
 South Texas Wind Holdings, LLC (100%; Sole Member)
 White Oak Energy Backleverage Holding, LLC (100%; Sole Member)
   White Oak Energy Funding Holding, LLC (100%; Sole Member)
    White Oak B Company, LLC (100%; Sole Member)
    White Oak Energy Funding, LLC (100%; Sole Member)
```

```
GR Bage (FL), Inc. (100%; Shareholder)
Garden City Solar, LLC (100%; Sole Member)
Garden Plain Solar, LLC (100%; Sole Member)
Garnet Energy Center, LLC (100%; Sole Member)
Gateway Energy Center Holdings, LLC (100%; Sole Member)
Generation Repair and Service, LLC (100%; Sole Member)
Georgia Longleaf Solar 1, LLC (100%; Sole Member)
Gila Holdings, LLC (100%; Sole Member)
Glennville Solar, LLC (100%; Sole Member)
Golden Hills Energy Storage, LLC (100%; Sole Member)
Golden Sage Solar, LLC (100%; Sole Member)
Golden Winds Funding, LLC (100%; Sole Member)
 Golden Winds Holdings, LLC (100%; Sole Member)
   Golden Winds, LLC (100%; Sole Member)
Goldenrod Solar, LLC (100%; Sole Member)
 New Madrid Solar, LLC (100%; Sole Member)
 Sidney Solar, LLC (100%; Sole Member)
Grant County Solar Holdings, LLC (100%; Sole Member)
 Grant County Solar, LLC (100%; Sole Member)
Grant Park Wind Holdings, LLC (100%; Sole Member)
 Grant Park Wind Farm LLC (100%; Sole Member)
Gray County Wind Energy, LLC (100%; Sole Member)
Grayhawk Wind Holdings, LLC (100%; Sole Member)
 Grayhawk Wind Class A Holdings, LLC (100%; Sole Member)
   Grayhawk Wind, LLC (5%; Class A Member)
     Gray County Wind, LLC (100%; Sole Member)
    Hancock County Wind, LLC (100%; Sole Member)
     Oliver Wind I, LLC (100%; Sole Member)
 Sponsor Holdings, LLC (100%; Sole Member)
   Grayhawk Wind, LLC (95%; Class A Member)
     Gray County Wind, LLC (100%; Sole Member)
    Hancock County Wind, LLC (100%; Sole Member)
     Oliver Wind I, LLC (100%; Sole Member)
Great Prairie Wind, LLC (100%; Sole Member)
Green Light Wind Holdings, LLC (100%; Sole Member)
 Rock County Energy, LLC (100%; Sole Member)
Green Mountain Storage, LLC (100%; Sole Member)
Green Power CA Holdings, LLC (100%; Sole Member)
 FPL Energy Green Power Wind, LLC (100%; Sole Member)
Green Racer Wind Holdings, LLC (100%; Sole Member)
 Green Racer Wind, LLC (100%; Sole Member)
   Ensign Wind, LLC (100%; Sole Member)
Green Ridge Services LLC (100%; Sole Member)
Green River Solar, LLC (100%; Sole Member)
Greenbrier Solar, LLC (100%; Sole Member)
Greensboro Solar Center, LLC (100%; Sole Member)
HW CA Holdings, LLC (100%; Sole Member)
 High Winds, LLC (100%; Sole Member)
HWFII, LLC (100%; Sole Member)
 Heartland Wind Funding, LLC (100%; Sole Member)
   Heartland Wind Holding, LLC (100%; Sole Member)
    Heartland Wind, LLC (100%; Sole Member)
      Crystal Lake Wind, LLC (100%; Sole Member)
Hale Wind Energy II, LLC (100%; Sole Member)
```

```
Hale Wind Energy III, LLC (100%; Sole Member)
Hale Wind Energy, LLC (100%; Sole Member)
Harmony Florida Solar II, LLC (100%; Sole Member)
Harquahala Flats Holdings, LLC (100%; Sole Member)
 Harquahala Flats Solar, LLC (100%; Sole Member)
Hartland North Dakota Wind, LLC (100%; Sole Member)
Heartland Divide Wind II, LLC (100%; Sole Member)
High Banks Wind, LLC (100%; Sole Member)
High Bluff Solar, LLC (100%; Sole Member)
High Desert Land Acquisition LLC (90%; Member)
High Lonesome Mesa Wind Holdings, LLC (100%; Sole Member)
 High Lonesome Mesa, LLC (100%; Sole Member)
High Majestic II Funding, LLC (100%; Sole Member)
 High Majestic II Wind Properties, LLC (100%; Class B Member)
   High Majestic Wind II, LLC (100%; Sole Member)
     High Majestic Interconnection Services, LLC (50%; Member)
High Majestic II Holdings, LLC (100%; Sole Member)
 High Majestic II Wind Properties, LLC (100%; Class A Member)
   High Majestic Wind II, LLC (100%; Sole Member)
     High Majestic Interconnection Services, LLC (50%; Member)
High Point Wind, LLC (100%; Sole Member)
High Tree Solar, LLC (100%; Sole Member)
Hope Energy Center, LLC (100%; Sole Member)
 Wild Plains Wind Project, LLC (100%; Sole Member)
Hubbard Wind, LLC (100%; Sole Member)
Huron Wind, LLC (100%; Sole Member)
Hyperion IX, Inc. (100%; Shareholder)
 HLC IX Company (100%; Shareholder)
Hyperion VIII, Inc. (100%; Shareholder)
 Harper Lake Company VIII (100%; Shareholder)
Indian Springs Solar, LLC (100%; Sole Member)
Indigo Plains Solar Funding, LLC (100%; Sole Member)
 Indigo Plains Solar Holdings, LLC (100%; Sole Member)
   Indigo Plains Solar, LLC (100%; Class A Member)
     Chaves County Solar, LLC (100%; Sole Member)
      Chaves County Solar Holdings, LLC (100%; Sole Member)
    Live Oak Solar, LLC (100%; Sole Member)
    River Bend Solar, LLC (100%; Sole Member)
Irish Creek Wind, LLC (100%; Sole Member)
Iron City Solar, LLC (100%; Sole Member)
Ivy Solar, LLC (100%; Sole Member)
J-HAJ Entourage, LLC (100%; Sole Member)
Jackson Solar Energy, LLC (100%; Sole Member)
Jasper White Wind, LLC (100%; Sole Member)
Jefferson County Solar, LLC (100%; Sole Member)
Keay Brook Energy Center, LLC (100%; Sole Member)
Kennebec Solar, LLC (100%; Sole Member)
Keystone State Renewables, LLC (100%; Sole Member)
Kinderwood Wind Funding, LLC (100%; Sole Member)
 Kinderwood Wind Holdings, LLC (100%; Sole Member)
   Kinderwood Wind, LLC (100%; Class A Member)
     Indian Mesa Wind, LLC (100%; Sole Member)
    King Mountain Upton Wind, LLC (100%; Sole Member)
    Woodward Mountain Wind, LLC (100%; Sole Member)
```

```
King Mountain Solar, LLC (100%; Sole Member)
Kinnick Wind Funding, LLC (100%; Sole Member)
 Kinnick Wind Holdings, LLC (100%; Sole Member)
   Kinnick Wind Class A Holdings, LLC (100%; Sole Member)
     Kinnick Wind, LLC (5% Class A; Managing Member)
      Crystal Lake Wind Energy I, LLC (100%; Sole Member)
      Story County Wind, LLC (100%; Sole Member)
 Kinnick Wind Portfolio Holdings, LLC (100%; Sole Member)
   Kinnick Wind Portfolio, LLC (100%; Sole Member)
     Kinnick Wind, LLC (95%; Class A Member)
      Crystal Lake Wind Energy I, LLC (100%; Sole Member)
      Story County Wind, LLC (100%; Sole Member)
Kolach Creek Wind, LLC (100%; Sole Member)
Kontiki Holdings, LLC (100%; Sole Member)
Krona Solar Holdings, LLC (100%; Sole Member)
LET Holdings, LLC (100%; Sole Member)
Legacy Holdings Ventures, LLC (100%; Sole Member)
Legacy Renewables Holdings, LLC (100%; Sole Member)
 Legacy Renewables, LLC (100%; Sole Member)
   FPL Energy Upton Wind I, LLC (100%; Sole Member)
   FPL Energy Upton Wind II, LLC (100%; Sole Member)
   FPL Energy Upton Wind III, LLC (100%; Sole Member)
   FPL Energy Upton Wind IV, LLC (100%; Sole Member)
Legends Wind Funding, LLC (100%; Sole Member)
 Legends Wind Holdings, LLC (100%; Sole Member)
   Legends Wind, LLC (100%; Class A Member)
     Steele Flats Wind Project, LLC (100%; Sole Member)
Lightstream Solar, LLC (100%; Sole Member)
Logan Branch Solar, LLC (100%; Sole Member)
Long Branch Solar, LLC (100%; Sole Member)
Long Island Energy Generation, LLC (100%; Sole Member)
 Barrett Repowering, LLC (100%; Sole Member)
   Island Park Energy Center, LLC (50%; Member)
 Long Island Energy Storage Holdings, LLC (100%; Sole Member)
   LI Energy Storage System, LLC (50%; Member)
    East Hampton Energy Storage Center, LLC (100%; Sole Member)
    Montauk Energy Storage Center, LLC (100%; Sole Member)
 Long Island Peaker Holdings, LLC (100%; Sole Member)
   Clean Energy Generation, LLC (50%; Member)
 Long Island Solar Holdings, LLC (100%; Sole Member)
   LI Solar Generation, LLC (50%; Member)
Longleaf Solar Funding, LLC (100%; Sole Member)
 Longleaf Solar Holdings, LLC (100%; Sole Member)
   Longleaf Solar, LLC (100%; Class A Member)
    White Oak Solar, LLC (100%; Sole Member)
    White Pine Solar, LLC (100%; Sole Member)
Lotus Energy Center, LLC (100%; Sole Member)
Lovington Solar, LLC (100%; Sole Member)
Lucerne Solar, LLC (100%; Sole Member)
Luz LP Acquisition, LLC (100%; Sole Member)
 Luz Solar Partners Ltd., IV, a California Limited Partnership (12.1712%;
 Limited Partner)
 Luz Solar Partners Ltd., V, a California Limited Partnership (4.1638%;
 Limited Partner)
```

```
Luz Solar Partners Ltd., VI, a California Limited Partnership (8.8377%;
 Limited Partner)
MBWGD Holdings, LLC (100%; Sole Member)
 Contra Costa Capital, LLC (100%; Sole Member)
 MBWGD Investments, LLC (100%; Sole Member)
   ClearSky Power & Technology Fund I LLC (32.382%; Member)
     CSPTF I Powerphase LLC (100%; Sole Member)
     ClearSky Funding I LLC (100%; Sole Member)
    Mainspring Energy, Inc. (9.7%; Shareholder)
    Novinium, Inc. (29%; Shareholder)
       UtilX Corporation (100%; Shareholder)
   ClearSky Power & Technology Fund II LLC (47.628%; Member)
     Altamira Parent Holdings, LLC (6.3%; Member)
       Altamira Intermediate Company I, Inc. (100%; Shareholder)
         Altamira Intermediate Company II, Inc. (100%; Shareholder)
           Altamira Technologies Corporation (100%; Shareholder)
     CSPTF II Ubicquia LLC (100%; Member)
       Ubicquia Funding I LLC (28.2%; Member)
         Ubicquia LLC (5.3%; Member)
       Ubicquia LLC (6.8%; Member)
     IS5 Comunications Inc. (10.2%; Shareholder)
    Ubicquia Funding I LLC (26.7%; Member)
       Ubicquia LLC (5.3%; Member)
     Ubicquia LLC (3%; Member)
   ClearSky Security Fund I LLC (24.767%; Member)
     Altamira Parent Holdings, LLC (25.3%; Member)
        Altamira Intermediate Company I, Inc. (100%; Shareholder)
          Altamira Intermediate Company II, Inc. (100%; Shareholder)
            Altamira Technologies Corporation (100%; Shareholder)
    CSF I Fortress LLC (100%; Member)
     CSF I Olive LLC (100%; Sole Member)
    CSF I Skout LLC (100%; Member)
     IS5 Comunications Inc. (6.4%; Shareholder)
     Okera, Inc. (21.1%; Shareholder)
   ClearSky Security Fund I-A LLC (29.6%; Member)
     Altamira Parent Holdings, LLC (28.1%; Member)
        Altamira Intermediate Company I, Inc. (100%; Shareholder)
          Altamira Intermediate Company II, Inc. (100%; Shareholder)
            Altamira Technologies Corporation (100%; Shareholder)
   Surry Capital LLC (37.163%; Member)
 Mendocino Capital, LLC (100%; Sole Member)
   IS5 Comunications Inc. (9%; Shareholder)
  Novinium, Inc. (2.5%; Shareholder)
     UtilX Corporation (100%; Shareholder)
  Ubicquia Funding I LLC (56.3%; Member)
     Ubicquia LLC (5.3%; Member)
   Ubicquia LLC (6.3%; Member)
Magnolia State Solar, LLC (100%; Sole Member)
Mahogany Solar, LLC (100%; Sole Member)
Mantua Creek Solar, LLC (100%; Sole Member)
Marmaton Wind I, LLC (100%; Sole Member)
Marmaton Wind II, LLC (100%; Sole Member)
Maverick Wind Funding, LLC (100%; Sole Member)
 Maverick Wind Holdings, LLC (100%; Sole Member)
```

```
Maverick Wind Class A Holdings, LLC (100%; Sole Member)
     Maverick Wind, LLC (100%; Class A Member)
      Heartland Divide Wind Project, LLC (100%; Sole Member)
      Minco Wind IV, LLC (100%; Sole Member)
        Minco IV & V Interconnection, LLC (25.69%; Member)
      Pratt Wind, LLC (100%; Sole Member)
McCoy Energy Storage, LLC (100%; Sole Member)
McKay Wind Funding, LLC (100%; Sole Member)
 McKay Wind Holdings, LLC (100%; Sole Member)
   McKay Wind Class A Holdings, LLC (100%; Sole Member)
     McKay Wind, LLC (5% Class A; Managing Member)
      Crystal Lake Wind Energy II, LLC (100%; Sole Member)
      Endeavor Wind I, LLC (100%; Sole Member)
      Endeavor Wind II, LLC (100%; Sole Member)
      High Lonesome Mesa Wind, LLC (100%; Sole Member)
        High Lonesome Mesa Investments, LLC (100%; Sole Member)
 McKay Wind Portfolio, LLC (100%; Sole Member)
   McKay Wind, LLC (95%; Class A Member)
     Crystal Lake Wind Energy II, LLC (100%; Sole Member)
     Endeavor Wind I, LLC (100%; Sole Member)
     Endeavor Wind II, LLC (100%; Sole Member)
     High Lonesome Mesa Wind, LLC (100%; Sole Member)
      High Lonesome Mesa Investments, LLC (100%; Sole Member)
Mesaville Solar, LLC (100%; Sole Member)
Meyersdale Wind II, LLC (100%; Sole Member)
Michigan Wind Renewables, LLC (100%; Sole Member)
Minco Redwood Holdings, LLC (100%; Sole Member)
Minco Wind V, LLC (100%; Sole Member)
 Minco IV & V Interconnection, LLC (47.27%; Member)
Minco Wind, LLC (100%; Sole Member)
Mistflower Solar, LLC (100%; Sole Member)
Montezuma Wind Holdings II, LLC (100%; Sole Member)
 NextEra Energy Montezuma II Wind, LLC (100%; Sole Member)
Montgomery Solar, LLC (100%; Sole Member)
Montville Energy Center, LLC (100%; Sole Member)
Moose Creek Wind, LLC (100%; Sole Member)
Moose Wind, LLC (100%; Sole Member)
Morning Star Blue, LLC (100%; Sole Member)
Moss Creek Solar, LLC (100%; Sole Member)
Muhlenberg Solar, LLC (100%; Sole Member)
NEP US SellCo II, LLC (100%; Sole Member)
 Solar Holdings Portfolio 12, LLC (33%; Class C Member)
   Chicot Solar Holdings, LLC (100%; Sole Member)
     Chicot Solar, LLC (100%; Sole Member)
   DG Portfolio 2019 Holdings, LLC (100%; Sole Member)
     DG Portfolio 2019, LLC (100%; Sole Member)
      DG Amaze, LLC (100%; Sole Member)
      DG California Solar, LLC (100%; Sole Member)
      DG Colorado Solar, LLC (100%; Sole Member)
      DG LF Solar, LLC (100%; Sole Member)
      DG Minnesota CSG 1, LLC (100%; Sole Member)
      DG Minnesota CSG, LLC (100%; Sole Member)
      DG New Jersey Solar, LLC (100%; Sole Member)
      DG New York Solar, LLC (100%; Sole Member)
```

```
DG Northeast Solar, LLC (100%; Sole Member)
      DG SUNY Solar 1, LLC (100%; Sole Member)
      DG Southwest Solar Portfolio 2019, LLC (100%; Sole Member)
      HL Solar LLC (100%; Sole Member)
   DG Waipio, LLC (100% Sole Member)
     Pacific Energy Solutions LLC (100%; Sole Member)
   W2 Solar Holdings, LLC (100%; Sole Member)
     Sierra Solar Funding, LLC (100%; Sole Member)
       Sierra Solar Holdings, LLC (100%; Sole Member)
        Westside Solar, LLC (100%; Sole Member)
        Whitney Point Solar, LLC (100%; Sole Member)
  Solar Holdings Portfolio 12, LLC (66%; Class A Member)
   Chicot Solar Holdings, LLC (100%; Sole Member)
     Chicot Solar, LLC (100%; Sole Member)
   DG Portfolio 2019 Holdings, LLC (100%; Sole Member)
     DG Portfolio 2019, LLC (100%; Sole Member)
      DG Amaze, LLC (100%; Sole Member)
      DG California Solar, LLC (100%; Sole Member)
      DG Colorado Solar, LLC (100%; Sole Member)
      DG LF Solar, LLC (100%; Sole Member)
      DG Minnesota CSG 1, LLC (100%; Sole Member)
      DG Minnesota CSG, LLC (100%; Sole Member)
      DG New Jersey Solar, LLC (100%; Sole Member)
      DG New York Solar, LLC (100%; Sole Member)
      DG Northeast Solar, LLC (100%; Sole Member)
      DG SUNY Solar 1, LLC (100%; Sole Member)
      DG Southwest Solar Portfolio 2019, LLC (100%; Sole Member)
      HL Solar LLC (100%; Sole Member)
   DG Waipio, LLC (100% Sole Member)
     Pacific Energy Solutions LLC (100%; Sole Member)
   W2 Solar Holdings, LLC (100%; Sole Member)
     Sierra Solar Funding, LLC (100%; Sole Member)
       Sierra Solar Holdings, LLC (100%; Sole Member)
        Westside Solar, LLC (100%; Sole Member)
        Whitney Point Solar, LLC (100%; Sole Member)
NWE Holding, LLC (100%; Sole Member)
 Novus Wind V, LLC (100%; Sole Member)
 Novus Wind VI, LLC (100%; Sole Member)
New Nightingale, LLC (100%; Sole Member)
New Salem Wind Project, LLC (100%; Sole Member)
NextEra Desert Sunlight Holdings, LLC (0.2%; Managing Member)
 Desert Sunlight Investment Holdings, LLC (50%; Managing Member)
   Desert Sunlight Holdings, LLC (100%; Sole Member)
     Desert Sunlight 250, LLC (100%; Sole Member)
     Desert Sunlight 300, LLC (100%; Sole Member)
NextEra Energy Constructors, LLC (100%; Sole Member)
NextEra Energy Duane Arnold, LLC (100%; Sole Member)
NextEra Energy Engineering & Construction II, LLC (100%; Sole Member)
NextEra Energy Engineering & Construction, LLC (100%; Sole Member)
NextEra Energy Honey Creek Wind, LLC (100%; Sole Member)
NextEra Energy Mt. Storm, LLC (100%; Sole Member)
 Mt. Storm Wind Force Holdings, LLC (100%; Sole Member)
   Mt. Storm Wind Force, LLC (100%; Sole Member)
NextEra Energy Oklahoma Transmission Holdings, LLC (100%; Sole Member)
```

```
Plains and Eastern Clean Line Oklahoma LLC (100%; Sole Member)
   Oklahoma Land Acquisition Company, LLC (100%; Sole Member)
NextEra Energy Operating Services, LLC (100%; Sole Member)
NextEra Energy Point Beach, LLC (100%; Sole Member)
NextEra Energy Qualified Opportunity Fund III, LLC (99%; Sole Member)
NextEra Energy Qualified Opportunity Fund, LLC (100%; Sole Member)
 NextEra Energy Qualified Opportunity Zone Business I, LLC (100%; Class A
 Member)
   Cedar Springs Wind, LLC (100%; Sole Member)
 NextEra Energy Qualified Opportunity Zone Business IV, LLC (99%; Member)
NextEra Energy Qualified Opportunity Zone Business III, LLC (1%; Managing
Member)
 Quitman II Solar, LLC (100%; Sole Member)
NextEra Energy Qualified Opportunity Zone Business IV, LLC (1%; Managing
Member)
NextEra Energy Renewables Holdings, LLC (100%; Sole Member)
 45 North Solar, LLC (100%; Sole Member)
 Brookview Solar I, LLC (100%; Sole Member)
 Burton Hill Solar, LLC (100%; Sole Member)
 Chariot Solar, LLC (100%; Sole Member)
 Charlie Creek Wind Farm LLC (100%; Sole Member)
 Cherrywood Solar I, LLC (100%; Sole Member)
 Chinook Solar, LLC (100%; Sole Member)
 Coldwater Creek Wind Energy, LLC (100%; Sole Member)
 Constitution Solar, LLC (100%; Sole Member)
 Davenport Solar, LLC (100%; Sole Member)
 Dawn Land Solar, LLC (100%; Sole Member)
 Enfield Solar, LLC (100%; Sole Member)
 Farmington Solar, LLC (100%; Sole Member)
 Firewheel Transmission, LLC (100%; Sole Member)
 Firewheel Wind Energy A1, LLC (100%; Sole Member)
 Firewheel Wind Energy, LLC (100%; Sole Member)
 First State Solar, LLC (100%; Sole Member)
 Florence Solar, LLC (100%; Sole Member)
 Glass Hills Wind Project, LLC (100%; Sole Member)
 Greenwood Solar I, LLC (100%; Sole Member)
 Highgate Solar I, LLC (100%; Sole Member)
 Hinckley Solar, LLC (100%; Sole Member)
 Little Blue Wind Project, LLC (100%; Sole Member)
 Lone Pine Solar, LLC (100%; Sole Member)
 Loring Solar, LLC (100%; Sole Member)
 Meridian Wind Energy, LLC (100%; Sole Member)
 Mohave County Wind Farm Holdings, LLC (100%; Sole Member)
 Muskingum Solar, LLC (100%; Sole Member)
 New Liberty Energy, LLC (100%; Sole Member)
 North Plains Wind I, LLC (100%; Sole Member)
 Northern Light Solar, LLC (100%; Sole Member)
 Northwest Light, LLC (100%; Sole Member)
 Pioneer Creek Wind Project, LLC (100%; Sole Member)
 Platte Wind, LLC (100%; Sole Member)
 Potomac Solar, LLC (100%; Sole Member)
 Quinebaug Solar, LLC (100%; Sole Member)
 Randolph Center Solar, LLC (100%; Sole Member)
 Sheldon Solar, LLC (100%; Sole Member)
```

```
Stallion Solar, LLC (100%; Sole Member)
 Sylvie Wind Energy, LLC (100%; Sole Member)
 W Portsmouth St Solar I, LLC (100%; Sole Member)
 West Branch Wind Project, LLC (100%; Sole Member)
 White Butte Wind Project, LLC (100%; Sole Member)
 Willow Creek Wind Project, LLC (100%; Sole Member)
 Winslow Solar, LLC (100%; Sole Member)
 Wolf Creek Wind Energy, LLC (100%; Sole Member)
 Zapata Wind Energy, LLC (100%; Sole Member)
NextEra Energy Resources Acquisitions, LLC (100%; Sole Member)
NextEra Energy Resources Development, LLC (100%; Sole Member)
NextEra Energy Resources Interconnection Holdings, LLC (100%; Sole Member)
NextEra Energy Resources O&M Services, LLC (100%; Sole Member)
NextEra Energy Resources Partners Holdings, LLC (100%; Sole Member)
 NextEra Energy Resources Partners, LLC (100%; Sole Member)
   NextEra Energy Equity Partners GP, LLC (100%; Sole Member)
     NextEra Energy Equity Partners, LP (100%; General Partner)
      NextEra Energy Operating Partners, LP (0.582603849%; Limited Partner)
        NextEra Energy US Partners Holdings, LLC (100%; Sole Member)
          Elk City Wind Holdings, LLC (100%; Sole Member)
          Genesis Purchaser Holdings, LLC (100%; Sole Member)
           Genesis Purchaser, LLC (100%; Sole Member)
             Genesis Solar Funding Holdings, LLC (100%; Sole Member)
               Genesis Solar Funding, LLC (100%; Sole Member)
                 Genesis Solar Holdings, LLC (31.5131%; Class B Member)
                  Elk City Wind, LLC (100%; Sole Member)
                  Genesis Solar, LLC (100%; Sole Member)
                    NextEra Desert Center Blythe, LLC (50%; Member)
                  Golden Plains Class A Holdings, LLC (100%; Sole Member)
                    Golden Plains, LLC (100%; Class A Member)
                     Baldwin Wind Energy, LLC (100%; Sole Member)
                     Northern Colorado Wind Energy Center II, LLC (100%;
                      Sole Member)
                       Northern Colorado Interconnect, LLC (12.9%; Member)
                     Northern Colorado Wind Energy Center, LLC (100%; Sole
                     Member)
                       Northern Colorado Interconnect, LLC (87.1%; Managing
                       Member)
                     Wilmot Energy Center, LLC (100%; Sole Member)
                  Pine Brooke Class A Holdings, LLC (40%; Class C Member)
                    Pine Brooke, LLC (100%; Class A Member)
                     Blue Summit III Wind, LLC (100%; Sole Member)
                       Blue Summit Interconnection, LLC (25%; Member)
                     Harmony Florida Solar, LLC (100%; Sole Member)
                      Ponderosa Wind, LLC (100%; Sole Member)
                      Saint Solar, LLC (100%; Sole Member)
                      Sanford Airport Solar, LLC (100%; Sole Member)
                      Soldier Creek Wind, LLC (100%; Sole Member)
                      Taylor Creek Solar, LLC (100%; Sole Member)
                 Genesis Solar Holdings, LLC (100%; Class A Member)
                  Elk City Wind, LLC (100%; Sole Member)
                  Genesis Solar, LLC (100%; Sole Member)
```

```
NextEra Desert Center Blythe, LLC (50%; Member)
        Golden Plains Class A Holdings, LLC (100%; Sole Member)
          Golden Plains, LLC (100%; Class A Member)
           Baldwin Wind Energy, LLC (100%; Sole Member)
           Northern Colorado Wind Energy Center II, LLC (100%;
           Sole Member)
             Northern Colorado Interconnect, LLC (12.9%; Member)
           Northern Colorado Wind Energy Center, LLC (100%; Sole
           Member)
             Northern Colorado Interconnect, LLC (87.1%; Managing
             Member)
           Wilmot Energy Center, LLC (100%; Sole Member)
        Pine Brooke Class A Holdings, LLC (40%; Class C Member)
          Pine Brooke, LLC (100%; Class A Member)
           Blue Summit III Wind, LLC (100%; Sole Member)
             Blue Summit Interconnection, LLC (25%; Member)
           Harmony Florida Solar, LLC (100%; Sole Member)
           Ponderosa Wind, LLC (100%; Sole Member)
            Saint Solar, LLC (100%; Sole Member)
            Sanford Airport Solar, LLC (100%; Sole Member)
            Soldier Creek Wind, LLC (100%; Sole Member)
            Taylor Creek Solar, LLC (100%; Sole Member)
Mountain Prairie Wind Holdings, LLC (100%; Sole Member)
 Mountain Prairie Wind, LLC (100%; Sole Member)
   Northern Colorado Wind Energy, LLC (100%; Sole Member)
NextEra Energy Partners Acquisitions, LLC (100%; Sole Member)
 Baldwin Wind Holdings, LLC (100%; Sole Member)
   Baldwin Wind, LLC (100%; Sole Member)
 Bayhawk Wind Portfolio, LLC (100%; Sole Member)
   Bayhawk Wind Holdings, LLC (100%; Sole Member)
     Bayhawk Wind, LLC (100%; Class A Member)
      Cedar Bluff Wind, LLC (100%; Sole Member)
      Golden Hills Wind, LLC (100%; Sole Member)
        Golden Hills Interconnection, LLC (67.6%; Managing
        Member)
 Golden Plains Funding, LLC (100%; Sole Member)
 Golden West Wind Holdings, LLC (100%; Sole Member)
   Golden West Power Partners, LLC (100%; Class A Member)
 Javelina Wind Funding, LLC (100%; Sole Member)
   Javelina Wind Energy Holdings, LLC (100%; Class A Member)
     Javelina Wind Energy, LLC (100%; Sole Member)
      Javelina Interconnection, LLC (55%; Managing Member)
 Mammoth Plains Wind Project Holdings, LLC (100%; Sole Member)
   Mammoth Plains Wind Project, LLC (100%; Class A Member)
 Meadowlark Wind Holdings, LLC (100%; Sole Member)
   Meadowlark Wind, LLC (100%; Sole Member)
     FPL Energy Stateline Holdings, L.L.C. (100%; Sole Member)
 NEP Renewables Holdings II, LLC (100%; Sole Member)
   NEP Renewables II, LLC (100% Class A; Managing Member)
     Ashtabula Wind II, LLC (100%; Sole Member)
     Ashtabula Wind III, LLC (100%; Sole Member)
```

```
FPL Energy Vansycle L.L.C. (100%; Sole Member)
   Garden Wind, LLC (100%; Sole Member)
   Perrin Ranch Wind, LLC (100%; Sole Member)
   Rosmar Portfolio, LLC (100%; Sole Member)
     Rosmar Holdings, LLC (100% Class C; Member)
      Marshall Solar, LLC (100%; Sole Member)
      Roswell Solar, LLC (100%; Sole Member)
        Roswell Solar Holdings, LLC (100%; Sole Member)
   SSSS Holdings, LLC (100%; Sole Member)
     Silver State South Solar, LLC (49.99%; Managing Member)
      Silver State Solar Power South, LLC (100%; Sole Member)
   Tuscola Bay Wind, LLC (100%; Sole Member)
   White Oak Energy Holdings, LLC (100%; Sole Member)
     White Oak Energy LLC (100%; Sole Member)
NEP Renewables Holdings, LLC (100%; Sole Member)
 NEP Renewables, LLC (100% Class A; Managing Member)
   Breckinridge Wind Class A Holdings, LLC (100%; Sole Member)
     Breckinridge Wind Project, LLC (100%; Class A Member)
   Carousel Wind Holdings, LLC (100%; Sole Member)
     Carousel Wind Farm, LLC (100%; Class A Member)
   Monarch Wind Holdings, LLC (100%; Sole Member)
    Monarch Wind, LLC (100%; Class A Member)
      Javelina Wind Holdings II, LLC (100%; Sole Member)
        Javelina Wind Energy II, LLC (100%; Sole Member)
          Javelina Interconnection, LLC (45%; Member)
      Rush Springs Wind Energy, LLC (100%; Sole Member)
   Mountain View Solar Holdings, LLC (100%; Sole Member)
     Mountain View Solar, LLC (100%; Sole Member)
   Pacific Plains Wind Class A Holdings, LLC (100%; Sole
   Member)
     Pacific Plains Wind, LLC (100%; Class A Member)
      Cottonwood Wind Project Holdings, LLC (100%; Sole Member)
        Cottonwood Wind Project, LLC (100%; Sole Member)
      Golden Hills North Wind, LLC (100%; Sole Member)
        Golden Hills Interconnection, LLC (32.4%; Member)
      NextEra Energy Bluff Point, LLC (100%; Sole Member)
   Palomino Wind Holdings, LLC (100%; Sole Member)
     Palomino Wind, LLC (100%; Class A Member)
      Kingman Wind Energy I, LLC (100%; Sole Member)
      Kingman Wind Energy II, LLC (100%; Sole Member)
      Prairie View Wind Holdings, LLC (100%; Sole Member)
        Ninnescah Wind Energy LLC (100%; Sole Member)
NextEra Desert Sunlight Holdings, LLC (99.8%; Member)
 Desert Sunlight Investment Holdings, LLC (50%; Managing
 Member)
   Desert Sunlight Holdings, LLC (100%; Sole Member)
     Desert Sunlight 250, LLC (100%; Sole Member)
     Desert Sunlight 300, LLC (100%; Sole Member)
Nokota Wind Holdings, LLC (100%; Sole Member)
 Nokota Wind, LLC (100%; Class A Member)
   Brady Wind II, LLC (100%; Sole Member)
     Brady Interconnection, LLC (50%; Member)
   Brady Wind, LLC (100%; Sole Member)
```

```
Brady Interconnection, LLC (50%; Managing Member)
 Seiling Wind Investments, LLC (100%; Sole Member)
   Seiling Wind Holdings, LLC (100%; Sole Member)
     Seiling Wind Portfolio, LLC (100%; Class A Member)
      Seiling Wind II, LLC (100%; Sole Member)
        Seiling Wind Interconnection Services, LLC (33%; Member)
      Seiling Wind, LLC (100%; Sole Member)
        Seiling Wind Interconnection Services, LLC (67%; Managing
        Member)
NextEra Energy Partners Constructors, LLC (100%; Sole Member)
NextEra Energy Partners Solar Acquisitions, LLC (100%; Sole
Member)
 Adelanto CA II, LLC (100%; Sole Member)
   Adelanto Solar Funding, LLC (50.01%; Member)
     Adelanto Solar Holdings, LLC (100%; Sole Member)
      Adelanto Solar II, LLC (100%; Sole Member)
      Adelanto Solar, LLC (100%; Sole Member)
 McCoy CA II, LLC (100%; Sole Member)
   McCoy Solar Holdings, LLC (50.01%; Member)
     McCoy Solar Funding, LLC (100%; Sole Member)
      McCoy Solar, LLC (100%; Sole Member)
        NextEra Desert Center Blythe, LLC (50%; Member)
NextEra Energy Partners Ventures, LLC (100%; Sole Member)
 NEP DC Holdings, LLC (100%; Sole Member)
   Dos Caminos, LLC (50%; Member)
 NET Holdings Management, LLC (100%; Sole Member)
 NextEra Energy Partners Pipelines Holdings, LLC (100%; Sole
 Member)
   NextEra Energy Partners Pipelines, LLC (100% Class A; Managing
     Meade Pipeline Investment Holdings, LLC (100%; Sole Member)
      Meade Pipeline Investment, LLC (100%; Sole Member)
        Meade Pipeline Co LLC (75%; Managing Member)
        Redwood Meade Pipeline, LLC (100%; Sole Member)
          Redwood Midstream, LLC (90%; Managing Member)
           Redwood Meade Midstream MPC, LLC (100%; Sole Member)
             Meade Pipeline Co LLC (15%; Member)
           River Road Interests LLC (100%; Sole Member)
             Meade Pipeline Co LLC (10%; Member)
        Redwood Midstream, LLC (10%; Member)
          Redwood Meade Midstream MPC, LLC (100%; Sole Member)
           Meade Pipeline Co LLC (15%; Member)
          River Road Interests LLC (100%; Sole Member)
           Meade Pipeline Co LLC (10%; Member)
 South Texas Midstream Holdings, LLC (100%; Sole Member)
   South Texas Midstream, LLC (100% Class A; Managing Member)
     NET Midstream, LLC (100%; Sole Member)
      NET General Partners, LLC (100%; Sole Member)
        Eagle Ford Midstream, LP (0.1%; General Partner)
        LaSalle Pipeline, LP (0.1%; General Partner)
        Mission Natural Gas Company, LP (0.1%; General Partner)
        Mission Valley Pipeline Company, LP (0.1%; General
        Partner)
        Monument Pipeline, LP (0.1%; General Partner)
```

```
NET Mexico Pipeline, LP (0.1%; General Partner)
             NET Mexico Pipeline Partners, LLC (90%; Member)
           Red Gate Pipeline, LP (0.1%; General Partner)
            South Shore Pipeline L.P. (0.1%; General Partner)
          NET Pipeline Holdings LLC (100%; Sole Member)
            Eagle Ford Midstream, LP (99.9%; Limited Partner)
            LaSalle Pipeline, LP (99.9%; Limited Partner)
           Mission Natural Gas Company, LP (99.9%; Limited Partner)
           Mission Valley Pipeline Company, LP (99.9%; Limited
           Monument Pipeline, LP (99.9%; Limited Partner)
           NET Mexico Pipeline, LP (99.9%; Limited Partner)
             NET Mexico Pipeline Partners, LLC (90%; Member)
           Red Gate Pipeline, LP (99.9%; Limited Partner)
            South Shore Pipeline L.P. (99.9%; Limited Partner)
   Palo Duro Wind Portfolio, LLC (100%; Sole Member)
     Palo Duro Wind Project Holdings, LLC (100%; Sole Member)
      Palo Duro Wind Energy, LLC (100%; Class A Member)
        Palo Duro Wind Interconnection Services, LLC (88%; Managing
        Member)
   Shafter Solar Portfolio, LLC (100%; Sole Member)
     Shafter Solar Holdings, LLC (100%; Sole Member)
      Shafter Solar, LLC (100%; Sole Member)
NextEra Energy Operating Partners, LP (0.582603849%; Limited Partner)
 NextEra Energy US Partners Holdings, LLC (100%; Sole Member)
   Elk City Wind Holdings, LLC (100%; Sole Member)
   Genesis Purchaser Holdings, LLC (100%; Sole Member)
     Genesis Purchaser, LLC (100%; Sole Member)
      Genesis Solar Funding Holdings, LLC (100%; Sole Member)
        Genesis Solar Funding, LLC (100%; Sole Member)
          Genesis Solar Holdings, LLC (31.5131%; Class B Member)
            Elk City Wind, LLC (100%; Sole Member)
            Genesis Solar, LLC (100%; Sole Member)
             NextEra Desert Center Blythe, LLC (50%; Member)
            Golden Plains Class A Holdings, LLC (100%; Sole Member)
             Golden Plains, LLC (100%; Class A Member)
               Baldwin Wind Energy, LLC (100%; Sole Member)
               Northern Colorado Wind Energy Center II, LLC (100%;
               Sole Member)
                 Northern Colorado Interconnect, LLC (12.9%; Member)
               Northern Colorado Wind Energy Center, LLC (100%; Sole
                 Northern Colorado Interconnect, LLC (87.1%; Managing
                 Member)
               Wilmot Energy Center, LLC (100%; Sole Member)
            Pine Brooke Class A Holdings, LLC (40%; Class C Member)
             Pine Brooke, LLC (100%; Class A Member)
               Blue Summit III Wind, LLC (100%; Sole Member)
                 Blue Summit Interconnection, LLC (25%; Member)
               Harmony Florida Solar, LLC (100%; Sole Member)
               Ponderosa Wind, LLC (100%; Sole Member)
               Saint Solar, LLC (100%; Sole Member)
               Sanford Airport Solar, LLC (100%; Sole Member)
```

```
Soldier Creek Wind, LLC (100%; Sole Member)
            Taylor Creek Solar, LLC (100%; Sole Member)
      Genesis Solar Holdings, LLC (100%; Class A Member)
        Elk City Wind, LLC (100%; Sole Member)
        Genesis Solar, LLC (100%; Sole Member)
          NextEra Desert Center Blythe, LLC (50%; Member)
        Golden Plains Class A Holdings, LLC (100%; Sole Member)
          Golden Plains, LLC (100%; Class A Member)
           Baldwin Wind Energy, LLC (100%; Sole Member)
           Northern Colorado Wind Energy Center II, LLC (100%;
           Sole Member)
             Northern Colorado Interconnect, LLC (12.9%; Member)
           Northern Colorado Wind Energy Center, LLC (100%; Sole
           Member)
             Northern Colorado Interconnect, LLC (87.1%; Managing
             Member)
           Wilmot Energy Center, LLC (100%; Sole Member)
        Pine Brooke Class A Holdings, LLC (40%; Class C Member)
          Pine Brooke, LLC (100%; Class A Member)
           Blue Summit III Wind, LLC (100%; Sole Member)
             Blue Summit Interconnection, LLC (25%; Member)
           Harmony Florida Solar, LLC (100%; Sole Member)
           Ponderosa Wind, LLC (100%; Sole Member)
            Saint Solar, LLC (100%; Sole Member)
            Sanford Airport Solar, LLC (100%; Sole Member)
            Soldier Creek Wind, LLC (100%; Sole Member)
           Taylor Creek Solar, LLC (100%; Sole Member)
Mountain Prairie Wind Holdings, LLC (100%; Sole Member)
 Mountain Prairie Wind, LLC (100%; Sole Member)
   Northern Colorado Wind Energy, LLC (100%; Sole Member)
NextEra Energy Partners Acquisitions, LLC (100%; Sole Member)
 Baldwin Wind Holdings, LLC (100%; Sole Member)
   Baldwin Wind, LLC (100%; Sole Member)
 Bayhawk Wind Portfolio, LLC (100%; Sole Member)
   Bayhawk Wind Holdings, LLC (100%; Sole Member)
     Bayhawk Wind, LLC (100%; Class A Member)
      Cedar Bluff Wind, LLC (100%; Sole Member)
      Golden Hills Wind, LLC (100%; Sole Member)
        Golden Hills Interconnection, LLC (67.6%; Managing
        Member)
 Golden Plains Funding, LLC (100%; Sole Member)
 Golden West Wind Holdings, LLC (100%; Sole Member)
   Golden West Power Partners, LLC (100%; Class A Member)
 Javelina Wind Funding, LLC (100%; Sole Member)
   Javelina Wind Energy Holdings, LLC (100%; Class A Member)
     Javelina Wind Energy, LLC (100%; Sole Member)
      Javelina Interconnection, LLC (55%; Managing Member)
 Mammoth Plains Wind Project Holdings, LLC (100%; Sole Member)
   Mammoth Plains Wind Project, LLC (100%; Class A Member)
 Meadowlark Wind Holdings, LLC (100%; Sole Member)
```

```
Meadowlark Wind, LLC (100%; Sole Member)
   FPL Energy Stateline Holdings, L.L.C. (100%; Sole Member)
NEP Renewables Holdings II, LLC (100%; Sole Member)
 NEP Renewables II, LLC (100% Class A; Managing Member)
   Ashtabula Wind II, LLC (100%; Sole Member)
   Ashtabula Wind III, LLC (100%; Sole Member)
   FPL Energy Vansycle L.L.C. (100%; Sole Member)
   Garden Wind, LLC (100%; Sole Member)
   Perrin Ranch Wind, LLC (100%; Sole Member)
   Rosmar Portfolio, LLC (100%; Sole Member)
     Rosmar Holdings, LLC (100% Class C; Member)
      Marshall Solar, LLC (100%; Sole Member)
      Roswell Solar, LLC (100%; Sole Member)
        Roswell Solar Holdings, LLC (100%; Sole Member)
   SSSS Holdings, LLC (100%; Sole Member)
     Silver State South Solar, LLC (49.99%; Managing Member)
      Silver State Solar Power South, LLC (100%; Sole Member)
   Tuscola Bay Wind, LLC (100%; Sole Member)
   White Oak Energy Holdings, LLC (100%; Sole Member)
     White Oak Energy LLC (100%; Sole Member)
NEP Renewables Holdings, LLC (100%; Sole Member)
 NEP Renewables, LLC (100% Class A; Managing Member)
   Breckinridge Wind Class A Holdings, LLC (100%; Sole Member)
     Breckinridge Wind Project, LLC (100%; Class A Member)
   Carousel Wind Holdings, LLC (100%; Sole Member)
     Carousel Wind Farm, LLC (100%; Class A Member)
   Monarch Wind Holdings, LLC (100%; Sole Member)
     Monarch Wind, LLC (100%; Class A Member)
      Javelina Wind Holdings II, LLC (100%; Sole Member)
        Javelina Wind Energy II, LLC (100%; Sole Member)
          Javelina Interconnection, LLC (45%; Member)
      Rush Springs Wind Energy, LLC (100%; Sole Member)
   Mountain View Solar Holdings, LLC (100%; Sole Member)
     Mountain View Solar, LLC (100%; Sole Member)
   Pacific Plains Wind Class A Holdings, LLC (100%; Sole
   Member)
     Pacific Plains Wind, LLC (100%; Class A Member)
      Cottonwood Wind Project Holdings, LLC (100%; Sole Member)
        Cottonwood Wind Project, LLC (100%; Sole Member)
      Golden Hills North Wind, LLC (100%; Sole Member)
        Golden Hills Interconnection, LLC (32.4%; Member)
      NextEra Energy Bluff Point, LLC (100%; Sole Member)
   Palomino Wind Holdings, LLC (100%; Sole Member)
     Palomino Wind, LLC (100%; Class A Member)
      Kingman Wind Energy I, LLC (100%; Sole Member)
      Kingman Wind Energy II, LLC (100%; Sole Member)
      Prairie View Wind Holdings, LLC (100%; Sole Member)
        Ninnescah Wind Energy LLC (100%; Sole Member)
NextEra Desert Sunlight Holdings, LLC (99.8%; Member)
 Desert Sunlight Investment Holdings, LLC (50%; Managing
 Member)
   Desert Sunlight Holdings, LLC (100%; Sole Member)
     Desert Sunlight 250, LLC (100%; Sole Member)
```

```
Desert Sunlight 300, LLC (100%; Sole Member)
 Nokota Wind Holdings, LLC (100%; Sole Member)
   Nokota Wind, LLC (100%; Class A Member)
     Brady Wind II, LLC (100%; Sole Member)
      Brady Interconnection, LLC (50%; Member)
     Brady Wind, LLC (100%; Sole Member)
      Brady Interconnection, LLC (50%; Managing Member)
 Seiling Wind Investments, LLC (100%; Sole Member)
   Seiling Wind Holdings, LLC (100%; Sole Member)
     Seiling Wind Portfolio, LLC (100%; Class A Member)
      Seiling Wind II, LLC (100%; Sole Member)
        Seiling Wind Interconnection Services, LLC (33%; Member)
      Seiling Wind, LLC (100%; Sole Member)
        Seiling Wind Interconnection Services, LLC (67%; Managing
        Member)
NextEra Energy Partners Constructors, LLC (100%; Sole Member)
NextEra Energy Partners Solar Acquisitions, LLC (100%; Sole
 Adelanto CA II, LLC (100%; Sole Member)
   Adelanto Solar Funding, LLC (50.01%; Member)
     Adelanto Solar Holdings, LLC (100%; Sole Member)
      Adelanto Solar II, LLC (100%; Sole Member)
      Adelanto Solar, LLC (100%; Sole Member)
 McCoy CA II, LLC (100%; Sole Member)
   McCoy Solar Holdings, LLC (50.01%; Member)
     McCoy Solar Funding, LLC (100%; Sole Member)
      McCoy Solar, LLC (100%; Sole Member)
        NextEra Desert Center Blythe, LLC (50%; Member)
NextEra Energy Partners Ventures, LLC (100%; Sole Member)
 NEP DC Holdings, LLC (100%; Sole Member)
   Dos Caminos, LLC (50%; Member)
 NET Holdings Management, LLC (100%; Sole Member)
 NextEra Energy Partners Pipelines Holdings, LLC (100%; Sole
 Member)
   NextEra Energy Partners Pipelines, LLC (100% Class A; Managing
     Meade Pipeline Investment Holdings, LLC (100%; Sole Member)
      Meade Pipeline Investment, LLC (100%; Sole Member)
        Meade Pipeline Co LLC (75%; Managing Member)
        Redwood Meade Pipeline, LLC (100%; Sole Member)
          Redwood Midstream, LLC (90%; Managing Member)
           Redwood Meade Midstream MPC, LLC (100%; Sole Member)
             Meade Pipeline Co LLC (15%; Member)
           River Road Interests LLC (100%; Sole Member)
             Meade Pipeline Co LLC (10%; Member)
        Redwood Midstream, LLC (10%; Member)
          Redwood Meade Midstream MPC, LLC (100%; Sole Member)
           Meade Pipeline Co LLC (15%; Member)
          River Road Interests LLC (100%; Sole Member)
           Meade Pipeline Co LLC (10%; Member)
 South Texas Midstream Holdings, LLC (100%; Sole Member)
   South Texas Midstream, LLC (100% Class A; Managing Member)
     NET Midstream, LLC (100%; Sole Member)
      NET General Partners, LLC (100%; Sole Member)
```

```
Eagle Ford Midstream, LP (0.1%; General Partner)
            LaSalle Pipeline, LP (0.1%; General Partner)
           Mission Natural Gas Company, LP (0.1%; General Partner)
           Mission Valley Pipeline Company, LP (0.1%; General
            Partner)
           Monument Pipeline, LP (0.1%; General Partner)
           NET Mexico Pipeline, LP (0.1%; General Partner)
             NET Mexico Pipeline Partners, LLC (90%; Member)
           Red Gate Pipeline, LP (0.1%; General Partner)
            South Shore Pipeline L.P. (0.1%; General Partner)
          NET Pipeline Holdings LLC (100%; Sole Member)
            Eagle Ford Midstream, LP (99.9%; Limited Partner)
            LaSalle Pipeline, LP (99.9%; Limited Partner)
           Mission Natural Gas Company, LP (99.9%; Limited Partner)
           Mission Valley Pipeline Company, LP (99.9%; Limited
            Partner)
           Monument Pipeline, LP (99.9%; Limited Partner)
           NET Mexico Pipeline, LP (99.9%; Limited Partner)
             NET Mexico Pipeline Partners, LLC (90%; Member)
           Red Gate Pipeline, LP (99.9%; Limited Partner)
            South Shore Pipeline L.P. (99.9%; Limited Partner)
   Palo Duro Wind Portfolio, LLC (100%; Sole Member)
     Palo Duro Wind Project Holdings, LLC (100%; Sole Member)
      Palo Duro Wind Energy, LLC (100%; Class A Member)
        Palo Duro Wind Interconnection Services, LLC (88%; Managing
        Member)
   Shafter Solar Portfolio, LLC (100%; Sole Member)
     Shafter Solar Holdings, LLC (100%; Sole Member)
      Shafter Solar, LLC (100%; Sole Member)
NextEra Energy Operating Partners, LP (59.09933442%; Limited Partner)
 NextEra Energy US Partners Holdings, LLC (100%; Sole Member)
   Elk City Wind Holdings, LLC (100%; Sole Member)
   Genesis Purchaser Holdings, LLC (100%; Sole Member)
     Genesis Purchaser, LLC (100%; Sole Member)
      Genesis Solar Funding Holdings, LLC (100%; Sole Member)
        Genesis Solar Funding, LLC (100%; Sole Member)
          Genesis Solar Holdings, LLC (31.5131%; Class B Member)
            Elk City Wind, LLC (100%; Sole Member)
            Genesis Solar, LLC (100%; Sole Member)
             NextEra Desert Center Blythe, LLC (50%; Member)
            Golden Plains Class A Holdings, LLC (100%; Sole Member)
             Golden Plains, LLC (100%; Class A Member)
               Baldwin Wind Energy, LLC (100%; Sole Member)
               Northern Colorado Wind Energy Center II, LLC (100%;
               Sole Member)
                Northern Colorado Interconnect, LLC (12.9%; Member)
               Northern Colorado Wind Energy Center, LLC (100%; Sole
                Northern Colorado Interconnect, LLC (87.1%; Managing
                Member)
               Wilmot Energy Center, LLC (100%; Sole Member)
            Pine Brooke Class A Holdings, LLC (40%; Class C Member)
```

```
Blue Summit III Wind, LLC (100%; Sole Member)
             Blue Summit Interconnection, LLC (25%; Member)
           Harmony Florida Solar, LLC (100%; Sole Member)
           Ponderosa Wind, LLC (100%; Sole Member)
            Saint Solar, LLC (100%; Sole Member)
            Sanford Airport Solar, LLC (100%; Sole Member)
            Soldier Creek Wind, LLC (100%; Sole Member)
            Taylor Creek Solar, LLC (100%; Sole Member)
      Genesis Solar Holdings, LLC (100%; Class A Member)
        Elk City Wind, LLC (100%; Sole Member)
        Genesis Solar, LLC (100%; Sole Member)
          NextEra Desert Center Blythe, LLC (50%; Member)
        Golden Plains Class A Holdings, LLC (100%; Sole Member)
          Golden Plains, LLC (100%; Class A Member)
           Baldwin Wind Energy, LLC (100%; Sole Member)
           Northern Colorado Wind Energy Center II, LLC (100%;
           Sole Member)
             Northern Colorado Interconnect, LLC (12.9%; Member)
           Northern Colorado Wind Energy Center, LLC (100%; Sole
             Northern Colorado Interconnect, LLC (87.1%; Managing
             Member)
           Wilmot Energy Center, LLC (100%; Sole Member)
        Pine Brooke Class A Holdings, LLC (40%; Class C Member)
          Pine Brooke, LLC (100%; Class A Member)
           Blue Summit III Wind, LLC (100%; Sole Member)
             Blue Summit Interconnection, LLC (25%; Member)
           Harmony Florida Solar, LLC (100%; Sole Member)
           Ponderosa Wind, LLC (100%; Sole Member)
            Saint Solar, LLC (100%; Sole Member)
            Sanford Airport Solar, LLC (100%; Sole Member)
            Soldier Creek Wind, LLC (100%; Sole Member)
           Taylor Creek Solar, LLC (100%; Sole Member)
Mountain Prairie Wind Holdings, LLC (100%; Sole Member)
 Mountain Prairie Wind, LLC (100%; Sole Member)
   Northern Colorado Wind Energy, LLC (100%; Sole Member)
NextEra Energy Partners Acquisitions, LLC (100%; Sole Member)
 Baldwin Wind Holdings, LLC (100%; Sole Member)
   Baldwin Wind, LLC (100%; Sole Member)
 Bayhawk Wind Portfolio, LLC (100%; Sole Member)
   Bayhawk Wind Holdings, LLC (100%; Sole Member)
     Bayhawk Wind, LLC (100%; Class A Member)
      Cedar Bluff Wind, LLC (100%; Sole Member)
      Golden Hills Wind, LLC (100%; Sole Member)
        Golden Hills Interconnection, LLC (67.6%; Managing
        Member)
 Golden Plains Funding, LLC (100%; Sole Member)
 Golden West Wind Holdings, LLC (100%; Sole Member)
   Golden West Power Partners, LLC (100%; Class A Member)
 Javelina Wind Funding, LLC (100%; Sole Member)
   Javelina Wind Energy Holdings, LLC (100%; Class A
```

Pine Brooke, LLC (100%; Class A Member)

```
Member)
   Javelina Wind Energy, LLC (100%; Sole Member)
     Javelina Interconnection, LLC (55%; Managing Member)
Mammoth Plains Wind Project Holdings, LLC (100%; Sole Member)
 Mammoth Plains Wind Project, LLC (100%; Class A Member)
Meadowlark Wind Holdings, LLC (100%; Sole Member)
 Meadowlark Wind, LLC (100%; Sole Member)
   FPL Energy Stateline Holdings, L.L.C. (100%; Sole Member)
NEP Renewables Holdings II, LLC (100%; Sole Member)
 NEP Renewables II, LLC (100% Class A; Managing Member)
   Ashtabula Wind II, LLC (100%; Sole Member)
   Ashtabula Wind III, LLC (100%; Sole Member)
   FPL Energy Vansycle L.L.C. (100%; Sole Member)
   Garden Wind, LLC (100%; Sole Member)
   Perrin Ranch Wind, LLC (100%; Sole Member)
   Rosmar Portfolio, LLC (100%; Sole Member)
     Rosmar Holdings, LLC (100% Class C; Member)
      Marshall Solar, LLC (100%; Sole Member)
      Roswell Solar, LLC (100%; Sole Member)
        Roswell Solar Holdings, LLC (100%; Sole Member)
   SSSS Holdings, LLC (100%; Sole Member)
     Silver State South Solar, LLC (49.99%; Managing Member)
      Silver State Solar Power South, LLC (100%; Sole Member)
   Tuscola Bay Wind, LLC (100%; Sole Member)
   White Oak Energy Holdings, LLC (100%; Sole Member)
     White Oak Energy LLC (100%; Sole Member)
NEP Renewables Holdings, LLC (100%; Sole Member)
 NEP Renewables, LLC (100% Class A; Managing Member)
   Breckinridge Wind Class A Holdings, LLC (100%; Sole Member)
     Breckinridge Wind Project, LLC (100%; Class A Member)
   Carousel Wind Holdings, LLC (100%; Sole Member)
     Carousel Wind Farm, LLC (100%; Class A Member)
   Monarch Wind Holdings, LLC (100%; Sole Member)
    Monarch Wind, LLC (100%; Class A Member)
      Javelina Wind Holdings II, LLC (100%; Sole Member)
        Javelina Wind Energy II, LLC (100%; Sole Member)
          Javelina Interconnection, LLC (45%; Member)
      Rush Springs Wind Energy, LLC (100%; Sole Member)
   Mountain View Solar Holdings, LLC (100%; Sole Member)
     Mountain View Solar, LLC (100%; Sole Member)
   Pacific Plains Wind Class A Holdings, LLC (100%; Sole
     Pacific Plains Wind, LLC (100%; Class A Member)
      Cottonwood Wind Project Holdings, LLC (100%; Sole Member)
        Cottonwood Wind Project, LLC (100%; Sole Member)
      Golden Hills North Wind, LLC (100%; Sole Member)
        Golden Hills Interconnection, LLC (32.4%; Member)
      NextEra Energy Bluff Point, LLC (100%; Sole Member)
   Palomino Wind Holdings, LLC (100%; Sole Member)
     Palomino Wind, LLC (100%; Class A Member)
      Kingman Wind Energy I, LLC (100%; Sole Member)
      Kingman Wind Energy II, LLC (100%; Sole Member)
```

```
Prairie View Wind Holdings, LLC (100%; Sole Member)
          Ninnescah Wind Energy LLC (100%; Sole Member)
 NextEra Desert Sunlight Holdings, LLC (99.8%; Member)
   Desert Sunlight Investment Holdings, LLC (50%; Managing
   Member)
     Desert Sunlight Holdings, LLC (100%; Sole Member)
      Desert Sunlight 250, LLC (100%; Sole Member)
      Desert Sunlight 300, LLC (100%; Sole Member)
 Nokota Wind Holdings, LLC (100%; Sole Member)
   Nokota Wind, LLC (100%; Class A Member)
     Brady Wind II, LLC (100%; Sole Member)
      Brady Interconnection, LLC (50%; Member)
     Brady Wind, LLC (100%; Sole Member)
      Brady Interconnection, LLC (50%; Managing Member)
 Seiling Wind Investments, LLC (100%; Sole Member)
   Seiling Wind Holdings, LLC (100%; Sole Member)
     Seiling Wind Portfolio, LLC (100%; Class A Member)
      Seiling Wind II, LLC (100%; Sole Member)
        Seiling Wind Interconnection Services, LLC (33%; Member)
      Seiling Wind, LLC (100%; Sole Member)
        Seiling Wind Interconnection Services, LLC (67%; Managing
        Member)
NextEra Energy Partners Constructors, LLC (100%; Sole Member)
NextEra Energy Partners Solar Acquisitions, LLC (100%; Sole
 Adelanto CA II, LLC (100%; Sole Member)
   Adelanto Solar Funding, LLC (50.01%; Member)
     Adelanto Solar Holdings, LLC (100%; Sole Member)
      Adelanto Solar II, LLC (100%; Sole Member)
      Adelanto Solar, LLC (100%; Sole Member)
 McCoy CA II, LLC (100%; Sole Member)
   McCoy Solar Holdings, LLC (50.01%; Member)
     McCoy Solar Funding, LLC (100%; Sole Member)
      McCoy Solar, LLC (100%; Sole Member)
        NextEra Desert Center Blythe, LLC (50%; Member)
NextEra Energy Partners Ventures, LLC (100%; Sole Member)
 NEP DC Holdings, LLC (100%; Sole Member)
   Dos Caminos, LLC (50%; Member)
 NET Holdings Management, LLC (100%; Sole Member)
 NextEra Energy Partners Pipelines Holdings, LLC (100%; Sole
   NextEra Energy Partners Pipelines, LLC (100% Class A; Managing
     Meade Pipeline Investment Holdings, LLC (100%; Sole Member)
      Meade Pipeline Investment, LLC (100%; Sole Member)
        Meade Pipeline Co LLC (75%; Managing Member)
        Redwood Meade Pipeline, LLC (100%; Sole Member)
          Redwood Midstream, LLC (90%; Managing Member)
           Redwood Meade Midstream MPC, LLC (100%; Sole Member)
             Meade Pipeline Co LLC (15%; Member)
           River Road Interests LLC (100%; Sole Member)
             Meade Pipeline Co LLC (10%; Member)
        Redwood Midstream, LLC (10%; Member)
          Redwood Meade Midstream MPC, LLC (100%; Sole Member)
```

```
Meade Pipeline Co LLC (15%; Member)
             River Road Interests LLC (100%; Sole Member)
               Meade Pipeline Co LLC (10%; Member)
     South Texas Midstream Holdings, LLC (100%; Sole Member)
      South Texas Midstream, LLC (100% Class A; Managing Member)
        NET Midstream, LLC (100%; Sole Member)
          NET General Partners, LLC (100%; Sole Member)
            Eagle Ford Midstream, LP (0.1%; General Partner)
            LaSalle Pipeline, LP (0.1%; General Partner)
           Mission Natural Gas Company, LP (0.1%; General Partner)
           Mission Valley Pipeline Company, LP (0.1%; General
           Monument Pipeline, LP (0.1%; General Partner)
           NET Mexico Pipeline, LP (0.1%; General Partner)
             NET Mexico Pipeline Partners, LLC (90%; Member)
            Red Gate Pipeline, LP (0.1%; General Partner)
            South Shore Pipeline L.P. (0.1%; General Partner)
          NET Pipeline Holdings LLC (100%; Sole Member)
            Eagle Ford Midstream, LP (99.9%; Limited Partner)
            LaSalle Pipeline, LP (99.9%; Limited Partner)
           Mission Natural Gas Company, LP (99.9%; Limited Partner)
           Mission Valley Pipeline Company, LP (99.9%; Limited
            Partner)
           Monument Pipeline, LP (99.9%; Limited Partner)
           NET Mexico Pipeline, LP (99.9%; Limited Partner)
             NET Mexico Pipeline Partners, LLC (90%; Member)
           Red Gate Pipeline, LP (99.9%; Limited Partner)
            South Shore Pipeline L.P. (99.9%; Limited Partner)
   Palo Duro Wind Portfolio, LLC (100%; Sole Member)
     Palo Duro Wind Project Holdings, LLC (100%; Sole Member)
      Palo Duro Wind Energy, LLC (100%; Class A Member)
        Palo Duro Wind Interconnection Services, LLC (88%; Managing
   Shafter Solar Portfolio, LLC (100%; Sole Member)
     Shafter Solar Holdings, LLC (100%; Sole Member)
      Shafter Solar, LLC (100%; Sole Member)
NextEra Energy Partners, LP (59.09933442%; Limited Partner)
 NextEra Energy Operating Partners GP, LLC (100%; Sole Member)
   NextEra Energy Operating Partners, LP (100%; General Partner)
     NextEra Energy US Partners Holdings, LLC (100%; Sole Member)
      Elk City Wind Holdings, LLC (100%; Sole Member)
      Genesis Purchaser Holdings, LLC (100%; Sole Member)
        Genesis Purchaser, LLC (100%; Sole Member)
          Genesis Solar Funding Holdings, LLC (100%; Sole Member)
            Genesis Solar Funding, LLC (100%; Sole Member)
             Genesis Solar Holdings, LLC (31.5131%; Class B Member)
               Elk City Wind, LLC (100%; Sole Member)
               Genesis Solar, LLC (100%; Sole Member)
                NextEra Desert Center Blythe, LLC (50%; Member)
               Golden Plains Class A Holdings, LLC (100%; Sole
               Member)
                 Golden Plains, LLC (100%; Class A Member)
                  Baldwin Wind Energy, LLC (100%; Sole Member)
```

```
(100%; Sole Member)
             Northern Colorado Interconnect, LLC (12.9%;
           Northern Colorado Wind Energy Center, LLC (100%;
           Sole Member)
             Northern Colorado Interconnect, LLC (87.1%;
             Managing Member)
           Wilmot Energy Center, LLC (100%; Sole Member)
        Pine Brooke Class A Holdings, LLC (40%; Class C
        Member)
          Pine Brooke, LLC (100%; Class A Member)
           Blue Summit III Wind, LLC (100%; Sole Member)
             Blue Summit Interconnection, LLC (25%; Member)
           Harmony Florida Solar, LLC (100%; Sole Member)
           Ponderosa Wind, LLC (100%; Sole Member)
            Saint Solar, LLC (100%; Sole Member)
            Sanford Airport Solar, LLC (100%; Sole Member)
           Soldier Creek Wind, LLC (100%; Sole Member)
           Taylor Creek Solar, LLC (100%; Sole Member)
      Genesis Solar Holdings, LLC (100%; Class A Member)
        Elk City Wind, LLC (100%; Sole Member)
        Genesis Solar, LLC (100%; Sole Member)
          NextEra Desert Center Blythe, LLC (50%; Member)
        Golden Plains Class A Holdings, LLC (100%; Sole
          Golden Plains, LLC (100%; Class A Member)
           Baldwin Wind Energy, LLC (100%; Sole Member)
           Northern Colorado Wind Energy Center II, LLC
            (100%; Sole Member)
             Northern Colorado Interconnect, LLC (12.9%;
             Member)
           Northern Colorado Wind Energy Center, LLC (100%;
           Sole Member)
             Northern Colorado Interconnect, LLC (87.1%;
             Managing Member)
           Wilmot Energy Center, LLC (100%; Sole Member)
        Pine Brooke Class A Holdings, LLC (40%; Class C
          Pine Brooke, LLC (100%; Class A Member)
           Blue Summit III Wind, LLC (100%; Sole Member)
             Blue Summit Interconnection, LLC (25%; Member)
           Harmony Florida Solar, LLC (100%; Sole Member)
           Ponderosa Wind, LLC (100%; Sole Member)
           Saint Solar, LLC (100%; Sole Member)
           Sanford Airport Solar, LLC (100%; Sole Member)
           Soldier Creek Wind, LLC (100%; Sole Member)
           Taylor Creek Solar, LLC (100%; Sole Member)
Mountain Prairie Wind Holdings, LLC (100%; Sole Member)
 Mountain Prairie Wind, LLC (100%; Sole Member)
   Northern Colorado Wind Energy, LLC (100%; Sole Member)
NextEra Energy Partners Acquisitions, LLC (100%; Sole Member)
 Baldwin Wind Holdings, LLC (100%; Sole Member)
   Baldwin Wind, LLC (100%; Sole Member)
 Bayhawk Wind Portfolio, LLC (100%; Sole Member)
```

Northern Colorado Wind Energy Center II, LLC

```
Bayhawk Wind Holdings, LLC (100%; Sole Member)
   Bayhawk Wind, LLC (100%; Class A Member)
     Cedar Bluff Wind, LLC (100%; Sole Member)
     Golden Hills Wind, LLC (100%; Sole Member)
      Golden Hills Interconnection, LLC (67.6%; Managing
      Member)
Golden Plains Funding, LLC (100%; Sole Member)
Golden West Wind Holdings, LLC (100%; Sole Member)
 Golden West Power Partners, LLC (100%; Class A Member)
Javelina Wind Funding, LLC (100%; Sole Member)
 Javelina Wind Energy Holdings, LLC (100%; Class A Member)
   Javelina Wind Energy, LLC (100%; Sole Member)
     Javelina Interconnection, LLC (55%; Managing Member)
Mammoth Plains Wind Project Holdings, LLC (100%; Sole
Member)
 Mammoth Plains Wind Project, LLC (100%; Class A Member)
Meadowlark Wind Holdings, LLC (100%; Sole Member)
 Meadowlark Wind, LLC (100%; Sole Member)
   FPL Energy Stateline Holdings, L.L.C. (100%; Sole Member)
NEP Renewables Holdings II, LLC (100%; Sole Member)
 NEP Renewables II, LLC (100% Class A; Managing Member)
   Ashtabula Wind II, LLC (100%; Sole Member)
   Ashtabula Wind III, LLC (100%; Sole Member)
   FPL Energy Vansycle L.L.C. (100%; Sole Member)
   Garden Wind, LLC (100%; Sole Member)
   Perrin Ranch Wind, LLC (100%; Sole Member)
   Rosmar Portfolio, LLC (100%; Sole Member)
     Rosmar Holdings, LLC (100% Class C; Member)
      Marshall Solar, LLC (100%; Sole Member)
      Roswell Solar, LLC (100%; Sole Member)
        Roswell Solar Holdings, LLC (100%; Sole Member)
   SSSS Holdings, LLC (100%; Sole Member)
     Silver State South Solar, LLC (49.99%; Managing Member)
      Silver State Solar Power South, LLC (100%; Sole
      Member)
   Tuscola Bay Wind, LLC (100%; Sole Member)
   White Oak Energy Holdings, LLC (100%; Sole Member)
     White Oak Energy LLC (100%; Sole Member)
NEP Renewables Holdings, LLC (100%; Sole Member)
 NEP Renewables, LLC (100% Class A; Managing Member)
   Breckinridge Wind Class A Holdings, LLC (100%; Sole
   Member)
     Breckinridge Wind Project, LLC (100%; Class A Member)
   Carousel Wind Holdings, LLC (100%; Sole Member)
     Carousel Wind Farm, LLC (100%; Class A Member)
   Monarch Wind Holdings, LLC (100%; Sole Member)
     Monarch Wind, LLC (100%; Class A Member)
      Javelina Wind Holdings II, LLC (100%; Sole Member)
        Javelina Wind Energy II, LLC (100%; Sole Member)
          Javelina Interconnection, LLC (45%; Member)
```

```
Rush Springs Wind Energy, LLC (100%; Sole Member)
     Mountain View Solar Holdings, LLC (100%; Sole Member)
      Mountain View Solar, LLC (100%; Sole Member)
     Pacific Plains Wind Class A Holdings, LLC (100%; Sole
      Pacific Plains Wind, LLC (100%; Class A Member)
        Cottonwood Wind Project Holdings, LLC (100%; Sole
          Cottonwood Wind Project, LLC (100%; Sole Member)
        Golden Hills North Wind, LLC (100%; Sole Member)
          Golden Hills Interconnection, LLC (32.4%; Member)
        NextEra Energy Bluff Point, LLC (100%; Sole Member)
     Palomino Wind Holdings, LLC (100%; Sole Member)
      Palomino Wind, LLC (100%; Class A Member)
        Kingman Wind Energy I, LLC (100%; Sole Member)
        Kingman Wind Energy II, LLC (100%; Sole Member)
        Prairie View Wind Holdings, LLC (100%; Sole Member)
          Ninnescah Wind Energy LLC (100%; Sole Member)
 NextEra Desert Sunlight Holdings, LLC (99.8%; Member)
   Desert Sunlight Investment Holdings, LLC (50%; Managing
   Member)
     Desert Sunlight Holdings, LLC (100%; Sole Member)
      Desert Sunlight 250, LLC (100%; Sole Member)
      Desert Sunlight 300, LLC (100%; Sole Member)
 Nokota Wind Holdings, LLC (100%; Sole Member)
   Nokota Wind, LLC (100%; Class A Member)
     Brady Wind II, LLC (100%; Sole Member)
      Brady Interconnection, LLC (50%; Member)
     Brady Wind, LLC (100%; Sole Member)
      Brady Interconnection, LLC (50%; Managing Member)
 Seiling Wind Investments, LLC (100%; Sole Member)
   Seiling Wind Holdings, LLC (100%; Sole Member)
     Seiling Wind Portfolio, LLC (100%; Class A Member)
      Seiling Wind II, LLC (100%; Sole Member)
        Seiling Wind Interconnection Services, LLC (33%;
        Member)
      Seiling Wind, LLC (100%; Sole Member)
        Seiling Wind Interconnection Services, LLC (67%;
        Managing Member)
NextEra Energy Partners Constructors, LLC (100%; Sole Member)
NextEra Energy Partners Solar Acquisitions, LLC (100%; Sole
Member)
 Adelanto CA II, LLC (100%; Sole Member)
   Adelanto Solar Funding, LLC (50.01%; Member)
     Adelanto Solar Holdings, LLC (100%; Sole Member)
      Adelanto Solar II, LLC (100%; Sole Member)
      Adelanto Solar, LLC (100%; Sole Member)
 McCoy CA II, LLC (100%; Sole Member)
   McCoy Solar Holdings, LLC (50.01%; Member)
     McCoy Solar Funding, LLC (100%; Sole Member)
      McCoy Solar, LLC (100%; Sole Member)
        NextEra Desert Center Blythe, LLC (50%; Member)
NextEra Energy Partners Ventures, LLC (100%; Sole Member)
```

```
NEP DC Holdings, LLC (100%; Sole Member)
   Dos Caminos, LLC (50%; Member)
 NET Holdings Management, LLC (100%; Sole Member)
 NextEra Energy Partners Pipelines Holdings, LLC (100%; Sole
   NextEra Energy Partners Pipelines, LLC (100% Class A;
   Managing Member)
    Meade Pipeline Investment Holdings, LLC (100%; Sole
      Meade Pipeline Investment, LLC (100%; Sole Member)
        Meade Pipeline Co LLC (75%; Managing Member)
        Redwood Meade Pipeline, LLC (100%; Sole Member)
          Redwood Midstream, LLC (90%; Managing Member)
           Redwood Meade Midstream MPC, LLC (100%; Sole
           Member)
             Meade Pipeline Co LLC (15%; Member)
           River Road Interests LLC (100%; Sole Member)
             Meade Pipeline Co LLC (10%; Member)
        Redwood Midstream, LLC (10%; Member)
          Redwood Meade Midstream MPC, LLC (100%; Sole Member)
           Meade Pipeline Co LLC (15%; Member)
          River Road Interests LLC (100%; Sole Member)
           Meade Pipeline Co LLC (10%; Member)
 South Texas Midstream Holdings, LLC (100%; Sole Member)
   South Texas Midstream, LLC (100% Class A; Managing Member)
    NET Midstream, LLC (100%; Sole Member)
      NET General Partners, LLC (100%; Sole Member)
        Eagle Ford Midstream, LP (0.1%; General Partner)
        LaSalle Pipeline, LP (0.1%; General Partner)
        Mission Natural Gas Company, LP (0.1%; General
        Partner)
        Mission Valley Pipeline Company, LP (0.1%; General
        Partner)
        Monument Pipeline, LP (0.1%; General Partner)
        NET Mexico Pipeline, LP (0.1%; General Partner)
         NET Mexico Pipeline Partners, LLC (90%; Member)
        Red Gate Pipeline, LP (0.1%; General Partner)
        South Shore Pipeline L.P. (0.1%; General Partner)
      NET Pipeline Holdings LLC (100%; Sole Member)
        Eagle Ford Midstream, LP (99.9%; Limited Partner)
        LaSalle Pipeline, LP (99.9%; Limited Partner)
        Mission Natural Gas Company, LP (99.9%; Limited
        Partner)
        Mission Valley Pipeline Company, LP (99.9%; Limited
        Partner)
        Monument Pipeline, LP (99.9%; Limited Partner)
        NET Mexico Pipeline, LP (99.9%; Limited Partner)
         NET Mexico Pipeline Partners, LLC (90%; Member)
        Red Gate Pipeline, LP (99.9%; Limited Partner)
        South Shore Pipeline L.P. (99.9%; Limited Partner)
Palo Duro Wind Portfolio, LLC (100%; Sole Member)
 Palo Duro Wind Project Holdings, LLC (100%; Sole Member)
   Palo Duro Wind Energy, LLC (100%; Class A Member)
```

```
Palo Duro Wind Interconnection Services, LLC (88%;
          Managing Member)
     Shafter Solar Portfolio, LLC (100%; Sole Member)
      Shafter Solar Holdings, LLC (100%; Sole Member)
        Shafter Solar, LLC (100%; Sole Member)
NextEra Energy Operating Partners, LP (Limited Partner)
 NextEra Energy US Partners Holdings, LLC (100%; Sole Member)
   Elk City Wind Holdings, LLC (100%; Sole Member)
   Genesis Purchaser Holdings, LLC (100%; Sole Member)
     Genesis Purchaser, LLC (100%; Sole Member)
      Genesis Solar Funding Holdings, LLC (100%; Sole Member)
        Genesis Solar Funding, LLC (100%; Sole Member)
          Genesis Solar Holdings, LLC (31.5131%; Class B Member)
           Elk City Wind, LLC (100%; Sole Member)
           Genesis Solar, LLC (100%; Sole Member)
             NextEra Desert Center Blythe, LLC (50%; Member)
           Golden Plains Class A Holdings, LLC (100%; Sole Member)
             Golden Plains, LLC (100%; Class A Member)
               Baldwin Wind Energy, LLC (100%; Sole Member)
               Northern Colorado Wind Energy Center II, LLC (100%;
               Sole Member)
                Northern Colorado Interconnect, LLC (12.9%;
                Member)
               Northern Colorado Wind Energy Center, LLC (100%;
               Sole Member)
                Northern Colorado Interconnect, LLC (87.1%;
                 Managing Member)
               Wilmot Energy Center, LLC (100%; Sole Member)
           Pine Brooke Class A Holdings, LLC (40%; Class C Member)
             Pine Brooke, LLC (100%; Class A Member)
               Blue Summit III Wind, LLC (100%; Sole Member)
                Blue Summit Interconnection, LLC (25%; Member)
               Harmony Florida Solar, LLC (100%; Sole Member)
               Ponderosa Wind, LLC (100%; Sole Member)
               Saint Solar, LLC (100%; Sole Member)
               Sanford Airport Solar, LLC (100%; Sole Member)
               Soldier Creek Wind, LLC (100%; Sole Member)
               Taylor Creek Solar, LLC (100%; Sole Member)
          Genesis Solar Holdings, LLC (100%; Class A Member)
           Elk City Wind, LLC (100%; Sole Member)
           Genesis Solar, LLC (100%; Sole Member)
             NextEra Desert Center Blythe, LLC (50%; Member)
           Golden Plains Class A Holdings, LLC (100%; Sole Member)
             Golden Plains, LLC (100%; Class A Member)
               Baldwin Wind Energy, LLC (100%; Sole Member)
               Northern Colorado Wind Energy Center II, LLC (100%;
               Sole Member)
                Northern Colorado Interconnect, LLC (12.9%;
               Northern Colorado Wind Energy Center, LLC (100%;
               Sole Member)
```

```
Northern Colorado Interconnect, LLC (87.1%;
             Managing Member)
           Wilmot Energy Center, LLC (100%; Sole Member)
        Pine Brooke Class A Holdings, LLC (40%; Class C Member)
          Pine Brooke, LLC (100%; Class A Member)
           Blue Summit III Wind, LLC (100%; Sole Member)
             Blue Summit Interconnection, LLC (25%; Member)
           Harmony Florida Solar, LLC (100%; Sole Member)
           Ponderosa Wind, LLC (100%; Sole Member)
           Saint Solar, LLC (100%; Sole Member)
           Sanford Airport Solar, LLC (100%; Sole Member)
           Soldier Creek Wind, LLC (100%; Sole Member)
           Taylor Creek Solar, LLC (100%; Sole Member)
Mountain Prairie Wind Holdings, LLC (100%; Sole Member)
 Mountain Prairie Wind, LLC (100%; Sole Member)
   Northern Colorado Wind Energy, LLC (100%; Sole Member)
NextEra Energy Partners Acquisitions, LLC (100%; Sole Member)
 Baldwin Wind Holdings, LLC (100%; Sole Member)
   Baldwin Wind, LLC (100%; Sole Member)
 Bayhawk Wind Portfolio, LLC (100%; Sole Member)
   Bayhawk Wind Holdings, LLC (100%; Sole Member)
     Bayhawk Wind, LLC (100%; Class A Member)
      Cedar Bluff Wind, LLC (100%; Sole Member)
      Golden Hills Wind, LLC (100%; Sole Member)
        Golden Hills Interconnection, LLC (67.6%; Managing
        Member)
 Golden Plains Funding, LLC (100%; Sole Member)
 Golden West Wind Holdings, LLC (100%; Sole Member)
   Golden West Power Partners, LLC (100%; Class A Member)
 Javelina Wind Funding, LLC (100%; Sole Member)
   Javelina Wind Energy Holdings, LLC (100%; Class A Member)
     Javelina Wind Energy, LLC (100%; Sole Member)
      Javelina Interconnection, LLC (55%; Managing Member)
 Mammoth Plains Wind Project Holdings, LLC (100%; Sole Member)
   Mammoth Plains Wind Project, LLC (100%; Class A Member)
 Meadowlark Wind Holdings, LLC (100%; Sole Member)
   Meadowlark Wind, LLC (100%; Sole Member)
    FPL Energy Stateline Holdings, L.L.C. (100%; Sole Member)
 NEP Renewables Holdings II, LLC (100%; Sole Member)
   NEP Renewables II, LLC (100% Class A; Managing Member)
     Ashtabula Wind II, LLC (100%; Sole Member)
     Ashtabula Wind III, LLC (100%; Sole Member)
     FPL Energy Vansycle L.L.C. (100%; Sole Member)
     Garden Wind, LLC (100%; Sole Member)
     Perrin Ranch Wind, LLC (100%; Sole Member)
     Rosmar Portfolio, LLC (100%; Sole Member)
      Rosmar Holdings, LLC (100% Class C; Member)
        Marshall Solar, LLC (100%; Sole Member)
        Roswell Solar, LLC (100%; Sole Member)
          Roswell Solar Holdings, LLC (100%; Sole Member)
     SSSS Holdings, LLC (100%; Sole Member)
```

```
Silver State South Solar, LLC (49.99%; Managing Member)
      Silver State Solar Power South, LLC (100%; Sole Member)
   Tuscola Bay Wind, LLC (100%; Sole Member)
   White Oak Energy Holdings, LLC (100%; Sole Member)
     White Oak Energy LLC (100%; Sole Member)
NEP Renewables Holdings, LLC (100%; Sole Member)
 NEP Renewables, LLC (100% Class A; Managing Member)
   Breckinridge Wind Class A Holdings, LLC (100%; Sole Member)
     Breckinridge Wind Project, LLC (100%; Class A Member)
   Carousel Wind Holdings, LLC (100%; Sole Member)
     Carousel Wind Farm, LLC (100%; Class A Member)
   Monarch Wind Holdings, LLC (100%; Sole Member)
     Monarch Wind, LLC (100%; Class A Member)
      Javelina Wind Holdings II, LLC (100%; Sole Member)
        Javelina Wind Energy II, LLC (100%; Sole Member)
          Javelina Interconnection, LLC (45%; Member)
      Rush Springs Wind Energy, LLC (100%; Sole Member)
   Mountain View Solar Holdings, LLC (100%; Sole Member)
     Mountain View Solar, LLC (100%; Sole Member)
   Pacific Plains Wind Class A Holdings, LLC (100%; Sole
   Member)
     Pacific Plains Wind, LLC (100%; Class A Member)
      Cottonwood Wind Project Holdings, LLC (100%; Sole
      Member)
        Cottonwood Wind Project, LLC (100%; Sole Member)
      Golden Hills North Wind, LLC (100%; Sole Member)
        Golden Hills Interconnection, LLC (32.4%; Member)
      NextEra Energy Bluff Point, LLC (100%; Sole Member)
   Palomino Wind Holdings, LLC (100%; Sole Member)
     Palomino Wind, LLC (100%; Class A Member)
      Kingman Wind Energy I, LLC (100%; Sole Member)
      Kingman Wind Energy II, LLC (100%; Sole Member)
      Prairie View Wind Holdings, LLC (100%; Sole Member)
        Ninnescah Wind Energy LLC (100%; Sole Member)
NextEra Desert Sunlight Holdings, LLC (99.8%; Member)
 Desert Sunlight Investment Holdings, LLC (50%; Managing
 Member)
   Desert Sunlight Holdings, LLC (100%; Sole Member)
     Desert Sunlight 250, LLC (100%; Sole Member)
     Desert Sunlight 300, LLC (100%; Sole Member)
Nokota Wind Holdings, LLC (100%; Sole Member)
 Nokota Wind, LLC (100%; Class A Member)
   Brady Wind II, LLC (100%; Sole Member)
     Brady Interconnection, LLC (50%; Member)
   Brady Wind, LLC (100%; Sole Member)
     Brady Interconnection, LLC (50%; Managing Member)
Seiling Wind Investments, LLC (100%; Sole Member)
 Seiling Wind Holdings, LLC (100%; Sole Member)
   Seiling Wind Portfolio, LLC (100%; Class A Member)
     Seiling Wind II, LLC (100%; Sole Member)
      Seiling Wind Interconnection Services, LLC (33%;
      Member)
```

```
Seiling Wind, LLC (100%; Sole Member)
        Seiling Wind Interconnection Services, LLC (67%;
        Managing Member)
NextEra Energy Partners Constructors, LLC (100%; Sole Member)
NextEra Energy Partners Solar Acquisitions, LLC (100%; Sole
Member)
 Adelanto CA II, LLC (100%; Sole Member)
   Adelanto Solar Funding, LLC (50.01%; Member)
     Adelanto Solar Holdings, LLC (100%; Sole Member)
      Adelanto Solar II, LLC (100%; Sole Member)
      Adelanto Solar, LLC (100%; Sole Member)
 McCoy CA II, LLC (100%; Sole Member)
   McCoy Solar Holdings, LLC (50.01%; Member)
     McCoy Solar Funding, LLC (100%; Sole Member)
      McCoy Solar, LLC (100%; Sole Member)
        NextEra Desert Center Blythe, LLC (50%; Member)
NextEra Energy Partners Ventures, LLC (100%; Sole Member)
 NEP DC Holdings, LLC (100%; Sole Member)
   Dos Caminos, LLC (50%; Member)
 NET Holdings Management, LLC (100%; Sole Member)
 NextEra Energy Partners Pipelines Holdings, LLC (100%; Sole
 Member)
   NextEra Energy Partners Pipelines, LLC (100% Class A;
   Managing Member)
     Meade Pipeline Investment Holdings, LLC (100%; Sole Member)
      Meade Pipeline Investment, LLC (100%; Sole Member)
        Meade Pipeline Co LLC (75%; Managing Member)
        Redwood Meade Pipeline, LLC (100%; Sole Member)
          Redwood Midstream, LLC (90%; Managing Member)
           Redwood Meade Midstream MPC, LLC (100%; Sole Member)
             Meade Pipeline Co LLC (15%; Member)
           River Road Interests LLC (100%; Sole Member)
             Meade Pipeline Co LLC (10%; Member)
        Redwood Midstream, LLC (10%; Member)
          Redwood Meade Midstream MPC, LLC (100%; Sole Member)
           Meade Pipeline Co LLC (15%; Member)
          River Road Interests LLC (100%; Sole Member)
           Meade Pipeline Co LLC (10%; Member)
 South Texas Midstream Holdings, LLC (100%; Sole Member)
   South Texas Midstream, LLC (100% Class A; Managing Member)
     NET Midstream, LLC (100%; Sole Member)
      NET General Partners, LLC (100%; Sole Member)
        Eagle Ford Midstream, LP (0.1%; General Partner)
        LaSalle Pipeline, LP (0.1%; General Partner)
        Mission Natural Gas Company, LP (0.1%; General Partner)
        Mission Valley Pipeline Company, LP (0.1%; General
        Partner)
        Monument Pipeline, LP (0.1%; General Partner)
        NET Mexico Pipeline, LP (0.1%; General Partner)
          NET Mexico Pipeline Partners, LLC (90%; Member)
        Red Gate Pipeline, LP (0.1%; General Partner)
        South Shore Pipeline L.P. (0.1%; General Partner)
      NET Pipeline Holdings LLC (100%; Sole Member)
        Eagle Ford Midstream, LP (99.9%; Limited Partner)
```

```
LaSalle Pipeline, LP (99.9%; Limited Partner)
           Mission Natural Gas Company, LP (99.9%; Limited
            Partner)
           Mission Valley Pipeline Company, LP (99.9%; Limited
           Partner)
           Monument Pipeline, LP (99.9%; Limited Partner)
           NET Mexico Pipeline, LP (99.9%; Limited Partner)
             NET Mexico Pipeline Partners, LLC (90%; Member)
           Red Gate Pipeline, LP (99.9%; Limited Partner)
           South Shore Pipeline L.P. (99.9%; Limited Partner)
   Palo Duro Wind Portfolio, LLC (100%; Sole Member)
     Palo Duro Wind Project Holdings, LLC (100%; Sole Member)
      Palo Duro Wind Energy, LLC (100%; Class A Member)
        Palo Duro Wind Interconnection Services, LLC (88%; Managing
        Member)
   Shafter Solar Portfolio, LLC (100%; Sole Member)
     Shafter Solar Holdings, LLC (100%; Sole Member)
      Shafter Solar, LLC (100%; Sole Member)
NextEra Energy Operating Partners, LP (Limited Partner)
 NextEra Energy US Partners Holdings, LLC (100%; Sole Member)
   Elk City Wind Holdings, LLC (100%; Sole Member)
   Genesis Purchaser Holdings, LLC (100%; Sole Member)
     Genesis Purchaser, LLC (100%; Sole Member)
      Genesis Solar Funding Holdings, LLC (100%; Sole Member)
        Genesis Solar Funding, LLC (100%; Sole Member)
          Genesis Solar Holdings, LLC (31.5131%; Class B Member)
           Elk City Wind, LLC (100%; Sole Member)
           Genesis Solar, LLC (100%; Sole Member)
             NextEra Desert Center Blythe, LLC (50%; Member)
           Golden Plains Class A Holdings, LLC (100%; Sole Member)
             Golden Plains, LLC (100%; Class A Member)
               Baldwin Wind Energy, LLC (100%; Sole Member)
               Northern Colorado Wind Energy Center II, LLC (100%;
               Sole Member)
                Northern Colorado Interconnect, LLC (12.9%;
               Northern Colorado Wind Energy Center, LLC (100%;
               Sole Member)
                Northern Colorado Interconnect, LLC (87.1%;
                 Managing Member)
               Wilmot Energy Center, LLC (100%; Sole Member)
           Pine Brooke Class A Holdings, LLC (40%; Class C Member)
             Pine Brooke, LLC (100%; Class A Member)
               Blue Summit III Wind, LLC (100%; Sole Member)
                Blue Summit Interconnection, LLC (25%; Member)
               Harmony Florida Solar, LLC (100%; Sole Member)
               Ponderosa Wind, LLC (100%; Sole Member)
               Saint Solar, LLC (100%; Sole Member)
               Sanford Airport Solar, LLC (100%; Sole Member)
               Soldier Creek Wind, LLC (100%; Sole Member)
               Taylor Creek Solar, LLC (100%; Sole Member)
          Genesis Solar Holdings, LLC (100%; Class A Member)
```

```
Elk City Wind, LLC (100%; Sole Member)
        Genesis Solar, LLC (100%; Sole Member)
          NextEra Desert Center Blythe, LLC (50%; Member)
        Golden Plains Class A Holdings, LLC (100%; Sole Member)
          Golden Plains, LLC (100%; Class A Member)
           Baldwin Wind Energy, LLC (100%; Sole Member)
           Northern Colorado Wind Energy Center II, LLC (100%;
           Sole Member)
             Northern Colorado Interconnect, LLC (12.9%;
             Member)
           Northern Colorado Wind Energy Center, LLC (100%;
           Sole Member)
             Northern Colorado Interconnect, LLC (87.1%;
             Managing Member)
           Wilmot Energy Center, LLC (100%; Sole Member)
        Pine Brooke Class A Holdings, LLC (40%; Class C Member)
          Pine Brooke, LLC (100%; Class A Member)
           Blue Summit III Wind, LLC (100%; Sole Member)
             Blue Summit Interconnection, LLC (25%; Member)
           Harmony Florida Solar, LLC (100%; Sole Member)
           Ponderosa Wind, LLC (100%; Sole Member)
           Saint Solar, LLC (100%; Sole Member)
           Sanford Airport Solar, LLC (100%; Sole Member)
           Soldier Creek Wind, LLC (100%; Sole Member)
           Taylor Creek Solar, LLC (100%; Sole Member)
Mountain Prairie Wind Holdings, LLC (100%; Sole Member)
 Mountain Prairie Wind, LLC (100%; Sole Member)
   Northern Colorado Wind Energy, LLC (100%; Sole Member)
NextEra Energy Partners Acquisitions, LLC (100%; Sole Member)
 Baldwin Wind Holdings, LLC (100%; Sole Member)
   Baldwin Wind, LLC (100%; Sole Member)
 Bayhawk Wind Portfolio, LLC (100%; Sole Member)
   Bayhawk Wind Holdings, LLC (100%; Sole Member)
     Bayhawk Wind, LLC (100%; Class A Member)
      Cedar Bluff Wind, LLC (100%; Sole Member)
      Golden Hills Wind, LLC (100%; Sole Member)
        Golden Hills Interconnection, LLC (67.6%; Managing
 Golden Plains Funding, LLC (100%; Sole Member)
 Golden West Wind Holdings, LLC (100%; Sole Member)
   Golden West Power Partners, LLC (100%; Class A Member)
 Javelina Wind Funding, LLC (100%; Sole Member)
   Javelina Wind Energy Holdings, LLC (100%; Class A Member)
     Javelina Wind Energy, LLC (100%; Sole Member)
      Javelina Interconnection, LLC (55%; Managing Member)
 Mammoth Plains Wind Project Holdings, LLC (100%; Sole Member)
   Mammoth Plains Wind Project, LLC (100%; Class A Member)
 Meadowlark Wind Holdings, LLC (100%; Sole Member)
   Meadowlark Wind, LLC (100%; Sole Member)
     FPL Energy Stateline Holdings, L.L.C. (100%; Sole Member)
 NEP Renewables Holdings II, LLC (100%; Sole Member)
```

```
NEP Renewables II, LLC (100% Class A; Managing Member)
   Ashtabula Wind II, LLC (100%; Sole Member)
   Ashtabula Wind III, LLC (100%; Sole Member)
   FPL Energy Vansycle L.L.C. (100%; Sole Member)
   Garden Wind, LLC (100%; Sole Member)
   Perrin Ranch Wind, LLC (100%; Sole Member)
   Rosmar Portfolio, LLC (100%; Sole Member)
     Rosmar Holdings, LLC (100% Class C; Member)
      Marshall Solar, LLC (100%; Sole Member)
      Roswell Solar, LLC (100%; Sole Member)
        Roswell Solar Holdings, LLC (100%; Sole Member)
   SSSS Holdings, LLC (100%; Sole Member)
     Silver State South Solar, LLC (49.99%; Managing Member)
      Silver State Solar Power South, LLC (100%; Sole Member)
   Tuscola Bay Wind, LLC (100%; Sole Member)
   White Oak Energy Holdings, LLC (100%; Sole Member)
     White Oak Energy LLC (100%; Sole Member)
NEP Renewables Holdings, LLC (100%; Sole Member)
 NEP Renewables, LLC (100% Class A; Managing Member)
   Breckinridge Wind Class A Holdings, LLC (100%; Sole Member)
     Breckinridge Wind Project, LLC (100%; Class A Member)
   Carousel Wind Holdings, LLC (100%; Sole Member)
     Carousel Wind Farm, LLC (100%; Class A Member)
   Monarch Wind Holdings, LLC (100%; Sole Member)
    Monarch Wind, LLC (100%; Class A Member)
      Javelina Wind Holdings II, LLC (100%; Sole Member)
        Javelina Wind Energy II, LLC (100%; Sole Member)
          Javelina Interconnection, LLC (45%; Member)
      Rush Springs Wind Energy, LLC (100%; Sole Member)
   Mountain View Solar Holdings, LLC (100%; Sole Member)
     Mountain View Solar, LLC (100%; Sole Member)
   Pacific Plains Wind Class A Holdings, LLC (100%; Sole
   Member)
     Pacific Plains Wind, LLC (100%; Class A Member)
      Cottonwood Wind Project Holdings, LLC (100%; Sole
        Cottonwood Wind Project, LLC (100%; Sole Member)
      Golden Hills North Wind, LLC (100%; Sole Member)
        Golden Hills Interconnection, LLC (32.4%; Member)
      NextEra Energy Bluff Point, LLC (100%; Sole Member)
   Palomino Wind Holdings, LLC (100%; Sole Member)
     Palomino Wind, LLC (100%; Class A Member)
      Kingman Wind Energy I, LLC (100%; Sole Member)
      Kingman Wind Energy II, LLC (100%; Sole Member)
      Prairie View Wind Holdings, LLC (100%; Sole Member)
        Ninnescah Wind Energy LLC (100%; Sole Member)
NextEra Desert Sunlight Holdings, LLC (99.8%; Member)
 Desert Sunlight Investment Holdings, LLC (50%; Managing
   Desert Sunlight Holdings, LLC (100%; Sole Member)
     Desert Sunlight 250, LLC (100%; Sole Member)
     Desert Sunlight 300, LLC (100%; Sole Member)
```

```
Nokota Wind Holdings, LLC (100%; Sole Member)
   Nokota Wind, LLC (100%; Class A Member)
     Brady Wind II, LLC (100%; Sole Member)
      Brady Interconnection, LLC (50%; Member)
     Brady Wind, LLC (100%; Sole Member)
      Brady Interconnection, LLC (50%; Managing Member)
 Seiling Wind Investments, LLC (100%; Sole Member)
   Seiling Wind Holdings, LLC (100%; Sole Member)
     Seiling Wind Portfolio, LLC (100%; Class A Member)
      Seiling Wind II, LLC (100%; Sole Member)
        Seiling Wind Interconnection Services, LLC (33%;
        Member)
      Seiling Wind, LLC (100%; Sole Member)
        Seiling Wind Interconnection Services, LLC (67%;
        Managing Member)
NextEra Energy Partners Constructors, LLC (100%; Sole Member)
NextEra Energy Partners Solar Acquisitions, LLC (100%; Sole
Member)
 Adelanto CA II, LLC (100%; Sole Member)
   Adelanto Solar Funding, LLC (50.01%; Member)
     Adelanto Solar Holdings, LLC (100%; Sole Member)
      Adelanto Solar II, LLC (100%; Sole Member)
      Adelanto Solar, LLC (100%; Sole Member)
 McCoy CA II, LLC (100%; Sole Member)
   McCoy Solar Holdings, LLC (50.01%; Member)
    McCoy Solar Funding, LLC (100%; Sole Member)
      McCoy Solar, LLC (100%; Sole Member)
        NextEra Desert Center Blythe, LLC (50%; Member)
NextEra Energy Partners Ventures, LLC (100%; Sole Member)
 NEP DC Holdings, LLC (100%; Sole Member)
   Dos Caminos, LLC (50%; Member)
 NET Holdings Management, LLC (100%; Sole Member)
 NextEra Energy Partners Pipelines Holdings, LLC (100%; Sole
 Member)
   NextEra Energy Partners Pipelines, LLC (100% Class A;
   Managing Member)
     Meade Pipeline Investment Holdings, LLC (100%; Sole Member)
      Meade Pipeline Investment, LLC (100%; Sole Member)
        Meade Pipeline Co LLC (75%; Managing Member)
        Redwood Meade Pipeline, LLC (100%; Sole Member)
          Redwood Midstream, LLC (90%; Managing Member)
           Redwood Meade Midstream MPC, LLC (100%; Sole Member)
             Meade Pipeline Co LLC (15%; Member)
           River Road Interests LLC (100%; Sole Member)
             Meade Pipeline Co LLC (10%; Member)
        Redwood Midstream, LLC (10%; Member)
          Redwood Meade Midstream MPC, LLC (100%; Sole Member)
           Meade Pipeline Co LLC (15%; Member)
          River Road Interests LLC (100%; Sole Member)
           Meade Pipeline Co LLC (10%; Member)
 South Texas Midstream Holdings, LLC (100%; Sole Member)
   South Texas Midstream, LLC (100% Class A; Managing Member)
     NET Midstream, LLC (100%; Sole Member)
      NET General Partners, LLC (100%; Sole Member)
```

```
Eagle Ford Midstream, LP (0.1%; General Partner)
                 LaSalle Pipeline, LP (0.1%; General Partner)
                Mission Natural Gas Company, LP (0.1%; General Partner)
                Mission Valley Pipeline Company, LP (0.1%; General
                 Partner)
                Monument Pipeline, LP (0.1%; General Partner)
                NET Mexico Pipeline, LP (0.1%; General Partner)
                  NET Mexico Pipeline Partners, LLC (90%; Member)
                Red Gate Pipeline, LP (0.1%; General Partner)
                 South Shore Pipeline L.P. (0.1%; General Partner)
               NET Pipeline Holdings LLC (100%; Sole Member)
                 Eagle Ford Midstream, LP (99.9%; Limited Partner)
                 LaSalle Pipeline, LP (99.9%; Limited Partner)
                Mission Natural Gas Company, LP (99.9%; Limited
                 Partner)
                Mission Valley Pipeline Company, LP (99.9%; Limited
                 Partner)
                Monument Pipeline, LP (99.9%; Limited Partner)
                NET Mexico Pipeline, LP (99.9%; Limited Partner)
                  NET Mexico Pipeline Partners, LLC (90%; Member)
                Red Gate Pipeline, LP (99.9%; Limited Partner)
                 South Shore Pipeline L.P. (99.9%; Limited Partner)
        Palo Duro Wind Portfolio, LLC (100%; Sole Member)
          Palo Duro Wind Project Holdings, LLC (100%; Sole Member)
           Palo Duro Wind Energy, LLC (100%; Class A Member)
             Palo Duro Wind Interconnection Services, LLC (88%; Managing
             Member)
        Shafter Solar Portfolio, LLC (100%; Sole Member)
          Shafter Solar Holdings, LLC (100%; Sole Member)
           Shafter Solar, LLC (100%; Sole Member)
NextEra Energy Equity Partners, LP (100%; Limited Partner)
 NextEra Energy Operating Partners, LP (0.582603849%; Limited Partner)
   NextEra Energy US Partners Holdings, LLC (100%; Sole Member)
     Elk City Wind Holdings, LLC (100%; Sole Member)
     Genesis Purchaser Holdings, LLC (100%; Sole Member)
      Genesis Purchaser, LLC (100%; Sole Member)
        Genesis Solar Funding Holdings, LLC (100%; Sole Member)
          Genesis Solar Funding, LLC (100%; Sole Member)
           Genesis Solar Holdings, LLC (31.5131%; Class B Member)
             Elk City Wind, LLC (100%; Sole Member)
             Genesis Solar, LLC (100%; Sole Member)
               NextEra Desert Center Blythe, LLC (50%; Member)
             Golden Plains Class A Holdings, LLC (100%; Sole Member)
               Golden Plains, LLC (100%; Class A Member)
                 Baldwin Wind Energy, LLC (100%; Sole Member)
                Northern Colorado Wind Energy Center II, LLC (100%;
                  Northern Colorado Interconnect, LLC (12.9%; Member)
                Northern Colorado Wind Energy Center, LLC (100%; Sole
                  Northern Colorado Interconnect, LLC (87.1%; Managing
                  Member)
                 Wilmot Energy Center, LLC (100%; Sole Member)
```

```
Pine Brooke Class A Holdings, LLC (40%; Class C Member)
          Pine Brooke, LLC (100%; Class A Member)
           Blue Summit III Wind, LLC (100%; Sole Member)
             Blue Summit Interconnection, LLC (25%; Member)
           Harmony Florida Solar, LLC (100%; Sole Member)
           Ponderosa Wind, LLC (100%; Sole Member)
           Saint Solar, LLC (100%; Sole Member)
            Sanford Airport Solar, LLC (100%; Sole Member)
           Soldier Creek Wind, LLC (100%; Sole Member)
            Taylor Creek Solar, LLC (100%; Sole Member)
      Genesis Solar Holdings, LLC (100%; Class A Member)
        Elk City Wind, LLC (100%; Sole Member)
        Genesis Solar, LLC (100%; Sole Member)
          NextEra Desert Center Blythe, LLC (50%; Member)
        Golden Plains Class A Holdings, LLC (100%; Sole Member)
          Golden Plains, LLC (100%; Class A Member)
           Baldwin Wind Energy, LLC (100%; Sole Member)
           Northern Colorado Wind Energy Center II, LLC (100%;
           Sole Member)
             Northern Colorado Interconnect, LLC (12.9%; Member)
           Northern Colorado Wind Energy Center, LLC (100%; Sole
           Member)
             Northern Colorado Interconnect, LLC (87.1%; Managing
             Member)
           Wilmot Energy Center, LLC (100%; Sole Member)
        Pine Brooke Class A Holdings, LLC (40%; Class C Member)
          Pine Brooke, LLC (100%; Class A Member)
           Blue Summit III Wind, LLC (100%; Sole Member)
             Blue Summit Interconnection, LLC (25%; Member)
           Harmony Florida Solar, LLC (100%; Sole Member)
           Ponderosa Wind, LLC (100%; Sole Member)
            Saint Solar, LLC (100%; Sole Member)
           Sanford Airport Solar, LLC (100%; Sole Member)
           Soldier Creek Wind, LLC (100%; Sole Member)
           Taylor Creek Solar, LLC (100%; Sole Member)
Mountain Prairie Wind Holdings, LLC (100%; Sole Member)
 Mountain Prairie Wind, LLC (100%; Sole Member)
   Northern Colorado Wind Energy, LLC (100%; Sole Member)
NextEra Energy Partners Acquisitions, LLC (100%; Sole Member)
 Baldwin Wind Holdings, LLC (100%; Sole Member)
   Baldwin Wind, LLC (100%; Sole Member)
 Bayhawk Wind Portfolio, LLC (100%; Sole Member)
   Bayhawk Wind Holdings, LLC (100%; Sole Member)
     Bayhawk Wind, LLC (100%; Class A Member)
      Cedar Bluff Wind, LLC (100%; Sole Member)
      Golden Hills Wind, LLC (100%; Sole Member)
        Golden Hills Interconnection, LLC (67.6%; Managing Member)
 Golden Plains Funding, LLC (100%; Sole Member)
 Golden West Wind Holdings, LLC (100%; Sole Member)
   Golden West Power Partners, LLC (100%; Class A Member)
 Javelina Wind Funding, LLC (100%; Sole Member)
```

```
Javelina Wind Energy Holdings, LLC (100%; Class A Member)
   Javelina Wind Energy, LLC (100%; Sole Member)
     Javelina Interconnection, LLC (55%; Managing Member)
Mammoth Plains Wind Project Holdings, LLC (100%; Sole Member)
 Mammoth Plains Wind Project, LLC (100%; Class A Member)
Meadowlark Wind Holdings, LLC (100%; Sole Member)
 Meadowlark Wind, LLC (100%; Sole Member)
   FPL Energy Stateline Holdings, L.L.C. (100%; Sole Member)
NEP Renewables Holdings II, LLC (100%; Sole Member)
 NEP Renewables II, LLC (100% Class A; Managing Member)
   Ashtabula Wind II, LLC (100%; Sole Member)
   Ashtabula Wind III, LLC (100%; Sole Member)
   FPL Energy Vansycle L.L.C. (100%; Sole Member)
   Garden Wind, LLC (100%; Sole Member)
   Perrin Ranch Wind, LLC (100%; Sole Member)
   Rosmar Portfolio, LLC (100%; Sole Member)
     Rosmar Holdings, LLC (100% Class C; Member)
      Marshall Solar, LLC (100%; Sole Member)
      Roswell Solar, LLC (100%; Sole Member)
        Roswell Solar Holdings, LLC (100%; Sole Member)
   SSSS Holdings, LLC (100%; Sole Member)
     Silver State South Solar, LLC (49.99%; Managing Member)
      Silver State Solar Power South, LLC (100%; Sole Member)
   Tuscola Bay Wind, LLC (100%; Sole Member)
   White Oak Energy Holdings, LLC (100%; Sole Member)
     White Oak Energy LLC (100%; Sole Member)
NEP Renewables Holdings, LLC (100%; Sole Member)
 NEP Renewables, LLC (100% Class A; Managing Member)
   Breckinridge Wind Class A Holdings, LLC (100%; Sole Member)
     Breckinridge Wind Project, LLC (100%; Class A Member)
   Carousel Wind Holdings, LLC (100%; Sole Member)
     Carousel Wind Farm, LLC (100%; Class A Member)
   Monarch Wind Holdings, LLC (100%; Sole Member)
     Monarch Wind, LLC (100%; Class A Member)
      Javelina Wind Holdings II, LLC (100%; Sole Member)
        Javelina Wind Energy II, LLC (100%; Sole Member)
          Javelina Interconnection, LLC (45%; Member)
      Rush Springs Wind Energy, LLC (100%; Sole Member)
   Mountain View Solar Holdings, LLC (100%; Sole Member)
     Mountain View Solar, LLC (100%; Sole Member)
   Pacific Plains Wind Class A Holdings, LLC (100%; Sole Member)
     Pacific Plains Wind, LLC (100%; Class A Member)
      Cottonwood Wind Project Holdings, LLC (100%; Sole Member)
        Cottonwood Wind Project, LLC (100%; Sole Member)
      Golden Hills North Wind, LLC (100%; Sole Member)
        Golden Hills Interconnection, LLC (32.4%; Member)
      NextEra Energy Bluff Point, LLC (100%; Sole Member)
   Palomino Wind Holdings, LLC (100%; Sole Member)
     Palomino Wind, LLC (100%; Class A Member)
      Kingman Wind Energy I, LLC (100%; Sole Member)
      Kingman Wind Energy II, LLC (100%; Sole Member)
```

```
Prairie View Wind Holdings, LLC (100%; Sole Member)
          Ninnescah Wind Energy LLC (100%; Sole Member)
 NextEra Desert Sunlight Holdings, LLC (99.8%; Member)
   Desert Sunlight Investment Holdings, LLC (50%; Managing Member)
     Desert Sunlight Holdings, LLC (100%; Sole Member)
      Desert Sunlight 250, LLC (100%; Sole Member)
      Desert Sunlight 300, LLC (100%; Sole Member)
 Nokota Wind Holdings, LLC (100%; Sole Member)
   Nokota Wind, LLC (100%; Class A Member)
     Brady Wind II, LLC (100%; Sole Member)
      Brady Interconnection, LLC (50%; Member)
     Brady Wind, LLC (100%; Sole Member)
      Brady Interconnection, LLC (50%; Managing Member)
 Seiling Wind Investments, LLC (100%; Sole Member)
   Seiling Wind Holdings, LLC (100%; Sole Member)
     Seiling Wind Portfolio, LLC (100%; Class A Member)
      Seiling Wind II, LLC (100%; Sole Member)
        Seiling Wind Interconnection Services, LLC (33%; Member)
      Seiling Wind, LLC (100%; Sole Member)
        Seiling Wind Interconnection Services, LLC (67%; Managing
        Member)
NextEra Energy Partners Constructors, LLC (100%; Sole Member)
NextEra Energy Partners Solar Acquisitions, LLC (100%; Sole Member)
 Adelanto CA II, LLC (100%; Sole Member)
   Adelanto Solar Funding, LLC (50.01%; Member)
     Adelanto Solar Holdings, LLC (100%; Sole Member)
      Adelanto Solar II, LLC (100%; Sole Member)
      Adelanto Solar, LLC (100%; Sole Member)
 McCoy CA II, LLC (100%; Sole Member)
   McCoy Solar Holdings, LLC (50.01%; Member)
     McCoy Solar Funding, LLC (100%; Sole Member)
      McCoy Solar, LLC (100%; Sole Member)
        NextEra Desert Center Blythe, LLC (50%; Member)
NextEra Energy Partners Ventures, LLC (100%; Sole Member)
 NEP DC Holdings, LLC (100%; Sole Member)
   Dos Caminos, LLC (50%; Member)
 NET Holdings Management, LLC (100%; Sole Member)
 NextEra Energy Partners Pipelines Holdings, LLC (100%; Sole
 Member)
   NextEra Energy Partners Pipelines, LLC (100% Class A; Managing
     Meade Pipeline Investment Holdings, LLC (100%; Sole Member)
      Meade Pipeline Investment, LLC (100%; Sole Member)
        Meade Pipeline Co LLC (75%; Managing Member)
        Redwood Meade Pipeline, LLC (100%; Sole Member)
          Redwood Midstream, LLC (90%; Managing Member)
           Redwood Meade Midstream MPC, LLC (100%; Sole Member)
             Meade Pipeline Co LLC (15%; Member)
           River Road Interests LLC (100%; Sole Member)
             Meade Pipeline Co LLC (10%; Member)
        Redwood Midstream, LLC (10%; Member)
          Redwood Meade Midstream MPC, LLC (100%; Sole Member)
           Meade Pipeline Co LLC (15%; Member)
          River Road Interests LLC (100%; Sole Member)
           Meade Pipeline Co LLC (10%; Member)
```

```
South Texas Midstream Holdings, LLC (100%; Sole Member)
      South Texas Midstream, LLC (100% Class A; Managing Member)
        NET Midstream, LLC (100%; Sole Member)
          NET General Partners, LLC (100%; Sole Member)
            Eagle Ford Midstream, LP (0.1%; General Partner)
            LaSalle Pipeline, LP (0.1%; General Partner)
            Mission Natural Gas Company, LP (0.1%; General Partner)
            Mission Valley Pipeline Company, LP (0.1%; General Partner)
           Monument Pipeline, LP (0.1%; General Partner)
           NET Mexico Pipeline, LP (0.1%; General Partner)
             NET Mexico Pipeline Partners, LLC (90%; Member)
           Red Gate Pipeline, LP (0.1%; General Partner)
            South Shore Pipeline L.P. (0.1%; General Partner)
          NET Pipeline Holdings LLC (100%; Sole Member)
            Eagle Ford Midstream, LP (99.9%; Limited Partner)
            LaSalle Pipeline, LP (99.9%; Limited Partner)
           Mission Natural Gas Company, LP (99.9%; Limited Partner)
           Mission Valley Pipeline Company, LP (99.9%; Limited
            Monument Pipeline, LP (99.9%; Limited Partner)
            NET Mexico Pipeline, LP (99.9%; Limited Partner)
             NET Mexico Pipeline Partners, LLC (90%; Member)
            Red Gate Pipeline, LP (99.9%; Limited Partner)
            South Shore Pipeline L.P. (99.9%; Limited Partner)
   Palo Duro Wind Portfolio, LLC (100%; Sole Member)
     Palo Duro Wind Project Holdings, LLC (100%; Sole Member)
      Palo Duro Wind Energy, LLC (100%; Class A Member)
        Palo Duro Wind Interconnection Services, LLC (88%; Managing
        Member)
   Shafter Solar Portfolio, LLC (100%; Sole Member)
     Shafter Solar Holdings, LLC (100%; Sole Member)
       Shafter Solar, LLC (100%; Sole Member)
NextEra Energy Operating Partners, LP (0.582603849%; Limited Partner)
 NextEra Energy US Partners Holdings, LLC (100%; Sole Member)
   Elk City Wind Holdings, LLC (100%; Sole Member)
   Genesis Purchaser Holdings, LLC (100%; Sole Member)
     Genesis Purchaser, LLC (100%; Sole Member)
      Genesis Solar Funding Holdings, LLC (100%; Sole Member)
        Genesis Solar Funding, LLC (100%; Sole Member)
          Genesis Solar Holdings, LLC (31.5131%; Class B Member)
            Elk City Wind, LLC (100%; Sole Member)
            Genesis Solar, LLC (100%; Sole Member)
             NextEra Desert Center Blythe, LLC (50%; Member)
            Golden Plains Class A Holdings, LLC (100%; Sole Member)
             Golden Plains, LLC (100%; Class A Member)
               Baldwin Wind Energy, LLC (100%; Sole Member)
               Northern Colorado Wind Energy Center II, LLC (100%;
                 Northern Colorado Interconnect, LLC (12.9%; Member)
               Northern Colorado Wind Energy Center, LLC (100%; Sole
                 Northern Colorado Interconnect, LLC (87.1%; Managing
                 Member)
               Wilmot Energy Center, LLC (100%; Sole Member)
```

```
Pine Brooke Class A Holdings, LLC (40%; Class C Member)
          Pine Brooke, LLC (100%; Class A Member)
           Blue Summit III Wind, LLC (100%; Sole Member)
             Blue Summit Interconnection, LLC (25%; Member)
           Harmony Florida Solar, LLC (100%; Sole Member)
           Ponderosa Wind, LLC (100%; Sole Member)
           Saint Solar, LLC (100%; Sole Member)
            Sanford Airport Solar, LLC (100%; Sole Member)
           Soldier Creek Wind, LLC (100%; Sole Member)
           Taylor Creek Solar, LLC (100%; Sole Member)
      Genesis Solar Holdings, LLC (100%; Class A Member)
        Elk City Wind, LLC (100%; Sole Member)
        Genesis Solar, LLC (100%; Sole Member)
          NextEra Desert Center Blythe, LLC (50%; Member)
        Golden Plains Class A Holdings, LLC (100%; Sole Member)
          Golden Plains, LLC (100%; Class A Member)
           Baldwin Wind Energy, LLC (100%; Sole Member)
           Northern Colorado Wind Energy Center II, LLC (100%;
           Sole Member)
             Northern Colorado Interconnect, LLC (12.9%; Member)
           Northern Colorado Wind Energy Center, LLC (100%; Sole
           Member)
             Northern Colorado Interconnect, LLC (87.1%; Managing
             Member)
           Wilmot Energy Center, LLC (100%; Sole Member)
        Pine Brooke Class A Holdings, LLC (40%; Class C Member)
          Pine Brooke, LLC (100%; Class A Member)
           Blue Summit III Wind, LLC (100%; Sole Member)
             Blue Summit Interconnection, LLC (25%; Member)
           Harmony Florida Solar, LLC (100%; Sole Member)
           Ponderosa Wind, LLC (100%; Sole Member)
            Saint Solar, LLC (100%; Sole Member)
           Sanford Airport Solar, LLC (100%; Sole Member)
           Soldier Creek Wind, LLC (100%; Sole Member)
           Taylor Creek Solar, LLC (100%; Sole Member)
Mountain Prairie Wind Holdings, LLC (100%; Sole Member)
 Mountain Prairie Wind, LLC (100%; Sole Member)
   Northern Colorado Wind Energy, LLC (100%; Sole Member)
NextEra Energy Partners Acquisitions, LLC (100%; Sole Member)
 Baldwin Wind Holdings, LLC (100%; Sole Member)
   Baldwin Wind, LLC (100%; Sole Member)
 Bayhawk Wind Portfolio, LLC (100%; Sole Member)
   Bayhawk Wind Holdings, LLC (100%; Sole Member)
     Bayhawk Wind, LLC (100%; Class A Member)
      Cedar Bluff Wind, LLC (100%; Sole Member)
      Golden Hills Wind, LLC (100%; Sole Member)
        Golden Hills Interconnection, LLC (67.6%; Managing Member)
 Golden Plains Funding, LLC (100%; Sole Member)
 Golden West Wind Holdings, LLC (100%; Sole Member)
   Golden West Power Partners, LLC (100%; Class A Member)
 Javelina Wind Funding, LLC (100%; Sole Member)
```

```
Javelina Wind Energy Holdings, LLC (100%; Class A Member)
   Javelina Wind Energy, LLC (100%; Sole Member)
     Javelina Interconnection, LLC (55%; Managing Member)
Mammoth Plains Wind Project Holdings, LLC (100%; Sole Member)
 Mammoth Plains Wind Project, LLC (100%; Class A Member)
Meadowlark Wind Holdings, LLC (100%; Sole Member)
 Meadowlark Wind, LLC (100%; Sole Member)
   FPL Energy Stateline Holdings, L.L.C. (100%; Sole Member)
NEP Renewables Holdings II, LLC (100%; Sole Member)
 NEP Renewables II, LLC (100% Class A; Managing Member)
   Ashtabula Wind II, LLC (100%; Sole Member)
   Ashtabula Wind III, LLC (100%; Sole Member)
   FPL Energy Vansycle L.L.C. (100%; Sole Member)
   Garden Wind, LLC (100%; Sole Member)
   Perrin Ranch Wind, LLC (100%; Sole Member)
   Rosmar Portfolio, LLC (100%; Sole Member)
     Rosmar Holdings, LLC (100% Class C; Member)
      Marshall Solar, LLC (100%; Sole Member)
      Roswell Solar, LLC (100%; Sole Member)
        Roswell Solar Holdings, LLC (100%; Sole Member)
   SSSS Holdings, LLC (100%; Sole Member)
     Silver State South Solar, LLC (49.99%; Managing Member)
      Silver State Solar Power South, LLC (100%; Sole Member)
   Tuscola Bay Wind, LLC (100%; Sole Member)
   White Oak Energy Holdings, LLC (100%; Sole Member)
     White Oak Energy LLC (100%; Sole Member)
NEP Renewables Holdings, LLC (100%; Sole Member)
 NEP Renewables, LLC (100% Class A; Managing Member)
   Breckinridge Wind Class A Holdings, LLC (100%; Sole Member)
     Breckinridge Wind Project, LLC (100%; Class A Member)
   Carousel Wind Holdings, LLC (100%; Sole Member)
     Carousel Wind Farm, LLC (100%; Class A Member)
   Monarch Wind Holdings, LLC (100%; Sole Member)
     Monarch Wind, LLC (100%; Class A Member)
      Javelina Wind Holdings II, LLC (100%; Sole Member)
        Javelina Wind Energy II, LLC (100%; Sole Member)
          Javelina Interconnection, LLC (45%; Member)
      Rush Springs Wind Energy, LLC (100%; Sole Member)
   Mountain View Solar Holdings, LLC (100%; Sole Member)
     Mountain View Solar, LLC (100%; Sole Member)
   Pacific Plains Wind Class A Holdings, LLC (100%; Sole Member)
     Pacific Plains Wind, LLC (100%; Class A Member)
      Cottonwood Wind Project Holdings, LLC (100%; Sole Member)
        Cottonwood Wind Project, LLC (100%; Sole Member)
      Golden Hills North Wind, LLC (100%; Sole Member)
        Golden Hills Interconnection, LLC (32.4%; Member)
      NextEra Energy Bluff Point, LLC (100%; Sole Member)
   Palomino Wind Holdings, LLC (100%; Sole Member)
     Palomino Wind, LLC (100%; Class A Member)
      Kingman Wind Energy I, LLC (100%; Sole Member)
      Kingman Wind Energy II, LLC (100%; Sole Member)
```

```
Prairie View Wind Holdings, LLC (100%; Sole Member)
          Ninnescah Wind Energy LLC (100%; Sole Member)
 NextEra Desert Sunlight Holdings, LLC (99.8%; Member)
   Desert Sunlight Investment Holdings, LLC (50%; Managing Member)
     Desert Sunlight Holdings, LLC (100%; Sole Member)
      Desert Sunlight 250, LLC (100%; Sole Member)
      Desert Sunlight 300, LLC (100%; Sole Member)
 Nokota Wind Holdings, LLC (100%; Sole Member)
   Nokota Wind, LLC (100%; Class A Member)
     Brady Wind II, LLC (100%; Sole Member)
      Brady Interconnection, LLC (50%; Member)
     Brady Wind, LLC (100%; Sole Member)
      Brady Interconnection, LLC (50%; Managing Member)
 Seiling Wind Investments, LLC (100%; Sole Member)
   Seiling Wind Holdings, LLC (100%; Sole Member)
     Seiling Wind Portfolio, LLC (100%; Class A Member)
      Seiling Wind II, LLC (100%; Sole Member)
        Seiling Wind Interconnection Services, LLC (33%; Member)
      Seiling Wind, LLC (100%; Sole Member)
        Seiling Wind Interconnection Services, LLC (67%; Managing
        Member)
NextEra Energy Partners Constructors, LLC (100%; Sole Member)
NextEra Energy Partners Solar Acquisitions, LLC (100%; Sole Member)
 Adelanto CA II, LLC (100%; Sole Member)
   Adelanto Solar Funding, LLC (50.01%; Member)
     Adelanto Solar Holdings, LLC (100%; Sole Member)
      Adelanto Solar II, LLC (100%; Sole Member)
      Adelanto Solar, LLC (100%; Sole Member)
 McCoy CA II, LLC (100%; Sole Member)
   McCoy Solar Holdings, LLC (50.01%; Member)
     McCoy Solar Funding, LLC (100%; Sole Member)
      McCoy Solar, LLC (100%; Sole Member)
        NextEra Desert Center Blythe, LLC (50%; Member)
NextEra Energy Partners Ventures, LLC (100%; Sole Member)
 NEP DC Holdings, LLC (100%; Sole Member)
   Dos Caminos, LLC (50%; Member)
 NET Holdings Management, LLC (100%; Sole Member)
 NextEra Energy Partners Pipelines Holdings, LLC (100%; Sole
 Member)
   NextEra Energy Partners Pipelines, LLC (100% Class A; Managing
     Meade Pipeline Investment Holdings, LLC (100%; Sole Member)
      Meade Pipeline Investment, LLC (100%; Sole Member)
        Meade Pipeline Co LLC (75%; Managing Member)
        Redwood Meade Pipeline, LLC (100%; Sole Member)
          Redwood Midstream, LLC (90%; Managing Member)
           Redwood Meade Midstream MPC, LLC (100%; Sole Member)
             Meade Pipeline Co LLC (15%; Member)
           River Road Interests LLC (100%; Sole Member)
             Meade Pipeline Co LLC (10%; Member)
        Redwood Midstream, LLC (10%; Member)
          Redwood Meade Midstream MPC, LLC (100%; Sole Member)
           Meade Pipeline Co LLC (15%; Member)
          River Road Interests LLC (100%; Sole Member)
           Meade Pipeline Co LLC (10%; Member)
```

```
South Texas Midstream Holdings, LLC (100%; Sole Member)
      South Texas Midstream, LLC (100% Class A; Managing Member)
        NET Midstream, LLC (100%; Sole Member)
          NET General Partners, LLC (100%; Sole Member)
            Eagle Ford Midstream, LP (0.1%; General Partner)
           LaSalle Pipeline, LP (0.1%; General Partner)
           Mission Natural Gas Company, LP (0.1%; General Partner)
           Mission Valley Pipeline Company, LP (0.1%; General Partner)
           Monument Pipeline, LP (0.1%; General Partner)
           NET Mexico Pipeline, LP (0.1%; General Partner)
             NET Mexico Pipeline Partners, LLC (90%; Member)
           Red Gate Pipeline, LP (0.1%; General Partner)
            South Shore Pipeline L.P. (0.1%; General Partner)
          NET Pipeline Holdings LLC (100%; Sole Member)
            Eagle Ford Midstream, LP (99.9%; Limited Partner)
           LaSalle Pipeline, LP (99.9%; Limited Partner)
           Mission Natural Gas Company, LP (99.9%; Limited Partner)
           Mission Valley Pipeline Company, LP (99.9%; Limited
           Monument Pipeline, LP (99.9%; Limited Partner)
           NET Mexico Pipeline, LP (99.9%; Limited Partner)
             NET Mexico Pipeline Partners, LLC (90%; Member)
           Red Gate Pipeline, LP (99.9%; Limited Partner)
            South Shore Pipeline L.P. (99.9%; Limited Partner)
   Palo Duro Wind Portfolio, LLC (100%; Sole Member)
     Palo Duro Wind Project Holdings, LLC (100%; Sole Member)
      Palo Duro Wind Energy, LLC (100%; Class A Member)
        Palo Duro Wind Interconnection Services, LLC (88%; Managing
        Member)
   Shafter Solar Portfolio, LLC (100%; Sole Member)
     Shafter Solar Holdings, LLC (100%; Sole Member)
      Shafter Solar, LLC (100%; Sole Member)
NextEra Energy Operating Partners, LP (59.09933442%; Limited Partner)
 NextEra Energy US Partners Holdings, LLC (100%; Sole Member)
   Elk City Wind Holdings, LLC (100%; Sole Member)
   Genesis Purchaser Holdings, LLC (100%; Sole Member)
     Genesis Purchaser, LLC (100%; Sole Member)
      Genesis Solar Funding Holdings, LLC (100%; Sole Member)
        Genesis Solar Funding, LLC (100%; Sole Member)
          Genesis Solar Holdings, LLC (31.5131%; Class B Member)
            Elk City Wind, LLC (100%; Sole Member)
            Genesis Solar, LLC (100%; Sole Member)
             NextEra Desert Center Blythe, LLC (50%; Member)
           Golden Plains Class A Holdings, LLC (100%; Sole Member)
             Golden Plains, LLC (100%; Class A Member)
               Baldwin Wind Energy, LLC (100%; Sole Member)
               Northern Colorado Wind Energy Center II, LLC (100%;
                Northern Colorado Interconnect, LLC (12.9%; Member)
               Northern Colorado Wind Energy Center, LLC (100%; Sole
                Northern Colorado Interconnect, LLC (87.1%; Managing
                 Member)
               Wilmot Energy Center, LLC (100%; Sole Member)
```

```
Pine Brooke Class A Holdings, LLC (40%; Class C Member)
          Pine Brooke, LLC (100%; Class A Member)
           Blue Summit III Wind, LLC (100%; Sole Member)
             Blue Summit Interconnection, LLC (25%; Member)
           Harmony Florida Solar, LLC (100%; Sole Member)
           Ponderosa Wind, LLC (100%; Sole Member)
           Saint Solar, LLC (100%; Sole Member)
           Sanford Airport Solar, LLC (100%; Sole Member)
           Soldier Creek Wind, LLC (100%; Sole Member)
           Taylor Creek Solar, LLC (100%; Sole Member)
      Genesis Solar Holdings, LLC (100%; Class A Member)
        Elk City Wind, LLC (100%; Sole Member)
        Genesis Solar, LLC (100%; Sole Member)
          NextEra Desert Center Blythe, LLC (50%; Member)
        Golden Plains Class A Holdings, LLC (100%; Sole Member)
          Golden Plains, LLC (100%; Class A Member)
           Baldwin Wind Energy, LLC (100%; Sole Member)
           Northern Colorado Wind Energy Center II, LLC (100%;
           Sole Member)
             Northern Colorado Interconnect, LLC (12.9%; Member)
           Northern Colorado Wind Energy Center, LLC (100%; Sole
           Member)
             Northern Colorado Interconnect, LLC (87.1%; Managing
             Member)
           Wilmot Energy Center, LLC (100%; Sole Member)
        Pine Brooke Class A Holdings, LLC (40%; Class C Member)
          Pine Brooke, LLC (100%; Class A Member)
           Blue Summit III Wind, LLC (100%; Sole Member)
             Blue Summit Interconnection, LLC (25%; Member)
           Harmony Florida Solar, LLC (100%; Sole Member)
           Ponderosa Wind, LLC (100%; Sole Member)
           Saint Solar, LLC (100%; Sole Member)
            Sanford Airport Solar, LLC (100%; Sole Member)
           Soldier Creek Wind, LLC (100%; Sole Member)
           Taylor Creek Solar, LLC (100%; Sole Member)
Mountain Prairie Wind Holdings, LLC (100%; Sole Member)
 Mountain Prairie Wind, LLC (100%; Sole Member)
   Northern Colorado Wind Energy, LLC (100%; Sole Member)
NextEra Energy Partners Acquisitions, LLC (100%; Sole Member)
 Baldwin Wind Holdings, LLC (100%; Sole Member)
   Baldwin Wind, LLC (100%; Sole Member)
 Bayhawk Wind Portfolio, LLC (100%; Sole Member)
   Bayhawk Wind Holdings, LLC (100%; Sole Member)
     Bayhawk Wind, LLC (100%; Class A Member)
      Cedar Bluff Wind, LLC (100%; Sole Member)
      Golden Hills Wind, LLC (100%; Sole Member)
        Golden Hills Interconnection, LLC (67.6%; Managing Member)
 Golden Plains Funding, LLC (100%; Sole Member)
 Golden West Wind Holdings, LLC (100%; Sole Member)
   Golden West Power Partners, LLC (100%; Class A Member)
 Javelina Wind Funding, LLC (100%; Sole Member)
```

```
Javelina Wind Energy Holdings, LLC (100%; Class A Member)
   Javelina Wind Energy, LLC (100%; Sole Member)
     Javelina Interconnection, LLC (55%; Managing Member)
Mammoth Plains Wind Project Holdings, LLC (100%; Sole Member)
 Mammoth Plains Wind Project, LLC (100%; Class A Member)
Meadowlark Wind Holdings, LLC (100%; Sole Member)
 Meadowlark Wind, LLC (100%; Sole Member)
   FPL Energy Stateline Holdings, L.L.C. (100%; Sole Member)
NEP Renewables Holdings II, LLC (100%; Sole Member)
 NEP Renewables II, LLC (100% Class A; Managing Member)
   Ashtabula Wind II, LLC (100%; Sole Member)
   Ashtabula Wind III, LLC (100%; Sole Member)
   FPL Energy Vansycle L.L.C. (100%; Sole Member)
   Garden Wind, LLC (100%; Sole Member)
   Perrin Ranch Wind, LLC (100%; Sole Member)
   Rosmar Portfolio, LLC (100%; Sole Member)
     Rosmar Holdings, LLC (100% Class C; Member)
      Marshall Solar, LLC (100%; Sole Member)
      Roswell Solar, LLC (100%; Sole Member)
        Roswell Solar Holdings, LLC (100%; Sole Member)
   SSSS Holdings, LLC (100%; Sole Member)
     Silver State South Solar, LLC (49.99%; Managing Member)
      Silver State Solar Power South, LLC (100%; Sole Member)
   Tuscola Bay Wind, LLC (100%; Sole Member)
   White Oak Energy Holdings, LLC (100%; Sole Member)
     White Oak Energy LLC (100%; Sole Member)
NEP Renewables Holdings, LLC (100%; Sole Member)
 NEP Renewables, LLC (100% Class A; Managing Member)
   Breckinridge Wind Class A Holdings, LLC (100%; Sole Member)
     Breckinridge Wind Project, LLC (100%; Class A Member)
   Carousel Wind Holdings, LLC (100%; Sole Member)
     Carousel Wind Farm, LLC (100%; Class A Member)
   Monarch Wind Holdings, LLC (100%; Sole Member)
     Monarch Wind, LLC (100%; Class A Member)
      Javelina Wind Holdings II, LLC (100%; Sole Member)
        Javelina Wind Energy II, LLC (100%; Sole Member)
          Javelina Interconnection, LLC (45%; Member)
      Rush Springs Wind Energy, LLC (100%; Sole Member)
   Mountain View Solar Holdings, LLC (100%; Sole Member)
     Mountain View Solar, LLC (100%; Sole Member)
   Pacific Plains Wind Class A Holdings, LLC (100%; Sole Member)
     Pacific Plains Wind, LLC (100%; Class A Member)
      Cottonwood Wind Project Holdings, LLC (100%; Sole Member)
        Cottonwood Wind Project, LLC (100%; Sole Member)
      Golden Hills North Wind, LLC (100%; Sole Member)
        Golden Hills Interconnection, LLC (32.4%; Member)
      NextEra Energy Bluff Point, LLC (100%; Sole Member)
   Palomino Wind Holdings, LLC (100%; Sole Member)
     Palomino Wind, LLC (100%; Class A Member)
      Kingman Wind Energy I, LLC (100%; Sole Member)
      Kingman Wind Energy II, LLC (100%; Sole Member)
```

```
Prairie View Wind Holdings, LLC (100%; Sole Member)
          Ninnescah Wind Energy LLC (100%; Sole Member)
 NextEra Desert Sunlight Holdings, LLC (99.8%; Member)
   Desert Sunlight Investment Holdings, LLC (50%; Managing Member)
     Desert Sunlight Holdings, LLC (100%; Sole Member)
      Desert Sunlight 250, LLC (100%; Sole Member)
      Desert Sunlight 300, LLC (100%; Sole Member)
 Nokota Wind Holdings, LLC (100%; Sole Member)
   Nokota Wind, LLC (100%; Class A Member)
     Brady Wind II, LLC (100%; Sole Member)
      Brady Interconnection, LLC (50%; Member)
     Brady Wind, LLC (100%; Sole Member)
      Brady Interconnection, LLC (50%; Managing Member)
 Seiling Wind Investments, LLC (100%; Sole Member)
   Seiling Wind Holdings, LLC (100%; Sole Member)
     Seiling Wind Portfolio, LLC (100%; Class A Member)
      Seiling Wind II, LLC (100%; Sole Member)
        Seiling Wind Interconnection Services, LLC (33%; Member)
      Seiling Wind, LLC (100%; Sole Member)
        Seiling Wind Interconnection Services, LLC (67%; Managing
        Member)
NextEra Energy Partners Constructors, LLC (100%; Sole Member)
NextEra Energy Partners Solar Acquisitions, LLC (100%; Sole Member)
 Adelanto CA II, LLC (100%; Sole Member)
   Adelanto Solar Funding, LLC (50.01%; Member)
     Adelanto Solar Holdings, LLC (100%; Sole Member)
      Adelanto Solar II, LLC (100%; Sole Member)
      Adelanto Solar, LLC (100%; Sole Member)
 McCoy CA II, LLC (100%; Sole Member)
   McCoy Solar Holdings, LLC (50.01%; Member)
     McCoy Solar Funding, LLC (100%; Sole Member)
      McCoy Solar, LLC (100%; Sole Member)
        NextEra Desert Center Blythe, LLC (50%; Member)
NextEra Energy Partners Ventures, LLC (100%; Sole Member)
 NEP DC Holdings, LLC (100%; Sole Member)
   Dos Caminos, LLC (50%; Member)
 NET Holdings Management, LLC (100%; Sole Member)
 NextEra Energy Partners Pipelines Holdings, LLC (100%; Sole
 Member)
   NextEra Energy Partners Pipelines, LLC (100% Class A; Managing
     Meade Pipeline Investment Holdings, LLC (100%; Sole Member)
      Meade Pipeline Investment, LLC (100%; Sole Member)
        Meade Pipeline Co LLC (75%; Managing Member)
        Redwood Meade Pipeline, LLC (100%; Sole Member)
          Redwood Midstream, LLC (90%; Managing Member)
           Redwood Meade Midstream MPC, LLC (100%; Sole Member)
             Meade Pipeline Co LLC (15%; Member)
           River Road Interests LLC (100%; Sole Member)
             Meade Pipeline Co LLC (10%; Member)
        Redwood Midstream, LLC (10%; Member)
          Redwood Meade Midstream MPC, LLC (100%; Sole Member)
           Meade Pipeline Co LLC (15%; Member)
          River Road Interests LLC (100%; Sole Member)
           Meade Pipeline Co LLC (10%; Member)
```

```
South Texas Midstream Holdings, LLC (100%; Sole Member)
      South Texas Midstream, LLC (100% Class A; Managing Member)
        NET Midstream, LLC (100%; Sole Member)
          NET General Partners, LLC (100%; Sole Member)
            Eagle Ford Midstream, LP (0.1%; General Partner)
            LaSalle Pipeline, LP (0.1%; General Partner)
            Mission Natural Gas Company, LP (0.1%; General Partner)
            Mission Valley Pipeline Company, LP (0.1%; General Partner)
           Monument Pipeline, LP (0.1%; General Partner)
           NET Mexico Pipeline, LP (0.1%; General Partner)
             NET Mexico Pipeline Partners, LLC (90%; Member)
           Red Gate Pipeline, LP (0.1%; General Partner)
            South Shore Pipeline L.P. (0.1%; General Partner)
          NET Pipeline Holdings LLC (100%; Sole Member)
            Eagle Ford Midstream, LP (99.9%; Limited Partner)
            LaSalle Pipeline, LP (99.9%; Limited Partner)
           Mission Natural Gas Company, LP (99.9%; Limited Partner)
           Mission Valley Pipeline Company, LP (99.9%; Limited
            Monument Pipeline, LP (99.9%; Limited Partner)
            NET Mexico Pipeline, LP (99.9%; Limited Partner)
             NET Mexico Pipeline Partners, LLC (90%; Member)
            Red Gate Pipeline, LP (99.9%; Limited Partner)
            South Shore Pipeline L.P. (99.9%; Limited Partner)
   Palo Duro Wind Portfolio, LLC (100%; Sole Member)
     Palo Duro Wind Project Holdings, LLC (100%; Sole Member)
      Palo Duro Wind Energy, LLC (100%; Class A Member)
        Palo Duro Wind Interconnection Services, LLC (88%; Managing
        Member)
   Shafter Solar Portfolio, LLC (100%; Sole Member)
     Shafter Solar Holdings, LLC (100%; Sole Member)
       Shafter Solar, LLC (100%; Sole Member)
NextEra Energy Partners, LP (59.09933442%; Limited Partner)
 NextEra Energy Operating Partners GP, LLC (100%; Sole Member)
   NextEra Energy Operating Partners, LP (100%; General Partner)
     NextEra Energy US Partners Holdings, LLC (100%; Sole Member)
      Elk City Wind Holdings, LLC (100%; Sole Member)
      Genesis Purchaser Holdings, LLC (100%; Sole Member)
        Genesis Purchaser, LLC (100%; Sole Member)
          Genesis Solar Funding Holdings, LLC (100%; Sole Member)
            Genesis Solar Funding, LLC (100%; Sole Member)
             Genesis Solar Holdings, LLC (31.5131%; Class B Member)
               Elk City Wind, LLC (100%; Sole Member)
               Genesis Solar, LLC (100%; Sole Member)
                 NextEra Desert Center Blythe, LLC (50%; Member)
               Golden Plains Class A Holdings, LLC (100%; Sole Member)
                 Golden Plains, LLC (100%; Class A Member)
                  Baldwin Wind Energy, LLC (100%; Sole Member)
                  Northern Colorado Wind Energy Center II, LLC (100%;
                  Sole Member)
                    Northern Colorado Interconnect, LLC (12.9%;
                  Northern Colorado Wind Energy Center, LLC (100%;
                  Sole Member)
```

```
Northern Colorado Interconnect, LLC (87.1%;
             Managing Member)
           Wilmot Energy Center, LLC (100%; Sole Member)
        Pine Brooke Class A Holdings, LLC (40%; Class C Member)
          Pine Brooke, LLC (100%; Class A Member)
           Blue Summit III Wind, LLC (100%; Sole Member)
             Blue Summit Interconnection, LLC (25%; Member)
           Harmony Florida Solar, LLC (100%; Sole Member)
           Ponderosa Wind, LLC (100%; Sole Member)
           Saint Solar, LLC (100%; Sole Member)
           Sanford Airport Solar, LLC (100%; Sole Member)
           Soldier Creek Wind, LLC (100%; Sole Member)
           Taylor Creek Solar, LLC (100%; Sole Member)
      Genesis Solar Holdings, LLC (100%; Class A Member)
        Elk City Wind, LLC (100%; Sole Member)
        Genesis Solar, LLC (100%; Sole Member)
          NextEra Desert Center Blythe, LLC (50%; Member)
        Golden Plains Class A Holdings, LLC (100%; Sole Member)
          Golden Plains, LLC (100%; Class A Member)
           Baldwin Wind Energy, LLC (100%; Sole Member)
           Northern Colorado Wind Energy Center II, LLC (100%;
           Sole Member)
             Northern Colorado Interconnect, LLC (12.9%;
             Member)
           Northern Colorado Wind Energy Center, LLC (100%;
           Sole Member)
             Northern Colorado Interconnect, LLC (87.1%;
             Managing Member)
           Wilmot Energy Center, LLC (100%; Sole Member)
        Pine Brooke Class A Holdings, LLC (40%; Class C Member)
          Pine Brooke, LLC (100%; Class A Member)
           Blue Summit III Wind, LLC (100%; Sole Member)
             Blue Summit Interconnection, LLC (25%; Member)
           Harmony Florida Solar, LLC (100%; Sole Member)
           Ponderosa Wind, LLC (100%; Sole Member)
           Saint Solar, LLC (100%; Sole Member)
           Sanford Airport Solar, LLC (100%; Sole Member)
           Soldier Creek Wind, LLC (100%; Sole Member)
           Taylor Creek Solar, LLC (100%; Sole Member)
Mountain Prairie Wind Holdings, LLC (100%; Sole Member)
 Mountain Prairie Wind, LLC (100%; Sole Member)
   Northern Colorado Wind Energy, LLC (100%; Sole Member)
NextEra Energy Partners Acquisitions, LLC (100%; Sole Member)
 Baldwin Wind Holdings, LLC (100%; Sole Member)
   Baldwin Wind, LLC (100%; Sole Member)
 Bayhawk Wind Portfolio, LLC (100%; Sole Member)
   Bayhawk Wind Holdings, LLC (100%; Sole Member)
     Bayhawk Wind, LLC (100%; Class A Member)
      Cedar Bluff Wind, LLC (100%; Sole Member)
      Golden Hills Wind, LLC (100%; Sole Member)
        Golden Hills Interconnection, LLC (67.6%; Managing
        Member)
```

```
Golden Plains Funding, LLC (100%; Sole Member)
Golden West Wind Holdings, LLC (100%; Sole Member)
 Golden West Power Partners, LLC (100%; Class A Member)
Javelina Wind Funding, LLC (100%; Sole Member)
 Javelina Wind Energy Holdings, LLC (100%; Class A Member)
   Javelina Wind Energy, LLC (100%; Sole Member)
     Javelina Interconnection, LLC (55%; Managing Member)
Mammoth Plains Wind Project Holdings, LLC (100%; Sole Member)
 Mammoth Plains Wind Project, LLC (100%; Class A Member)
Meadowlark Wind Holdings, LLC (100%; Sole Member)
 Meadowlark Wind, LLC (100%; Sole Member)
   FPL Energy Stateline Holdings, L.L.C. (100%; Sole Member)
NEP Renewables Holdings II, LLC (100%; Sole Member)
 NEP Renewables II, LLC (100% Class A; Managing Member)
   Ashtabula Wind II, LLC (100%; Sole Member)
   Ashtabula Wind III, LLC (100%; Sole Member)
   FPL Energy Vansycle L.L.C. (100%; Sole Member)
   Garden Wind, LLC (100%; Sole Member)
   Perrin Ranch Wind, LLC (100%; Sole Member)
   Rosmar Portfolio, LLC (100%; Sole Member)
     Rosmar Holdings, LLC (100% Class C; Member)
      Marshall Solar, LLC (100%; Sole Member)
      Roswell Solar, LLC (100%; Sole Member)
        Roswell Solar Holdings, LLC (100%; Sole Member)
   SSSS Holdings, LLC (100%; Sole Member)
     Silver State South Solar, LLC (49.99%; Managing Member)
      Silver State Solar Power South, LLC (100%; Sole Member)
   Tuscola Bay Wind, LLC (100%; Sole Member)
   White Oak Energy Holdings, LLC (100%; Sole Member)
     White Oak Energy LLC (100%; Sole Member)
NEP Renewables Holdings, LLC (100%; Sole Member)
 NEP Renewables, LLC (100% Class A; Managing Member)
   Breckinridge Wind Class A Holdings, LLC (100%; Sole Member)
     Breckinridge Wind Project, LLC (100%; Class A Member)
   Carousel Wind Holdings, LLC (100%; Sole Member)
     Carousel Wind Farm, LLC (100%; Class A Member)
   Monarch Wind Holdings, LLC (100%; Sole Member)
     Monarch Wind, LLC (100%; Class A Member)
      Javelina Wind Holdings II, LLC (100%; Sole Member)
        Javelina Wind Energy II, LLC (100%; Sole Member)
          Javelina Interconnection, LLC (45%; Member)
      Rush Springs Wind Energy, LLC (100%; Sole Member)
   Mountain View Solar Holdings, LLC (100%; Sole Member)
     Mountain View Solar, LLC (100%; Sole Member)
   Pacific Plains Wind Class A Holdings, LLC (100%; Sole
   Member)
     Pacific Plains Wind, LLC (100%; Class A Member)
      Cottonwood Wind Project Holdings, LLC (100%; Sole
      Member)
        Cottonwood Wind Project, LLC (100%; Sole Member)
```

```
Golden Hills North Wind, LLC (100%; Sole Member)
          Golden Hills Interconnection, LLC (32.4%; Member)
        NextEra Energy Bluff Point, LLC (100%; Sole Member)
     Palomino Wind Holdings, LLC (100%; Sole Member)
      Palomino Wind, LLC (100%; Class A Member)
        Kingman Wind Energy I, LLC (100%; Sole Member)
        Kingman Wind Energy II, LLC (100%; Sole Member)
        Prairie View Wind Holdings, LLC (100%; Sole Member)
          Ninnescah Wind Energy LLC (100%; Sole Member)
 NextEra Desert Sunlight Holdings, LLC (99.8%; Member)
   Desert Sunlight Investment Holdings, LLC (50%; Managing
   Member)
     Desert Sunlight Holdings, LLC (100%; Sole Member)
      Desert Sunlight 250, LLC (100%; Sole Member)
      Desert Sunlight 300, LLC (100%; Sole Member)
 Nokota Wind Holdings, LLC (100%; Sole Member)
   Nokota Wind, LLC (100%; Class A Member)
     Brady Wind II, LLC (100%; Sole Member)
      Brady Interconnection, LLC (50%; Member)
     Brady Wind, LLC (100%; Sole Member)
      Brady Interconnection, LLC (50%; Managing Member)
 Seiling Wind Investments, LLC (100%; Sole Member)
   Seiling Wind Holdings, LLC (100%; Sole Member)
     Seiling Wind Portfolio, LLC (100%; Class A Member)
      Seiling Wind II, LLC (100%; Sole Member)
        Seiling Wind Interconnection Services, LLC (33%;
        Member)
      Seiling Wind, LLC (100%; Sole Member)
        Seiling Wind Interconnection Services, LLC (67%;
        Managing Member)
NextEra Energy Partners Constructors, LLC (100%; Sole Member)
NextEra Energy Partners Solar Acquisitions, LLC (100%; Sole
Member)
 Adelanto CA II, LLC (100%; Sole Member)
   Adelanto Solar Funding, LLC (50.01%; Member)
     Adelanto Solar Holdings, LLC (100%; Sole Member)
      Adelanto Solar II, LLC (100%; Sole Member)
      Adelanto Solar, LLC (100%; Sole Member)
 McCoy CA II, LLC (100%; Sole Member)
   McCoy Solar Holdings, LLC (50.01%; Member)
     McCoy Solar Funding, LLC (100%; Sole Member)
      McCoy Solar, LLC (100%; Sole Member)
        NextEra Desert Center Blythe, LLC (50%; Member)
NextEra Energy Partners Ventures, LLC (100%; Sole Member)
 NEP DC Holdings, LLC (100%; Sole Member)
   Dos Caminos, LLC (50%; Member)
 NET Holdings Management, LLC (100%; Sole Member)
 NextEra Energy Partners Pipelines Holdings, LLC (100%; Sole
 Member)
   NextEra Energy Partners Pipelines, LLC (100% Class A;
   Managing Member)
     Meade Pipeline Investment Holdings, LLC (100%; Sole Member)
      Meade Pipeline Investment, LLC (100%; Sole Member)
        Meade Pipeline Co LLC (75%; Managing Member)
```

```
Redwood Meade Pipeline, LLC (100%; Sole Member)
               Redwood Midstream, LLC (90%; Managing Member)
                 Redwood Meade Midstream MPC, LLC (100%; Sole Member)
                  Meade Pipeline Co LLC (15%; Member)
                River Road Interests LLC (100%; Sole Member)
                  Meade Pipeline Co LLC (10%; Member)
             Redwood Midstream, LLC (10%; Member)
               Redwood Meade Midstream MPC, LLC (100%; Sole Member)
                 Meade Pipeline Co LLC (15%; Member)
               River Road Interests LLC (100%; Sole Member)
                Meade Pipeline Co LLC (10%; Member)
      South Texas Midstream Holdings, LLC (100%; Sole Member)
        South Texas Midstream, LLC (100% Class A; Managing Member)
          NET Midstream, LLC (100%; Sole Member)
           NET General Partners, LLC (100%; Sole Member)
             Eagle Ford Midstream, LP (0.1%; General Partner)
             LaSalle Pipeline, LP (0.1%; General Partner)
             Mission Natural Gas Company, LP (0.1%; General Partner)
             Mission Valley Pipeline Company, LP (0.1%; General
             Partner)
             Monument Pipeline, LP (0.1%; General Partner)
             NET Mexico Pipeline, LP (0.1%; General Partner)
               NET Mexico Pipeline Partners, LLC (90%; Member)
             Red Gate Pipeline, LP (0.1%; General Partner)
             South Shore Pipeline L.P. (0.1%; General Partner)
           NET Pipeline Holdings LLC (100%; Sole Member)
             Eagle Ford Midstream, LP (99.9%; Limited Partner)
             LaSalle Pipeline, LP (99.9%; Limited Partner)
             Mission Natural Gas Company, LP (99.9%; Limited
             Partner)
             Mission Valley Pipeline Company, LP (99.9%; Limited
             Partner)
             Monument Pipeline, LP (99.9%; Limited Partner)
             NET Mexico Pipeline, LP (99.9%; Limited Partner)
               NET Mexico Pipeline Partners, LLC (90%; Member)
             Red Gate Pipeline, LP (99.9%; Limited Partner)
             South Shore Pipeline L.P. (99.9%; Limited Partner)
     Palo Duro Wind Portfolio, LLC (100%; Sole Member)
      Palo Duro Wind Project Holdings, LLC (100%; Sole Member)
        Palo Duro Wind Energy, LLC (100%; Class A Member)
          Palo Duro Wind Interconnection Services, LLC (88%; Managing
          Member)
     Shafter Solar Portfolio, LLC (100%; Sole Member)
      Shafter Solar Holdings, LLC (100%; Sole Member)
        Shafter Solar, LLC (100%; Sole Member)
NextEra Energy Operating Partners, LP (Limited Partner)
 NextEra Energy US Partners Holdings, LLC (100%; Sole Member)
   Elk City Wind Holdings, LLC (100%; Sole Member)
   Genesis Purchaser Holdings, LLC (100%; Sole Member)
     Genesis Purchaser, LLC (100%; Sole Member)
      Genesis Solar Funding Holdings, LLC (100%; Sole Member)
        Genesis Solar Funding, LLC (100%; Sole Member)
          Genesis Solar Holdings, LLC (31.5131%; Class B Member)
```

```
Elk City Wind, LLC (100%; Sole Member)
        Genesis Solar, LLC (100%; Sole Member)
          NextEra Desert Center Blythe, LLC (50%; Member)
        Golden Plains Class A Holdings, LLC (100%; Sole Member)
          Golden Plains, LLC (100%; Class A Member)
           Baldwin Wind Energy, LLC (100%; Sole Member)
           Northern Colorado Wind Energy Center II, LLC (100%;
             Northern Colorado Interconnect, LLC (12.9%; Member)
           Northern Colorado Wind Energy Center, LLC (100%; Sole
           Member)
             Northern Colorado Interconnect, LLC (87.1%; Managing
             Member)
           Wilmot Energy Center, LLC (100%; Sole Member)
        Pine Brooke Class A Holdings, LLC (40%; Class C Member)
          Pine Brooke, LLC (100%; Class A Member)
           Blue Summit III Wind, LLC (100%; Sole Member)
             Blue Summit Interconnection, LLC (25%; Member)
           Harmony Florida Solar, LLC (100%; Sole Member)
           Ponderosa Wind, LLC (100%; Sole Member)
            Saint Solar, LLC (100%; Sole Member)
            Sanford Airport Solar, LLC (100%; Sole Member)
            Soldier Creek Wind, LLC (100%; Sole Member)
            Taylor Creek Solar, LLC (100%; Sole Member)
      Genesis Solar Holdings, LLC (100%; Class A Member)
        Elk City Wind, LLC (100%; Sole Member)
        Genesis Solar, LLC (100%; Sole Member)
          NextEra Desert Center Blythe, LLC (50%; Member)
        Golden Plains Class A Holdings, LLC (100%; Sole Member)
          Golden Plains, LLC (100%; Class A Member)
           Baldwin Wind Energy, LLC (100%; Sole Member)
           Northern Colorado Wind Energy Center II, LLC (100%;
           Sole Member)
             Northern Colorado Interconnect, LLC (12.9%; Member)
           Northern Colorado Wind Energy Center, LLC (100%; Sole
           Member)
             Northern Colorado Interconnect, LLC (87.1%; Managing
             Member)
           Wilmot Energy Center, LLC (100%; Sole Member)
        Pine Brooke Class A Holdings, LLC (40%; Class C Member)
          Pine Brooke, LLC (100%; Class A Member)
           Blue Summit III Wind, LLC (100%; Sole Member)
             Blue Summit Interconnection, LLC (25%; Member)
           Harmony Florida Solar, LLC (100%; Sole Member)
           Ponderosa Wind, LLC (100%; Sole Member)
            Saint Solar, LLC (100%; Sole Member)
            Sanford Airport Solar, LLC (100%; Sole Member)
            Soldier Creek Wind, LLC (100%; Sole Member)
            Taylor Creek Solar, LLC (100%; Sole Member)
Mountain Prairie Wind Holdings, LLC (100%; Sole Member)
 Mountain Prairie Wind, LLC (100%; Sole Member)
   Northern Colorado Wind Energy, LLC (100%; Sole Member)
```

```
NextEra Energy Partners Acquisitions, LLC (100%; Sole Member)
 Baldwin Wind Holdings, LLC (100%; Sole Member)
   Baldwin Wind, LLC (100%; Sole Member)
 Bayhawk Wind Portfolio, LLC (100%; Sole Member)
   Bayhawk Wind Holdings, LLC (100%; Sole Member)
     Bayhawk Wind, LLC (100%; Class A Member)
      Cedar Bluff Wind, LLC (100%; Sole Member)
      Golden Hills Wind, LLC (100%; Sole Member)
        Golden Hills Interconnection, LLC (67.6%; Managing
 Golden Plains Funding, LLC (100%; Sole Member)
 Golden West Wind Holdings, LLC (100%; Sole Member)
   Golden West Power Partners, LLC (100%; Class A Member)
 Javelina Wind Funding, LLC (100%; Sole Member)
   Javelina Wind Energy Holdings, LLC (100%; Class A Member)
     Javelina Wind Energy, LLC (100%; Sole Member)
      Javelina Interconnection, LLC (55%; Managing Member)
 Mammoth Plains Wind Project Holdings, LLC (100%; Sole Member)
   Mammoth Plains Wind Project, LLC (100%; Class A Member)
 Meadowlark Wind Holdings, LLC (100%; Sole Member)
   Meadowlark Wind, LLC (100%; Sole Member)
     FPL Energy Stateline Holdings, L.L.C. (100%; Sole Member)
 NEP Renewables Holdings II, LLC (100%; Sole Member)
   NEP Renewables II, LLC (100% Class A; Managing Member)
     Ashtabula Wind II, LLC (100%; Sole Member)
     Ashtabula Wind III, LLC (100%; Sole Member)
     FPL Energy Vansycle L.L.C. (100%; Sole Member)
     Garden Wind, LLC (100%; Sole Member)
     Perrin Ranch Wind, LLC (100%; Sole Member)
     Rosmar Portfolio, LLC (100%; Sole Member)
      Rosmar Holdings, LLC (100% Class C; Member)
        Marshall Solar, LLC (100%; Sole Member)
        Roswell Solar, LLC (100%; Sole Member)
          Roswell Solar Holdings, LLC (100%; Sole Member)
     SSSS Holdings, LLC (100%; Sole Member)
      Silver State South Solar, LLC (49.99%; Managing Member)
        Silver State Solar Power South, LLC (100%; Sole Member)
     Tuscola Bay Wind, LLC (100%; Sole Member)
     White Oak Energy Holdings, LLC (100%; Sole Member)
      White Oak Energy LLC (100%; Sole Member)
 NEP Renewables Holdings, LLC (100%; Sole Member)
   NEP Renewables, LLC (100% Class A; Managing Member)
     Breckinridge Wind Class A Holdings, LLC (100%; Sole Member)
      Breckinridge Wind Project, LLC (100%; Class A Member)
     Carousel Wind Holdings, LLC (100%; Sole Member)
      Carousel Wind Farm, LLC (100%; Class A Member)
     Monarch Wind Holdings, LLC (100%; Sole Member)
      Monarch Wind, LLC (100%; Class A Member)
        Javelina Wind Holdings II, LLC (100%; Sole Member)
          Javelina Wind Energy II, LLC (100%; Sole Member)
```

```
Javelina Interconnection, LLC (45%; Member)
        Rush Springs Wind Energy, LLC (100%; Sole Member)
     Mountain View Solar Holdings, LLC (100%; Sole Member)
      Mountain View Solar, LLC (100%; Sole Member)
     Pacific Plains Wind Class A Holdings, LLC (100%; Sole
     Member)
      Pacific Plains Wind, LLC (100%; Class A Member)
        Cottonwood Wind Project Holdings, LLC (100%; Sole Member)
          Cottonwood Wind Project, LLC (100%; Sole Member)
        Golden Hills North Wind, LLC (100%; Sole Member)
          Golden Hills Interconnection, LLC (32.4%; Member)
        NextEra Energy Bluff Point, LLC (100%; Sole Member)
     Palomino Wind Holdings, LLC (100%; Sole Member)
      Palomino Wind, LLC (100%; Class A Member)
        Kingman Wind Energy I, LLC (100%; Sole Member)
        Kingman Wind Energy II, LLC (100%; Sole Member)
        Prairie View Wind Holdings, LLC (100%; Sole Member)
          Ninnescah Wind Energy LLC (100%; Sole Member)
 NextEra Desert Sunlight Holdings, LLC (99.8%; Member)
   Desert Sunlight Investment Holdings, LLC (50%; Managing
   Member)
     Desert Sunlight Holdings, LLC (100%; Sole Member)
      Desert Sunlight 250, LLC (100%; Sole Member)
      Desert Sunlight 300, LLC (100%; Sole Member)
 Nokota Wind Holdings, LLC (100%; Sole Member)
   Nokota Wind, LLC (100%; Class A Member)
     Brady Wind II, LLC (100%; Sole Member)
      Brady Interconnection, LLC (50%; Member)
     Brady Wind, LLC (100%; Sole Member)
      Brady Interconnection, LLC (50%; Managing Member)
 Seiling Wind Investments, LLC (100%; Sole Member)
   Seiling Wind Holdings, LLC (100%; Sole Member)
     Seiling Wind Portfolio, LLC (100%; Class A Member)
      Seiling Wind II, LLC (100%; Sole Member)
        Seiling Wind Interconnection Services, LLC (33%; Member)
      Seiling Wind, LLC (100%; Sole Member)
        Seiling Wind Interconnection Services, LLC (67%; Managing
        Member)
NextEra Energy Partners Constructors, LLC (100%; Sole Member)
NextEra Energy Partners Solar Acquisitions, LLC (100%; Sole
 Adelanto CA II, LLC (100%; Sole Member)
   Adelanto Solar Funding, LLC (50.01%; Member)
     Adelanto Solar Holdings, LLC (100%; Sole Member)
      Adelanto Solar II, LLC (100%; Sole Member)
      Adelanto Solar, LLC (100%; Sole Member)
 McCoy CA II, LLC (100%; Sole Member)
   McCoy Solar Holdings, LLC (50.01%; Member)
     McCoy Solar Funding, LLC (100%; Sole Member)
      McCoy Solar, LLC (100%; Sole Member)
        NextEra Desert Center Blythe, LLC (50%; Member)
NextEra Energy Partners Ventures, LLC (100%; Sole Member)
 NEP DC Holdings, LLC (100%; Sole Member)
```

```
Dos Caminos, LLC (50%; Member)
     NET Holdings Management, LLC (100%; Sole Member)
     NextEra Energy Partners Pipelines Holdings, LLC (100%; Sole
     Member)
      NextEra Energy Partners Pipelines, LLC (100% Class A; Managing
        Meade Pipeline Investment Holdings, LLC (100%; Sole Member)
          Meade Pipeline Investment, LLC (100%; Sole Member)
           Meade Pipeline Co LLC (75%; Managing Member)
           Redwood Meade Pipeline, LLC (100%; Sole Member)
             Redwood Midstream, LLC (90%; Managing Member)
               Redwood Meade Midstream MPC, LLC (100%; Sole Member)
                Meade Pipeline Co LLC (15%; Member)
               River Road Interests LLC (100%; Sole Member)
                Meade Pipeline Co LLC (10%; Member)
           Redwood Midstream, LLC (10%; Member)
             Redwood Meade Midstream MPC, LLC (100%; Sole Member)
               Meade Pipeline Co LLC (15%; Member)
             River Road Interests LLC (100%; Sole Member)
               Meade Pipeline Co LLC (10%; Member)
     South Texas Midstream Holdings, LLC (100%; Sole Member)
      South Texas Midstream, LLC (100% Class A; Managing Member)
        NET Midstream, LLC (100%; Sole Member)
          NET General Partners, LLC (100%; Sole Member)
            Eagle Ford Midstream, LP (0.1%; General Partner)
            LaSalle Pipeline, LP (0.1%; General Partner)
           Mission Natural Gas Company, LP (0.1%; General Partner)
           Mission Valley Pipeline Company, LP (0.1%; General
            Partner)
           Monument Pipeline, LP (0.1%; General Partner)
           NET Mexico Pipeline, LP (0.1%; General Partner)
             NET Mexico Pipeline Partners, LLC (90%; Member)
            Red Gate Pipeline, LP (0.1%; General Partner)
            South Shore Pipeline L.P. (0.1%; General Partner)
          NET Pipeline Holdings LLC (100%; Sole Member)
            Eagle Ford Midstream, LP (99.9%; Limited Partner)
            LaSalle Pipeline, LP (99.9%; Limited Partner)
           Mission Natural Gas Company, LP (99.9%; Limited Partner)
           Mission Valley Pipeline Company, LP (99.9%; Limited
            Partner)
           Monument Pipeline, LP (99.9%; Limited Partner)
           NET Mexico Pipeline, LP (99.9%; Limited Partner)
             NET Mexico Pipeline Partners, LLC (90%; Member)
           Red Gate Pipeline, LP (99.9%; Limited Partner)
            South Shore Pipeline L.P. (99.9%; Limited Partner)
   Palo Duro Wind Portfolio, LLC (100%; Sole Member)
     Palo Duro Wind Project Holdings, LLC (100%; Sole Member)
      Palo Duro Wind Energy, LLC (100%; Class A Member)
        Palo Duro Wind Interconnection Services, LLC (88%; Managing
   Shafter Solar Portfolio, LLC (100%; Sole Member)
     Shafter Solar Holdings, LLC (100%; Sole Member)
      Shafter Solar, LLC (100%; Sole Member)
NextEra Energy Operating Partners, LP (Limited Partner)
 NextEra Energy US Partners Holdings, LLC (100%; Sole Member)
```

```
Elk City Wind Holdings, LLC (100%; Sole Member)
Genesis Purchaser Holdings, LLC (100%; Sole Member)
 Genesis Purchaser, LLC (100%; Sole Member)
   Genesis Solar Funding Holdings, LLC (100%; Sole Member)
     Genesis Solar Funding, LLC (100%; Sole Member)
      Genesis Solar Holdings, LLC (31.5131%; Class B Member)
        Elk City Wind, LLC (100%; Sole Member)
        Genesis Solar, LLC (100%; Sole Member)
          NextEra Desert Center Blythe, LLC (50%; Member)
        Golden Plains Class A Holdings, LLC (100%; Sole Member)
          Golden Plains, LLC (100%; Class A Member)
           Baldwin Wind Energy, LLC (100%; Sole Member)
           Northern Colorado Wind Energy Center II, LLC (100%;
           Sole Member)
             Northern Colorado Interconnect, LLC (12.9%; Member)
           Northern Colorado Wind Energy Center, LLC (100%; Sole
             Northern Colorado Interconnect, LLC (87.1%; Managing
             Member)
           Wilmot Energy Center, LLC (100%; Sole Member)
        Pine Brooke Class A Holdings, LLC (40%; Class C Member)
          Pine Brooke, LLC (100%; Class A Member)
           Blue Summit III Wind, LLC (100%; Sole Member)
             Blue Summit Interconnection, LLC (25%; Member)
           Harmony Florida Solar, LLC (100%; Sole Member)
           Ponderosa Wind, LLC (100%; Sole Member)
            Saint Solar, LLC (100%; Sole Member)
            Sanford Airport Solar, LLC (100%; Sole Member)
            Soldier Creek Wind, LLC (100%; Sole Member)
            Taylor Creek Solar, LLC (100%; Sole Member)
      Genesis Solar Holdings, LLC (100%; Class A Member)
        Elk City Wind, LLC (100%; Sole Member)
        Genesis Solar, LLC (100%; Sole Member)
          NextEra Desert Center Blythe, LLC (50%; Member)
        Golden Plains Class A Holdings, LLC (100%; Sole Member)
          Golden Plains, LLC (100%; Class A Member)
            Baldwin Wind Energy, LLC (100%; Sole Member)
           Northern Colorado Wind Energy Center II, LLC (100%;
            Sole Member)
             Northern Colorado Interconnect, LLC (12.9%; Member)
           Northern Colorado Wind Energy Center, LLC (100%; Sole
           Member)
             Northern Colorado Interconnect, LLC (87.1%; Managing
             Member)
           Wilmot Energy Center, LLC (100%; Sole Member)
        Pine Brooke Class A Holdings, LLC (40%; Class C Member)
          Pine Brooke, LLC (100%; Class A Member)
           Blue Summit III Wind, LLC (100%; Sole Member)
             Blue Summit Interconnection, LLC (25%; Member)
           Harmony Florida Solar, LLC (100%; Sole Member)
           Ponderosa Wind, LLC (100%; Sole Member)
```

```
Saint Solar, LLC (100%; Sole Member)
            Sanford Airport Solar, LLC (100%; Sole Member)
            Soldier Creek Wind, LLC (100%; Sole Member)
            Taylor Creek Solar, LLC (100%; Sole Member)
Mountain Prairie Wind Holdings, LLC (100%; Sole Member)
 Mountain Prairie Wind, LLC (100%; Sole Member)
   Northern Colorado Wind Energy, LLC (100%; Sole Member)
NextEra Energy Partners Acquisitions, LLC (100%; Sole Member)
 Baldwin Wind Holdings, LLC (100%; Sole Member)
   Baldwin Wind, LLC (100%; Sole Member)
 Bayhawk Wind Portfolio, LLC (100%; Sole Member)
   Bayhawk Wind Holdings, LLC (100%; Sole Member)
     Bayhawk Wind, LLC (100%; Class A Member)
      Cedar Bluff Wind, LLC (100%; Sole Member)
      Golden Hills Wind, LLC (100%; Sole Member)
        Golden Hills Interconnection, LLC (67.6%; Managing
 Golden Plains Funding, LLC (100%; Sole Member)
 Golden West Wind Holdings, LLC (100%; Sole Member)
   Golden West Power Partners, LLC (100%; Class A Member)
 Javelina Wind Funding, LLC (100%; Sole Member)
   Javelina Wind Energy Holdings, LLC (100%; Class A Member)
     Javelina Wind Energy, LLC (100%; Sole Member)
      Javelina Interconnection, LLC (55%; Managing Member)
 Mammoth Plains Wind Project Holdings, LLC (100%; Sole Member)
   Mammoth Plains Wind Project, LLC (100%; Class A Member)
 Meadowlark Wind Holdings, LLC (100%; Sole Member)
   Meadowlark Wind, LLC (100%; Sole Member)
     FPL Energy Stateline Holdings, L.L.C. (100%; Sole Member)
 NEP Renewables Holdings II, LLC (100%; Sole Member)
   NEP Renewables II, LLC (100% Class A; Managing Member)
     Ashtabula Wind II, LLC (100%; Sole Member)
     Ashtabula Wind III, LLC (100%; Sole Member)
     FPL Energy Vansycle L.L.C. (100%; Sole Member)
     Garden Wind, LLC (100%; Sole Member)
     Perrin Ranch Wind, LLC (100%; Sole Member)
     Rosmar Portfolio, LLC (100%; Sole Member)
      Rosmar Holdings, LLC (100% Class C; Member)
        Marshall Solar, LLC (100%; Sole Member)
        Roswell Solar, LLC (100%; Sole Member)
          Roswell Solar Holdings, LLC (100%; Sole Member)
     SSSS Holdings, LLC (100%; Sole Member)
      Silver State South Solar, LLC (49.99%; Managing Member)
        Silver State Solar Power South, LLC (100%; Sole Member)
     Tuscola Bay Wind, LLC (100%; Sole Member)
     White Oak Energy Holdings, LLC (100%; Sole Member)
      White Oak Energy LLC (100%; Sole Member)
 NEP Renewables Holdings, LLC (100%; Sole Member)
   NEP Renewables, LLC (100% Class A; Managing Member)
     Breckinridge Wind Class A Holdings, LLC (100%; Sole Member)
```

```
Breckinridge Wind Project, LLC (100%; Class A Member)
     Carousel Wind Holdings, LLC (100%; Sole Member)
      Carousel Wind Farm, LLC (100%; Class A Member)
     Monarch Wind Holdings, LLC (100%; Sole Member)
      Monarch Wind, LLC (100%; Class A Member)
        Javelina Wind Holdings II, LLC (100%; Sole Member)
          Javelina Wind Energy II, LLC (100%; Sole Member)
            Javelina Interconnection, LLC (45%; Member)
        Rush Springs Wind Energy, LLC (100%; Sole Member)
     Mountain View Solar Holdings, LLC (100%; Sole Member)
      Mountain View Solar, LLC (100%; Sole Member)
     Pacific Plains Wind Class A Holdings, LLC (100%; Sole
     Member)
      Pacific Plains Wind, LLC (100%; Class A Member)
        Cottonwood Wind Project Holdings, LLC (100%; Sole Member)
          Cottonwood Wind Project, LLC (100%; Sole Member)
        Golden Hills North Wind, LLC (100%; Sole Member)
          Golden Hills Interconnection, LLC (32.4%; Member)
        NextEra Energy Bluff Point, LLC (100%; Sole Member)
     Palomino Wind Holdings, LLC (100%; Sole Member)
      Palomino Wind, LLC (100%; Class A Member)
        Kingman Wind Energy I, LLC (100%; Sole Member)
        Kingman Wind Energy II, LLC (100%; Sole Member)
        Prairie View Wind Holdings, LLC (100%; Sole Member)
          Ninnescah Wind Energy LLC (100%; Sole Member)
 NextEra Desert Sunlight Holdings, LLC (99.8%; Member)
   Desert Sunlight Investment Holdings, LLC (50%; Managing
   Member)
     Desert Sunlight Holdings, LLC (100%; Sole Member)
      Desert Sunlight 250, LLC (100%; Sole Member)
      Desert Sunlight 300, LLC (100%; Sole Member)
 Nokota Wind Holdings, LLC (100%; Sole Member)
   Nokota Wind, LLC (100%; Class A Member)
     Brady Wind II, LLC (100%; Sole Member)
      Brady Interconnection, LLC (50%; Member)
     Brady Wind, LLC (100%; Sole Member)
      Brady Interconnection, LLC (50%; Managing Member)
 Seiling Wind Investments, LLC (100%; Sole Member)
   Seiling Wind Holdings, LLC (100%; Sole Member)
     Seiling Wind Portfolio, LLC (100%; Class A Member)
      Seiling Wind II, LLC (100%; Sole Member)
        Seiling Wind Interconnection Services, LLC (33%; Member)
      Seiling Wind, LLC (100%; Sole Member)
        Seiling Wind Interconnection Services, LLC (67%; Managing
        Member)
NextEra Energy Partners Constructors, LLC (100%; Sole Member)
NextEra Energy Partners Solar Acquisitions, LLC (100%; Sole
Member)
 Adelanto CA II, LLC (100%; Sole Member)
   Adelanto Solar Funding, LLC (50.01%; Member)
     Adelanto Solar Holdings, LLC (100%; Sole Member)
      Adelanto Solar II, LLC (100%; Sole Member)
      Adelanto Solar, LLC (100%; Sole Member)
```

```
McCoy CA II, LLC (100%; Sole Member)
   McCoy Solar Holdings, LLC (50.01%; Member)
     McCoy Solar Funding, LLC (100%; Sole Member)
      McCoy Solar, LLC (100%; Sole Member)
        NextEra Desert Center Blythe, LLC (50%; Member)
NextEra Energy Partners Ventures, LLC (100%; Sole Member)
 NEP DC Holdings, LLC (100%; Sole Member)
   Dos Caminos, LLC (50%; Member)
 NET Holdings Management, LLC (100%; Sole Member)
 NextEra Energy Partners Pipelines Holdings, LLC (100%; Sole
 Member)
   NextEra Energy Partners Pipelines, LLC (100% Class A; Managing
     Meade Pipeline Investment Holdings, LLC (100%; Sole Member)
      Meade Pipeline Investment, LLC (100%; Sole Member)
        Meade Pipeline Co LLC (75%; Managing Member)
        Redwood Meade Pipeline, LLC (100%; Sole Member)
          Redwood Midstream, LLC (90%; Managing Member)
           Redwood Meade Midstream MPC, LLC (100%; Sole Member)
             Meade Pipeline Co LLC (15%; Member)
           River Road Interests LLC (100%; Sole Member)
             Meade Pipeline Co LLC (10%; Member)
        Redwood Midstream, LLC (10%; Member)
          Redwood Meade Midstream MPC, LLC (100%; Sole Member)
           Meade Pipeline Co LLC (15%; Member)
          River Road Interests LLC (100%; Sole Member)
           Meade Pipeline Co LLC (10%; Member)
 South Texas Midstream Holdings, LLC (100%; Sole Member)
   South Texas Midstream, LLC (100% Class A; Managing Member)
     NET Midstream, LLC (100%; Sole Member)
      NET General Partners, LLC (100%; Sole Member)
        Eagle Ford Midstream, LP (0.1%; General Partner)
        LaSalle Pipeline, LP (0.1%; General Partner)
        Mission Natural Gas Company, LP (0.1%; General Partner)
        Mission Valley Pipeline Company, LP (0.1%; General
        Partner)
        Monument Pipeline, LP (0.1%; General Partner)
        NET Mexico Pipeline, LP (0.1%; General Partner)
          NET Mexico Pipeline Partners, LLC (90%; Member)
        Red Gate Pipeline, LP (0.1%; General Partner)
        South Shore Pipeline L.P. (0.1%; General Partner)
      NET Pipeline Holdings LLC (100%; Sole Member)
        Eagle Ford Midstream, LP (99.9%; Limited Partner)
        LaSalle Pipeline, LP (99.9%; Limited Partner)
        Mission Natural Gas Company, LP (99.9%; Limited Partner)
        Mission Valley Pipeline Company, LP (99.9%; Limited
        Partner)
        Monument Pipeline, LP (99.9%; Limited Partner)
        NET Mexico Pipeline, LP (99.9%; Limited Partner)
          NET Mexico Pipeline Partners, LLC (90%; Member)
        Red Gate Pipeline, LP (99.9%; Limited Partner)
        South Shore Pipeline L.P. (99.9%; Limited Partner)
Palo Duro Wind Portfolio, LLC (100%; Sole Member)
 Palo Duro Wind Project Holdings, LLC (100%; Sole Member)
   Palo Duro Wind Energy, LLC (100%; Class A Member)
```

```
Palo Duro Wind Interconnection Services, LLC (88%; Managing
            Member)
       Shafter Solar Portfolio, LLC (100%; Sole Member)
        Shafter Solar Holdings, LLC (100%; Sole Member)
          Shafter Solar, LLC (100%; Sole Member)
NextEra Energy Management Partners GP, LLC (100%; Sole Member)
 NextEra Energy Management Partners, LP (100%; General Partner)
   NextEra Energy Partners GP, Inc. (100%; Shareholder)
     NextEra Energy Partners, LP (100%; General Partner)
      NextEra Energy Operating Partners GP, LLC (100%; Sole Member)
        NextEra Energy Operating Partners, LP (100%; General Partner)
          NextEra Energy US Partners Holdings, LLC (100%; Sole Member)
            Elk City Wind Holdings, LLC (100%; Sole Member)
            Genesis Purchaser Holdings, LLC (100%; Sole Member)
             Genesis Purchaser, LLC (100%; Sole Member)
               Genesis Solar Funding Holdings, LLC (100%; Sole Member)
                 Genesis Solar Funding, LLC (100%; Sole Member)
                  Genesis Solar Holdings, LLC (31.5131%; Class B Member)
                    Elk City Wind, LLC (100%; Sole Member)
                    Genesis Solar, LLC (100%; Sole Member)
                      NextEra Desert Center Blythe, LLC (50%; Member)
                    Golden Plains Class A Holdings, LLC (100%; Sole
                    Member)
                      Golden Plains, LLC (100%; Class A Member)
                       Baldwin Wind Energy, LLC (100%; Sole Member)
                       Northern Colorado Wind Energy Center II, LLC
                        (100%; Sole Member)
                         Northern Colorado Interconnect, LLC (12.9%;
                       Northern Colorado Wind Energy Center, LLC (100%;
                       Sole Member)
                         Northern Colorado Interconnect, LLC (87.1%;
                         Managing Member)
                       Wilmot Energy Center, LLC (100%; Sole Member)
                    Pine Brooke Class A Holdings, LLC (40%; Class C
                    Member)
                      Pine Brooke, LLC (100%; Class A Member)
                       Blue Summit III Wind, LLC (100%; Sole Member)
                         Blue Summit Interconnection, LLC (25%; Member)
                       Harmony Florida Solar, LLC (100%; Sole Member)
                       Ponderosa Wind, LLC (100%; Sole Member)
                       Saint Solar, LLC (100%; Sole Member)
                       Sanford Airport Solar, LLC (100%; Sole Member)
                       Soldier Creek Wind, LLC (100%; Sole Member)
                       Taylor Creek Solar, LLC (100%; Sole Member)
                  Genesis Solar Holdings, LLC (100%; Class A Member)
                    Elk City Wind, LLC (100%; Sole Member)
                    Genesis Solar, LLC (100%; Sole Member)
                      NextEra Desert Center Blythe, LLC (50%; Member)
                    Golden Plains Class A Holdings, LLC (100%; Sole
                    Member)
                      Golden Plains, LLC (100%; Class A Member)
                       Baldwin Wind Energy, LLC (100%; Sole Member)
```

```
Northern Colorado Wind Energy Center II, LLC
            (100%; Sole Member)
             Northern Colorado Interconnect, LLC (12.9%;
           Northern Colorado Wind Energy Center, LLC (100%;
           Sole Member)
             Northern Colorado Interconnect, LLC (87.1%;
             Managing Member)
           Wilmot Energy Center, LLC (100%; Sole Member)
        Pine Brooke Class A Holdings, LLC (40%; Class C
        Member)
          Pine Brooke, LLC (100%; Class A Member)
           Blue Summit III Wind, LLC (100%; Sole Member)
             Blue Summit Interconnection, LLC (25%; Member)
           Harmony Florida Solar, LLC (100%; Sole Member)
           Ponderosa Wind, LLC (100%; Sole Member)
           Saint Solar, LLC (100%; Sole Member)
           Sanford Airport Solar, LLC (100%; Sole Member)
           Soldier Creek Wind, LLC (100%; Sole Member)
           Taylor Creek Solar, LLC (100%; Sole Member)
Mountain Prairie Wind Holdings, LLC (100%; Sole Member)
 Mountain Prairie Wind, LLC (100%; Sole Member)
   Northern Colorado Wind Energy, LLC (100%; Sole Member)
NextEra Energy Partners Acquisitions, LLC (100%; Sole
Member)
 Baldwin Wind Holdings, LLC (100%; Sole Member)
   Baldwin Wind, LLC (100%; Sole Member)
 Bayhawk Wind Portfolio, LLC (100%; Sole Member)
   Bayhawk Wind Holdings, LLC (100%; Sole Member)
     Bayhawk Wind, LLC (100%; Class A Member)
      Cedar Bluff Wind, LLC (100%; Sole Member)
      Golden Hills Wind, LLC (100%; Sole Member)
        Golden Hills Interconnection, LLC (67.6%; Managing
        Member)
 Golden Plains Funding, LLC (100%; Sole Member)
 Golden West Wind Holdings, LLC (100%; Sole Member)
   Golden West Power Partners, LLC (100%; Class A Member)
 Javelina Wind Funding, LLC (100%; Sole Member)
   Javelina Wind Energy Holdings, LLC (100%; Class A Member)
     Javelina Wind Energy, LLC (100%; Sole Member)
      Javelina Interconnection, LLC (55%; Managing Member)
 Mammoth Plains Wind Project Holdings, LLC (100%; Sole
   Mammoth Plains Wind Project, LLC (100%; Class A Member)
 Meadowlark Wind Holdings, LLC (100%; Sole Member)
   Meadowlark Wind, LLC (100%; Sole Member)
     FPL Energy Stateline Holdings, L.L.C. (100%; Sole
     Member)
 NEP Renewables Holdings II, LLC (100%; Sole Member)
   NEP Renewables II, LLC (100% Class A; Managing Member)
     Ashtabula Wind II, LLC (100%; Sole Member)
     Ashtabula Wind III, LLC (100%; Sole Member)
     FPL Energy Vansycle L.L.C. (100%; Sole Member)
```

```
Garden Wind, LLC (100%; Sole Member)
   Perrin Ranch Wind, LLC (100%; Sole Member)
   Rosmar Portfolio, LLC (100%; Sole Member)
    Rosmar Holdings, LLC (100% Class C; Member)
      Marshall Solar, LLC (100%; Sole Member)
      Roswell Solar, LLC (100%; Sole Member)
        Roswell Solar Holdings, LLC (100%; Sole Member)
   SSSS Holdings, LLC (100%; Sole Member)
     Silver State South Solar, LLC (49.99%; Managing
    Member)
      Silver State Solar Power South, LLC (100%; Sole
      Member)
   Tuscola Bay Wind, LLC (100%; Sole Member)
   White Oak Energy Holdings, LLC (100%; Sole Member)
    White Oak Energy LLC (100%; Sole Member)
NEP Renewables Holdings, LLC (100%; Sole Member)
 NEP Renewables, LLC (100% Class A; Managing Member)
   Breckinridge Wind Class A Holdings, LLC (100%; Sole
    Breckinridge Wind Project, LLC (100%; Class A Member)
   Carousel Wind Holdings, LLC (100%; Sole Member)
     Carousel Wind Farm, LLC (100%; Class A Member)
   Monarch Wind Holdings, LLC (100%; Sole Member)
    Monarch Wind, LLC (100%; Class A Member)
      Javelina Wind Holdings II, LLC (100%; Sole Member)
        Javelina Wind Energy II, LLC (100%; Sole Member)
          Javelina Interconnection, LLC (45%; Member)
      Rush Springs Wind Energy, LLC (100%; Sole Member)
   Mountain View Solar Holdings, LLC (100%; Sole Member)
    Mountain View Solar, LLC (100%; Sole Member)
   Pacific Plains Wind Class A Holdings, LLC (100%; Sole
   Member)
    Pacific Plains Wind, LLC (100%; Class A
    Member)
      Cottonwood Wind Project Holdings, LLC (100%; Sole
        Cottonwood Wind Project, LLC (100%; Sole Member)
      Golden Hills North Wind, LLC (100%; Sole Member)
        Golden Hills Interconnection, LLC (32.4%; Member)
      NextEra Energy Bluff Point, LLC (100%; Sole Member)
   Palomino Wind Holdings, LLC (100%; Sole Member)
     Palomino Wind, LLC (100%; Class A Member)
      Kingman Wind Energy I, LLC (100%; Sole Member)
      Kingman Wind Energy II, LLC (100%; Sole Member)
      Prairie View Wind Holdings, LLC (100%; Sole Member)
        Ninnescah Wind Energy LLC (100%; Sole Member)
NextEra Desert Sunlight Holdings, LLC (99.8%; Member)
 Desert Sunlight Investment Holdings, LLC (50%; Managing
 Member)
   Desert Sunlight Holdings, LLC (100%; Sole Member)
    Desert Sunlight 250, LLC (100%; Sole Member)
    Desert Sunlight 300, LLC (100%; Sole Member)
```

```
Nokota Wind Holdings, LLC (100%; Sole Member)
   Nokota Wind, LLC (100%; Class A Member)
     Brady Wind II, LLC (100%; Sole Member)
      Brady Interconnection, LLC (50%; Member)
     Brady Wind, LLC (100%; Sole Member)
       Brady Interconnection, LLC (50%; Managing Member)
 Seiling Wind Investments, LLC (100%; Sole Member)
   Seiling Wind Holdings, LLC (100%; Sole Member)
     Seiling Wind Portfolio, LLC (100%; Class A Member)
       Seiling Wind II, LLC (100%; Sole Member)
        Seiling Wind Interconnection Services, LLC (33%;
        Member)
       Seiling Wind, LLC (100%; Sole Member)
        Seiling Wind Interconnection Services, LLC (67%;
        Managing Member)
NextEra Energy Partners Constructors, LLC (100%; Sole
Member)
NextEra Energy Partners Solar Acquisitions, LLC (100%; Sole
Member)
 Adelanto CA II, LLC (100%; Sole Member)
   Adelanto Solar Funding, LLC (50.01%; Member)
     Adelanto Solar Holdings, LLC (100%; Sole Member)
       Adelanto Solar II, LLC (100%; Sole Member)
      Adelanto Solar, LLC (100%; Sole Member)
 McCoy CA II, LLC (100%; Sole Member)
   McCoy Solar Holdings, LLC (50.01%; Member)
     McCoy Solar Funding, LLC (100%; Sole Member)
      McCoy Solar, LLC (100%; Sole Member)
        NextEra Desert Center Blythe, LLC (50%; Member)
NextEra Energy Partners Ventures, LLC (100%; Sole Member)
 NEP DC Holdings, LLC (100%; Sole Member)
   Dos Caminos, LLC (50%; Member)
 NET Holdings Management, LLC (100%; Sole Member)
 NextEra Energy Partners Pipelines Holdings, LLC (100%; Sole
 Member)
   NextEra Energy Partners Pipelines, LLC (100% Class A;
   Managing Member)
    Meade Pipeline Investment Holdings, LLC (100%; Sole
     Member)
      Meade Pipeline Investment, LLC (100%; Sole Member)
        Meade Pipeline Co LLC (75%; Managing Member)
        Redwood Meade Pipeline, LLC (100%; Sole Member)
          Redwood Midstream, LLC (90%; Managing Member)
           Redwood Meade Midstream MPC, LLC (100%; Sole
             Meade Pipeline Co LLC (15%; Member)
           River Road Interests LLC (100%; Sole Member)
             Meade Pipeline Co LLC (10%; Member)
        Redwood Midstream, LLC (10%; Member)
          Redwood Meade Midstream MPC, LLC (100%; Sole
          Member)
           Meade Pipeline Co LLC (15%; Member)
          River Road Interests LLC (100%; Sole Member)
           Meade Pipeline Co LLC (10%; Member)
```

```
South Texas Midstream Holdings, LLC (100%; Sole Member)
        South Texas Midstream, LLC (100% Class A; Managing
          NET Midstream, LLC (100%; Sole Member)
           NET General Partners, LLC (100%; Sole Member)
             Eagle Ford Midstream, LP (0.1%; General Partner)
             LaSalle Pipeline, LP (0.1%; General Partner)
             Mission Natural Gas Company, LP (0.1%; General
             Partner)
             Mission Valley Pipeline Company, LP (0.1%; General
             Partner)
             Monument Pipeline, LP (0.1%; General Partner)
             NET Mexico Pipeline, LP (0.1%; General Partner)
               NET Mexico Pipeline Partners, LLC (90%; Member)
             Red Gate Pipeline, LP (0.1%; General Partner)
             South Shore Pipeline L.P. (0.1%; General Partner)
           NET Pipeline Holdings LLC (100%; Sole Member)
             Eagle Ford Midstream, LP (99.9%; Limited Partner)
             LaSalle Pipeline, LP (99.9%; Limited Partner)
             Mission Natural Gas Company, LP (99.9%; Limited
             Partner)
             Mission Valley Pipeline Company, LP (99.9%; Limited
             Partner)
             Monument Pipeline, LP (99.9%; Limited Partner)
             NET Mexico Pipeline, LP (99.9%; Limited Partner)
               NET Mexico Pipeline Partners, LLC (90%; Member)
             Red Gate Pipeline, LP (99.9%; Limited Partner)
             South Shore Pipeline L.P. (99.9%; Limited Partner)
     Palo Duro Wind Portfolio, LLC (100%; Sole Member)
      Palo Duro Wind Project Holdings, LLC (100%; Sole Member)
        Palo Duro Wind Energy, LLC (100%; Class A Member)
          Palo Duro Wind Interconnection Services, LLC (88%;
          Managing Member)
     Shafter Solar Portfolio, LLC (100%; Sole Member)
      Shafter Solar Holdings, LLC (100%; Sole Member)
        Shafter Solar, LLC (100%; Sole Member)
NextEra Energy Operating Partners, LP (Limited Partner)
 NextEra Energy US Partners Holdings, LLC (100%; Sole Member)
   Elk City Wind Holdings, LLC (100%; Sole Member)
   Genesis Purchaser Holdings, LLC (100%; Sole Member)
     Genesis Purchaser, LLC (100%; Sole Member)
      Genesis Solar Funding Holdings, LLC (100%; Sole Member)
        Genesis Solar Funding, LLC (100%; Sole Member)
          Genesis Solar Holdings, LLC (31.5131%; Class B Member)
           Elk City Wind, LLC (100%; Sole Member)
           Genesis Solar, LLC (100%; Sole Member)
             NextEra Desert Center Blythe, LLC (50%; Member)
           Golden Plains Class A Holdings, LLC (100%; Sole
           Member)
             Golden Plains, LLC (100%; Class A Member)
               Baldwin Wind Energy, LLC (100%; Sole Member)
               Northern Colorado Wind Energy Center II, LLC
               (100%; Sole Member)
```

```
Member)
           Northern Colorado Wind Energy Center, LLC (100%;
           Sole Member)
             Northern Colorado Interconnect, LLC (87.1%;
             Managing Member)
           Wilmot Energy Center, LLC (100%; Sole Member)
        Pine Brooke Class A Holdings, LLC (40%; Class C
        Member)
          Pine Brooke, LLC (100%; Class A Member)
           Blue Summit III Wind, LLC (100%; Sole Member)
             Blue Summit Interconnection, LLC (25%; Member)
           Harmony Florida Solar, LLC (100%; Sole Member)
           Ponderosa Wind, LLC (100%; Sole Member)
            Saint Solar, LLC (100%; Sole Member)
            Sanford Airport Solar, LLC (100%; Sole Member)
            Soldier Creek Wind, LLC (100%; Sole Member)
           Taylor Creek Solar, LLC (100%; Sole Member)
      Genesis Solar Holdings, LLC (100%; Class A Member)
        Elk City Wind, LLC (100%; Sole Member)
        Genesis Solar, LLC (100%; Sole Member)
          NextEra Desert Center Blythe, LLC (50%; Member)
        Golden Plains Class A Holdings, LLC (100%; Sole
        Member)
          Golden Plains, LLC (100%; Class A Member)
           Baldwin Wind Energy, LLC (100%; Sole Member)
           Northern Colorado Wind Energy Center II, LLC
            (100%; Sole Member)
             Northern Colorado Interconnect, LLC (12.9%;
             Member)
           Northern Colorado Wind Energy Center, LLC (100%;
           Sole Member)
             Northern Colorado Interconnect, LLC (87.1%;
             Managing Member)
           Wilmot Energy Center, LLC (100%; Sole Member)
        Pine Brooke Class A Holdings, LLC (40%; Class C
        Member)
          Pine Brooke, LLC (100%; Class A Member)
           Blue Summit III Wind, LLC (100%; Sole Member)
             Blue Summit Interconnection, LLC (25%; Member)
           Harmony Florida Solar, LLC (100%; Sole Member)
           Ponderosa Wind, LLC (100%; Sole Member)
           Saint Solar, LLC (100%; Sole Member)
            Sanford Airport Solar, LLC (100%; Sole Member)
           Soldier Creek Wind, LLC (100%; Sole Member)
           Taylor Creek Solar, LLC (100%; Sole Member)
Mountain Prairie Wind Holdings, LLC (100%; Sole Member)
 Mountain Prairie Wind, LLC (100%; Sole Member)
   Northern Colorado Wind Energy, LLC (100%; Sole Member)
NextEra Energy Partners Acquisitions, LLC (100%; Sole Member)
 Baldwin Wind Holdings, LLC (100%; Sole Member)
   Baldwin Wind, LLC (100%; Sole Member)
 Bayhawk Wind Portfolio, LLC (100%; Sole Member)
   Bayhawk Wind Holdings, LLC (100%; Sole Member)
```

Northern Colorado Interconnect, LLC (12.9%;

```
Bayhawk Wind, LLC (100%; Class A Member)
     Cedar Bluff Wind, LLC (100%; Sole Member)
     Golden Hills Wind, LLC (100%; Sole Member)
      Golden Hills Interconnection, LLC (67.6%; Managing
      Member)
Golden Plains Funding, LLC (100%; Sole Member)
Golden West Wind Holdings, LLC (100%; Sole Member)
 Golden West Power Partners, LLC (100%; Class A Member)
Javelina Wind Funding, LLC (100%; Sole Member)
 Javelina Wind Energy Holdings, LLC (100%; Class A Member)
   Javelina Wind Energy, LLC (100%; Sole Member)
     Javelina Interconnection, LLC (55%; Managing Member)
Mammoth Plains Wind Project Holdings, LLC (100%; Sole
 Mammoth Plains Wind Project, LLC (100%; Class A Member)
Meadowlark Wind Holdings, LLC (100%; Sole Member)
 Meadowlark Wind, LLC (100%; Sole Member)
   FPL Energy Stateline Holdings, L.L.C. (100%; Sole Member)
NEP Renewables Holdings II, LLC (100%; Sole Member)
 NEP Renewables II, LLC (100% Class A; Managing Member)
   Ashtabula Wind II, LLC (100%; Sole Member)
   Ashtabula Wind III, LLC (100%; Sole Member)
   FPL Energy Vansycle L.L.C. (100%; Sole Member)
   Garden Wind, LLC (100%; Sole Member)
   Perrin Ranch Wind, LLC (100%; Sole Member)
   Rosmar Portfolio, LLC (100%; Sole Member)
     Rosmar Holdings, LLC (100% Class C; Member)
      Marshall Solar, LLC (100%; Sole Member)
      Roswell Solar, LLC (100%; Sole Member)
        Roswell Solar Holdings, LLC (100%; Sole Member)
   SSSS Holdings, LLC (100%; Sole Member)
     Silver State South Solar, LLC (49.99%; Managing Member)
      Silver State Solar Power South, LLC (100%; Sole
   Tuscola Bay Wind, LLC (100%; Sole Member)
   White Oak Energy Holdings, LLC (100%; Sole Member)
     White Oak Energy LLC (100%; Sole Member)
NEP Renewables Holdings, LLC (100%; Sole Member)
 NEP Renewables, LLC (100% Class A; Managing Member)
   Breckinridge Wind Class A Holdings, LLC (100%; Sole
     Breckinridge Wind Project, LLC (100%; Class A Member)
   Carousel Wind Holdings, LLC (100%; Sole Member)
     Carousel Wind Farm, LLC (100%; Class A Member)
   Monarch Wind Holdings, LLC (100%; Sole Member)
     Monarch Wind, LLC (100%; Class A Member)
      Javelina Wind Holdings II, LLC (100%; Sole Member)
        Javelina Wind Energy II, LLC (100%; Sole Member)
          Javelina Interconnection, LLC (45%; Member)
      Rush Springs Wind Energy, LLC (100%; Sole Member)
```

```
Mountain View Solar Holdings, LLC (100%; Sole Member)
      Mountain View Solar, LLC (100%; Sole Member)
     Pacific Plains Wind Class A Holdings, LLC (100%; Sole
     Member)
      Pacific Plains Wind, LLC (100%; Class A Member)
        Cottonwood Wind Project Holdings, LLC (100%; Sole
        Member)
          Cottonwood Wind Project, LLC (100%; Sole Member)
        Golden Hills North Wind, LLC (100%; Sole Member)
          Golden Hills Interconnection, LLC (32.4%; Member)
        NextEra Energy Bluff Point, LLC (100%; Sole Member)
     Palomino Wind Holdings, LLC (100%; Sole Member)
      Palomino Wind, LLC (100%; Class A Member)
        Kingman Wind Energy I, LLC (100%; Sole Member)
        Kingman Wind Energy II, LLC (100%; Sole Member)
        Prairie View Wind Holdings, LLC (100%; Sole Member)
          Ninnescah Wind Energy LLC (100%; Sole Member)
 NextEra Desert Sunlight Holdings, LLC (99.8%; Member)
   Desert Sunlight Investment Holdings, LLC (50%; Managing
   Member)
     Desert Sunlight Holdings, LLC (100%; Sole Member)
      Desert Sunlight 250, LLC (100%; Sole Member)
      Desert Sunlight 300, LLC (100%; Sole Member)
 Nokota Wind Holdings, LLC (100%; Sole Member)
   Nokota Wind, LLC (100%; Class A Member)
     Brady Wind II, LLC (100%; Sole Member)
      Brady Interconnection, LLC (50%; Member)
     Brady Wind, LLC (100%; Sole Member)
      Brady Interconnection, LLC (50%; Managing Member)
 Seiling Wind Investments, LLC (100%; Sole Member)
   Seiling Wind Holdings, LLC (100%; Sole Member)
     Seiling Wind Portfolio, LLC (100%; Class A Member)
      Seiling Wind II, LLC (100%; Sole Member)
        Seiling Wind Interconnection Services, LLC (33%;
      Seiling Wind, LLC (100%; Sole Member)
        Seiling Wind Interconnection Services, LLC (67%;
        Managing Member)
NextEra Energy Partners Constructors, LLC (100%; Sole Member)
NextEra Energy Partners Solar Acquisitions, LLC (100%; Sole
Member)
 Adelanto CA II, LLC (100%; Sole Member)
   Adelanto Solar Funding, LLC (50.01%; Member)
     Adelanto Solar Holdings, LLC (100%; Sole Member)
      Adelanto Solar II, LLC (100%; Sole Member)
      Adelanto Solar, LLC (100%; Sole Member)
 McCoy CA II, LLC (100%; Sole Member)
   McCoy Solar Holdings, LLC (50.01%; Member)
     McCoy Solar Funding, LLC (100%; Sole Member)
      McCoy Solar, LLC (100%; Sole Member)
        NextEra Desert Center Blythe, LLC (50%; Member)
NextEra Energy Partners Ventures, LLC (100%; Sole Member)
 NEP DC Holdings, LLC (100%; Sole Member)
```

```
Dos Caminos, LLC (50%; Member)
 NET Holdings Management, LLC (100%; Sole Member)
 NextEra Energy Partners Pipelines Holdings, LLC (100%; Sole
 Member)
   NextEra Energy Partners Pipelines, LLC (100% Class A;
   Managing Member)
    Meade Pipeline Investment Holdings, LLC (100%; Sole
    Member)
      Meade Pipeline Investment, LLC (100%; Sole Member)
        Meade Pipeline Co LLC (75%; Managing Member)
        Redwood Meade Pipeline, LLC (100%; Sole Member)
          Redwood Midstream, LLC (90%; Managing Member)
           Redwood Meade Midstream MPC, LLC (100%; Sole
           Member)
             Meade Pipeline Co LLC (15%; Member)
           River Road Interests LLC (100%; Sole Member)
             Meade Pipeline Co LLC (10%; Member)
        Redwood Midstream, LLC (10%; Member)
          Redwood Meade Midstream MPC, LLC (100%; Sole Member)
           Meade Pipeline Co LLC (15%; Member)
         River Road Interests LLC (100%; Sole Member)
           Meade Pipeline Co LLC (10%; Member)
 South Texas Midstream Holdings, LLC (100%; Sole Member)
   South Texas Midstream, LLC (100% Class A; Managing Member)
    NET Midstream, LLC (100%; Sole Member)
      NET General Partners, LLC (100%; Sole Member)
        Eagle Ford Midstream, LP (0.1%; General Partner)
        LaSalle Pipeline, LP (0.1%; General Partner)
        Mission Natural Gas Company, LP (0.1%; General
        Partner)
        Mission Valley Pipeline Company, LP (0.1%; General
        Partner)
        Monument Pipeline, LP (0.1%; General Partner)
        NET Mexico Pipeline, LP (0.1%; General Partner)
         NET Mexico Pipeline Partners, LLC (90%; Member)
        Red Gate Pipeline, LP (0.1%; General Partner)
        South Shore Pipeline L.P. (0.1%; General Partner)
      NET Pipeline Holdings LLC (100%; Sole Member)
        Eagle Ford Midstream, LP (99.9%; Limited Partner)
        LaSalle Pipeline, LP (99.9%; Limited Partner)
        Mission Natural Gas Company, LP (99.9%; Limited
        Mission Valley Pipeline Company, LP (99.9%; Limited
        Partner)
        Monument Pipeline, LP (99.9%; Limited Partner)
        NET Mexico Pipeline, LP (99.9%; Limited Partner)
         NET Mexico Pipeline Partners, LLC (90%; Member)
        Red Gate Pipeline, LP (99.9%; Limited Partner)
        South Shore Pipeline L.P. (99.9%; Limited Partner)
Palo Duro Wind Portfolio, LLC (100%; Sole Member)
 Palo Duro Wind Project Holdings, LLC (100%; Sole Member)
   Palo Duro Wind Energy, LLC (100%; Class A Member)
     Palo Duro Wind Interconnection Services, LLC (88%;
```

Managing Member)

```
Shafter Solar Portfolio, LLC (100%; Sole Member)
     Shafter Solar Holdings, LLC (100%; Sole Member)
       Shafter Solar, LLC (100%; Sole Member)
NextEra Energy Operating Partners, LP (Limited Partner)
 NextEra Energy US Partners Holdings, LLC (100%; Sole Member)
   Elk City Wind Holdings, LLC (100%; Sole Member)
   Genesis Purchaser Holdings, LLC (100%; Sole Member)
     Genesis Purchaser, LLC (100%; Sole Member)
       Genesis Solar Funding Holdings, LLC (100%; Sole Member)
        Genesis Solar Funding, LLC (100%; Sole Member)
          Genesis Solar Holdings, LLC (31.5131%; Class B Member)
           Elk City Wind, LLC (100%; Sole Member)
           Genesis Solar, LLC (100%; Sole Member)
             NextEra Desert Center Blythe, LLC (50%; Member)
           Golden Plains Class A Holdings, LLC (100%; Sole
             Golden Plains, LLC (100%; Class A Member)
               Baldwin Wind Energy, LLC (100%; Sole Member)
               Northern Colorado Wind Energy Center II, LLC
               (100%; Sole Member)
                 Northern Colorado Interconnect, LLC (12.9%;
                 Member)
               Northern Colorado Wind Energy Center, LLC (100%;
               Sole Member)
                 Northern Colorado Interconnect, LLC (87.1%;
                 Managing Member)
               Wilmot Energy Center, LLC (100%; Sole Member)
           Pine Brooke Class A Holdings, LLC (40%; Class C
           Member)
             Pine Brooke, LLC (100%; Class A Member)
               Blue Summit III Wind, LLC (100%; Sole Member)
                 Blue Summit Interconnection, LLC (25%; Member)
               Harmony Florida Solar, LLC (100%; Sole Member)
               Ponderosa Wind, LLC (100%; Sole Member)
               Saint Solar, LLC (100%; Sole Member)
               Sanford Airport Solar, LLC (100%; Sole Member)
               Soldier Creek Wind, LLC (100%; Sole Member)
               Taylor Creek Solar, LLC (100%; Sole Member)
          Genesis Solar Holdings, LLC (100%; Class A Member)
           Elk City Wind, LLC (100%; Sole Member)
           Genesis Solar, LLC (100%; Sole Member)
             NextEra Desert Center Blythe, LLC (50%; Member)
           Golden Plains Class A Holdings, LLC (100%; Sole
           Member)
             Golden Plains, LLC (100%; Class A Member)
               Baldwin Wind Energy, LLC (100%; Sole Member)
               Northern Colorado Wind Energy Center II, LLC
               (100%; Sole Member)
                 Northern Colorado Interconnect, LLC (12.9%;
               Northern Colorado Wind Energy Center, LLC (100\%)
               Sole Member)
                 Northern Colorado Interconnect, LLC (87.1%;
                 Managing Member)
```

```
Wilmot Energy Center, LLC (100%; Sole Member)
        Pine Brooke Class A Holdings, LLC (40%; Class C
        Member)
          Pine Brooke, LLC (100%; Class A Member)
           Blue Summit III Wind, LLC (100%; Sole Member)
             Blue Summit Interconnection, LLC (25%; Member)
           Harmony Florida Solar, LLC (100%; Sole Member)
           Ponderosa Wind, LLC (100%; Sole Member)
           Saint Solar, LLC (100%; Sole Member)
           Sanford Airport Solar, LLC (100%; Sole Member)
            Soldier Creek Wind, LLC (100%; Sole Member)
           Taylor Creek Solar, LLC (100%; Sole Member)
Mountain Prairie Wind Holdings, LLC (100%; Sole Member)
 Mountain Prairie Wind, LLC (100%; Sole Member)
   Northern Colorado Wind Energy, LLC (100%; Sole Member)
NextEra Energy Partners Acquisitions, LLC (100%; Sole Member)
 Baldwin Wind Holdings, LLC (100%; Sole Member)
   Baldwin Wind, LLC (100%; Sole Member)
 Bayhawk Wind Portfolio, LLC (100%; Sole Member)
   Bayhawk Wind Holdings, LLC (100%; Sole Member)
     Bayhawk Wind, LLC (100%; Class A Member)
      Cedar Bluff Wind, LLC (100%; Sole Member)
      Golden Hills Wind, LLC (100%; Sole Member)
        Golden Hills Interconnection, LLC (67.6%; Managing
        Member)
 Golden Plains Funding, LLC (100%; Sole Member)
 Golden West Wind Holdings, LLC (100%; Sole Member)
   Golden West Power Partners, LLC (100%; Class A Member)
 Javelina Wind Funding, LLC (100%; Sole Member)
   Javelina Wind Energy Holdings, LLC (100%; Class A Member)
     Javelina Wind Energy, LLC (100%; Sole Member)
      Javelina Interconnection, LLC (55%; Managing Member)
 Mammoth Plains Wind Project Holdings, LLC (100%; Sole
 Member)
   Mammoth Plains Wind Project, LLC (100%; Class A Member)
 Meadowlark Wind Holdings, LLC (100%; Sole Member)
   Meadowlark Wind, LLC (100%; Sole Member)
     FPL Energy Stateline Holdings, L.L.C. (100%; Sole Member)
 NEP Renewables Holdings II, LLC (100%; Sole Member)
   NEP Renewables II, LLC (100% Class A; Managing Member)
     Ashtabula Wind II, LLC (100%; Sole Member)
     Ashtabula Wind III, LLC (100%; Sole Member)
     FPL Energy Vansycle L.L.C. (100%; Sole Member)
     Garden Wind, LLC (100%; Sole Member)
     Perrin Ranch Wind, LLC (100%; Sole Member)
     Rosmar Portfolio, LLC (100%; Sole Member)
      Rosmar Holdings, LLC (100% Class C; Member)
        Marshall Solar, LLC (100%; Sole Member)
        Roswell Solar, LLC (100%; Sole Member)
          Roswell Solar Holdings, LLC (100%; Sole Member)
     SSSS Holdings, LLC (100%; Sole Member)
      Silver State South Solar, LLC (49.99%; Managing Member)
```

```
Silver State Solar Power South, LLC (100%; Sole
      Member)
   Tuscola Bay Wind, LLC (100%; Sole Member)
   White Oak Energy Holdings, LLC (100%; Sole Member)
     White Oak Energy LLC (100%; Sole Member)
NEP Renewables Holdings, LLC (100%; Sole Member)
 NEP Renewables, LLC (100% Class A; Managing Member)
   Breckinridge Wind Class A Holdings, LLC (100%; Sole
   Member)
     Breckinridge Wind Project, LLC (100%; Class A Member)
   Carousel Wind Holdings, LLC (100%; Sole Member)
     Carousel Wind Farm, LLC (100%; Class A
     Member)
   Monarch Wind Holdings, LLC (100%; Sole Member)
     Monarch Wind, LLC (100%; Class A Member)
      Javelina Wind Holdings II, LLC (100%; Sole Member)
        Javelina Wind Energy II, LLC (100%; Sole Member)
          Javelina Interconnection, LLC (45%; Member)
      Rush Springs Wind Energy, LLC (100%; Sole Member)
   Mountain View Solar Holdings, LLC (100%; Sole Member)
     Mountain View Solar, LLC (100%; Sole Member)
   Pacific Plains Wind Class A Holdings, LLC (100%; Sole
   Member)
     Pacific Plains Wind, LLC (100%; Class A Member)
      Cottonwood Wind Project Holdings, LLC (100%; Sole
      Member)
        Cottonwood Wind Project, LLC (100%; Sole Member)
      Golden Hills North Wind, LLC (100%; Sole Member)
        Golden Hills Interconnection, LLC (32.4%; Member)
      NextEra Energy Bluff Point, LLC (100%; Sole Member)
   Palomino Wind Holdings, LLC (100%; Sole Member)
     Palomino Wind, LLC (100%; Class A Member)
      Kingman Wind Energy I, LLC (100%; Sole Member)
      Kingman Wind Energy II, LLC (100%; Sole Member)
      Prairie View Wind Holdings, LLC (100%; Sole Member)
        Ninnescah Wind Energy LLC (100%; Sole Member)
NextEra Desert Sunlight Holdings, LLC (99.8%; Member)
 Desert Sunlight Investment Holdings, LLC (50%; Managing
 Member)
   Desert Sunlight Holdings, LLC (100%; Sole Member)
     Desert Sunlight 250, LLC (100%; Sole Member)
     Desert Sunlight 300, LLC (100%; Sole Member)
Nokota Wind Holdings, LLC (100%; Sole Member)
 Nokota Wind, LLC (100%; Class A Member)
   Brady Wind II, LLC (100%; Sole Member)
     Brady Interconnection, LLC (50%; Member)
   Brady Wind, LLC (100%; Sole Member)
     Brady Interconnection, LLC (50%; Managing Member)
Seiling Wind Investments, LLC (100%; Sole Member)
 Seiling Wind Holdings, LLC (100%; Sole Member)
   Seiling Wind Portfolio, LLC (100%; Class A Member)
     Seiling Wind II, LLC (100%; Sole Member)
```

```
Seiling Wind Interconnection Services, LLC (33%;
        Member)
      Seiling Wind, LLC (100%; Sole Member)
        Seiling Wind Interconnection Services, LLC (67%;
        Managing Member)
NextEra Energy Partners Constructors, LLC (100%; Sole Member)
NextEra Energy Partners Solar Acquisitions, LLC (100%; Sole
Member)
 Adelanto CA II, LLC (100%; Sole Member)
   Adelanto Solar Funding, LLC (50.01%; Member)
     Adelanto Solar Holdings, LLC (100%; Sole Member)
      Adelanto Solar II, LLC (100%; Sole Member)
      Adelanto Solar, LLC (100%; Sole Member)
 McCoy CA II, LLC (100%; Sole Member)
   McCoy Solar Holdings, LLC (50.01%; Member)
     McCoy Solar Funding, LLC (100%; Sole Member)
      McCoy Solar, LLC (100%; Sole Member)
        NextEra Desert Center Blythe, LLC (50%; Member)
NextEra Energy Partners Ventures, LLC (100%; Sole Member)
 NEP DC Holdings, LLC (100%; Sole Member)
   Dos Caminos, LLC (50%; Member)
 NET Holdings Management, LLC (100%; Sole Member)
 NextEra Energy Partners Pipelines Holdings, LLC (100%; Sole
 Member)
   NextEra Energy Partners Pipelines, LLC (100% Class A;
   Managing Member)
    Meade Pipeline Investment Holdings, LLC (100%; Sole
     Member)
      Meade Pipeline Investment, LLC (100%; Sole Member)
        Meade Pipeline Co LLC (75%; Managing Member)
        Redwood Meade Pipeline, LLC (100%; Sole Member)
          Redwood Midstream, LLC (90%; Managing Member)
           Redwood Meade Midstream MPC, LLC (100%; Sole
           Member)
             Meade Pipeline Co LLC (15%; Member)
           River Road Interests LLC (100%; Sole Member)
             Meade Pipeline Co LLC (10%; Member)
        Redwood Midstream, LLC (10%; Member)
          Redwood Meade Midstream MPC, LLC (100%; Sole Member)
           Meade Pipeline Co LLC (15%; Member)
          River Road Interests LLC (100%; Sole Member)
           Meade Pipeline Co LLC (10%; Member)
 South Texas Midstream Holdings, LLC (100%; Sole Member)
   South Texas Midstream, LLC (100% Class A; Managing Member)
    NET Midstream, LLC (100%; Sole Member)
      NET General Partners, LLC (100%; Sole Member)
        Eagle Ford Midstream, LP (0.1%; General Partner)
        LaSalle Pipeline, LP (0.1%; General Partner)
        Mission Natural Gas Company, LP (0.1%; General
        Partner)
        Mission Valley Pipeline Company, LP (0.1%; General
        Monument Pipeline, LP (0.1%; General Partner)
        NET Mexico Pipeline, LP (0.1%; General Partner)
          NET Mexico Pipeline Partners, LLC (90%; Member)
```

```
Red Gate Pipeline, LP (0.1%; General Partner)
                  South Shore Pipeline L.P. (0.1%; General Partner)
                NET Pipeline Holdings LLC (100%; Sole Member)
                  Eagle Ford Midstream, LP (99.9%; Limited Partner)
                  LaSalle Pipeline, LP (99.9%; Limited Partner)
                  Mission Natural Gas Company, LP (99.9%; Limited
                  Partner)
                  Mission Valley Pipeline Company, LP (99.9%; Limited
                  Partner)
                  Monument Pipeline, LP (99.9%; Limited Partner)
                  NET Mexico Pipeline, LP (99.9%; Limited Partner)
                    NET Mexico Pipeline Partners, LLC (90%; Member)
                  Red Gate Pipeline, LP (99.9%; Limited Partner)
                  South Shore Pipeline L.P. (99.9%; Limited Partner)
          Palo Duro Wind Portfolio, LLC (100%; Sole Member)
           Palo Duro Wind Project Holdings, LLC (100%; Sole Member)
             Palo Duro Wind Energy, LLC (100%; Class A Member)
               Palo Duro Wind Interconnection Services, LLC (88%;
               Managing Member)
          Shafter Solar Portfolio, LLC (100%; Sole Member)
           Shafter Solar Holdings, LLC (100%; Sole Member)
             Shafter Solar, LLC (100%; Sole Member)
NextEra Energy Management Partners, LP (100%; Limited Partner)
 NextEra Energy Partners GP, Inc. (100%; Shareholder)
   NextEra Energy Partners, LP (100%; General Partner)
     NextEra Energy Operating Partners GP, LLC (100%; Sole Member)
      NextEra Energy Operating Partners, LP (100%; General Partner)
        NextEra Energy US Partners Holdings, LLC (100%; Sole Member)
          Elk City Wind Holdings, LLC (100%; Sole Member)
          Genesis Purchaser Holdings, LLC (100%; Sole Member)
           Genesis Purchaser, LLC (100%; Sole Member)
             Genesis Solar Funding Holdings, LLC (100%; Sole Member)
               Genesis Solar Funding, LLC (100%; Sole Member)
                 Genesis Solar Holdings, LLC (31.5131%; Class B Member)
                  Elk City Wind, LLC (100%; Sole Member)
                  Genesis Solar, LLC (100%; Sole Member)
                    NextEra Desert Center Blythe, LLC (50%; Member)
                  Golden Plains Class A Holdings, LLC (100%; Sole
                  Member)
                    Golden Plains, LLC (100%; Class A Member)
                      Baldwin Wind Energy, LLC (100%; Sole Member)
                     Northern Colorado Wind Energy Center II, LLC
                      (100%; Sole Member)
                       Northern Colorado Interconnect, LLC (12.9%;
                     Northern Colorado Wind Energy Center, LLC (100%;
                      Sole Member)
                       Northern Colorado Interconnect, LLC (87.1%;
                       Managing Member)
                     Wilmot Energy Center, LLC (100%; Sole Member)
                  Pine Brooke Class A Holdings, LLC (40%; Class C
                  Member)
                    Pine Brooke, LLC (100%; Class A Member)
```

```
Blue Summit III Wind, LLC (100%; Sole Member)
             Blue Summit Interconnection, LLC (25%; Member)
           Harmony Florida Solar, LLC (100%; Sole Member)
           Ponderosa Wind, LLC (100%; Sole Member)
            Saint Solar, LLC (100%; Sole Member)
            Sanford Airport Solar, LLC (100%; Sole Member)
           Soldier Creek Wind, LLC (100%; Sole Member)
           Taylor Creek Solar, LLC (100%; Sole Member)
      Genesis Solar Holdings, LLC (100%; Class A Member)
        Elk City Wind, LLC (100%; Sole Member)
        Genesis Solar, LLC (100%; Sole Member)
          NextEra Desert Center Blythe, LLC (50%; Member)
        Golden Plains Class A Holdings, LLC (100%; Sole
        Member)
          Golden Plains, LLC (100%; Class A Member)
           Baldwin Wind Energy, LLC (100%; Sole Member)
           Northern Colorado Wind Energy Center II, LLC
            (100%; Sole Member)
             Northern Colorado Interconnect, LLC (12.9%;
             Member)
           Northern Colorado Wind Energy Center, LLC (100%;
           Sole Member)
             Northern Colorado Interconnect, LLC (87.1%;
             Managing Member)
           Wilmot Energy Center, LLC (100%; Sole Member)
        Pine Brooke Class A Holdings, LLC (40%; Class C
          Pine Brooke, LLC (100%; Class A Member)
           Blue Summit III Wind, LLC (100%; Sole Member)
             Blue Summit Interconnection, LLC (25%; Member)
           Harmony Florida Solar, LLC (100%; Sole Member)
           Ponderosa Wind, LLC (100%; Sole Member)
            Saint Solar, LLC (100%; Sole Member)
            Sanford Airport Solar, LLC (100%; Sole Member)
           Soldier Creek Wind, LLC (100%; Sole Member)
           Taylor Creek Solar, LLC (100%; Sole Member)
Mountain Prairie Wind Holdings, LLC (100%; Sole Member)
 Mountain Prairie Wind, LLC (100%; Sole Member)
   Northern Colorado Wind Energy, LLC (100%; Sole Member)
NextEra Energy Partners Acquisitions, LLC (100%; Sole Member)
 Baldwin Wind Holdings, LLC (100%; Sole Member)
   Baldwin Wind, LLC (100%; Sole Member)
 Bayhawk Wind Portfolio, LLC (100%; Sole Member)
   Bayhawk Wind Holdings, LLC (100%; Sole Member)
     Bayhawk Wind, LLC (100%; Class A Member)
      Cedar Bluff Wind, LLC (100%; Sole Member)
      Golden Hills Wind, LLC (100%; Sole Member)
        Golden Hills Interconnection, LLC (67.6%; Managing
        Member)
 Golden Plains Funding, LLC (100%; Sole Member)
 Golden West Wind Holdings, LLC (100%; Sole Member)
   Golden West Power Partners, LLC (100%; Class A Member)
```

```
Javelina Wind Funding, LLC (100%; Sole Member)
 Javelina Wind Energy Holdings, LLC (100%; Class A Member)
   Javelina Wind Energy, LLC (100%; Sole Member)
     Javelina Interconnection, LLC (55%; Managing Member)
Mammoth Plains Wind Project Holdings, LLC (100%; Sole
Member)
 Mammoth Plains Wind Project, LLC (100%; Class A Member)
Meadowlark Wind Holdings, LLC (100%; Sole Member)
 Meadowlark Wind, LLC (100%; Sole Member)
   FPL Energy Stateline Holdings, L.L.C. (100%; Sole Member)
NEP Renewables Holdings II, LLC (100%; Sole Member)
 NEP Renewables II, LLC (100% Class A; Managing Member)
   Ashtabula Wind II, LLC (100%; Sole Member)
   Ashtabula Wind III, LLC (100%; Sole Member)
   FPL Energy Vansycle L.L.C. (100%; Sole Member)
   Garden Wind, LLC (100%; Sole Member)
   Perrin Ranch Wind, LLC (100%; Sole Member)
   Rosmar Portfolio, LLC (100%; Sole Member)
     Rosmar Holdings, LLC (100% Class C; Member)
      Marshall Solar, LLC (100%; Sole Member)
      Roswell Solar, LLC (100%; Sole Member)
        Roswell Solar Holdings, LLC (100%; Sole Member)
   SSSS Holdings, LLC (100%; Sole Member)
     Silver State South Solar, LLC (49.99%; Managing Member)
      Silver State Solar Power South, LLC (100%; Sole
      Member)
   Tuscola Bay Wind, LLC (100%; Sole Member)
   White Oak Energy Holdings, LLC (100%; Sole Member)
     White Oak Energy LLC (100%; Sole Member)
NEP Renewables Holdings, LLC (100%; Sole Member)
 NEP Renewables, LLC (100% Class A; Managing Member)
   Breckinridge Wind Class A Holdings, LLC (100%; Sole
     Breckinridge Wind Project, LLC (100%; Class A Member)
   Carousel Wind Holdings, LLC (100%; Sole Member)
     Carousel Wind Farm, LLC (100%; Class A Member)
   Monarch Wind Holdings, LLC (100%; Sole Member)
     Monarch Wind, LLC (100%; Class A Member)
      Javelina Wind Holdings II, LLC (100%; Sole Member)
        Javelina Wind Energy II, LLC (100%; Sole Member)
          Javelina Interconnection, LLC (45%; Member)
      Rush Springs Wind Energy, LLC (100%; Sole Member)
   Mountain View Solar Holdings, LLC (100%; Sole Member)
     Mountain View Solar, LLC (100%; Sole Member)
   Pacific Plains Wind Class A Holdings, LLC (100%; Sole
   Member)
     Pacific Plains Wind, LLC (100%; Class A Member)
      Cottonwood Wind Project Holdings, LLC (100%; Sole
      Member)
        Cottonwood Wind Project, LLC (100%; Sole Member)
```

```
Golden Hills North Wind, LLC (100%; Sole Member)
          Golden Hills Interconnection, LLC (32.4%; Member)
        NextEra Energy Bluff Point, LLC (100%; Sole Member)
     Palomino Wind Holdings, LLC (100%; Sole Member)
      Palomino Wind, LLC (100%; Class A Member)
        Kingman Wind Energy I, LLC (100%; Sole Member)
        Kingman Wind Energy II, LLC (100%; Sole Member)
        Prairie View Wind Holdings, LLC (100%; Sole Member)
          Ninnescah Wind Energy LLC (100%; Sole Member)
 NextEra Desert Sunlight Holdings, LLC (99.8%; Member)
   Desert Sunlight Investment Holdings, LLC (50%; Managing
   Member)
     Desert Sunlight Holdings, LLC (100%; Sole Member)
      Desert Sunlight 250, LLC (100%; Sole Member)
      Desert Sunlight 300, LLC (100%; Sole Member)
 Nokota Wind Holdings, LLC (100%; Sole Member)
   Nokota Wind, LLC (100%; Class A Member)
     Brady Wind II, LLC (100%; Sole Member)
      Brady Interconnection, LLC (50%; Member)
     Brady Wind, LLC (100%; Sole Member)
      Brady Interconnection, LLC (50%; Managing Member)
 Seiling Wind Investments, LLC (100%; Sole Member)
   Seiling Wind Holdings, LLC (100%; Sole Member)
     Seiling Wind Portfolio, LLC (100%; Class A Member)
      Seiling Wind II, LLC (100%; Sole Member)
        Seiling Wind Interconnection Services, LLC (33%;
      Seiling Wind, LLC (100%; Sole Member)
        Seiling Wind Interconnection Services, LLC (67%;
        Managing Member)
NextEra Energy Partners Constructors, LLC (100%; Sole Member)
NextEra Energy Partners Solar Acquisitions, LLC (100%; Sole
Member)
 Adelanto CA II, LLC (100%; Sole Member)
   Adelanto Solar Funding, LLC (50.01%; Member)
     Adelanto Solar Holdings, LLC (100%; Sole Member)
      Adelanto Solar II, LLC (100%; Sole Member)
      Adelanto Solar, LLC (100%; Sole Member)
 McCoy CA II, LLC (100%; Sole Member)
   McCoy Solar Holdings, LLC (50.01%; Member)
    McCoy Solar Funding, LLC (100%; Sole Member)
      McCoy Solar, LLC (100%; Sole Member)
        NextEra Desert Center Blythe, LLC (50%; Member)
NextEra Energy Partners Ventures, LLC (100%; Sole Member)
 NEP DC Holdings, LLC (100%; Sole Member)
   Dos Caminos, LLC (50%; Member)
 NET Holdings Management, LLC (100%; Sole Member)
 NextEra Energy Partners Pipelines Holdings, LLC (100%; Sole
 Member)
   NextEra Energy Partners Pipelines, LLC (100% Class A;
   Managing Member)
     Meade Pipeline Investment Holdings, LLC (100%; Sole
     Member)
      Meade Pipeline Investment, LLC (100%; Sole Member)
```

```
Meade Pipeline Co LLC (75%; Managing Member)
             Redwood Meade Pipeline, LLC (100%; Sole Member)
               Redwood Midstream, LLC (90%; Managing Member)
                 Redwood Meade Midstream MPC, LLC (100%; Sole
                 Member)
                  Meade Pipeline Co LLC (15%; Member)
                River Road Interests LLC (100%; Sole Member)
                  Meade Pipeline Co LLC (10%; Member)
             Redwood Midstream, LLC (10%; Member)
               Redwood Meade Midstream MPC, LLC (100%; Sole Member)
                Meade Pipeline Co LLC (15%; Member)
               River Road Interests LLC (100%; Sole Member)
                Meade Pipeline Co LLC (10%; Member)
      South Texas Midstream Holdings, LLC (100%; Sole Member)
        South Texas Midstream, LLC (100% Class A; Managing Member)
          NET Midstream, LLC (100%; Sole Member)
           NET General Partners, LLC (100%; Sole Member)
             Eagle Ford Midstream, LP (0.1%; General Partner)
             LaSalle Pipeline, LP (0.1%; General Partner)
             Mission Natural Gas Company, LP (0.1%; General
             Partner)
             Mission Valley Pipeline Company, LP (0.1%; General
             Partner)
             Monument Pipeline, LP (0.1%; General Partner)
             NET Mexico Pipeline, LP (0.1%; General Partner)
               NET Mexico Pipeline Partners, LLC (90%; Member)
             Red Gate Pipeline, LP (0.1%; General Partner)
             South Shore Pipeline L.P. (0.1%; General Partner)
           NET Pipeline Holdings LLC (100%; Sole Member)
             Eagle Ford Midstream, LP (99.9%; Limited Partner)
             LaSalle Pipeline, LP (99.9%; Limited Partner)
             Mission Natural Gas Company, LP (99.9%; Limited
             Partner)
             Mission Valley Pipeline Company, LP (99.9%; Limited
             Partner)
             Monument Pipeline, LP (99.9%; Limited Partner)
             NET Mexico Pipeline, LP (99.9%; Limited Partner)
               NET Mexico Pipeline Partners, LLC (90%; Member)
             Red Gate Pipeline, LP (99.9%; Limited Partner)
             South Shore Pipeline L.P. (99.9%; Limited Partner)
     Palo Duro Wind Portfolio, LLC (100%; Sole Member)
      Palo Duro Wind Project Holdings, LLC (100%; Sole Member)
        Palo Duro Wind Energy, LLC (100%; Class A Member)
          Palo Duro Wind Interconnection Services, LLC (88%;
          Managing Member)
     Shafter Solar Portfolio, LLC (100%; Sole Member)
      Shafter Solar Holdings, LLC (100%; Sole Member)
        Shafter Solar, LLC (100%; Sole Member)
NextEra Energy Operating Partners, LP (Limited Partner)
 NextEra Energy US Partners Holdings, LLC (100%; Sole Member)
   Elk City Wind Holdings, LLC (100%; Sole Member)
   Genesis Purchaser Holdings, LLC (100%; Sole Member)
     Genesis Purchaser, LLC (100%; Sole Member)
      Genesis Solar Funding Holdings, LLC (100%; Sole Member)
```

```
Genesis Solar Funding, LLC (100%; Sole Member)
 Genesis Solar Holdings, LLC (31.5131%; Class B Member)
   Elk City Wind, LLC (100%; Sole Member)
   Genesis Solar, LLC (100%; Sole Member)
    NextEra Desert Center Blythe, LLC (50%; Member)
   Golden Plains Class A Holdings, LLC (100%; Sole Member)
     Golden Plains, LLC (100%; Class A Member)
      Baldwin Wind Energy, LLC (100%; Sole Member)
      Northern Colorado Wind Energy Center II, LLC (100%;
      Sole Member)
        Northern Colorado Interconnect, LLC (12.9%;
        Member)
      Northern Colorado Wind Energy Center, LLC (100%;
      Sole Member)
        Northern Colorado Interconnect, LLC (87.1%;
        Managing Member)
      Wilmot Energy Center, LLC (100%; Sole Member)
   Pine Brooke Class A Holdings, LLC (40%; Class C Member)
    Pine Brooke, LLC (100%; Class A Member)
      Blue Summit III Wind, LLC (100%; Sole Member)
        Blue Summit Interconnection, LLC (25%; Member)
      Harmony Florida Solar, LLC (100%; Sole Member)
      Ponderosa Wind, LLC (100%; Sole Member)
      Saint Solar, LLC (100%; Sole Member)
      Sanford Airport Solar, LLC (100%; Sole Member)
      Soldier Creek Wind, LLC (100%; Sole Member)
      Taylor Creek Solar, LLC (100%; Sole Member)
 Genesis Solar Holdings, LLC (100%; Class A Member)
   Elk City Wind, LLC (100%; Sole Member)
   Genesis Solar, LLC (100%; Sole Member)
     NextEra Desert Center Blythe, LLC (50%; Member)
   Golden Plains Class A Holdings, LLC (100%; Sole Member)
    Golden Plains, LLC (100%; Class A Member)
      Baldwin Wind Energy, LLC (100%; Sole Member)
      Northern Colorado Wind Energy Center II, LLC (100%;
      Sole Member)
        Northern Colorado Interconnect, LLC (12.9%;
      Northern Colorado Wind Energy Center, LLC (100%;
      Sole Member)
        Northern Colorado Interconnect, LLC (87.1%;
        Managing Member)
      Wilmot Energy Center, LLC (100%; Sole Member)
   Pine Brooke Class A Holdings, LLC (40%; Class C Member)
    Pine Brooke, LLC (100%; Class A Member)
      Blue Summit III Wind, LLC (100%; Sole Member)
        Blue Summit Interconnection, LLC (25%; Member)
      Harmony Florida Solar, LLC (100%; Sole Member)
      Ponderosa Wind, LLC (100%; Sole Member)
      Saint Solar, LLC (100%; Sole Member)
      Sanford Airport Solar, LLC (100%; Sole Member)
      Soldier Creek Wind, LLC (100%; Sole Member)
```

```
Taylor Creek Solar, LLC (100%; Sole Member)
Mountain Prairie Wind Holdings, LLC (100%; Sole Member)
 Mountain Prairie Wind, LLC (100%; Sole Member)
   Northern Colorado Wind Energy, LLC (100%; Sole Member)
NextEra Energy Partners Acquisitions, LLC (100%; Sole Member)
 Baldwin Wind Holdings, LLC (100%; Sole Member)
   Baldwin Wind, LLC (100%; Sole Member)
 Bayhawk Wind Portfolio, LLC (100%; Sole Member)
   Bayhawk Wind Holdings, LLC (100%; Sole Member)
     Bayhawk Wind, LLC (100%; Class A Member)
      Cedar Bluff Wind, LLC (100%; Sole Member)
      Golden Hills Wind, LLC (100%; Sole Member)
        Golden Hills Interconnection, LLC (67.6%; Managing
        Member)
 Golden Plains Funding, LLC (100%; Sole Member)
 Golden West Wind Holdings, LLC (100%; Sole Member)
   Golden West Power Partners, LLC (100%; Class A Member)
 Javelina Wind Funding, LLC (100%; Sole Member)
   Javelina Wind Energy Holdings, LLC (100%; Class A Member)
     Javelina Wind Energy, LLC (100%; Sole Member)
      Javelina Interconnection, LLC (55%; Managing Member)
 Mammoth Plains Wind Project Holdings, LLC (100%; Sole Member)
   Mammoth Plains Wind Project, LLC (100%; Class A Member)
 Meadowlark Wind Holdings, LLC (100%; Sole Member)
   Meadowlark Wind, LLC (100%; Sole Member)
     FPL Energy Stateline Holdings, L.L.C. (100%; Sole Member)
 NEP Renewables Holdings II, LLC (100%; Sole Member)
   NEP Renewables II, LLC (100% Class A; Managing Member)
     Ashtabula Wind II, LLC (100%; Sole Member)
     Ashtabula Wind III, LLC (100%; Sole Member)
     FPL Energy Vansycle L.L.C. (100%; Sole Member)
     Garden Wind, LLC (100%; Sole Member)
     Perrin Ranch Wind, LLC (100%; Sole Member)
     Rosmar Portfolio, LLC (100%; Sole Member)
      Rosmar Holdings, LLC (100% Class C; Member)
        Marshall Solar, LLC (100%; Sole Member)
        Roswell Solar, LLC (100%; Sole Member)
          Roswell Solar Holdings, LLC (100%; Sole Member)
     SSSS Holdings, LLC (100%; Sole Member)
      Silver State South Solar, LLC (49.99%; Managing Member)
        Silver State Solar Power South, LLC (100%; Sole Member)
     Tuscola Bay Wind, LLC (100%; Sole Member)
     White Oak Energy Holdings, LLC (100%; Sole Member)
      White Oak Energy LLC (100%; Sole Member)
 NEP Renewables Holdings, LLC (100%; Sole Member)
   NEP Renewables, LLC (100% Class A; Managing Member)
     Breckinridge Wind Class A Holdings, LLC (100%; Sole Member)
      Breckinridge Wind Project, LLC (100%; Class A Member)
     Carousel Wind Holdings, LLC (100%; Sole Member)
      Carousel Wind Farm, LLC (100%; Class A Member)
```

```
Monarch Wind Holdings, LLC (100%; Sole Member)
      Monarch Wind, LLC (100%; Class A Member)
        Javelina Wind Holdings II, LLC (100%; Sole Member)
          Javelina Wind Energy II, LLC (100%; Sole Member)
           Javelina Interconnection, LLC (45%; Member)
        Rush Springs Wind Energy, LLC (100%; Sole Member)
     Mountain View Solar Holdings, LLC (100%; Sole Member)
      Mountain View Solar, LLC (100%; Sole Member)
     Pacific Plains Wind Class A Holdings, LLC (100%; Sole
      Pacific Plains Wind, LLC (100%; Class A Member)
        Cottonwood Wind Project Holdings, LLC (100%; Sole
        Member)
          Cottonwood Wind Project, LLC (100%; Sole Member)
        Golden Hills North Wind, LLC (100%; Sole Member)
          Golden Hills Interconnection, LLC (32.4%; Member)
        NextEra Energy Bluff Point, LLC (100%; Sole Member)
     Palomino Wind Holdings, LLC (100%; Sole Member)
      Palomino Wind, LLC (100%; Class A Member)
        Kingman Wind Energy I, LLC (100%; Sole Member)
        Kingman Wind Energy II, LLC (100%; Sole Member)
        Prairie View Wind Holdings, LLC (100%; Sole Member)
          Ninnescah Wind Energy LLC (100%; Sole Member)
 NextEra Desert Sunlight Holdings, LLC (99.8%; Member)
   Desert Sunlight Investment Holdings, LLC (50%; Managing
   Member)
     Desert Sunlight Holdings, LLC (100%; Sole Member)
      Desert Sunlight 250, LLC (100%; Sole Member)
      Desert Sunlight 300, LLC (100%; Sole Member)
 Nokota Wind Holdings, LLC (100%; Sole Member)
   Nokota Wind, LLC (100%; Class A Member)
     Brady Wind II, LLC (100%; Sole Member)
      Brady Interconnection, LLC (50%; Member)
     Brady Wind, LLC (100%; Sole Member)
      Brady Interconnection, LLC (50%; Managing Member)
 Seiling Wind Investments, LLC (100%; Sole Member)
   Seiling Wind Holdings, LLC (100%; Sole Member)
     Seiling Wind Portfolio, LLC (100%; Class A Member)
      Seiling Wind II, LLC (100%; Sole Member)
        Seiling Wind Interconnection Services, LLC (33%;
        Member)
      Seiling Wind, LLC (100%; Sole Member)
        Seiling Wind Interconnection Services, LLC (67%;
        Managing Member)
NextEra Energy Partners Constructors, LLC (100%; Sole Member)
NextEra Energy Partners Solar Acquisitions, LLC (100%; Sole
Member)
 Adelanto CA II, LLC (100%; Sole Member)
   Adelanto Solar Funding, LLC (50.01%; Member)
     Adelanto Solar Holdings, LLC (100%; Sole Member)
      Adelanto Solar II, LLC (100%; Sole Member)
      Adelanto Solar, LLC (100%; Sole Member)
 McCoy CA II, LLC (100%; Sole Member)
```

```
McCoy Solar Holdings, LLC (50.01%; Member)
     McCoy Solar Funding, LLC (100%; Sole Member)
      McCoy Solar, LLC (100%; Sole Member)
        NextEra Desert Center Blythe, LLC (50%; Member)
NextEra Energy Partners Ventures, LLC (100%; Sole Member)
 NEP DC Holdings, LLC (100%; Sole Member)
   Dos Caminos, LLC (50%; Member)
 NET Holdings Management, LLC (100%; Sole Member)
 NextEra Energy Partners Pipelines Holdings, LLC (100%; Sole
   NextEra Energy Partners Pipelines, LLC (100% Class A;
   Managing Member)
     Meade Pipeline Investment Holdings, LLC (100%; Sole Member)
      Meade Pipeline Investment, LLC (100%; Sole Member)
        Meade Pipeline Co LLC (75%; Managing Member)
        Redwood Meade Pipeline, LLC (100%; Sole Member)
          Redwood Midstream, LLC (90%; Managing Member)
           Redwood Meade Midstream MPC, LLC (100%; Sole Member)
             Meade Pipeline Co LLC (15%; Member)
           River Road Interests LLC (100%; Sole Member)
             Meade Pipeline Co LLC (10%; Member)
        Redwood Midstream, LLC (10%; Member)
          Redwood Meade Midstream MPC, LLC (100%; Sole Member)
           Meade Pipeline Co LLC (15%; Member)
          River Road Interests LLC (100%; Sole Member)
           Meade Pipeline Co LLC (10%; Member)
 South Texas Midstream Holdings, LLC (100%; Sole Member)
   South Texas Midstream, LLC (100% Class A; Managing Member)
     NET Midstream, LLC (100%; Sole Member)
      NET General Partners, LLC (100%; Sole Member)
        Eagle Ford Midstream, LP (0.1%; General Partner)
        LaSalle Pipeline, LP (0.1%; General Partner)
        Mission Natural Gas Company, LP (0.1%; General Partner)
        Mission Valley Pipeline Company, LP (0.1%; General
        Partner)
        Monument Pipeline, LP (0.1%; General Partner)
        NET Mexico Pipeline, LP (0.1%; General Partner)
          NET Mexico Pipeline Partners, LLC (90%; Member)
        Red Gate Pipeline, LP (0.1%; General Partner)
        South Shore Pipeline L.P. (0.1%; General Partner)
      NET Pipeline Holdings LLC (100%; Sole Member)
        Eagle Ford Midstream, LP (99.9%; Limited Partner)
        LaSalle Pipeline, LP (99.9%; Limited Partner)
        Mission Natural Gas Company, LP (99.9%; Limited
        Mission Valley Pipeline Company, LP (99.9%; Limited
        Partner)
        Monument Pipeline, LP (99.9%; Limited Partner)
        NET Mexico Pipeline, LP (99.9%; Limited Partner)
          NET Mexico Pipeline Partners, LLC (90%; Member)
        Red Gate Pipeline, LP (99.9%; Limited Partner)
        South Shore Pipeline L.P. (99.9%; Limited Partner)
Palo Duro Wind Portfolio, LLC (100%; Sole Member)
 Palo Duro Wind Project Holdings, LLC (100%; Sole Member)
```

```
Palo Duro Wind Energy, LLC (100%; Class A Member)
        Palo Duro Wind Interconnection Services, LLC (88%; Managing
   Shafter Solar Portfolio, LLC (100%; Sole Member)
     Shafter Solar Holdings, LLC (100%; Sole Member)
      Shafter Solar, LLC (100%; Sole Member)
NextEra Energy Operating Partners, LP (Limited Partner)
 NextEra Energy US Partners Holdings, LLC (100%; Sole Member)
   Elk City Wind Holdings, LLC (100%; Sole Member)
   Genesis Purchaser Holdings, LLC (100%; Sole Member)
     Genesis Purchaser, LLC (100%; Sole Member)
      Genesis Solar Funding Holdings, LLC (100%; Sole Member)
        Genesis Solar Funding, LLC (100%; Sole Member)
          Genesis Solar Holdings, LLC (31.5131%; Class B Member)
           Elk City Wind, LLC (100%; Sole Member)
           Genesis Solar, LLC (100%; Sole Member)
             NextEra Desert Center Blythe, LLC (50%; Member)
           Golden Plains Class A Holdings, LLC (100%; Sole Member)
             Golden Plains, LLC (100%; Class A Member)
               Baldwin Wind Energy, LLC (100%; Sole Member)
               Northern Colorado Wind Energy Center II, LLC (100%;
               Sole Member)
                Northern Colorado Interconnect, LLC (12.9%;
                Member)
               Northern Colorado Wind Energy Center, LLC (100%;
               Sole Member)
                Northern Colorado Interconnect, LLC (87.1%;
                Managing Member)
               Wilmot Energy Center, LLC (100%; Sole Member)
           Pine Brooke Class A Holdings, LLC (40%; Class C Member)
             Pine Brooke, LLC (100%; Class A Member)
               Blue Summit III Wind, LLC (100%; Sole Member)
                 Blue Summit Interconnection, LLC (25%; Member)
               Harmony Florida Solar, LLC (100%; Sole Member)
               Ponderosa Wind, LLC (100%; Sole Member)
               Saint Solar, LLC (100%; Sole Member)
               Sanford Airport Solar, LLC (100%; Sole Member)
               Soldier Creek Wind, LLC (100%; Sole Member)
               Taylor Creek Solar, LLC (100%; Sole Member)
          Genesis Solar Holdings, LLC (100%; Class A Member)
           Elk City Wind, LLC (100%; Sole Member)
           Genesis Solar, LLC (100%; Sole Member)
             NextEra Desert Center Blythe, LLC (50%; Member)
           Golden Plains Class A Holdings, LLC (100%; Sole Member)
             Golden Plains, LLC (100%; Class A Member)
               Baldwin Wind Energy, LLC (100%; Sole Member)
               Northern Colorado Wind Energy Center II, LLC (100%;
               Sole Member)
                Northern Colorado Interconnect, LLC (12.9%;
               Northern Colorado Wind Energy Center, LLC (100%;
               Sole Member)
```

```
Northern Colorado Interconnect, LLC (87.1%;
             Managing Member)
           Wilmot Energy Center, LLC (100%; Sole Member)
        Pine Brooke Class A Holdings, LLC (40%; Class C Member)
          Pine Brooke, LLC (100%; Class A Member)
           Blue Summit III Wind, LLC (100%; Sole Member)
             Blue Summit Interconnection, LLC (25%; Member)
           Harmony Florida Solar, LLC (100%; Sole Member)
           Ponderosa Wind, LLC (100%; Sole Member)
           Saint Solar, LLC (100%; Sole Member)
           Sanford Airport Solar, LLC (100%; Sole Member)
           Soldier Creek Wind, LLC (100%; Sole Member)
           Taylor Creek Solar, LLC (100%; Sole Member)
Mountain Prairie Wind Holdings, LLC (100%; Sole Member)
 Mountain Prairie Wind, LLC (100%; Sole Member)
   Northern Colorado Wind Energy, LLC (100%; Sole Member)
NextEra Energy Partners Acquisitions, LLC (100%; Sole Member)
 Baldwin Wind Holdings, LLC (100%; Sole Member)
   Baldwin Wind, LLC (100%; Sole Member)
 Bayhawk Wind Portfolio, LLC (100%; Sole Member)
   Bayhawk Wind Holdings, LLC (100%; Sole Member)
     Bayhawk Wind, LLC (100%; Class A Member)
      Cedar Bluff Wind, LLC (100%; Sole Member)
      Golden Hills Wind, LLC (100%; Sole Member)
        Golden Hills Interconnection, LLC (67.6%; Managing
        Member)
 Golden Plains Funding, LLC (100%; Sole Member)
 Golden West Wind Holdings, LLC (100%; Sole Member)
   Golden West Power Partners, LLC (100%; Class A Member)
 Javelina Wind Funding, LLC (100%; Sole Member)
   Javelina Wind Energy Holdings, LLC (100%; Class A Member)
     Javelina Wind Energy, LLC (100%; Sole Member)
      Javelina Interconnection, LLC (55%; Managing Member)
 Mammoth Plains Wind Project Holdings, LLC (100%; Sole Member)
   Mammoth Plains Wind Project, LLC (100%; Class A Member)
 Meadowlark Wind Holdings, LLC (100%; Sole Member)
   Meadowlark Wind, LLC (100%; Sole Member)
    FPL Energy Stateline Holdings, L.L.C. (100%; Sole Member)
 NEP Renewables Holdings II, LLC (100%; Sole Member)
   NEP Renewables II, LLC (100% Class A; Managing Member)
     Ashtabula Wind II, LLC (100%; Sole Member)
     Ashtabula Wind III, LLC (100%; Sole Member)
     FPL Energy Vansycle L.L.C. (100%; Sole Member)
     Garden Wind, LLC (100%; Sole Member)
     Perrin Ranch Wind, LLC (100%; Sole Member)
     Rosmar Portfolio, LLC (100%; Sole Member)
      Rosmar Holdings, LLC (100% Class C; Member)
        Marshall Solar, LLC (100%; Sole Member)
        Roswell Solar, LLC (100%; Sole Member)
          Roswell Solar Holdings, LLC (100%; Sole Member)
     SSSS Holdings, LLC (100%; Sole Member)
```

```
Silver State South Solar, LLC (49.99%; Managing Member)
      Silver State Solar Power South, LLC (100%; Sole Member)
   Tuscola Bay Wind, LLC (100%; Sole Member)
   White Oak Energy Holdings, LLC (100%; Sole Member)
     White Oak Energy LLC (100%; Sole Member)
NEP Renewables Holdings, LLC (100%; Sole Member)
 NEP Renewables, LLC (100% Class A; Managing Member)
   Breckinridge Wind Class A Holdings, LLC (100%; Sole Member)
     Breckinridge Wind Project, LLC (100%; Class A Member)
   Carousel Wind Holdings, LLC (100%; Sole Member)
     Carousel Wind Farm, LLC (100%; Class A Member)
   Monarch Wind Holdings, LLC (100%; Sole Member)
     Monarch Wind, LLC (100%; Class A Member)
      Javelina Wind Holdings II, LLC (100%; Sole Member)
        Javelina Wind Energy II, LLC (100%; Sole Member)
          Javelina Interconnection, LLC (45%; Member)
      Rush Springs Wind Energy, LLC (100%; Sole Member)
   Mountain View Solar Holdings, LLC (100%; Sole Member)
     Mountain View Solar, LLC (100%; Sole Member)
   Pacific Plains Wind Class A Holdings, LLC (100%; Sole
   Member)
     Pacific Plains Wind, LLC (100%; Class A Member)
      Cottonwood Wind Project Holdings, LLC (100%; Sole
      Member)
        Cottonwood Wind Project, LLC (100%; Sole Member)
      Golden Hills North Wind, LLC (100%; Sole Member)
        Golden Hills Interconnection, LLC (32.4%; Member)
      NextEra Energy Bluff Point, LLC (100%; Sole Member)
   Palomino Wind Holdings, LLC (100%; Sole Member)
     Palomino Wind, LLC (100%; Class A Member)
      Kingman Wind Energy I, LLC (100%; Sole Member)
      Kingman Wind Energy II, LLC (100%; Sole Member)
      Prairie View Wind Holdings, LLC (100%; Sole Member)
        Ninnescah Wind Energy LLC (100%; Sole Member)
NextEra Desert Sunlight Holdings, LLC (99.8%; Member)
 Desert Sunlight Investment Holdings, LLC (50%; Managing
 Member)
   Desert Sunlight Holdings, LLC (100%; Sole Member)
     Desert Sunlight 250, LLC (100%; Sole Member)
     Desert Sunlight 300, LLC (100%; Sole Member)
Nokota Wind Holdings, LLC (100%; Sole Member)
 Nokota Wind, LLC (100%; Class A Member)
   Brady Wind II, LLC (100%; Sole Member)
     Brady Interconnection, LLC (50%; Member)
   Brady Wind, LLC (100%; Sole Member)
     Brady Interconnection, LLC (50%; Managing Member)
Seiling Wind Investments, LLC (100%; Sole Member)
 Seiling Wind Holdings, LLC (100%; Sole Member)
   Seiling Wind Portfolio, LLC (100%; Class A Member)
     Seiling Wind II, LLC (100%; Sole Member)
      Seiling Wind Interconnection Services, LLC (33%;
      Member)
```

```
Seiling Wind, LLC (100%; Sole Member)
        Seiling Wind Interconnection Services, LLC (67%;
        Managing Member)
NextEra Energy Partners Constructors, LLC (100%; Sole Member)
NextEra Energy Partners Solar Acquisitions, LLC (100%; Sole
Member)
 Adelanto CA II, LLC (100%; Sole Member)
   Adelanto Solar Funding, LLC (50.01%; Member)
     Adelanto Solar Holdings, LLC (100%; Sole Member)
      Adelanto Solar II, LLC (100%; Sole Member)
      Adelanto Solar, LLC (100%; Sole Member)
 McCoy CA II, LLC (100%; Sole Member)
   McCoy Solar Holdings, LLC (50.01%; Member)
     McCoy Solar Funding, LLC (100%; Sole Member)
      McCoy Solar, LLC (100%; Sole Member)
        NextEra Desert Center Blythe, LLC (50%; Member)
NextEra Energy Partners Ventures, LLC (100%; Sole Member)
 NEP DC Holdings, LLC (100%; Sole Member)
   Dos Caminos, LLC (50%; Member)
 NET Holdings Management, LLC (100%; Sole Member)
 NextEra Energy Partners Pipelines Holdings, LLC (100%; Sole
 Member)
   NextEra Energy Partners Pipelines, LLC (100% Class A;
   Managing Member)
    Meade Pipeline Investment Holdings, LLC (100%; Sole Member)
      Meade Pipeline Investment, LLC (100%; Sole Member)
        Meade Pipeline Co LLC (75%; Managing Member)
        Redwood Meade Pipeline, LLC (100%; Sole Member)
          Redwood Midstream, LLC (90%; Managing Member)
           Redwood Meade Midstream MPC, LLC (100%; Sole Member)
             Meade Pipeline Co LLC (15%; Member)
           River Road Interests LLC (100%; Sole Member)
             Meade Pipeline Co LLC (10%; Member)
        Redwood Midstream, LLC (10%; Member)
          Redwood Meade Midstream MPC, LLC (100%; Sole Member)
           Meade Pipeline Co LLC (15%; Member)
          River Road Interests LLC (100%; Sole Member)
           Meade Pipeline Co LLC (10%; Member)
 South Texas Midstream Holdings, LLC (100%; Sole Member)
   South Texas Midstream, LLC (100% Class A; Managing Member)
     NET Midstream, LLC (100%; Sole Member)
      NET General Partners, LLC (100%; Sole Member)
        Eagle Ford Midstream, LP (0.1%; General Partner)
        LaSalle Pipeline, LP (0.1%; General Partner)
        Mission Natural Gas Company, LP (0.1%; General Partner)
        Mission Valley Pipeline Company, LP (0.1%; General
        Partner)
        Monument Pipeline, LP (0.1%; General Partner)
        NET Mexico Pipeline, LP (0.1%; General Partner)
          NET Mexico Pipeline Partners, LLC (90%; Member)
        Red Gate Pipeline, LP (0.1%; General Partner)
        South Shore Pipeline L.P. (0.1%; General Partner)
      NET Pipeline Holdings LLC (100%; Sole Member)
        Eagle Ford Midstream, LP (99.9%; Limited Partner)
```

```
LaSalle Pipeline, LP (99.9%; Limited Partner)
                    Mission Natural Gas Company, LP (99.9%; Limited
                    Partner)
                    Mission Valley Pipeline Company, LP (99.9%; Limited
                    Partner)
                    Monument Pipeline, LP (99.9%; Limited Partner)
                    NET Mexico Pipeline, LP (99.9%; Limited Partner)
                     NET Mexico Pipeline Partners, LLC (90%; Member)
                    Red Gate Pipeline, LP (99.9%; Limited Partner)
                    South Shore Pipeline L.P. (99.9%; Limited Partner)
           Palo Duro Wind Portfolio, LLC (100%; Sole Member)
             Palo Duro Wind Project Holdings, LLC (100%; Sole Member)
               Palo Duro Wind Energy, LLC (100%; Class A Member)
                 Palo Duro Wind Interconnection Services, LLC (88%; Managing
                Member)
            Shafter Solar Portfolio, LLC (100%; Sole Member)
             Shafter Solar Holdings, LLC (100%; Sole Member)
               Shafter Solar, LLC (100%; Sole Member)
NextEra Energy Seabrook, LLC (100%; Sole Member)
NextEra Energy Services Holdings, LLC (100%; Sole Member)
 GEXA Energy GP, LLC (100%; Sole Member)
   Gexa Energy, LP (1%; General Partner)
     Gexa Energy Solutions, LLC (100%; Sole Member)
 NextEra Energy Services, LLC (100%; Sole Member)
   Frontier Utilities Intermediate Holding Company, LLC (100%; Sole Member)
     Frontier Utilities Northeast LLC (100%; Sole Member)
     Frontier Utilities, LLC (100%; Sole Member)
   Gexa Energy California, LLC (100%; Sole Member)
   Gexa Energy, LP (99%; Limited Partner)
     Gexa Energy Solutions, LLC (100%; Sole Member)
   NextEra Energy Services Arizona, LLC (100%; Sole Member)
   NextEra Energy Services Connecticut, LLC (100%; Sole Member)
   NextEra Energy Services Delaware, LLC (100%; Sole Member)
   NextEra Energy Services District of Columbia, LLC (100%; Sole Member)
   NextEra Energy Services Illinois, LLC (100%; Sole Member)
   NextEra Energy Services Maine, LLC (100%; Sole Member)
   NextEra Energy Services Maryland, LLC (100%; Sole Member)
   NextEra Energy Services Massachusetts, LLC (100%; Sole Member)
   NextEra Energy Services New Hampshire, LLC (100%; Sole Member)
   NextEra Energy Services New Jersey, LLC (100%; Sole Member)
   NextEra Energy Services New York, LLC (100%; Sole Member)
   NextEra Energy Services Ohio, LLC (100%; Sole Member)
   NextEra Energy Services Pennsylvania, LLC (100%; Sole Member)
   NextEra Energy Services Rhode Island, LLC (100%; Sole Member)
   Power Wizard, LLC (100%; Sole Member)
 NextEra Energy Solutions, LLC (100%; Sole Member)
NextEra Energy Solar Development, LLC (100%; Sole Member)
NextEra Energy Solar Holdings, LLC (100%; Sole Member)
NextEra Energy Victory Solar I, LLC (100%; Sole Member)
NextEra QOF Holdco, LLC (100%; Sole Member)
 NextEra Energy Qualified Opportunity Fund III, LLC (1%; Sole Member)
 NextEra Qualified Opportunity Fund II, LLC (1%; Managing Member)
   NextEra Energy Qualified Opportunity Zone Business III, LLC (99%;
   Member)
```

```
Quitman II Solar, LLC (100%; Sole Member)
NextEra Qualified Opportunity Fund II, LLC (99%; Member)
 NextEra Energy Qualified Opportunity Zone Business III, LLC (99%; Member)
   Quitman II Solar, LLC (100%; Sole Member)
NextEra Registered Agency, LLC (100%; Sole Member)
North American Power Systems Solar, LLC (100%; Sole Member)
North Fork Wind Farm, LLC (100%; Sole Member)
North Park Energy, LLC (100%; Sole Member)
 Cortland Energy Center, LLC (100%; Sole Member)
 East Light Energy Center, LLC (100%; Sole Member)
 East Point Energy Center, LLC (100%; Sole Member)
 Excelsior Energy Center, LLC (100%; Sole Member)
 High River Energy Center, LLC (100%; Sole Member)
 North Side Energy Center, LLC (100%; Sole Member)
 Trelina Solar Energy Center, LLC (100%; Sole Member)
 Watkins Glen Solar Energy Center, LLC (100%; Sole Member)
North Sky River Energy Holdings, LLC (100%; Sole Member)
North Sky River Land Holdings, LLC (100%; Sole Member)
Northern Colorado Holdings, LLC (100%; Sole Member)
 Carousel Wind II, LLC (100%; Sole Member)
 Centennial Wind Holdings, LLC (100%; Sole Member)
   Centennial Wind Funding, LLC (100%; Sole Member)
     Centennial Wind, LLC (100%; Class A Member)
      Limon Wind II, LLC (100%; Sole Member)
      Limon Wind, LLC (100%; Sole Member)
 Golden West Power Partners II, LLC (100%; Sole Member)
 Great Plains Wind Funding, LLC (100%; Sole Member)
   Great Plains Wind Holdings, LLC (100%; Sole Member)
     Great Plains Wind Class A Holdings, LLC (100%; Sole Member)
      Great Plains Wind, LLC (5% Class A; Managing Member)
        Bronco Plains Wind, LLC (100%; Sole Member)
        Crowned Ridge Wind, LLC (100%; Sole Member)
          Crowned Ridge Interconnection, LLC (50%; Managing Member)
   Great Plains Wind Portfolio, LLC (100%; Sole Member)
     Great Plains Wind, LLC (95%; Class A Member)
      Bronco Plains Wind, LLC (100%; Sole Member)
      Crowned Ridge Wind, LLC (100%; Sole Member)
        Crowned Ridge Interconnection, LLC (50%; Managing Member)
 Limon Wind III Funding, LLC (100%; Sole Member)
   Limon Wind III Holdings, LLC (100%; Sole Member)
     Limon Wind III, LLC (100%; Class A Member)
 Mountain Sunrise Funding, LLC (100%; Sole Member)
   Mountain Sunrise Portfolio, LLC (100%; Sole Member)
     Mountain Sunrise Solar, LLC (100%; Class A Member)
      Bluebell Solar, LLC (100%; Sole Member)
        Capricorn Bell Interconnection, LLC (25%; Member)
      Coolidge Solar I, LLC (100%; Sole Member)
      Titan Solar, LLC (100%; Sole Member)
 Neptune Energy Center, LLC (100%; Sole Member)
 Niyol Wind, LLC (100%; Sole Member)
 Rosales Solar Partners, LLC (100%; Sole Member)
   Rosales Solar Funding, LLC (1%; Member)
     Rosales Solar Holdings, LLC (100%; Sole Member)
      Dougherty County Solar LLC (100%; Sole Member)
```

```
Grazing Yak Solar, LLC (100%; Sole Member)
      Quitman Solar, LLC (100%; Sole Member)
 Thunder Wolf Energy Center, LLC (100%; Sole Member)
Northern Cross Investments, Inc. (100%; Shareholder)
Northern Frontier Wind Holding, LLC (100%; Sole Member)
 Northern Frontier Wind Funding, LLC (100%; Sole Member)
   Northern Frontier Wind, LLC (100%; Sole Member)
     FPL Energy Oliver Wind I, LLC (100%; Sole Member)
     Logan Energy Holdings, LLC (100%; Sole Member)
      Logan Wind Energy LLC (100%; Sole Member)
        Peetz Logan Interconnect, LLC (50%; Member)
Northwest Wind Holdings, LLC (100%; Sole Member)
Nutmeg Solar Funding, LLC (100%; Sole Member)
 Nutmeg Solar Holdings, LLC (1%; Member)
   Nutmeg Solar, LLC (100%; Sole Member)
Nutmeg Solar Holdings, LLC (99%; Member)
 Nutmeg Solar, LLC (100%; Sole Member)
OTG, LLC (100%; Sole Member)
Oklahoma Wind Portfolio, LLC (100%; Sole Member)
Oleander Holdings, LLC (100%; Sole Member)
 Oleander Power Project GP, LLC (100%; Sole Member)
   Oleander Power Project, Limited Partnership (1%; General Partner)
 Oleander Power Project LP, LLC (100%; Sole Member)
   Oleander Power Project, Limited Partnership (99%; Limited Partner)
Orange Grove Title Holdings, LLC (100%; Sole Member)
 Orange Grove Title, LLC (100%; Sole Member)
Ord Mountain Solar, LLC (100%; Sole Member)
Osborn Wind II, LLC (100%; Sole Member)
Osceola Windpower II, LLC (100%; Sole Member)
Osceola Windpower, LLC (100%; Sole Member)
Oslo Wind Acquisition, LLC (100%; Sole Member)
 Oslo Wind, LLC (100%; Sole Member)
PNR Wind Holdings, LLC (100%; Sole Member)
PWEC, LLC (100%; Sole Member)
Palmetto Vines Solar, LLC (100%; Sole Member)
Palo Duro Wind Energy II, LLC (100%; Sole Member)
 Palo Duro Wind Interconnection Services, LLC (12%; Member)
Palo Duro Wind Holdings SellCo, LLC (100%; Sole Member)
Pamplico-Florence Solar, LLC (100%; Sole Member)
Pana Solar, LLC (100%; Sole Member)
Pandora Solar, LLC (100%; Sole Member)
Paradise Solar Urban Renewal, L.L.C. (100%; Sole Member)
Paxton Solar, LLC (100%; Sole Member)
Peace Garden Wind Holdings, LLC (100%; Sole Member)
 Peace Garden Wind Funding, LLC (100%; Sole Member)
   Peace Garden Wind, LLC (100%; Sole Member)
     Wilton Wind II, LLC (100%; Sole Member)
Pee Dee Solar Center, LLC (100%; Sole Member)
Pennsylvania Windfarms, LLC (100%; Sole Member)
Penobscot Wind, LLC (100%; Sole Member)
Penta Wind Holding, LLC (100%; Sole Member)
 Penta Wind, LLC (100%; Sole Member)
   Central States Wind Holdings, LLC (100%; Sole Member)
     Central States Wind, LLC (100%; Sole Member)
```

```
High Majestic Wind Energy Center, LLC (100%; Sole Member)
      Wessington Wind Energy Center, LLC (100%; Sole Member)
   Heartland Wind Holding II, LLC (100%; Sole Member)
     Heartland Wind II, LLC (100%; Sole Member)
      Ashtabula Wind, LLC (100%; Sole Member)
      Story Wind, LLC (100%; Sole Member)
Pheasant Run Wind Holdings II, LLC (100%; Sole Member)
Pheasant Run Wind Holdings, LLC (100%; Sole Member)
 Pheasant Run Wind, LLC (100%; Sole Member)
Piedmont Solar, LLC (100%; Sole Member)
Pinal Central Energy Center Holdings, LLC (100%; Sole Member)
 Pinal Central Energy Center, LLC (100%; Sole Member)
Pinehurst Solar, LLC (100%; Sole Member)
Pinewood Solar, LLC (100%; Sole Member)
Pioneer Plains Wind Funding, LLC (100%; Sole Member)
 Pioneer Plains Wind Holdings, LLC (100%; Sole Member)
   Pioneer Plains Wind, LLC (100%; Class A Member)
     Blackwell Wind, LLC (100%; Sole Member)
     Minco Wind III, LLC (100%; Sole Member)
      Minco IV & V Interconnection, LLC (27.04%; Managing Member)
Pocomoke Solar, LLC (100%; Sole Member)
Poinsett Solar, LLC (100%; Sole Member)
Point Beach Solar, LLC (100%; Sole Member)
Port Royal Solar, LLC (100%; Sole Member)
Porta del Sol Solar, LLC (100%; Sole Member)
 Cabo Solar Farm, LLC (100%; Sole Member)
 Moca Solar Farm, LLC (100%; Sole Member)
 North Coast Solar, LLC (100%; Sole Member)
Pretty Prairie Wind, LLC (100%; Sole Member)
Proxima Solar Holdings, LLC (100%; Sole Member)
 Beltran Solar, LLC (100%; Sole Member)
 Crow Creek Solar, LLC (100%; Sole Member)
 Proxima Solar, LLC (100%; Sole Member)
Reclaim Wind Holdings, LLC (100%; Sole Member)
Red Bluff Solar, LLC (100%; Sole Member)
Red Brick Road, LLC (100%; Sole Member)
Red Butte Wind Holdings, LLC (100%; Sole Member)
 Red Butte Wind, LLC (100%; Sole Member)
   Red Butte Transmission Line, LLC (100%; Sole Member)
Red Hill Solar, LLC (100%; Sole Member)
Red Raider Wind Holdings, LLC (100%; Sole Member)
 Red Raider Wind, LLC (100%; Sole Member)
Red River Solar, LLC (100%; Sole Member)
Red River Wind Funding, LLC (100%; Sole Member)
 Red River Wind Holdings, LLC (100%; Sole Member)
   Red River Wind, LLC (100%; Class A Member)
     Blue Summit Wind, LLC (100%; Sole Member)
     Wolf Ridge Wind, LLC (100%; Sole Member)
Red Sky Portfolio, LLC (100%; Sole Member)
 Red Sky Solar Funding, LLC (100%; Sole Member)
   Red Sky Solar Holdings, LLC (100%; Sole Member)
     Red Sky Solar Class A Holdings, LLC (100%; Sole Member)
      Red Sky Solar, LLC (100%; Class A Member)
        Blythe Solar III, LLC (100%; Sole Member)
```

```
NextEra Blythe Solar Energy Center, LLC (25%; Member)
        Blythe Solar IV, LLC (100%; Sole Member)
          NextEra Blythe Solar Energy Center, LLC (25%; Member)
Redwood Trails Portfolio, LLC (100%; Sole Member)
 Redwood Trails Wind Holdings, LLC (100%; Sole Member)
   Redwood Trails Wind, LLC (100%; Sole Member)
    Butler Ridge Wind Energy Center, LLC (100%; Sole Member)
    FPL Energy Montezuma Wind, LLC (100%; Sole Member)
    Minco Wind II, LLC (100%; Sole Member)
      Minco Wind Interconnection Services, LLC (50%; Member)
Renewable Choice Services, LLC (100%; Sole Member)
Renewable Portfolio Holdings, LLC (100%; Sole Member)
 NEP US SellCo, LLC (100%; Sole Member)
   Rosmar Class B Funding, LLC (100%; Sole Member)
    Rosmar Class B Holdings, LLC (100%; Sole Member)
      Rosmar Holdings, LLC (100% Class B; Member)
        Marshall Solar, LLC (100%; Sole Member)
        Roswell Solar, LLC (100%; Sole Member)
          Roswell Solar Holdings, LLC (100%; Sole Member)
 Pine Brooke Funding, LLC (100%; Sole Member)
   Pine Brooke Class A Holdings, LLC (10%; Class A Member)
    Pine Brooke, LLC (100%; Class A Member)
      Blue Summit III Wind, LLC (100%; Sole Member)
        Blue Summit Interconnection, LLC (25%; Member)
      Harmony Florida Solar, LLC (100%; Sole Member)
      Ponderosa Wind, LLC (100%; Sole Member)
      Saint Solar, LLC (100%; Sole Member)
      Sanford Airport Solar, LLC (100%; Sole Member)
      Soldier Creek Wind, LLC (100%; Sole Member)
      Taylor Creek Solar, LLC (100%; Sole Member)
 SIP SellCo, LLC (100%; Sole Member)
 Solar Holdings Portfolio 12, LLC (1%; Class B Member)
   Chicot Solar Holdings, LLC (100%; Sole Member)
     Chicot Solar, LLC (100%; Sole Member)
   DG Portfolio 2019 Holdings, LLC (100%; Sole Member)
    DG Portfolio 2019, LLC (100%; Sole Member)
      DG Amaze, LLC (100%; Sole Member)
      DG California Solar, LLC (100%; Sole Member)
      DG Colorado Solar, LLC (100%; Sole Member)
      DG LF Solar, LLC (100%; Sole Member)
      DG Minnesota CSG 1, LLC (100%; Sole Member)
      DG Minnesota CSG, LLC (100%; Sole Member)
      DG New Jersey Solar, LLC (100%; Sole Member)
      DG New York Solar, LLC (100%; Sole Member)
      DG Northeast Solar, LLC (100%; Sole Member)
      DG SUNY Solar 1, LLC (100%; Sole Member)
      DG Southwest Solar Portfolio 2019, LLC (100%; Sole Member)
      HL Solar LLC (100%; Sole Member)
   DG Waipio, LLC (100% Sole Member)
     Pacific Energy Solutions LLC (100%; Sole Member)
   W2 Solar Holdings, LLC (100%; Sole Member)
     Sierra Solar Funding, LLC (100%; Sole Member)
      Sierra Solar Holdings, LLC (100%; Sole Member)
        Westside Solar, LLC (100%; Sole Member)
```

```
Whitney Point Solar, LLC (100%; Sole Member)
Resurgence Solar I, LLC (100%; Sole Member)
Retail Consulting Holdco, LLC (100%; Sole Member)
 Retail Consulting Project Co. 1, LLC (100%; Sole Member)
   Premier Power Solutions, LLC (100%; Sole Member)
 Retail Consulting Project Co. 2, LLC (100%; Sole Member)
   Usource, Inc. (100%; Shareholder)
     Usource, L.L.C. (100%; Sole Member)
 Retail Consulting Project Co. 3, LLC (100%; Sole Member)
Rising Star Solar Holdings, LLC (100%; Sole Member)
 Rising Star Solar, LLC (100%; Sole Member)
Riverline Energy Center, LLC (100%; Sole Member)
Roadrunner Solar Portfolio Holdings, LLC (100%; Sole Member)
 Roadrunner Solar Portfolio, LLC (100%; Sole Member)
Rocksdrift Energy Center, LLC (100%; Sole Member)
Rodeo Wind Funding, LLC (100%; Sole Member)
 Rodeo Wind Holdings, LLC (100%; Sole Member)
   Rodeo Wind Class A Holdings, LLC (100%; Sole Member)
    Rodeo Wind, LLC (100%; Class A Member)
      Cedar Springs Wind III, LLC (100%; Sole Member)
      Mohave County Wind Farm LLC (100%; Sole Member)
      NextEra Energy Qualified Opportunity Zone Business I, LLC (100%;
      Class B Member)
        Cedar Springs Wind, LLC (100%; Sole Member)
      Roundhouse Renewable Energy, LLC (100%; Sole Member)
Rosales Solar Funding, LLC (99%; Managing Member)
 Rosales Solar Holdings, LLC (100%; Sole Member)
   Dougherty County Solar LLC (100%; Sole Member)
   Grazing Yak Solar, LLC (100%; Sole Member)
   Quitman Solar, LLC (100%; Sole Member)
Rose Wind Funding, LLC (100%; Sole Member)
 Rose Wind Holdings, LLC (100%; Sole Member)
   Rose Wind Class A Holdings, LLC (100%; Sole Member)
    Rose Wind, LLC (100%; Class A Member)
      Cerro Gordo Wind, LLC (100%; Sole Member)
      Jordan Creek Wind Farm LLC (100%; Sole Member)
      Northern Divide Wind, LLC (100%; Sole Member)
      Wheatridge Wind II, LLC (100%; Sole Member)
        Wheatridge Interconnection, LLC (28.17%; Member)
Rosmar Class A Funding, LLC (100%; Sole Member)
 Rosmar Class A Holdings, LLC (100%; Sole Member)
   Rosmar Holdings, LLC (100% Class A; Managing Member)
    Marshall Solar, LLC (100%; Sole Member)
    Roswell Solar, LLC (100%; Sole Member)
      Roswell Solar Holdings, LLC (100%; Sole Member)
Roundhouse Renewables Holdings, LLC (100%; Sole Member)
Route 66 Solar Energy Center, LLC (100%; Sole Member)
 Route 66 Solar Holdings, LLC (100%; Sole Member)
Rush Springs Energy Storage, LLC (100%; Sole Member)
Rush Springs Wind Expansion, LLC (100%; Sole Member)
S4 Funding, LLC (100%; Sole Member)
 S4 Funding Holdings, LLC (100%; Sole Member)
   Silver State South Solar, LLC (50.01%; Member)
     Silver State Solar Power South, LLC (100%; Sole Member)
```

```
SIP Management, LLC (100%; Sole Member)
SR Wind Holdings, LLC (100%; Sole Member)
 Sky River Wind, LLC (100%; Sole Member)
Saint Solar II, LLC (100%; Sole Member)
Sand Hill Energy Center, LLC (100%; Sole Member)
Sandy Solar, LLC (100%; Sole Member)
Searcy Solar, LLC (100%; Sole Member)
Sebree Solar, LLC (100%; Sole Member)
Sentry Solar, LLC (100%; Sole Member)
Shamrock Wind, LLC (100%; Sole Member)
Shaw Creek Funding, LLC (100%; Sole Member)
 Shaw Creek Solar Holdings, LLC (99%; Managing Member)
   Shaw Creek Solar, LLC (100%; Sole Member)
Shaw Creek Investments, LLC (100%; Sole Member)
 Shaw Creek Solar Holdings, LLC (1%; Member)
   Shaw Creek Solar, LLC (100%; Sole Member)
Shellman Solar, LLC (100%; Sole Member)
Sholes Wind Funding, LLC (100%; Sole Member)
 Sholes Wind Holdings, LLC (100%; Sole Member)
   Sholes Wind Class A Holdings, LLC (100%; Sole Member)
     Sholes Wind, LLC (5% Class A; Managing Member)
 Sholes Wind Portfolio, LLC (100%; Sole Member)
   Sholes Wind, LLC (95%; Class A Member)
Silver Maple Wind, LLC (100%; Sole Member)
Silverline Energy Center, LLC (100%; Sole Member)
Sirius Solar, LLC (100%; Sole Member)
Skeleton Creek Energy Center, LLC (100%; Sole Member)
Sky River Wind Holdings, LLC (100%; Sole Member)
 Sky River LLC (100%; Sole Member)
Skylight Solar, LLC (100%; Sole Member)
Solar Holdings SellCo, LLC (100%; Sole Member)
 Adelanto CA I, LLC (100%; Sole Member)
   Adelanto Solar Funding, LLC (49.99%; Managing Member)
    Adelanto Solar Holdings, LLC (100%; Sole Member)
      Adelanto Solar II, LLC (100%; Sole Member)
      Adelanto Solar, LLC (100%; Sole Member)
 McCoy CA I, LLC (100%; Sole Member)
   McCoy Solar Holdings, LLC (49.99%; Managing Member)
    McCoy Solar Funding, LLC (100%; Sole Member)
      McCoy Solar, LLC (100%; Sole Member)
        NextEra Desert Center Blythe, LLC (50%; Member)
Sonoran Solar Energy, LLC (100%; Sole Member)
South Lake Solar, LLC (100%; Sole Member)
South Texas Gen-Tie, LLC (100%; Sole Member)
 Horse Ridge Wind Funding, LLC (100%; Sole Member)
   Horse Ridge Wind Holdings, LLC (100%; Sole Member)
    Horse Ridge Wind Class A Holdings, LLC (100%; Sole Member)
      Horse Ridge Wind, LLC (5% Class A; Managing Member)
        Cap Ridge Wind II, LLC (100%; Sole Member)
          Cap Ridge Interconnection, LLC (27%; Member)
        Horse Hollow Wind II, LLC (100%; Sole Member)
        Horse Hollow Wind IV, LLC (100%; Sole Member)
   Horse Ridge Wind Portfolio, LLC (100%; Sole Member)
    Horse Ridge Wind, LLC (95%; Class A Member)
```

```
Cap Ridge Wind II, LLC (100%; Sole Member)
        Cap Ridge Interconnection, LLC (27%; Member)
      Horse Hollow Wind II, LLC (100%; Sole Member)
      Horse Hollow Wind IV, LLC (100%; Sole Member)
 Lone Star Wind Holdings, LLC (100%; Sole Member)
   Lone Star Wind, LLC (100%; Sole Member)
    FPL Energy Post Wind GP, LLC (100%; Sole Member)
      Post Wind Farm LP (1%; General Partner)
    FPL Energy Post Wind LP, LLC (100%; Sole Member)
      Post Wind Farm LP (99%; Limited Partner)
 Palmwood Wind Funding, LLC (100%; Sole Member)
   Palmwood Wind Holdings, LLC (100%; Sole Member)
     Palmwood Wind Class A Holdings, LLC (100%; Sole Member)
      Palmwood Wind, LLC (100%; Class A Member)
        Horse Hollow Wind III, LLC (100%; Sole Member)
        Post Wind, LLC (100%; Sole Member)
   Palmwood Wind Portfolio, LLC (100%; Sole Member)
 Topaz Wind Funding, LLC (100%; Sole Member)
   Topaz Wind Holdings, LLC (100%; Sole Member)
     Topaz Wind Class A Holdings, LLC (100%; Sole Member)
      Topaz Wind, LLC (100%; Class A Member)
        Callahan Wind Divide, LLC (100%; Sole Member)
        Horse Hollow Wind I, LLC (100%; Sole Member)
Southern Grove Solar, LLC (100%; Sole Member)
Southland Solar, LLC (100%; Sole Member)
Southwest Solar Holdings, LLC (100%; Sole Member)
 Hatch Solar Energy Center I LLC (100%; Sole Member)
Southwest Wind Funding, LLC (100%; Sole Member)
 Southwest Wind Class A Holdings, LLC (100%; Sole Member)
   Langdon Wind, LLC (100%; Sole Member)
   Southwest Wind, LLC (100%; Class A Member)
     Elk City Renewables II, LLC (100%; Sole Member)
   Whiptail Wind, LLC (100%; Class A Member)
     Casa Mesa Wind, LLC (100%; Sole Member)
      Casa Mesa Wind Investments, LLC (100%; Sole Member)
    Langdon Renewables, LLC (100%; Sole Member)
    New Mexico Wind, LLC (100%; Sole Member)
      Pacific Power Investments, LLC (100%; Sole Member)
Spade Run, LLC (100%; Sole Member)
St. Landry Solar, LLC (100%; Sole Member)
Stagecoach-Cassatt Solar, LLC (100%; Sole Member)
Stanton Clean Energy, LLC (100%; Sole Member)
Stark Wind, LLC (100%; Sole Member)
Stateline Solar, LLC (100%; Sole Member)
Steel River Solar, LLC (100%; Sole Member)
Sterling Wind Funding, LLC (100%; Sole Member)
 Sterling Wind Holdings, LLC (100%; Sole Member)
   Sterling Wind Class A Holdings, LLC (100%; Sole Member)
     Sterling Wind, LLC (100%; Class A Member)
      Cap Ridge Wind I, LLC (100%; Sole Member)
        Cap Ridge Interconnection, LLC (39%; Managing Member)
      Cap Ridge Wind III, LLC (100%; Sole Member)
        Cap Ridge Interconnection, LLC (34%; Member)
      Cap Ridge Wind IV, LLC (100%; Sole Member)
```

```
Capricorn Bell Interconnection, LLC (50%; Managing Member)
Storey Bend Solar, LLC (100%; Sole Member)
Storey Energy Center, LLC (100%; Sole Member)
Stuttgart Solar Holdings, LLC (100%; Sole Member)
 Stuttgart Solar, LLC (100%; Sole Member)
Sullivan Street Investments, Inc. (100%; Shareholder)
Sumter County Solar, LLC (100%; Sole Member)
Swamp Fox Solar I, LLC (100%; Sole Member)
Sweetgrass Solar, LLC (100%; Sole Member)
Sycamore Solar, LLC (100%; Sole Member)
TET Holdings, LLC (100%; Sole Member)
Talladega Solar, LLC (100%; Sole Member)
Three Waters Wind Farm Holdings, LLC (100%; Sole Member)
 Three Waters Wind Farm, LLC (100%; Sole Member)
Tilton Heights Energy Center, LLC (100%; Sole Member)
Timberwolf Wind, LLC (100%; Sole Member)
Tower Associates, LLC (100%; Sole Member)
Trailblazer Wind Funding, LLC (100%; Sole Member)
 Trailblazer Wind Holdings, LLC (100%; Sole Member)
   Trailblazer Wind Class A Holdings, LLC (100%; Sole Member)
     Trailblazer Wind, LLC (100%; Class A Member)
      Blue Summit II Wind, LLC (100%; Sole Member)
        Blue Summit Interconnection, LLC (25%; Member)
      Javelina Wind Holdings III, LLC (100%; Sole Member)
        Torrecillas Wind Energy, LLC (100%; Sole Member)
          Torrecillas Interconnection, LLC (100%; Sole Member)
Tsuga Pine Wind Holdings, LLC (100%; Sole Member)
 Tsuga Pine Wind, LLC (100%; Sole Member)
Tuscola Wind III, LLC (100%; Sole Member)
Two Creeks Solar Holdings, LLC (100%; Sole Member)
 Two Creeks Solar, LLC (100%; Sole Member)
Umatilla Depot Solar, LLC (100%; Sole Member)
Valencia Energy Storage, LLC (100%; Sole Member)
Valley Farms Solar, LLC (100%; Sole Member)
Vansycle III Wind, LLC (100%; Sole Member)
Vaquero Wind Funding, LLC (100%; Sole Member)
 Vaquero Wind Holdings, LLC (100%; Sole Member)
   Vaquero Wind Class A Holdings, LLC (100%; Sole Member)
    Vaguero Wind, LLC (100%; Class A Member)
      Armadillo Flats Wind Project, LLC (100%; Sole Member)
      Bonita Wind, LLC (100%; Sole Member)
        Lorenzo Wind, LLC (100%; Sole Member)
        Wildcat Ranch Wind Project, LLC (100%; Sole Member)
Vasco Winds Holdings, LLC (100%; Sole Member)
 Vasco Winds, LLC (100%; Sole Member)
Victory Renewables, LLC (100%; Sole Member)
WPP 1993 Holdings, LLC (100%; Sole Member)
 Windpower Partners 1993, LLC (100%; Sole Member)
Wadley Solar, LLC (100%; Sole Member)
Walleye Wind, LLC (100%; Sole Member)
Washington County Solar, LLC (100%; Sole Member)
Washington Republic Wind, LLC (100%; Sole Member)
Watkins Glen Wind, LLC (100%; Sole Member)
Watonga Wind, LLC (100%; Sole Member)
```

```
Waymart Wind II, LLC (100%; Sole Member)
West Fork Wind, LLC (100%; Sole Member)
West Gardner Solar, LLC (100%; Sole Member)
West Hills Wind, LLC (100%; Sole Member)
West Memphis Solar II, LLC (100%; Sole Member)
West Memphis Solar, LLC (100%; Sole Member)
Western Wind Holdings, LLC (100%; Sole Member)
Wheatbelt Wind, LLC (100%; Sole Member)
Wheatridge Solar Energy Center, LLC (100%; Sole Member)
 Wheatridge Interconnection, LLC (7.04%; Member)
Wheatridge Wind Holdings, LLC (100%; Sole Member)
 Swaggart Energy Transmission, LLC (100%; Sole Member)
 Wheatridge East Wind, LLC (100%; Sole Member)
 Wheatridge Interconnection, LLC (64.79%; Managing Member)
 Wheatridge Wind Energy, LLC (100%; Sole Member)
White Mesa Holdings, LLC (100%; Sole Member)
 White Mesa Wind, LLC (100%; Sole Member)
White Rose Blanket, LLC (100%; Sole Member)
Whitehurst Solar, LLC (100%; Sole Member)
Wild Prairie Wind Holdings, LLC (100%; Sole Member)
 Wild Prairie Wind, LLC (100%; Sole Member)
Wildflower Wind Funding, LLC (100%; Sole Member)
 Wildflower Wind Holdings, LLC (100%; Sole Member)
   Wildflower Wind Class A Holdings, LLC (100%; Sole Member)
    Wildflower Wind, LLC (5% Class A; Managing Member)
      Ashtabula Wind I, LLC (100%; Sole Member)
      Wessington Springs Wind, LLC (100%; Sole Member)
      Wilton Wind Energy II, LLC (100%; Sole Member)
 Wildflower Wind Portfolio, LLC (100%; Sole Member)
   Wildflower Wind, LLC (95%; Class A Member)
     Ashtabula Wind I, LLC (100%; Sole Member)
    Wessington Springs Wind, LLC (100%; Sole Member)
    Wilton Wind Energy II, LLC (100%; Sole Member)
Wildwood Solar, LLC (100%; Sole Member)
Wilsonville Solar, LLC (100%; Sole Member)
Wilton Wind IV, LLC (100%; Sole Member)
Winchendon Energy Center, LLC (100%; Sole Member)
Wind Holdings, Inc. (100%; Shareholder)
 NextEra Analytics, Inc. (100%; Shareholder)
Windpower Partners 1994, LLC (100%; Sole Member)
Wisteria Solar, LLC (100%; Sole Member)
Wooden Horse, LLC (100%; Sole Member)
Woods Wind Funding, LLC (100%; Sole Member)
 Woods Wind Holdings, LLC (25%; Managing Member)
   FPL Energy Oliver Wind II, LLC (100%; Sole Member)
   Peetz Table Wind Energy, LLC (100%; Sole Member)
   Woods Wind Class A Holdings, LLC (100%; Sole Member)
    Woods Wind, LLC (100%; Class A Member)
      Oklahoma Wind, LLC (100%; Sole Member)
        FPL Energy Oklahoma Wind Finance, LLC (100%; Sole Member)
      Oliver Wind Energy Center II, LLC (100%; Sole Member)
      Peetz Table Wind, LLC (100%; Sole Member)
        Peetz Logan Interconnect, LLC (50%; Managing Member)
      Sooner Wind, LLC (100%; Sole Member)
```

```
Wilton Wind Energy I, LLC (100%; Sole Member)
 Yellow Pine Energy Center I, LLC (100%; Sole Member)
 Yellow Pine Energy Center II, LLC (100%; Sole Member)
 Yellow Pine Energy Center III, LLC (100%; Sole Member)
 Yellow Pine Solar, LLC (100%; Sole Member)
 York Energy Center, LLC (100%; Sole Member)
 Zion Solar, LLC (100%; Sole Member)
FPL Group International, Inc. (100%; Shareholder)
 High Ground Investments, LLC (100%; Sole Member)
   NextEra Energy Global Holdings Cooperatieve U.A. (0.1%; Member)
    NextEra Energy Global Holdings B.V. (100%; Shareholder)
      NextEra Energy Canada Holdings B.V. (100%; Shareholder)
        NextEra Energy Canada GP, LLC (100%; Sole Member)
          NextEra Energy Canada, LP (0.0001%; General Partner)
           Aquilo Holdings LP, ULC (100%; Shareholder)
             Aquilo LP, ULC (100%; Shareholder)
               Mount Copper, LP (99.99%; Limited Partner)
               Pubnico Point Wind Farm Inc. (100%; Shareholder)
               Pubnico Point, LP (99.99%; Limited Partner)
           Battersea Solar GP, Inc. (100%; Shareholder)
             Battersea Solar, LP (0.0001%; General Partner)
           Battersea Solar LP, ULC (100%; Shareholder)
             Battersea Solar, LP (89.9999%; Limited Partner)
           Buffalo Trail Solar GP, Inc. (100%; Shareholder)
             Buffalo Trail Solar, LP (0.0001%; General Partner)
           Buffalo Trail Solar LP, ULC (100%; Shareholder)
             Buffalo Trail Solar, LP (99.9999%; Limited Partner)
           Clarabelle I Solar GP, Inc. (100%; Shareholder)
             Clarabelle I Solar, LP (0.0001%; General Partner)
           Clarabelle I Solar LP, ULC (100%; Shareholder)
             Clarabelle I Solar, LP (89.9999%; Limited Partner)
           Clarabelle II Solar LP, ULC (100%; Shareholder)
             Clarabelle II Solar, LP (89.9999%; Limited Partner)
           Clarabelle II Solar GP, Inc. (100%; Shareholder)
             Clarabelle II Solar, LP (0.0001%; General Partner)
           Clarabelle III Solar GP, Inc. (100%; Shareholder)
             Clarabelle III Solar, LP (0.0001%; General Partner)
           Clarabelle III Solar LP, ULC (100%; Shareholder)
             Clarabelle III Solar, LP (99.9999%; Limited Partner)
           Cordukes Solar GP, Inc. (100%; Shareholder)
             Cordukes Solar, LP (0.0001%; General Partner)
           Cordukes Solar LP, ULC (100%; Shareholder)
             Cordukes Solar, LP (89.9999%; Limited Partner)
           Costigan Wind GP, Inc. (100%; Shareholder)
             Costigan Wind, LP (0.0001%; General Partner)
           Costigan Wind LP, ULC (100%; Shareholder)
             Costigan Wind, LP (99.9999%; Limited Partner)
           Elmira Energy Storage GP, LLC (100%; Sole Member)
             Elmira Energy Storage GP, ULC (100%; Shareholder)
               Elmira Energy Storage, LP (0.0001%; General Partner)
           Elmira Energy Storage LP, ULC (100%; Shareholder)
             Elmira Energy Storage, LP (99.9999%; Limited Partner)
           Elmsthorpe Wind GP, Inc. (100%; Shareholder)
             Elmsthorpe Wind, LP (0.0001%; General Partner)
```

```
Elmsthorpe Wind LP, ULC (100%; Shareholder)
 Elmsthorpe Wind, LP (99.9999%; Limited Partner)
Ghost Pine Energy Storage GP, Inc. (100%; Shareholder)
 Ghost Pine Energy Storage, LP (0.0001%; General Partner)
Ghost Pine Energy Storage LP, ULC (100%; Shareholder)
 Ghost Pine Energy Storage, LP (99.9999%; Limited Partner)
Glenridge Wind GP, Inc. (100%; Shareholder)
 Glenridge Wind, LP (0.0001%; General Partner)
Glenridge Wind LP, ULC (100%; Shareholder)
 Glenridge Wind, LP (99.9999%; Limited Partner)
Hardy Creek Wind GP, Inc. (100%; Shareholder)
 Hardy Creek Wind, LP (0.0001%; General Partner)
Hardy Creek Wind, ULC (100%; Shareholder)
 Hardy Creek Wind, LP (89.9999%; Limited Partner)
Heritage Wind GP, Inc. (100%; Shareholder)
 Heritage Wind, LP (0.0001%; General Partner)
Heritage Wind LP, ULC (100%; Shareholder)
 Heritage Wind, LP (99.9999%; Limited Partner)
High Hills Wind GP, Inc. (100%; Shareholder)
 High Hills Wind, LP (0.0001%; General Partner)
High Hills Wind LP, ULC (100%; Shareholder)
 High Hills Wind, LP (99.9999%; Limited Partner)
Kitscoty Wind GP, Inc. (100%; Shareholder)
 Kitscoty Wind, LP (0.0001%; General Partner)
Kitscoty Wind LP, ULC (100%; Shareholder)
 Kitscoty Wind, LP (99.9999%; Limited Partner)
Living Skies Solar 10 GP, Inc. (100%; Shareholder)
 Living Skies Solar 10, LP (0.0001%; General Partner)
Living Skies Solar 10 LP, ULC (100%; Shareholder)
 Living Skies Solar 10, LP (99.9999%; Limited Partner)
McAdam Wind GP, Inc. (100%; Shareholder)
 McAdam Wind, LP (0.0001%; General Partner)
McAdam Wind LP, ULC (100%; Shareholder)
 McAdam Wind, LP (99.9999%; Limited Partner)
Minudie Wind GP, Inc. (100%; Shareholder)
 Minudie Wind, LP (0.0001%; General Partner)
Minudie Wind LP, ULC (100%; Shareholder)
 Minudie Wind, LP (99.9999%; Limited Partner)
Mount Copper GP, Inc. (100%; Shareholder)
 Mount Copper, LP (0.01%; General Partner)
NextEra Energy Canada Storage GP, Inc. (100%; Shareholder)
 NextEra Energy Canada Storage, LP (0.0001%; General Partner)
NextEra Energy Canada Storage LP, ULC (100%; Shareholder)
 NextEra Energy Canada Storage, LP (99.9999%; Limited Partner)
NextEra Energy Canadian Holdings, ULC (100%; Shareholder)
 Bornish Wind BC Holdings, ULC (100%; Shareholder)
   Bornish Wind Funding GP, LLC (100%; Sole Member)
     Bornish Wind Funding GP, ULC (100%; Shareholder)
      Bornish Wind Funding, LP (0.0001%; General Partner)
        Bornish Wind GP, LLC (100%; Sole Member)
          Bornish Wind GP, ULC (100%; Shareholder)
           Bornish Wind, LP (0.01%; General Partner)
        Bornish Wind, LP (99.99%; Limited Partner)
   Bornish Wind Funding, LP (99.9999%; Limited Partner)
```

```
Bornish Wind GP, LLC (100%; Sole Member)
     Bornish Wind GP, ULC (100%; Shareholder)
      Bornish Wind, LP (0.01%; General Partner)
   Bornish Wind, LP (99.99%; Limited Partner)
CP II CAD Holdings LP GP, LLC (100%; Sole Member)
 CP II Holdings LP GP, ULC (100%; Shareholder)
   CP II Holdings, LP (0.0001%; General Partner)
     CP II Funding GP, LLC (100%; Sole Member)
      CP II Funding GP, ULC (100%; Shareholder)
        CP II Funding, LP (0.0001%; General Partner)
          Cedar Point II Limited Partnership (49.995%; Limited
          Partner)
     CP II Holdings LP, ULC (100%; Shareholder)
      CP II Funding, LP (99.9999%; Limited Partner)
        Cedar Point II Limited Partnership (49.995%; Limited
        Partner)
CP II Holdings GP, Inc. (100%; Shareholder)
 Cedar Point II GP Inc. (50%; Shareholder)
   Cedar Point II Limited Partnership (0.01%; General Partner)
CP II Holdings, LP (99.9999%; Limited Partner)
 CP II Funding GP, LLC (100%; Sole Member)
   CP II Funding GP, ULC (100%; Shareholder)
     CP II Funding, LP (0.0001%; General Partner)
      Cedar Point II Limited Partnership (49.995%; Limited
      Partner)
 CP II Holdings LP, ULC (100%; Shareholder)
   CP II Funding, LP (99.9999%; Limited Partner)
     Cedar Point II Limited Partnership (49.995%; Limited
     Partner)
East Durham Wind BC Holdings, ULC (100%; Shareholder)
 East Durham Wind Funding GP, LLC (100%; Sole Member)
   East Durham Wind Funding GP, ULC (100%; Shareholder)
     East Durham Wind Funding, LP (0.0001%; General Partner)
      East Durham Wind GP, LLC (100%; Sole Member)
        East Durham Wind GP, ULC (100%; Shareholder)
          East Durham Wind, LP (0.0001%; General Partner)
      East Durham Wind, LP (99.9999%; Limited Partner)
 East Durham Wind Funding, LP (99.9999%; Limited Partner)
   East Durham Wind GP, LLC (100%; Sole Member)
     East Durham Wind GP, ULC (100%; Shareholder)
      East Durham Wind, LP (0.0001%; General Partner)
   East Durham Wind, LP (99.9999%; Limited Partner)
Goshen Wind BC Holdings, ULC (100%; Shareholder)
 Goshen Wind Funding GP, LLC (100%; Sole Member)
   Goshen Wind Funding GP, ULC (100%; Shareholder)
     Goshen Wind Funding, LP (0.0001%; General Partner)
      Goshen Wind GP, LLC (100%; Sole Member)
        Goshen Wind GP, ULC (100%; Shareholder)
          Goshen Wind, LP (0.0001%; General Partner)
      Goshen Wind, LP (99.9999%; Limited Partner)
 Goshen Wind Funding, LP (99.9999%; Limited Partner)
   Goshen Wind GP, LLC (100%; Sole Member)
     Goshen Wind GP, ULC (100%; Shareholder)
      Goshen Wind, LP (0.0001%; General Partner)
```

```
Goshen Wind, LP (99.9999%; Limited Partner)
Kerwood Wind BC Holdings, ULC (100%; Shareholder)
 Kerwood Wind Funding GP, LLC (100%; Sole Member)
   Kerwood Wind Funding GP, ULC (100%; Shareholder)
     Kerwood Wind Funding, LP (0.0001%; General Partner)
      Kerwood Wind GP, LLC (100%; Sole Member)
        Kerwood Wind GP, ULC (100%; Shareholder)
          Kerwood Wind, LP (0.0001%; General Partner)
      Kerwood Wind, LP (99.9999%; Limited Partner)
 Kerwood Wind Funding, LP (99.9999%; Limited Partner)
   Kerwood Wind GP, LLC (100%; Sole Member)
     Kerwood Wind GP, ULC (100%; Shareholder)
      Kerwood Wind, LP (0.0001%; General Partner)
   Kerwood Wind, LP (99.9999%; Limited Partner)
Mount Miller Holdings GP, LLC (100%; Sole Member)
 Mount Miller Holdings GP, ULC (100%; Shareholder)
   Mount Miller Holdings II, LP (0.0001%; General Partner)
     Mount Miller Holdco, LLC (100%; Sole Member)
      Mount Miller Holdco, ULC (100%; Shareholder)
        4263766 Canada Inc. (100%; Shareholder)
        Mount Miller GP, ULC (100%; Shareholder)
          Mount Miller Wind Energy Limited Partnership (0.01%;
          General Partner)
        Mount Miller GP, ULC (100%; Shareholder)
          Mount Miller Wind Energy Limited Partnership (0.01%;
          General Partner)
     Mount Miller Wind Energy Limited Partnership (99.99%;
     Limited Partner)
     Mount Miller Wind Energy Limited Partnership (Limited
     Partner)
Mount Miller Holdings II, LP (99.9999%; Limited Partner)
 Mount Miller Holdco, LLC (100%; Sole Member)
   Mount Miller Holdco, ULC (100%; Shareholder)
     4263766 Canada Inc. (100%; Shareholder)
     Mount Miller GP, ULC (100%; Shareholder)
      Mount Miller Wind Energy Limited Partnership (0.01%;
      General Partner)
     Mount Miller GP, ULC (100%; Shareholder)
      Mount Miller Wind Energy Limited Partnership (0.01%;
      General Partner)
 Mount Miller Wind Energy Limited Partnership (99.99%; Limited
 Partner)
 Mount Miller Wind Energy Limited Partnership (Limited Partner)
NECD Holdings, LP (99.9999%; Limited Partner)
 NextEra Canada Development, LP (99.9999%; Limited Partner)
NextEra Canada Constructors, LLC (100%; Sole Member)
 NextEra Canada Constructors GP, ULC (100%; Shareholder)
   NextEra Canada Constructors, LP (0.0001%; General Partner)
NextEra Canada Constructors, LP (99.9999%; Limited Partner)
NextEra Canada Development GP, LLC (100%; Sole Member)
 NextEra Canada Development GP, ULC (100%; Shareholder)
   NECD Holdings, LP (0.0001%; General Partner)
    NextEra Canada Development, LP (99.9999%; Limited Partner)
   NextEra Canada Development, LP (0.0001%; General Partner)
NextEra Canadian IP, Inc. (100%; Shareholder)
```

```
NextEra Energy Canada Equipment, ULC (100%; Shareholder)
   Fortuna GP, LLC (100%; Sole Member)
     Fortuna GP, ULC (100%; Shareholder)
      Ghost Pine Windfarm, LP (0.01%; General Partner)
   Ghost Pine Windfarm, LP (99.99%; Limited Partner)
 NextEra Energy Canadian Operating Services, Inc. (100%;
 Shareholder)
NextEra Energy Equity Partners, LP (100%; Limited Partner)
 NextEra Energy Operating Partners, LP (0.582603849%; Limited
 Partner)
   NextEra Energy US Partners Holdings, LLC (100%; Sole Member)
     Elk City Wind Holdings, LLC (100%; Sole Member)
     Genesis Purchaser Holdings, LLC (100%; Sole Member)
      Genesis Purchaser, LLC (100%; Sole Member)
        Genesis Solar Funding Holdings, LLC (100%; Sole Member)
          Genesis Solar Funding, LLC (100%; Sole Member)
           Genesis Solar Holdings, LLC (31.5131%; Class B Member)
             Elk City Wind, LLC (100%; Sole Member)
             Genesis Solar, LLC (100%; Sole Member)
               NextEra Desert Center Blythe, LLC (50%; Member)
             Golden Plains Class A Holdings, LLC (100%; Sole
             Member)
               Golden Plains, LLC (100%; Class A Member)
                 Baldwin Wind Energy, LLC (100%; Sole Member)
                 Northern Colorado Wind Energy Center II, LLC
                 (100%; Sole Member)
                  Northern Colorado Interconnect, LLC (12.9%;
                  Member)
                 Northern Colorado Wind Energy Center, LLC (100%;
                 Sole Member)
                  Northern Colorado Interconnect, LLC (87.1%;
                  Managing Member)
                 Wilmot Energy Center, LLC (100%; Sole Member)
             Pine Brooke Class A Holdings, LLC (40%; Class C
             Member)
               Pine Brooke, LLC (100%; Class A Member)
                 Blue Summit III Wind, LLC (100%; Sole Member)
                  Blue Summit Interconnection, LLC (25%; Member)
                 Harmony Florida Solar, LLC (100%; Sole Member)
                 Ponderosa Wind, LLC (100%; Sole Member)
                 Saint Solar, LLC (100%; Sole Member)
                 Sanford Airport Solar, LLC (100%; Sole Member)
                 Soldier Creek Wind, LLC (100%; Sole Member)
                 Taylor Creek Solar, LLC (100%; Sole Member)
           Genesis Solar Holdings, LLC (100%; Class A Member)
             Elk City Wind, LLC (100%; Sole Member)
             Genesis Solar, LLC (100%; Sole Member)
               NextEra Desert Center Blythe, LLC (50%; Member)
             Golden Plains Class A Holdings, LLC (100%; Sole
             Member)
               Golden Plains, LLC (100%; Class A Member)
                 Baldwin Wind Energy, LLC (100%; Sole Member)
                 Northern Colorado Wind Energy Center II, LLC
```

```
(100%; Sole Member)
             Northern Colorado Interconnect, LLC (12.9%;
           Northern Colorado Wind Energy Center, LLC (100%;
           Sole Member)
             Northern Colorado Interconnect, LLC (87.1%;
             Managing Member)
           Wilmot Energy Center, LLC (100%; Sole Member)
        Pine Brooke Class A Holdings, LLC (40%; Class C
        Member)
          Pine Brooke, LLC (100%; Class A Member)
           Blue Summit III Wind, LLC (100%; Sole Member)
             Blue Summit Interconnection, LLC (25%; Member)
           Harmony Florida Solar, LLC (100%; Sole Member)
           Ponderosa Wind, LLC (100%; Sole Member)
           Saint Solar, LLC (100%; Sole Member)
           Sanford Airport Solar, LLC (100%; Sole Member)
           Soldier Creek Wind, LLC (100%; Sole Member)
           Taylor Creek Solar, LLC (100%; Sole Member)
Mountain Prairie Wind Holdings, LLC (100%; Sole Member)
 Mountain Prairie Wind, LLC (100%; Sole Member)
   Northern Colorado Wind Energy, LLC (100%; Sole Member)
NextEra Energy Partners Acquisitions, LLC (100%; Sole
Member)
 Baldwin Wind Holdings, LLC (100%; Sole Member)
   Baldwin Wind, LLC (100%; Sole Member)
 Bayhawk Wind Portfolio, LLC (100%; Sole Member)
   Bayhawk Wind Holdings, LLC (100%; Sole Member)
     Bayhawk Wind, LLC (100%; Class A Member)
      Cedar Bluff Wind, LLC (100%; Sole Member)
      Golden Hills Wind, LLC (100%; Sole Member)
        Golden Hills Interconnection, LLC (67.6%; Managing
        Member)
 Golden Plains Funding, LLC (100%; Sole Member)
 Golden West Wind Holdings, LLC (100%; Sole Member)
   Golden West Power Partners, LLC (100%; Class A Member)
 Javelina Wind Funding, LLC (100%; Sole Member)
   Javelina Wind Energy Holdings, LLC (100%; Class A Member)
     Javelina Wind Energy, LLC (100%; Sole Member)
      Javelina Interconnection, LLC (55%; Managing Member)
 Mammoth Plains Wind Project Holdings, LLC (100%; Sole
 Member)
   Mammoth Plains Wind Project, LLC (100%; Class A Member)
 Meadowlark Wind Holdings, LLC (100%; Sole Member)
   Meadowlark Wind, LLC (100%; Sole Member)
     FPL Energy Stateline Holdings, L.L.C. (100%; Sole
     Member)
 NEP Renewables Holdings II, LLC (100%; Sole Member)
   NEP Renewables II, LLC (100% Class A; Managing Member)
     Ashtabula Wind II, LLC (100%; Sole Member)
     Ashtabula Wind III, LLC (100%; Sole Member)
     FPL Energy Vansycle L.L.C. (100%; Sole Member)
```

```
Garden Wind, LLC (100%; Sole Member)
   Perrin Ranch Wind, LLC (100%; Sole Member)
   Rosmar Portfolio, LLC (100%; Sole Member)
    Rosmar Holdings, LLC (100% Class C; Member)
      Marshall Solar, LLC (100%; Sole Member)
      Roswell Solar, LLC (100%; Sole Member)
        Roswell Solar Holdings, LLC (100%; Sole Member)
   SSSS Holdings, LLC (100%; Sole Member)
     Silver State South Solar, LLC (49.99%; Managing
    Member)
      Silver State Solar Power South, LLC (100%; Sole
      Member)
   Tuscola Bay Wind, LLC (100%; Sole Member)
   White Oak Energy Holdings, LLC (100%; Sole Member)
    White Oak Energy LLC (100%; Sole Member)
NEP Renewables Holdings, LLC (100%; Sole Member)
 NEP Renewables, LLC (100% Class A; Managing Member)
   Breckinridge Wind Class A Holdings, LLC (100%; Sole
    Breckinridge Wind Project, LLC (100%; Class A Member)
   Carousel Wind Holdings, LLC (100%; Sole Member)
     Carousel Wind Farm, LLC (100%; Class A Member)
   Monarch Wind Holdings, LLC (100%; Sole Member)
    Monarch Wind, LLC (100%; Class A Member)
      Javelina Wind Holdings II, LLC (100%; Sole Member)
        Javelina Wind Energy II, LLC (100%; Sole Member)
          Javelina Interconnection, LLC (45%; Member)
      Rush Springs Wind Energy, LLC (100%; Sole Member)
   Mountain View Solar Holdings, LLC (100%; Sole Member)
    Mountain View Solar, LLC (100%; Sole Member)
   Pacific Plains Wind Class A Holdings, LLC (100%; Sole
   Member)
    Pacific Plains Wind, LLC (100%; Class A Member)
      Cottonwood Wind Project Holdings, LLC (100%; Sole
        Cottonwood Wind Project, LLC (100%; Sole Member)
      Golden Hills North Wind, LLC (100%; Sole Member)
        Golden Hills Interconnection, LLC (32.4%; Member)
      NextEra Energy Bluff Point, LLC (100%; Sole Member)
   Palomino Wind Holdings, LLC (100%; Sole Member)
     Palomino Wind, LLC (100%; Class A Member)
      Kingman Wind Energy I, LLC (100%; Sole Member)
      Kingman Wind Energy II, LLC (100%; Sole Member)
      Prairie View Wind Holdings, LLC (100%; Sole Member)
        Ninnescah Wind Energy LLC (100%; Sole Member)
NextEra Desert Sunlight Holdings, LLC (99.8%; Member)
 Desert Sunlight Investment Holdings, LLC (50%; Managing
 Member)
   Desert Sunlight Holdings, LLC (100%; Sole Member)
    Desert Sunlight 250, LLC (100%; Sole Member)
    Desert Sunlight 300, LLC (100%; Sole Member)
Nokota Wind Holdings, LLC (100%; Sole Member)
```

```
Nokota Wind, LLC (100%; Class A Member)
     Brady Wind II, LLC (100%; Sole Member)
      Brady Interconnection, LLC (50%; Member)
     Brady Wind, LLC (100%; Sole Member)
      Brady Interconnection, LLC (50%; Managing Member)
 Seiling Wind Investments, LLC (100%; Sole Member)
   Seiling Wind Holdings, LLC (100%; Sole Member)
     Seiling Wind Portfolio, LLC (100%; Class A
     Member)
      Seiling Wind II, LLC (100%; Sole Member)
        Seiling Wind Interconnection Services, LLC (33%;
        Member)
      Seiling Wind, LLC (100%; Sole Member)
        Seiling Wind Interconnection Services, LLC (67%;
        Managing Member)
NextEra Energy Partners Constructors, LLC (100%; Sole
NextEra Energy Partners Solar Acquisitions, LLC (100%; Sole
Member)
 Adelanto CA II, LLC (100%; Sole Member)
   Adelanto Solar Funding, LLC (50.01%; Member)
     Adelanto Solar Holdings, LLC (100%; Sole Member)
      Adelanto Solar II, LLC (100%; Sole Member)
      Adelanto Solar, LLC (100%; Sole Member)
 McCoy CA II, LLC (100%; Sole Member)
   McCoy Solar Holdings, LLC (50.01%; Member)
     McCoy Solar Funding, LLC (100%; Sole Member)
      McCoy Solar, LLC (100%; Sole Member)
        NextEra Desert Center Blythe, LLC (50%; Member)
NextEra Energy Partners Ventures, LLC (100%; Sole Member)
 NEP DC Holdings, LLC (100%; Sole Member)
   Dos Caminos, LLC (50%; Member)
 NET Holdings Management, LLC (100%; Sole Member)
 NextEra Energy Partners Pipelines Holdings, LLC (100%; Sole
   NextEra Energy Partners Pipelines, LLC (100% Class A;
   Managing Member)
     Meade Pipeline Investment Holdings, LLC (100%; Sole
      Meade Pipeline Investment, LLC (100%; Sole Member)
        Meade Pipeline Co LLC (75%; Managing Member)
        Redwood Meade Pipeline, LLC (100%; Sole Member)
          Redwood Midstream, LLC (90%; Managing Member)
           Redwood Meade Midstream MPC, LLC (100%; Sole
           Member)
             Meade Pipeline Co LLC (15%; Member)
           River Road Interests LLC (100%; Sole Member)
             Meade Pipeline Co LLC (10%; Member)
        Redwood Midstream, LLC (10%; Member)
          Redwood Meade Midstream MPC, LLC (100%; Sole
           Meade Pipeline Co LLC (15%; Member)
          River Road Interests LLC (100%; Sole Member)
           Meade Pipeline Co LLC (10%; Member)
 South Texas Midstream Holdings, LLC (100%; Sole Member)
```

```
South Texas Midstream, LLC (100% Class A; Managing
        NET Midstream, LLC (100%; Sole Member)
          NET General Partners, LLC (100%; Sole Member)
           Eagle Ford Midstream, LP (0.1%; General Partner)
           LaSalle Pipeline, LP (0.1%; General Partner)
           Mission Natural Gas Company, LP (0.1%; General
           Partner)
           Mission Valley Pipeline Company, LP (0.1%; General
           Partner)
           Monument Pipeline, LP (0.1%; General Partner)
           NET Mexico Pipeline, LP (0.1%; General Partner)
             NET Mexico Pipeline Partners, LLC (90%; Member)
           Red Gate Pipeline, LP (0.1%; General Partner)
           South Shore Pipeline L.P. (0.1%; General Partner)
          NET Pipeline Holdings LLC (100%; Sole Member)
           Eagle Ford Midstream, LP (99.9%; Limited Partner)
           LaSalle Pipeline, LP (99.9%; Limited Partner)
           Mission Natural Gas Company, LP (99.9%; Limited
           Partner)
           Mission Valley Pipeline Company, LP (99.9%; Limited
           Partner)
           Monument Pipeline, LP (99.9%; Limited Partner)
           NET Mexico Pipeline, LP (99.9%; Limited Partner)
             NET Mexico Pipeline Partners, LLC (90%; Member)
           Red Gate Pipeline, LP (99.9%; Limited Partner)
           South Shore Pipeline L.P. (99.9%; Limited Partner)
   Palo Duro Wind Portfolio, LLC (100%; Sole Member)
     Palo Duro Wind Project Holdings, LLC (100%; Sole Member)
      Palo Duro Wind Energy, LLC (100%; Class A Member)
        Palo Duro Wind Interconnection Services, LLC (88%;
        Managing Member)
   Shafter Solar Portfolio, LLC (100%; Sole Member)
     Shafter Solar Holdings, LLC (100%; Sole Member)
      Shafter Solar, LLC (100%; Sole Member)
NextEra Energy Operating Partners, LP (0.582603849%; Limited
Partner)
 NextEra Energy US Partners Holdings, LLC (100%; Sole Member)
   Elk City Wind Holdings, LLC (100%; Sole Member)
   Genesis Purchaser Holdings, LLC (100%; Sole Member)
     Genesis Purchaser, LLC (100%; Sole Member)
      Genesis Solar Funding Holdings, LLC (100%; Sole Member)
        Genesis Solar Funding, LLC (100%; Sole Member)
          Genesis Solar Holdings, LLC (31.5131%; Class B Member)
           Elk City Wind, LLC (100%; Sole Member)
           Genesis Solar, LLC (100%; Sole Member)
             NextEra Desert Center Blythe, LLC (50%; Member)
           Golden Plains Class A Holdings, LLC (100%; Sole
             Golden Plains, LLC (100%; Class A Member)
               Baldwin Wind Energy, LLC (100%; Sole Member)
               Northern Colorado Wind Energy Center II, LLC
               (100%; Sole Member)
```

```
Member)
           Northern Colorado Wind Energy Center, LLC (100%;
           Sole Member)
             Northern Colorado Interconnect, LLC (87.1%;
             Managing Member)
           Wilmot Energy Center, LLC (100%; Sole Member)
        Pine Brooke Class A Holdings, LLC (40%; Class C
          Pine Brooke, LLC (100%; Class A Member)
           Blue Summit III Wind, LLC (100%; Sole Member)
             Blue Summit Interconnection, LLC (25%; Member)
           Harmony Florida Solar, LLC (100%; Sole Member)
           Ponderosa Wind, LLC (100%; Sole Member)
           Saint Solar, LLC (100%; Sole Member)
           Sanford Airport Solar, LLC (100%; Sole Member)
           Soldier Creek Wind, LLC (100%; Sole Member)
           Taylor Creek Solar, LLC (100%; Sole Member)
      Genesis Solar Holdings, LLC (100%; Class A Member)
        Elk City Wind, LLC (100%; Sole Member)
        Genesis Solar, LLC (100%; Sole Member)
          NextEra Desert Center Blythe, LLC (50%; Member)
        Golden Plains Class A Holdings, LLC (100%; Sole
        Member)
          Golden Plains, LLC (100%; Class A Member)
           Baldwin Wind Energy, LLC (100%; Sole Member)
           Northern Colorado Wind Energy Center II, LLC
            (100%; Sole Member)
             Northern Colorado Interconnect, LLC (12.9%;
             Member)
           Northern Colorado Wind Energy Center, LLC (100%;
           Sole Member)
             Northern Colorado Interconnect, LLC (87.1%;
             Managing Member)
           Wilmot Energy Center, LLC (100%; Sole Member)
        Pine Brooke Class A Holdings, LLC (40%; Class C
        Member)
          Pine Brooke, LLC (100%; Class A Member)
           Blue Summit III Wind, LLC (100%; Sole Member)
             Blue Summit Interconnection, LLC (25%; Member)
           Harmony Florida Solar, LLC (100%; Sole Member)
           Ponderosa Wind, LLC (100%; Sole Member)
           Saint Solar, LLC (100%; Sole Member)
           Sanford Airport Solar, LLC (100%; Sole Member)
           Soldier Creek Wind, LLC (100%; Sole Member)
           Taylor Creek Solar, LLC (100%; Sole Member)
Mountain Prairie Wind Holdings, LLC (100%; Sole Member)
 Mountain Prairie Wind, LLC (100%; Sole Member)
   Northern Colorado Wind Energy, LLC (100%; Sole Member)
NextEra Energy Partners Acquisitions, LLC (100%; Sole
Member)
 Baldwin Wind Holdings, LLC (100%; Sole Member)
   Baldwin Wind, LLC (100%; Sole Member)
 Bayhawk Wind Portfolio, LLC (100%; Sole Member)
   Bayhawk Wind Holdings, LLC (100%; Sole Member)
```

Northern Colorado Interconnect, LLC (12.9%;

```
Bayhawk Wind, LLC (100%; Class A Member)
     Cedar Bluff Wind, LLC (100%; Sole Member)
     Golden Hills Wind, LLC (100%; Sole Member)
      Golden Hills Interconnection, LLC (67.6%; Managing
      Member)
Golden Plains Funding, LLC (100%; Sole Member)
Golden West Wind Holdings, LLC (100%; Sole Member)
 Golden West Power Partners, LLC (100%; Class A Member)
Javelina Wind Funding, LLC (100%; Sole Member)
 Javelina Wind Energy Holdings, LLC (100%; Class A Member)
   Javelina Wind Energy, LLC (100%; Sole Member)
     Javelina Interconnection, LLC (55%; Managing Member)
Mammoth Plains Wind Project Holdings, LLC (100%; Sole
 Mammoth Plains Wind Project, LLC (100%; Class A Member)
Meadowlark Wind Holdings, LLC (100%; Sole Member)
 Meadowlark Wind, LLC (100%; Sole Member)
   FPL Energy Stateline Holdings, L.L.C. (100%; Sole
   Member)
NEP Renewables Holdings II, LLC (100%; Sole Member)
 NEP Renewables II, LLC (100% Class A; Managing Member)
   Ashtabula Wind II, LLC (100%; Sole Member)
   Ashtabula Wind III, LLC (100%; Sole Member)
   FPL Energy Vansycle L.L.C. (100%; Sole Member)
   Garden Wind, LLC (100%; Sole Member)
   Perrin Ranch Wind, LLC (100%; Sole Member)
   Rosmar Portfolio, LLC (100%; Sole Member)
     Rosmar Holdings, LLC (100% Class C; Member)
      Marshall Solar, LLC (100%; Sole Member)
      Roswell Solar, LLC (100%; Sole Member)
        Roswell Solar Holdings, LLC (100%; Sole Member)
   SSSS Holdings, LLC (100%; Sole Member)
     Silver State South Solar, LLC (49.99%; Managing
     Member)
      Silver State Solar Power South, LLC (100%; Sole
      Member)
   Tuscola Bay Wind, LLC (100%; Sole Member)
   White Oak Energy Holdings, LLC (100%; Sole Member)
     White Oak Energy LLC (100%; Sole Member)
NEP Renewables Holdings, LLC (100%; Sole Member)
 NEP Renewables, LLC (100% Class A; Managing Member)
   Breckinridge Wind Class A Holdings, LLC (100%; Sole
   Member)
     Breckinridge Wind Project, LLC (100%; Class A Member)
   Carousel Wind Holdings, LLC (100%; Sole Member)
     Carousel Wind Farm, LLC (100%; Class A Member)
   Monarch Wind Holdings, LLC (100%; Sole Member)
     Monarch Wind, LLC (100%; Class A Member)
      Javelina Wind Holdings II, LLC (100%; Sole Member)
        Javelina Wind Energy II, LLC (100%; Sole Member)
```

```
Javelina Interconnection, LLC (45%; Member)
        Rush Springs Wind Energy, LLC (100%; Sole Member)
    Mountain View Solar Holdings, LLC (100%; Sole Member)
      Mountain View Solar, LLC (100%; Sole Member)
     Pacific Plains Wind Class A Holdings, LLC (100%; Sole
     Member)
      Pacific Plains Wind, LLC (100%; Class A Member)
        Cottonwood Wind Project Holdings, LLC (100%; Sole
        Member)
          Cottonwood Wind Project, LLC (100%; Sole Member)
        Golden Hills North Wind, LLC (100%; Sole Member)
          Golden Hills Interconnection, LLC (32.4%; Member)
        NextEra Energy Bluff Point, LLC (100%; Sole Member)
     Palomino Wind Holdings, LLC (100%; Sole Member)
      Palomino Wind, LLC (100%; Class A Member)
        Kingman Wind Energy I, LLC (100%; Sole Member)
        Kingman Wind Energy II, LLC (100%; Sole Member)
        Prairie View Wind Holdings, LLC (100%; Sole Member)
          Ninnescah Wind Energy LLC (100%; Sole Member)
 NextEra Desert Sunlight Holdings, LLC (99.8%; Member)
   Desert Sunlight Investment Holdings, LLC (50%; Managing
     Desert Sunlight Holdings, LLC (100%; Sole Member)
      Desert Sunlight 250, LLC (100%; Sole Member)
      Desert Sunlight 300, LLC (100%; Sole Member)
 Nokota Wind Holdings, LLC (100%; Sole Member)
   Nokota Wind, LLC (100%; Class A Member)
     Brady Wind II, LLC (100%; Sole Member)
      Brady Interconnection, LLC (50%; Member)
     Brady Wind, LLC (100%; Sole Member)
      Brady Interconnection, LLC (50%; Managing Member)
 Seiling Wind Investments, LLC (100%; Sole Member)
   Seiling Wind Holdings, LLC (100%; Sole Member)
     Seiling Wind Portfolio, LLC (100%; Class A Member)
      Seiling Wind II, LLC (100%; Sole Member)
        Seiling Wind Interconnection Services, LLC (33%;
      Seiling Wind, LLC (100%; Sole Member)
        Seiling Wind Interconnection Services, LLC (67%;
        Managing Member)
NextEra Energy Partners Constructors, LLC (100%; Sole
Member)
NextEra Energy Partners Solar Acquisitions, LLC (100%; Sole
Member)
 Adelanto CA II, LLC (100%; Sole Member)
   Adelanto Solar Funding, LLC (50.01%; Member)
     Adelanto Solar Holdings, LLC (100%; Sole Member)
      Adelanto Solar II, LLC (100%; Sole Member)
      Adelanto Solar, LLC (100%; Sole Member)
 McCoy CA II, LLC (100%; Sole Member)
   McCoy Solar Holdings, LLC (50.01%; Member)
     McCoy Solar Funding, LLC (100%; Sole Member)
      McCoy Solar, LLC (100%; Sole Member)
```

```
NextEra Desert Center Blythe, LLC (50%; Member)
NextEra Energy Partners Ventures, LLC (100%; Sole Member)
 NEP DC Holdings, LLC (100%; Sole Member)
   Dos Caminos, LLC (50%; Member)
 NET Holdings Management, LLC (100%; Sole Member)
 NextEra Energy Partners Pipelines Holdings, LLC (100%; Sole
 Member)
   NextEra Energy Partners Pipelines, LLC (100% Class A;
   Managing Member)
     Meade Pipeline Investment Holdings, LLC (100%; Sole
      Meade Pipeline Investment, LLC (100%; Sole Member)
        Meade Pipeline Co LLC (75%; Managing Member)
        Redwood Meade Pipeline, LLC (100%; Sole Member)
          Redwood Midstream, LLC (90%; Managing Member)
           Redwood Meade Midstream MPC, LLC (100%; Sole
           Member)
             Meade Pipeline Co LLC (15%; Member)
           River Road Interests LLC (100%; Sole Member)
             Meade Pipeline Co LLC (10%; Member)
        Redwood Midstream, LLC (10%; Member)
          Redwood Meade Midstream MPC, LLC (100%; Sole
          Member)
           Meade Pipeline Co LLC (15%; Member)
          River Road Interests LLC (100%; Sole Member)
           Meade Pipeline Co LLC (10%; Member)
 South Texas Midstream Holdings, LLC (100%; Sole Member)
   South Texas Midstream, LLC (100% Class A; Managing
     NET Midstream, LLC (100%; Sole Member)
      NET General Partners, LLC (100%; Sole Member)
        Eagle Ford Midstream, LP (0.1%; General Partner)
        LaSalle Pipeline, LP (0.1%; General Partner)
        Mission Natural Gas Company, LP (0.1%; General
        Partner)
        Mission Valley Pipeline Company, LP (0.1%; General
        Partner)
        Monument Pipeline, LP (0.1%; General Partner)
        NET Mexico Pipeline, LP (0.1%; General Partner)
          NET Mexico Pipeline Partners, LLC (90%; Member)
        Red Gate Pipeline, LP (0.1%; General Partner)
        South Shore Pipeline L.P. (0.1%; General Partner)
      NET Pipeline Holdings LLC (100%; Sole Member)
        Eagle Ford Midstream, LP (99.9%; Limited Partner)
        LaSalle Pipeline, LP (99.9%; Limited Partner)
        Mission Natural Gas Company, LP (99.9%; Limited
        Partner)
        Mission Valley Pipeline Company, LP (99.9%; Limited
        Partner)
        Monument Pipeline, LP (99.9%; Limited Partner)
        NET Mexico Pipeline, LP (99.9%; Limited Partner)
          NET Mexico Pipeline Partners, LLC (90%; Member)
        Red Gate Pipeline, LP (99.9%; Limited Partner)
        South Shore Pipeline L.P. (99.9%; Limited Partner)
Palo Duro Wind Portfolio, LLC (100%; Sole Member)
 Palo Duro Wind Project Holdings, LLC (100%; Sole Member)
```

```
Palo Duro Wind Energy, LLC (100%; Class A Member)
        Palo Duro Wind Interconnection Services, LLC (88%;
        Managing Member)
   Shafter Solar Portfolio, LLC (100%; Sole Member)
     Shafter Solar Holdings, LLC (100%; Sole Member)
      Shafter Solar, LLC (100%; Sole Member)
NextEra Energy Operating Partners, LP (59.09933442%; Limited
Partner)
 NextEra Energy US Partners Holdings, LLC (100%; Sole Member)
   Elk City Wind Holdings, LLC (100%; Sole Member)
   Genesis Purchaser Holdings, LLC (100%; Sole Member)
     Genesis Purchaser, LLC (100%; Sole Member)
      Genesis Solar Funding Holdings, LLC (100%; Sole Member)
        Genesis Solar Funding, LLC (100%; Sole Member)
          Genesis Solar Holdings, LLC (31.5131%; Class B Member)
           Elk City Wind, LLC (100%; Sole Member)
           Genesis Solar, LLC (100%; Sole Member)
             NextEra Desert Center Blythe, LLC (50%; Member)
           Golden Plains Class A Holdings, LLC (100%; Sole
           Member)
             Golden Plains, LLC (100%; Class A Member)
               Baldwin Wind Energy, LLC (100%; Sole Member)
               Northern Colorado Wind Energy Center II, LLC
               (100%; Sole Member)
                Northern Colorado Interconnect, LLC (12.9%;
                Member)
               Northern Colorado Wind Energy Center, LLC (100%;
               Sole Member)
                Northern Colorado Interconnect, LLC (87.1%;
                Managing Member)
               Wilmot Energy Center, LLC (100%; Sole Member)
           Pine Brooke Class A Holdings, LLC (40%; Class C
           Member)
             Pine Brooke, LLC (100%; Class A Member)
               Blue Summit III Wind, LLC (100%; Sole Member)
                Blue Summit Interconnection, LLC (25%; Member)
               Harmony Florida Solar, LLC (100%; Sole Member)
               Ponderosa Wind, LLC (100%; Sole Member)
               Saint Solar, LLC (100%; Sole Member)
               Sanford Airport Solar, LLC (100%; Sole Member)
               Soldier Creek Wind, LLC (100%; Sole Member)
               Taylor Creek Solar, LLC (100%; Sole Member)
          Genesis Solar Holdings, LLC (100%; Class A Member)
           Elk City Wind, LLC (100%; Sole Member)
           Genesis Solar, LLC (100%; Sole Member)
             NextEra Desert Center Blythe, LLC (50%; Member)
           Golden Plains Class A Holdings, LLC (100%; Sole
           Member)
             Golden Plains, LLC (100%; Class A Member)
               Baldwin Wind Energy, LLC (100%; Sole Member)
               Northern Colorado Wind Energy Center II, LLC
               (100%; Sole Member)
```

```
Northern Colorado Interconnect, LLC (12.9%;
             Member)
           Northern Colorado Wind Energy Center, LLC (100%;
           Sole Member)
             Northern Colorado Interconnect, LLC (87.1%;
             Managing Member)
           Wilmot Energy Center, LLC (100%; Sole Member)
        Pine Brooke Class A Holdings, LLC (40%; Class C
          Pine Brooke, LLC (100%; Class A Member)
           Blue Summit III Wind, LLC (100%; Sole Member)
             Blue Summit Interconnection, LLC (25%; Member)
           Harmony Florida Solar, LLC (100%; Sole Member)
           Ponderosa Wind, LLC (100%; Sole Member)
           Saint Solar, LLC (100%; Sole Member)
           Sanford Airport Solar, LLC (100%; Sole Member)
           Soldier Creek Wind, LLC (100%; Sole Member)
           Taylor Creek Solar, LLC (100%; Sole Member)
Mountain Prairie Wind Holdings, LLC (100%; Sole Member)
 Mountain Prairie Wind, LLC (100%; Sole Member)
   Northern Colorado Wind Energy, LLC (100%; Sole Member)
NextEra Energy Partners Acquisitions, LLC (100%; Sole
 Baldwin Wind Holdings, LLC (100%; Sole Member)
   Baldwin Wind, LLC (100%; Sole Member)
 Bayhawk Wind Portfolio, LLC (100%; Sole Member)
   Bayhawk Wind Holdings, LLC (100%; Sole Member)
     Bayhawk Wind, LLC (100%; Class A Member)
      Cedar Bluff Wind, LLC (100%; Sole Member)
      Golden Hills Wind, LLC (100%; Sole Member)
        Golden Hills Interconnection, LLC (67.6%; Managing
        Member)
 Golden Plains Funding, LLC (100%; Sole Member)
 Golden West Wind Holdings, LLC (100%; Sole Member)
   Golden West Power Partners, LLC (100%; Class A Member)
 Javelina Wind Funding, LLC (100%; Sole Member)
   Javelina Wind Energy Holdings, LLC (100%; Class A Member)
     Javelina Wind Energy, LLC (100%; Sole Member)
      Javelina Interconnection, LLC (55%; Managing Member)
 Mammoth Plains Wind Project Holdings, LLC (100%; Sole
   Mammoth Plains Wind Project, LLC (100%; Class A Member)
 Meadowlark Wind Holdings, LLC (100%; Sole Member)
   Meadowlark Wind, LLC (100%; Sole Member)
     FPL Energy Stateline Holdings, L.L.C. (100%; Sole
     Member)
 NEP Renewables Holdings II, LLC (100%; Sole Member)
   NEP Renewables II, LLC (100% Class A; Managing Member)
     Ashtabula Wind II, LLC (100%; Sole Member)
     Ashtabula Wind III, LLC (100%; Sole Member)
     FPL Energy Vansycle L.L.C. (100%; Sole Member)
     Garden Wind, LLC (100%; Sole Member)
```

```
Perrin Ranch Wind, LLC (100%; Sole Member)
   Rosmar Portfolio, LLC (100%; Sole Member)
     Rosmar Holdings, LLC (100% Class C; Member)
      Marshall Solar, LLC (100%; Sole Member)
      Roswell Solar, LLC (100%; Sole Member)
        Roswell Solar Holdings, LLC (100%; Sole Member)
   SSSS Holdings, LLC (100%; Sole Member)
     Silver State South Solar, LLC (49.99%; Managing
     Member)
      Silver State Solar Power South, LLC (100%; Sole
      Member)
   Tuscola Bay Wind, LLC (100%; Sole Member)
   White Oak Energy Holdings, LLC (100%; Sole Member)
     White Oak Energy LLC (100%; Sole Member)
NEP Renewables Holdings, LLC (100%; Sole Member)
 NEP Renewables, LLC (100% Class A; Managing Member)
   Breckinridge Wind Class A Holdings, LLC (100%; Sole
     Breckinridge Wind Project, LLC (100%; Class A Member)
   Carousel Wind Holdings, LLC (100%; Sole Member)
     Carousel Wind Farm, LLC (100%; Class A Member)
   Monarch Wind Holdings, LLC (100%; Sole Member)
     Monarch Wind, LLC (100%; Class A Member)
      Javelina Wind Holdings II, LLC (100%; Sole Member)
        Javelina Wind Energy II, LLC (100%; Sole Member)
          Javelina Interconnection, LLC (45%; Member)
      Rush Springs Wind Energy, LLC (100%; Sole Member)
   Mountain View Solar Holdings, LLC (100%; Sole Member)
     Mountain View Solar, LLC (100%; Sole Member)
   Pacific Plains Wind Class A Holdings, LLC (100%; Sole
   Member)
     Pacific Plains Wind, LLC (100%; Class A Member)
      Cottonwood Wind Project Holdings, LLC (100%; Sole
      Member)
        Cottonwood Wind Project, LLC (100%; Sole Member)
      Golden Hills North Wind, LLC (100%; Sole Member)
        Golden Hills Interconnection, LLC (32.4%; Member)
      NextEra Energy Bluff Point, LLC (100%; Sole Member)
   Palomino Wind Holdings, LLC (100%; Sole Member)
     Palomino Wind, LLC (100%; Class A Member)
      Kingman Wind Energy I, LLC (100%; Sole Member)
      Kingman Wind Energy II, LLC (100%; Sole Member)
      Prairie View Wind Holdings, LLC (100%; Sole Member)
        Ninnescah Wind Energy LLC (100%; Sole Member)
NextEra Desert Sunlight Holdings, LLC (99.8%; Member)
 Desert Sunlight Investment Holdings, LLC (50%; Managing
   Desert Sunlight Holdings, LLC (100%; Sole Member)
     Desert Sunlight 250, LLC (100%; Sole Member)
     Desert Sunlight 300, LLC (100%; Sole Member)
Nokota Wind Holdings, LLC (100%; Sole Member)
 Nokota Wind, LLC (100%; Class A Member)
```

```
Brady Wind II, LLC (100%; Sole Member)
      Brady Interconnection, LLC (50%; Member)
     Brady Wind, LLC (100%; Sole Member)
      Brady Interconnection, LLC (50%; Managing Member)
 Seiling Wind Investments, LLC (100%; Sole Member)
   Seiling Wind Holdings, LLC (100%; Sole Member)
     Seiling Wind Portfolio, LLC (100%; Class A Member)
      Seiling Wind II, LLC (100%; Sole Member)
        Seiling Wind Interconnection Services, LLC (33%;
        Member)
      Seiling Wind, LLC (100%; Sole Member)
        Seiling Wind Interconnection Services, LLC (67%;
        Managing Member)
NextEra Energy Partners Constructors, LLC (100%; Sole
NextEra Energy Partners Solar Acquisitions, LLC (100%; Sole
Member)
 Adelanto CA II, LLC (100%; Sole Member)
   Adelanto Solar Funding, LLC (50.01%; Member)
     Adelanto Solar Holdings, LLC (100%; Sole Member)
      Adelanto Solar II, LLC (100%; Sole Member)
      Adelanto Solar, LLC (100%; Sole Member)
 McCoy CA II, LLC (100%; Sole Member)
   McCoy Solar Holdings, LLC (50.01%; Member)
     McCoy Solar Funding, LLC (100%; Sole Member)
      McCoy Solar, LLC (100%; Sole Member)
        NextEra Desert Center Blythe, LLC (50%; Member)
NextEra Energy Partners Ventures, LLC (100%; Sole Member)
 NEP DC Holdings, LLC (100%; Sole Member)
   Dos Caminos, LLC (50%; Member)
 NET Holdings Management, LLC (100%; Sole Member)
 NextEra Energy Partners Pipelines Holdings, LLC (100%; Sole
 Member)
   NextEra Energy Partners Pipelines, LLC (100% Class A;
   Managing Member)
     Meade Pipeline Investment Holdings, LLC (100%; Sole
     Member)
      Meade Pipeline Investment, LLC (100%; Sole Member)
        Meade Pipeline Co LLC (75%; Managing Member)
        Redwood Meade Pipeline, LLC (100%; Sole Member)
          Redwood Midstream, LLC (90%; Managing Member)
           Redwood Meade Midstream MPC, LLC (100%; Sole
           Member)
             Meade Pipeline Co LLC (15%; Member)
           River Road Interests LLC (100%; Sole Member)
             Meade Pipeline Co LLC (10%; Member)
        Redwood Midstream, LLC (10%; Member)
          Redwood Meade Midstream MPC, LLC (100%; Sole
           Meade Pipeline Co LLC (15%; Member)
          River Road Interests LLC (100%; Sole Member)
           Meade Pipeline Co LLC (10%; Member)
 South Texas Midstream Holdings, LLC (100%; Sole Member)
   South Texas Midstream, LLC (100% Class A; Managing
```

```
NET Midstream, LLC (100%; Sole Member)
          NET General Partners, LLC (100%; Sole Member)
           Eagle Ford Midstream, LP (0.1%; General Partner)
           LaSalle Pipeline, LP (0.1%; General Partner)
           Mission Natural Gas Company, LP (0.1%; General
           Partner)
           Mission Valley Pipeline Company, LP (0.1%; General
           Partner)
           Monument Pipeline, LP (0.1%; General Partner)
           NET Mexico Pipeline, LP (0.1%; General Partner)
             NET Mexico Pipeline Partners, LLC (90%; Member)
           Red Gate Pipeline, LP (0.1%; General Partner)
           South Shore Pipeline L.P. (0.1%; General Partner)
          NET Pipeline Holdings LLC (100%; Sole Member)
           Eagle Ford Midstream, LP (99.9%; Limited Partner)
           LaSalle Pipeline, LP (99.9%; Limited Partner)
           Mission Natural Gas Company, LP (99.9%; Limited
           Partner)
           Mission Valley Pipeline Company, LP (99.9%; Limited
           Partner)
           Monument Pipeline, LP (99.9%; Limited Partner)
           NET Mexico Pipeline, LP (99.9%; Limited Partner)
             NET Mexico Pipeline Partners, LLC (90%; Member)
           Red Gate Pipeline, LP (99.9%; Limited Partner)
           South Shore Pipeline L.P. (99.9%; Limited Partner)
   Palo Duro Wind Portfolio, LLC (100%; Sole Member)
     Palo Duro Wind Project Holdings, LLC (100%; Sole Member)
      Palo Duro Wind Energy, LLC (100%; Class A Member)
        Palo Duro Wind Interconnection Services, LLC (88%;
        Managing Member)
   Shafter Solar Portfolio, LLC (100%; Sole Member)
     Shafter Solar Holdings, LLC (100%; Sole Member)
      Shafter Solar, LLC (100%; Sole Member)
NextEra Energy Partners, LP (59.09933442%; Limited Partner)
 NextEra Energy Operating Partners GP, LLC (100%; Sole Member)
   NextEra Energy Operating Partners, LP (100%; General
   Partner)
     NextEra Energy US Partners Holdings, LLC (100%; Sole
     Member)
      Elk City Wind Holdings, LLC (100%; Sole Member)
      Genesis Purchaser Holdings, LLC (100%; Sole Member)
        Genesis Purchaser, LLC (100%; Sole Member)
          Genesis Solar Funding Holdings, LLC (100%; Sole
           Genesis Solar Funding, LLC (100%; Sole Member)
             Genesis Solar Holdings, LLC (31.5131%; Class B
             Member)
               Elk City Wind, LLC (100%; Sole Member)
               Genesis Solar, LLC (100%; Sole Member)
                NextEra Desert Center Blythe, LLC (50%; Member)
               Golden Plains Class A Holdings, LLC (100%; Sole
               Member)
                Golden Plains, LLC (100%; Class A Member)
                  Baldwin Wind Energy, LLC (100%; Sole Member)
```

```
Northern Colorado Wind Energy Center II, LLC
     (100%; Sole Member)
      Northern Colorado Interconnect, LLC (12.9%;
      Member)
     Northern Colorado Wind Energy Center, LLC
     (100%; Sole Member)
      Northern Colorado Interconnect, LLC (87.1%;
      Managing Member)
     Wilmot Energy Center, LLC (100%; Sole Member)
 Pine Brooke Class A Holdings, LLC (40%; Class C
 Member)
   Pine Brooke, LLC (100%; Class A Member)
     Blue Summit III Wind, LLC (100%; Sole Member)
      Blue Summit Interconnection, LLC (25%;
      Member)
     Harmony Florida Solar, LLC (100%; Sole
     Ponderosa Wind, LLC (100%; Sole Member)
     Saint Solar, LLC (100%; Sole Member)
     Sanford Airport Solar, LLC (100%; Sole
     Member)
     Soldier Creek Wind, LLC (100%; Sole Member)
     Taylor Creek Solar, LLC (100%; Sole Member)
Genesis Solar Holdings, LLC (100%; Class A Member)
 Elk City Wind, LLC (100%; Sole Member)
 Genesis Solar, LLC (100%; Sole Member)
   NextEra Desert Center Blythe, LLC (50%; Member)
 Golden Plains Class A Holdings, LLC (100%; Sole
 Member)
   Golden Plains, LLC (100%; Class A Member)
     Baldwin Wind Energy, LLC (100%; Sole Member)
     Northern Colorado Wind Energy Center II, LLC
     (100%; Sole Member)
      Northern Colorado Interconnect, LLC (12.9%;
      Member)
    Northern Colorado Wind Energy Center, LLC
     (100%; Sole Member)
      Northern Colorado Interconnect, LLC (87.1%;
      Managing Member)
     Wilmot Energy Center, LLC (100%; Sole Member)
 Pine Brooke Class A Holdings, LLC (40%; Class C
   Pine Brooke, LLC (100%; Class A Member)
     Blue Summit III Wind, LLC (100%; Sole Member)
      Blue Summit Interconnection, LLC (25%;
      Member)
     Harmony Florida Solar, LLC (100%; Sole
     Member)
     Ponderosa Wind, LLC (100%; Sole Member)
     Saint Solar, LLC (100%; Sole Member)
     Sanford Airport Solar, LLC (100%; Sole
     Member)
     Soldier Creek Wind, LLC (100%; Sole Member)
     Taylor Creek Solar, LLC (100%; Sole Member)
```

```
Mountain Prairie Wind Holdings, LLC (100%; Sole Member)
 Mountain Prairie Wind, LLC (100%; Sole Member)
   Northern Colorado Wind Energy, LLC (100%; Sole Member)
NextEra Energy Partners Acquisitions, LLC (100%; Sole
 Baldwin Wind Holdings, LLC (100%; Sole Member)
   Baldwin Wind, LLC (100%; Sole Member)
 Bayhawk Wind Portfolio, LLC (100%; Sole Member)
   Bayhawk Wind Holdings, LLC (100%; Sole Member)
     Bayhawk Wind, LLC (100%; Class A Member)
      Cedar Bluff Wind, LLC (100%; Sole Member)
      Golden Hills Wind, LLC (100%; Sole Member)
        Golden Hills Interconnection, LLC (67.6%;
        Managing Member)
 Golden Plains Funding, LLC (100%; Sole Member)
 Golden West Wind Holdings, LLC (100%; Sole Member)
   Golden West Power Partners, LLC (100%; Class A Member)
 Javelina Wind Funding, LLC (100%; Sole Member)
   Javelina Wind Energy Holdings, LLC (100%; Class A
     Javelina Wind Energy, LLC (100%; Sole Member)
      Javelina Interconnection, LLC (55%; Managing
      Member)
 Mammoth Plains Wind Project Holdings, LLC (100%; Sole
   Mammoth Plains Wind Project, LLC (100%; Class A
   Member)
 Meadowlark Wind Holdings, LLC (100%; Sole Member)
   Meadowlark Wind, LLC (100%; Sole Member)
     FPL Energy Stateline Holdings, L.L.C. (100%; Sole
     Member)
 NEP Renewables Holdings II, LLC (100%; Sole Member)
   NEP Renewables II, LLC (100% Class A; Managing Member)
     Ashtabula Wind II, LLC (100%; Sole Member)
     Ashtabula Wind III, LLC (100%; Sole Member)
     FPL Energy Vansycle L.L.C. (100%; Sole Member)
     Garden Wind, LLC (100%; Sole Member)
     Perrin Ranch Wind, LLC (100%; Sole Member)
     Rosmar Portfolio, LLC (100%; Sole Member)
      Rosmar Holdings, LLC (100% Class C; Member)
        Marshall Solar, LLC (100%; Sole Member)
        Roswell Solar, LLC (100%; Sole Member)
          Roswell Solar Holdings, LLC (100%; Sole Member)
     SSSS Holdings, LLC (100%; Sole Member)
       Silver State South Solar, LLC (49.99%; Managing
      Member)
        Silver State Solar Power South, LLC (100%; Sole
        Member)
     Tuscola Bay Wind, LLC (100%; Sole Member)
     White Oak Energy Holdings, LLC (100%; Sole Member)
      White Oak Energy LLC (100%; Sole Member)
 NEP Renewables Holdings, LLC (100%; Sole Member)
   NEP Renewables, LLC (100% Class A; Managing Member)
```

```
Breckinridge Wind Class A Holdings, LLC (100%; Sole
   Member)
     Breckinridge Wind Project, LLC (100%; Class A
     Member)
   Carousel Wind Holdings, LLC (100%; Sole Member)
     Carousel Wind Farm, LLC (100%; Class A Member)
   Monarch Wind Holdings, LLC (100%; Sole Member)
     Monarch Wind, LLC (100%; Class A Member)
      Javelina Wind Holdings II, LLC (100%; Sole
      Member)
        Javelina Wind Energy II, LLC (100%; Sole
        Member)
          Javelina Interconnection, LLC (45%; Member)
      Rush Springs Wind Energy, LLC (100%; Sole Member)
   Mountain View Solar Holdings, LLC (100%; Sole
   Member)
     Mountain View Solar, LLC (100%; Sole Member)
   Pacific Plains Wind Class A Holdings, LLC (100%;
   Sole Member)
     Pacific Plains Wind, LLC (100%; Class A Member)
      Cottonwood Wind Project Holdings, LLC (100%; Sole
      Member)
        Cottonwood Wind Project, LLC (100%; Sole
        Member)
      Golden Hills North Wind, LLC (100%; Sole Member)
        Golden Hills Interconnection, LLC (32.4%;
        Member)
      NextEra Energy Bluff Point, LLC (100%; Sole
      Member)
   Palomino Wind Holdings, LLC (100%; Sole Member)
     Palomino Wind, LLC (100%; Class A Member)
      Kingman Wind Energy I, LLC (100%; Sole Member)
      Kingman Wind Energy II, LLC (100%; Sole Member)
      Prairie View Wind Holdings, LLC (100%; Sole
      Member)
        Ninnescah Wind Energy LLC (100%; Sole Member)
NextEra Desert Sunlight Holdings, LLC (99.8%; Member)
 Desert Sunlight Investment Holdings, LLC (50%;
 Managing Member)
   Desert Sunlight Holdings, LLC (100%; Sole Member)
     Desert Sunlight 250, LLC (100%; Sole Member)
     Desert Sunlight 300, LLC (100%; Sole Member)
Nokota Wind Holdings, LLC (100%; Sole Member)
 Nokota Wind, LLC (100%; Class A Member)
   Brady Wind II, LLC (100%; Sole Member)
     Brady Interconnection, LLC (50%; Member)
   Brady Wind, LLC (100%; Sole Member)
     Brady Interconnection, LLC (50%; Managing Member)
Seiling Wind Investments, LLC (100%; Sole Member)
  Seiling Wind Holdings, LLC (100%; Sole Member)
   Seiling Wind Portfolio, LLC (100%; Class A Member)
```

```
Seiling Wind II, LLC (100%; Sole Member)
        Seiling Wind Interconnection Services, LLC (33%;
        Member)
       Seiling Wind, LLC (100%; Sole Member)
        Seiling Wind Interconnection Services, LLC (67%;
        Managing Member)
NextEra Energy Partners Constructors, LLC (100%; Sole
Member)
NextEra Energy Partners Solar Acquisitions, LLC (100%;
Sole Member)
 Adelanto CA II, LLC (100%; Sole Member)
   Adelanto Solar Funding, LLC (50.01%; Member)
     Adelanto Solar Holdings, LLC (100%; Sole Member)
       Adelanto Solar II, LLC (100%; Sole Member)
       Adelanto Solar, LLC (100%; Sole Member)
 McCoy CA II, LLC (100%; Sole Member)
   McCoy Solar Holdings, LLC (50.01%; Member)
     McCoy Solar Funding, LLC (100%; Sole Member)
      McCoy Solar, LLC (100%; Sole Member)
        NextEra Desert Center Blythe, LLC (50%; Member)
NextEra Energy Partners Ventures, LLC (100%; Sole Member)
 NEP DC Holdings, LLC (100%; Sole Member)
   Dos Caminos, LLC (50%; Member)
 NET Holdings Management, LLC (100%; Sole Member)
 NextEra Energy Partners Pipelines Holdings, LLC (100%;
 Sole Member)
   NextEra Energy Partners Pipelines, LLC (100% Class A;
   Managing Member)
     Meade Pipeline Investment Holdings, LLC (100%; Sole
     Member)
      Meade Pipeline Investment, LLC (100%; Sole Member)
        Meade Pipeline Co LLC (75%; Managing Member)
        Redwood Meade Pipeline, LLC (100%; Sole Member)
          Redwood Midstream, LLC (90%; Managing Member)
            Redwood Meade Midstream MPC, LLC (100%; Sole
            Member)
             Meade Pipeline Co LLC (15%; Member)
            River Road Interests LLC (100%; Sole Member)
             Meade Pipeline Co LLC (10%; Member)
        Redwood Midstream, LLC (10%; Member)
          Redwood Meade Midstream MPC, LLC (100%; Sole
          Member)
            Meade Pipeline Co LLC (15%; Member)
          River Road Interests LLC (100%; Sole Member)
            Meade Pipeline Co LLC (10%; Member)
  South Texas Midstream Holdings, LLC (100%; Sole Member)
   South Texas Midstream, LLC (100% Class A; Managing
     NET Midstream, LLC (100%; Sole Member)
      NET General Partners, LLC (100%; Sole Member)
        Eagle Ford Midstream, LP (0.1%; General Partner)
        LaSalle Pipeline, LP (0.1%; General Partner)
        Mission Natural Gas Company, LP (0.1%; General
        Partner)
        Mission Valley Pipeline Company, LP (0.1%;
        General Partner)
```

```
Monument Pipeline, LP (0.1%; General Partner)
             NET Mexico Pipeline, LP (0.1%; General Partner)
               NET Mexico Pipeline Partners, LLC (90%; Member)
             Red Gate Pipeline, LP (0.1%; General Partner)
             South Shore Pipeline L.P. (0.1%; General Partner)
           NET Pipeline Holdings LLC (100%; Sole Member)
             Eagle Ford Midstream, LP (99.9%; Limited Partner)
             LaSalle Pipeline, LP (99.9%; Limited Partner)
             Mission Natural Gas Company, LP (99.9%; Limited
             Mission Valley Pipeline Company, LP (99.9%;
             Limited Partner)
             Monument Pipeline, LP (99.9%; Limited Partner)
             NET Mexico Pipeline, LP (99.9%; Limited Partner)
               NET Mexico Pipeline Partners, LLC (90%; Member)
             Red Gate Pipeline, LP (99.9%; Limited Partner)
             South Shore Pipeline L.P. (99.9%; Limited
             Partner)
     Palo Duro Wind Portfolio, LLC (100%; Sole Member)
      Palo Duro Wind Project Holdings, LLC (100%; Sole
        Palo Duro Wind Energy, LLC (100%; Class A Member)
          Palo Duro Wind Interconnection Services, LLC (88%;
          Managing Member)
     Shafter Solar Portfolio, LLC (100%; Sole Member)
      Shafter Solar Holdings, LLC (100%; Sole Member)
        Shafter Solar, LLC (100%; Sole Member)
NextEra Energy Operating Partners, LP (Limited Partner)
 NextEra Energy US Partners Holdings, LLC (100%; Sole Member)
   Elk City Wind Holdings, LLC (100%; Sole Member)
   Genesis Purchaser Holdings, LLC (100%; Sole Member)
     Genesis Purchaser, LLC (100%; Sole Member)
      Genesis Solar Funding Holdings, LLC (100%; Sole Member)
        Genesis Solar Funding, LLC (100%; Sole Member)
          Genesis Solar Holdings, LLC (31.5131%; Class B
          Member)
           Elk City Wind, LLC (100%; Sole Member)
           Genesis Solar, LLC (100%; Sole Member)
             NextEra Desert Center Blythe, LLC (50%; Member)
           Golden Plains Class A Holdings, LLC (100%; Sole
           Member)
             Golden Plains, LLC (100%; Class A Member)
               Baldwin Wind Energy, LLC (100%; Sole Member)
               Northern Colorado Wind Energy Center II, LLC
               (100%; Sole Member)
                Northern Colorado Interconnect, LLC (12.9%;
               Northern Colorado Wind Energy Center, LLC
               (100%; Sole Member)
                Northern Colorado Interconnect, LLC (87.1%;
                 Managing Member)
               Wilmot Energy Center, LLC (100%; Sole Member)
           Pine Brooke Class A Holdings, LLC (40%; Class C
           Member)
```

```
Blue Summit III Wind, LLC (100%; Sole Member)
             Blue Summit Interconnection, LLC (25%;
             Member)
           Harmony Florida Solar, LLC (100%; Sole Member)
           Ponderosa Wind, LLC (100%; Sole Member)
           Saint Solar, LLC (100%; Sole Member)
           Sanford Airport Solar, LLC (100%; Sole Member)
           Soldier Creek Wind, LLC (100%; Sole Member)
           Taylor Creek Solar, LLC (100%; Sole Member)
      Genesis Solar Holdings, LLC (100%; Class A Member)
        Elk City Wind, LLC (100%; Sole Member)
        Genesis Solar, LLC (100%; Sole Member)
          NextEra Desert Center Blythe, LLC (50%; Member)
        Golden Plains Class A Holdings, LLC (100%; Sole
          Golden Plains, LLC (100%; Class A Member)
           Baldwin Wind Energy, LLC (100%; Sole Member)
           Northern Colorado Wind Energy Center II, LLC
            (100%; Sole Member)
             Northern Colorado Interconnect, LLC (12.9%;
             Member)
           Northern Colorado Wind Energy Center, LLC
            (100%; Sole Member)
             Northern Colorado Interconnect, LLC (87.1%;
             Managing Member)
           Wilmot Energy Center, LLC (100%; Sole Member)
        Pine Brooke Class A Holdings, LLC (40%; Class C
        Member)
          Pine Brooke, LLC (100%; Class A Member)
           Blue Summit III Wind, LLC (100%; Sole Member)
             Blue Summit Interconnection, LLC (25%;
             Member)
           Harmony Florida Solar, LLC (100%; Sole Member)
           Ponderosa Wind, LLC (100%; Sole Member)
           Saint Solar, LLC (100%; Sole Member)
           Sanford Airport Solar, LLC (100%; Sole Member)
           Soldier Creek Wind, LLC (100%; Sole Member)
           Taylor Creek Solar, LLC (100%; Sole Member)
Mountain Prairie Wind Holdings, LLC (100%; Sole Member)
 Mountain Prairie Wind, LLC (100%; Sole Member)
   Northern Colorado Wind Energy, LLC (100%; Sole Member)
NextEra Energy Partners Acquisitions, LLC (100%; Sole
Member)
 Baldwin Wind Holdings, LLC (100%; Sole Member)
   Baldwin Wind, LLC (100%; Sole Member)
 Bayhawk Wind Portfolio, LLC (100%; Sole Member)
   Bayhawk Wind Holdings, LLC (100%; Sole Member)
    Bayhawk Wind, LLC (100%; Class A Member)
      Cedar Bluff Wind, LLC (100%; Sole Member)
      Golden Hills Wind, LLC (100%; Sole Member)
        Golden Hills Interconnection, LLC (67.6%; Managing
        Member)
```

Pine Brooke, LLC (100%; Class A Member)

```
Golden Plains Funding, LLC (100%; Sole Member)
Golden West Wind Holdings, LLC (100%; Sole Member)
 Golden West Power Partners, LLC (100%; Class A Member)
Javelina Wind Funding, LLC (100%; Sole Member)
 Javelina Wind Energy Holdings, LLC (100%; Class A
 Member)
   Javelina Wind Energy, LLC (100%; Sole Member)
     Javelina Interconnection, LLC (55%; Managing Member)
Mammoth Plains Wind Project Holdings, LLC (100%; Sole
 Mammoth Plains Wind Project, LLC (100%; Class A Member)
Meadowlark Wind Holdings, LLC (100%; Sole Member)
 Meadowlark Wind, LLC (100%; Sole Member)
   FPL Energy Stateline Holdings, L.L.C. (100%; Sole
   Member)
NEP Renewables Holdings II, LLC (100%; Sole Member)
 NEP Renewables II, LLC (100% Class A; Managing Member)
   Ashtabula Wind II, LLC (100%; Sole Member)
   Ashtabula Wind III, LLC (100%; Sole Member)
   FPL Energy Vansycle L.L.C. (100%; Sole Member)
   Garden Wind, LLC (100%; Sole Member)
   Perrin Ranch Wind, LLC (100%; Sole Member)
   Rosmar Portfolio, LLC (100%; Sole Member)
     Rosmar Holdings, LLC (100% Class C; Member)
      Marshall Solar, LLC (100%; Sole Member)
      Roswell Solar, LLC (100%; Sole Member)
        Roswell Solar Holdings, LLC (100%; Sole Member)
   SSSS Holdings, LLC (100%; Sole Member)
     Silver State South Solar, LLC (49.99%; Managing
     Member)
      Silver State Solar Power South, LLC (100%; Sole
      Member)
   Tuscola Bay Wind, LLC (100%; Sole Member)
   White Oak Energy Holdings, LLC (100%; Sole Member)
     White Oak Energy LLC (100%; Sole Member)
NEP Renewables Holdings, LLC (100%; Sole Member)
 NEP Renewables, LLC (100% Class A; Managing Member)
   Breckinridge Wind Class A Holdings, LLC (100%; Sole
   Member)
     Breckinridge Wind Project, LLC (100%; Class A
   Carousel Wind Holdings, LLC (100%; Sole Member)
     Carousel Wind Farm, LLC (100%; Class A Member)
   Monarch Wind Holdings, LLC (100%; Sole Member)
     Monarch Wind, LLC (100%; Class A Member)
      Javelina Wind Holdings II, LLC (100%; Sole Member)
        Javelina Wind Energy II, LLC (100%; Sole Member)
          Javelina Interconnection, LLC (45%; Member)
      Rush Springs Wind Energy, LLC (100%; Sole Member)
   Mountain View Solar Holdings, LLC (100%; Sole Member)
     Mountain View Solar, LLC (100%; Sole Member)
```

```
Pacific Plains Wind Class A Holdings, LLC (100%; Sole
     Member)
      Pacific Plains Wind, LLC (100%; Class A Member)
        Cottonwood Wind Project Holdings, LLC (100%; Sole
        Member)
          Cottonwood Wind Project, LLC (100%; Sole Member)
        Golden Hills North Wind, LLC (100%; Sole Member)
          Golden Hills Interconnection, LLC (32.4%; Member)
        NextEra Energy Bluff Point, LLC (100%; Sole
        Member)
     Palomino Wind Holdings, LLC (100%; Sole Member)
      Palomino Wind, LLC (100%; Class A Member)
        Kingman Wind Energy I, LLC (100%; Sole Member)
        Kingman Wind Energy II, LLC (100%; Sole Member)
        Prairie View Wind Holdings, LLC (100%; Sole
        Member)
          Ninnescah Wind Energy LLC (100%; Sole Member)
 NextEra Desert Sunlight Holdings, LLC (99.8%; Member)
   Desert Sunlight Investment Holdings, LLC (50%; Managing
     Desert Sunlight Holdings, LLC (100%; Sole Member)
      Desert Sunlight 250, LLC (100%; Sole Member)
      Desert Sunlight 300, LLC (100%; Sole Member)
 Nokota Wind Holdings, LLC (100%; Sole Member)
   Nokota Wind, LLC (100%; Class A Member)
     Brady Wind II, LLC (100%; Sole Member)
      Brady Interconnection, LLC (50%; Member)
     Brady Wind, LLC (100%; Sole Member)
      Brady Interconnection, LLC (50%; Managing Member)
 Seiling Wind Investments, LLC (100%; Sole Member)
   Seiling Wind Holdings, LLC (100%; Sole Member)
     Seiling Wind Portfolio, LLC (100%; Class A Member)
      Seiling Wind II, LLC (100%; Sole Member)
        Seiling Wind Interconnection Services, LLC (33%;
        Member)
      Seiling Wind, LLC (100%; Sole Member)
        Seiling Wind Interconnection Services, LLC (67%;
        Managing Member)
NextEra Energy Partners Constructors, LLC (100%; Sole
Member)
NextEra Energy Partners Solar Acquisitions, LLC (100%; Sole
Member)
 Adelanto CA II, LLC (100%; Sole Member)
   Adelanto Solar Funding, LLC (50.01%; Member)
     Adelanto Solar Holdings, LLC (100%; Sole Member)
      Adelanto Solar II, LLC (100%; Sole Member)
      Adelanto Solar, LLC (100%; Sole Member)
 McCoy CA II, LLC (100%; Sole Member)
   McCoy Solar Holdings, LLC (50.01%; Member)
     McCoy Solar Funding, LLC (100%; Sole Member)
      McCoy Solar, LLC (100%; Sole Member)
        NextEra Desert Center Blythe, LLC (50%; Member)
NextEra Energy Partners Ventures, LLC (100%; Sole Member)
```

```
NEP DC Holdings, LLC (100%; Sole Member)
   Dos Caminos, LLC (50%; Member)
 NET Holdings Management, LLC (100%; Sole Member)
 NextEra Energy Partners Pipelines Holdings, LLC (100%;
 Sole Member)
   NextEra Energy Partners Pipelines, LLC (100% Class A;
   Managing Member)
    Meade Pipeline Investment Holdings, LLC (100%; Sole
      Meade Pipeline Investment, LLC (100%; Sole Member)
        Meade Pipeline Co LLC (75%; Managing Member)
        Redwood Meade Pipeline, LLC (100%; Sole Member)
          Redwood Midstream, LLC (90%; Managing Member)
           Redwood Meade Midstream MPC, LLC (100%; Sole
           Member)
             Meade Pipeline Co LLC (15%; Member)
           River Road Interests LLC (100%; Sole Member)
             Meade Pipeline Co LLC (10%; Member)
        Redwood Midstream, LLC (10%; Member)
          Redwood Meade Midstream MPC, LLC (100%; Sole
           Meade Pipeline Co LLC (15%; Member)
          River Road Interests LLC (100%; Sole Member)
           Meade Pipeline Co LLC (10%; Member)
 South Texas Midstream Holdings, LLC (100%; Sole Member)
   South Texas Midstream, LLC (100% Class A; Managing
    NET Midstream, LLC (100%; Sole Member)
      NET General Partners, LLC (100%; Sole Member)
        Eagle Ford Midstream, LP (0.1%; General Partner)
        LaSalle Pipeline, LP (0.1%; General Partner)
        Mission Natural Gas Company, LP (0.1%; General
        Partner)
        Mission Valley Pipeline Company, LP (0.1%; General
        Partner)
        Monument Pipeline, LP (0.1%; General Partner)
        NET Mexico Pipeline, LP (0.1%; General Partner)
          NET Mexico Pipeline Partners, LLC (90%; Member)
        Red Gate Pipeline, LP (0.1%; General Partner)
        South Shore Pipeline L.P. (0.1%; General Partner)
      NET Pipeline Holdings LLC (100%; Sole Member)
        Eagle Ford Midstream, LP (99.9%; Limited Partner)
        LaSalle Pipeline, LP (99.9%; Limited Partner)
        Mission Natural Gas Company, LP (99.9%; Limited
        Partner)
        Mission Valley Pipeline Company, LP (99.9%;
        Limited Partner)
        Monument Pipeline, LP (99.9%; Limited Partner)
        NET Mexico Pipeline, LP (99.9%; Limited Partner)
          NET Mexico Pipeline Partners, LLC (90%; Member)
        Red Gate Pipeline, LP (99.9%; Limited Partner)
        South Shore Pipeline L.P. (99.9%; Limited Partner)
Palo Duro Wind Portfolio, LLC (100%; Sole Member)
 Palo Duro Wind Project Holdings, LLC (100%; Sole Member)
   Palo Duro Wind Energy, LLC (100%; Class A Member)
```

```
Palo Duro Wind Interconnection Services, LLC (88%;
        Managing Member)
   Shafter Solar Portfolio, LLC (100%; Sole Member)
     Shafter Solar Holdings, LLC (100%; Sole Member)
       Shafter Solar, LLC (100%; Sole Member)
NextEra Energy Operating Partners, LP (Limited Partner)
 NextEra Energy US Partners Holdings, LLC (100%; Sole Member)
   Elk City Wind Holdings, LLC (100%; Sole Member)
   Genesis Purchaser Holdings, LLC (100%; Sole Member)
     Genesis Purchaser, LLC (100%; Sole Member)
      Genesis Solar Funding Holdings, LLC (100%; Sole Member)
        Genesis Solar Funding, LLC (100%; Sole Member)
          Genesis Solar Holdings, LLC (31.5131%; Class B
          Member)
           Elk City Wind, LLC (100%; Sole Member)
           Genesis Solar, LLC (100%; Sole Member)
             NextEra Desert Center Blythe, LLC (50%; Member)
           Golden Plains Class A Holdings, LLC (100%; Sole
             Golden Plains, LLC (100%; Class A Member)
               Baldwin Wind Energy, LLC (100%; Sole Member)
               Northern Colorado Wind Energy Center II, LLC
               (100%; Sole Member)
                 Northern Colorado Interconnect, LLC (12.9%;
                 Member)
               Northern Colorado Wind Energy Center, LLC
               (100%; Sole Member)
                Northern Colorado Interconnect, LLC (87.1%;
                 Managing Member)
               Wilmot Energy Center, LLC (100%; Sole Member)
           Pine Brooke Class A Holdings, LLC (40%; Class C
           Member)
             Pine Brooke, LLC (100%; Class A Member)
               Blue Summit III Wind, LLC (100%; Sole Member)
                 Blue Summit Interconnection, LLC (25%;
                 Member)
               Harmony Florida Solar, LLC (100%; Sole Member)
               Ponderosa Wind, LLC (100%; Sole Member)
               Saint Solar, LLC (100%; Sole Member)
               Sanford Airport Solar, LLC (100%; Sole Member)
               Soldier Creek Wind, LLC (100%; Sole Member)
               Taylor Creek Solar, LLC (100%; Sole Member)
          Genesis Solar Holdings, LLC (100%; Class A Member)
           Elk City Wind, LLC (100%; Sole Member)
           Genesis Solar, LLC (100%; Sole Member)
             NextEra Desert Center Blythe, LLC (50%; Member)
           Golden Plains Class A Holdings, LLC (100%; Sole
           Member)
             Golden Plains, LLC (100%; Class A Member)
               Baldwin Wind Energy, LLC (100%; Sole Member)
               Northern Colorado Wind Energy Center II, LLC
               (100%; Sole Member)
                 Northern Colorado Interconnect, LLC (12.9%;
                 Member)
```

```
Northern Colorado Wind Energy Center, LLC
            (100%; Sole Member)
             Northern Colorado Interconnect, LLC (87.1%;
             Managing Member)
           Wilmot Energy Center, LLC (100%; Sole Member)
        Pine Brooke Class A Holdings, LLC (40%; Class C
          Pine Brooke, LLC (100%; Class A Member)
           Blue Summit III Wind, LLC (100%; Sole Member)
             Blue Summit Interconnection, LLC (25%;
             Member)
           Harmony Florida Solar, LLC (100%; Sole Member)
           Ponderosa Wind, LLC (100%; Sole Member)
           Saint Solar, LLC (100%; Sole Member)
            Sanford Airport Solar, LLC (100%; Sole Member)
           Soldier Creek Wind, LLC (100%; Sole Member)
           Taylor Creek Solar, LLC (100%; Sole Member)
Mountain Prairie Wind Holdings, LLC (100%; Sole Member)
 Mountain Prairie Wind, LLC (100%; Sole Member)
   Northern Colorado Wind Energy, LLC (100%; Sole Member)
NextEra Energy Partners Acquisitions, LLC (100%; Sole
 Baldwin Wind Holdings, LLC (100%; Sole Member)
   Baldwin Wind, LLC (100%; Sole Member)
 Bayhawk Wind Portfolio, LLC (100%; Sole Member)
   Bayhawk Wind Holdings, LLC (100%; Sole Member)
     Bayhawk Wind, LLC (100%; Class A Member)
      Cedar Bluff Wind, LLC (100%; Sole Member)
      Golden Hills Wind, LLC (100%; Sole Member)
        Golden Hills Interconnection, LLC (67.6%; Managing
        Member)
 Golden Plains Funding, LLC (100%; Sole Member)
 Golden West Wind Holdings, LLC (100%; Sole Member)
   Golden West Power Partners, LLC (100%; Class A Member)
 Javelina Wind Funding, LLC (100%; Sole Member)
   Javelina Wind Energy Holdings, LLC (100%; Class A
   Member)
     Javelina Wind Energy, LLC (100%; Sole Member)
      Javelina Interconnection, LLC (55%; Managing Member)
 Mammoth Plains Wind Project Holdings, LLC (100%; Sole
   Mammoth Plains Wind Project, LLC (100%; Class A Member)
 Meadowlark Wind Holdings, LLC (100%; Sole Member)
   Meadowlark Wind, LLC (100%; Sole Member)
     FPL Energy Stateline Holdings, L.L.C. (100%; Sole
     Member)
 NEP Renewables Holdings II, LLC (100%; Sole Member)
   NEP Renewables II, LLC (100% Class A; Managing Member)
     Ashtabula Wind II, LLC (100%; Sole Member)
     Ashtabula Wind III, LLC (100%; Sole Member)
     FPL Energy Vansycle L.L.C. (100%; Sole Member)
     Garden Wind, LLC (100%; Sole Member)
```

```
Perrin Ranch Wind, LLC (100%; Sole Member)
   Rosmar Portfolio, LLC (100%; Sole Member)
     Rosmar Holdings, LLC (100% Class C; Member)
      Marshall Solar, LLC (100%; Sole Member)
      Roswell Solar, LLC (100%; Sole Member)
        Roswell Solar Holdings, LLC (100%; Sole Member)
   SSSS Holdings, LLC (100%; Sole Member)
     Silver State South Solar, LLC (49.99%; Managing
     Member)
       Silver State Solar Power South, LLC (100%; Sole
      Member)
   Tuscola Bay Wind, LLC (100%; Sole Member)
   White Oak Energy Holdings, LLC (100%; Sole Member)
     White Oak Energy LLC (100%; Sole Member)
NEP Renewables Holdings, LLC (100%; Sole Member)
 NEP Renewables, LLC (100% Class A; Managing Member)
   Breckinridge Wind Class A Holdings, LLC (100%; Sole
   Member)
     Breckinridge Wind Project, LLC (100%; Class A
     Member)
   Carousel Wind Holdings, LLC (100%; Sole Member)
     Carousel Wind Farm, LLC (100%; Class A Member)
   Monarch Wind Holdings, LLC (100%; Sole Member)
     Monarch Wind, LLC (100%; Class A Member)
      Javelina Wind Holdings II, LLC (100%; Sole Member)
        Javelina Wind Energy II, LLC (100%; Sole Member)
          Javelina Interconnection, LLC (45%; Member)
      Rush Springs Wind Energy, LLC (100%; Sole Member)
   Mountain View Solar Holdings, LLC (100%; Sole Member)
     Mountain View Solar, LLC (100%; Sole Member)
   Pacific Plains Wind Class A Holdings, LLC (100%; Sole
   Member)
     Pacific Plains Wind, LLC (100%; Class A Member)
      Cottonwood Wind Project Holdings, LLC (100%; Sole
      Member)
        Cottonwood Wind Project, LLC (100%; Sole Member)
      Golden Hills North Wind, LLC (100%; Sole Member)
        Golden Hills Interconnection, LLC (32.4%; Member)
      NextEra Energy Bluff Point, LLC (100%; Sole
      Member)
   Palomino Wind Holdings, LLC (100%; Sole Member)
     Palomino Wind, LLC (100%; Class A Member)
      Kingman Wind Energy I, LLC (100%; Sole Member)
      Kingman Wind Energy II, LLC (100%; Sole Member)
      Prairie View Wind Holdings, LLC (100%; Sole
      Member)
        Ninnescah Wind Energy LLC (100%; Sole Member)
NextEra Desert Sunlight Holdings, LLC (99.8%; Member)
 Desert Sunlight Investment Holdings, LLC (50%; Managing
   Desert Sunlight Holdings, LLC (100%; Sole Member)
     Desert Sunlight 250, LLC (100%; Sole Member)
     Desert Sunlight 300, LLC (100%; Sole Member)
```

```
Nokota Wind Holdings, LLC (100%; Sole Member)
   Nokota Wind, LLC (100%; Class A Member)
    Brady Wind II, LLC (100%; Sole Member)
      Brady Interconnection, LLC (50%; Member)
    Brady Wind, LLC (100%; Sole Member)
      Brady Interconnection, LLC (50%; Managing Member)
 Seiling Wind Investments, LLC (100%; Sole Member)
   Seiling Wind Holdings, LLC (100%; Sole Member)
     Seiling Wind Portfolio, LLC (100%; Class A Member)
      Seiling Wind II, LLC (100%; Sole Member)
        Seiling Wind Interconnection Services, LLC (33%;
        Member)
      Seiling Wind, LLC (100%; Sole Member)
        Seiling Wind Interconnection Services, LLC (67%;
        Managing Member)
NextEra Energy Partners Constructors, LLC (100%; Sole
NextEra Energy Partners Solar Acquisitions, LLC (100%; Sole
Member)
 Adelanto CA II, LLC (100%; Sole Member)
   Adelanto Solar Funding, LLC (50.01%; Member)
     Adelanto Solar Holdings, LLC (100%; Sole Member)
      Adelanto Solar II, LLC (100%; Sole Member)
      Adelanto Solar, LLC (100%; Sole Member)
 McCoy CA II, LLC (100%; Sole Member)
   McCoy Solar Holdings, LLC (50.01%; Member)
    McCoy Solar Funding, LLC (100%; Sole Member)
      McCoy Solar, LLC (100%; Sole Member)
        NextEra Desert Center Blythe, LLC (50%; Member)
NextEra Energy Partners Ventures, LLC (100%; Sole Member)
 NEP DC Holdings, LLC (100%; Sole Member)
   Dos Caminos, LLC (50%; Member)
 NET Holdings Management, LLC (100%; Sole Member)
 NextEra Energy Partners Pipelines Holdings, LLC (100%;
 Sole Member)
   NextEra Energy Partners Pipelines, LLC (100% Class A;
   Managing Member)
    Meade Pipeline Investment Holdings, LLC (100%; Sole
    Member)
      Meade Pipeline Investment, LLC (100%; Sole Member)
        Meade Pipeline Co LLC (75%; Managing Member)
        Redwood Meade Pipeline, LLC (100%; Sole Member)
          Redwood Midstream, LLC (90%; Managing Member)
           Redwood Meade Midstream MPC, LLC (100%; Sole
           Member)
             Meade Pipeline Co LLC (15%; Member)
           River Road Interests LLC (100%; Sole Member)
             Meade Pipeline Co LLC (10%; Member)
        Redwood Midstream, LLC (10%; Member)
          Redwood Meade Midstream MPC, LLC (100%; Sole
          Member)
           Meade Pipeline Co LLC (15%; Member)
          River Road Interests LLC (100%; Sole Member)
           Meade Pipeline Co LLC (10%; Member)
```

```
South Texas Midstream Holdings, LLC (100%; Sole Member)
          South Texas Midstream, LLC (100% Class A; Managing
           NET Midstream, LLC (100%; Sole Member)
             NET General Partners, LLC (100%; Sole Member)
               Eagle Ford Midstream, LP (0.1%; General Partner)
               LaSalle Pipeline, LP (0.1%; General Partner)
               Mission Natural Gas Company, LP (0.1%; General
               Partner)
               Mission Valley Pipeline Company, LP (0.1%; General
               Partner)
               Monument Pipeline, LP (0.1%; General Partner)
               NET Mexico Pipeline, LP (0.1%; General Partner)
                NET Mexico Pipeline Partners, LLC (90%; Member)
               Red Gate Pipeline, LP (0.1%; General Partner)
               South Shore Pipeline L.P. (0.1%; General Partner)
             NET Pipeline Holdings LLC (100%; Sole Member)
               Eagle Ford Midstream, LP (99.9%; Limited Partner)
               LaSalle Pipeline, LP (99.9%; Limited Partner)
               Mission Natural Gas Company, LP (99.9%; Limited
               Partner)
               Mission Valley Pipeline Company, LP (99.9%;
               Limited Partner)
               Monument Pipeline, LP (99.9%; Limited Partner)
               NET Mexico Pipeline, LP (99.9%; Limited Partner)
                NET Mexico Pipeline Partners, LLC (90%; Member)
               Red Gate Pipeline, LP (99.9%; Limited Partner)
               South Shore Pipeline L.P. (99.9%; Limited Partner)
      Palo Duro Wind Portfolio, LLC (100%; Sole Member)
        Palo Duro Wind Project Holdings, LLC (100%; Sole Member)
          Palo Duro Wind Energy, LLC (100%; Class A Member)
            Palo Duro Wind Interconnection Services, LLC (88%;
           Managing Member)
      Shafter Solar Portfolio, LLC (100%; Sole Member)
        Shafter Solar Holdings, LLC (100%; Sole Member)
          Shafter Solar, LLC (100%; Sole Member)
NextEra Energy NextBridge Holdings GP, LLC (100%; Sole Member)
 NextEra Energy NextBridge Holdings GP, ULC (100%; Shareholder)
   NextEra Energy Nextbridge Holdings, LP (0.0001%; General
   Partner)
     NextEra Energy NextBridge Holding, ULC (100%; Shareholder)
      NextBridge Infrastructure LP (50%; Limited Partner)
NextEra Energy Nextbridge Holdings, LP (99.9999%; Limited
Partner)
 NextEra Energy NextBridge Holding, ULC (100%; Shareholder)
   NextBridge Infrastructure LP (50%; Limited Partner)
NextEra Energy UCT Holding, Inc. (100%; Shareholder)
 Upper Canada Transmission, Inc. (50%; Shareholder)
   NextBridge Infrastructure LP (100%; General Partner)
Northpoint I Wind GP, Inc. (100%; Shareholder)
 Northpoint I Wind, LP (0.0001%; General Partner)
Northpoint I Wind LP, ULC (100%; Shareholder)
 Northpoint I Wind, LP (89.9999%; Limited Partner)
Northpoint II Wind GP, Inc. (100%; Shareholder)
 Northpoint II Wind, LP (0.0001%; General Partner)
```

```
Northpoint II Wind LP, ULC (100%; Shareholder)
     Northpoint II Wind, LP (89.9999%; Limited Partner)
   Parry Energy Storage GP, LLC (100%; Sole Member)
     Parry Energy Storage GP, ULC (100%; Shareholder)
      Parry Energy Storage, LP (0.0001%; General Partner)
   Parry Energy Storage LP, ULC (100%; Shareholder)
     Parry Energy Storage, LP (99.9999%; Limited Partner)
   Pubnico Point GP, Inc. (100%; Shareholder)
     Pubnico Point, LP (0.01%; General Partner)
   Red Deer Solar GP, Inc. (100%; Shareholder)
     Red Deer Solar, LP (0.0001%; General Partner)
   Red Deer Solar LP, ULC (100%; Shareholder)
     Red Deer Solar, LP (99.9999%; Limited Partner)
   Swift Wind GP, Inc. (100%; Shareholder)
     Swift Wind, LP (0.0001%; General Partner)
   Swift Wind LP, ULC (100%; Shareholder)
     Swift Wind, LP (99.9999%; Limited Partner)
   Thames Solar GP, Inc. (100%; Shareholder)
     Thames Solar, LP (0.0001%; General Partner)
   Thames Solar LP, ULC (100%; Shareholder)
     Thames Solar, LP (99.9999%; Limited Partner)
   Trout Lake I Solar GP, Inc. (100%; Shareholder)
     Trout Lake I Solar, LP (0.0001%; General Partner)
   Trout Lake I Solar LP, ULC (100%; Shareholder)
     Trout Lake I Solar, LP (89.9999%; Limited Partner)
   Trout Lake II Solar GP, Inc. (100%; Shareholder)
     Trout Lake II Solar, LP (0.0001%; General Partner)
   Trout Lake II Solar LP, ULC (100%; Shareholder)
     Trout Lake II Solar, LP (99.9999%; Limited Partner)
   Trout Lake III Solar GP, Inc. (100%; Shareholder)
     Trout Lake III Solar, LP (0.0001%; General Partner)
   Trout Lake III Solar LP, ULC (100%; Shareholder)
     Trout Lake III Solar, LP (99.9999%; Limited Partner)
   Zephyrus Wind GP, Inc. (100%; Shareholder)
     Zephyrus Wind, LP (0.0001%; General Partner)
   Zephyrus Wind LP, ULC (100%; Shareholder)
     Zephyrus Wind, LP (99.9999%; Limited Partner)
NextEra Energy Canada, LP (99.9999%; Limited Partner)
 Aquilo Holdings LP, ULC (100%; Shareholder)
   Aquilo LP, ULC (100%; Shareholder)
     Mount Copper, LP (99.99%; Limited Partner)
     Pubnico Point Wind Farm Inc. (100%; Shareholder)
     Pubnico Point, LP (99.99%; Limited Partner)
 Battersea Solar GP, Inc. (100%; Shareholder)
   Battersea Solar, LP (0.0001%; General Partner)
 Battersea Solar LP, ULC (100%; Shareholder)
   Battersea Solar, LP (89.9999%; Limited Partner)
 Buffalo Trail Solar GP, Inc. (100%; Shareholder)
   Buffalo Trail Solar, LP (0.0001%; General Partner)
 Buffalo Trail Solar LP, ULC (100%; Shareholder)
   Buffalo Trail Solar, LP (99.9999%; Limited Partner)
 Clarabelle I Solar GP, Inc. (100%; Shareholder)
   Clarabelle I Solar, LP (0.0001%; General Partner)
 Clarabelle I Solar LP, ULC (100%; Shareholder)
```

```
Clarabelle I Solar, LP (89.9999%; Limited Partner)
Clarabelle II Solar LP, ULC (100%; Shareholder)
 Clarabelle II Solar, LP (89.9999%; Limited Partner)
Clarabelle II Solar GP, Inc. (100%; Shareholder)
 Clarabelle II Solar, LP (0.0001%; General Partner)
Clarabelle III Solar GP, Inc. (100%; Shareholder)
 Clarabelle III Solar, LP (0.0001%; General Partner)
Clarabelle III Solar LP, ULC (100%; Shareholder)
 Clarabelle III Solar, LP (99.9999%; Limited Partner)
Cordukes Solar GP, Inc. (100%; Shareholder)
 Cordukes Solar, LP (0.0001%; General Partner)
Cordukes Solar LP, ULC (100%; Shareholder)
 Cordukes Solar, LP (89.9999%; Limited Partner)
Costigan Wind GP, Inc. (100%; Shareholder)
 Costigan Wind, LP (0.0001%; General Partner)
Costigan Wind LP, ULC (100%; Shareholder)
 Costigan Wind, LP (99.9999%; Limited Partner)
Elmira Energy Storage GP, LLC (100%; Sole Member)
 Elmira Energy Storage GP, ULC (100%; Shareholder)
   Elmira Energy Storage, LP (0.0001%; General Partner)
Elmira Energy Storage LP, ULC (100%; Shareholder)
 Elmira Energy Storage, LP (99.9999%; Limited Partner)
Elmsthorpe Wind GP, Inc. (100%; Shareholder)
 Elmsthorpe Wind, LP (0.0001%; General Partner)
Elmsthorpe Wind LP, ULC (100%; Shareholder)
 Elmsthorpe Wind, LP (99.9999%; Limited Partner)
Ghost Pine Energy Storage GP, Inc. (100%; Shareholder)
 Ghost Pine Energy Storage, LP (0.0001%; General Partner)
Ghost Pine Energy Storage LP, ULC (100%; Shareholder)
 Ghost Pine Energy Storage, LP (99.9999%; Limited Partner)
Glenridge Wind GP, Inc. (100%; Shareholder)
 Glenridge Wind, LP (0.0001%; General Partner)
Glenridge Wind LP, ULC (100%; Shareholder)
 Glenridge Wind, LP (99.9999%; Limited Partner)
Hardy Creek Wind GP, Inc. (100%; Shareholder)
 Hardy Creek Wind, LP (0.0001%; General Partner)
Hardy Creek Wind, ULC (100%; Shareholder)
 Hardy Creek Wind, LP (89.9999%; Limited Partner)
Heritage Wind GP, Inc. (100%; Shareholder)
 Heritage Wind, LP (0.0001%; General Partner)
Heritage Wind LP, ULC (100%; Shareholder)
 Heritage Wind, LP (99.9999%; Limited Partner)
High Hills Wind GP, Inc. (100%; Shareholder)
 High Hills Wind, LP (0.0001%; General Partner)
High Hills Wind LP, ULC (100%; Shareholder)
 High Hills Wind, LP (99.9999%; Limited Partner)
Kitscoty Wind GP, Inc. (100%; Shareholder)
 Kitscoty Wind, LP (0.0001%; General Partner)
Kitscoty Wind LP, ULC (100%; Shareholder)
 Kitscoty Wind, LP (99.9999%; Limited Partner)
Living Skies Solar 10 GP, Inc. (100%; Shareholder)
 Living Skies Solar 10, LP (0.0001%; General Partner)
Living Skies Solar 10 LP, ULC (100%; Shareholder)
 Living Skies Solar 10, LP (99.9999%; Limited Partner)
```

```
McAdam Wind GP, Inc. (100%; Shareholder)
 McAdam Wind, LP (0.0001%; General Partner)
McAdam Wind LP, ULC (100%; Shareholder)
 McAdam Wind, LP (99.9999%; Limited Partner)
Minudie Wind GP, Inc. (100%; Shareholder)
 Minudie Wind, LP (0.0001%; General Partner)
Minudie Wind LP, ULC (100%; Shareholder)
 Minudie Wind, LP (99.9999%; Limited Partner)
Mount Copper GP, Inc. (100%; Shareholder)
 Mount Copper, LP (0.01%; General Partner)
NextEra Energy Canada Storage GP, Inc. (100%; Shareholder)
 NextEra Energy Canada Storage, LP (0.0001%; General Partner)
NextEra Energy Canada Storage LP, ULC (100%; Shareholder)
 NextEra Energy Canada Storage, LP (99.9999%; Limited Partner)
NextEra Energy Canadian Holdings, ULC (100%; Shareholder)
 Bornish Wind BC Holdings, ULC (100%; Shareholder)
   Bornish Wind Funding GP, LLC (100%; Sole Member)
     Bornish Wind Funding GP, ULC (100%; Shareholder)
      Bornish Wind Funding, LP (0.0001%; General Partner)
        Bornish Wind GP, LLC (100%; Sole Member)
          Bornish Wind GP, ULC (100%; Shareholder)
           Bornish Wind, LP (0.01%; General Partner)
        Bornish Wind, LP (99.99%; Limited Partner)
   Bornish Wind Funding, LP (99.9999%; Limited Partner)
     Bornish Wind GP, LLC (100%; Sole Member)
      Bornish Wind GP, ULC (100%; Shareholder)
        Bornish Wind, LP (0.01%; General Partner)
     Bornish Wind, LP (99.99%; Limited Partner)
 CP II CAD Holdings LP GP, LLC (100%; Sole Member)
   CP II Holdings LP GP, ULC (100%; Shareholder)
     CP II Holdings, LP (0.0001%; General Partner)
      CP II Funding GP, LLC (100%; Sole Member)
        CP II Funding GP, ULC (100%; Shareholder)
          CP II Funding, LP (0.0001%; General Partner)
           Cedar Point II Limited Partnership (49.995%; Limited
           Partner)
      CP II Holdings LP, ULC (100%; Shareholder)
        CP II Funding, LP (99.9999%; Limited Partner)
          Cedar Point II Limited Partnership (49.995%; Limited
          Partner)
 CP II Holdings GP, Inc. (100%; Shareholder)
   Cedar Point II GP Inc. (50%; Shareholder)
     Cedar Point II Limited Partnership (0.01%; General Partner)
 CP II Holdings, LP (99.9999%; Limited Partner)
   CP II Funding GP, LLC (100%; Sole Member)
     CP II Funding GP, ULC (100%; Shareholder)
      CP II Funding, LP (0.0001%; General Partner)
        Cedar Point II Limited Partnership (49.995%; Limited
        Partner)
   CP II Holdings LP, ULC (100%; Shareholder)
     CP II Funding, LP (99.9999%; Limited Partner)
      Cedar Point II Limited Partnership (49.995%; Limited
 East Durham Wind BC Holdings, ULC (100%; Shareholder)
```

```
East Durham Wind Funding GP, LLC (100%; Sole Member)
   East Durham Wind Funding GP, ULC (100%; Shareholder)
     East Durham Wind Funding, LP (0.0001%; General Partner)
      East Durham Wind GP, LLC (100%; Sole Member)
        East Durham Wind GP, ULC (100%; Shareholder)
          East Durham Wind, LP (0.0001%; General Partner)
      East Durham Wind, LP (99.9999%; Limited Partner)
 East Durham Wind Funding, LP (99.9999%; Limited Partner)
   East Durham Wind GP, LLC (100%; Sole Member)
     East Durham Wind GP, ULC (100%; Shareholder)
      East Durham Wind, LP (0.0001%; General Partner)
   East Durham Wind, LP (99.9999%; Limited Partner)
Goshen Wind BC Holdings, ULC (100%; Shareholder)
 Goshen Wind Funding GP, LLC (100%; Sole Member)
   Goshen Wind Funding GP, ULC (100%; Shareholder)
     Goshen Wind Funding, LP (0.0001%; General Partner)
      Goshen Wind GP, LLC (100%; Sole Member)
        Goshen Wind GP, ULC (100%; Shareholder)
          Goshen Wind, LP (0.0001%; General Partner)
      Goshen Wind, LP (99.9999%; Limited Partner)
 Goshen Wind Funding, LP (99.9999%; Limited Partner)
   Goshen Wind GP, LLC (100%; Sole Member)
     Goshen Wind GP, ULC (100%; Shareholder)
      Goshen Wind, LP (0.0001%; General Partner)
   Goshen Wind, LP (99.9999%; Limited Partner)
Kerwood Wind BC Holdings, ULC (100%; Shareholder)
 Kerwood Wind Funding GP, LLC (100%; Sole Member)
   Kerwood Wind Funding GP, ULC (100%; Shareholder)
     Kerwood Wind Funding, LP (0.0001%; General Partner)
      Kerwood Wind GP, LLC (100%; Sole Member)
        Kerwood Wind GP, ULC (100%; Shareholder)
          Kerwood Wind, LP (0.0001%; General Partner)
      Kerwood Wind, LP (99.9999%; Limited Partner)
 Kerwood Wind Funding, LP (99.9999%; Limited Partner)
   Kerwood Wind GP, LLC (100%; Sole Member)
     Kerwood Wind GP, ULC (100%; Shareholder)
      Kerwood Wind, LP (0.0001%; General Partner)
   Kerwood Wind, LP (99.9999%; Limited Partner)
Mount Miller Holdings GP, LLC (100%; Sole Member)
 Mount Miller Holdings GP, ULC (100%; Shareholder)
   Mount Miller Holdings II, LP (0.0001%; General Partner)
     Mount Miller Holdco, LLC (100%; Sole Member)
      Mount Miller Holdco, ULC (100%; Shareholder)
        4263766 Canada Inc. (100%; Shareholder)
        Mount Miller GP, ULC (100%; Shareholder)
          Mount Miller Wind Energy Limited Partnership (0.01%;
          General Partner)
        Mount Miller GP, ULC (100%; Shareholder)
          Mount Miller Wind Energy Limited Partnership (0.01%;
          General Partner)
     Mount Miller Wind Energy Limited Partnership (99.99%;
     Limited Partner)
     Mount Miller Wind Energy Limited Partnership (Limited
     Partner)
```

```
Mount Miller Holdings II, LP (99.9999%; Limited Partner)
   Mount Miller Holdco, LLC (100%; Sole Member)
     Mount Miller Holdco, ULC (100%; Shareholder)
      4263766 Canada Inc. (100%; Shareholder)
      Mount Miller GP, ULC (100%; Shareholder)
        Mount Miller Wind Energy Limited Partnership (0.01%;
        General Partner)
      Mount Miller GP, ULC (100%; Shareholder)
        Mount Miller Wind Energy Limited Partnership (0.01%;
        General Partner)
   Mount Miller Wind Energy Limited Partnership (99.99%; Limited
   Mount Miller Wind Energy Limited Partnership (Limited Partner)
 NECD Holdings, LP (99.9999%; Limited Partner)
   NextEra Canada Development, LP (99.9999%; Limited Partner)
 NextEra Canada Constructors, LLC (100%; Sole Member)
   NextEra Canada Constructors GP, ULC (100%; Shareholder)
     NextEra Canada Constructors, LP (0.0001%; General Partner)
 NextEra Canada Constructors, LP (99.9999%; Limited Partner)
 NextEra Canada Development GP, LLC (100%; Sole Member)
   NextEra Canada Development GP, ULC (100%; Shareholder)
     NECD Holdings, LP (0.0001%; General Partner)
      NextEra Canada Development, LP (99.9999%; Limited Partner)
     NextEra Canada Development, LP (0.0001%; General Partner)
 NextEra Canadian IP, Inc. (100%; Shareholder)
 NextEra Energy Canada Equipment, ULC (100%; Shareholder)
   Fortuna GP, LLC (100%; Sole Member)
     Fortuna GP, ULC (100%; Shareholder)
      Ghost Pine Windfarm, LP (0.01%; General Partner)
   Ghost Pine Windfarm, LP (99.99%; Limited Partner)
 NextEra Energy Canadian Operating Services, Inc. (100%;
 Shareholder)
NextEra Energy Equity Partners, LP (100%; Limited Partner)
 NextEra Energy Operating Partners, LP (0.582603849%; Limited
   NextEra Energy US Partners Holdings, LLC (100%; Sole Member)
     Elk City Wind Holdings, LLC (100%; Sole Member)
     Genesis Purchaser Holdings, LLC (100%; Sole Member)
      Genesis Purchaser, LLC (100%; Sole Member)
        Genesis Solar Funding Holdings, LLC (100%; Sole Member)
          Genesis Solar Funding, LLC (100%; Sole Member)
           Genesis Solar Holdings, LLC (31.5131%; Class B Member)
             Elk City Wind, LLC (100%; Sole Member)
             Genesis Solar, LLC (100%; Sole Member)
               NextEra Desert Center Blythe, LLC (50%; Member)
             Golden Plains Class A Holdings, LLC (100%; Sole
               Golden Plains, LLC (100%; Class A Member)
                Baldwin Wind Energy, LLC (100%; Sole Member)
                Northern Colorado Wind Energy Center II, LLC
                 (100%; Sole Member)
                  Northern Colorado Interconnect, LLC (12.9%;
                  Member)
```

```
Sole Member)
             Northern Colorado Interconnect, LLC (87.1%;
             Managing Member)
           Wilmot Energy Center, LLC (100%; Sole Member)
        Pine Brooke Class A Holdings, LLC (40%; Class C Tax
        Equity Member)
          Pine Brooke, LLC (100%; Class A Member)
           Blue Summit III Wind, LLC (100%; Sole Member)
             Blue Summit Interconnection, LLC (25%; Member)
           Harmony Florida Solar, LLC (100%; Sole Member)
           Ponderosa Wind, LLC (100%; Sole Member)
            Saint Solar, LLC (100%; Sole Member)
            Sanford Airport Solar, LLC (100%; Sole Member)
            Soldier Creek Wind, LLC (100%; Sole Member)
           Taylor Creek Solar, LLC (100%; Sole Member)
      Genesis Solar Holdings, LLC (100%; Class A Member)
        Elk City Wind, LLC (100%; Sole Member)
        Genesis Solar, LLC (100%; Sole Member)
          NextEra Desert Center Blythe, LLC (50%; Member)
        Golden Plains Class A Holdings, LLC (100%; Sole
        Member)
          Golden Plains, LLC (100%; Class A Member)
           Baldwin Wind Energy, LLC (100%; Sole Member)
           Northern Colorado Wind Energy Center II, LLC
            (100%; Sole Member)
             Northern Colorado Interconnect, LLC (12.9%;
           Northern Colorado Wind Energy Center, LLC (100%;
            Sole Member)
             Northern Colorado Interconnect, LLC (87.1%;
             Managing Member)
           Wilmot Energy Center, LLC (100%; Sole Member)
        Pine Brooke Class A Holdings, LLC (40%; Class C
        Member)
          Pine Brooke, LLC (100%; Class A Member)
           Blue Summit III Wind, LLC (100%; Sole Member)
             Blue Summit Interconnection, LLC (25%; Member)
           Harmony Florida Solar, LLC (100%; Sole Member)
           Ponderosa Wind, LLC (100%; Sole Member)
            Saint Solar, LLC (100%; Sole Member)
           Sanford Airport Solar, LLC (100%; Sole Member)
            Soldier Creek Wind, LLC (100%; Sole Member)
           Taylor Creek Solar, LLC (100%; Sole Member)
Mountain Prairie Wind Holdings, LLC (100%; Sole Member)
 Mountain Prairie Wind, LLC (100%; Sole Member)
   Northern Colorado Wind Energy, LLC (100%; Sole Member)
NextEra Energy Partners Acquisitions, LLC (100%; Sole Member)
 Baldwin Wind Holdings, LLC (100%; Sole Member)
   Baldwin Wind, LLC (100%; Sole Member)
 Bayhawk Wind Portfolio, LLC (100%; Sole Member)
   Bayhawk Wind Holdings, LLC (100%; Sole Member)
     Bayhawk Wind, LLC (100%; Class A Member)
      Cedar Bluff Wind, LLC (100%; Sole Member)
```

Northern Colorado Wind Energy Center, LLC (100%;

```
Golden Hills Wind, LLC (100%; Sole Member)
      Golden Hills Interconnection, LLC (67.6%; Managing
Golden Plains Funding, LLC (100%; Sole Member)
Golden West Wind Holdings, LLC (100%; Sole Member)
 Golden West Power Partners, LLC (100%; Class A Member)
Javelina Wind Funding, LLC (100%; Sole Member)
 Javelina Wind Energy Holdings, LLC (100%; Class A Member)
   Javelina Wind Energy, LLC (100%; Sole Member)
     Javelina Interconnection, LLC (55%; Managing Member)
Mammoth Plains Wind Project Holdings, LLC (100%; Sole
 Mammoth Plains Wind Project, LLC (100%; Class A Member)
Meadowlark Wind Holdings, LLC (100%; Sole Member)
 Meadowlark Wind, LLC (100%; Sole Member)
   FPL Energy Stateline Holdings, L.L.C. (100%; Sole Member)
NEP Renewables Holdings II, LLC (100%; Sole Member)
 NEP Renewables II, LLC (100% Class A; Managing Member)
   Ashtabula Wind II, LLC (100%; Sole Member)
   Ashtabula Wind III, LLC (100%; Sole Member)
   FPL Energy Vansycle L.L.C. (100%; Sole Member)
   Garden Wind, LLC (100%; Sole Member)
   Perrin Ranch Wind, LLC (100%; Sole Member)
   Rosmar Portfolio, LLC (100%; Sole Member)
    Rosmar Holdings, LLC (100% Class C; Member)
      Marshall Solar, LLC (100%; Sole Member)
      Roswell Solar, LLC (100%; Sole Member)
        Roswell Solar Holdings, LLC (100%; Sole Member)
   SSSS Holdings, LLC (100%; Sole Member)
     Silver State South Solar, LLC (49.99%; Managing Member)
      Silver State Solar Power South, LLC (100%; Sole
      Member)
   Tuscola Bay Wind, LLC (100%; Sole Member)
   White Oak Energy Holdings, LLC (100%; Sole Member)
     White Oak Energy LLC (100%; Sole Member)
NEP Renewables Holdings, LLC (100%; Sole Member)
 NEP Renewables, LLC (100% Class A; Managing Member)
   Breckinridge Wind Class A Holdings, LLC (100%; Sole
     Breckinridge Wind Project, LLC (100%; Class A Member)
   Carousel Wind Holdings, LLC (100%; Sole Member)
     Carousel Wind Farm, LLC (100%; Class A Member)
   Monarch Wind Holdings, LLC (100%; Sole Member)
    Monarch Wind, LLC (100%; Class A Member)
      Javelina Wind Holdings II, LLC (100%; Sole Member)
        Javelina Wind Energy II, LLC (100%; Sole Member)
          Javelina Interconnection, LLC (45%; Member)
      Rush Springs Wind Energy, LLC (100%; Sole Member)
   Mountain View Solar Holdings, LLC (100%; Sole Member)
     Mountain View Solar, LLC (100%; Sole Member)
```

```
Pacific Plains Wind Class A Holdings, LLC (100%; Sole
     Member)
      Pacific Plains Wind, LLC (100%; Class A Member)
        Cottonwood Wind Project Holdings, LLC (100%; Sole
        Member)
          Cottonwood Wind Project, LLC (100%; Sole Member)
        Golden Hills North Wind, LLC (100%; Sole Member)
          Golden Hills Interconnection, LLC (32.4%; Member)
        NextEra Energy Bluff Point, LLC (100%; Sole Member)
     Palomino Wind Holdings, LLC (100%; Sole Member)
      Palomino Wind, LLC (100%; Class A Member)
        Kingman Wind Energy I, LLC (100%; Sole Member)
        Kingman Wind Energy II, LLC (100%; Sole Member)
        Prairie View Wind Holdings, LLC (100%; Sole Member)
          Ninnescah Wind Energy LLC (100%; Sole Member)
 NextEra Desert Sunlight Holdings, LLC (99.8%; Member)
   Desert Sunlight Investment Holdings, LLC (50%; Managing
   Member)
     Desert Sunlight Holdings, LLC (100%; Sole Member)
      Desert Sunlight 250, LLC (100%; Sole Member)
      Desert Sunlight 300, LLC (100%; Sole Member)
 Nokota Wind Holdings, LLC (100%; Sole Member)
   Nokota Wind, LLC (100%; Class A Member)
     Brady Wind II, LLC (100%; Sole Member)
      Brady Interconnection, LLC (50%; Member)
     Brady Wind, LLC (100%; Sole Member)
      Brady Interconnection, LLC (50%; Managing Member)
 Seiling Wind Investments, LLC (100%; Sole Member)
   Seiling Wind Holdings, LLC (100%; Sole Member)
     Seiling Wind Portfolio, LLC (100%; Class A Member)
      Seiling Wind II, LLC (100%; Sole Member)
        Seiling Wind Interconnection Services, LLC (33%;
        Member)
      Seiling Wind, LLC (100%; Sole Member)
        Seiling Wind Interconnection Services, LLC (67%;
        Managing Member)
NextEra Energy Partners Constructors, LLC (100%; Sole Member)
NextEra Energy Partners Solar Acquisitions, LLC (100%; Sole
 Adelanto CA II, LLC (100%; Sole Member)
   Adelanto Solar Funding, LLC (50.01%; Member)
     Adelanto Solar Holdings, LLC (100%; Sole Member)
      Adelanto Solar II, LLC (100%; Sole Member)
      Adelanto Solar, LLC (100%; Sole Member)
 McCoy CA II, LLC (100%; Sole Member)
   McCoy Solar Holdings, LLC (50.01%; Member)
     McCoy Solar Funding, LLC (100%; Sole Member)
      McCoy Solar, LLC (100%; Sole Member)
        NextEra Desert Center Blythe, LLC (50%; Member)
NextEra Energy Partners Ventures, LLC (100%; Sole Member)
 NEP DC Holdings, LLC (100%; Sole Member)
   Dos Caminos, LLC (50%; Member)
 NET Holdings Management, LLC (100%; Sole Member)
```

```
NextEra Energy Partners Pipelines Holdings, LLC (100%; Sole
 Member)
   NextEra Energy Partners Pipelines, LLC (100% Class A;
   Managing Member)
    Meade Pipeline Investment Holdings, LLC (100%; Sole
    Member)
      Meade Pipeline Investment, LLC (100%; Sole Member)
        Meade Pipeline Co LLC (75%; Managing Member)
        Redwood Meade Pipeline, LLC (100%; Sole Member)
          Redwood Midstream, LLC (90%; Managing Member)
           Redwood Meade Midstream MPC, LLC (100%; Sole
           Member)
             Meade Pipeline Co LLC (15%; Member)
           River Road Interests LLC (100%; Sole Member)
             Meade Pipeline Co LLC (10%; Member)
        Redwood Midstream, LLC (10%; Member)
          Redwood Meade Midstream MPC, LLC (100%; Sole Member)
           Meade Pipeline Co LLC (15%; Member)
          River Road Interests LLC (100%; Sole Member)
           Meade Pipeline Co LLC (10%; Member)
 South Texas Midstream Holdings, LLC (100%; Sole Member)
   South Texas Midstream, LLC (100% Class A; Managing Member)
    NET Midstream, LLC (100%; Sole Member)
      NET General Partners, LLC (100%; Sole Member)
        Eagle Ford Midstream, LP (0.1%; General Partner)
        LaSalle Pipeline, LP (0.1%; General Partner)
        Mission Natural Gas Company, LP (0.1%; General
        Partner)
        Mission Valley Pipeline Company, LP (0.1%; General
        Partner)
        Monument Pipeline, LP (0.1%; General Partner)
        NET Mexico Pipeline, LP (0.1%; General Partner)
         NET Mexico Pipeline Partners, LLC (90%; Member)
        Red Gate Pipeline, LP (0.1%; General Partner)
        South Shore Pipeline L.P. (0.1%; General Partner)
      NET Pipeline Holdings LLC (100%; Sole Member)
        Eagle Ford Midstream, LP (99.9%; Limited Partner)
        LaSalle Pipeline, LP (99.9%; Limited Partner)
        Mission Natural Gas Company, LP (99.9%; Limited
        Partner)
        Mission Valley Pipeline Company, LP (99.9%; Limited
        Partner)
        Monument Pipeline, LP (99.9%; Limited Partner)
        NET Mexico Pipeline, LP (99.9%; Limited Partner)
         NET Mexico Pipeline Partners, LLC (90%; Member)
        Red Gate Pipeline, LP (99.9%; Limited Partner)
        South Shore Pipeline L.P. (99.9%; Limited Partner)
Palo Duro Wind Portfolio, LLC (100%; Sole Member)
 Palo Duro Wind Project Holdings, LLC (100%; Sole Member)
   Palo Duro Wind Energy, LLC (100%; Class A Member)
     Palo Duro Wind Interconnection Services, LLC (88%;
     Managing Member)
Shafter Solar Portfolio, LLC (100%; Sole Member)
 Shafter Solar Holdings, LLC (100%; Sole Member)
```

```
Shafter Solar, LLC (100%; Sole Member)
NextEra Energy Operating Partners, LP (0.582603849%; Limited
Partner)
 NextEra Energy US Partners Holdings, LLC (100%; Sole Member)
   Elk City Wind Holdings, LLC (100%; Sole Member)
   Genesis Purchaser Holdings, LLC (100%; Sole Member)
     Genesis Purchaser, LLC (100%; Sole Member)
      Genesis Solar Funding Holdings, LLC (100%; Sole Member)
        Genesis Solar Funding, LLC (100%; Sole Member)
          Genesis Solar Holdings, LLC (31.5131%; Class B Member)
           Elk City Wind, LLC (100%; Sole Member)
           Genesis Solar, LLC (100%; Sole Member)
             NextEra Desert Center Blythe, LLC (50%; Member)
           Golden Plains Class A Holdings, LLC (100%; Sole
           Member)
             Golden Plains, LLC (100%; Class A Member)
               Baldwin Wind Energy, LLC (100%; Sole Member)
               Northern Colorado Wind Energy Center II, LLC
               (100%; Sole Member)
                Northern Colorado Interconnect, LLC (12.9%;
                 Member)
               Northern Colorado Wind Energy Center, LLC (100%;
               Sole Member)
                 Northern Colorado Interconnect, LLC (87.1%;
                 Managing Member)
               Wilmot Energy Center, LLC (100%; Sole Member)
           Pine Brooke Class A Holdings, LLC (40%; Class C
           Member)
             Pine Brooke, LLC (100%; Class A Member)
               Blue Summit III Wind, LLC (100%; Sole Member)
                 Blue Summit Interconnection, LLC (25%; Member)
               Harmony Florida Solar, LLC (100%; Sole Member)
               Ponderosa Wind, LLC (100%; Sole Member)
               Saint Solar, LLC (100%; Sole Member)
               Sanford Airport Solar, LLC (100%; Sole Member)
               Soldier Creek Wind, LLC (100%; Sole Member)
               Taylor Creek Solar, LLC (100%; Sole Member)
          Genesis Solar Holdings, LLC (100%; Class A Member)
           Elk City Wind, LLC (100%; Sole Member)
           Genesis Solar, LLC (100%; Sole Member)
             NextEra Desert Center Blythe, LLC (50%; Member)
           Golden Plains Class A Holdings, LLC (100%; Sole
           Member)
             Golden Plains, LLC (100%; Class A Member)
               Baldwin Wind Energy, LLC (100%; Sole Member)
               Northern Colorado Wind Energy Center II, LLC
               (100%; Sole Member)
                 Northern Colorado Interconnect, LLC (12.9%;
                 Member)
               Northern Colorado Wind Energy Center, LLC (100%;
               Sole Member)
                 Northern Colorado Interconnect, LLC (87.1%;
                 Managing Member)
```

```
Wilmot Energy Center, LLC (100%; Sole Member)
        Pine Brooke Class A Holdings, LLC (40%; Class C
        Member)
          Pine Brooke, LLC (100%; Class A Member)
           Blue Summit III Wind, LLC (100%; Sole Member)
             Blue Summit Interconnection, LLC (25%; Member)
           Harmony Florida Solar, LLC (100%; Sole Member)
           Ponderosa Wind, LLC (100%; Sole Member)
           Saint Solar, LLC (100%; Sole Member)
           Sanford Airport Solar, LLC (100%; Sole Member)
            Soldier Creek Wind, LLC (100%; Sole Member)
           Taylor Creek Solar, LLC (100%; Sole Member)
Mountain Prairie Wind Holdings, LLC (100%; Sole Member)
 Mountain Prairie Wind, LLC (100%; Sole Member)
   Northern Colorado Wind Energy, LLC (100%; Sole Member)
NextEra Energy Partners Acquisitions, LLC (100%; Sole Member)
 Baldwin Wind Holdings, LLC (100%; Sole Member)
   Baldwin Wind, LLC (100%; Sole Member)
 Bayhawk Wind Portfolio, LLC (100%; Sole Member)
   Bayhawk Wind Holdings, LLC (100%; Sole Member)
     Bayhawk Wind, LLC (100%; Class A Member)
      Cedar Bluff Wind, LLC (100%; Sole Member)
      Golden Hills Wind, LLC (100%; Sole Member)
        Golden Hills Interconnection, LLC (67.6%; Managing
        Member)
 Golden Plains Funding, LLC (100%; Sole Member)
 Golden West Wind Holdings, LLC (100%; Sole Member)
   Golden West Power Partners, LLC (100%; Class A Member)
 Javelina Wind Funding, LLC (100%; Sole Member)
   Javelina Wind Energy Holdings, LLC (100%; Class A Member)
     Javelina Wind Energy, LLC (100%; Sole Member)
      Javelina Interconnection, LLC (55%; Managing Member)
 Mammoth Plains Wind Project Holdings, LLC (100%; Sole
 Member)
   Mammoth Plains Wind Project, LLC (100%; Class A Member)
 Meadowlark Wind Holdings, LLC (100%; Sole Member)
   Meadowlark Wind, LLC (100%; Sole Member)
     FPL Energy Stateline Holdings, L.L.C. (100%; Sole Member)
 NEP Renewables Holdings II, LLC (100%; Sole Member)
   NEP Renewables II, LLC (100% Class A; Managing Member)
     Ashtabula Wind II, LLC (100%; Sole Member)
     Ashtabula Wind III, LLC (100%; Sole Member)
     FPL Energy Vansycle L.L.C. (100%; Sole Member)
     Garden Wind, LLC (100%; Sole Member)
     Perrin Ranch Wind, LLC (100%; Sole Member)
     Rosmar Portfolio, LLC (100%; Sole Member)
      Rosmar Holdings, LLC (100% Class C; Member)
        Marshall Solar, LLC (100%; Sole Member)
        Roswell Solar, LLC (100%; Sole Member)
          Roswell Solar Holdings, LLC (100%; Sole Member)
     SSSS Holdings, LLC (100%; Sole Member)
      Silver State South Solar, LLC (49.99%; Managing Member)
```

```
Silver State Solar Power South, LLC (100%; Sole
      Member)
   Tuscola Bay Wind, LLC (100%; Sole Member)
   White Oak Energy Holdings, LLC (100%; Sole Member)
     White Oak Energy LLC (100%; Sole Member)
NEP Renewables Holdings, LLC (100%; Sole Member)
 NEP Renewables, LLC (100% Class A; Managing Member)
   Breckinridge Wind Class A Holdings, LLC (100%; Sole
   Member)
     Breckinridge Wind Project, LLC (100%; Class A Member)
   Carousel Wind Holdings, LLC (100%; Sole Member)
     Carousel Wind Farm, LLC (100%; Class A Member)
   Monarch Wind Holdings, LLC (100%; Sole Member)
     Monarch Wind, LLC (100%; Class A Member)
      Javelina Wind Holdings II, LLC (100%; Sole Member)
        Javelina Wind Energy II, LLC (100%; Sole Member)
          Javelina Interconnection, LLC (45%; Member)
      Rush Springs Wind Energy, LLC (100%; Sole Member)
   Mountain View Solar Holdings, LLC (100%; Sole Member)
     Mountain View Solar, LLC (100%; Sole Member)
   Pacific Plains Wind Class A Holdings, LLC (100%; Sole
   Member)
     Pacific Plains Wind, LLC (100%; Class A Member)
      Cottonwood Wind Project Holdings, LLC (100%; Sole
      Member)
        Cottonwood Wind Project, LLC (100%; Sole Member)
      Golden Hills North Wind, LLC (100%; Sole Member)
        Golden Hills Interconnection, LLC (32.4%; Member)
      NextEra Energy Bluff Point, LLC (100%; Sole Member)
   Palomino Wind Holdings, LLC (100%; Sole Member)
     Palomino Wind, LLC (100%; Class A Member)
      Kingman Wind Energy I, LLC (100%; Sole Member)
      Kingman Wind Energy II, LLC (100%; Sole Member)
      Prairie View Wind Holdings, LLC (100%; Sole Member)
        Ninnescah Wind Energy LLC (100%; Sole Member)
NextEra Desert Sunlight Holdings, LLC (99.8%; Member)
 Desert Sunlight Investment Holdings, LLC (50%; Managing
   Desert Sunlight Holdings, LLC (100%; Sole Member)
     Desert Sunlight 250, LLC (100%; Sole Member)
     Desert Sunlight 300, LLC (100%; Sole Member)
Nokota Wind Holdings, LLC (100%; Sole Member)
 Nokota Wind, LLC (100%; Class A Member)
   Brady Wind II, LLC (100%; Sole Member)
     Brady Interconnection, LLC (50%; Member)
   Brady Wind, LLC (100%; Sole Member)
     Brady Interconnection, LLC (50%; Managing Member)
Seiling Wind Investments, LLC (100%; Sole Member)
 Seiling Wind Holdings, LLC (100%; Sole Member)
   Seiling Wind Portfolio, LLC (100%; Class A Member)
```

Seiling Wind II, LLC (100%; Sole Member)

```
Seiling Wind Interconnection Services, LLC (33%;
        Member)
      Seiling Wind, LLC (100%; Sole Member)
        Seiling Wind Interconnection Services, LLC (67%;
        Managing Member)
NextEra Energy Partners Constructors, LLC (100%; Sole Member)
NextEra Energy Partners Solar Acquisitions, LLC (100%; Sole
Member)
 Adelanto CA II, LLC (100%; Sole Member)
   Adelanto Solar Funding, LLC (50.01%; Member)
     Adelanto Solar Holdings, LLC (100%; Sole Member)
      Adelanto Solar II, LLC (100%; Sole Member)
      Adelanto Solar, LLC (100%; Sole Member)
 McCoy CA II, LLC (100%; Sole Member)
   McCoy Solar Holdings, LLC (50.01%; Member)
     McCoy Solar Funding, LLC (100%; Sole Member)
      McCoy Solar, LLC (100%; Sole Member)
        NextEra Desert Center Blythe, LLC (50%; Member)
NextEra Energy Partners Ventures, LLC (100%; Sole Member)
 NEP DC Holdings, LLC (100%; Sole Member)
   Dos Caminos, LLC (50%; Member)
 NET Holdings Management, LLC (100%; Sole Member)
 NextEra Energy Partners Pipelines Holdings, LLC (100%; Sole
 Member)
   NextEra Energy Partners Pipelines, LLC (100% Class A;
   Managing Member)
    Meade Pipeline Investment Holdings, LLC (100%; Sole
     Member)
      Meade Pipeline Investment, LLC (100%; Sole Member)
        Meade Pipeline Co LLC (75%; Managing Member)
        Redwood Meade Pipeline, LLC (100%; Sole Member)
          Redwood Midstream, LLC (90%; Managing Member)
           Redwood Meade Midstream MPC, LLC (100%; Sole
           Member)
             Meade Pipeline Co LLC (15%; Member)
           River Road Interests LLC (100%; Sole Member)
             Meade Pipeline Co LLC (10%; Member)
        Redwood Midstream, LLC (10%; Member)
          Redwood Meade Midstream MPC, LLC (100%; Sole Member)
           Meade Pipeline Co LLC (15%; Member)
          River Road Interests LLC (100%; Sole Member)
           Meade Pipeline Co LLC (10%; Member)
 South Texas Midstream Holdings, LLC (100%; Sole Member)
   South Texas Midstream, LLC (100% Class A; Managing Member)
    NET Midstream, LLC (100%; Sole Member)
      NET General Partners, LLC (100%; Sole Member)
        Eagle Ford Midstream, LP (0.1%; General Partner)
        LaSalle Pipeline, LP (0.1%; General Partner)
        Mission Natural Gas Company, LP (0.1%; General
        Partner)
        Mission Valley Pipeline Company, LP (0.1%; General
        Monument Pipeline, LP (0.1%; General Partner)
        NET Mexico Pipeline, LP (0.1%; General Partner)
          NET Mexico Pipeline Partners, LLC (90%; Member)
```

```
Red Gate Pipeline, LP (0.1%; General Partner)
            South Shore Pipeline L.P. (0.1%; General Partner)
          NET Pipeline Holdings LLC (100%; Sole Member)
           Eagle Ford Midstream, LP (99.9%; Limited Partner)
           LaSalle Pipeline, LP (99.9%; Limited Partner)
           Mission Natural Gas Company, LP (99.9%; Limited
           Partner)
           Mission Valley Pipeline Company, LP (99.9%; Limited
            Partner)
           Monument Pipeline, LP (99.9%; Limited Partner)
           NET Mexico Pipeline, LP (99.9%; Limited Partner)
             NET Mexico Pipeline Partners, LLC (90%; Member)
           Red Gate Pipeline, LP (99.9%; Limited Partner)
            South Shore Pipeline L.P. (99.9%; Limited Partner)
   Palo Duro Wind Portfolio, LLC (100%; Sole Member)
     Palo Duro Wind Project Holdings, LLC (100%; Sole Member)
      Palo Duro Wind Energy, LLC (100%; Class A Member)
        Palo Duro Wind Interconnection Services, LLC (88%;
        Managing Member)
   Shafter Solar Portfolio, LLC (100%; Sole Member)
     Shafter Solar Holdings, LLC (100%; Sole Member)
      Shafter Solar, LLC (100%; Sole Member)
NextEra Energy Operating Partners, LP (59.09933442%; Limited
Partner)
 NextEra Energy US Partners Holdings, LLC (100%; Sole Member)
   Elk City Wind Holdings, LLC (100%; Sole Member)
   Genesis Purchaser Holdings, LLC (100%; Sole Member)
     Genesis Purchaser, LLC (100%; Sole Member)
      Genesis Solar Funding Holdings, LLC (100%; Sole Member)
        Genesis Solar Funding, LLC (100%; Sole Member)
          Genesis Solar Holdings, LLC (31.5131%; Class B Member)
            Elk City Wind, LLC (100%; Sole Member)
           Genesis Solar, LLC (100%; Sole Member)
             NextEra Desert Center Blythe, LLC (50%; Member)
           Golden Plains Class A Holdings, LLC (100%; Sole
           Member)
             Golden Plains, LLC (100%; Class A Member)
               Baldwin Wind Energy, LLC (100%; Sole Member)
               Northern Colorado Wind Energy Center II, LLC
               (100%; Sole Member)
                 Northern Colorado Interconnect, LLC (12.9%;
                 Member)
               Northern Colorado Wind Energy Center, LLC (100%;
               Sole Member)
                 Northern Colorado Interconnect, LLC (87.1%;
                 Managing Member)
               Wilmot Energy Center, LLC (100%; Sole Member)
           Pine Brooke Class A Holdings, LLC (40%; Class C
           Member)
             Pine Brooke, LLC (100%; Class A Member)
               Blue Summit III Wind, LLC (100%; Sole Member)
                 Blue Summit Interconnection, LLC (25%; Member)
               Harmony Florida Solar, LLC (100%; Sole Member)
               Ponderosa Wind, LLC (100%; Sole Member)
```

```
Saint Solar, LLC (100%; Sole Member)
           Sanford Airport Solar, LLC (100%; Sole Member)
           Soldier Creek Wind, LLC (100%; Sole Member)
           Taylor Creek Solar, LLC (100%; Sole Member)
      Genesis Solar Holdings, LLC (100%; Class A Member)
        Elk City Wind, LLC (100%; Sole Member)
        Genesis Solar, LLC (100%; Sole Member)
          NextEra Desert Center Blythe, LLC (50%; Member)
        Golden Plains Class A Holdings, LLC (100%; Sole
        Member)
          Golden Plains, LLC (100%; Class A Member)
           Baldwin Wind Energy, LLC (100%; Sole Member)
           Northern Colorado Wind Energy Center II, LLC
            (100%; Sole Member)
             Northern Colorado Interconnect, LLC (12.9%;
             Member)
           Northern Colorado Wind Energy Center, LLC (100%;
           Sole Member)
             Northern Colorado Interconnect, LLC (87.1%;
             Managing Member)
           Wilmot Energy Center, LLC (100%; Sole Member)
        Pine Brooke Class A Holdings, LLC (40%; Class C
        Member)
          Pine Brooke, LLC (100%; Class A Member)
           Blue Summit III Wind, LLC (100%; Sole Member)
             Blue Summit Interconnection, LLC (25%; Member)
           Harmony Florida Solar, LLC (100%; Sole Member)
           Ponderosa Wind, LLC (100%; Sole Member)
           Saint Solar, LLC (100%; Sole Member)
           Sanford Airport Solar, LLC (100%; Sole Member)
           Soldier Creek Wind, LLC (100%; Sole Member)
           Taylor Creek Solar, LLC (100%; Sole Member)
Mountain Prairie Wind Holdings, LLC (100%; Sole Member)
 Mountain Prairie Wind, LLC (100%; Sole Member)
   Northern Colorado Wind Energy, LLC (100%; Sole Member)
NextEra Energy Partners Acquisitions, LLC (100%; Sole Member)
 Baldwin Wind Holdings, LLC (100%; Sole Member)
   Baldwin Wind, LLC (100%; Sole Member)
 Bayhawk Wind Portfolio, LLC (100%; Sole Member)
   Bayhawk Wind Holdings, LLC (100%; Sole Member)
     Bayhawk Wind, LLC (100%; Class A Member)
      Cedar Bluff Wind, LLC (100%; Sole Member)
      Golden Hills Wind, LLC (100%; Sole Member)
        Golden Hills Interconnection, LLC (67.6%; Managing
        Member)
 Golden Plains Funding, LLC (100%; Sole Member)
 Golden West Wind Holdings, LLC (100%; Sole Member)
   Golden West Power Partners, LLC (100%; Class A Member)
 Javelina Wind Funding, LLC (100%; Sole Member)
   Javelina Wind Energy Holdings, LLC (100%; Class A Member)
     Javelina Wind Energy, LLC (100%; Sole Member)
      Javelina Interconnection, LLC (55%; Managing Member)
```

```
Mammoth Plains Wind Project Holdings, LLC (100%; Sole
Member)
 Mammoth Plains Wind Project, LLC (100%; Class A Member)
Meadowlark Wind Holdings, LLC (100%; Sole Member)
 Meadowlark Wind, LLC (100%; Sole Member)
   FPL Energy Stateline Holdings, L.L.C. (100%; Sole Member)
NEP Renewables Holdings II, LLC (100%; Sole Member)
 NEP Renewables II, LLC (100% Class A; Managing Member)
   Ashtabula Wind II, LLC (100%; Sole Member)
   Ashtabula Wind III, LLC (100%; Sole Member)
   FPL Energy Vansycle L.L.C. (100%; Sole Member)
   Garden Wind, LLC (100%; Sole Member)
   Perrin Ranch Wind, LLC (100%; Sole Member)
   Rosmar Portfolio, LLC (100%; Sole Member)
     Rosmar Holdings, LLC (100% Class C; Member)
      Marshall Solar, LLC (100%; Sole Member)
      Roswell Solar, LLC (100%; Sole Member)
        Roswell Solar Holdings, LLC (100%; Sole Member)
   SSSS Holdings, LLC (100%; Sole Member)
     Silver State South Solar, LLC (49.99%; Managing Member)
      Silver State Solar Power South, LLC (100%; Sole
      Member)
   Tuscola Bay Wind, LLC (100%; Sole Member)
   White Oak Energy Holdings, LLC (100%; Sole Member)
     White Oak Energy LLC (100%; Sole Member)
NEP Renewables Holdings, LLC (100%; Sole Member)
 NEP Renewables, LLC (100% Class A; Managing Member)
   Breckinridge Wind Class A Holdings, LLC (100%; Sole
     Breckinridge Wind Project, LLC (100%; Class A Member)
   Carousel Wind Holdings, LLC (100%; Sole Member)
     Carousel Wind Farm, LLC (100%; Class A Member)
   Monarch Wind Holdings, LLC (100%; Sole Member)
     Monarch Wind, LLC (100%; Class A Member)
      Javelina Wind Holdings II, LLC (100%; Sole Member)
        Javelina Wind Energy II, LLC (100%; Sole Member)
          Javelina Interconnection, LLC (45%; Member)
      Rush Springs Wind Energy, LLC (100%; Sole Member)
   Mountain View Solar Holdings, LLC (100%; Sole Member)
     Mountain View Solar, LLC (100%; Sole Member)
   Pacific Plains Wind Class A Holdings, LLC (100%; Sole
   Member)
     Pacific Plains Wind, LLC (100%; Class A Member)
      Cottonwood Wind Project Holdings, LLC (100%; Sole
      Member)
        Cottonwood Wind Project, LLC (100%; Sole Member)
      Golden Hills North Wind, LLC (100%; Sole Member)
        Golden Hills Interconnection, LLC (32.4%; Member)
      NextEra Energy Bluff Point, LLC (100%; Sole Member)
   Palomino Wind Holdings, LLC (100%; Sole Member)
     Palomino Wind, LLC (100%; Class A Member)
```

```
Kingman Wind Energy I, LLC (100%; Sole Member)
        Kingman Wind Energy II, LLC (100%; Sole Member)
        Prairie View Wind Holdings, LLC (100%; Sole Member)
          Ninnescah Wind Energy LLC (100%; Sole Member)
 NextEra Desert Sunlight Holdings, LLC (99.8%; Member)
   Desert Sunlight Investment Holdings, LLC (50%; Managing
   Member)
    Desert Sunlight Holdings, LLC (100%; Sole Member)
      Desert Sunlight 250, LLC (100%; Sole Member)
      Desert Sunlight 300, LLC (100%; Sole Member)
 Nokota Wind Holdings, LLC (100%; Sole Member)
   Nokota Wind, LLC (100%; Class A Member)
     Brady Wind II, LLC (100%; Sole Member)
      Brady Interconnection, LLC (50%; Member)
     Brady Wind, LLC (100%; Sole Member)
      Brady Interconnection, LLC (50%; Managing Member)
 Seiling Wind Investments, LLC (100%; Sole Member)
   Seiling Wind Holdings, LLC (100%; Sole Member)
     Seiling Wind Portfolio, LLC (100%; Class A Member)
      Seiling Wind II, LLC (100%; Sole Member)
        Seiling Wind Interconnection Services, LLC (33%;
        Member)
      Seiling Wind, LLC (100%; Sole Member)
        Seiling Wind Interconnection Services, LLC (67%;
        Managing Member)
NextEra Energy Partners Constructors, LLC (100%; Sole Member)
NextEra Energy Partners Solar Acquisitions, LLC (100%; Sole
Member)
 Adelanto CA II, LLC (100%; Sole Member)
   Adelanto Solar Funding, LLC (50.01%; Member)
     Adelanto Solar Holdings, LLC (100%; Sole Member)
      Adelanto Solar II, LLC (100%; Sole Member)
      Adelanto Solar, LLC (100%; Sole Member)
 McCoy CA II, LLC (100%; Sole Member)
   McCoy Solar Holdings, LLC (50.01%; Member)
    McCoy Solar Funding, LLC (100%; Sole Member)
      McCoy Solar, LLC (100%; Sole Member)
        NextEra Desert Center Blythe, LLC (50%; Member)
NextEra Energy Partners Ventures, LLC (100%; Sole Member)
 NEP DC Holdings, LLC (100%; Sole Member)
   Dos Caminos, LLC (50%; Member)
 NET Holdings Management, LLC (100%; Sole Member)
 NextEra Energy Partners Pipelines Holdings, LLC (100%; Sole
 Member)
   NextEra Energy Partners Pipelines, LLC (100% Class A;
   Member)
    Meade Pipeline Investment Holdings, LLC (100%; Sole
     Member)
      Meade Pipeline Investment, LLC (100%; Sole Member)
        Meade Pipeline Co LLC (75%; Managing Member)
        Redwood Meade Pipeline, LLC (100%; Sole Member)
          Redwood Midstream, LLC (90%; Managing Member)
           Redwood Meade Midstream MPC, LLC (100%; Sole
           Member)
```

```
Meade Pipeline Co LLC (15%; Member)
               River Road Interests LLC (100%; Sole Member)
                Meade Pipeline Co LLC (10%; Member)
           Redwood Midstream, LLC (10%; Member)
             Redwood Meade Midstream MPC, LLC (100%; Sole Member)
               Meade Pipeline Co LLC (15%; Member)
             River Road Interests LLC (100%; Sole Member)
               Meade Pipeline Co LLC (10%; Member)
     South Texas Midstream Holdings, LLC (100%; Sole Member)
      South Texas Midstream, LLC (100% Class A; Managing Member)
        NET Midstream, LLC (100%; Sole Member)
          NET General Partners, LLC (100%; Sole Member)
            Eagle Ford Midstream, LP (0.1%; General Partner)
           LaSalle Pipeline, LP (0.1%; General Partner)
           Mission Natural Gas Company, LP (0.1%; General
           Partner)
           Mission Valley Pipeline Company, LP (0.1%; General
            Partner)
           Monument Pipeline, LP (0.1%; General Partner)
           NET Mexico Pipeline, LP (0.1%; General Partner)
             NET Mexico Pipeline Partners, LLC (90%; Member)
           Red Gate Pipeline, LP (0.1%; General Partner)
            South Shore Pipeline L.P. (0.1%; General Partner)
          NET Pipeline Holdings LLC (100%; Sole Member)
           Eagle Ford Midstream, LP (99.9%; Limited Partner)
           LaSalle Pipeline, LP (99.9%; Limited Partner)
           Mission Natural Gas Company, LP (99.9%; Limited
           Partner)
           Mission Valley Pipeline Company, LP (99.9%; Limited
           Partner)
           Monument Pipeline, LP (99.9%; Limited Partner)
           NET Mexico Pipeline, LP (99.9%; Limited Partner)
             NET Mexico Pipeline Partners, LLC (90%; Member)
           Red Gate Pipeline, LP (99.9%; Limited Partner)
            South Shore Pipeline L.P. (99.9%; Limited Partner)
   Palo Duro Wind Portfolio, LLC (100%; Sole Member)
     Palo Duro Wind Project Holdings, LLC (100%; Sole Member)
      Palo Duro Wind Energy, LLC (100%; Class A Member)
        Palo Duro Wind Interconnection Services, LLC (88%;
        Managing Member)
   Shafter Solar Portfolio, LLC (100%; Sole Member)
     Shafter Solar Holdings, LLC (100%; Sole Member)
      Shafter Solar, LLC (100%; Sole Member)
NextEra Energy Partners, LP (59.09933442%; Limited Partner)
 NextEra Energy Operating Partners GP, LLC (100%; Sole Member)
   NextEra Energy Operating Partners, LP (100%; General Partner)
     NextEra Energy US Partners Holdings, LLC (100%; Sole Member)
      Elk City Wind Holdings, LLC (100%; Sole Member)
      Genesis Purchaser Holdings, LLC (100%; Sole Member)
        Genesis Purchaser, LLC (100%; Sole Member)
          Genesis Solar Funding Holdings, LLC (100%; Sole Member)
           Genesis Solar Funding, LLC (100%; Sole Member)
             Genesis Solar Holdings, LLC (31.5131%; Class B
             Member)
```

```
Elk City Wind, LLC (100%; Sole Member)
 Genesis Solar, LLC (100%; Sole Member)
   NextEra Desert Center Blythe, LLC (50%; Member)
 Golden Plains Class A Holdings, LLC (100%; Sole
   Golden Plains, LLC (100%; Class A Member)
    Baldwin Wind Energy, LLC (100%; Sole Member)
    Northern Colorado Wind Energy Center II, LLC
     (100%; Sole Member)
      Northern Colorado Interconnect, LLC (12.9%;
    Northern Colorado Wind Energy Center, LLC
     (100%; Sole Member)
      Northern Colorado Interconnect, LLC (87.1%;
      Managing Member)
    Wilmot Energy Center, LLC (100%; Sole Member)
 Pine Brooke Class A Holdings, LLC (40%; Class C
 Member)
   Pine Brooke, LLC (100%; Class A Member)
    Blue Summit III Wind, LLC (100%; Sole Member)
      Blue Summit Interconnection, LLC (25%;
      Member)
    Harmony Florida Solar, LLC (100%; Sole Member)
    Ponderosa Wind, LLC (100%; Sole Member)
    Saint Solar, LLC (100%; Sole Member)
    Sanford Airport Solar, LLC (100%; Sole Member)
    Soldier Creek Wind, LLC (100%; Sole Member)
    Taylor Creek Solar, LLC (100%; Sole Member)
Genesis Solar Holdings, LLC (100%; Class A Member)
 Elk City Wind, LLC (100%; Sole Member)
 Genesis Solar, LLC (100%; Sole Member)
   NextEra Desert Center Blythe, LLC (50%; Member)
 Golden Plains Class A Holdings, LLC (100%; Sole
   Golden Plains, LLC (100%; Class A Member)
    Baldwin Wind Energy, LLC (100%; Sole Member)
    Northern Colorado Wind Energy Center II, LLC
     (100%; Sole Member)
      Northern Colorado Interconnect, LLC (12.9%;
      Member)
    Northern Colorado Wind Energy Center, LLC
     (100%; Sole Member)
      Northern Colorado Interconnect, LLC (87.1%;
      Managing Member)
    Wilmot Energy Center, LLC (100%; Sole Member)
 Pine Brooke Class A Holdings, LLC (40%; Class C
 Member)
   Pine Brooke, LLC (100%; Class A Member)
    Blue Summit III Wind, LLC (100%; Sole Member)
      Blue Summit Interconnection, LLC (25%;
      Member)
    Harmony Florida Solar, LLC (100%; Sole Member)
    Ponderosa Wind, LLC (100%; Sole Member)
```

```
Saint Solar, LLC (100%; Sole Member)
           Sanford Airport Solar, LLC (100%; Sole Member)
           Soldier Creek Wind, LLC (100%; Sole Member)
           Taylor Creek Solar, LLC (100%; Sole Member)
Mountain Prairie Wind Holdings, LLC (100%; Sole Member)
 Mountain Prairie Wind, LLC (100%; Sole Member)
   Northern Colorado Wind Energy, LLC (100%; Sole Member)
NextEra Energy Partners Acquisitions, LLC (100%; Sole
Member)
 Baldwin Wind Holdings, LLC (100%; Sole Member)
   Baldwin Wind, LLC (100%; Sole Member)
 Bayhawk Wind Portfolio, LLC (100%; Sole Member)
   Bayhawk Wind Holdings, LLC (100%; Sole Member)
    Bayhawk Wind, LLC (100%; Class A Member)
      Cedar Bluff Wind, LLC (100%; Sole Member)
      Golden Hills Wind, LLC (100%; Sole Member)
        Golden Hills Interconnection, LLC (67.6%; Managing
        Member)
 Golden Plains Funding, LLC (100%; Sole Member)
 Golden West Wind Holdings, LLC (100%; Sole Member)
   Golden West Power Partners, LLC (100%; Class A Member)
 Javelina Wind Funding, LLC (100%; Sole Member)
   Javelina Wind Energy Holdings, LLC (100%; Class A
   Member)
    Javelina Wind Energy, LLC (100%; Sole Member)
      Javelina Interconnection, LLC (55%; Managing Member)
 Mammoth Plains Wind Project Holdings, LLC (100%; Sole
 Member)
   Mammoth Plains Wind Project, LLC (100%; Class A Member)
 Meadowlark Wind Holdings, LLC (100%; Sole Member)
   Meadowlark Wind, LLC (100%; Sole Member)
     FPL Energy Stateline Holdings, L.L.C. (100%; Sole
    Member)
 NEP Renewables Holdings II, LLC (100%; Sole Member)
   NEP Renewables II, LLC (100% Class A; Managing Member)
     Ashtabula Wind II, LLC (100%; Sole Member)
    Ashtabula Wind III, LLC (100%; Sole Member)
    FPL Energy Vansycle L.L.C. (100%; Sole Member)
    Garden Wind, LLC (100%; Sole Member)
    Perrin Ranch Wind, LLC (100%; Sole Member)
    Rosmar Portfolio, LLC (100%; Sole Member)
      Rosmar Holdings, LLC (100% Class C; Member)
        Marshall Solar, LLC (100%; Sole Member)
        Roswell Solar, LLC (100%; Sole Member)
          Roswell Solar Holdings, LLC (100%; Sole Member)
     SSSS Holdings, LLC (100%; Sole Member)
      Silver State South Solar, LLC (49.99%; Managing
      Member)
        Silver State Solar Power South, LLC (100%; Sole
        Member)
     Tuscola Bay Wind, LLC (100%; Sole Member)
    White Oak Energy Holdings, LLC (100%; Sole Member)
      White Oak Energy LLC (100%; Sole Member)
```

```
NEP Renewables Holdings, LLC (100%; Sole Member)
 NEP Renewables, LLC (100% Class A; Managing Member)
   Breckinridge Wind Class A Holdings, LLC (100%; Sole
   Member)
     Breckinridge Wind Project, LLC (100%; Class A
     Member)
   Carousel Wind Holdings, LLC (100%; Sole Member)
     Carousel Wind Farm, LLC (100%; Class A Member)
   Monarch Wind Holdings, LLC (100%; Sole Member)
     Monarch Wind, LLC (100%; Class A Member)
      Javelina Wind Holdings II, LLC (100%; Sole Member)
        Javelina Wind Energy II, LLC (100%; Sole Member)
          Javelina Interconnection, LLC (45%; Member)
      Rush Springs Wind Energy, LLC (100%; Sole Member)
   Mountain View Solar Holdings, LLC (100%; Sole Member)
     Mountain View Solar, LLC (100%; Sole Member)
   Pacific Plains Wind Class A Holdings, LLC (100%; Sole
     Pacific Plains Wind, LLC (100%; Class A Member)
      Cottonwood Wind Project Holdings, LLC (100%; Sole
      Member)
        Cottonwood Wind Project, LLC (100%; Sole Member)
      Golden Hills North Wind, LLC (100%; Sole Member)
        Golden Hills Interconnection, LLC (32.4%; Member)
      NextEra Energy Bluff Point, LLC (100%; Sole
      Member)
   Palomino Wind Holdings, LLC (100%; Sole Member)
     Palomino Wind, LLC (100%; Class A Member)
      Kingman Wind Energy I, LLC (100%; Sole Member)
      Kingman Wind Energy II, LLC (100%; Sole Member)
      Prairie View Wind Holdings, LLC (100%; Sole
      Member)
        Ninnescah Wind Energy LLC (100%; Sole Member)
NextEra Desert Sunlight Holdings, LLC (99.8%; Member)
 Desert Sunlight Investment Holdings, LLC (50%; Managing
 Member)
   Desert Sunlight Holdings, LLC (100%; Sole Member)
     Desert Sunlight 250, LLC (100%; Sole Member)
     Desert Sunlight 300, LLC (100%; Sole Member)
Nokota Wind Holdings, LLC (100%; Sole Member)
 Nokota Wind, LLC (100%; Class A Member)
   Brady Wind II, LLC (100%; Sole Member)
     Brady Interconnection, LLC (50%; Member)
   Brady Wind, LLC (100%; Sole Member)
     Brady Interconnection, LLC (50%; Managing Member)
Seiling Wind Investments, LLC (100%; Sole Member)
  Seiling Wind Holdings, LLC (100%; Sole Member)
   Seiling Wind Portfolio, LLC (100%; Class A Member)
     Seiling Wind II, LLC (100%; Sole Member)
       Seiling Wind Interconnection Services, LLC (33%;
      Member)
     Seiling Wind, LLC (100%; Sole Member)
```

```
Seiling Wind Interconnection Services, LLC (67%;
        Managing Member)
NextEra Energy Partners Constructors, LLC (100%; Sole
NextEra Energy Partners Solar Acquisitions, LLC (100%; Sole
Member)
 Adelanto CA II, LLC (100%; Sole Member)
   Adelanto Solar Funding, LLC (50.01%; Member)
     Adelanto Solar Holdings, LLC (100%; Sole Member)
      Adelanto Solar II, LLC (100%; Sole Member)
      Adelanto Solar, LLC (100%; Sole Member)
 McCoy CA II, LLC (100%; Sole Member)
   McCoy Solar Holdings, LLC (50.01%; Member)
    McCoy Solar Funding, LLC (100%; Sole Member)
      McCoy Solar, LLC (100%; Sole Member)
        NextEra Desert Center Blythe, LLC (50%; Member)
NextEra Energy Partners Ventures, LLC (100%; Sole Member)
 NEP DC Holdings, LLC (100%; Sole Member)
   Dos Caminos, LLC (50%; Member)
 NET Holdings Management, LLC (100%; Sole Member)
 NextEra Energy Partners Pipelines Holdings, LLC (100%;
 Sole Member)
   NextEra Energy Partners Pipelines, LLC (100% Class A;
   Managing Member)
    Meade Pipeline Investment Holdings, LLC (100%; Sole
    Member)
      Meade Pipeline Investment, LLC (100%; Sole Member)
        Meade Pipeline Co LLC (75%; Managing Member)
        Redwood Meade Pipeline, LLC (100%; Sole Member)
          Redwood Midstream, LLC (90%; Managing Member)
           Redwood Meade Midstream MPC, LLC (100%; Sole
           Member)
             Meade Pipeline Co LLC (15%; Member)
           River Road Interests LLC (100%; Sole Member)
             Meade Pipeline Co LLC (10%; Member)
        Redwood Midstream, LLC (10%; Member)
          Redwood Meade Midstream MPC, LLC (100%; Sole
          Member)
           Meade Pipeline Co LLC (15%; Member)
          River Road Interests LLC (100%; Sole Member)
           Meade Pipeline Co LLC (10%; Member)
 South Texas Midstream Holdings, LLC (100%; Sole Member)
   South Texas Midstream, LLC (100% Class A; Managing
    NET Midstream, LLC (100%; Sole Member)
      NET General Partners, LLC (100%; Sole Member)
        Eagle Ford Midstream, LP (0.1%; General Partner)
        LaSalle Pipeline, LP (0.1%; General Partner)
        Mission Natural Gas Company, LP (0.1%; General
        Partner)
        Mission Valley Pipeline Company, LP (0.1%; General
        Partner)
        Monument Pipeline, LP (0.1%; General Partner)
        NET Mexico Pipeline, LP (0.1%; General Partner)
          NET Mexico Pipeline Partners, LLC (90%; Member)
        Red Gate Pipeline, LP (0.1%; General Partner)
```

```
South Shore Pipeline L.P. (0.1%; General Partner)
           NET Pipeline Holdings LLC (100%; Sole Member)
             Eagle Ford Midstream, LP (99.9%; Limited Partner)
             LaSalle Pipeline, LP (99.9%; Limited Partner)
             Mission Natural Gas Company, LP (99.9%; Limited
             Partner)
             Mission Valley Pipeline Company, LP (99.9%;
             Limited Partner)
             Monument Pipeline, LP (99.9%; Limited Partner)
             NET Mexico Pipeline, LP (99.9%; Limited Partner)
               NET Mexico Pipeline Partners, LLC (90%; Member)
             Red Gate Pipeline, LP (99.9%; Limited Partner)
             South Shore Pipeline L.P. (99.9%; Limited Partner)
     Palo Duro Wind Portfolio, LLC (100%; Sole Member)
      Palo Duro Wind Project Holdings, LLC (100%; Sole Member)
        Palo Duro Wind Energy, LLC (100%; Class A Member)
          Palo Duro Wind Interconnection Services, LLC (88%;
          Managing Member)
     Shafter Solar Portfolio, LLC (100%; Sole Member)
      Shafter Solar Holdings, LLC (100%; Sole Member)
        Shafter Solar, LLC (100%; Sole Member)
NextEra Energy Operating Partners, LP (Limited Partner)
 NextEra Energy US Partners Holdings, LLC (100%; Sole Member)
   Elk City Wind Holdings, LLC (100%; Sole Member)
   Genesis Purchaser Holdings, LLC (100%; Sole Member)
     Genesis Purchaser, LLC (100%; Sole Member)
      Genesis Solar Funding Holdings, LLC (100%; Sole Member)
        Genesis Solar Funding, LLC (100%; Sole Member)
          Genesis Solar Holdings, LLC (31.5131%; Class B Member)
           Elk City Wind, LLC (100%; Sole Member)
           Genesis Solar, LLC (100%; Sole Member)
             NextEra Desert Center Blythe, LLC (50%; Member)
           Golden Plains Class A Holdings, LLC (100%; Sole
           Member)
             Golden Plains, LLC (100%; Class A Member)
               Baldwin Wind Energy, LLC (100%; Sole Member)
               Northern Colorado Wind Energy Center II, LLC
               (100%; Sole Member)
                Northern Colorado Interconnect, LLC (12.9%;
                Member)
               Northern Colorado Wind Energy Center, LLC (100%;
               Sole Member)
                Northern Colorado Interconnect, LLC (87.1%;
                Managing Member)
               Wilmot Energy Center, LLC (100%; Sole Member)
           Pine Brooke Class A Holdings, LLC (40%; Class C
           Member)
             Pine Brooke, LLC (100%; Class A Member)
               Blue Summit III Wind, LLC (100%; Sole Member)
                Blue Summit Interconnection, LLC (25%; Member)
               Harmony Florida Solar, LLC (100%; Sole Member)
               Ponderosa Wind, LLC (100%; Sole Member)
               Saint Solar, LLC (100%; Sole Member)
```

```
Sanford Airport Solar, LLC (100%; Sole Member)
           Soldier Creek Wind, LLC (100%; Sole Member)
           Taylor Creek Solar, LLC (100%; Sole Member)
      Genesis Solar Holdings, LLC (100%; Class A Member)
        Elk City Wind, LLC (100%; Sole Member)
        Genesis Solar, LLC (100%; Sole Member)
          NextEra Desert Center Blythe, LLC (50%; Member)
        Golden Plains Class A Holdings, LLC (100%; Sole
        Member)
          Golden Plains, LLC (100%; Class A Member)
           Baldwin Wind Energy, LLC (100%; Sole Member)
           Northern Colorado Wind Energy Center II, LLC
            (100%; Sole Member)
             Northern Colorado Interconnect, LLC (12.9%;
           Northern Colorado Wind Energy Center, LLC (100%;
           Sole Member)
             Northern Colorado Interconnect, LLC (87.1%;
             Managing Member)
           Wilmot Energy Center, LLC (100%; Sole Member)
        Pine Brooke Class A Holdings, LLC (40%; Class C
        Member)
          Pine Brooke, LLC (100%; Class A Member)
           Blue Summit III Wind, LLC (100%; Sole Member)
             Blue Summit Interconnection, LLC (25%; Member)
           Harmony Florida Solar, LLC (100%; Sole Member)
           Ponderosa Wind, LLC (100%; Sole Member)
           Saint Solar, LLC (100%; Sole Member)
           Sanford Airport Solar, LLC (100%; Sole Member)
           Soldier Creek Wind, LLC (100%; Sole Member)
           Taylor Creek Solar, LLC (100%; Sole Member)
Mountain Prairie Wind Holdings, LLC (100%; Sole Member)
 Mountain Prairie Wind, LLC (100%; Sole Member)
   Northern Colorado Wind Energy, LLC (100%; Sole Member)
NextEra Energy Partners Acquisitions, LLC (100%; Sole
Member)
 Baldwin Wind Holdings, LLC (100%; Sole Member)
   Baldwin Wind, LLC (100%; Sole Member)
 Bayhawk Wind Portfolio, LLC (100%; Sole Member)
   Bayhawk Wind Holdings, LLC (100%; Sole Member)
     Bayhawk Wind, LLC (100%; Class A Member)
      Cedar Bluff Wind, LLC (100%; Sole Member)
      Golden Hills Wind, LLC (100%; Sole Member)
        Golden Hills Interconnection, LLC (67.6%; Managing
        Member)
 Golden Plains Funding, LLC (100%; Sole Member)
 Golden West Wind Holdings, LLC (100%; Sole Member)
   Golden West Power Partners, LLC (100%; Class A Member)
 Javelina Wind Funding, LLC (100%; Sole Member)
   Javelina Wind Energy Holdings, LLC (100%; Class A Member)
     Javelina Wind Energy, LLC (100%; Sole Member)
      Javelina Interconnection, LLC (55%; Managing Member)
```

```
Mammoth Plains Wind Project Holdings, LLC (100%; Sole
Member)
 Mammoth Plains Wind Project, LLC (100%; Class A Member)
Meadowlark Wind Holdings, LLC (100%; Sole Member)
 Meadowlark Wind, LLC (100%; Sole Member)
   FPL Energy Stateline Holdings, L.L.C. (100%; Sole
   Member)
NEP Renewables Holdings II, LLC (100%; Sole Member)
 NEP Renewables II, LLC (100% Class A; Managing Member)
   Ashtabula Wind II, LLC (100%; Sole Member)
   Ashtabula Wind III, LLC (100%; Sole Member)
   FPL Energy Vansycle L.L.C. (100%; Sole Member)
   Garden Wind, LLC (100%; Sole Member)
   Perrin Ranch Wind, LLC (100%; Sole Member)
   Rosmar Portfolio, LLC (100%; Sole Member)
    Rosmar Holdings, LLC (100% Class C; Member)
      Marshall Solar, LLC (100%; Sole Member)
      Roswell Solar, LLC (100%; Sole Member)
        Roswell Solar Holdings, LLC (100%; Sole Member)
   SSSS Holdings, LLC (100%; Sole Member)
     Silver State South Solar, LLC (49.99%; Managing
      Silver State Solar Power South, LLC (100%; Sole
      Member)
   Tuscola Bay Wind, LLC (100%; Sole Member)
   White Oak Energy Holdings, LLC (100%; Sole Member)
    White Oak Energy LLC (100%; Sole Member)
NEP Renewables Holdings, LLC (100%; Sole Member)
 NEP Renewables, LLC (100% Class A; Managing Member)
   Breckinridge Wind Class A Holdings, LLC (100%; Sole
     Breckinridge Wind Project, LLC (100%; Class A Member)
   Carousel Wind Holdings, LLC (100%; Sole Member)
     Carousel Wind Farm, LLC (100%; Class A Member)
   Monarch Wind Holdings, LLC (100%; Sole Member)
    Monarch Wind, LLC (100%; Class A Member)
      Javelina Wind Holdings II, LLC (100%; Sole Member)
        Javelina Wind Energy II, LLC (100%; Sole Member)
          Javelina Interconnection, LLC (45%; Member)
      Rush Springs Wind Energy, LLC (100%; Sole Member)
   Mountain View Solar Holdings, LLC (100%; Sole Member)
    Mountain View Solar, LLC (100%; Sole Member)
   Pacific Plains Wind Class A Holdings, LLC (100%; Sole
   Member)
    Pacific Plains Wind, LLC (100%; Class A Member)
      Cottonwood Wind Project Holdings, LLC (100%; Sole
      Member)
        Cottonwood Wind Project, LLC (100%; Sole Member)
      Golden Hills North Wind, LLC (100%; Sole Member)
        Golden Hills Interconnection, LLC (32.4%; Member)
      NextEra Energy Bluff Point, LLC (100%; Sole Member)
```

```
Palomino Wind Holdings, LLC (100%; Sole Member)
      Palomino Wind, LLC (100%; Class A Member)
        Kingman Wind Energy I, LLC (100%; Sole Member)
        Kingman Wind Energy II, LLC (100%; Sole Member)
        Prairie View Wind Holdings, LLC (100%; Sole Member)
          Ninnescah Wind Energy LLC (100%; Sole Member)
 NextEra Desert Sunlight Holdings, LLC (99.8%; Member)
   Desert Sunlight Investment Holdings, LLC (50%; Managing
   Member)
     Desert Sunlight Holdings, LLC (100%; Sole Member)
      Desert Sunlight 250, LLC (100%; Sole Member)
      Desert Sunlight 300, LLC (100%; Sole Member)
 Nokota Wind Holdings, LLC (100%; Sole Member)
   Nokota Wind, LLC (100%; Class A Member)
     Brady Wind II, LLC (100%; Sole Member)
      Brady Interconnection, LLC (50%; Member)
     Brady Wind, LLC (100%; Sole Member)
       Brady Interconnection, LLC (50%; Managing Member)
 Seiling Wind Investments, LLC (100%; Sole Member)
   Seiling Wind Holdings, LLC (100%; Sole Member)
     Seiling Wind Portfolio, LLC (100%; Class A Member)
      Seiling Wind II, LLC (100%; Sole Member)
        Seiling Wind Interconnection Services, LLC (33%;
        Member)
      Seiling Wind, LLC (100%; Sole Member)
        Seiling Wind Interconnection Services, LLC (67%;
        Managing Member)
NextEra Energy Partners Constructors, LLC (100%; Sole
Member)
NextEra Energy Partners Solar Acquisitions, LLC (100%; Sole
 Adelanto CA II, LLC (100%; Sole Member)
   Adelanto Solar Funding, LLC (50.01%; Member)
     Adelanto Solar Holdings, LLC (100%; Sole Member)
      Adelanto Solar II, LLC (100%; Sole Member)
      Adelanto Solar, LLC (100%; Sole Member)
 McCoy CA II, LLC (100%; Sole Member)
   McCoy Solar Holdings, LLC (50.01%; Member)
     McCoy Solar Funding, LLC (100%; Sole Member)
      McCoy Solar, LLC (100%; Sole Member)
        NextEra Desert Center Blythe, LLC (50%; Member)
NextEra Energy Partners Ventures, LLC (100%; Sole Member)
 NEP DC Holdings, LLC (100%; Sole Member)
   Dos Caminos, LLC (50%; Member)
 NET Holdings Management, LLC (100%; Sole Member)
 NextEra Energy Partners Pipelines Holdings, LLC (100%; Sole
   NextEra Energy Partners Pipelines, LLC (100% Class A;
   Managing Member)
     Meade Pipeline Investment Holdings, LLC (100%; Sole
      Meade Pipeline Investment, LLC (100%; Sole Member)
        Meade Pipeline Co LLC (75%; Managing Member)
        Redwood Meade Pipeline, LLC (100%; Sole Member)
```

```
Redwood Midstream, LLC (90%; Managing Member)
               Redwood Meade Midstream MPC, LLC (100%; Sole
               Member)
                Meade Pipeline Co LLC (15%; Member)
               River Road Interests LLC (100%; Sole Member)
                Meade Pipeline Co LLC (10%; Member)
           Redwood Midstream, LLC (10%; Member)
             Redwood Meade Midstream MPC, LLC (100%; Sole
             Member)
               Meade Pipeline Co LLC (15%; Member)
             River Road Interests LLC (100%; Sole Member)
               Meade Pipeline Co LLC (10%; Member)
     South Texas Midstream Holdings, LLC (100%; Sole Member)
      South Texas Midstream, LLC (100% Class A; Managing
        NET Midstream, LLC (100%; Sole Member)
          NET General Partners, LLC (100%; Sole Member)
           Eagle Ford Midstream, LP (0.1%; General Partner)
           LaSalle Pipeline, LP (0.1%; General Partner)
           Mission Natural Gas Company, LP (0.1%; General
           Partner)
           Mission Valley Pipeline Company, LP (0.1%; General
           Partner)
           Monument Pipeline, LP (0.1%; General Partner)
           NET Mexico Pipeline, LP (0.1%; General Partner)
             NET Mexico Pipeline Partners, LLC (90%; Member)
           Red Gate Pipeline, LP (0.1%; General Partner)
           South Shore Pipeline L.P. (0.1%; General Partner)
          NET Pipeline Holdings LLC (100%; Sole Member)
           Eagle Ford Midstream, LP (99.9%; Limited Partner)
           LaSalle Pipeline, LP (99.9%; Limited Partner)
           Mission Natural Gas Company, LP (99.9%; Limited
           Mission Valley Pipeline Company, LP (99.9%; Limited
           Partner)
           Monument Pipeline, LP (99.9%; Limited Partner)
           NET Mexico Pipeline, LP (99.9%; Limited Partner)
             NET Mexico Pipeline Partners, LLC (90%; Member)
           Red Gate Pipeline, LP (99.9%; Limited Partner)
           South Shore Pipeline L.P. (99.9%; Limited Partner)
   Palo Duro Wind Portfolio, LLC (100%; Sole Member)
     Palo Duro Wind Project Holdings, LLC (100%; Sole Member)
      Palo Duro Wind Energy, LLC (100%; Class A Member)
        Palo Duro Wind Interconnection Services, LLC (88%;
        Managing Member)
   Shafter Solar Portfolio, LLC (100%; Sole Member)
     Shafter Solar Holdings, LLC (100%; Sole Member)
      Shafter Solar, LLC (100%; Sole Member)
NextEra Energy Operating Partners, LP (Limited Partner)
 NextEra Energy US Partners Holdings, LLC (100%; Sole Member)
   Elk City Wind Holdings, LLC (100%; Sole Member)
   Genesis Purchaser Holdings, LLC (100%; Sole Member)
     Genesis Purchaser, LLC (100%; Sole Member)
      Genesis Solar Funding Holdings, LLC (100%; Sole Member)
        Genesis Solar Funding, LLC (100%; Sole Member)
```

```
Genesis Solar Holdings, LLC (31.5131%; Class B Member)
 Elk City Wind, LLC (100%; Sole Member)
 Genesis Solar, LLC (100%; Sole Member)
   NextEra Desert Center Blythe, LLC (50%; Member)
 Golden Plains Class A Holdings, LLC (100%; Sole
 Member)
   Golden Plains, LLC (100%; Class A Member)
     Baldwin Wind Energy, LLC (100%; Sole Member)
     Northern Colorado Wind Energy Center II, LLC
     (100%; Sole Member)
      Northern Colorado Interconnect, LLC (12.9%;
      Member)
     Northern Colorado Wind Energy Center, LLC (100%;
     Sole Member)
      Northern Colorado Interconnect, LLC (87.1%;
      Managing Member)
     Wilmot Energy Center, LLC (100%; Sole Member)
 Pine Brooke Class A Holdings, LLC (40%; Class C
 Member)
   Pine Brooke, LLC (100%; Class A Member)
     Blue Summit III Wind, LLC (100%; Sole Member)
      Blue Summit Interconnection, LLC (25%; Member)
     Harmony Florida Solar, LLC (100%; Sole Member)
     Ponderosa Wind, LLC (100%; Sole Member)
     Saint Solar, LLC (100%; Sole Member)
     Sanford Airport Solar, LLC (100%; Sole Member)
     Soldier Creek Wind, LLC (100%; Sole Member)
     Taylor Creek Solar, LLC (100%; Sole Member)
Genesis Solar Holdings, LLC (100%; Class A Member)
 Elk City Wind, LLC (100%; Sole Member)
 Genesis Solar, LLC (100%; Sole Member)
   NextEra Desert Center Blythe, LLC (50%; Member)
 Golden Plains Class A Holdings, LLC (100%; Sole
   Golden Plains, LLC (100%; Class A Member)
     Baldwin Wind Energy, LLC (100%; Sole Member)
     Northern Colorado Wind Energy Center II, LLC
     (100%; Sole Member)
      Northern Colorado Interconnect, LLC (12.9%;
     Northern Colorado Wind Energy Center, LLC (100%;
     Sole Member)
      Northern Colorado Interconnect, LLC (87.1%;
      Managing Member)
     Wilmot Energy Center, LLC (100%; Sole Member)
 Pine Brooke Class A Holdings, LLC (40%; Class C
 Member)
   Pine Brooke, LLC (100%; Class A Member)
     Blue Summit III Wind, LLC (100%; Sole Member)
      Blue Summit Interconnection, LLC (25%; Member)
     Harmony Florida Solar, LLC (100%; Sole Member)
     Ponderosa Wind, LLC (100%; Sole Member)
     Saint Solar, LLC (100%; Sole Member)
     Sanford Airport Solar, LLC (100%; Sole Member)
```

```
Soldier Creek Wind, LLC (100%; Sole Member)
           Taylor Creek Solar, LLC (100%; Sole Member)
Mountain Prairie Wind Holdings, LLC (100%; Sole Member)
 Mountain Prairie Wind, LLC (100%; Sole Member)
   Northern Colorado Wind Energy, LLC (100%; Sole Member)
NextEra Energy Partners Acquisitions, LLC (100%; Sole
Member)
 Baldwin Wind Holdings, LLC (100%; Sole Member)
   Baldwin Wind, LLC (100%; Sole Member)
 Bayhawk Wind Portfolio, LLC (100%; Sole Member)
   Bayhawk Wind Holdings, LLC (100%; Sole Member)
     Bayhawk Wind, LLC (100%; Class A Member)
      Cedar Bluff Wind, LLC (100%; Sole Member)
      Golden Hills Wind, LLC (100%; Sole Member)
        Golden Hills Interconnection, LLC (67.6%; Managing
        Member)
 Golden Plains Funding, LLC (100%; Sole Member)
 Golden West Wind Holdings, LLC (100%; Sole Member)
   Golden West Power Partners, LLC (100%; Class A Member)
 Javelina Wind Funding, LLC (100%; Sole Member)
   Javelina Wind Energy Holdings, LLC (100%; Class A Member)
     Javelina Wind Energy, LLC (100%; Sole Member)
      Javelina Interconnection, LLC (55%; Managing Member)
 Mammoth Plains Wind Project Holdings, LLC (100%; Sole
 Member)
   Mammoth Plains Wind Project, LLC (100%; Class A Member)
 Meadowlark Wind Holdings, LLC (100%; Sole Member)
   Meadowlark Wind, LLC (100%; Sole Member)
     FPL Energy Stateline Holdings, L.L.C. (100%; Sole
     Member)
 NEP Renewables Holdings II, LLC (100%; Sole Member)
   NEP Renewables II, LLC (100% Class A; Managing Member)
     Ashtabula Wind II, LLC (100%; Sole Member)
     Ashtabula Wind III, LLC (100%; Sole Member)
     FPL Energy Vansycle L.L.C. (100%; Sole Member)
     Garden Wind, LLC (100%; Sole Member)
     Perrin Ranch Wind, LLC (100%; Sole Member)
     Rosmar Portfolio, LLC (100%; Sole Member)
      Rosmar Holdings, LLC (100% Class C; Member)
        Marshall Solar, LLC (100%; Sole Member)
        Roswell Solar, LLC (100%; Sole Member)
          Roswell Solar Holdings, LLC (100%; Sole Member)
     SSSS Holdings, LLC (100%; Sole Member)
      Silver State South Solar, LLC (49.99%; Managing
      Member)
        Silver State Solar Power South, LLC (100%; Sole
        Member)
     Tuscola Bay Wind, LLC (100%; Sole Member)
     White Oak Energy Holdings, LLC (100%; Sole Member)
      White Oak Energy LLC (100%; Sole Member)
 NEP Renewables Holdings, LLC (100%; Sole Member)
```

```
NEP Renewables, LLC (100% Class A; Managing Member)
   Breckinridge Wind Class A Holdings, LLC (100%; Sole
     Breckinridge Wind Project, LLC (100%; Class A Member)
   Carousel Wind Holdings, LLC (100%; Sole Member)
     Carousel Wind Farm, LLC (100%; Class A Member)
   Monarch Wind Holdings, LLC (100%; Sole Member)
    Monarch Wind, LLC (100%; Class A Member)
      Javelina Wind Holdings II, LLC (100%; Sole Member)
        Javelina Wind Energy II, LLC (100%; Sole Member)
          Javelina Interconnection, LLC (45%; Member)
      Rush Springs Wind Energy, LLC (100%; Sole Member)
   Mountain View Solar Holdings, LLC (100%; Sole Member)
    Mountain View Solar, LLC (100%; Sole Member)
   Pacific Plains Wind Class A Holdings, LLC (100%; Sole
   Member)
    Pacific Plains Wind, LLC (100%; Class A Member)
      Cottonwood Wind Project Holdings, LLC (100%; Sole
      Member)
        Cottonwood Wind Project, LLC (100%; Sole Member)
      Golden Hills North Wind, LLC (100%; Sole Member)
        Golden Hills Interconnection, LLC (32.4%; Member)
      NextEra Energy Bluff Point, LLC (100%; Sole Member)
   Palomino Wind Holdings, LLC (100%; Sole Member)
     Palomino Wind, LLC (100%; Class A Member)
      Kingman Wind Energy I, LLC (100%; Sole Member)
      Kingman Wind Energy II, LLC (100%; Sole Member)
      Prairie View Wind Holdings, LLC (100%; Sole Member)
        Ninnescah Wind Energy LLC (100%; Sole Member)
NextEra Desert Sunlight Holdings, LLC (99.8%; Member)
 Desert Sunlight Investment Holdings, LLC (50%; Managing
 Member)
   Desert Sunlight Holdings, LLC (100%; Sole Member)
     Desert Sunlight 250, LLC (100%; Sole Member)
     Desert Sunlight 300, LLC (100%; Sole Member)
Nokota Wind Holdings, LLC (100%; Sole Member)
 Nokota Wind, LLC (100%; Class A Member)
   Brady Wind II, LLC (100%; Sole Member)
     Brady Interconnection, LLC (50%; Member)
   Brady Wind, LLC (100%; Sole Member)
     Brady Interconnection, LLC (50%; Managing Member)
Seiling Wind Investments, LLC (100%; Sole Member)
 Seiling Wind Holdings, LLC (100%; Sole Member)
   Seiling Wind Portfolio, LLC (100%; Class A Member)
     Seiling Wind II, LLC (100%; Sole Member)
      Seiling Wind Interconnection Services, LLC (33%;
      Member)
     Seiling Wind, LLC (100%; Sole Member)
      Seiling Wind Interconnection Services, LLC (67%;
      Managing Member)
```

```
NextEra Energy Partners Constructors, LLC (100%; Sole
Member)
NextEra Energy Partners Solar Acquisitions, LLC (100%; Sole
 Adelanto CA II, LLC (100%; Sole Member)
   Adelanto Solar Funding, LLC (50.01%; Member)
     Adelanto Solar Holdings, LLC (100%; Sole Member)
      Adelanto Solar II, LLC (100%; Sole Member)
      Adelanto Solar, LLC (100%; Sole Member)
 McCoy CA II, LLC (100%; Sole Member)
   McCoy Solar Holdings, LLC (50.01%; Member)
     McCoy Solar Funding, LLC (100%; Sole Member)
      McCoy Solar, LLC (100%; Sole Member)
        NextEra Desert Center Blythe, LLC (50%; Member)
NextEra Energy Partners Ventures, LLC (100%; Sole Member)
 NEP DC Holdings, LLC (100%; Sole Member)
   Dos Caminos, LLC (50%; Member)
 NET Holdings Management, LLC (100%; Sole Member)
 NextEra Energy Partners Pipelines Holdings, LLC (100%; Sole
 Member)
   NextEra Energy Partners Pipelines, LLC (100% Class A;
   Managing Member)
     Meade Pipeline Investment Holdings, LLC (100%; Sole
    Member)
      Meade Pipeline Investment, LLC (100%; Sole Member)
        Meade Pipeline Co LLC (75%; Managing Member)
        Redwood Meade Pipeline, LLC (100%; Sole Member)
          Redwood Midstream, LLC (90%; Managing Member)
           Redwood Meade Midstream MPC, LLC (100%; Sole
             Meade Pipeline Co LLC (15%; Member)
           River Road Interests LLC (100%; Sole Member)
             Meade Pipeline Co LLC (10%; Member)
        Redwood Midstream, LLC (10%; Member)
          Redwood Meade Midstream MPC, LLC (100%; Sole
          Member)
           Meade Pipeline Co LLC (15%; Member)
          River Road Interests LLC (100%; Sole Member)
           Meade Pipeline Co LLC (10%; Member)
 South Texas Midstream Holdings, LLC (100%; Sole Member)
   South Texas Midstream, LLC (100% Class A; Managing
     NET Midstream, LLC (100%; Sole Member)
      NET General Partners, LLC (100%; Sole Member)
        Eagle Ford Midstream, LP (0.1%; General Partner)
        LaSalle Pipeline, LP (0.1%; General Partner)
        Mission Natural Gas Company, LP (0.1%; General
        Mission Valley Pipeline Company, LP (0.1%; General
        Partner)
        Monument Pipeline, LP (0.1%; General Partner)
        NET Mexico Pipeline, LP (0.1%; General Partner)
          NET Mexico Pipeline Partners, LLC (90%; Member)
        Red Gate Pipeline, LP (0.1%; General Partner)
        South Shore Pipeline L.P. (0.1%; General Partner)
      NET Pipeline Holdings LLC (100%; Sole Member)
```

```
Eagle Ford Midstream, LP (99.9%; Limited Partner)
               LaSalle Pipeline, LP (99.9%; Limited Partner)
               Mission Natural Gas Company, LP (99.9%; Limited
               Partner)
               Mission Valley Pipeline Company, LP (99.9%; Limited
               Partner)
               Monument Pipeline, LP (99.9%; Limited Partner)
               NET Mexico Pipeline, LP (99.9%; Limited Partner)
                NET Mexico Pipeline Partners, LLC (90%; Member)
               Red Gate Pipeline, LP (99.9%; Limited Partner)
               South Shore Pipeline L.P. (99.9%; Limited Partner)
      Palo Duro Wind Portfolio, LLC (100%; Sole Member)
        Palo Duro Wind Project Holdings, LLC (100%; Sole Member)
          Palo Duro Wind Energy, LLC (100%; Class A Member)
           Palo Duro Wind Interconnection Services, LLC (88%;
           Managing Member)
      Shafter Solar Portfolio, LLC (100%; Sole Member)
        Shafter Solar Holdings, LLC (100%; Sole Member)
          Shafter Solar, LLC (100%; Sole Member)
NextEra Energy NextBridge Holdings GP, LLC (100%; Sole Member)
 NextEra Energy NextBridge Holdings GP, ULC (100%; Shareholder)
   NextEra Energy Nextbridge Holdings, LP (0.0001%; General
   Partner)
     NextEra Energy NextBridge Holding, ULC (100%; Shareholder)
      NextBridge Infrastructure LP (50%; Limited Partner)
NextEra Energy Nextbridge Holdings, LP (99.9999%; Limited Partner)
 NextEra Energy NextBridge Holding, ULC (100%; Shareholder)
   NextBridge Infrastructure LP (50%; Limited Partner)
NextEra Energy UCT Holding, Inc. (100%; Shareholder)
 Upper Canada Transmission, Inc. (50%; Shareholder)
   NextBridge Infrastructure LP (100%; General Partner)
Northpoint I Wind GP, Inc. (100%; Shareholder)
 Northpoint I Wind, LP (0.0001%; General Partner)
Northpoint I Wind LP, ULC (100%; Shareholder)
 Northpoint I Wind, LP (89.9999%; Limited Partner)
Northpoint II Wind GP, Inc. (100%; Shareholder)
 Northpoint II Wind, LP (0.0001%; General Partner)
Northpoint II Wind LP, ULC (100%; Shareholder)
 Northpoint II Wind, LP (89.9999%; Limited Partner)
Parry Energy Storage GP, LLC (100%; Sole Member)
 Parry Energy Storage GP, ULC (100%; Shareholder)
   Parry Energy Storage, LP (0.0001%; General Partner)
Parry Energy Storage LP, ULC (100%; Shareholder)
 Parry Energy Storage, LP (99.9999%; Limited Partner)
Pubnico Point GP, Inc. (100%; Shareholder)
 Pubnico Point, LP (0.01%; General Partner)
Red Deer Solar GP, Inc. (100%; Shareholder)
 Red Deer Solar, LP (0.0001%; General Partner)
Red Deer Solar LP, ULC (100%; Shareholder)
 Red Deer Solar, LP (99.9999%; Limited Partner)
Swift Wind GP, Inc. (100%; Shareholder)
 Swift Wind, LP (0.0001%; General Partner)
Swift Wind LP, ULC (100%; Shareholder)
```

```
Swift Wind, LP (99.9999%; Limited Partner)
        Thames Solar GP, Inc. (100%; Shareholder)
          Thames Solar, LP (0.0001%; General Partner)
        Thames Solar LP, ULC (100%; Shareholder)
          Thames Solar, LP (99.9999%; Limited Partner)
        Trout Lake I Solar GP, Inc. (100%; Shareholder)
          Trout Lake I Solar, LP (0.0001%; General Partner)
        Trout Lake I Solar LP, ULC (100%; Shareholder)
          Trout Lake I Solar, LP (89.9999%; Limited Partner)
        Trout Lake II Solar GP, Inc. (100%; Shareholder)
          Trout Lake II Solar, LP (0.0001%; General Partner)
        Trout Lake II Solar LP, ULC (100%; Shareholder)
          Trout Lake II Solar, LP (99.9999%; Limited Partner)
        Trout Lake III Solar GP, Inc. (100%; Shareholder)
          Trout Lake III Solar, LP (0.0001%; General Partner)
        Trout Lake III Solar LP, ULC (100%; Shareholder)
          Trout Lake III Solar, LP (99.9999%; Limited Partner)
        Zephyrus Wind GP, Inc. (100%; Shareholder)
          Zephyrus Wind, LP (0.0001%; General Partner)
        Zephyrus Wind LP, ULC (100%; Shareholder)
          Zephyrus Wind, LP (99.9999%; Limited Partner)
     NextEra Energy Spain Holdings B.V. (100%; Shareholder)
      700 Universal, S. de R.L. de C.V. (90%; Partner)
      700 Universe II, LLC (100%; Sole Member)
        700 Universal, S. de R.L. de C.V. (10%; Partner)
NextEra Energy Global Holdings Cooperatieve U.A. (99.9%; Member)
 NextEra Energy Global Holdings B.V. (100%; Shareholder)
   NextEra Energy Canada Holdings B.V. (100%; Shareholder)
    NextEra Energy Canada GP, LLC (100%; Sole Member)
      NextEra Energy Canada, LP (0.0001%; General Partner)
        Aquilo Holdings LP, ULC (100%; Shareholder)
          Aquilo LP, ULC (100%; Shareholder)
           Mount Copper, LP (99.99%; Limited Partner)
           Pubnico Point Wind Farm Inc. (100%; Shareholder)
           Pubnico Point, LP (99.99%; Limited Partner)
        Battersea Solar GP, Inc. (100%; Shareholder)
          Battersea Solar, LP (0.0001%; General Partner)
        Battersea Solar LP, ULC (100%; Shareholder)
          Battersea Solar, LP (89.9999%; Limited Partner)
        Buffalo Trail Solar GP, Inc. (100%; Shareholder)
          Buffalo Trail Solar, LP (0.0001%; General Partner)
        Buffalo Trail Solar LP, ULC (100%; Shareholder)
          Buffalo Trail Solar, LP (99.9999%; Limited Partner)
        Clarabelle I Solar GP, Inc. (100%; Shareholder)
          Clarabelle I Solar, LP (0.0001%; General Partner)
        Clarabelle I Solar LP, ULC (100%; Shareholder)
          Clarabelle I Solar, LP (89.9999%; Limited Partner)
        Clarabelle II Solar LP, ULC (100%; Shareholder)
          Clarabelle II Solar, LP (89.9999%; Limited Partner)
        Clarabelle II Solar GP, Inc. (100%; Shareholder)
          Clarabelle II Solar, LP (0.0001%; General Partner)
        Clarabelle III Solar GP, Inc. (100%; Shareholder)
          Clarabelle III Solar, LP (0.0001%; General Partner)
        Clarabelle III Solar LP, ULC (100%; Shareholder)
```

```
Clarabelle III Solar, LP (99.9999%; Limited Partner)
Cordukes Solar GP, Inc. (100%; Shareholder)
 Cordukes Solar, LP (0.0001%; General Partner)
Cordukes Solar LP, ULC (100%; Shareholder)
 Cordukes Solar, LP (89.9999%; Limited Partner)
Costigan Wind GP, Inc. (100%; Shareholder)
 Costigan Wind, LP (0.0001%; General Partner)
Costigan Wind LP, ULC (100%; Shareholder)
 Costigan Wind, LP (99.9999%; Limited Partner)
Elmira Energy Storage GP, LLC (100%; Sole Member)
 Elmira Energy Storage GP, ULC (100%; Shareholder)
   Elmira Energy Storage, LP (0.0001%; General Partner)
Elmira Energy Storage LP, ULC (100%; Shareholder)
 Elmira Energy Storage, LP (99.9999%; Limited Partner)
Elmsthorpe Wind GP, Inc. (100%; Shareholder)
 Elmsthorpe Wind, LP (0.0001%; General Partner)
Elmsthorpe Wind LP, ULC (100%; Shareholder)
 Elmsthorpe Wind, LP (99.9999%; Limited Partner)
Ghost Pine Energy Storage GP, Inc. (100%; Shareholder)
 Ghost Pine Energy Storage, LP (0.0001%; General Partner)
Ghost Pine Energy Storage LP, ULC (100%; Shareholder)
 Ghost Pine Energy Storage, LP (99.9999%; Limited Partner)
Glenridge Wind GP, Inc. (100%; Shareholder)
 Glenridge Wind, LP (0.0001%; General Partner)
Glenridge Wind LP, ULC (100%; Shareholder)
 Glenridge Wind, LP (99.9999%; Limited Partner)
Hardy Creek Wind GP, Inc. (100%; Shareholder)
 Hardy Creek Wind, LP (0.0001%; General Partner)
Hardy Creek Wind, ULC (100%; Shareholder)
 Hardy Creek Wind, LP (89.9999%; Limited Partner)
Heritage Wind GP, Inc. (100%; Shareholder)
 Heritage Wind, LP (0.0001%; General Partner)
Heritage Wind LP, ULC (100%; Shareholder)
 Heritage Wind, LP (99.9999%; Limited Partner)
High Hills Wind GP, Inc. (100%; Shareholder)
 High Hills Wind, LP (0.0001%; General Partner)
High Hills Wind LP, ULC (100%; Shareholder)
 High Hills Wind, LP (99.9999%; Limited Partner)
Kitscoty Wind GP, Inc. (100%; Shareholder)
 Kitscoty Wind, LP (0.0001%; General Partner)
Kitscoty Wind LP, ULC (100%; Shareholder)
 Kitscoty Wind, LP (99.9999%; Limited Partner)
Living Skies Solar 10 GP, Inc. (100%; Shareholder)
 Living Skies Solar 10, LP (0.0001%; General Partner)
Living Skies Solar 10 LP, ULC (100%; Shareholder)
 Living Skies Solar 10, LP (99.9999%; Limited Partner)
McAdam Wind GP, Inc. (100%; Shareholder)
 McAdam Wind, LP (0.0001%; General Partner)
McAdam Wind LP, ULC (100%; Shareholder)
 McAdam Wind, LP (99.9999%; Limited Partner)
Minudie Wind GP, Inc. (100%; Shareholder)
 Minudie Wind, LP (0.0001%; General Partner)
Minudie Wind LP, ULC (100%; Shareholder)
 Minudie Wind, LP (99.9999%; Limited Partner)
```

```
Mount Copper GP, Inc. (100%; Shareholder)
 Mount Copper, LP (0.01%; General Partner)
NextEra Energy Canada Storage GP, Inc. (100%; Shareholder)
 NextEra Energy Canada Storage, LP (0.0001%; General Partner)
NextEra Energy Canada Storage LP, ULC (100%; Shareholder)
 NextEra Energy Canada Storage, LP (99.9999%; Limited Partner)
NextEra Energy Canadian Holdings, ULC (100%; Shareholder)
 Bornish Wind BC Holdings, ULC (100%; Shareholder)
   Bornish Wind Funding GP, LLC (100%; Sole Member)
     Bornish Wind Funding GP, ULC (100%; Shareholder)
      Bornish Wind Funding, LP (0.0001%; General Partner)
        Bornish Wind GP, LLC (100%; Sole Member)
          Bornish Wind GP, ULC (100%; Shareholder)
           Bornish Wind, LP (0.01%; General Partner)
        Bornish Wind, LP (99.99%; Limited Partner)
   Bornish Wind Funding, LP (99.9999%; Limited Partner)
     Bornish Wind GP, LLC (100%; Sole Member)
      Bornish Wind GP, ULC (100%; Shareholder)
        Bornish Wind, LP (0.01%; General Partner)
     Bornish Wind, LP (99.99%; Limited Partner)
 CP II CAD Holdings LP GP, LLC (100%; Sole Member)
   CP II Holdings LP GP, ULC (100%; Shareholder)
     CP II Holdings, LP (0.0001%; General Partner)
      CP II Funding GP, LLC (100%; Sole Member)
        CP II Funding GP, ULC (100%; Shareholder)
          CP II Funding, LP (0.0001%; General Partner)
           Cedar Point II Limited Partnership (49.995%; Limited
           Partner)
      CP II Holdings LP, ULC (100%; Shareholder)
        CP II Funding, LP (99.9999%; Limited Partner)
          Cedar Point II Limited Partnership (49.995%; Limited
          Partner)
 CP II Holdings GP, Inc. (100%; Shareholder)
   Cedar Point II GP Inc. (50%; Shareholder)
     Cedar Point II Limited Partnership (0.01%; General Partner)
 CP II Holdings, LP (99.9999%; Limited Partner)
   CP II Funding GP, LLC (100%; Sole Member)
     CP II Funding GP, ULC (100%; Shareholder)
      CP II Funding, LP (0.0001%; General Partner)
        Cedar Point II Limited Partnership (49.995%; Limited
        Partner)
   CP II Holdings LP, ULC (100%; Shareholder)
     CP II Funding, LP (99.9999%; Limited Partner)
      Cedar Point II Limited Partnership (49.995%; Limited
 East Durham Wind BC Holdings, ULC (100%; Shareholder)
   East Durham Wind Funding GP, LLC (100%; Sole Member)
     East Durham Wind Funding GP, ULC (100%; Shareholder)
      East Durham Wind Funding, LP (0.0001%; General Partner)
        East Durham Wind GP, LLC (100%; Sole Member)
          East Durham Wind GP, ULC (100%; Shareholder)
           East Durham Wind, LP (0.0001%; General Partner)
        East Durham Wind, LP (99.9999%; Limited Partner)
   East Durham Wind Funding, LP (99.9999%; Limited Partner)
```

```
East Durham Wind GP, LLC (100%; Sole Member)
     East Durham Wind GP, ULC (100%; Shareholder)
      East Durham Wind, LP (0.0001%; General Partner)
   East Durham Wind, LP (99.9999%; Limited Partner)
Goshen Wind BC Holdings, ULC (100%; Shareholder)
 Goshen Wind Funding GP, LLC (100%; Sole Member)
   Goshen Wind Funding GP, ULC (100%; Shareholder)
     Goshen Wind Funding, LP (0.0001%; General Partner)
      Goshen Wind GP, LLC (100%; Sole Member)
        Goshen Wind GP, ULC (100%; Shareholder)
          Goshen Wind, LP (0.0001%; General Partner)
      Goshen Wind, LP (99.9999%; Limited Partner)
 Goshen Wind Funding, LP (99.9999%; Limited Partner)
   Goshen Wind GP, LLC (100%; Sole Member)
     Goshen Wind GP, ULC (100%; Shareholder)
      Goshen Wind, LP (0.0001%; General Partner)
   Goshen Wind, LP (99.9999%; Limited Partner)
Kerwood Wind BC Holdings, ULC (100%; Shareholder)
 Kerwood Wind Funding GP, LLC (100%; Sole Member)
   Kerwood Wind Funding GP, ULC (100%; Shareholder)
     Kerwood Wind Funding, LP (0.0001%; General Partner)
      Kerwood Wind GP, LLC (100%; Sole Member)
        Kerwood Wind GP, ULC (100%; Shareholder)
          Kerwood Wind, LP (0.0001%; General Partner)
      Kerwood Wind, LP (99.9999%; Limited Partner)
 Kerwood Wind Funding, LP (99.9999%; Limited Partner)
   Kerwood Wind GP, LLC (100%; Sole Member)
     Kerwood Wind GP, ULC (100%; Shareholder)
      Kerwood Wind, LP (0.0001%; General Partner)
   Kerwood Wind, LP (99.9999%; Limited Partner)
Mount Miller Holdings GP, LLC (100%; Sole Member)
 Mount Miller Holdings GP, ULC (100%; Shareholder)
   Mount Miller Holdings II, LP (0.0001%; General Partner)
     Mount Miller Holdco, LLC (100%; Sole Member)
      Mount Miller Holdco, ULC (100%; Shareholder)
        4263766 Canada Inc. (100%; Shareholder)
        Mount Miller GP, ULC (100%; Shareholder)
          Mount Miller Wind Energy Limited Partnership (0.01%;
          General Partner)
        Mount Miller GP, ULC (100%; Shareholder)
          Mount Miller Wind Energy Limited Partnership (0.01%;
          General Partner)
     Mount Miller Wind Energy Limited Partnership (99.99%;
     Limited Partner)
     Mount Miller Wind Energy Limited Partnership (Limited
     Partner)
Mount Miller Holdings II, LP (99.9999%; Limited Partner)
 Mount Miller Holdco, LLC (100%; Sole Member)
   Mount Miller Holdco, ULC (100%; Shareholder)
     4263766 Canada Inc. (100%; Shareholder)
     Mount Miller GP, ULC (100%; Shareholder)
      Mount Miller Wind Energy Limited Partnership (0.01%;
      General Partner)
     Mount Miller GP, ULC (100%; Shareholder)
```

```
Mount Miller Wind Energy Limited Partnership (0.01%;
        General Partner)
   Mount Miller Wind Energy Limited Partnership (99.99%; Limited
   Mount Miller Wind Energy Limited Partnership (Limited Partner)
 NECD Holdings, LP (99.9999%; Limited Partner)
   NextEra Canada Development, LP (99.9999%; Limited Partner)
 NextEra Canada Constructors, LLC (100%; Sole Member)
   NextEra Canada Constructors GP, ULC (100%; Shareholder)
     NextEra Canada Constructors, LP (0.0001%; General Partner)
 NextEra Canada Constructors, LP (99.9999%; Limited Partner)
 NextEra Canada Development GP, LLC (100%; Sole Member)
   NextEra Canada Development GP, ULC (100%; Shareholder)
     NECD Holdings, LP (0.0001%; General Partner)
      NextEra Canada Development, LP (99.9999%; Limited Partner)
     NextEra Canada Development, LP (0.0001%; General Partner)
 NextEra Canadian IP, Inc. (100%; Shareholder)
 NextEra Energy Canada Equipment, ULC (100%; Shareholder)
   Fortuna GP, LLC (100%; Sole Member)
     Fortuna GP, ULC (100%; Shareholder)
      Ghost Pine Windfarm, LP (0.01%; General Partner)
   Ghost Pine Windfarm, LP (99.99%; Limited Partner)
 NextEra Energy Canadian Operating Services, Inc. (100%;
 Shareholder)
NextEra Energy Equity Partners, LP (100%; Limited Partner)
 NextEra Energy Operating Partners, LP (0.582603849%; Limited
 Partner)
   NextEra Energy US Partners Holdings, LLC (100%; Sole Member)
     Elk City Wind Holdings, LLC (100%; Sole Member)
     Genesis Purchaser Holdings, LLC (100%; Sole Member)
      Genesis Purchaser, LLC (100%; Sole Member)
        Genesis Solar Funding Holdings, LLC (100%; Sole Member)
          Genesis Solar Funding, LLC (100%; Sole Member)
           Genesis Solar Holdings, LLC (31.5131%; Class B Member)
             Elk City Wind, LLC (100%; Sole Member)
             Genesis Solar, LLC (100%; Sole Member)
               NextEra Desert Center Blythe, LLC (50%; Member)
             Golden Plains Class A Holdings, LLC (100%; Sole
             Member)
               Golden Plains, LLC (100%; Class A Member)
                Baldwin Wind Energy, LLC (100%; Sole Member)
                Northern Colorado Wind Energy Center II, LLC
                 (100%; Sole Member)
                  Northern Colorado Interconnect, LLC (12.9%;
                  Member)
                Northern Colorado Wind Energy Center, LLC (100%;
                 Sole Member)
                  Northern Colorado Interconnect, LLC (87.1%;
                  Managing Member)
                Wilmot Energy Center, LLC (100%; Sole Member)
             Pine Brooke Class A Holdings, LLC (40%; Class C
             Member)
               Pine Brooke, LLC (100%; Class A Member)
                 Blue Summit III Wind, LLC (100%; Sole Member)
```

```
Blue Summit Interconnection, LLC (25%; Member)
           Harmony Florida Solar, LLC (100%; Sole Member)
           Ponderosa Wind, LLC (100%; Sole Member)
            Saint Solar, LLC (100%; Sole Member)
            Sanford Airport Solar, LLC (100%; Sole Member)
            Soldier Creek Wind, LLC (100%; Sole Member)
           Taylor Creek Solar, LLC (100%; Sole Member)
      Genesis Solar Holdings, LLC (100%; Class A
      Member)
        Elk City Wind, LLC (100%; Sole Member)
        Genesis Solar, LLC (100%; Sole Member)
          NextEra Desert Center Blythe, LLC (50%; Member)
        Golden Plains Class A Holdings, LLC (100%; Sole
          Golden Plains, LLC (100%; Class A Member)
           Baldwin Wind Energy, LLC (100%; Sole Member)
           Northern Colorado Wind Energy Center II, LLC
            (100%; Sole Member)
             Northern Colorado Interconnect, LLC (12.9%;
             Member)
           Northern Colorado Wind Energy Center, LLC (100%;
            Sole Member)
             Northern Colorado Interconnect, LLC (87.1%;
             Managing Member)
           Wilmot Energy Center, LLC (100%; Sole Member)
        Pine Brooke Class A Holdings, LLC (40%; Class C
        Member)
          Pine Brooke, LLC (100%; Class A Member)
           Blue Summit III Wind, LLC (100%; Sole Member)
             Blue Summit Interconnection, LLC (25%; Member)
           Harmony Florida Solar, LLC (100%; Sole Member)
           Ponderosa Wind, LLC (100%; Sole Member)
            Saint Solar, LLC (100%; Sole Member)
           Sanford Airport Solar, LLC (100%; Sole Member)
           Soldier Creek Wind, LLC (100%; Sole Member)
           Taylor Creek Solar, LLC (100%; Sole Member)
Mountain Prairie Wind Holdings, LLC (100%; Sole Member)
 Mountain Prairie Wind, LLC (100%; Sole Member)
   Northern Colorado Wind Energy, LLC (100%; Sole Member)
NextEra Energy Partners Acquisitions, LLC (100%; Sole Member)
 Baldwin Wind Holdings, LLC (100%; Sole Member)
   Baldwin Wind, LLC (100%; Sole Member)
 Bayhawk Wind Portfolio, LLC (100%; Sole Member)
   Bayhawk Wind Holdings, LLC (100%; Sole Member)
     Bayhawk Wind, LLC (100%; Class A Member)
      Cedar Bluff Wind, LLC (100%; Sole Member)
      Golden Hills Wind, LLC (100%; Sole Member)
        Golden Hills Interconnection, LLC (67.6%; Managing
        Member)
 Golden Plains Funding, LLC (100%; Sole Member)
 Golden West Wind Holdings, LLC (100%; Sole Member)
   Golden West Power Partners, LLC (100%; Class A Member)
 Javelina Wind Funding, LLC (100%; Sole Member)
```

```
Javelina Wind Energy Holdings, LLC (100%; Class A Member)
   Javelina Wind Energy, LLC (100%; Sole Member)
     Javelina Interconnection, LLC (55%; Managing Member)
Mammoth Plains Wind Project Holdings, LLC (100%; Sole
Member)
 Mammoth Plains Wind Project, LLC (100%; Class A Member)
Meadowlark Wind Holdings, LLC (100%; Sole Member)
 Meadowlark Wind, LLC (100%; Sole Member)
   FPL Energy Stateline Holdings, L.L.C. (100%; Sole Member)
NEP Renewables Holdings II, LLC (100%; Sole Member)
 NEP Renewables II, LLC (100% Class A; Managing Member)
   Ashtabula Wind II, LLC (100%; Sole Member)
   Ashtabula Wind III, LLC (100%; Sole Member)
   FPL Energy Vansycle L.L.C. (100%; Sole Member)
   Garden Wind, LLC (100%; Sole Member)
   Perrin Ranch Wind, LLC (100%; Sole Member)
   Rosmar Portfolio, LLC (100%; Sole Member)
     Rosmar Holdings, LLC (100% Class C; Member)
      Marshall Solar, LLC (100%; Sole Member)
      Roswell Solar, LLC (100%; Sole Member)
        Roswell Solar Holdings, LLC (100%; Sole Member)
   SSSS Holdings, LLC (100%; Sole Member)
     Silver State South Solar, LLC (49.99%; Managing Member)
      Silver State Solar Power South, LLC (100%; Sole
      Member)
   Tuscola Bay Wind, LLC (100%; Sole Member)
   White Oak Energy Holdings, LLC (100%; Sole Member)
     White Oak Energy LLC (100%; Sole Member)
NEP Renewables Holdings, LLC (100%; Sole Member)
 NEP Renewables, LLC (100% Class A; Managing Member)
   Breckinridge Wind Class A Holdings, LLC (100%; Sole
   Member)
     Breckinridge Wind Project, LLC (100%; Class A Member)
   Carousel Wind Holdings, LLC (100%; Sole Member)
     Carousel Wind Farm, LLC (100%; Class A Member)
   Monarch Wind Holdings, LLC (100%; Sole Member)
     Monarch Wind, LLC (100%; Class A Member)
      Javelina Wind Holdings II, LLC (100%; Sole Member)
        Javelina Wind Energy II, LLC (100%; Sole Member)
          Javelina Interconnection, LLC (45%; Member)
      Rush Springs Wind Energy, LLC (100%; Sole Member)
   Mountain View Solar Holdings, LLC (100%; Sole Member)
     Mountain View Solar, LLC (100%; Sole Member)
   Pacific Plains Wind Class A Holdings, LLC (100%; Sole
   Member)
     Pacific Plains Wind, LLC (100%; Class A Member)
      Cottonwood Wind Project Holdings, LLC (100%; Sole
      Member)
        Cottonwood Wind Project, LLC (100%; Sole Member)
      Golden Hills North Wind, LLC (100%; Sole Member)
```

```
Golden Hills Interconnection, LLC (32.4%; Member)
        NextEra Energy Bluff Point, LLC (100%; Sole Member)
     Palomino Wind Holdings, LLC (100%; Sole Member)
      Palomino Wind, LLC (100%; Class A Member)
        Kingman Wind Energy I, LLC (100%; Sole Member)
        Kingman Wind Energy II, LLC (100%; Sole Member)
        Prairie View Wind Holdings, LLC (100%; Sole Member)
          Ninnescah Wind Energy LLC (100%; Sole Member)
 NextEra Desert Sunlight Holdings, LLC (99.8%; Member)
   Desert Sunlight Investment Holdings, LLC (50%; Managing
   Member)
     Desert Sunlight Holdings, LLC (100%; Sole Member)
      Desert Sunlight 250, LLC (100%; Sole Member)
      Desert Sunlight 300, LLC (100%; Sole Member)
 Nokota Wind Holdings, LLC (100%; Sole Member)
   Nokota Wind, LLC (100%; Class A Member)
     Brady Wind II, LLC (100%; Sole Member)
      Brady Interconnection, LLC (50%; Member)
     Brady Wind, LLC (100%; Sole Member)
      Brady Interconnection, LLC (50%; Managing Member)
 Seiling Wind Investments, LLC (100%; Sole Member)
   Seiling Wind Holdings, LLC (100%; Sole Member)
     Seiling Wind Portfolio, LLC (100%; Class A Member)
      Seiling Wind II, LLC (100%; Sole Member)
        Seiling Wind Interconnection Services, LLC (33%;
        Member)
      Seiling Wind, LLC (100%; Sole Member)
        Seiling Wind Interconnection Services, LLC (67%;
        Managing Member)
NextEra Energy Partners Constructors, LLC (100%; Sole Member)
NextEra Energy Partners Solar Acquisitions, LLC (100%; Sole
Member)
 Adelanto CA II, LLC (100%; Sole Member)
   Adelanto Solar Funding, LLC (50.01%; Member)
     Adelanto Solar Holdings, LLC (100%; Sole Member)
      Adelanto Solar II, LLC (100%; Sole Member)
      Adelanto Solar, LLC (100%; Sole Member)
 McCoy CA II, LLC (100%; Sole Member)
   McCoy Solar Holdings, LLC (50.01%; Member)
    McCoy Solar Funding, LLC (100%; Sole Member)
      McCoy Solar, LLC (100%; Sole Member)
        NextEra Desert Center Blythe, LLC (50%; Member)
NextEra Energy Partners Ventures, LLC (100%; Sole Member)
 NEP DC Holdings, LLC (100%; Sole Member)
   Dos Caminos, LLC (50%; Member)
 NET Holdings Management, LLC (100%; Sole Member)
 NextEra Energy Partners Pipelines Holdings, LLC (100%; Sole
 Member)
   NextEra Energy Partners Pipelines, LLC (100% Class A;
   Managing Member)
    Meade Pipeline Investment Holdings, LLC (100%; Sole
     Member)
      Meade Pipeline Investment, LLC (100%; Sole Member)
        Meade Pipeline Co LLC (75%; Managing Member)
```

```
Redwood Meade Pipeline, LLC (100%; Sole Member)
             Redwood Midstream, LLC (90%; Managing Member)
               Redwood Meade Midstream MPC, LLC (100%; Sole
               Member)
                Meade Pipeline Co LLC (15%; Member)
               River Road Interests LLC (100%; Sole Member)
                Meade Pipeline Co LLC (10%; Member)
           Redwood Midstream, LLC (10%; Member)
             Redwood Meade Midstream MPC, LLC (100%; Sole Member)
               Meade Pipeline Co LLC (15%; Member)
             River Road Interests LLC (100%; Sole Member)
               Meade Pipeline Co LLC (10%; Member)
     South Texas Midstream Holdings, LLC (100%; Sole Member)
      South Texas Midstream, LLC (100% Class A; Managing Member)
        NET Midstream, LLC (100%; Sole Member)
          NET General Partners, LLC (100%; Sole Member)
           Eagle Ford Midstream, LP (0.1%; General Partner)
           LaSalle Pipeline, LP (0.1%; General Partner)
           Mission Natural Gas Company, LP (0.1%; General
           Partner)
           Mission Valley Pipeline Company, LP (0.1%; General
           Partner)
           Monument Pipeline, LP (0.1%; General Partner)
           NET Mexico Pipeline, LP (0.1%; General Partner)
             NET Mexico Pipeline Partners, LLC (90%; Member)
           Red Gate Pipeline, LP (0.1%; General Partner)
            South Shore Pipeline L.P. (0.1%; General Partner)
          NET Pipeline Holdings LLC (100%; Sole Member)
           Eagle Ford Midstream, LP (99.9%; Limited Partner)
           LaSalle Pipeline, LP (99.9%; Limited Partner)
           Mission Natural Gas Company, LP (99.9%; Limited
           Mission Valley Pipeline Company, LP (99.9%; Limited
           Partner)
           Monument Pipeline, LP (99.9%; Limited Partner)
           NET Mexico Pipeline, LP (99.9%; Limited Partner)
             NET Mexico Pipeline Partners, LLC (90%; Member)
           Red Gate Pipeline, LP (99.9%; Limited Partner)
            South Shore Pipeline L.P. (99.9%; Limited Partner)
   Palo Duro Wind Portfolio, LLC (100%; Sole Member)
     Palo Duro Wind Project Holdings, LLC (100%; Sole Member)
      Palo Duro Wind Energy, LLC (100%; Class A Member)
        Palo Duro Wind Interconnection Services, LLC (88%;
        Managing Member)
   Shafter Solar Portfolio, LLC (100%; Sole Member)
     Shafter Solar Holdings, LLC (100%; Sole Member)
      Shafter Solar, LLC (100%; Sole Member)
NextEra Energy Operating Partners, LP (0.582603849%; Limited
Partner)
 NextEra Energy US Partners Holdings, LLC (100%; Sole Member)
   Elk City Wind Holdings, LLC (100%; Sole Member)
   Genesis Purchaser Holdings, LLC (100%; Sole Member)
     Genesis Purchaser, LLC (100%; Sole Member)
      Genesis Solar Funding Holdings, LLC (100%; Sole Member)
```

```
Genesis Solar Funding, LLC (100%; Sole Member)
 Genesis Solar Holdings, LLC (31.5131%; Class B Member)
   Elk City Wind, LLC (100%; Sole Member)
   Genesis Solar, LLC (100%; Sole Member)
    NextEra Desert Center Blythe, LLC (50%; Member)
   Golden Plains Class A Holdings, LLC (100%; Sole
   Member)
    Golden Plains, LLC (100%; Class A Member)
      Baldwin Wind Energy, LLC (100%; Sole Member)
      Northern Colorado Wind Energy Center II, LLC
      (100%; Sole Member)
        Northern Colorado Interconnect, LLC (12.9%;
        Member)
      Northern Colorado Wind Energy Center, LLC (100%;
      Sole Member)
        Northern Colorado Interconnect, LLC (87.1%;
        Managing Member)
      Wilmot Energy Center, LLC (100%; Sole Member)
   Pine Brooke Class A Holdings, LLC (40%; Class C
   Member)
    Pine Brooke, LLC (100%; Class A Member)
      Blue Summit III Wind, LLC (100%; Sole Member)
        Blue Summit Interconnection, LLC (25%; Member)
      Harmony Florida Solar, LLC (100%; Sole Member)
      Ponderosa Wind, LLC (100%; Sole Member)
      Saint Solar, LLC (100%; Sole Member)
      Sanford Airport Solar, LLC (100%; Sole Member)
      Soldier Creek Wind, LLC (100%; Sole Member)
      Taylor Creek Solar, LLC (100%; Sole Member)
 Genesis Solar Holdings, LLC (100%; Class A Member)
   Elk City Wind, LLC (100%; Sole Member)
   Genesis Solar, LLC (100%; Sole Member)
    NextEra Desert Center Blythe, LLC (50%; Member)
   Golden Plains Class A Holdings, LLC (100%; Sole
   Member)
    Golden Plains, LLC (100%; Class A Member)
      Baldwin Wind Energy, LLC (100%; Sole Member)
      Northern Colorado Wind Energy Center II, LLC
      (100%; Sole Member)
        Northern Colorado Interconnect, LLC (12.9%;
        Member)
      Northern Colorado Wind Energy Center, LLC (100%;
      Sole Member)
        Northern Colorado Interconnect, LLC (87.1%;
        Managing Member)
      Wilmot Energy Center, LLC (100%; Sole Member)
   Pine Brooke Class A Holdings, LLC (40%; Class C
   Member)
     Pine Brooke, LLC (100%; Class A Member)
      Blue Summit III Wind, LLC (100%; Sole Member)
        Blue Summit Interconnection, LLC (25%; Member)
      Harmony Florida Solar, LLC (100%; Sole Member)
      Ponderosa Wind, LLC (100%; Sole Member)
      Saint Solar, LLC (100%; Sole Member)
```

```
Sanford Airport Solar, LLC (100%; Sole Member)
           Soldier Creek Wind, LLC (100%; Sole Member)
           Taylor Creek Solar, LLC (100%; Sole Member)
Mountain Prairie Wind Holdings, LLC (100%; Sole Member)
 Mountain Prairie Wind, LLC (100%; Sole Member)
   Northern Colorado Wind Energy, LLC (100%; Sole Member)
NextEra Energy Partners Acquisitions, LLC (100%; Sole Member)
 Baldwin Wind Holdings, LLC (100%; Sole Member)
   Baldwin Wind, LLC (100%; Sole Member)
 Bayhawk Wind Portfolio, LLC (100%; Sole Member)
   Bayhawk Wind Holdings, LLC (100%; Sole Member)
     Bayhawk Wind, LLC (100%; Class A Member)
      Cedar Bluff Wind, LLC (100%; Sole Member)
      Golden Hills Wind, LLC (100%; Sole Member)
        Golden Hills Interconnection, LLC (67.6%; Managing
        Member)
 Golden Plains Funding, LLC (100%; Sole Member)
 Golden West Wind Holdings, LLC (100%; Sole Member)
   Golden West Power Partners, LLC (100%; Class A Member)
 Javelina Wind Funding, LLC (100%; Sole Member)
   Javelina Wind Energy Holdings, LLC (100%; Class A Member)
     Javelina Wind Energy, LLC (100%; Sole Member)
      Javelina Interconnection, LLC (55%; Managing Member)
 Mammoth Plains Wind Project Holdings, LLC (100%; Sole
   Mammoth Plains Wind Project, LLC (100%; Class A Member)
 Meadowlark Wind Holdings, LLC (100%; Sole Member)
   Meadowlark Wind, LLC (100%; Sole Member)
     FPL Energy Stateline Holdings, L.L.C. (100%; Sole Member)
 NEP Renewables Holdings II, LLC (100%; Sole Member)
   NEP Renewables II, LLC (100% Class A; Managing Member)
     Ashtabula Wind II, LLC (100%; Sole Member)
     Ashtabula Wind III, LLC (100%; Sole Member)
     FPL Energy Vansycle L.L.C. (100%; Sole Member)
     Garden Wind, LLC (100%; Sole Member)
     Perrin Ranch Wind, LLC (100%; Sole Member)
     Rosmar Portfolio, LLC (100%; Sole Member)
      Rosmar Holdings, LLC (100% Class C; Member)
        Marshall Solar, LLC (100%; Sole Member)
        Roswell Solar, LLC (100%; Sole Member)
          Roswell Solar Holdings, LLC (100%; Sole Member)
     SSSS Holdings, LLC (100%; Sole Member)
      Silver State South Solar, LLC (49.99%; Managing Member)
        Silver State Solar Power South, LLC (100%; Sole
        Member)
     Tuscola Bay Wind, LLC (100%; Sole Member)
     White Oak Energy Holdings, LLC (100%; Sole Member)
      White Oak Energy LLC (100%; Sole Member)
 NEP Renewables Holdings, LLC (100%; Sole Member)
   NEP Renewables, LLC (100% Class A; Managing Member)
     Breckinridge Wind Class A Holdings, LLC (100%; Sole
     Member)
```

```
Breckinridge Wind Project, LLC (100%; Class A Member)
     Carousel Wind Holdings, LLC (100%; Sole Member)
      Carousel Wind Farm, LLC (100%; Class A Member)
    Monarch Wind Holdings, LLC (100%; Sole Member)
      Monarch Wind, LLC (100%; Class A Member)
        Javelina Wind Holdings II, LLC (100%; Sole Member)
          Javelina Wind Energy II, LLC (100%; Sole Member)
           Javelina Interconnection, LLC (45%; Member)
        Rush Springs Wind Energy, LLC (100%; Sole Member)
    Mountain View Solar Holdings, LLC (100%; Sole Member)
      Mountain View Solar, LLC (100%; Sole Member)
     Pacific Plains Wind Class A Holdings, LLC (100%; Sole
     Member)
      Pacific Plains Wind, LLC (100%; Class A Member)
        Cottonwood Wind Project Holdings, LLC (100%; Sole
        Member)
          Cottonwood Wind Project, LLC (100%; Sole Member)
        Golden Hills North Wind, LLC (100%; Sole Member)
          Golden Hills Interconnection, LLC (32.4%; Member)
        NextEra Energy Bluff Point, LLC (100%; Sole Member)
     Palomino Wind Holdings, LLC (100%; Sole Member)
      Palomino Wind, LLC (100%; Class A Member)
        Kingman Wind Energy I, LLC (100%; Sole Member)
        Kingman Wind Energy II, LLC (100%; Sole Member)
        Prairie View Wind Holdings, LLC (100%; Sole Member)
          Ninnescah Wind Energy LLC (100%; Sole Member)
 NextEra Desert Sunlight Holdings, LLC (99.8%; Member)
   Desert Sunlight Investment Holdings, LLC (50%; Managing
   Member)
     Desert Sunlight Holdings, LLC (100%; Sole Member)
      Desert Sunlight 250, LLC (100%; Sole Member)
      Desert Sunlight 300, LLC (100%; Sole Member)
 Nokota Wind Holdings, LLC (100%; Sole Member)
   Nokota Wind, LLC (100%; Class A Member)
     Brady Wind II, LLC (100%; Sole Member)
      Brady Interconnection, LLC (50%; Member)
     Brady Wind, LLC (100%; Sole Member)
      Brady Interconnection, LLC (50%; Managing Member)
 Seiling Wind Investments, LLC (100%; Sole Member)
   Seiling Wind Holdings, LLC (100%; Sole Member)
     Seiling Wind Portfolio, LLC (100%; Class A Member)
      Seiling Wind II, LLC (100%; Sole Member)
        Seiling Wind Interconnection Services, LLC (33%;
      Seiling Wind, LLC (100%; Sole Member)
        Seiling Wind Interconnection Services, LLC (67%;
        Managing Member)
NextEra Energy Partners Constructors, LLC (100%; Sole Member)
NextEra Energy Partners Solar Acquisitions, LLC (100%; Sole
Member)
 Adelanto CA II, LLC (100%; Sole Member)
```

```
Adelanto Solar Funding, LLC (50.01%; Member)
     Adelanto Solar Holdings, LLC (100%; Sole Member)
      Adelanto Solar II, LLC (100%; Sole Member)
      Adelanto Solar, LLC (100%; Sole Member)
 McCoy CA II, LLC (100%; Sole Member)
   McCoy Solar Holdings, LLC (50.01%; Member)
    McCoy Solar Funding, LLC (100%; Sole Member)
      McCoy Solar, LLC (100%; Sole Member)
        NextEra Desert Center Blythe, LLC (50%; Member)
NextEra Energy Partners Ventures, LLC (100%; Sole Member)
 NEP DC Holdings, LLC (100%; Sole Member)
   Dos Caminos, LLC (50%; Member)
 NET Holdings Management, LLC (100%; Sole Member)
 NextEra Energy Partners Pipelines Holdings, LLC (100%; Sole
 Member)
   NextEra Energy Partners Pipelines, LLC (100% Class A;
   Managing Member)
    Meade Pipeline Investment Holdings, LLC (100%; Sole
     Member)
      Meade Pipeline Investment, LLC (100%; Sole Member)
        Meade Pipeline Co LLC (75%; Managing Member)
        Redwood Meade Pipeline, LLC (100%; Sole Member)
          Redwood Midstream, LLC (90%; Managing Member)
           Redwood Meade Midstream MPC, LLC (100%; Sole
           Member)
             Meade Pipeline Co LLC (15%; Member)
           River Road Interests LLC (100%; Sole Member)
             Meade Pipeline Co LLC (10%; Member)
        Redwood Midstream, LLC (10%; Member)
          Redwood Meade Midstream MPC, LLC (100%; Sole Member)
           Meade Pipeline Co LLC (15%; Member)
          River Road Interests LLC (100%; Sole Member)
           Meade Pipeline Co LLC (10%; Member)
 South Texas Midstream Holdings, LLC (100%; Sole Member)
   South Texas Midstream, LLC (100% Class A; Managing Member)
    NET Midstream, LLC (100%; Sole Member)
      NET General Partners, LLC (100%; Sole Member)
        Eagle Ford Midstream, LP (0.1%; General Partner)
        LaSalle Pipeline, LP (0.1%; General Partner)
        Mission Natural Gas Company, LP (0.1%; General
        Partner)
        Mission Valley Pipeline Company, LP (0.1%; General
        Partner)
        Monument Pipeline, LP (0.1%; General Partner)
        NET Mexico Pipeline, LP (0.1%; General Partner)
          NET Mexico Pipeline Partners, LLC (90%; Member)
        Red Gate Pipeline, LP (0.1%; General Partner)
        South Shore Pipeline L.P. (0.1%; General Partner)
      NET Pipeline Holdings LLC (100%; Sole Member)
        Eagle Ford Midstream, LP (99.9%; Limited Partner)
        LaSalle Pipeline, LP (99.9%; Limited Partner)
        Mission Natural Gas Company, LP (99.9%; Limited
        Mission Valley Pipeline Company, LP (99.9%; Limited
        Partner)
```

```
Monument Pipeline, LP (99.9%; Limited Partner)
           NET Mexico Pipeline, LP (99.9%; Limited Partner)
             NET Mexico Pipeline Partners, LLC (90%; Member)
           Red Gate Pipeline, LP (99.9%; Limited Partner)
            South Shore Pipeline L.P. (99.9%; Limited Partner)
   Palo Duro Wind Portfolio, LLC (100%; Sole Member)
     Palo Duro Wind Project Holdings, LLC (100%; Sole Member)
      Palo Duro Wind Energy, LLC (100%; Class A Member)
        Palo Duro Wind Interconnection Services, LLC (88%;
        Managing Member)
   Shafter Solar Portfolio, LLC (100%; Sole Member)
     Shafter Solar Holdings, LLC (100%; Sole Member)
      Shafter Solar, LLC (100%; Sole Member)
NextEra Energy Operating Partners, LP (59.09933442%; Limited
Partner)
 NextEra Energy US Partners Holdings, LLC (100%; Sole Member)
   Elk City Wind Holdings, LLC (100%; Sole Member)
   Genesis Purchaser Holdings, LLC (100%; Sole Member)
     Genesis Purchaser, LLC (100%; Sole Member)
      Genesis Solar Funding Holdings, LLC (100%; Sole Member)
        Genesis Solar Funding, LLC (100%; Sole Member)
          Genesis Solar Holdings, LLC (31.5131%; Class B Member)
           Elk City Wind, LLC (100%; Sole Member)
           Genesis Solar, LLC (100%; Sole Member)
             NextEra Desert Center Blythe, LLC (50%; Member)
           Golden Plains Class A Holdings, LLC (100%; Sole
           Member)
             Golden Plains, LLC (100%; Class A Member)
               Baldwin Wind Energy, LLC (100%; Sole Member)
               Northern Colorado Wind Energy Center II, LLC
               (100%; Sole Member)
                 Northern Colorado Interconnect, LLC (12.9%;
               Northern Colorado Wind Energy Center, LLC (100%;
               Sole Member)
                 Northern Colorado Interconnect, LLC (87.1%;
                 Managing Member)
               Wilmot Energy Center, LLC (100%; Sole Member)
           Pine Brooke Class A Holdings, LLC (40%; Class C
           Member)
             Pine Brooke, LLC (100%; Class A Member)
               Blue Summit III Wind, LLC (100%; Sole Member)
                 Blue Summit Interconnection, LLC (25%; Member)
               Harmony Florida Solar, LLC (100%; Sole Member)
               Ponderosa Wind, LLC (100%; Sole Member)
               Saint Solar, LLC (100%; Sole Member)
               Sanford Airport Solar, LLC (100%; Sole Member)
               Soldier Creek Wind, LLC (100%; Sole Member)
               Taylor Creek Solar, LLC (100%; Sole Member)
          Genesis Solar Holdings, LLC (100%; Class A Member)
           Elk City Wind, LLC (100%; Sole Member)
           Genesis Solar, LLC (100%; Sole Member)
```

```
NextEra Desert Center Blythe, LLC (50%; Member)
        Golden Plains Class A Holdings, LLC (100%; Sole
        Member)
          Golden Plains, LLC (100%; Class A Member)
           Baldwin Wind Energy, LLC (100%; Sole Member)
           Northern Colorado Wind Energy Center II, LLC
            (100%; Sole Member)
             Northern Colorado Interconnect, LLC (12.9%;
           Northern Colorado Wind Energy Center, LLC (100%;
           Sole Member)
             Northern Colorado Interconnect, LLC (87.1%;
             Managing Member)
           Wilmot Energy Center, LLC (100%; Sole Member)
        Pine Brooke Class A Holdings, LLC (40%; Class C
        Member)
          Pine Brooke, LLC (100%; Class A Member)
           Blue Summit III Wind, LLC (100%; Sole Member)
             Blue Summit Interconnection, LLC (25%; Member)
           Harmony Florida Solar, LLC (100%; Sole Member)
           Ponderosa Wind, LLC (100%; Sole Member)
           Saint Solar, LLC (100%; Sole Member)
           Sanford Airport Solar, LLC (100%; Sole Member)
           Soldier Creek Wind, LLC (100%; Sole Member)
           Taylor Creek Solar, LLC (100%; Sole Member)
Mountain Prairie Wind Holdings, LLC (100%; Sole Member)
 Mountain Prairie Wind, LLC (100%; Sole Member)
   Northern Colorado Wind Energy, LLC (100%; Sole Member)
NextEra Energy Partners Acquisitions, LLC (100%; Sole Member)
 Baldwin Wind Holdings, LLC (100%; Sole Member)
   Baldwin Wind, LLC (100%; Sole Member)
 Bayhawk Wind Portfolio, LLC (100%; Sole Member)
   Bayhawk Wind Holdings, LLC (100%; Sole Member)
     Bayhawk Wind, LLC (100%; Class A Member)
      Cedar Bluff Wind, LLC (100%; Sole Member)
      Golden Hills Wind, LLC (100%; Sole Member)
        Golden Hills Interconnection, LLC (67.6%; Managing
        Member)
 Golden Plains Funding, LLC (100%; Sole Member)
 Golden West Wind Holdings, LLC (100%; Sole Member)
   Golden West Power Partners, LLC (100%; Class A Member)
 Javelina Wind Funding, LLC (100%; Sole Member)
   Javelina Wind Energy Holdings, LLC (100%; Class A Member)
     Javelina Wind Energy, LLC (100%; Sole Member)
      Javelina Interconnection, LLC (55%; Managing Member)
 Mammoth Plains Wind Project Holdings, LLC (100%; Sole
 Member)
   Mammoth Plains Wind Project, LLC (100%; Class A Member)
 Meadowlark Wind Holdings, LLC (100%; Sole Member)
   Meadowlark Wind, LLC (100%; Sole Member)
     FPL Energy Stateline Holdings, L.L.C. (100%; Sole Member)
 NEP Renewables Holdings II, LLC (100%; Sole Member)
```

```
NEP Renewables II, LLC (100% Class A; Managing Member)
   Ashtabula Wind II, LLC (100%; Sole Member)
   Ashtabula Wind III, LLC (100%; Sole Member)
   FPL Energy Vansycle L.L.C. (100%; Sole Member)
   Garden Wind, LLC (100%; Sole Member)
   Perrin Ranch Wind, LLC (100%; Sole Member)
   Rosmar Portfolio, LLC (100%; Sole Member)
     Rosmar Holdings, LLC (100% Class C; Member)
      Marshall Solar, LLC (100%; Sole Member)
      Roswell Solar, LLC (100%; Sole Member)
        Roswell Solar Holdings, LLC (100%; Sole Member)
   SSSS Holdings, LLC (100%; Sole Member)
     Silver State South Solar, LLC (49.99%; Managing Member)
      Silver State Solar Power South, LLC (100%; Sole
      Member)
   Tuscola Bay Wind, LLC (100%; Sole Member)
   White Oak Energy Holdings, LLC (100%; Sole Member)
     White Oak Energy LLC (100%; Sole Member)
NEP Renewables Holdings, LLC (100%; Sole Member)
 NEP Renewables, LLC (100% Class A; Managing Member)
   Breckinridge Wind Class A Holdings, LLC (100%; Sole
   Member)
     Breckinridge Wind Project, LLC (100%; Class A Member)
   Carousel Wind Holdings, LLC (100%; Sole Member)
     Carousel Wind Farm, LLC (100%; Class A Member)
   Monarch Wind Holdings, LLC (100%; Sole Member)
     Monarch Wind, LLC (100%; Class A Member)
      Javelina Wind Holdings II, LLC (100%; Sole Member)
        Javelina Wind Energy II, LLC (100%; Sole Member)
          Javelina Interconnection, LLC (45%; Member)
      Rush Springs Wind Energy, LLC (100%; Sole Member)
   Mountain View Solar Holdings, LLC (100%; Sole Member)
     Mountain View Solar, LLC (100%; Sole Member)
   Pacific Plains Wind Class A Holdings, LLC (100%; Sole
     Pacific Plains Wind, LLC (100%; Class A Member)
      Cottonwood Wind Project Holdings, LLC (100%; Sole
      Member)
        Cottonwood Wind Project, LLC (100%; Sole Member)
      Golden Hills North Wind, LLC (100%; Sole Member)
        Golden Hills Interconnection, LLC (32.4%; Member)
      NextEra Energy Bluff Point, LLC (100%; Sole Member)
   Palomino Wind Holdings, LLC (100%; Sole Member)
     Palomino Wind, LLC (100%; Class A Member)
      Kingman Wind Energy I, LLC (100%; Sole Member)
      Kingman Wind Energy II, LLC (100%; Sole Member)
      Prairie View Wind Holdings, LLC (100%; Sole Member)
        Ninnescah Wind Energy LLC (100%; Sole Member)
NextEra Desert Sunlight Holdings, LLC (99.8%; Member)
 Desert Sunlight Investment Holdings, LLC (50%; Managing
 Member)
   Desert Sunlight Holdings, LLC (100%; Sole Member)
```

```
Desert Sunlight 250, LLC (100%; Sole Member)
      Desert Sunlight 300, LLC (100%; Sole Member)
 Nokota Wind Holdings, LLC (100%; Sole Member)
   Nokota Wind, LLC (100%; Class A Member)
     Brady Wind II, LLC (100%; Sole Member)
      Brady Interconnection, LLC (50%; Member)
     Brady Wind, LLC (100%; Sole Member)
      Brady Interconnection, LLC (50%; Managing Member)
 Seiling Wind Investments, LLC (100%; Sole Member)
   Seiling Wind Holdings, LLC (100%; Sole Member)
     Seiling Wind Portfolio, LLC (100%; Class A Member)
      Seiling Wind II, LLC (100%; Sole Member)
        Seiling Wind Interconnection Services, LLC (33%;
        Member)
      Seiling Wind, LLC (100%; Sole Member)
        Seiling Wind Interconnection Services, LLC (67%;
        Managing Member)
NextEra Energy Partners Constructors, LLC (100%; Sole Member)
NextEra Energy Partners Solar Acquisitions, LLC (100%; Sole
 Adelanto CA II, LLC (100%; Sole Member)
   Adelanto Solar Funding, LLC (50.01%; Member)
     Adelanto Solar Holdings, LLC (100%; Sole Member)
      Adelanto Solar II, LLC (100%; Sole Member)
      Adelanto Solar, LLC (100%; Sole Member)
 McCoy CA II, LLC (100%; Sole Member)
   McCoy Solar Holdings, LLC (50.01%; Member)
     McCoy Solar Funding, LLC (100%; Sole Member)
      McCoy Solar, LLC (100%; Sole Member)
        NextEra Desert Center Blythe, LLC (50%; Member)
NextEra Energy Partners Ventures, LLC (100%; Sole Member)
 NEP DC Holdings, LLC (100%; Sole Member)
   Dos Caminos, LLC (50%; Member)
 NET Holdings Management, LLC (100%; Sole Member)
 NextEra Energy Partners Pipelines Holdings, LLC (100%; Sole
 Member)
   NextEra Energy Partners Pipelines, LLC (100% Class A;
   Managing Member)
     Meade Pipeline Investment Holdings, LLC (100%; Sole
     Member)
      Meade Pipeline Investment, LLC (100%; Sole Member)
        Meade Pipeline Co LLC (75%; Managing Member)
        Redwood Meade Pipeline, LLC (100%; Sole Member)
          Redwood Midstream, LLC (90%; Managing Member)
           Redwood Meade Midstream MPC, LLC (100%; Sole
           Member)
             Meade Pipeline Co LLC (15%; Member)
           River Road Interests LLC (100%; Sole Member)
             Meade Pipeline Co LLC (10%; Member)
        Redwood Midstream, LLC (10%; Member)
          Redwood Meade Midstream MPC, LLC (100%; Sole Member)
           Meade Pipeline Co LLC (15%; Member)
          River Road Interests LLC (100%; Sole Member)
           Meade Pipeline Co LLC (10%; Member)
```

```
South Texas Midstream Holdings, LLC (100%; Sole Member)
      South Texas Midstream, LLC (100% Class A; Managing Member)
        NET Midstream, LLC (100%; Sole Member)
          NET General Partners, LLC (100%; Sole Member)
            Eagle Ford Midstream, LP (0.1%; General Partner)
           LaSalle Pipeline, LP (0.1%; General Partner)
           Mission Natural Gas Company, LP (0.1%; General
           Mission Valley Pipeline Company, LP (0.1%; General
           Partner)
           Monument Pipeline, LP (0.1%; General Partner)
           NET Mexico Pipeline, LP (0.1%; General Partner)
             NET Mexico Pipeline Partners, LLC (90%; Member)
           Red Gate Pipeline, LP (0.1%; General Partner)
            South Shore Pipeline L.P. (0.1%; General Partner)
          NET Pipeline Holdings LLC (100%; Sole Member)
           Eagle Ford Midstream, LP (99.9%; Limited Partner)
           LaSalle Pipeline, LP (99.9%; Limited Partner)
           Mission Natural Gas Company, LP (99.9%; Limited
           Partner)
           Mission Valley Pipeline Company, LP (99.9%; Limited
           Partner)
           Monument Pipeline, LP (99.9%; Limited Partner)
           NET Mexico Pipeline, LP (99.9%; Limited Partner)
             NET Mexico Pipeline Partners, LLC (90%; Member)
           Red Gate Pipeline, LP (99.9%; Limited Partner)
            South Shore Pipeline L.P. (99.9%; Limited Partner)
   Palo Duro Wind Portfolio, LLC (100%; Sole Member)
     Palo Duro Wind Project Holdings, LLC (100%; Sole Member)
      Palo Duro Wind Energy, LLC (100%; Class A Member)
        Palo Duro Wind Interconnection Services, LLC (88%;
        Managing Member)
   Shafter Solar Portfolio, LLC (100%; Sole Member)
     Shafter Solar Holdings, LLC (100%; Sole Member)
      Shafter Solar, LLC (100%; Sole Member)
NextEra Energy Partners, LP (59.09933442%; Limited Partner)
 NextEra Energy Operating Partners GP, LLC (100%; Sole Member)
   NextEra Energy Operating Partners, LP (100%; General Partner)
     NextEra Energy US Partners Holdings, LLC (100%; Sole Member)
      Elk City Wind Holdings, LLC (100%; Sole Member)
      Genesis Purchaser Holdings, LLC (100%; Sole Member)
        Genesis Purchaser, LLC (100%; Sole Member)
          Genesis Solar Funding Holdings, LLC (100%; Sole Member)
           Genesis Solar Funding, LLC (100%; Sole Member)
             Genesis Solar Holdings, LLC (31.5131%; Class B
             Member)
               Elk City Wind, LLC (100%; Sole Member)
               Genesis Solar, LLC (100%; Sole Member)
                 NextEra Desert Center Blythe, LLC (50%; Member)
               Golden Plains Class A Holdings, LLC (100%; Sole
               Member)
                 Golden Plains, LLC (100%; Class A Member)
                  Baldwin Wind Energy, LLC (100%; Sole Member)
```

```
(100%; Sole Member)
             Northern Colorado Interconnect, LLC (12.9%;
             Member)
           Northern Colorado Wind Energy Center, LLC
            (100%; Sole Member)
             Northern Colorado Interconnect, LLC (87.1%;
             Managing Member)
           Wilmot Energy Center, LLC (100%; Sole Member)
        Pine Brooke Class A Holdings, LLC (40%; Class C
        Member)
          Pine Brooke, LLC (100%; Class A Member)
           Blue Summit III Wind, LLC (100%; Sole Member)
             Blue Summit Interconnection, LLC (25%;
             Member)
           Harmony Florida Solar, LLC (100%; Sole Member)
           Ponderosa Wind, LLC (100%; Sole Member)
           Saint Solar, LLC (100%; Sole Member)
           Sanford Airport Solar, LLC (100%; Sole Member)
           Soldier Creek Wind, LLC (100%; Sole Member)
           Taylor Creek Solar, LLC (100%; Sole Member)
      Genesis Solar Holdings, LLC (100%; Class A Member)
        Elk City Wind, LLC (100%; Sole Member)
        Genesis Solar, LLC (100%; Sole Member)
          NextEra Desert Center Blythe, LLC (50%; Member)
        Golden Plains Class A Holdings, LLC (100%; Sole
        Member)
          Golden Plains, LLC (100%; Class A Member)
           Baldwin Wind Energy, LLC (100%; Sole Member)
           Northern Colorado Wind Energy Center II, LLC
           (100%; Sole Member)
             Northern Colorado Interconnect, LLC (12.9%;
             Member)
           Northern Colorado Wind Energy Center, LLC
            (100%; Sole Member)
             Northern Colorado Interconnect, LLC (87.1%;
             Managing Member)
           Wilmot Energy Center, LLC (100%; Sole Member)
        Pine Brooke Class A Holdings, LLC (40%; Class C
        Member)
          Pine Brooke, LLC (100%; Class A Member)
           Blue Summit III Wind, LLC (100%; Sole Member)
             Blue Summit Interconnection, LLC (25%;
             Member)
           Harmony Florida Solar, LLC (100%; Sole Member)
           Ponderosa Wind, LLC (100%; Sole Member)
           Saint Solar, LLC (100%; Sole Member)
           Sanford Airport Solar, LLC (100%; Sole Member)
           Soldier Creek Wind, LLC (100%; Sole Member)
           Taylor Creek Solar, LLC (100%; Sole Member)
Mountain Prairie Wind Holdings, LLC (100%; Sole Member)
 Mountain Prairie Wind, LLC (100%; Sole Member)
   Northern Colorado Wind Energy, LLC (100%; Sole Member)
```

Northern Colorado Wind Energy Center II, LLC

```
NextEra Energy Partners Acquisitions, LLC (100%; Sole
Member)
 Baldwin Wind Holdings, LLC (100%; Sole Member)
   Baldwin Wind, LLC (100%; Sole Member)
 Bayhawk Wind Portfolio, LLC (100%; Sole Member)
   Bayhawk Wind Holdings, LLC (100%; Sole Member)
    Bayhawk Wind, LLC (100%; Class A Member)
      Cedar Bluff Wind, LLC (100%; Sole Member)
      Golden Hills Wind, LLC (100%; Sole Member)
        Golden Hills Interconnection, LLC (67.6%; Managing
        Member)
 Golden Plains Funding, LLC (100%; Sole Member)
 Golden West Wind Holdings, LLC (100%; Sole Member)
   Golden West Power Partners, LLC (100%; Class A Member)
 Javelina Wind Funding, LLC (100%; Sole Member)
   Javelina Wind Energy Holdings, LLC (100%; Class A
   Member)
    Javelina Wind Energy, LLC (100%; Sole Member)
      Javelina Interconnection, LLC (55%; Managing Member)
 Mammoth Plains Wind Project Holdings, LLC (100%; Sole
 Member)
   Mammoth Plains Wind Project, LLC (100%; Class A Member)
 Meadowlark Wind Holdings, LLC (100%; Sole Member)
   Meadowlark Wind, LLC (100%; Sole Member)
    FPL Energy Stateline Holdings, L.L.C. (100%; Sole
    Member)
 NEP Renewables Holdings II, LLC (100%; Sole Member)
   NEP Renewables II, LLC (100% Class A; Managing Member)
     Ashtabula Wind II, LLC (100%; Sole Member)
    Ashtabula Wind III, LLC (100%; Sole Member)
    FPL Energy Vansycle L.L.C. (100%; Sole Member)
     Garden Wind, LLC (100%; Sole Member)
    Perrin Ranch Wind, LLC (100%; Sole Member)
    Rosmar Portfolio, LLC (100%; Sole Member)
      Rosmar Holdings, LLC (100% Class C; Member)
        Marshall Solar, LLC (100%; Sole Member)
        Roswell Solar, LLC (100%; Sole Member)
          Roswell Solar Holdings, LLC (100%; Sole Member)
     SSSS Holdings, LLC (100%; Sole Member)
      Silver State South Solar, LLC (49.99%; Managing
      Member)
        Silver State Solar Power South, LLC (100%; Sole
        Member)
     Tuscola Bay Wind, LLC (100%; Sole Member)
    White Oak Energy Holdings, LLC (100%; Sole Member)
      White Oak Energy LLC (100%; Sole Member)
 NEP Renewables Holdings, LLC (100%; Sole Member)
   NEP Renewables, LLC (100% Class A; Managing Member)
     Breckinridge Wind Class A Holdings, LLC (100%; Sole
    Member)
      Breckinridge Wind Project, LLC (100%; Class A
     Carousel Wind Holdings, LLC (100%; Sole Member)
```

```
Monarch Wind Holdings, LLC (100%; Sole Member)
      Monarch Wind, LLC (100%; Class A Member)
        Javelina Wind Holdings II, LLC (100%; Sole Member)
          Javelina Wind Energy II, LLC (100%; Sole Member)
            Javelina Interconnection, LLC (45%; Member)
        Rush Springs Wind Energy, LLC (100%; Sole Member)
     Mountain View Solar Holdings, LLC (100%; Sole Member)
      Mountain View Solar, LLC (100%; Sole Member)
     Pacific Plains Wind Class A Holdings, LLC (100%; Sole
     Member)
      Pacific Plains Wind, LLC (100%; Class A Member)
        Cottonwood Wind Project Holdings, LLC (100%; Sole
          Cottonwood Wind Project, LLC (100%; Sole Member)
        Golden Hills North Wind, LLC (100%; Sole Member)
          Golden Hills Interconnection, LLC (32.4%; Member)
        NextEra Energy Bluff Point, LLC (100%; Sole
     Palomino Wind Holdings, LLC (100%; Sole Member)
      Palomino Wind, LLC (100%; Class A Member)
        Kingman Wind Energy I, LLC (100%; Sole Member)
        Kingman Wind Energy II, LLC (100%; Sole Member)
        Prairie View Wind Holdings, LLC (100%; Sole
        Member)
          Ninnescah Wind Energy LLC (100%; Sole Member)
 NextEra Desert Sunlight Holdings, LLC (99.8%; Member)
   Desert Sunlight Investment Holdings, LLC (50%; Managing
   Member)
     Desert Sunlight Holdings, LLC (100%; Sole Member)
      Desert Sunlight 250, LLC (100%; Sole Member)
      Desert Sunlight 300, LLC (100%; Sole Member)
 Nokota Wind Holdings, LLC (100%; Sole Member)
   Nokota Wind, LLC (100%; Class A Member)
     Brady Wind II, LLC (100%; Sole Member)
      Brady Interconnection, LLC (50%; Member)
     Brady Wind, LLC (100%; Sole Member)
      Brady Interconnection, LLC (50%; Managing Member)
 Seiling Wind Investments, LLC (100%; Sole Member)
   Seiling Wind Holdings, LLC (100%; Sole Member)
     Seiling Wind Portfolio, LLC (100%; Class A Member)
      Seiling Wind II, LLC (100%; Sole Member)
        Seiling Wind Interconnection Services, LLC (33%;
        Member)
      Seiling Wind, LLC (100%; Sole Member)
        Seiling Wind Interconnection Services, LLC (67%;
        Managing Member)
NextEra Energy Partners Constructors, LLC (100%; Sole
Member)
NextEra Energy Partners Solar Acquisitions, LLC (100%; Sole
Member)
 Adelanto CA II, LLC (100%; Sole Member)
   Adelanto Solar Funding, LLC (50.01%; Member)
```

Carousel Wind Farm, LLC (100%; Class A Member)

```
Adelanto Solar Holdings, LLC (100%; Sole Member)
      Adelanto Solar II, LLC (100%; Sole Member)
      Adelanto Solar, LLC (100%; Sole Member)
 McCoy CA II, LLC (100%; Sole Member)
   McCoy Solar Holdings, LLC (50.01%; Member)
    McCoy Solar Funding, LLC (100%; Sole Member)
      McCoy Solar, LLC (100%; Sole Member)
        NextEra Desert Center Blythe, LLC (50%; Member)
NextEra Energy Partners Ventures, LLC (100%; Sole Member)
 NEP DC Holdings, LLC (100%; Sole Member)
   Dos Caminos, LLC (50%; Member)
 NET Holdings Management, LLC (100%; Sole Member)
 NextEra Energy Partners Pipelines Holdings, LLC (100%;
 Sole Member)
   NextEra Energy Partners Pipelines, LLC (100% Class A;
   Managing Member)
    Meade Pipeline Investment Holdings, LLC (100%; Sole
    Member)
      Meade Pipeline Investment, LLC (100%; Sole Member)
        Meade Pipeline Co LLC (75%; Managing Member)
        Redwood Meade Pipeline, LLC (100%; Sole Member)
          Redwood Midstream, LLC (90%; Managing Member)
           Redwood Meade Midstream MPC, LLC (100%; Sole
           Member)
             Meade Pipeline Co LLC (15%; Member)
           River Road Interests LLC (100%; Sole Member)
             Meade Pipeline Co LLC (10%; Member)
        Redwood Midstream, LLC (10%; Member)
          Redwood Meade Midstream MPC, LLC (100%; Sole
           Meade Pipeline Co LLC (15%; Member)
          River Road Interests LLC (100%; Sole Member)
           Meade Pipeline Co LLC (10%; Member)
 South Texas Midstream Holdings, LLC (100%; Sole Member)
   South Texas Midstream, LLC (100% Class A; Managing
    NET Midstream, LLC (100%; Sole Member)
      NET General Partners, LLC (100%; Sole Member)
        Eagle Ford Midstream, LP (0.1%; General Partner)
        LaSalle Pipeline, LP (0.1%; General Partner)
        Mission Natural Gas Company, LP (0.1%; General
        Partner)
        Mission Valley Pipeline Company, LP (0.1%; General
        Partner)
        Monument Pipeline, LP (0.1%; General Partner)
        NET Mexico Pipeline, LP (0.1%; General Partner)
          NET Mexico Pipeline Partners, LLC (90%; Member)
        Red Gate Pipeline, LP (0.1%; General Partner)
        South Shore Pipeline L.P. (0.1%; General Partner)
      NET Pipeline Holdings LLC (100%; Sole Member)
        Eagle Ford Midstream, LP (99.9%; Limited Partner)
        LaSalle Pipeline, LP (99.9%; Limited Partner)
        Mission Natural Gas Company, LP (99.9%; Limited
        Partner)
        Mission Valley Pipeline Company, LP (99.9%;
        Limited Partner)
```

```
Monument Pipeline, LP (99.9%; Limited Partner)
             NET Mexico Pipeline, LP (99.9%; Limited Partner)
               NET Mexico Pipeline Partners, LLC (90%; Member)
             Red Gate Pipeline, LP (99.9%; Limited Partner)
             South Shore Pipeline L.P. (99.9%; Limited Partner)
     Palo Duro Wind Portfolio, LLC (100%; Sole Member)
      Palo Duro Wind Project Holdings, LLC (100%; Sole Member)
        Palo Duro Wind Energy, LLC (100%; Class A Member)
          Palo Duro Wind Interconnection Services, LLC (88%;
          Managing Member)
     Shafter Solar Portfolio, LLC (100%; Sole Member)
      Shafter Solar Holdings, LLC (100%; Sole Member)
        Shafter Solar, LLC (100%; Sole Member)
NextEra Energy Operating Partners, LP (Limited Partner)
 NextEra Energy US Partners Holdings, LLC (100%; Sole Member)
   Elk City Wind Holdings, LLC (100%; Sole Member)
   Genesis Purchaser Holdings, LLC (100%; Sole Member)
     Genesis Purchaser, LLC (100%; Sole Member)
      Genesis Solar Funding Holdings, LLC (100%; Sole Member)
        Genesis Solar Funding, LLC (100%; Sole Member)
          Genesis Solar Holdings, LLC (31.5131%; Class B Member)
           Elk City Wind, LLC (100%; Sole Member)
           Genesis Solar, LLC (100%; Sole Member)
             NextEra Desert Center Blythe, LLC (50%; Member)
           Golden Plains Class A Holdings, LLC (100%; Sole
             Golden Plains, LLC (100%; Class A Member)
               Baldwin Wind Energy, LLC (100%; Sole Member)
               Northern Colorado Wind Energy Center II, LLC
               (100%; Sole Member)
                Northern Colorado Interconnect, LLC (12.9%;
                Member)
               Northern Colorado Wind Energy Center, LLC (100%;
               Sole Member)
                Northern Colorado Interconnect, LLC (87.1%;
                Managing Member)
               Wilmot Energy Center, LLC (100%; Sole Member)
           Pine Brooke Class A Holdings, LLC (40%; Class C
             Pine Brooke, LLC (100%; Class A Member)
               Blue Summit III Wind, LLC (100%; Sole Member)
                Blue Summit Interconnection, LLC (25%; Member)
               Harmony Florida Solar, LLC (100%; Sole Member)
               Ponderosa Wind, LLC (100%; Sole Member)
               Saint Solar, LLC (100%; Sole Member)
               Sanford Airport Solar, LLC (100%; Sole Member)
               Soldier Creek Wind, LLC (100%; Sole Member)
               Taylor Creek Solar, LLC (100%; Sole Member)
          Genesis Solar Holdings, LLC (100%; Class A Member)
           Elk City Wind, LLC (100%; Sole Member)
           Genesis Solar, LLC (100%; Sole Member)
             NextEra Desert Center Blythe, LLC (50%; Member)
```

```
Golden Plains Class A Holdings, LLC (100%; Sole
        Member)
          Golden Plains, LLC (100%; Class A Member)
           Baldwin Wind Energy, LLC (100%; Sole Member)
           Northern Colorado Wind Energy Center II, LLC
            (100%; Sole Member)
             Northern Colorado Interconnect, LLC (12.9%;
           Northern Colorado Wind Energy Center, LLC (100%;
           Sole Member)
             Northern Colorado Interconnect, LLC (87.1%;
             Managing Member)
           Wilmot Energy Center, LLC (100%; Sole Member)
        Pine Brooke Class A Holdings, LLC (40%; Class C
          Pine Brooke, LLC (100%; Class A Member)
           Blue Summit III Wind, LLC (100%; Sole Member)
             Blue Summit Interconnection, LLC (25%; Member)
           Harmony Florida Solar, LLC (100%; Sole Member)
           Ponderosa Wind, LLC (100%; Sole Member)
           Saint Solar, LLC (100%; Sole Member)
           Sanford Airport Solar, LLC (100%; Sole Member)
           Soldier Creek Wind, LLC (100%; Sole Member)
           Taylor Creek Solar, LLC (100%; Sole Member)
Mountain Prairie Wind Holdings, LLC (100%; Sole Member)
 Mountain Prairie Wind, LLC (100%; Sole Member)
   Northern Colorado Wind Energy, LLC (100%; Sole Member)
NextEra Energy Partners Acquisitions, LLC (100%; Sole
 Baldwin Wind Holdings, LLC (100%; Sole Member)
   Baldwin Wind, LLC (100%; Sole Member)
 Bayhawk Wind Portfolio, LLC (100%; Sole Member)
   Bayhawk Wind Holdings, LLC (100%; Sole Member)
     Bayhawk Wind, LLC (100%; Class A Member)
      Cedar Bluff Wind, LLC (100%; Sole Member)
      Golden Hills Wind, LLC (100%; Sole Member)
        Golden Hills Interconnection, LLC (67.6%; Managing
        Member)
 Golden Plains Funding, LLC (100%; Sole Member)
 Golden West Wind Holdings, LLC (100%; Sole Member)
   Golden West Power Partners, LLC (100%; Class A Member)
 Javelina Wind Funding, LLC (100%; Sole Member)
   Javelina Wind Energy Holdings, LLC (100%; Class A Member)
     Javelina Wind Energy, LLC (100%; Sole Member)
      Javelina Interconnection, LLC (55%; Managing Member)
 Mammoth Plains Wind Project Holdings, LLC (100%; Sole
 Member)
   Mammoth Plains Wind Project, LLC (100%; Class A Member)
 Meadowlark Wind Holdings, LLC (100%; Sole Member)
   Meadowlark Wind, LLC (100%; Sole Member)
     FPL Energy Stateline Holdings, L.L.C. (100%; Sole
     Member)
 NEP Renewables Holdings II, LLC (100%; Sole Member)
```

```
NEP Renewables II, LLC (100% Class A; Managing Member)
   Ashtabula Wind II, LLC (100%; Sole Member)
   Ashtabula Wind III, LLC (100%; Sole Member)
   FPL Energy Vansycle L.L.C. (100%; Sole Member)
   Garden Wind, LLC (100%; Sole Member)
   Perrin Ranch Wind, LLC (100%; Sole Member)
   Rosmar Portfolio, LLC (100%; Sole Member)
    Rosmar Holdings, LLC (100% Class C; Member)
      Marshall Solar, LLC (100%; Sole Member)
      Roswell Solar, LLC (100%; Sole Member)
        Roswell Solar Holdings, LLC (100%; Sole Member)
   SSSS Holdings, LLC (100%; Sole Member)
     Silver State South Solar, LLC (49.99%; Managing
    Member)
      Silver State Solar Power South, LLC (100%; Sole
      Member)
   Tuscola Bay Wind, LLC (100%; Sole Member)
   White Oak Energy Holdings, LLC (100%; Sole Member)
     White Oak Energy LLC (100%; Sole Member)
NEP Renewables Holdings, LLC (100%; Sole Member)
 NEP Renewables, LLC (100% Class A; Managing Member)
   Breckinridge Wind Class A Holdings, LLC (100%; Sole
   Member)
    Breckinridge Wind Project, LLC (100%; Class A Member)
   Carousel Wind Holdings, LLC (100%; Sole Member)
     Carousel Wind Farm, LLC (100%; Class A Member)
   Monarch Wind Holdings, LLC (100%; Sole Member)
    Monarch Wind, LLC (100%; Class A Member)
      Javelina Wind Holdings II, LLC (100%; Sole Member)
        Javelina Wind Energy II, LLC (100%; Sole Member)
          Javelina Interconnection, LLC (45%; Member)
      Rush Springs Wind Energy, LLC (100%; Sole Member)
   Mountain View Solar Holdings, LLC (100%; Sole Member)
    Mountain View Solar, LLC (100%; Sole Member)
   Pacific Plains Wind Class A Holdings, LLC (100%; Sole
   Member)
    Pacific Plains Wind, LLC (100%; Class A Member)
      Cottonwood Wind Project Holdings, LLC (100%; Sole
      Member)
        Cottonwood Wind Project, LLC (100%; Sole Member)
      Golden Hills North Wind, LLC (100%; Sole Member)
        Golden Hills Interconnection, LLC (32.4%; Member)
      NextEra Energy Bluff Point, LLC (100%; Sole Member)
   Palomino Wind Holdings, LLC (100%; Sole Member)
     Palomino Wind, LLC (100%; Class A Member)
      Kingman Wind Energy I, LLC (100%; Sole Member)
      Kingman Wind Energy II, LLC (100%; Sole Member)
      Prairie View Wind Holdings, LLC (100%; Sole Member)
        Ninnescah Wind Energy LLC (100%; Sole Member)
NextEra Desert Sunlight Holdings, LLC (99.8%; Member)
 Desert Sunlight Investment Holdings, LLC (50%; Managing
 Member)
```

```
Desert Sunlight Holdings, LLC (100%; Sole Member)
      Desert Sunlight 250, LLC (100%; Sole Member)
      Desert Sunlight 300, LLC (100%; Sole Member)
 Nokota Wind Holdings, LLC (100%; Sole Member)
   Nokota Wind, LLC (100%; Class A Member)
     Brady Wind II, LLC (100%; Sole Member)
      Brady Interconnection, LLC (50%; Member)
     Brady Wind, LLC (100%; Sole Member)
      Brady Interconnection, LLC (50%; Managing Member)
 Seiling Wind Investments, LLC (100%; Sole Member)
   Seiling Wind Holdings, LLC (100%; Sole Member)
     Seiling Wind Portfolio, LLC (100%; Class A Member)
      Seiling Wind II, LLC (100%; Sole Member)
        Seiling Wind Interconnection Services, LLC (33%;
        Member)
      Seiling Wind, LLC (100%; Sole Member)
        Seiling Wind Interconnection Services, LLC (67%;
        Managing Member)
NextEra Energy Partners Constructors, LLC (100%; Sole
Member)
NextEra Energy Partners Solar Acquisitions, LLC (100%; Sole
 Adelanto CA II, LLC (100%; Sole Member)
   Adelanto Solar Funding, LLC (50.01%; Member)
     Adelanto Solar Holdings, LLC (100%; Sole Member)
      Adelanto Solar II, LLC (100%; Sole Member)
      Adelanto Solar, LLC (100%; Sole Member)
 McCoy CA II, LLC (100%; Sole Member)
   McCoy Solar Holdings, LLC (50.01%; Member)
     McCoy Solar Funding, LLC (100%; Sole Member)
      McCoy Solar, LLC (100%; Sole Member)
        NextEra Desert Center Blythe, LLC (50%; Member)
NextEra Energy Partners Ventures, LLC (100%; Sole Member)
 NEP DC Holdings, LLC (100%; Sole Member)
   Dos Caminos, LLC (50%; Member)
 NET Holdings Management, LLC (100%; Sole Member)
 NextEra Energy Partners Pipelines Holdings, LLC (100%; Sole
   NextEra Energy Partners Pipelines, LLC (100% Class A;
   Managing Member)
     Meade Pipeline Investment Holdings, LLC (100%; Sole
     Member)
      Meade Pipeline Investment, LLC (100%; Sole Member)
        Meade Pipeline Co LLC (75%; Managing Member)
        Redwood Meade Pipeline, LLC (100%; Sole Member)
          Redwood Midstream, LLC (90%; Managing Member)
           Redwood Meade Midstream MPC, LLC (100%; Sole
           Member)
             Meade Pipeline Co LLC (15%; Member)
           River Road Interests LLC (100%; Sole Member)
             Meade Pipeline Co LLC (10%; Member)
        Redwood Midstream, LLC (10%; Member)
          Redwood Meade Midstream MPC, LLC (100%; Sole
          Member)
```

```
Meade Pipeline Co LLC (15%; Member)
             River Road Interests LLC (100%; Sole Member)
               Meade Pipeline Co LLC (10%; Member)
     South Texas Midstream Holdings, LLC (100%; Sole Member)
      South Texas Midstream, LLC (100% Class A; Managing
        NET Midstream, LLC (100%; Sole Member)
          NET General Partners, LLC (100%; Sole Member)
           Eagle Ford Midstream, LP (0.1%; General Partner)
           LaSalle Pipeline, LP (0.1%; General Partner)
           Mission Natural Gas Company, LP (0.1%; General
           Partner)
           Mission Valley Pipeline Company, LP (0.1%; General
           Partner)
           Monument Pipeline, LP (0.1%; General Partner)
           NET Mexico Pipeline, LP (0.1%; General Partner)
             NET Mexico Pipeline Partners, LLC (90%; Member)
           Red Gate Pipeline, LP (0.1%; General Partner)
           South Shore Pipeline L.P. (0.1%; General Partner)
          NET Pipeline Holdings LLC (100%; Sole Member)
           Eagle Ford Midstream, LP (99.9%; Limited Partner)
           LaSalle Pipeline, LP (99.9%; Limited Partner)
           Mission Natural Gas Company, LP (99.9%; Limited
           Partner)
           Mission Valley Pipeline Company, LP (99.9%; Limited
           Partner)
           Monument Pipeline, LP (99.9%; Limited Partner)
           NET Mexico Pipeline, LP (99.9%; Limited Partner)
             NET Mexico Pipeline Partners, LLC (90%; Member)
           Red Gate Pipeline, LP (99.9%; Limited Partner)
           South Shore Pipeline L.P. (99.9%; Limited Partner)
   Palo Duro Wind Portfolio, LLC (100%; Sole Member)
     Palo Duro Wind Project Holdings, LLC (100%; Sole Member)
      Palo Duro Wind Energy, LLC (100%; Class A Member)
        Palo Duro Wind Interconnection Services, LLC (88%;
        Managing Member)
   Shafter Solar Portfolio, LLC (100%; Sole Member)
     Shafter Solar Holdings, LLC (100%; Sole Member)
      Shafter Solar, LLC (100%; Sole Member)
NextEra Energy Operating Partners, LP (Limited Partner)
 NextEra Energy US Partners Holdings, LLC (100%; Sole Member)
   Elk City Wind Holdings, LLC (100%; Sole Member)
   Genesis Purchaser Holdings, LLC (100%; Sole Member)
     Genesis Purchaser, LLC (100%; Sole Member)
      Genesis Solar Funding Holdings, LLC (100%; Sole Member)
        Genesis Solar Funding, LLC (100%; Sole Member)
          Genesis Solar Holdings, LLC (31.5131%; Class B Member)
           Elk City Wind, LLC (100%; Sole Member)
           Genesis Solar, LLC (100%; Sole Member)
             NextEra Desert Center Blythe, LLC (50%; Member)
           Golden Plains Class A Holdings, LLC (100%; Sole
           Member)
             Golden Plains, LLC (100%; Class A Member)
               Baldwin Wind Energy, LLC (100%; Sole Member)
```

```
Northern Colorado Wind Energy Center II, LLC
            (100%; Sole Member)
             Northern Colorado Interconnect, LLC (12.9%;
           Northern Colorado Wind Energy Center, LLC (100%;
           Sole Member)
             Northern Colorado Interconnect, LLC (87.1%;
             Managing Member)
           Wilmot Energy Center, LLC (100%; Sole Member)
        Pine Brooke Class A Holdings, LLC (40%; Class C
        Member)
          Pine Brooke, LLC (100%; Class A Member)
           Blue Summit III Wind, LLC (100%; Sole Member)
             Blue Summit Interconnection, LLC (25%; Member)
           Harmony Florida Solar, LLC (100%; Sole Member)
           Ponderosa Wind, LLC (100%; Sole Member)
           Saint Solar, LLC (100%; Sole Member)
           Sanford Airport Solar, LLC (100%; Sole Member)
           Soldier Creek Wind, LLC (100%; Sole Member)
           Taylor Creek Solar, LLC (100%; Sole Member)
      Genesis Solar Holdings, LLC (100%; Class A Member)
        Elk City Wind, LLC (100%; Sole Member)
        Genesis Solar, LLC (100%; Sole Member)
          NextEra Desert Center Blythe, LLC (50%; Member)
        Golden Plains Class A Holdings, LLC (100%; Sole
        Member)
          Golden Plains, LLC (100%; Class A Member)
           Baldwin Wind Energy, LLC (100%; Sole Member)
           Northern Colorado Wind Energy Center II, LLC
            (100%; Sole Member)
             Northern Colorado Interconnect, LLC (12.9%;
           Northern Colorado Wind Energy Center, LLC (100%;
           Sole Member)
             Northern Colorado Interconnect, LLC (87.1%;
             Managing Member)
           Wilmot Energy Center, LLC (100%; Sole Member)
        Pine Brooke Class A Holdings, LLC (40%; Class C
        Member)
          Pine Brooke, LLC (100%; Class A Member)
           Blue Summit III Wind, LLC (100%; Sole Member)
             Blue Summit Interconnection, LLC (25%; Member)
           Harmony Florida Solar, LLC (100%; Sole Member)
           Ponderosa Wind, LLC (100%; Sole Member)
           Saint Solar, LLC (100%; Sole Member)
           Sanford Airport Solar, LLC (100%; Sole Member)
           Soldier Creek Wind, LLC (100%; Sole Member)
           Taylor Creek Solar, LLC (100%; Sole Member)
Mountain Prairie Wind Holdings, LLC (100%; Sole Member)
 Mountain Prairie Wind, LLC (100%; Sole Member)
   Northern Colorado Wind Energy, LLC (100%; Sole Member)
NextEra Energy Partners Acquisitions, LLC (100%; Sole
Member)
 Baldwin Wind Holdings, LLC (100%; Sole Member)
```

```
Baldwin Wind, LLC (100%; Sole Member)
Bayhawk Wind Portfolio, LLC (100%; Sole Member)
 Bayhawk Wind Holdings, LLC (100%; Sole Member)
   Bayhawk Wind, LLC (100%; Class A Member)
     Cedar Bluff Wind, LLC (100%; Sole Member)
     Golden Hills Wind, LLC (100%; Sole Member)
      Golden Hills Interconnection, LLC (67.6%; Managing
      Member)
Golden Plains Funding, LLC (100%; Sole Member)
Golden West Wind Holdings, LLC (100%; Sole Member)
 Golden West Power Partners, LLC (100%; Class A Member)
Javelina Wind Funding, LLC (100%; Sole Member)
 Javelina Wind Energy Holdings, LLC (100%; Class A Member)
   Javelina Wind Energy, LLC (100%; Sole Member)
     Javelina Interconnection, LLC (55%; Managing Member)
Mammoth Plains Wind Project Holdings, LLC (100%; Sole
Member)
 Mammoth Plains Wind Project, LLC (100%; Class A Member)
Meadowlark Wind Holdings, LLC (100%; Sole Member)
 Meadowlark Wind, LLC (100%; Sole Member)
   FPL Energy Stateline Holdings, L.L.C. (100%; Sole
   Member)
NEP Renewables Holdings II, LLC (100%; Sole Member)
 NEP Renewables II, LLC (100% Class A; Managing Member)
   Ashtabula Wind II, LLC (100%; Sole Member)
   Ashtabula Wind III, LLC (100%; Sole Member)
   FPL Energy Vansycle L.L.C. (100%; Sole Member)
   Garden Wind, LLC (100%; Sole Member)
   Perrin Ranch Wind, LLC (100%; Sole Member)
   Rosmar Portfolio, LLC (100%; Sole Member)
     Rosmar Holdings, LLC (100% Class C; Member)
      Marshall Solar, LLC (100%; Sole Member)
      Roswell Solar, LLC (100%; Sole Member)
        Roswell Solar Holdings, LLC (100%; Sole Member)
   SSSS Holdings, LLC (100%; Sole Member)
     Silver State South Solar, LLC (49.99%; Managing
     Member)
      Silver State Solar Power South, LLC (100%; Sole
      Member)
   Tuscola Bay Wind, LLC (100%; Sole Member)
   White Oak Energy Holdings, LLC (100%; Sole Member)
     White Oak Energy LLC (100%; Sole Member)
NEP Renewables Holdings, LLC (100%; Sole Member)
 NEP Renewables, LLC (100% Class A; Managing Member)
   Breckinridge Wind Class A Holdings, LLC (100%; Sole
   Member)
     Breckinridge Wind Project, LLC (100%; Class A Member)
   Carousel Wind Holdings, LLC (100%; Sole Member)
     Carousel Wind Farm, LLC (100%; Class A Member)
   Monarch Wind Holdings, LLC (100%; Sole Member)
```

```
Monarch Wind, LLC (100%; Class A Member)
        Javelina Wind Holdings II, LLC (100%; Sole Member)
          Javelina Wind Energy II, LLC (100%; Sole Member)
           Javelina Interconnection, LLC (45%; Member)
        Rush Springs Wind Energy, LLC (100%; Sole Member)
     Mountain View Solar Holdings, LLC (100%; Sole Member)
      Mountain View Solar, LLC (100%; Sole Member)
     Pacific Plains Wind Class A Holdings, LLC (100%; Sole
     Member)
      Pacific Plains Wind, LLC (100%; Class A Member)
        Cottonwood Wind Project Holdings, LLC (100%; Sole
        Member)
          Cottonwood Wind Project, LLC (100%; Sole Member)
        Golden Hills North Wind, LLC (100%; Sole Member)
          Golden Hills Interconnection, LLC (32.4%; Member)
        NextEra Energy Bluff Point, LLC (100%; Sole Member)
     Palomino Wind Holdings, LLC (100%; Sole Member)
      Palomino Wind, LLC (100%; Class A Member)
        Kingman Wind Energy I, LLC (100%; Sole Member)
        Kingman Wind Energy II, LLC (100%; Sole Member)
        Prairie View Wind Holdings, LLC (100%; Sole Member)
          Ninnescah Wind Energy LLC (100%; Sole Member)
 NextEra Desert Sunlight Holdings, LLC (99.8%; Member)
   Desert Sunlight Investment Holdings, LLC (50%; Managing
   Member)
    Desert Sunlight Holdings, LLC (100%; Sole Member)
      Desert Sunlight 250, LLC (100%; Sole Member)
      Desert Sunlight 300, LLC (100%; Sole Member)
 Nokota Wind Holdings, LLC (100%; Sole Member)
   Nokota Wind, LLC (100%; Class A Member)
     Brady Wind II, LLC (100%; Sole Member)
      Brady Interconnection, LLC (50%; Member)
     Brady Wind, LLC (100%; Sole Member)
      Brady Interconnection, LLC (50%; Managing Member)
 Seiling Wind Investments, LLC (100%; Sole Member)
   Seiling Wind Holdings, LLC (100%; Sole Member)
     Seiling Wind Portfolio, LLC (100%; Class A Member)
      Seiling Wind II, LLC (100%; Sole Member)
        Seiling Wind Interconnection Services, LLC (33%;
        Member)
      Seiling Wind, LLC (100%; Sole Member)
        Seiling Wind Interconnection Services, LLC (67%;
        Managing Member)
NextEra Energy Partners Constructors, LLC (100%; Sole
NextEra Energy Partners Solar Acquisitions, LLC (100%; Sole
Member)
 Adelanto CA II, LLC (100%; Sole Member)
   Adelanto Solar Funding, LLC (50.01%; Member)
     Adelanto Solar Holdings, LLC (100%; Sole Member)
      Adelanto Solar II, LLC (100%; Sole Member)
      Adelanto Solar, LLC (100%; Sole Member)
 McCoy CA II, LLC (100%; Sole Member)
```

```
McCoy Solar Holdings, LLC (50.01%; Member)
     McCoy Solar Funding, LLC (100%; Sole Member)
      McCoy Solar, LLC (100%; Sole Member)
        NextEra Desert Center Blythe, LLC (50%; Member)
NextEra Energy Partners Ventures, LLC (100%; Sole Member)
 NEP DC Holdings, LLC (100%; Sole Member)
   Dos Caminos, LLC (50%; Member)
 NET Holdings Management, LLC (100%; Sole Member)
 NextEra Energy Partners Pipelines Holdings, LLC (100%; Sole
   NextEra Energy Partners Pipelines, LLC (100% Class A;
   Managing Member)
     Meade Pipeline Investment Holdings, LLC (100%; Sole
     Member)
      Meade Pipeline Investment, LLC (100%; Sole Member)
        Meade Pipeline Co LLC (75%; Managing Member)
        Redwood Meade Pipeline, LLC (100%; Sole Member)
          Redwood Midstream, LLC (90%; Managing Member)
           Redwood Meade Midstream MPC, LLC (100%; Sole
           Member)
             Meade Pipeline Co LLC (15%; Member)
           River Road Interests LLC (100%; Sole Member)
             Meade Pipeline Co LLC (10%; Member)
        Redwood Midstream, LLC (10%; Member)
          Redwood Meade Midstream MPC, LLC (100%; Sole
          Member)
           Meade Pipeline Co LLC (15%; Member)
          River Road Interests LLC (100%; Sole Member)
           Meade Pipeline Co LLC (10%; Member)
 South Texas Midstream Holdings, LLC (100%; Sole Member)
   South Texas Midstream, LLC (100% Class A; Managing
     NET Midstream, LLC (100%; Sole Member)
      NET General Partners, LLC (100%; Sole Member)
        Eagle Ford Midstream, LP (0.1%; General Partner)
        LaSalle Pipeline, LP (0.1%; General Partner)
        Mission Natural Gas Company, LP (0.1%; General
        Mission Valley Pipeline Company, LP (0.1%; General
        Monument Pipeline, LP (0.1%; General Partner)
        NET Mexico Pipeline, LP (0.1%; General Partner)
          NET Mexico Pipeline Partners, LLC (90%; Member)
        Red Gate Pipeline, LP (0.1%; General Partner)
        South Shore Pipeline L.P. (0.1%; General Partner)
      NET Pipeline Holdings LLC (100%; Sole Member)
        Eagle Ford Midstream, LP (99.9%; Limited Partner)
        LaSalle Pipeline, LP (99.9%; Limited Partner)
        Mission Natural Gas Company, LP (99.9%; Limited
        Partner)
        Mission Valley Pipeline Company, LP (99.9%; Limited
        Partner)
        Monument Pipeline, LP (99.9%; Limited Partner)
        NET Mexico Pipeline, LP (99.9%; Limited Partner)
          NET Mexico Pipeline Partners, LLC (90%; Member)
        Red Gate Pipeline, LP (99.9%; Limited Partner)
```

```
South Shore Pipeline L.P. (99.9%; Limited Partner)
      Palo Duro Wind Portfolio, LLC (100%; Sole Member)
        Palo Duro Wind Project Holdings, LLC (100%; Sole Member)
          Palo Duro Wind Energy, LLC (100%; Class A Member)
           Palo Duro Wind Interconnection Services, LLC (88%;
           Managing Member)
      Shafter Solar Portfolio, LLC (100%; Sole Member)
        Shafter Solar Holdings, LLC (100%; Sole Member)
          Shafter Solar, LLC (100%; Sole Member)
NextEra Energy NextBridge Holdings GP, LLC (100%; Sole Member)
 NextEra Energy NextBridge Holdings GP, ULC (100%; Shareholder)
   NextEra Energy Nextbridge Holdings, LP (0.0001%; General
   Partner)
     NextEra Energy NextBridge Holding, ULC (100%; Shareholder)
      NextBridge Infrastructure LP (50%; Limited Partner)
NextEra Energy Nextbridge Holdings, LP (99.9999%; Limited Partner)
 NextEra Energy NextBridge Holding, ULC (100%; Shareholder)
   NextBridge Infrastructure LP (50%; Limited Partner)
NextEra Energy UCT Holding, Inc. (100%; Shareholder)
 Upper Canada Transmission, Inc. (50%; Shareholder)
   NextBridge Infrastructure LP (100%; General Partner)
Northpoint I Wind GP, Inc. (100%; Shareholder)
 Northpoint I Wind, LP (0.0001%; General Partner)
Northpoint I Wind LP, ULC (100%; Shareholder)
 Northpoint I Wind, LP (89.9999%; Limited Partner)
Northpoint II Wind GP, Inc. (100%; Shareholder)
 Northpoint II Wind, LP (0.0001%; General Partner)
Northpoint II Wind LP, ULC (100%; Shareholder)
 Northpoint II Wind, LP (89.9999%; Limited Partner)
Parry Energy Storage GP, LLC (100%; Sole Member)
 Parry Energy Storage GP, ULC (100%; Shareholder)
   Parry Energy Storage, LP (0.0001%; General Partner)
Parry Energy Storage LP, ULC (100%; Shareholder)
 Parry Energy Storage, LP (99.9999%; Limited Partner)
Pubnico Point GP, Inc. (100%; Shareholder)
 Pubnico Point, LP (0.01%; General Partner)
Red Deer Solar GP, Inc. (100%; Shareholder)
 Red Deer Solar, LP (0.0001%; General Partner)
Red Deer Solar LP, ULC (100%; Shareholder)
 Red Deer Solar, LP (99.9999%; Limited Partner)
Swift Wind GP, Inc. (100%; Shareholder)
 Swift Wind, LP (0.0001%; General Partner)
Swift Wind LP, ULC (100%; Shareholder)
 Swift Wind, LP (99.9999%; Limited Partner)
Thames Solar GP, Inc. (100%; Shareholder)
 Thames Solar, LP (0.0001%; General Partner)
Thames Solar LP, ULC (100%; Shareholder)
 Thames Solar, LP (99.9999%; Limited Partner)
Trout Lake I Solar GP, Inc. (100%; Shareholder)
 Trout Lake I Solar, LP (0.0001%; General Partner)
Trout Lake I Solar LP, ULC (100%; Shareholder)
 Trout Lake I Solar, LP (89.9999%; Limited Partner)
Trout Lake II Solar GP, Inc. (100%; Shareholder)
```

```
Trout Lake II Solar, LP (0.0001%; General Partner)
   Trout Lake II Solar LP, ULC (100%; Shareholder)
     Trout Lake II Solar, LP (99.9999%; Limited Partner)
   Trout Lake III Solar GP, Inc. (100%; Shareholder)
     Trout Lake III Solar, LP (0.0001%; General Partner)
   Trout Lake III Solar LP, ULC (100%; Shareholder)
     Trout Lake III Solar, LP (99.9999%; Limited Partner)
   Zephyrus Wind GP, Inc. (100%; Shareholder)
     Zephyrus Wind, LP (0.0001%; General Partner)
   Zephyrus Wind LP, ULC (100%; Shareholder)
     Zephyrus Wind, LP (99.9999%; Limited Partner)
NextEra Energy Canada, LP (99.9999%; Limited Partner)
 Aquilo Holdings LP, ULC (100%; Shareholder)
   Aquilo LP, ULC (100%; Shareholder)
     Mount Copper, LP (99.99%; Limited Partner)
     Pubnico Point Wind Farm Inc. (100%; Shareholder)
     Pubnico Point, LP (99.99%; Limited Partner)
 Battersea Solar GP, Inc. (100%; Shareholder)
   Battersea Solar, LP (0.0001%; General Partner)
 Battersea Solar LP, ULC (100%; Shareholder)
   Battersea Solar, LP (89.9999%; Limited Partner)
 Buffalo Trail Solar GP, Inc. (100%; Shareholder)
   Buffalo Trail Solar, LP (0.0001%; General Partner)
 Buffalo Trail Solar LP, ULC (100%; Shareholder)
   Buffalo Trail Solar, LP (99.9999%; Limited Partner)
 Clarabelle I Solar GP, Inc. (100%; Shareholder)
   Clarabelle I Solar, LP (0.0001%; General Partner)
 Clarabelle I Solar LP, ULC (100%; Shareholder)
   Clarabelle I Solar, LP (89.9999%; Limited Partner)
 Clarabelle II Solar LP, ULC (100%; Shareholder)
   Clarabelle II Solar, LP (89.9999%; Limited Partner)
 Clarabelle II Solar GP, Inc. (100%; Shareholder)
   Clarabelle II Solar, LP (0.0001%; General Partner)
 Clarabelle III Solar GP, Inc. (100%; Shareholder)
   Clarabelle III Solar, LP (0.0001%; General Partner)
 Clarabelle III Solar LP, ULC (100%; Shareholder)
   Clarabelle III Solar, LP (99.9999%; Limited Partner)
 Cordukes Solar GP, Inc. (100%; Shareholder)
   Cordukes Solar, LP (0.0001%; General Partner)
 Cordukes Solar LP, ULC (100%; Shareholder)
   Cordukes Solar, LP (89.9999%; Limited Partner)
 Costigan Wind GP, Inc. (100%; Shareholder)
   Costigan Wind, LP (0.0001%; General Partner)
 Costigan Wind LP, ULC (100%; Shareholder)
   Costigan Wind, LP (99.9999%; Limited Partner)
 Elmira Energy Storage GP, LLC (100%; Sole Member)
   Elmira Energy Storage GP, ULC (100%; Shareholder)
     Elmira Energy Storage, LP (0.0001%; General Partner)
 Elmira Energy Storage LP, ULC (100%; Shareholder)
   Elmira Energy Storage, LP (99.9999%; Limited Partner)
 Elmsthorpe Wind GP, Inc. (100%; Shareholder)
   Elmsthorpe Wind, LP (0.0001%; General Partner)
 Elmsthorpe Wind LP, ULC (100%; Shareholder)
   Elmsthorpe Wind, LP (99.9999%; Limited Partner)
```

```
Ghost Pine Energy Storage GP, Inc. (100%; Shareholder)
 Ghost Pine Energy Storage, LP (0.0001%; General Partner)
Ghost Pine Energy Storage LP, ULC (100%; Shareholder)
 Ghost Pine Energy Storage, LP (99.9999%; Limited Partner)
Glenridge Wind GP, Inc. (100%; Shareholder)
 Glenridge Wind, LP (0.0001%; General Partner)
Glenridge Wind LP, ULC (100%; Shareholder)
 Glenridge Wind, LP (99.9999%; Limited Partner)
Hardy Creek Wind GP, Inc. (100%; Shareholder)
 Hardy Creek Wind, LP (0.0001%; General Partner)
Hardy Creek Wind, ULC (100%; Shareholder)
 Hardy Creek Wind, LP (89.9999%; Limited Partner)
Heritage Wind GP, Inc. (100%; Shareholder)
 Heritage Wind, LP (0.0001%; General Partner)
Heritage Wind LP, ULC (100%; Shareholder)
 Heritage Wind, LP (99.9999%; Limited Partner)
High Hills Wind GP, Inc. (100%; Shareholder)
 High Hills Wind, LP (0.0001%; General Partner)
High Hills Wind LP, ULC (100%; Shareholder)
 High Hills Wind, LP (99.9999%; Limited Partner)
Kitscoty Wind GP, Inc. (100%; Shareholder)
 Kitscoty Wind, LP (0.0001%; General Partner)
Kitscoty Wind LP, ULC (100%; Shareholder)
 Kitscoty Wind, LP (99.9999%; Limited Partner)
Living Skies Solar 10 GP, Inc. (100%; Shareholder)
 Living Skies Solar 10, LP (0.0001%; General Partner)
Living Skies Solar 10 LP, ULC (100%; Shareholder)
 Living Skies Solar 10, LP (99.9999%; Limited Partner)
McAdam Wind GP, Inc. (100%; Shareholder)
 McAdam Wind, LP (0.0001%; General Partner)
McAdam Wind LP, ULC (100%; Shareholder)
 McAdam Wind, LP (99.9999%; Limited Partner)
Minudie Wind GP, Inc. (100%; Shareholder)
 Minudie Wind, LP (0.0001%; General Partner)
Minudie Wind LP, ULC (100%; Shareholder)
 Minudie Wind, LP (99.9999%; Limited Partner)
Mount Copper GP, Inc. (100%; Shareholder)
 Mount Copper, LP (0.01%; General Partner)
NextEra Energy Canada Storage GP, Inc. (100%; Shareholder)
 NextEra Energy Canada Storage, LP (0.0001%; General Partner)
NextEra Energy Canada Storage LP, ULC (100%; Shareholder)
 NextEra Energy Canada Storage, LP (99.9999%; Limited Partner)
NextEra Energy Canadian Holdings, ULC (100%; Shareholder)
 Bornish Wind BC Holdings, ULC (100%; Shareholder)
   Bornish Wind Funding GP, LLC (100%; Sole Member)
     Bornish Wind Funding GP, ULC (100%; Shareholder)
      Bornish Wind Funding, LP (0.0001%; General Partner)
        Bornish Wind GP, LLC (100%; Sole Member)
          Bornish Wind GP, ULC (100%; Shareholder)
            Bornish Wind, LP (0.01%; General Partner)
        Bornish Wind, LP (99.99%; Limited Partner)
   Bornish Wind Funding, LP (99.9999%; Limited Partner)
     Bornish Wind GP, LLC (100%; Sole Member)
      Bornish Wind GP, ULC (100%; Shareholder)
```

```
Bornish Wind, LP (0.01%; General Partner)
   Bornish Wind, LP (99.99%; Limited Partner)
CP II CAD Holdings LP GP, LLC (100%; Sole Member)
 CP II Holdings LP GP, ULC (100%; Shareholder)
   CP II Holdings, LP (0.0001%; General Partner)
     CP II Funding GP, LLC (100%; Sole Member)
      CP II Funding GP, ULC (100%; Shareholder)
        CP II Funding, LP (0.0001%; General Partner)
          Cedar Point II Limited Partnership (49.995%; Limited
          Partner)
     CP II Holdings LP, ULC (100%; Shareholder)
      CP II Funding, LP (99.9999%; Limited Partner)
        Cedar Point II Limited Partnership (49.995%; Limited
        Partner)
CP II Holdings GP, Inc. (100%; Shareholder)
 Cedar Point II GP Inc. (50%; Shareholder)
   Cedar Point II Limited Partnership (0.01%; General Partner)
CP II Holdings, LP (99.9999%; Limited Partner)
 CP II Funding GP, LLC (100%; Sole Member)
   CP II Funding GP, ULC (100%; Shareholder)
     CP II Funding, LP (0.0001%; General Partner)
      Cedar Point II Limited Partnership (49.995%; Limited
      Partner)
 CP II Holdings LP, ULC (100%; Shareholder)
   CP II Funding, LP (99.9999%; Limited Partner)
     Cedar Point II Limited Partnership (49.995%; Limited Partner)
East Durham Wind BC Holdings, ULC (100%; Shareholder)
 East Durham Wind Funding GP, LLC (100%; Sole Member)
   East Durham Wind Funding GP, ULC (100%; Shareholder)
     East Durham Wind Funding, LP (0.0001%; General Partner)
      East Durham Wind GP, LLC (100%; Sole Member)
        East Durham Wind GP, ULC (100%; Shareholder)
          East Durham Wind, LP (0.0001%; General Partner)
      East Durham Wind, LP (99.9999%; Limited Partner)
 East Durham Wind Funding, LP (99.9999%; Limited Partner)
   East Durham Wind GP, LLC (100%; Sole Member)
     East Durham Wind GP, ULC (100%; Shareholder)
      East Durham Wind, LP (0.0001%; General Partner)
   East Durham Wind, LP (99.9999%; Limited Partner)
Goshen Wind BC Holdings, ULC (100%; Shareholder)
 Goshen Wind Funding GP, LLC (100%; Sole Member)
   Goshen Wind Funding GP, ULC (100%; Shareholder)
     Goshen Wind Funding, LP (0.0001%; General Partner)
      Goshen Wind GP, LLC (100%; Sole Member)
        Goshen Wind GP, ULC (100%; Shareholder)
          Goshen Wind, LP (0.0001%; General Partner)
      Goshen Wind, LP (99.9999%; Limited Partner)
 Goshen Wind Funding, LP (99.9999%; Limited Partner)
   Goshen Wind GP, LLC (100%; Sole Member)
     Goshen Wind GP, ULC (100%; Shareholder)
      Goshen Wind, LP (0.0001%; General Partner)
   Goshen Wind, LP (99.9999%; Limited Partner)
Kerwood Wind BC Holdings, ULC (100%; Shareholder)
 Kerwood Wind Funding GP, LLC (100%; Sole Member)
```

```
Kerwood Wind Funding GP, ULC (100%; Shareholder)
     Kerwood Wind Funding, LP (0.0001%; General Partner)
      Kerwood Wind GP, LLC (100%; Sole Member)
        Kerwood Wind GP, ULC (100%; Shareholder)
          Kerwood Wind, LP (0.0001%; General Partner)
      Kerwood Wind, LP (99.9999%; Limited Partner)
 Kerwood Wind Funding, LP (99.9999%; Limited Partner)
   Kerwood Wind GP, LLC (100%; Sole Member)
     Kerwood Wind GP, ULC (100%; Shareholder)
      Kerwood Wind, LP (0.0001%; General Partner)
   Kerwood Wind, LP (99.9999%; Limited Partner)
Mount Miller Holdings GP, LLC (100%; Sole Member)
 Mount Miller Holdings GP, ULC (100%; Shareholder)
   Mount Miller Holdings II, LP (0.0001%; General Partner)
     Mount Miller Holdco, LLC (100%; Sole Member)
      Mount Miller Holdco, ULC (100%; Shareholder)
        4263766 Canada Inc. (100%; Shareholder)
        Mount Miller GP, ULC (100%; Shareholder)
          Mount Miller Wind Energy Limited Partnership (0.01%;
          General Partner)
        Mount Miller GP, ULC (100%; Shareholder)
          Mount Miller Wind Energy Limited Partnership (0.01%;
          General Partner)
     Mount Miller Wind Energy Limited Partnership (99.99%; Limited
     Partner)
     Mount Miller Wind Energy Limited Partnership (Limited Partner)
Mount Miller Holdings II, LP (99.9999%; Limited Partner)
 Mount Miller Holdco, LLC (100%; Sole Member)
   Mount Miller Holdco, ULC (100%; Shareholder)
     4263766 Canada Inc. (100%; Shareholder)
     Mount Miller GP, ULC (100%; Shareholder)
      Mount Miller Wind Energy Limited Partnership (0.01%; General
      Partner)
     Mount Miller GP, ULC (100%; Shareholder)
      Mount Miller Wind Energy Limited Partnership (0.01%; General
 Mount Miller Wind Energy Limited Partnership (99.99%; Limited
 Partner)
 Mount Miller Wind Energy Limited Partnership (Limited Partner)
NECD Holdings, LP (99.9999%; Limited Partner)
 NextEra Canada Development, LP (99.9999%; Limited Partner)
NextEra Canada Constructors, LLC (100%; Sole Member)
 NextEra Canada Constructors GP, ULC (100%; Shareholder)
   NextEra Canada Constructors, LP (0.0001%; General Partner)
NextEra Canada Constructors, LP (99.9999%; Limited Partner)
NextEra Canada Development GP, LLC (100%; Sole Member)
 NextEra Canada Development GP, ULC (100%; Shareholder)
   NECD Holdings, LP (0.0001%; General Partner)
     NextEra Canada Development, LP (99.9999%; Limited Partner)
   NextEra Canada Development, LP (0.0001%; General Partner)
NextEra Canadian IP, Inc. (100%; Shareholder)
NextEra Energy Canada Equipment, ULC (100%; Shareholder)
 Fortuna GP, LLC (100%; Sole Member)
   Fortuna GP, ULC (100%; Shareholder)
     Ghost Pine Windfarm, LP (0.01%; General Partner)
```

```
Ghost Pine Windfarm, LP (99.99%; Limited Partner)
 NextEra Energy Canadian Operating Services, Inc. (100%;
 Shareholder)
NextEra Energy Equity Partners, LP (100%; Limited Partner)
 NextEra Energy Operating Partners, LP (0.582603849%; Limited
   NextEra Energy US Partners Holdings, LLC (100%; Sole Member)
     Elk City Wind Holdings, LLC (100%; Sole Member)
     Genesis Purchaser Holdings, LLC (100%; Sole Member)
      Genesis Purchaser, LLC (100%; Sole Member)
        Genesis Solar Funding Holdings, LLC (100%; Sole Member)
          Genesis Solar Funding, LLC (100%; Sole Member)
            Genesis Solar Holdings, LLC (31.5131%; Class B Member)
             Elk City Wind, LLC (100%; Sole Member)
             Genesis Solar, LLC (100%; Sole Member)
               NextEra Desert Center Blythe, LLC (50%; Member)
             Golden Plains Class A Holdings, LLC (100%; Sole Member)
               Golden Plains, LLC (100%; Class A Member)
                 Baldwin Wind Energy, LLC (100%; Sole Member)
                Northern Colorado Wind Energy Center II, LLC (100%;
                 Sole Member)
                  Northern Colorado Interconnect, LLC (12.9%;
                  Member)
                Northern Colorado Wind Energy Center, LLC (100%;
                 Sole Member)
                  Northern Colorado Interconnect, LLC (87.1%;
                  Managing Member)
                 Wilmot Energy Center, LLC (100%; Sole Member)
             Pine Brooke Class A Holdings, LLC (40%; Class C Member)
               Pine Brooke, LLC (100%; Class A Member)
                 Blue Summit III Wind, LLC (100%; Sole Member)
                  Blue Summit Interconnection, LLC (25%; Member)
                Harmony Florida Solar, LLC (100%; Sole Member)
                 Ponderosa Wind, LLC (100%; Sole Member)
                 Saint Solar, LLC (100%; Sole Member)
                 Sanford Airport Solar, LLC (100%; Sole Member)
                 Soldier Creek Wind, LLC (100%; Sole Member)
                 Taylor Creek Solar, LLC (100%; Sole Member)
            Genesis Solar Holdings, LLC (100%; Class A Member)
             Elk City Wind, LLC (100%; Sole Member)
             Genesis Solar, LLC (100%; Sole Member)
               NextEra Desert Center Blythe, LLC (50%; Member)
             Golden Plains Class A Holdings, LLC (100%; Sole Member)
               Golden Plains, LLC (100%; Class A Member)
                 Baldwin Wind Energy, LLC (100%; Sole Member)
                Northern Colorado Wind Energy Center II, LLC (100%;
                 Sole Member)
                  Northern Colorado Interconnect, LLC (12.9%;
                 Northern Colorado Wind Energy Center, LLC (100%;
                 Sole Member)
```

```
Northern Colorado Interconnect, LLC (87.1%;
             Managing Member)
           Wilmot Energy Center, LLC (100%; Sole Member)
        Pine Brooke Class A Holdings, LLC (40%; Class C Member)
          Pine Brooke, LLC (100%; Class A Member)
           Blue Summit III Wind, LLC (100%; Sole Member)
             Blue Summit Interconnection, LLC (25%; Member)
           Harmony Florida Solar, LLC (100%; Sole Member)
           Ponderosa Wind, LLC (100%; Sole Member)
           Saint Solar, LLC (100%; Sole Member)
           Sanford Airport Solar, LLC (100%; Sole Member)
           Soldier Creek Wind, LLC (100%; Sole Member)
           Taylor Creek Solar, LLC (100%; Sole Member)
Mountain Prairie Wind Holdings, LLC (100%; Sole Member)
 Mountain Prairie Wind, LLC (100%; Sole Member)
   Northern Colorado Wind Energy, LLC (100%; Sole Member)
NextEra Energy Partners Acquisitions, LLC (100%; Sole Member)
 Baldwin Wind Holdings, LLC (100%; Sole Member)
   Baldwin Wind, LLC (100%; Sole Member)
 Bayhawk Wind Portfolio, LLC (100%; Sole Member)
   Bayhawk Wind Holdings, LLC (100%; Sole Member)
     Bayhawk Wind, LLC (100%; Class A Member)
      Cedar Bluff Wind, LLC (100%; Sole Member)
      Golden Hills Wind, LLC (100%; Sole Member)
        Golden Hills Interconnection, LLC (67.6%; Managing
        Member)
 Golden Plains Funding, LLC (100%; Sole Member)
 Golden West Wind Holdings, LLC (100%; Sole Member)
   Golden West Power Partners, LLC (100%; Class A Member)
 Javelina Wind Funding, LLC (100%; Sole Member)
   Javelina Wind Energy Holdings, LLC (100%; Class A Member)
     Javelina Wind Energy, LLC (100%; Sole Member)
      Javelina Interconnection, LLC (55%; Managing Member)
 Mammoth Plains Wind Project Holdings, LLC (100%; Sole Member)
   Mammoth Plains Wind Project, LLC (100%; Class A Member)
 Meadowlark Wind Holdings, LLC (100%; Sole Member)
   Meadowlark Wind, LLC (100%; Sole Member)
    FPL Energy Stateline Holdings, L.L.C. (100%; Sole Member)
 NEP Renewables Holdings II, LLC (100%; Sole Member)
   NEP Renewables II, LLC (100% Class A; Managing Member)
     Ashtabula Wind II, LLC (100%; Sole Member)
     Ashtabula Wind III, LLC (100%; Sole Member)
     FPL Energy Vansycle L.L.C. (100%; Sole Member)
     Garden Wind, LLC (100%; Sole Member)
     Perrin Ranch Wind, LLC (100%; Sole Member)
     Rosmar Portfolio, LLC (100%; Sole Member)
      Rosmar Holdings, LLC (100% Class C; Member)
        Marshall Solar, LLC (100%; Sole Member)
        Roswell Solar, LLC (100%; Sole Member)
          Roswell Solar Holdings, LLC (100%; Sole Member)
     SSSS Holdings, LLC (100%; Sole Member)
```

```
Silver State South Solar, LLC (49.99%; Managing Member)
      Silver State Solar Power South, LLC (100%; Sole Member)
   Tuscola Bay Wind, LLC (100%; Sole Member)
   White Oak Energy Holdings, LLC (100%; Sole Member)
     White Oak Energy LLC (100%; Sole Member)
NEP Renewables Holdings, LLC (100%; Sole Member)
 NEP Renewables, LLC (100% Class A; Managing Member)
   Breckinridge Wind Class A Holdings, LLC (100%; Sole Member)
     Breckinridge Wind Project, LLC (100%; Class A Member)
   Carousel Wind Holdings, LLC (100%; Sole Member)
     Carousel Wind Farm, LLC (100%; Class A Member)
   Monarch Wind Holdings, LLC (100%; Sole Member)
     Monarch Wind, LLC (100%; Class A Member)
      Javelina Wind Holdings II, LLC (100%; Sole Member)
        Javelina Wind Energy II, LLC (100%; Sole Member)
          Javelina Interconnection, LLC (45%; Member)
      Rush Springs Wind Energy, LLC (100%; Sole Member)
   Mountain View Solar Holdings, LLC (100%; Sole Member)
     Mountain View Solar, LLC (100%; Sole Member)
   Pacific Plains Wind Class A Holdings, LLC (100%; Sole
   Member)
     Pacific Plains Wind, LLC (100%; Class A Member)
      Cottonwood Wind Project Holdings, LLC (100%; Sole
      Member)
        Cottonwood Wind Project, LLC (100%; Sole Member)
      Golden Hills North Wind, LLC (100%; Sole Member)
        Golden Hills Interconnection, LLC (32.4%; Member)
      NextEra Energy Bluff Point, LLC (100%; Sole Member)
   Palomino Wind Holdings, LLC (100%; Sole Member)
     Palomino Wind, LLC (100%; Class A Member)
      Kingman Wind Energy I, LLC (100%; Sole Member)
      Kingman Wind Energy II, LLC (100%; Sole Member)
      Prairie View Wind Holdings, LLC (100%; Sole Member)
        Ninnescah Wind Energy LLC (100%; Sole Member)
NextEra Desert Sunlight Holdings, LLC (99.8%; Member)
 Desert Sunlight Investment Holdings, LLC (50%; Managing
 Member)
   Desert Sunlight Holdings, LLC (100%; Sole Member)
     Desert Sunlight 250, LLC (100%; Sole Member)
     Desert Sunlight 300, LLC (100%; Sole Member)
Nokota Wind Holdings, LLC (100%; Sole Member)
 Nokota Wind, LLC (100%; Class A Member)
   Brady Wind II, LLC (100%; Sole Member)
     Brady Interconnection, LLC (50%; Member)
   Brady Wind, LLC (100%; Sole Member)
     Brady Interconnection, LLC (50%; Managing Member)
Seiling Wind Investments, LLC (100%; Sole Member)
 Seiling Wind Holdings, LLC (100%; Sole Member)
   Seiling Wind Portfolio, LLC (100%; Class A Member)
     Seiling Wind II, LLC (100%; Sole Member)
      Seiling Wind Interconnection Services, LLC (33%;
      Member)
```

```
Seiling Wind, LLC (100%; Sole Member)
        Seiling Wind Interconnection Services, LLC (67%;
        Managing Member)
NextEra Energy Partners Constructors, LLC (100%; Sole Member)
NextEra Energy Partners Solar Acquisitions, LLC (100%; Sole
Member)
 Adelanto CA II, LLC (100%; Sole Member)
   Adelanto Solar Funding, LLC (50.01%; Member)
     Adelanto Solar Holdings, LLC (100%; Sole Member)
      Adelanto Solar II, LLC (100%; Sole Member)
      Adelanto Solar, LLC (100%; Sole Member)
 McCoy CA II, LLC (100%; Sole Member)
   McCoy Solar Holdings, LLC (50.01%; Member)
     McCoy Solar Funding, LLC (100%; Sole Member)
      McCoy Solar, LLC (100%; Sole Member)
        NextEra Desert Center Blythe, LLC (50%; Member)
NextEra Energy Partners Ventures, LLC (100%; Sole Member)
 NEP DC Holdings, LLC (100%; Sole Member)
   Dos Caminos, LLC (50%; Member)
 NET Holdings Management, LLC (100%; Sole Member)
 NextEra Energy Partners Pipelines Holdings, LLC (100%; Sole
 Member)
   NextEra Energy Partners Pipelines, LLC (100% Class A;
   Managing Member)
    Meade Pipeline Investment Holdings, LLC (100%; Sole Member)
      Meade Pipeline Investment, LLC (100%; Sole Member)
        Meade Pipeline Co LLC (75%; Managing Member)
        Redwood Meade Pipeline, LLC (100%; Sole Member)
          Redwood Midstream, LLC (90%; Managing Member)
           Redwood Meade Midstream MPC, LLC (100%; Sole Member)
             Meade Pipeline Co LLC (15%; Member)
           River Road Interests LLC (100%; Sole Member)
             Meade Pipeline Co LLC (10%; Member)
        Redwood Midstream, LLC (10%; Member)
          Redwood Meade Midstream MPC, LLC (100%; Sole Member)
           Meade Pipeline Co LLC (15%; Member)
          River Road Interests LLC (100%; Sole Member)
           Meade Pipeline Co LLC (10%; Member)
 South Texas Midstream Holdings, LLC (100%; Sole Member)
   South Texas Midstream, LLC (100% Class A; Managing Member)
     NET Midstream, LLC (100%; Sole Member)
      NET General Partners, LLC (100%; Sole Member)
        Eagle Ford Midstream, LP (0.1%; General Partner)
        LaSalle Pipeline, LP (0.1%; General Partner)
        Mission Natural Gas Company, LP (0.1%; General Partner)
        Mission Valley Pipeline Company, LP (0.1%; General
        Partner)
        Monument Pipeline, LP (0.1%; General Partner)
        NET Mexico Pipeline, LP (0.1%; General Partner)
          NET Mexico Pipeline Partners, LLC (90%; Member)
        Red Gate Pipeline, LP (0.1%; General Partner)
        South Shore Pipeline L.P. (0.1%; General Partner)
      NET Pipeline Holdings LLC (100%; Sole Member)
        Eagle Ford Midstream, LP (99.9%; Limited Partner)
```

```
LaSalle Pipeline, LP (99.9%; Limited Partner)
           Mission Natural Gas Company, LP (99.9%; Limited
            Partner)
           Mission Valley Pipeline Company, LP (99.9%; Limited
           Partner)
           Monument Pipeline, LP (99.9%; Limited Partner)
           NET Mexico Pipeline, LP (99.9%; Limited Partner)
             NET Mexico Pipeline Partners, LLC (90%; Member)
           Red Gate Pipeline, LP (99.9%; Limited Partner)
           South Shore Pipeline L.P. (99.9%; Limited Partner)
   Palo Duro Wind Portfolio, LLC (100%; Sole Member)
     Palo Duro Wind Project Holdings, LLC (100%; Sole Member)
      Palo Duro Wind Energy, LLC (100%; Class A Member)
        Palo Duro Wind Interconnection Services, LLC (88%; Managing
        Member)
   Shafter Solar Portfolio, LLC (100%; Sole Member)
     Shafter Solar Holdings, LLC (100%; Sole Member)
      Shafter Solar, LLC (100%; Sole Member)
NextEra Energy Operating Partners, LP (0.582603849%; Limited
Partner)
 NextEra Energy US Partners Holdings, LLC (100%; Sole Member)
   Elk City Wind Holdings, LLC (100%; Sole Member)
   Genesis Purchaser Holdings, LLC (100%; Sole Member)
     Genesis Purchaser, LLC (100%; Sole Member)
      Genesis Solar Funding Holdings, LLC (100%; Sole Member)
        Genesis Solar Funding, LLC (100%; Sole Member)
          Genesis Solar Holdings, LLC (31.5131%; Class B Member)
           Elk City Wind, LLC (100%; Sole Member)
           Genesis Solar, LLC (100%; Sole Member)
             NextEra Desert Center Blythe, LLC (50%; Member)
           Golden Plains Class A Holdings, LLC (100%; Sole Member)
             Golden Plains, LLC (100%; Class A Member)
               Baldwin Wind Energy, LLC (100%; Sole Member)
               Northern Colorado Wind Energy Center II, LLC (100%;
               Sole Member)
                Northern Colorado Interconnect, LLC (12.9%;
                Member)
               Northern Colorado Wind Energy Center, LLC (100%;
               Sole Member)
                Northern Colorado Interconnect, LLC (87.1%;
                Managing Member)
               Wilmot Energy Center, LLC (100%; Sole Member)
           Pine Brooke Class A Holdings, LLC (40%; Class C Member)
             Pine Brooke, LLC (100%; Class A Member)
               Blue Summit III Wind, LLC (100%; Sole Member)
                 Blue Summit Interconnection, LLC (25%; Member)
               Harmony Florida Solar, LLC (100%; Sole Member)
               Ponderosa Wind, LLC (100%; Sole Member)
               Saint Solar, LLC (100%; Sole Member)
               Sanford Airport Solar, LLC (100%; Sole Member)
               Soldier Creek Wind, LLC (100%; Sole Member)
               Taylor Creek Solar, LLC (100%; Sole Member)
```

```
Genesis Solar Holdings, LLC (100%; Class A Member)
        Elk City Wind, LLC (100%; Sole Member)
        Genesis Solar, LLC (100%; Sole Member)
          NextEra Desert Center Blythe, LLC (50%; Member)
        Golden Plains Class A Holdings, LLC (100%; Sole Member)
          Golden Plains, LLC (100%; Class A Member)
           Baldwin Wind Energy, LLC (100%; Sole Member)
           Northern Colorado Wind Energy Center II, LLC (100%;
           Sole Member)
             Northern Colorado Interconnect, LLC (12.9%;
             Member)
           Northern Colorado Wind Energy Center, LLC (100%;
           Sole Member)
             Northern Colorado Interconnect, LLC (87.1%;
             Managing Member)
           Wilmot Energy Center, LLC (100%; Sole Member)
        Pine Brooke Class A Holdings, LLC (40%; Class C Member)
          Pine Brooke, LLC (100%; Class A Member)
           Blue Summit III Wind, LLC (100%; Sole Member)
             Blue Summit Interconnection, LLC (25%; Member)
           Harmony Florida Solar, LLC (100%; Sole Member)
           Ponderosa Wind, LLC (100%; Sole Member)
           Saint Solar, LLC (100%; Sole Member)
           Sanford Airport Solar, LLC (100%; Sole Member)
           Soldier Creek Wind, LLC (100%; Sole Member)
           Taylor Creek Solar, LLC (100%; Sole Member)
Mountain Prairie Wind Holdings, LLC (100%; Sole Member)
 Mountain Prairie Wind, LLC (100%; Sole Member)
   Northern Colorado Wind Energy, LLC (100%; Sole Member)
NextEra Energy Partners Acquisitions, LLC (100%; Sole Member)
 Baldwin Wind Holdings, LLC (100%; Sole Member)
   Baldwin Wind, LLC (100%; Sole Member)
 Bayhawk Wind Portfolio, LLC (100%; Sole Member)
   Bayhawk Wind Holdings, LLC (100%; Sole Member)
     Bayhawk Wind, LLC (100%; Class A Member)
      Cedar Bluff Wind, LLC (100%; Sole Member)
      Golden Hills Wind, LLC (100%; Sole Member)
        Golden Hills Interconnection, LLC (67.6%; Managing
        Member)
 Golden Plains Funding, LLC (100%; Sole Member)
 Golden West Wind Holdings, LLC (100%; Sole Member)
   Golden West Power Partners, LLC (100%; Class A Member)
 Javelina Wind Funding, LLC (100%; Sole Member)
   Javelina Wind Energy Holdings, LLC (100%; Class A Member)
     Javelina Wind Energy, LLC (100%; Sole Member)
      Javelina Interconnection, LLC (55%; Managing Member)
 Mammoth Plains Wind Project Holdings, LLC (100%; Sole Member)
   Mammoth Plains Wind Project, LLC (100%; Class A Member)
 Meadowlark Wind Holdings, LLC (100%; Sole Member)
   Meadowlark Wind, LLC (100%; Sole Member)
```

```
FPL Energy Stateline Holdings, L.L.C. (100%; Sole Member)
NEP Renewables Holdings II, LLC (100%; Sole Member)
 NEP Renewables II, LLC (100% Class A; Managing Member)
   Ashtabula Wind II, LLC (100%; Sole Member)
   Ashtabula Wind III, LLC (100%; Sole Member)
   FPL Energy Vansycle L.L.C. (100%; Sole Member)
   Garden Wind, LLC (100%; Sole Member)
   Perrin Ranch Wind, LLC (100%; Sole Member)
   Rosmar Portfolio, LLC (100%; Sole Member)
     Rosmar Holdings, LLC (100% Class C; Member)
      Marshall Solar, LLC (100%; Sole Member)
      Roswell Solar, LLC (100%; Sole Member)
        Roswell Solar Holdings, LLC (100%; Sole Member)
   SSSS Holdings, LLC (100%; Sole Member)
     Silver State South Solar, LLC (49.99%; Managing Member)
      Silver State Solar Power South, LLC (100%; Sole Member)
   Tuscola Bay Wind, LLC (100%; Sole Member)
   White Oak Energy Holdings, LLC (100%; Sole Member)
     White Oak Energy LLC (100%; Sole Member)
NEP Renewables Holdings, LLC (100%; Sole Member)
 NEP Renewables, LLC (100% Class A; Managing Member)
   Breckinridge Wind Class A Holdings, LLC (100%; Sole Member)
     Breckinridge Wind Project, LLC (100%; Class A Member)
   Carousel Wind Holdings, LLC (100%; Sole Member)
     Carousel Wind Farm, LLC (100%; Class A Member)
   Monarch Wind Holdings, LLC (100%; Sole Member)
     Monarch Wind, LLC (100%; Class A Member)
      Javelina Wind Holdings II, LLC (100%; Sole Member)
        Javelina Wind Energy II, LLC (100%; Sole Member)
          Javelina Interconnection, LLC (45%; Member)
      Rush Springs Wind Energy, LLC (100%; Sole Member)
   Mountain View Solar Holdings, LLC (100%; Sole Member)
     Mountain View Solar, LLC (100%; Sole Member)
   Pacific Plains Wind Class A Holdings, LLC (100%; Sole
   Member)
     Pacific Plains Wind, LLC (100%; Class A Member)
      Cottonwood Wind Project Holdings, LLC (100%; Sole
        Cottonwood Wind Project, LLC (100%; Sole Member)
      Golden Hills North Wind, LLC (100%; Sole Member)
        Golden Hills Interconnection, LLC (32.4%; Member)
      NextEra Energy Bluff Point, LLC (100%; Sole Member)
   Palomino Wind Holdings, LLC (100%; Sole Member)
     Palomino Wind, LLC (100%; Class A Member)
      Kingman Wind Energy I, LLC (100%; Sole Member)
      Kingman Wind Energy II, LLC (100%; Sole Member)
      Prairie View Wind Holdings, LLC (100%; Sole Member)
        Ninnescah Wind Energy LLC (100%; Sole Member)
NextEra Desert Sunlight Holdings, LLC (99.8%; Member)
 Desert Sunlight Investment Holdings, LLC (50%; Managing
   Desert Sunlight Holdings, LLC (100%; Sole Member)
```

```
Desert Sunlight 250, LLC (100%; Sole Member)
      Desert Sunlight 300, LLC (100%; Sole Member)
 Nokota Wind Holdings, LLC (100%; Sole Member)
   Nokota Wind, LLC (100%; Class A Member)
     Brady Wind II, LLC (100%; Sole Member)
      Brady Interconnection, LLC (50%; Member)
     Brady Wind, LLC (100%; Sole Member)
      Brady Interconnection, LLC (50%; Managing Member)
 Seiling Wind Investments, LLC (100%; Sole Member)
   Seiling Wind Holdings, LLC (100%; Sole Member)
     Seiling Wind Portfolio, LLC (100%; Class A Member)
      Seiling Wind II, LLC (100%; Sole Member)
        Seiling Wind Interconnection Services, LLC (33%;
        Member)
      Seiling Wind, LLC (100%; Sole Member)
        Seiling Wind Interconnection Services, LLC (67%;
        Managing Member)
NextEra Energy Partners Constructors, LLC (100%; Sole Member)
NextEra Energy Partners Solar Acquisitions, LLC (100%; Sole
 Adelanto CA II, LLC (100%; Sole Member)
   Adelanto Solar Funding, LLC (50.01%; Member)
     Adelanto Solar Holdings, LLC (100%; Sole Member)
      Adelanto Solar II, LLC (100%; Sole Member)
      Adelanto Solar, LLC (100%; Sole Member)
 McCoy CA II, LLC (100%; Sole Member)
   McCoy Solar Holdings, LLC (50.01%; Member)
     McCoy Solar Funding, LLC (100%; Sole Member)
      McCoy Solar, LLC (100%; Sole Member)
        NextEra Desert Center Blythe, LLC (50%; Member)
NextEra Energy Partners Ventures, LLC (100%; Sole Member)
 NEP DC Holdings, LLC (100%; Sole Member)
   Dos Caminos, LLC (50%; Member)
 NET Holdings Management, LLC (100%; Sole Member)
 NextEra Energy Partners Pipelines Holdings, LLC (100%; Sole
 Member)
   NextEra Energy Partners Pipelines, LLC (100% Class A;
   Managing Member)
     Meade Pipeline Investment Holdings, LLC (100%; Sole Member)
      Meade Pipeline Investment, LLC (100%; Sole Member)
        Meade Pipeline Co LLC (75%; Managing Member)
        Redwood Meade Pipeline, LLC (100%; Sole Member)
          Redwood Midstream, LLC (90%; Managing Member)
           Redwood Meade Midstream MPC, LLC (100%; Sole Member)
             Meade Pipeline Co LLC (15%; Member)
           River Road Interests LLC (100%; Sole Member)
             Meade Pipeline Co LLC (10%; Member)
        Redwood Midstream, LLC (10%; Member)
          Redwood Meade Midstream MPC, LLC (100%; Sole Member)
           Meade Pipeline Co LLC (15%; Member)
          River Road Interests LLC (100%; Sole Member)
           Meade Pipeline Co LLC (10%; Member)
 South Texas Midstream Holdings, LLC (100%; Sole Member)
   South Texas Midstream, LLC (100% Class A; Managing Member)
```

```
NET Midstream, LLC (100%; Sole Member)
          NET General Partners, LLC (100%; Sole Member)
           Eagle Ford Midstream, LP (0.1%; General Partner)
           LaSalle Pipeline, LP (0.1%; General Partner)
           Mission Natural Gas Company, LP (0.1%; General Partner)
           Mission Valley Pipeline Company, LP (0.1%; General
           Partner)
           Monument Pipeline, LP (0.1%; General Partner)
           NET Mexico Pipeline, LP (0.1%; General Partner)
             NET Mexico Pipeline Partners, LLC (90%; Member)
           Red Gate Pipeline, LP (0.1%; General Partner)
           South Shore Pipeline L.P. (0.1%; General Partner)
          NET Pipeline Holdings LLC (100%; Sole Member)
           Eagle Ford Midstream, LP (99.9%; Limited Partner)
           LaSalle Pipeline, LP (99.9%; Limited Partner)
           Mission Natural Gas Company, LP (99.9%; Limited
           Mission Valley Pipeline Company, LP (99.9%; Limited
           Partner)
           Monument Pipeline, LP (99.9%; Limited Partner)
           NET Mexico Pipeline, LP (99.9%; Limited Partner)
             NET Mexico Pipeline Partners, LLC (90%; Member)
           Red Gate Pipeline, LP (99.9%; Limited Partner)
           South Shore Pipeline L.P. (99.9%; Limited Partner)
   Palo Duro Wind Portfolio, LLC (100%; Sole Member)
     Palo Duro Wind Project Holdings, LLC (100%; Sole Member)
      Palo Duro Wind Energy, LLC (100%; Class A Member)
        Palo Duro Wind Interconnection Services, LLC (88%; Managing
        Member)
   Shafter Solar Portfolio, LLC (100%; Sole Member)
     Shafter Solar Holdings, LLC (100%; Sole Member)
      Shafter Solar, LLC (100%; Sole Member)
NextEra Energy Operating Partners, LP (59.09933442%; Limited
Partner)
 NextEra Energy US Partners Holdings, LLC (100%; Sole Member)
   Elk City Wind Holdings, LLC (100%; Sole Member)
   Genesis Purchaser Holdings, LLC (100%; Sole Member)
     Genesis Purchaser, LLC (100%; Sole Member)
      Genesis Solar Funding Holdings, LLC (100%; Sole Member)
        Genesis Solar Funding, LLC (100%; Sole Member)
          Genesis Solar Holdings, LLC (31.5131%; Class B Member)
           Elk City Wind, LLC (100%; Sole Member)
           Genesis Solar, LLC (100%; Sole Member)
             NextEra Desert Center Blythe, LLC (50%; Member)
           Golden Plains Class A Holdings, LLC (100%; Sole Member)
             Golden Plains, LLC (100%; Class A Member)
               Baldwin Wind Energy, LLC (100%; Sole Member)
               Northern Colorado Wind Energy Center II, LLC (100%;
               Sole Member)
                Northern Colorado Interconnect, LLC (12.9%;
                Member)
               Northern Colorado Wind Energy Center, LLC (100%;
               Sole Member)
```

```
Northern Colorado Interconnect, LLC (87.1%;
             Managing Member)
           Wilmot Energy Center, LLC (100%; Sole Member)
        Pine Brooke Class A Holdings, LLC (40%; Class C Member)
          Pine Brooke, LLC (100%; Class A Member)
           Blue Summit III Wind, LLC (100%; Sole Member)
             Blue Summit Interconnection, LLC (25%; Member)
           Harmony Florida Solar, LLC (100%; Sole Member)
           Ponderosa Wind, LLC (100%; Sole Member)
           Saint Solar, LLC (100%; Sole Member)
           Sanford Airport Solar, LLC (100%; Sole Member)
           Soldier Creek Wind, LLC (100%; Sole Member)
           Taylor Creek Solar, LLC (100%; Sole Member)
      Genesis Solar Holdings, LLC (100%; Class A Member)
        Elk City Wind, LLC (100%; Sole Member)
        Genesis Solar, LLC (100%; Sole Member)
          NextEra Desert Center Blythe, LLC (50%; Member)
        Golden Plains Class A Holdings, LLC (100%; Sole Member)
          Golden Plains, LLC (100%; Class A Member)
           Baldwin Wind Energy, LLC (100%; Sole Member)
           Northern Colorado Wind Energy Center II, LLC (100%;
           Sole Member)
             Northern Colorado Interconnect, LLC (12.9%;
             Member)
           Northern Colorado Wind Energy Center, LLC (100%;
           Sole Member)
             Northern Colorado Interconnect, LLC (87.1%;
             Managing Member)
           Wilmot Energy Center, LLC (100%; Sole Member)
        Pine Brooke Class A Holdings, LLC (40%; Class C Member)
          Pine Brooke, LLC (100%; Class A Member)
           Blue Summit III Wind, LLC (100%; Sole Member)
             Blue Summit Interconnection, LLC (25%; Member)
           Harmony Florida Solar, LLC (100%; Sole Member)
           Ponderosa Wind, LLC (100%; Sole Member)
           Saint Solar, LLC (100%; Sole Member)
           Sanford Airport Solar, LLC (100%; Sole Member)
           Soldier Creek Wind, LLC (100%; Sole Member)
           Taylor Creek Solar, LLC (100%; Sole Member)
Mountain Prairie Wind Holdings, LLC (100%; Sole Member)
 Mountain Prairie Wind, LLC (100%; Sole Member)
   Northern Colorado Wind Energy, LLC (100%; Sole Member)
NextEra Energy Partners Acquisitions, LLC (100%; Sole Member)
 Baldwin Wind Holdings, LLC (100%; Sole Member)
   Baldwin Wind, LLC (100%; Sole Member)
 Bayhawk Wind Portfolio, LLC (100%; Sole Member)
   Bayhawk Wind Holdings, LLC (100%; Sole Member)
     Bayhawk Wind, LLC (100%; Class A Member)
      Cedar Bluff Wind, LLC (100%; Sole Member)
      Golden Hills Wind, LLC (100%; Sole Member)
        Golden Hills Interconnection, LLC (67.6%; Managing
        Member)
```

```
Golden Plains Funding, LLC (100%; Sole Member)
Golden West Wind Holdings, LLC (100%; Sole Member)
 Golden West Power Partners, LLC (100%; Class A Member)
Javelina Wind Funding, LLC (100%; Sole Member)
 Javelina Wind Energy Holdings, LLC (100%; Class A Member)
   Javelina Wind Energy, LLC (100%; Sole Member)
     Javelina Interconnection, LLC (55%; Managing Member)
Mammoth Plains Wind Project Holdings, LLC (100%; Sole Member)
 Mammoth Plains Wind Project, LLC (100%; Class A Member)
Meadowlark Wind Holdings, LLC (100%; Sole Member)
 Meadowlark Wind, LLC (100%; Sole Member)
   FPL Energy Stateline Holdings, L.L.C. (100%; Sole Member)
NEP Renewables Holdings II, LLC (100%; Sole Member)
 NEP Renewables II, LLC (100% Class A; Managing Member)
   Ashtabula Wind II, LLC (100%; Sole Member)
   Ashtabula Wind III, LLC (100%; Sole Member)
   FPL Energy Vansycle L.L.C. (100%; Sole Member)
   Garden Wind, LLC (100%; Sole Member)
   Perrin Ranch Wind, LLC (100%; Sole Member)
   Rosmar Portfolio, LLC (100%; Sole Member)
     Rosmar Holdings, LLC (100% Class C; Member)
      Marshall Solar, LLC (100%; Sole Member)
      Roswell Solar, LLC (100%; Sole Member)
        Roswell Solar Holdings, LLC (100%; Sole Member)
   SSSS Holdings, LLC (100%; Sole Member)
     Silver State South Solar, LLC (49.99%; Managing Member)
      Silver State Solar Power South, LLC (100%; Sole Member)
   Tuscola Bay Wind, LLC (100%; Sole Member)
   White Oak Energy Holdings, LLC (100%; Sole Member)
     White Oak Energy LLC (100%; Sole Member)
NEP Renewables Holdings, LLC (100%; Sole Member)
 NEP Renewables, LLC (100% Class A; Managing Member)
   Breckinridge Wind Class A Holdings, LLC (100%; Sole Member)
     Breckinridge Wind Project, LLC (100%; Class A Member)
   Carousel Wind Holdings, LLC (100%; Sole Member)
     Carousel Wind Farm, LLC (100%; Class A Member)
   Monarch Wind Holdings, LLC (100%; Sole Member)
     Monarch Wind, LLC (100%; Class A Member)
      Javelina Wind Holdings II, LLC (100%; Sole Member)
        Javelina Wind Energy II, LLC (100%; Sole Member)
          Javelina Interconnection, LLC (45%; Member)
      Rush Springs Wind Energy, LLC (100%; Sole Member)
   Mountain View Solar Holdings, LLC (100%; Sole Member)
     Mountain View Solar, LLC (100%; Sole Member)
   Pacific Plains Wind Class A Holdings, LLC (100%; Sole
   Member)
     Pacific Plains Wind, LLC (100%; Class A Member)
      Cottonwood Wind Project Holdings, LLC (100%; Sole
      Member)
        Cottonwood Wind Project, LLC (100%; Sole Member)
```

```
Golden Hills North Wind, LLC (100%; Sole Member)
          Golden Hills Interconnection, LLC (32.4%; Member)
        NextEra Energy Bluff Point, LLC (100%; Sole Member)
     Palomino Wind Holdings, LLC (100%; Sole Member)
      Palomino Wind, LLC (100%; Class A Member)
        Kingman Wind Energy I, LLC (100%; Sole Member)
        Kingman Wind Energy II, LLC (100%; Sole Member)
        Prairie View Wind Holdings, LLC (100%; Sole Member)
          Ninnescah Wind Energy LLC (100%; Sole Member)
 NextEra Desert Sunlight Holdings, LLC (99.8%; Member)
   Desert Sunlight Investment Holdings, LLC (50%; Managing
   Member)
     Desert Sunlight Holdings, LLC (100%; Sole Member)
      Desert Sunlight 250, LLC (100%; Sole Member)
      Desert Sunlight 300, LLC (100%; Sole Member)
 Nokota Wind Holdings, LLC (100%; Sole Member)
   Nokota Wind, LLC (100%; Class A Member)
     Brady Wind II, LLC (100%; Sole Member)
      Brady Interconnection, LLC (50%; Member)
     Brady Wind, LLC (100%; Sole Member)
      Brady Interconnection, LLC (50%; Managing Member)
 Seiling Wind Investments, LLC (100%; Sole Member)
   Seiling Wind Holdings, LLC (100%; Sole Member)
     Seiling Wind Portfolio, LLC (100%; Class A Member)
      Seiling Wind II, LLC (100%; Sole Member)
        Seiling Wind Interconnection Services, LLC (33%;
        Member)
      Seiling Wind, LLC (100%; Sole Member)
        Seiling Wind Interconnection Services, LLC (67%;
        Managing Member)
NextEra Energy Partners Constructors, LLC (100%; Sole Member)
NextEra Energy Partners Solar Acquisitions, LLC (100%; Sole
Member)
 Adelanto CA II, LLC (100%; Sole Member)
   Adelanto Solar Funding, LLC (50.01%; Member)
     Adelanto Solar Holdings, LLC (100%; Sole Member)
      Adelanto Solar II, LLC (100%; Sole Member)
      Adelanto Solar, LLC (100%; Sole Member)
 McCoy CA II, LLC (100%; Sole Member)
   McCoy Solar Holdings, LLC (50.01%; Member)
     McCoy Solar Funding, LLC (100%; Sole Member)
      McCoy Solar, LLC (100%; Sole Member)
        NextEra Desert Center Blythe, LLC (50%; Member)
NextEra Energy Partners Ventures, LLC (100%; Sole Member)
 NEP DC Holdings, LLC (100%; Sole Member)
   Dos Caminos, LLC (50%; Member)
 NET Holdings Management, LLC (100%; Sole Member)
 NextEra Energy Partners Pipelines Holdings, LLC (100%; Sole
 Member)
   NextEra Energy Partners Pipelines, LLC (100% Class A;
   Managing Member)
    Meade Pipeline Investment Holdings, LLC (100%; Sole Member)
      Meade Pipeline Investment, LLC (100%; Sole Member)
        Meade Pipeline Co LLC (75%; Managing Member)
```

```
Redwood Meade Pipeline, LLC (100%; Sole Member)
             Redwood Midstream, LLC (90%; Managing Member)
               Redwood Meade Midstream MPC, LLC (100%; Sole Member)
                Meade Pipeline Co LLC (15%; Member)
               River Road Interests LLC (100%; Sole Member)
                 Meade Pipeline Co LLC (10%; Member)
           Redwood Midstream, LLC (10%; Member)
             Redwood Meade Midstream MPC, LLC (100%; Sole Member)
               Meade Pipeline Co LLC (15%; Member)
             River Road Interests LLC (100%; Sole Member)
               Meade Pipeline Co LLC (10%; Member)
     South Texas Midstream Holdings, LLC (100%; Sole Member)
      South Texas Midstream, LLC (100% Class A; Managing Member)
        NET Midstream, LLC (100%; Sole Member)
          NET General Partners, LLC (100%; Sole Member)
           Eagle Ford Midstream, LP (0.1%; General Partner)
           LaSalle Pipeline, LP (0.1%; General Partner)
           Mission Natural Gas Company, LP (0.1%; General Partner)
           Mission Valley Pipeline Company, LP (0.1%; General
           Partner)
           Monument Pipeline, LP (0.1%; General Partner)
           NET Mexico Pipeline, LP (0.1%; General Partner)
             NET Mexico Pipeline Partners, LLC (90%; Member)
           Red Gate Pipeline, LP (0.1%; General Partner)
            South Shore Pipeline L.P. (0.1%; General Partner)
          NET Pipeline Holdings LLC (100%; Sole Member)
           Eagle Ford Midstream, LP (99.9%; Limited Partner)
           LaSalle Pipeline, LP (99.9%; Limited Partner)
           Mission Natural Gas Company, LP (99.9%; Limited
           Partner)
           Mission Valley Pipeline Company, LP (99.9%; Limited
           Partner)
           Monument Pipeline, LP (99.9%; Limited Partner)
           NET Mexico Pipeline, LP (99.9%; Limited Partner)
             NET Mexico Pipeline Partners, LLC (90%; Member)
           Red Gate Pipeline, LP (99.9%; Limited Partner)
           South Shore Pipeline L.P. (99.9%; Limited Partner)
   Palo Duro Wind Portfolio, LLC (100%; Sole Member)
     Palo Duro Wind Project Holdings, LLC (100%; Sole Member)
      Palo Duro Wind Energy, LLC (100%; Class A Member)
        Palo Duro Wind Interconnection Services, LLC (88%; Managing
        Member)
   Shafter Solar Portfolio, LLC (100%; Sole Member)
     Shafter Solar Holdings, LLC (100%; Sole Member)
      Shafter Solar, LLC (100%; Sole Member)
NextEra Energy Partners, LP (59.09933442%; Limited Partner)
 NextEra Energy Operating Partners GP, LLC (100%; Sole Member)
   NextEra Energy Operating Partners, LP (100%; General Partner)
     NextEra Energy US Partners Holdings, LLC (100%; Sole Member)
      Elk City Wind Holdings, LLC (100%; Sole Member)
      Genesis Purchaser Holdings, LLC (100%; Sole Member)
        Genesis Purchaser, LLC (100%; Sole Member)
          Genesis Solar Funding Holdings, LLC (100%; Sole Member)
           Genesis Solar Funding, LLC (100%; Sole Member)
```

```
Genesis Solar Holdings, LLC (31.5131%; Class B Member)
 Elk City Wind, LLC (100%; Sole Member)
 Genesis Solar, LLC (100%; Sole Member)
   NextEra Desert Center Blythe, LLC (50%; Member)
 Golden Plains Class A Holdings, LLC (100%; Sole
 Member)
   Golden Plains, LLC (100%; Class A Member)
     Baldwin Wind Energy, LLC (100%; Sole Member)
     Northern Colorado Wind Energy Center II, LLC
     (100%; Sole Member)
      Northern Colorado Interconnect, LLC (12.9%;
      Member)
     Northern Colorado Wind Energy Center, LLC (100%;
     Sole Member)
      Northern Colorado Interconnect, LLC (87.1%;
      Managing Member)
     Wilmot Energy Center, LLC (100%; Sole Member)
 Pine Brooke Class A Holdings, LLC (40%; Class C
 Member)
   Pine Brooke, LLC (100%; Class A Member)
     Blue Summit III Wind, LLC (100%; Sole Member)
      Blue Summit Interconnection, LLC (25%; Member)
     Harmony Florida Solar, LLC (100%; Sole Member)
     Ponderosa Wind, LLC (100%; Sole Member)
     Saint Solar, LLC (100%; Sole Member)
     Sanford Airport Solar, LLC (100%; Sole Member)
     Soldier Creek Wind, LLC (100%; Sole Member)
     Taylor Creek Solar, LLC (100%; Sole Member)
Genesis Solar Holdings, LLC (100%; Class A Member)
 Elk City Wind, LLC (100%; Sole Member)
 Genesis Solar, LLC (100%; Sole Member)
   NextEra Desert Center Blythe, LLC (50%; Member)
 Golden Plains Class A Holdings, LLC (100%; Sole
   Golden Plains, LLC (100%; Class A Member)
     Baldwin Wind Energy, LLC (100%; Sole Member)
     Northern Colorado Wind Energy Center II, LLC
     (100%; Sole Member)
      Northern Colorado Interconnect, LLC (12.9%;
     Northern Colorado Wind Energy Center, LLC (100%;
     Sole Member)
      Northern Colorado Interconnect, LLC (87.1%;
      Managing Member)
     Wilmot Energy Center, LLC (100%; Sole Member)
 Pine Brooke Class A Holdings, LLC (40%; Class C
 Member)
   Pine Brooke, LLC (100%; Class A Member)
     Blue Summit III Wind, LLC (100%; Sole Member)
      Blue Summit Interconnection, LLC (25%; Member)
     Harmony Florida Solar, LLC (100%; Sole Member)
     Ponderosa Wind, LLC (100%; Sole Member)
     Saint Solar, LLC (100%; Sole Member)
     Sanford Airport Solar, LLC (100%; Sole Member)
```

```
Soldier Creek Wind, LLC (100%; Sole Member)
           Taylor Creek Solar, LLC (100%; Sole Member)
Mountain Prairie Wind Holdings, LLC (100%; Sole Member)
 Mountain Prairie Wind, LLC (100%; Sole Member)
   Northern Colorado Wind Energy, LLC (100%; Sole Member)
NextEra Energy Partners Acquisitions, LLC (100%; Sole
Member)
 Baldwin Wind Holdings, LLC (100%; Sole Member)
   Baldwin Wind, LLC (100%; Sole Member)
 Bayhawk Wind Portfolio, LLC (100%; Sole Member)
   Bayhawk Wind Holdings, LLC (100%; Sole Member)
     Bayhawk Wind, LLC (100%; Class A Member)
      Cedar Bluff Wind, LLC (100%; Sole Member)
      Golden Hills Wind, LLC (100%; Sole Member)
        Golden Hills Interconnection, LLC (67.6%; Managing
        Member)
 Golden Plains Funding, LLC (100%; Sole Member)
 Golden West Wind Holdings, LLC (100%; Sole Member)
   Golden West Power Partners, LLC (100%; Class A Member)
 Javelina Wind Funding, LLC (100%; Sole Member)
   Javelina Wind Energy Holdings, LLC (100%; Class A Member)
     Javelina Wind Energy, LLC (100%; Sole Member)
      Javelina Interconnection, LLC (55%; Managing Member)
 Mammoth Plains Wind Project Holdings, LLC (100%; Sole
 Member)
   Mammoth Plains Wind Project, LLC (100%; Class A Member)
 Meadowlark Wind Holdings, LLC (100%; Sole Member)
   Meadowlark Wind, LLC (100%; Sole Member)
     FPL Energy Stateline Holdings, L.L.C. (100%; Sole
     Member)
 NEP Renewables Holdings II, LLC (100%; Sole Member)
   NEP Renewables II, LLC (100% Class A; Managing Member)
     Ashtabula Wind II, LLC (100%; Sole Member)
     Ashtabula Wind III, LLC (100%; Sole Member)
     FPL Energy Vansycle L.L.C. (100%; Sole Member)
     Garden Wind, LLC (100%; Sole Member)
     Perrin Ranch Wind, LLC (100%; Sole Member)
     Rosmar Portfolio, LLC (100%; Sole Member)
      Rosmar Holdings, LLC (100% Class C; Member)
        Marshall Solar, LLC (100%; Sole Member)
        Roswell Solar, LLC (100%; Sole Member)
          Roswell Solar Holdings, LLC (100%; Sole Member)
     SSSS Holdings, LLC (100%; Sole Member)
       Silver State South Solar, LLC (49.99%; Managing
      Member)
        Silver State Solar Power South, LLC (100%; Sole
        Member)
     Tuscola Bay Wind, LLC (100%; Sole Member)
     White Oak Energy Holdings, LLC (100%; Sole Member)
      White Oak Energy LLC (100%; Sole Member)
 NEP Renewables Holdings, LLC (100%; Sole Member)
   NEP Renewables, LLC (100% Class A; Managing Member)
```

```
Breckinridge Wind Class A Holdings, LLC (100%; Sole
     Member)
      Breckinridge Wind Project, LLC (100%; Class A Tax
      Equity Member)
     Carousel Wind Holdings, LLC (100%; Sole Member)
      Carousel Wind Farm, LLC (100%; Class A Member)
    Monarch Wind Holdings, LLC (100%; Sole Member)
      Monarch Wind, LLC (100%; Class A Member)
        Javelina Wind Holdings II, LLC (100%; Sole Member)
          Javelina Wind Energy II, LLC (100%; Sole Member)
           Javelina Interconnection, LLC (45%; Member)
        Rush Springs Wind Energy, LLC (100%; Sole Member)
    Mountain View Solar Holdings, LLC (100%; Sole Member)
      Mountain View Solar, LLC (100%; Sole Member)
     Pacific Plains Wind Class A Holdings, LLC (100%; Sole
      Pacific Plains Wind, LLC (100%; Class A Member)
        Cottonwood Wind Project Holdings, LLC (100%; Sole
        Member)
          Cottonwood Wind Project, LLC (100%; Sole Member)
        Golden Hills North Wind, LLC (100%; Sole Member)
          Golden Hills Interconnection, LLC (32.4%; Member)
        NextEra Energy Bluff Point, LLC (100%; Sole Member)
     Palomino Wind Holdings, LLC (100%; Sole Member)
      Palomino Wind, LLC (100%; Class A Member)
        Kingman Wind Energy I, LLC (100%; Sole Member)
        Kingman Wind Energy II, LLC (100%; Sole Member)
        Prairie View Wind Holdings, LLC (100%; Sole Member)
          Ninnescah Wind Energy LLC (100%; Sole Member)
 NextEra Desert Sunlight Holdings, LLC (99.8%; Member)
   Desert Sunlight Investment Holdings, LLC (50%; Managing
   Member)
     Desert Sunlight Holdings, LLC (100%; Sole Member)
      Desert Sunlight 250, LLC (100%; Sole Member)
      Desert Sunlight 300, LLC (100%; Sole Member)
 Nokota Wind Holdings, LLC (100%; Sole Member)
   Nokota Wind, LLC (100%; Class A Member)
     Brady Wind II, LLC (100%; Sole Member)
      Brady Interconnection, LLC (50%; Member)
     Brady Wind, LLC (100%; Sole Member)
      Brady Interconnection, LLC (50%; Managing Member)
 Seiling Wind Investments, LLC (100%; Sole Member)
   Seiling Wind Holdings, LLC (100%; Sole Member)
     Seiling Wind Portfolio, LLC (100%; Class A Member)
      Seiling Wind II, LLC (100%; Sole Member)
        Seiling Wind Interconnection Services, LLC (33%;
        Member)
      Seiling Wind, LLC (100%; Sole Member)
        Seiling Wind Interconnection Services, LLC (67%;
        Managing Member)
NextEra Energy Partners Constructors, LLC (100%; Sole
Member)
```

```
NextEra Energy Partners Solar Acquisitions, LLC (100%; Sole
Member)
 Adelanto CA II, LLC (100%; Sole Member)
   Adelanto Solar Funding, LLC (50.01%; Member)
     Adelanto Solar Holdings, LLC (100%; Sole Member)
      Adelanto Solar II, LLC (100%; Sole Member)
      Adelanto Solar, LLC (100%; Sole Member)
 McCoy CA II, LLC (100%; Sole Member)
   McCoy Solar Holdings, LLC (50.01%; Member)
     McCoy Solar Funding, LLC (100%; Sole Member)
      McCoy Solar, LLC (100%; Sole Member)
        NextEra Desert Center Blythe, LLC (50%; Member)
NextEra Energy Partners Ventures, LLC (100%; Sole Member)
 NEP DC Holdings, LLC (100%; Sole Member)
   Dos Caminos, LLC (50%; Member)
 NET Holdings Management, LLC (100%; Sole Member)
 NextEra Energy Partners Pipelines Holdings, LLC (100%; Sole
 Member)
   NextEra Energy Partners Pipelines, LLC (100% Class A;
   Managing Member)
     Meade Pipeline Investment Holdings, LLC (100%; Sole
     Member)
      Meade Pipeline Investment, LLC (100%; Sole Member)
        Meade Pipeline Co LLC (75%; Managing Member)
        Redwood Meade Pipeline, LLC (100%; Sole Member)
          Redwood Midstream, LLC (90%; Managing Member)
           Redwood Meade Midstream MPC, LLC (100%; Sole
           Member)
             Meade Pipeline Co LLC (15%; Member)
           River Road Interests LLC (100%; Sole Member)
             Meade Pipeline Co LLC (10%; Member)
        Redwood Midstream, LLC (10%; Member)
          Redwood Meade Midstream MPC, LLC (100%; Sole
          Member)
           Meade Pipeline Co LLC (15%; Member)
          River Road Interests LLC (100%; Sole Member)
           Meade Pipeline Co LLC (10%; Member)
 South Texas Midstream Holdings, LLC (100%; Sole Member)
   South Texas Midstream, LLC (100% Class A; Managing
     NET Midstream, LLC (100%; Sole Member)
      NET General Partners, LLC (100%; Sole Member)
        Eagle Ford Midstream, LP (0.1%; General Partner)
        LaSalle Pipeline, LP (0.1%; General Partner)
        Mission Natural Gas Company, LP (0.1%; General
        Partner)
        Mission Valley Pipeline Company, LP (0.1%; General
        Partner)
        Monument Pipeline, LP (0.1%; General Partner)
        NET Mexico Pipeline, LP (0.1%; General Partner)
          NET Mexico Pipeline Partners, LLC (90%; Member)
        Red Gate Pipeline, LP (0.1%; General Partner)
        South Shore Pipeline L.P. (0.1%; General Partner)
      NET Pipeline Holdings LLC (100%; Sole Member)
        Eagle Ford Midstream, LP (99.9%; Limited Partner)
        LaSalle Pipeline, LP (99.9%; Limited Partner)
```

```
Mission Natural Gas Company, LP (99.9%; Limited
             Partner)
             Mission Valley Pipeline Company, LP (99.9%; Limited
             Partner)
             Monument Pipeline, LP (99.9%; Limited Partner)
             NET Mexico Pipeline, LP (99.9%; Limited Partner)
               NET Mexico Pipeline Partners, LLC (90%; Member)
             Red Gate Pipeline, LP (99.9%; Limited Partner)
             South Shore Pipeline L.P. (99.9%; Limited Partner)
     Palo Duro Wind Portfolio, LLC (100%; Sole Member)
      Palo Duro Wind Project Holdings, LLC (100%; Sole Member)
        Palo Duro Wind Energy, LLC (100%; Class A Member)
          Palo Duro Wind Interconnection Services, LLC (88%;
          Managing Member)
     Shafter Solar Portfolio, LLC (100%; Sole Member)
      Shafter Solar Holdings, LLC (100%; Sole Member)
        Shafter Solar, LLC (100%; Sole Member)
NextEra Energy Operating Partners, LP (Limited Partner)
 NextEra Energy US Partners Holdings, LLC (100%; Sole Member)
   Elk City Wind Holdings, LLC (100%; Sole Member)
   Genesis Purchaser Holdings, LLC (100%; Sole Member)
     Genesis Purchaser, LLC (100%; Sole Member)
      Genesis Solar Funding Holdings, LLC (100%; Sole Member)
        Genesis Solar Funding, LLC (100%; Sole Member)
          Genesis Solar Holdings, LLC (31.5131%; Class B Member)
           Elk City Wind, LLC (100%; Sole Member)
           Genesis Solar, LLC (100%; Sole Member)
             NextEra Desert Center Blythe, LLC (50%; Member)
           Golden Plains Class A Holdings, LLC (100%; Sole
             Golden Plains, LLC (100%; Class A Member)
               Baldwin Wind Energy, LLC (100%; Sole Member)
               Northern Colorado Wind Energy Center II, LLC
               (100%; Sole Member)
                 Northern Colorado Interconnect, LLC (12.9%;
               Northern Colorado Wind Energy Center, LLC (100%;
               Sole Member)
                 Northern Colorado Interconnect, LLC (87.1%;
                 Managing Member)
               Wilmot Energy Center, LLC (100%; Sole Member)
           Pine Brooke Class A Holdings, LLC (40%; Class C
           Member)
             Pine Brooke, LLC (100%; Class A Member)
               Blue Summit III Wind, LLC (100%; Sole Member)
                 Blue Summit Interconnection, LLC (25%; Member)
               Harmony Florida Solar, LLC (100%; Sole Member)
               Ponderosa Wind, LLC (100%; Sole Member)
               Saint Solar, LLC (100%; Sole Member)
               Sanford Airport Solar, LLC (100%; Sole Member)
               Soldier Creek Wind, LLC (100%; Sole Member)
               Taylor Creek Solar, LLC (100%; Sole Member)
          Genesis Solar Holdings, LLC (100%; Class A Member)
```

```
Elk City Wind, LLC (100%; Sole Member)
        Genesis Solar, LLC (100%; Sole Member)
          NextEra Desert Center Blythe, LLC (50%; Member)
        Golden Plains Class A Holdings, LLC (100%; Sole
          Golden Plains, LLC (100%; Class A Member)
           Baldwin Wind Energy, LLC (100%; Sole Member)
           Northern Colorado Wind Energy Center II, LLC
            (100%; Sole Member)
             Northern Colorado Interconnect, LLC (12.9%;
           Northern Colorado Wind Energy Center, LLC (100%;
           Sole Member)
             Northern Colorado Interconnect, LLC (87.1%;
             Managing Member)
           Wilmot Energy Center, LLC (100%; Sole Member)
        Pine Brooke Class A Holdings, LLC (40%; Class C
        Member)
          Pine Brooke, LLC (100%; Class A Member)
           Blue Summit III Wind, LLC (100%; Sole Member)
             Blue Summit Interconnection, LLC (25%; Member)
           Harmony Florida Solar, LLC (100%; Sole Member)
           Ponderosa Wind, LLC (100%; Sole Member)
            Saint Solar, LLC (100%; Sole Member)
           Sanford Airport Solar, LLC (100%; Sole Member)
           Soldier Creek Wind, LLC (100%; Sole Member)
           Taylor Creek Solar, LLC (100%; Sole Member)
Mountain Prairie Wind Holdings, LLC (100%; Sole Member)
 Mountain Prairie Wind, LLC (100%; Sole Member)
   Northern Colorado Wind Energy, LLC (100%; Sole Member)
NextEra Energy Partners Acquisitions, LLC (100%; Sole Member)
 Baldwin Wind Holdings, LLC (100%; Sole Member)
   Baldwin Wind, LLC (100%; Sole Member)
 Bayhawk Wind Portfolio, LLC (100%; Sole Member)
   Bayhawk Wind Holdings, LLC (100%; Sole Member)
     Bayhawk Wind, LLC (100%; Class A Member)
      Cedar Bluff Wind, LLC (100%; Sole Member)
      Golden Hills Wind, LLC (100%; Sole Member)
        Golden Hills Interconnection, LLC (67.6%; Managing
        Member)
 Golden Plains Funding, LLC (100%; Sole Member)
 Golden West Wind Holdings, LLC (100%; Sole Member)
   Golden West Power Partners, LLC (100%; Class A Member)
 Javelina Wind Funding, LLC (100%; Sole Member)
   Javelina Wind Energy Holdings, LLC (100%; Class A Member)
     Javelina Wind Energy, LLC (100%; Sole Member)
      Javelina Interconnection, LLC (55%; Managing Member)
 Mammoth Plains Wind Project Holdings, LLC (100%; Sole
 Member)
   Mammoth Plains Wind Project, LLC (100%; Class A Member)
 Meadowlark Wind Holdings, LLC (100%; Sole Member)
   Meadowlark Wind, LLC (100%; Sole Member)
```

```
FPL Energy Stateline Holdings, L.L.C. (100%; Sole Member)
NEP Renewables Holdings II, LLC (100%; Sole Member)
 NEP Renewables II, LLC (100% Class A; Managing Member)
   Ashtabula Wind II, LLC (100%; Sole Member)
   Ashtabula Wind III, LLC (100%; Sole Member)
   FPL Energy Vansycle L.L.C. (100%; Sole Member)
   Garden Wind, LLC (100%; Sole Member)
   Perrin Ranch Wind, LLC (100%; Sole Member)
   Rosmar Portfolio, LLC (100%; Sole Member)
     Rosmar Holdings, LLC (100% Class C; Member)
      Marshall Solar, LLC (100%; Sole Member)
      Roswell Solar, LLC (100%; Sole Member)
        Roswell Solar Holdings, LLC (100%; Sole Member)
   SSSS Holdings, LLC (100%; Sole Member)
     Silver State South Solar, LLC (49.99%; Managing Member)
      Silver State Solar Power South, LLC (100%; Sole
   Tuscola Bay Wind, LLC (100%; Sole Member)
   White Oak Energy Holdings, LLC (100%; Sole Member)
     White Oak Energy LLC (100%; Sole Member)
NEP Renewables Holdings, LLC (100%; Sole Member)
 NEP Renewables, LLC (100% Class A; Managing Member)
   Breckinridge Wind Class A Holdings, LLC (100%; Sole
     Breckinridge Wind Project, LLC (100%; Class A Member)
   Carousel Wind Holdings, LLC (100%; Sole Member)
     Carousel Wind Farm, LLC (100%; Class A Member)
   Monarch Wind Holdings, LLC (100%; Sole Member)
     Monarch Wind, LLC (100%; Class A Member)
      Javelina Wind Holdings II, LLC (100%; Sole Member)
        Javelina Wind Energy II, LLC (100%; Sole Member)
          Javelina Interconnection, LLC (45%; Member)
      Rush Springs Wind Energy, LLC (100%; Sole Member)
   Mountain View Solar Holdings, LLC (100%; Sole Member)
     Mountain View Solar, LLC (100%; Sole Member)
   Pacific Plains Wind Class A Holdings, LLC (100%; Sole
     Pacific Plains Wind, LLC (100%; Class A Member)
      Cottonwood Wind Project Holdings, LLC (100%; Sole
      Member)
        Cottonwood Wind Project, LLC (100%; Sole Member)
      Golden Hills North Wind, LLC (100%; Sole Member)
        Golden Hills Interconnection, LLC (32.4%; Member)
      NextEra Energy Bluff Point, LLC (100%; Sole Member)
   Palomino Wind Holdings, LLC (100%; Sole Member)
     Palomino Wind, LLC (100%; Class A Member)
      Kingman Wind Energy I, LLC (100%; Sole Member)
      Kingman Wind Energy II, LLC (100%; Sole Member)
      Prairie View Wind Holdings, LLC (100%; Sole Member)
        Ninnescah Wind Energy LLC (100%; Sole Member)
NextEra Desert Sunlight Holdings, LLC (99.8%; Member)
```

```
Desert Sunlight Investment Holdings, LLC (50%; Managing
   Member)
     Desert Sunlight Holdings, LLC (100%; Sole Member)
      Desert Sunlight 250, LLC (100%; Sole Member)
      Desert Sunlight 300, LLC (100%; Sole Member)
 Nokota Wind Holdings, LLC (100%; Sole Member)
   Nokota Wind, LLC (100%; Class A Member)
     Brady Wind II, LLC (100%; Sole Member)
      Brady Interconnection, LLC (50%; Member)
     Brady Wind, LLC (100%; Sole Member)
      Brady Interconnection, LLC (50%; Managing Member)
 Seiling Wind Investments, LLC (100%; Sole Member)
   Seiling Wind Holdings, LLC (100%; Sole Member)
     Seiling Wind Portfolio, LLC (100%; Class A Member)
      Seiling Wind II, LLC (100%; Sole Member)
        Seiling Wind Interconnection Services, LLC (33%;
        Member)
      Seiling Wind, LLC (100%; Sole Member)
        Seiling Wind Interconnection Services, LLC (67%;
        Managing Member)
NextEra Energy Partners Constructors, LLC (100%; Sole Member)
NextEra Energy Partners Solar Acquisitions, LLC (100%; Sole
Member)
 Adelanto CA II, LLC (100%; Sole Member)
   Adelanto Solar Funding, LLC (50.01%; Member)
     Adelanto Solar Holdings, LLC (100%; Sole Member)
      Adelanto Solar II, LLC (100%; Sole Member)
      Adelanto Solar, LLC (100%; Sole Member)
 McCoy CA II, LLC (100%; Sole Member)
   McCoy Solar Holdings, LLC (50.01%; Member)
     McCoy Solar Funding, LLC (100%; Sole Member)
      McCoy Solar, LLC (100%; Sole Member)
        NextEra Desert Center Blythe, LLC (50%; Member)
NextEra Energy Partners Ventures, LLC (100%; Sole Member)
 NEP DC Holdings, LLC (100%; Sole Member)
   Dos Caminos, LLC (50%; Member)
 NET Holdings Management, LLC (100%; Sole Member)
 NextEra Energy Partners Pipelines Holdings, LLC (100%; Sole
 Member)
   NextEra Energy Partners Pipelines, LLC (100% Class A;
   Managing Member)
     Meade Pipeline Investment Holdings, LLC (100%; Sole
     Member)
      Meade Pipeline Investment, LLC (100%; Sole Member)
        Meade Pipeline Co LLC (75%; Managing Member)
        Redwood Meade Pipeline, LLC (100%; Sole Member)
          Redwood Midstream, LLC (90%; Managing Member)
           Redwood Meade Midstream MPC, LLC (100%; Sole
           Member)
             Meade Pipeline Co LLC (15%; Member)
           River Road Interests LLC (100%; Sole Member)
             Meade Pipeline Co LLC (10%; Member)
        Redwood Midstream, LLC (10%; Member)
          Redwood Meade Midstream MPC, LLC (100%; Sole Member)
```

```
Meade Pipeline Co LLC (15%; Member)
             River Road Interests LLC (100%; Sole Member)
               Meade Pipeline Co LLC (10%; Member)
     South Texas Midstream Holdings, LLC (100%; Sole Member)
      South Texas Midstream, LLC (100% Class A; Managing Member)
        NET Midstream, LLC (100%; Sole Member)
          NET General Partners, LLC (100%; Sole Member)
           Eagle Ford Midstream, LP (0.1%; General Partner)
           LaSalle Pipeline, LP (0.1%; General Partner)
           Mission Natural Gas Company, LP (0.1%; General
           Partner)
           Mission Valley Pipeline Company, LP (0.1%; General
           Partner)
           Monument Pipeline, LP (0.1%; General Partner)
           NET Mexico Pipeline, LP (0.1%; General Partner)
             NET Mexico Pipeline Partners, LLC (90%; Member)
           Red Gate Pipeline, LP (0.1%; General Partner)
            South Shore Pipeline L.P. (0.1%; General Partner)
          NET Pipeline Holdings LLC (100%; Sole Member)
           Eagle Ford Midstream, LP (99.9%; Limited Partner)
           LaSalle Pipeline, LP (99.9%; Limited Partner)
           Mission Natural Gas Company, LP (99.9%; Limited
           Partner)
           Mission Valley Pipeline Company, LP (99.9%; Limited
            Partner)
           Monument Pipeline, LP (99.9%; Limited Partner)
           NET Mexico Pipeline, LP (99.9%; Limited Partner)
             NET Mexico Pipeline Partners, LLC (90%; Member)
           Red Gate Pipeline, LP (99.9%; Limited Partner)
            South Shore Pipeline L.P. (99.9%; Limited Partner)
   Palo Duro Wind Portfolio, LLC (100%; Sole Member)
     Palo Duro Wind Project Holdings, LLC (100%; Sole Member)
      Palo Duro Wind Energy, LLC (100%; Class A Member)
        Palo Duro Wind Interconnection Services, LLC (88%;
        Managing Member)
   Shafter Solar Portfolio, LLC (100%; Sole Member)
     Shafter Solar Holdings, LLC (100%; Sole Member)
      Shafter Solar, LLC (100%; Sole Member)
NextEra Energy Operating Partners, LP (Limited Partner)
 NextEra Energy US Partners Holdings, LLC (100%; Sole Member)
   Elk City Wind Holdings, LLC (100%; Sole Member)
   Genesis Purchaser Holdings, LLC (100%; Sole Member)
     Genesis Purchaser, LLC (100%; Sole Member)
      Genesis Solar Funding Holdings, LLC (100%; Sole Member)
        Genesis Solar Funding, LLC (100%; Sole Member)
          Genesis Solar Holdings, LLC (31.5131%; Class B Member)
           Elk City Wind, LLC (100%; Sole Member)
           Genesis Solar, LLC (100%; Sole Member)
             NextEra Desert Center Blythe, LLC (50%; Member)
           Golden Plains Class A Holdings, LLC (100%; Sole
           Member)
             Golden Plains, LLC (100%; Class A Member)
               Baldwin Wind Energy, LLC (100%; Sole Member)
```

```
(100%; Sole Member)
             Northern Colorado Interconnect, LLC (12.9%;
           Northern Colorado Wind Energy Center, LLC (100%;
           Sole Member)
             Northern Colorado Interconnect, LLC (87.1%;
             Managing Member)
           Wilmot Energy Center, LLC (100%; Sole Member)
        Pine Brooke Class A Holdings, LLC (40%; Class C
        Member)
          Pine Brooke, LLC (100%; Class A Member)
           Blue Summit III Wind, LLC (100%; Sole Member)
             Blue Summit Interconnection, LLC (25%; Member)
           Harmony Florida Solar, LLC (100%; Sole Member)
           Ponderosa Wind, LLC (100%; Sole Member)
            Saint Solar, LLC (100%; Sole Member)
            Sanford Airport Solar, LLC (100%; Sole Member)
           Soldier Creek Wind, LLC (100%; Sole Member)
           Taylor Creek Solar, LLC (100%; Sole Member)
      Genesis Solar Holdings, LLC (100%; Class A Member)
        Elk City Wind, LLC (100%; Sole Member)
        Genesis Solar, LLC (100%; Sole Member)
          NextEra Desert Center Blythe, LLC (50%; Member)
        Golden Plains Class A Holdings, LLC (100%; Sole
          Golden Plains, LLC (100%; Class A Member)
           Baldwin Wind Energy, LLC (100%; Sole Member)
           Northern Colorado Wind Energy Center II, LLC
            (100%; Sole Member)
             Northern Colorado Interconnect, LLC (12.9%;
             Member)
           Northern Colorado Wind Energy Center, LLC (100%;
           Sole Member)
             Northern Colorado Interconnect, LLC (87.1%;
             Managing Member)
           Wilmot Energy Center, LLC (100%; Sole Member)
        Pine Brooke Class A Holdings, LLC (40%; Class C
          Pine Brooke, LLC (100%; Class A Member)
           Blue Summit III Wind, LLC (100%; Sole Member)
             Blue Summit Interconnection, LLC (25%; Member)
           Harmony Florida Solar, LLC (100%; Sole Member)
           Ponderosa Wind, LLC (100%; Sole Member)
           Saint Solar, LLC (100%; Sole Member)
           Sanford Airport Solar, LLC (100%; Sole Member)
           Soldier Creek Wind, LLC (100%; Sole Member)
           Taylor Creek Solar, LLC (100%; Sole Member)
Mountain Prairie Wind Holdings, LLC (100%; Sole Member)
 Mountain Prairie Wind, LLC (100%; Sole Member)
   Northern Colorado Wind Energy, LLC (100%; Sole Member)
NextEra Energy Partners Acquisitions, LLC (100%; Sole Member)
 Baldwin Wind Holdings, LLC (100%; Sole Member)
   Baldwin Wind, LLC (100%; Sole Member)
 Bayhawk Wind Portfolio, LLC (100%; Sole Member)
```

Northern Colorado Wind Energy Center II, LLC

```
Bayhawk Wind Holdings, LLC (100%; Sole Member)
   Bayhawk Wind, LLC (100%; Class A Member)
     Cedar Bluff Wind, LLC (100%; Sole Member)
     Golden Hills Wind, LLC (100%; Sole Member)
      Golden Hills Interconnection, LLC (67.6%; Managing
      Member)
Golden Plains Funding, LLC (100%; Sole Member)
Golden West Wind Holdings, LLC (100%; Sole Member)
 Golden West Power Partners, LLC (100%; Class A Member)
Javelina Wind Funding, LLC (100%; Sole Member)
 Javelina Wind Energy Holdings, LLC (100%; Class A Member)
   Javelina Wind Energy, LLC (100%; Sole Member)
     Javelina Interconnection, LLC (55%; Managing Member)
Mammoth Plains Wind Project Holdings, LLC (100%; Sole
Member)
 Mammoth Plains Wind Project, LLC (100%; Class A Member)
Meadowlark Wind Holdings, LLC (100%; Sole Member)
 Meadowlark Wind, LLC (100%; Sole Member)
   FPL Energy Stateline Holdings, L.L.C. (100%; Sole Member)
NEP Renewables Holdings II, LLC (100%; Sole Member)
 NEP Renewables II, LLC (100% Class A; Managing Member)
   Ashtabula Wind II, LLC (100%; Sole Member)
   Ashtabula Wind III, LLC (100%; Sole Member)
   FPL Energy Vansycle L.L.C. (100%; Sole Member)
   Garden Wind, LLC (100%; Sole Member)
   Perrin Ranch Wind, LLC (100%; Sole Member)
   Rosmar Portfolio, LLC (100%; Sole Member)
     Rosmar Holdings, LLC (100% Class C; Member)
      Marshall Solar, LLC (100%; Sole Member)
      Roswell Solar, LLC (100%; Sole Member)
        Roswell Solar Holdings, LLC (100%; Sole Member)
   SSSS Holdings, LLC (100%; Sole Member)
     Silver State South Solar, LLC (49.99%; Managing Member)
      Silver State Solar Power South, LLC (100%; Sole
      Member)
   Tuscola Bay Wind, LLC (100%; Sole Member)
   White Oak Energy Holdings, LLC (100%; Sole Member)
     White Oak Energy LLC (100%; Sole Member)
NEP Renewables Holdings, LLC (100%; Sole Member)
 NEP Renewables, LLC (100% Class A; Managing Member)
   Breckinridge Wind Class A Holdings, LLC (100%; Sole
   Member)
     Breckinridge Wind Project, LLC (100%; Class A Member)
   Carousel Wind Holdings, LLC (100%; Sole Member)
     Carousel Wind Farm, LLC (100%; Class A Member)
   Monarch Wind Holdings, LLC (100%; Sole Member)
     Monarch Wind, LLC (100%; Class A Member)
      Javelina Wind Holdings II, LLC (100%; Sole Member)
        Javelina Wind Energy II, LLC (100%; Sole Member)
          Javelina Interconnection, LLC (45%; Member)
```

```
Rush Springs Wind Energy, LLC (100%; Sole Member)
    Mountain View Solar Holdings, LLC (100%; Sole Member)
      Mountain View Solar, LLC (100%; Sole Member)
     Pacific Plains Wind Class A Holdings, LLC (100%; Sole
      Pacific Plains Wind, LLC (100%; Class A Member)
        Cottonwood Wind Project Holdings, LLC (100%; Sole
          Cottonwood Wind Project, LLC (100%; Sole Member)
        Golden Hills North Wind, LLC (100%; Sole Member)
          Golden Hills Interconnection, LLC (32.4%; Member)
        NextEra Energy Bluff Point, LLC (100%; Sole Member)
     Palomino Wind Holdings, LLC (100%; Sole Member)
      Palomino Wind, LLC (100%; Class A Member)
        Kingman Wind Energy I, LLC (100%; Sole Member)
        Kingman Wind Energy II, LLC (100%; Sole Member)
        Prairie View Wind Holdings, LLC (100%; Sole Member)
         Ninnescah Wind Energy LLC (100%; Sole Member)
 NextEra Desert Sunlight Holdings, LLC (99.8%; Member)
   Desert Sunlight Investment Holdings, LLC (50%; Managing
   Member)
    Desert Sunlight Holdings, LLC (100%; Sole Member)
      Desert Sunlight 250, LLC (100%; Sole Member)
      Desert Sunlight 300, LLC (100%; Sole Member)
 Nokota Wind Holdings, LLC (100%; Sole Member)
   Nokota Wind, LLC (100%; Class A Member)
     Brady Wind II, LLC (100%; Sole Member)
      Brady Interconnection, LLC (50%; Member)
     Brady Wind, LLC (100%; Sole Member)
      Brady Interconnection, LLC (50%; Managing Member)
 Seiling Wind Investments, LLC (100%; Sole Member)
   Seiling Wind Holdings, LLC (100%; Sole Member)
     Seiling Wind Portfolio, LLC (100%; Class A Member)
      Seiling Wind II, LLC (100%; Sole Member)
        Seiling Wind Interconnection Services, LLC (33%;
        Member)
      Seiling Wind, LLC (100%; Sole Member)
        Seiling Wind Interconnection Services, LLC (67%;
        Managing Member)
NextEra Energy Partners Constructors, LLC (100%; Sole Member)
NextEra Energy Partners Solar Acquisitions, LLC (100%; Sole
Member)
 Adelanto CA II, LLC (100%; Sole Member)
   Adelanto Solar Funding, LLC (50.01%; Member)
    Adelanto Solar Holdings, LLC (100%; Sole Member)
      Adelanto Solar II, LLC (100%; Sole Member)
      Adelanto Solar, LLC (100%; Sole Member)
 McCoy CA II, LLC (100%; Sole Member)
   McCoy Solar Holdings, LLC (50.01%; Member)
    McCoy Solar Funding, LLC (100%; Sole Member)
      McCoy Solar, LLC (100%; Sole Member)
        NextEra Desert Center Blythe, LLC (50%; Member)
NextEra Energy Partners Ventures, LLC (100%; Sole Member)
```

```
NEP DC Holdings, LLC (100%; Sole Member)
   Dos Caminos, LLC (50%; Member)
 NET Holdings Management, LLC (100%; Sole Member)
 NextEra Energy Partners Pipelines Holdings, LLC (100%; Sole
   NextEra Energy Partners Pipelines, LLC (100% Class A;
   Managing Member)
    Meade Pipeline Investment Holdings, LLC (100%; Sole
      Meade Pipeline Investment, LLC (100%; Sole Member)
        Meade Pipeline Co LLC (75%; Managing Member)
        Redwood Meade Pipeline, LLC (100%; Sole Member)
          Redwood Midstream, LLC (90%; Managing Member)
           Redwood Meade Midstream MPC, LLC (100%; Sole
           Member)
             Meade Pipeline Co LLC (15%; Member)
           River Road Interests LLC (100%; Sole Member)
             Meade Pipeline Co LLC (10%; Member)
        Redwood Midstream, LLC (10%; Member)
          Redwood Meade Midstream MPC, LLC (100%; Sole Member)
           Meade Pipeline Co LLC (15%; Member)
          River Road Interests LLC (100%; Sole Member)
           Meade Pipeline Co LLC (10%; Member)
 South Texas Midstream Holdings, LLC (100%; Sole Member)
   South Texas Midstream, LLC (100% Class A; Managing Member)
    NET Midstream, LLC (100%; Sole Member)
      NET General Partners, LLC (100%; Sole Member)
        Eagle Ford Midstream, LP (0.1%; General Partner)
        LaSalle Pipeline, LP (0.1%; General Partner)
        Mission Natural Gas Company, LP (0.1%; General
        Partner)
        Mission Valley Pipeline Company, LP (0.1%; General
        Partner)
        Monument Pipeline, LP (0.1%; General Partner)
        NET Mexico Pipeline, LP (0.1%; General Partner)
         NET Mexico Pipeline Partners, LLC (90%; Member)
        Red Gate Pipeline, LP (0.1%; General Partner)
        South Shore Pipeline L.P. (0.1%; General Partner)
      NET Pipeline Holdings LLC (100%; Sole Member)
        Eagle Ford Midstream, LP (99.9%; Limited Partner)
        LaSalle Pipeline, LP (99.9%; Limited Partner)
        Mission Natural Gas Company, LP (99.9%; Limited
        Partner)
        Mission Valley Pipeline Company, LP (99.9%; Limited
        Partner)
        Monument Pipeline, LP (99.9%; Limited Partner)
        NET Mexico Pipeline, LP (99.9%; Limited Partner)
         NET Mexico Pipeline Partners, LLC (90%; Member)
        Red Gate Pipeline, LP (99.9%; Limited Partner)
        South Shore Pipeline L.P. (99.9%; Limited Partner)
Palo Duro Wind Portfolio, LLC (100%; Sole Member)
 Palo Duro Wind Project Holdings, LLC (100%; Sole Member)
   Palo Duro Wind Energy, LLC (100%; Class A Member)
```

```
Palo Duro Wind Interconnection Services, LLC (88%;
            Managing Member)
      Shafter Solar Portfolio, LLC (100%; Sole Member)
        Shafter Solar Holdings, LLC (100%; Sole Member)
          Shafter Solar, LLC (100%; Sole Member)
NextEra Energy NextBridge Holdings GP, LLC (100%; Sole Member)
 NextEra Energy NextBridge Holdings GP, ULC (100%; Shareholder)
   NextEra Energy Nextbridge Holdings, LP (0.0001%; General Partner)
     NextEra Energy NextBridge Holding, ULC (100%; Shareholder)
      NextBridge Infrastructure LP (50%; Limited Partner)
NextEra Energy Nextbridge Holdings, LP (99.9999%; Limited Partner)
 NextEra Energy NextBridge Holding, ULC (100%; Shareholder)
   NextBridge Infrastructure LP (50%; Limited Partner)
NextEra Energy UCT Holding, Inc. (100%; Shareholder)
 Upper Canada Transmission, Inc. (50%; Shareholder)
   NextBridge Infrastructure LP (100%; General Partner)
Northpoint I Wind GP, Inc. (100%; Shareholder)
 Northpoint I Wind, LP (0.0001%; General Partner)
Northpoint I Wind LP, ULC (100%; Shareholder)
 Northpoint I Wind, LP (89.9999%; Limited Partner)
Northpoint II Wind GP, Inc. (100%; Shareholder)
 Northpoint II Wind, LP (0.0001%; General Partner)
Northpoint II Wind LP, ULC (100%; Shareholder)
 Northpoint II Wind, LP (89.9999%; Limited Partner)
Parry Energy Storage GP, LLC (100%; Sole Member)
 Parry Energy Storage GP, ULC (100%; Shareholder)
   Parry Energy Storage, LP (0.0001%; General Partner)
Parry Energy Storage LP, ULC (100%; Shareholder)
 Parry Energy Storage, LP (99.9999%; Limited Partner)
Pubnico Point GP, Inc. (100%; Shareholder)
 Pubnico Point, LP (0.01%; General Partner)
Red Deer Solar GP, Inc. (100%; Shareholder)
 Red Deer Solar, LP (0.0001%; General Partner)
Red Deer Solar LP, ULC (100%; Shareholder)
 Red Deer Solar, LP (99.9999%; Limited Partner)
Swift Wind GP, Inc. (100%; Shareholder)
 Swift Wind, LP (0.0001%; General Partner)
Swift Wind LP, ULC (100%; Shareholder)
 Swift Wind, LP (99.9999%; Limited Partner)
Thames Solar GP, Inc. (100%; Shareholder)
  Thames Solar, LP (0.0001%; General Partner)
Thames Solar LP, ULC (100%; Shareholder)
 Thames Solar, LP (99.9999%; Limited Partner)
Trout Lake I Solar GP, Inc. (100%; Shareholder)
 Trout Lake I Solar, LP (0.0001%; General Partner)
Trout Lake I Solar LP, ULC (100%; Shareholder)
  Trout Lake I Solar, LP (89.9999%; Limited Partner)
Trout Lake II Solar GP, Inc. (100%; Shareholder)
 Trout Lake II Solar, LP (0.0001%; General Partner)
Trout Lake II Solar LP, ULC (100%; Shareholder)
 Trout Lake II Solar, LP (99.9999%; Limited Partner)
Trout Lake III Solar GP, Inc. (100%; Shareholder)
 Trout Lake III Solar, LP (0.0001%; General Partner)
Trout Lake III Solar LP, ULC (100%; Shareholder)
```

```
Trout Lake III Solar, LP (99.9999%; Limited Partner)
        Zephyrus Wind GP, Inc. (100%; Shareholder)
          Zephyrus Wind, LP (0.0001%; General Partner)
        Zephyrus Wind LP, ULC (100%; Shareholder)
          Zephyrus Wind, LP (99.9999%; Limited Partner)
     NextEra Energy Spain Holdings B.V. (100%; Shareholder)
      700 Universal, S. de R.L. de C.V. (90%; Partner)
      700 Universe II, LLC (100%; Sole Member)
        700 Universal, S. de R.L. de C.V. (10%; Partner)
Inventus Holdings, LLC (100%; Sole Member)
NEPM II Holdings, LLC (100%; Sole Member)
 700 NEMEX S. de R.L. de C.V. (1%; Partner)
 NEPM II, LLC (100%; Sole Member)
NextEra Energy Maine, LLC (100%; Sole Member)
NextEra Energy Marketing, LLC (100%; Sole Member)
 700 NEMEX S. de R.L. de C.V. (99%; Partner)
 EarthEra, LLC (100%; Sole Member)
 McElroy Green Marketing, LLC (100%; Sole Member)
 NEM Mitigation, LLC (100%; Sole Member)
   Jones Falls Wetland and Stream Mitigation, LLC (100%; Sole Member)
   Patuxent Wetland and Stream Mitigation, LLC (100%; Sole Member)
   Pee Dee Wetland and Stream Mitigation, LLC (100%; Sole Member)
 NextEra Texas Acquisition Holdco, LLC (100%; Sole Member)
   NextEra Retail of Texas GP, LLC (100%; Sole Member)
   NextEra Texas Acquisition LP, LLC (100%; Sole Member)
 South Texas Energy Supply Holdings II, LLC (100%; Sole Member)
 South Texas Energy Supply Holdings, LLC (100%; Sole Member)
 USA LNG Holdings, LLC (100%; Sole Member)
   Edge Gathering Virtual Pipelines 2 LLC (27.61%; Member)
 USA RNG Holdings, LLC (100%; Sole Member)
   Pine Bend RNG LLC (50%; Class B Member)
 USG Energy Gas Producer Holdings, LLC (100%; Sole Member)
   La Salle County Gas Producing, LLC (100%; Sole Member)
   NextEra Energy Gas Producing Holdings, LLC (100%; Sole Member)
     NextEra Energy Gas Producing, LLC (100%; Sole Member)
   NextEra Energy Gas Producing Wyoming, LLC (100%; Sole Member)
   NextEra Energy Pipeline Holdings, LLC (100%; Sole Member)
     FSC Pipeline Holdings, LLC (100%; Sole Member)
      Florida Southeast Connection, LLC (100%; Sole Member)
    NextEra Energy Pipeline Development and Acquisitions, LLC (100%; Sole
     NextEra Energy Pipeline Holdings (Lowman), Inc. (100%; Shareholder)
    NextEra Energy Pipeline Services, LLC (100%; Sole Member)
    NextEra Energy Sabal Trail Transmission Holdings, LLC (100%; Sole
     Member)
      US Southeastern Gas Infrastructure, LLC (100%; Sole Member)
        Sabal Trail Transmission, LLC (42.5%; Member)
     US Marcellus Gas Infrastructure, LLC (100%; Sole Member)
      Mountain Valley Pipeline, LLC (31.1182%; Member)
   NextEra Energy Producer Services, LLC (100%; Sole Member)
   Trinity Operating (USG), LLC (100%; Sole Member)
   USG Energy Gas Investment, LLC (100%; Sole Member)
   USG Midstream Holdings, LLC (100%; Sole Member)
     Caddeaux Gathering, LLC (100%; Sole Member)
```

```
Ponderosa Gathering, LLC (100%; Sole Member)
     USG Barnett Midstream I, LLC (100%; Sole Member)
     USG Midstream Bakken I, LLC (100%; Sole Member)
     USG Midstream Haynesville Sands I, LLC (100%; Sole Member)
     USG Midstream Mississippian Lime I, LLC (100%; Sole Member)
     USG West Relay, LLC (100%; Sole Member)
      West Relay Gathering Company, L.L.C. (50%; Member)
     USG Wheatland Pipeline, LLC (100%; Sole Member)
   USG Properties Austin Chalk Holdings, LLC (100%; Sole Member)
     USG Properties Austin Chalk I, LLC (100%; Sole Member)
     USG Properties Austin Chalk II, LLC (100%; Sole Member)
   USG Properties Bakken Holdings, LLC (100%; Sole Member)
     USG Properties Bakken I, LLC (100%; Sole Member)
     USG Properties Bakken II, LLC (100%; Sole Member)
   USG Properties Barnett Holdings, LLC (100%; Sole Member)
     USG Properties Barnett II, LLC (100%; Sole Member)
      BSGA Gas Producing, LLC (100%; Sole Member)
      NextEra US Gas Assets, LLC (100%; Sole Member)
        Boulevard Gas Associates, LLC (100%; Sole Member)
   USG Properties Eagle Ford Holdings, LLC (100%; Sole Member)
     USG Properties Eagle Ford III, LLC (100%; Sole Member)
     USG Properties Eagle Ford IV, LLC (100%; Sole Member)
   USG Properties Granite Wash Holdings, LLC (100%; Sole Member)
     USG Properties Granite Wash I, LLC (100%; Sole Member)
   USG Properties Haynesville Sands Holdings, LLC (100%; Sole Member)
     USG Properties Haynesville Sand I, LLC (100%; Sole Member)
   USG Properties Haynesville, LLC (100%; Sole Member)
   USG Properties Jackfork Holdings, LLC (100%; Sole Member)
     USG Properties Jackfork I, LLC (100%; Sole Member)
   USG Properties Marcellus Holdings, LLC (100%; Sole Member)
   USG Properties Mississippian Lime Holdings, LLC (100%; Sole Member)
     USG Properties Mississippian Lime I, LLC (100%; Sole Member)
      USG Surface Facilities Mississippian Lime I, LLC (100%; Sole Member)
     USG Properties Mississippian Lime II, LLC (100%; Sole Member)
   USG Properties Niobrara Holdings, LLC (100%; Sole Member)
   USG Properties Permian Basin Holdings, LLC (100%; Sole Member)
     USG Properties Permian Basin I, LLC (100%; Sole Member)
     USG Properties Permian Basin II, LLC (100%; Sole Member)
   USG Properties Wilcox Holdings, LLC (100%; Sole Member)
     USG Properties Wilcox I, LLC (100%; Sole Member)
   USG Properties Woodford Holdings, LLC (100%; Sole Member)
     USG Properties Woodford II, LLC (100%; Shareholder)
   USG Surface Facilities Holdings, LLC (100%; Sole Member)
     USG Surface Facilities I, LLC (100%; Sole Member)
     USG Surface Facilities II, LLC (100%; Sole Member)
   USG Technology Holdings, LLC (100%; Sole Member)
   WSGP Gas Producing, LLC (100%; Sole Member)
     USG Properties Woodford I, LLC (100%; Sole Member)
     WSGP Gas Producing (Arkoma), LLC (100%; Sole Member)
NextEra Energy Project Management, LLC (100%; Sole Member)
NextEra Maine Fossil, LLC (100%; Sole Member)
 FPL Energy Mason LLC (100%; Sole Member)
 NextEra Energy Maine Operating Services, LLC (100%; Sole Member)
 Wyman Cape Holdings, LLC (100%; Sole Member)
```

```
FPL Energy Cape, LLC (100%; Sole Member)
      FPL Energy Spruce Point LLC (100%; Sole Member)
      FPL Energy Wyman IV LLC (100%; Sole Member)
      FPL Energy Wyman LLC (100%; Sole Member)
   Square Lake Holdings, Inc. (100%; Shareholder)
 Palms Portfolio Holdings, LLC (100%; Sole Member)
   Palms Bridge Investments, LLC (100%; Sole Member)
   Palms Insurance Company, Limited (100%; Shareholder)
 Palms SC Insurance Company, LLC (100%; Sole Member)
 United HomeVu Holdings, LLC (100%; Sole Member)
   Home Warranty of the Midwest, Inc. (100%; Shareholder)
   United HomeVu Illinois, LLC (100%; Sole Member)
   United HomeVu Kansas, LLC (100%; Sole Member)
   United HomeVu Maryland, LLC (100%; Sole Member)
   United HomeVu Michigan, LLC (100%; Sole Member)
   United HomeVu Mississippi, LLC (Sole Member)
   United HomeVu Ohio, LLC (100%; Sole Member)
   United HomeVu Pennsylvania, LLC (100%; Sole Member)
   United HomeVu Tennessee, LLC (100%; Sole Member)
   United HomeVu Texas, LLC (100%; Sole Member)
NextEra Energy Foundation, Inc. (100%; Member)
```

Analysis of Diversification Activity New or Amended Contracts with Affiliated Companies

Florida Power & Light Company

For the Year Ended December 31, 2020

Provide a synopsis of each new or amended contract, agreement, or arrangement with affiliated companies for the purchase, lease, or sale of land, goods, or services (excluding tariffed items). The synopsis shall include, at a minimum, the terms, price, quantity, amount, and duration of the contracts.

| Name of Affiliated | Synopsis of | | | |
|-------------------------------------|--|--|--|--|
| Company | Contract | | | |
| (a) | (b) | | | |
| Gulf Power Company | FPL, "seller", and Gulf Power Company, "buyer", entered into a base contract for the Sale and Purchase of Natural Gas effective May 20, 2020. Seller will invoice buyer for gas delivered and received in the preceding month and for any applicable charges. Unless otherwise specifically agreed, title to gas shall pass from seller to buyer at the delivery point. This contract may be terminated with a 30 day written notice but shall remain in effect until the expiration of the latest delivery point of any transaction. | | | |
| Gulf Power Company | On July 30, 2020 Florida Power and Light Company ("FPL") and Gulf Power Company ("Gulf") entered into an Assignment and Assumption Agreement allowing for FPL ("Assignor") to convey to Gulf ("Assignee") all of the Assignor's rights, title, interest, obligations and responsibilities related to 42 solar photovoltaic power conversion units procured by Assignor under a Supply Agreement between FPL and TMEIC Corporation, executed in May, 2019. | | | |
| Gulf Power Company | Concurrent with the Assignment and Assumption Agreement described above, on July 30, 2020 Florida Power and Light Company ("FPL") and Gulf Power Company ("Gulf") executed a Bill of Sale for the sale of 42 solar photovoltaic power conversion units. As consideration for the equipment FPL received \$7,893,711 which is the amount paid by FPL for the equipment plus applicable storage, testing, preventative and handling costs. | | | |
| Gulf Power Company | On July 30, 2020 Florida Power & Light Company ("FPL") and Gulf Power Company ("Gulf") executed a Memorandum of Understanding ("MOU") that details the terms of the Assignment and Assumption Agreement and Bill of Sale described above, and provides Gulf the benefit of the indemnities negotiated by FPL under its Supply Agreement with TMEIC Corporation. If Gulf has any claims to cover costs, warranty, or indemnification with respect to any defaults by TMEIC under its Supply Agreement with FPL, Gulf may enforce the contract against TMEIC as FPL's assignee with respect to the 42 solar photovoltaic power conversion units. | | | |
| Horizon West Transmission, LLC | Effective October 30, 2020, A Corporate Services agreement was executed between Horizon West Transmission, LLC and Florida Power and Light Company. The agreement will expire on the 20th anniversary of the effective date, and will be subject to automatic extensions for additional 5 year periods from the initial expiration date. As consideration for performing support services hereunder, FPL shall be paid in accordance with the terms of its Cost Allocation Manual. | | | |
| Nextera Energy Inc. | In past years, every time a subsidiary was added to or deleted from the consolidated income tax return, such subsidiary generally became a party to, or was deleted from, the Tax Allocation Agreement of NextEra Energy, Inc. (NEE) and subsidiaries. Therefore, any corporate structure changes noted on pages 454A-1 through 454A-7 would also be reflected in NEE's tax arrangement. | | | |
| Palms Insurance Company, Limited | Palms Insurance Company, Limited provides various lines of insurance coverage to FPL. Palms provides insurance for FPL employees' workers' compensation liability up to policy limit of \$5,000,000 per accident or per employee. Premium for the term December 1, 2020 to December 31, 2021 was \$4,812,747. Workers' compensation and employer's liability coverage for certain FPL contractors is provided in excess of \$5,000,000 per accident or per contractor employee. Premium for the term January 1, 2021 to December 1, 2021 was \$795,473. | | | |
| Palms Insurance Company, Limited | Palms insures the FPL fleet vehicles for third-party auto liability up to \$3,000,000 per occurrence in excess of a \$25,000 per accident retention for accidents prior to March 1, 2016 and a \$100,000 per accident retention for accidents occurring on or after March 1, 2016 through January 1, 2020. Beginning January 1, 2020, limit of liability is \$5,000,000 any one occurrence, inclusive of defense costs and insured's self-retention is \$250,000 any one occurrence, inclusive of defense costs. Premium for the term January 1, 2020 to December 1, 2020 was \$5,232,444. | | | |
| Palms Insurance Company, Limited | Palms writes a Property All-Risk coverage, which includes "all risks" of direct physical loss or damage including boiler explosion, mechanical and electrical breakdown, flood, earth movement, wind (named storm) all as more fully defined herein the policy document. The coverage has a liability of \$100,000,000 per occurrence in excess of a \$25,000,000 deductible. Premium for the term June 1, 2020 to May 31, 2021 is \$6,232,881. | | | |
| Palms Insurance Company, Limited | Palms writes a builder's risk line for various projects under construction. The stand alone builder's all risk coverage has a 50% or \$100,000,000 liability up to \$200,000,000 per occurrence in excess of policy deductibles and 50% of sublimits. Premium for the term June 1, 2020 to May 31, 2021 is \$171,273. | | | |

Analysis of Diversification Activity New or Amended Contracts with Affiliated Companies

Florida Power & Light Company

For the Year Ended December 31, 2020

Provide a synopsis of each new or amended contract, agreement, or arrangement with affiliated companies for the purchase, lease, or sale of land, goods, or services (excluding tariffed items). The synopsis shall include, at a minimum, the terms, price, quantity, amount, and duration of the contracts.

| Synopsis of Contract (b) |
|---|
| Excess Liability Insurance was issued by Associated Electric & Gas Insurance Services (AEGIS) effective December 1, 2020. Palms has a 50% quota share of the \$35,000,000 liability per occurrence and \$70,000,000 per aggregate excess of the liability layer. Premium for the term December 1, 2020 to November 30, 2021 is \$2,407,161. Additional Excess Liability Insurance was issued effective December 1, 2020. Palms has a limit of liability each occurrence: \$60,000,000 excess of \$190,000,000 for FPL. Premium for the term December 1, 2020 to November 30, 2021 is \$732,440. |
| Effective October 30, 2020, A Corporate Services Agreement was executed between Trans Bay Cable, LLC and several of its affiliates, including Florida Power and Light Company. The agreement will expire on the 20th anniversary of the effective date, and will be subject to automatic extensions for additional 5 years periods from the initial expiration date. As consideration for performing support services hereunder, FPL shall be paid in accordance with the terms of its Cost Allocation Manual. |
| |
| |

ANALYSIS OF DIVERSIFICATION ACTIVITY Individual Affiliated Transactions in Excess of \$500,000

FLORIDA POWER & LIGHT COMPANY For the Year Ended December 31, 2020

Provide information regarding individual affiliated transactions in excess of \$500,000. Recurring monthly affiliated transactions which exceed \$500,000 per month should be reported annually in the aggregate. However, each land or property sales transaction even though similar sales recur, should be reported as a "non-recurring" item for the period in which it occurs.

| Line | Name of Affiliate | Description of Transaction | Dollar Amount |
|------|--|--|---------------|
| No. | (a) | (b) | (c) |
| 1 | Cedar Bay Generating Company, LP | Funding of Cash Disbursements | 5,102,311 |
| 2 | Florida Southeast Connection, LLC | Natural Gas Purchases from Affiliate | 107,835,723 |
| 3 | FPL Energy Services, LLC | Federal Tax Payments due from Affiliate | 8,709,310 |
| 4 | FPL Energy Services, LLC | State Tax Payments due from Affiliate | 2,104,518 |
| 5 | FPL Services, LLC | Cash Transfers from Subsidiary | 11,066,023 |
| 6 | FPL Services, LLC | Cash Transfers to Subsidiary | 9,233,878 |
| 7 | Gulf Power Company | Charge for Affiliate Share of Insurance Premiums | 526,286 |
| 8 | Gulf Power Company | Corporate Finance Support Provided to Affiliate | 1,298,916 |
| 9 | Gulf Power Company | Corporate Services Charge to Affiliate | 3,045,232 |
| 10 | Gulf Power Company | Human Resources Services Provided to Affiliate | 1,776,644 |
| 11 | Gulf Power Company | Natural Gas Sales to Affiliate | 46,394,920 |
| 12 | Gulf Power Company | Power Delivery Services Provided to Affiliate | 8,965,554 |
| 13 | Gulf Power Company | Sale of Asset/Inventory | 7,893,711 |
| 14 | Gulf Power Company | Storm Support Provided to Affiliate | 7,534,958 |
| 15 | Indiantown Cogeneration, L.P. | Partnership Distribution to FPL | 63,320,642 |
| 16 | Indiantown Cogeneration, L.P. | Purchase of Energy and Capacity | 94,532,144 |
| 17 | Jupiter-Tequesta A/C, Plumbing & Electric, LLC | Federal Tax Distribution Due to Affiliate | 1,206,498 |
| 18 | KPB Financial Corporation | Federal Tax Payments/Distributions | 6,102,447 |
| 19 | KPB Financial Corporation | Non Qualified Fund Tax Payment | 14,599,122 |
| 20 | KPB Financial Corporation | State Tax Payments/Distributions | 1,903,392 |
| 21 | KPB Financial Corporation | Storm Fund Tax Payment | 852,690 |
| 22 | NextEra Energy Capital Holdings, Inc. | Charge for Affiliate Share of Insurance Premiums | 694,166 |
| 23 | NextEra Energy Capital Holdings, Inc. | Transfer Contributions to Affiliate | 13,106,312 |
| 24 | NextEra Energy Constructors LLC | Sale of Asset/Inventory | 734,813 |
| 25 | NextEra Energy Foundation, Inc. | 2020 Foundation Contribution | 6,000,000 |
| 26 | NextEra Energy Resources, LLC | Corporate Services Charge to Affiliate | 83,889,973 |
| 27 | NextEra Energy Resources, LLC | Human Resources Services Provided to Affiliate | 2,252,956 |
| | | | |

ANALYSIS OF DIVERSIFICATION ACTIVITY Individual Affiliated Transactions in Excess of \$500,000

FLORIDA POWER & LIGHT COMPANY

For the Year Ended December 31, 2020

Provide information regarding individual affiliated transactions in excess of \$500,000. Recurring monthly affiliated transactions which exceed \$500,000 per month should be reported annually in the aggregate. However, each land or property sales transaction even though similar sales recur, should be reported as a "non-recurring" item for the period in which it occurs.

| | Name of | | |
|-------------|---|--|----------------------|
| Line No. | Affiliate (a) | Transaction (b) | Dollar Amount (c) |
| 110. | (a) | (0) | (0) |
| 28 | NextEra Energy Resources, LLC | Corporate Finance Support Provided to Affiliate | 569,642 |
| 29 | NextEra Energy Resources, LLC | Space & Furniture Billing to Affiliate | 9,098,905 |
| 30 | NextEra Energy Resources, LLC | Storm Support Provided by Affiliate | 582,852 |
| 31 | NextEra Energy, Inc. | 401K Forfeitures Reimbursed by Affiliate | 728,266 |
| 32 | NextEra Energy, Inc. | 401K Match Activity Reimbursed by FPL to Affiliates | 925,830 |
| 33 | NextEra Energy, Inc. | Compensation, Deferred Comp, Incentives, Stock Awards, RSA Amortization, Pension & Other Employee Benefits Plans | 45,760,339 |
| 34 | NextEra Energy, Inc. | Equity Contribution from Affiliate | 1,900,000,000 |
| 35 | NextEra Energy, Inc. | Dividend Contribution Paid to Affiliate | 3,980,000,000 |
| 36 | NextEra Energy, Inc. | Executive Incentive Transfer from Affiliate | 14,501,200 |
| 37 | NextEra Energy, Inc. | Federal Tax Payments/Distributions | 87,762,071 |
| 38 | NextEra Energy, Inc. | Reimbursement for National Advertising Campaign | 2,051,292 |
| 39 | NextEra Energy, Inc. | State Tax Payments/Distributions | 13,410,801 |
| 40 | Palms Insurance Company, Limited | Contractor Workers' Compensation Insurance Premium | 1,106,432 |
| 41 | Palms Insurance Company, Limited | Crime Insurance Premium | 605,193 |
| 42 | Palms Insurance Company, Limited | Employee Workers' Compensation Insurance Premium | 4,480,856 |
| 43 | Palms Insurance Company, Limited | Excess Liability Premium | 2,400,000 |
| 44 | Palms Insurance Company, Limited | Fleet Vehicle Liability Insurance Premium | 5,872,421 |
| 45 | Palms Insurance Company, Limited | Property All Risk Insurance Premium | 6,232,881 |
| 46 | Pivotal Utility Holdings Inc. d/b/a Florida City Gas | Cash Transfers to Affiliate | 90,000,000 |
| 47 | Pivotal Utility Holdings Inc. d/b/a Florida City Gas | Federal Tax Payments due from Affiliate | 868,300 |
| 48 | Pivotal Utility Holdings Inc. d/b/a Florida City Gas | Interest Paid by Affiliate for Note Receivable | 671,150 |
| 49 | Pivotal Utility Holdings Inc. d/b/a Florida City Gas | Natural Gas Sales to Affiliate | 5,689,417 |
| 50 | Sabal Trail Transmission LLC | Transportion of Natural Gas Provided by Affiliate | 268,490,619 |
| 51 | | | |
| 52 | | | |
| 53 | | | |
| 54 | General Comments: | | |
| 55 | Items exclude payments of cash collected on behalf of Affiliates. | | |

FLORIDA POWER & LIGHT COMPANY For the Year Ended December 31, 2020

Grouped by affiliate, list each contract, agreement, or other business transaction exceeding a cumulative amount of \$300 in any one year, entered into between the Respondent and an affiliated business or financial organization, firm, or partnership identifying parties, amounts, dates, and product, asset, or service involved.

(a) Enter name of affiliate.

- (b) Give description of type of service, or name the product involved.
 (c) Enter contract or agreement effective dates.
 (d) Enter the letter "p" if the service or product is purchased by the Respondent: "s" if the service or
- (r) Enter to letter by the Respondent.
 (e) Enter utility account number in which charges are recorded.
 (f) Enter total amount paid, received, or accrued during the year for each type of service or product listed in column (c). Do not net amounts when services are both received and provided.

| | Type of Service | Relevant Contract | Total Ch | | narge for Year | |
|-----------------------------------|---|------------------------------------|---------------|-------------------|------------------|--|
| Name of Affiliate | and/or Name of Product | or Agreement and Effective Date | "P" or "S" | Account Number | Dollar Amount | |
| (a) | (b) | (c) | (d) | (e) | Amount (f) | |
| 700 Universe, LLC | Corporate Development Services | | s | 146 | 1,213,474 | |
| 700 Universe, LLC | Information Technology Services | | s | 146 | 239,357 | |
| 700 Universe, LLC | Power Delivery Support | | S | 146 | 317 | |
| 700 Universe, LLC | Power Generation Prior Year Labor Adjustments | | s | 146 | (303,431) | |
| AE Langdon Wind II, LLC | Power Delivery Support | | S | 146 | 799 | |
| AE Langdon Wind II, LLC | Power Generation Support | | S | 146 | 1,326 | |
| Alandco, Inc. | Corporate Real Estate Services | | S | 146 | 5,951 | |
| Alton Leigh Investments, LLC | Funding of Cash Disbursements | | S | 146 | 125,000 | |
| Arlington Energy Center I, LLC | Environmental Services | | S | 146 | 15,111 | |
| Armadillo Flats Wind Project, LLC | Power Generation Support | | s | 146 | 334 | |
| Ashtabula Wind I LLC | Power Generation Support | | S | 146 | 35,722 | |
| Ashtabula Wind II, LLC | Power Delivery Support | | S | 146 | 790 | |
| Ashtabula Wind II, LLC | Power Generation Support | | S | 146 | 22,028 | |
| Ashtabula Wind III, LLC | Power Delivery Support | | s | 146 | 790 | |
| Ashtabula Wind III, LLC | Power Generation Support | | s | 146 | 19,407 | |
| Ashtabula Wind, LLC | Human Resources Services | | S | 146 | 755 | |
| Ashtabula Wind, LLC | Power Delivery Support | | s | 146 | 799 | |
| Ashtabula Wind, LLC | Power Generation Support | | s | 146 | 6,571 | |
| Baldwin Wind, LLC | Power Delivery Support | | s | 146 | 790 | |
| Blackwell Wind LLC | Information Technology Services | | s | 146 | 600 | |
| Blackwell Wind LLC | Power Delivery Support | | s | 146 | 799 | |
| Blackwell Wind LLC | Power Generation Support | | S | 146 | 1,044 | |
| Blue Summit II Wind, LLC | Power Generation Support | | s | 146 | 1,443 | |
| Blue Summit III Wind LLC | Information Technology Services | | S | 146 | 527 | |
| Blue Summit III Wind LLC | Power Generation Support | | s | 146 | 9,982 | |
| Blue Summit Wind LLC | Human Resources Services | | s | 146 | 315 | |
| Blue Summit Wind LLC | Power Delivery Support | | s | 146 | 790 | |
| Blue Summit Wind LLC | Power Generation Support | | s | 146 | 46,675 | |
| Bluebell Solar II LLC | Integrated Supply Chain Services | | s | 146 | 43,654 | |
| Bluebell Solar II LLC | Power Generation Support | | s | 146 | 22,702 | |
| Bluebell Solar LLC | Engineering & Construction Support | | s | 146 | 26,686 | |
| Blythe Energy Storage II LLC | Information Technology Services | | s | 146 | 26,610 | |
| Blythe Solar 110 LLC | Power Delivery Support | | s | 146 | 3,284 | |
| Blythe Solar 110 LLC | Power Generation Support | | S | 146 | 1,510 | |

FLORIDA POWER & LIGHT COMPANY For the Year Ended December 31, 2020

| | Type of Service | Relevant Contract | | | |
|---------------------------------|----------------------------------|------------------------------------|---------------|-------------------|------------------|
| Name of Affiliate | and/or Name of Product | or Agreement and Effective Date | "P" or "S" | Account Number | Dollar Amount |
| (a) | (b) | (c) | (d) | (e) | (f) |
| Blythe Solar II LLC | Power Delivery Support | | S | 146 | 619 |
| Blythe Solar II LLC | Power Generation Support | | S | 146 | 1,518 |
| Blythe Solar III LLC | Integrated Supply Chain Services | | | 146 | 75,039 |
| Blythe Solar III LLC | Power Generation Support | | S | 146 | 2,202 |
| Blythe Solar IV LLC | General Counsel Services | | S | 146 | 8,342 |
| Blythe Solar IV LLC | Power Generation Support | | S | 146 | 35,577 |
| Borderlands Wind LLC | General Counsel Services | | S | 146 | 1,609 |
| Borderlands Wind LLC | Information Technology Services | | S | 146 | 28,559 |
| Borderlands Wind LLC | Integrated Supply Chain Services | | S | 146 | 42,380 |
| Brady Wind II LLC | Power Delivery Support | | S | 146 | 790 |
| Brady Wind II LLC | Power Generation Support | | S | 146 | 6,583 |
| Brady Wind LLC | Power Delivery Support | | S | 146 | 790 |
| Brady Wind LLC | Power Generation Support | | S | 146 | 5,693 |
| Breckinridge Wind Project LLC | Human Resources Services | | S | 146 | 464 |
| Breckinridge Wind Project LLC | Power Delivery Support | | S | 146 | 799 |
| Breckinridge Wind Project LLC | Power Generation Support | | S | 146 | 1,434 |
| Bronco Plains Wind LLC | Information Technology Services | | S | 146 | 10,395 |
| Bronco Plains Wind LLC | Integrated Supply Chain Services | | S | 146 | 18,640 |
| Bronco Plains Wind LLC | Power Generation Support | | S | 146 | 4,575 |
| Burleigh County Wind LLC | Information Technology Services | | S | 146 | 1,169 |
| Burleigh County Wind LLC | Power Delivery Support | | S | 146 | 799 |
| Burleigh County Wind LLC | Power Generation Support | | S | 146 | 1,806 |
| Butler Ridge Wind Energy LLC | Power Delivery Support | | s | 146 | 790 |
| Butler Ridge Wind Energy LLC | Power Generation Support | | s | 146 | 20,696 |
| Callahan Wind Divide LLC | Power Delivery Support | | S | 146 | 2,835 |
| Cap Ridge Wind I LLC | Information Technology Services | | s | 146 | 500 |
| Cap Ridge Wind I LLC | Power Delivery Support | | s | 146 | 1,098 |
| Cap Ridge Wind I LLC | Power Generation Support | | s | 146 | 23,792 |
| Cap Ridge Wind II LLC | Power Delivery Support | | s | 146 | 1,098 |
| Cap Ridge Wind III LLC | Power Delivery Support | | s | 146 | 1,098 |
| Cap Ridge Wind III LLC | Power Generation Support | | S | 146 | 17,464 |
| Cap Ridge Wind IV LLC | Power Delivery Support | | s | 146 | 2,538 |
| Cap Ridge Wind IV LLC | Power Generation Support | | s | 146 | 17,464 |
| Capricorn Ridge Wind LLC | Human Resources Services | | s | 146 | 18,606 |
| Capricorn Ridge Wind LLC | Power Generation Support | | s | 146 | 18,771 |
| Carousel Wind Farm LLC | Human Resources Services | | s | 146 | 315 |
| Carousel Wind Farm LLC | Power Delivery Support | | S | 146 | 790 |
| Cedar Bay Generating Company LP | Power Generation Support | | s | 146 | 123,203 |
| , , , | | | | | -, |

| | Type of Service | Relevant Contract | T | Total Cha | ge for Year | |
|---|--|------------------------------------|---------------|-------------------|------------------|--|
| Name of Affiliate | and/or Name of Product | or Agreement and Effective Date | "P" or "S" | Account Number | Dollar Amount | |
| (a) | (b) | (c) | (d) | (e) | (f) | |
| Cedar Bay Generating Company LP | Funding of Cash Disbursements | | S | 146 | 3,258,007 | |
| Cedar Bay Generating Company LP | Reimbursement of Employee Expenses | | S | 146 | 2,542 | |
| Cedar Bay Generating Company LP | State Tax Payments/Distributions | | S | 146 | 62,801 | |
| Cedar Bay Generating Company LP | Reimbursement for Railcar Damage Costs | | S | 146 | 135,764 | |
| Cedar Bluff Wind LLC | Information Technology Services | | S | 146 | 906 | |
| Cedar Bluff Wind LLC | Power Delivery Support | | S | 146 | 799 | |
| Cedar Bluff Wind LLC | Power Generation Support | | S | 146 | 2,936 | |
| Cedar Springs Wind LLC | Information Technology Services | | S | 146 | 18,539 | |
| Cedar Springs Wind LLC | Integrated Supply Chain Services | | S | 146 | 46,687 | |
| Cedar SpringsWind III LLC | Information Technology Services | | S | 146 | 18,933 | |
| Chaves County Solar LLC | Power Delivery Support | | S | 146 | 587 | |
| Chicot Solar LLC | General Counsel Services | | S | 146 | 1,435 | |
| Chicot Solar LLC | Integrated Supply Chain Services | | S | 146 | 76,548 | |
| Chicot Solar LLC | Power Generation Support | | S | 146 | 21,040 | |
| Cimarron Wind Energy, LLC | Human Resources Services | | S | 146 | 315 | |
| Cimarron Wind Energy, LLC | Information Technology Services | | S | 146 | 600 | |
| Cimarron Wind Energy, LLC | Power Delivery Support | | S | 146 | 799 | |
| Clear Sky Power & Technology Fund I LLC | Space & Furniture Billings | | S | 454 | 212,637 | |
| Cool Springs Solar LLC | Environmental Services | | S | 146 | 1,119 | |
| Cool Springs Solar LLC | Information Technology Services | | S | 146 | 26,610 | |
| Coolidge Solar I LLC | General Counsel Services | | S | 146 | 337 | |
| Coolidge Solar I LLC | Integrated Supply Chain Services | | S | 146 | 748 | |
| Coolidge Solar I LLC | Power Generation Support | | s | 146 | 598 | |
| Cottonwood Wind LLC | Power Delivery Support | | S | 146 | 799 | |
| Crowned Ridge Wind II LLC | Integrated Supply Chain Services | | S | 146 | 40,818 | |
| Crowned Ridge Wind LLC | Integrated Supply Chain Services | | S | 146 | 10,422 | |
| Crowned Ridge Wind LLC | Power Generation Support | | S | 146 | 12,783 | |
| Crystal Lake Wind I | Information Technology Services | | S | 146 | 431 | |
| Crystal Lake Wind I | Power Generation Support | | s | 146 | 43,984 | |
| Crystal Lake Wind II LLC | Power Generation Support | | S | 146 | 42,940 | |
| Crystal Lake Wind II LLC | Power Delivery Support | | s | 146 | 799 | |
| Crystal Lake Wind II LLC | Power Generation Support | | S | 146 | 2,826 | |
| Crystal Lake Wind III LLC | Power Delivery Support | | s | 146 | 790 | |
| Crystal Lake Wind III LLC | Power Generation Support | | s | 146 | 1,720 | |
| Crystal Lake Wind LLC | Human Resources Services | | s | 146 | 315 | |
| Crystal Lake Wind LLC | Power Delivery Support | | s | 146 | 799 | |
| Crystal Lake Wind LLC | Power Generation Support | | s | 146 | 1,389 | |
| Data Center Logistics LLC | Reimbursement of Employee Expenses | | s | 146 | 2,870 | |
| Data Center Logistics LLC | Information Technology Services | | s | 146 | 26,147 | |
| Davenport Solar LLC | General Counsel Services | | s | 146 | 712 | |
| Day County Wind LLC | Power Delivery Support | | s | 146 | 790 | |
| Day County Wind LLC | Power Generation Support | | s | 146 | 17,773 | |

| | Type of Service | Relevant Contract | | Total Cha | rge for Year |
|---|------------------------------------|------------------------------------|---------------|-------------------|------------------|
| Name of Affiliate | and/or Name of Product | or Agreement and Effective Date | "P" or "S" | Account Number | Dollar Amount |
| (a) | (b) | (c) | (d) | (e) | (f) |
| Desert Sunlight 250 LLC | Power Delivery Support | | S | 146 | 2,819 |
| Desert Sunlight 250 LLC | Power Generation Support | | S | 146 | 517 |
| Desert Sunlight 300 LLC | Human Resources Services | | S | 146 | 315 |
| Desert Sunlight 300 LLC | Power Generation Support | | S | 146 | 814 |
| Desert Sunlight Investment Holdings LLC | General Counsel Services | | S | 146 | 47,788 |
| DG 1 Acquisition Co LLC | Corporate Development Services | | S | 146 | 30,531 |
| DG 1 Acquisition Co LLC | Corporate Finance Support | | s | 146 | 8,214 |
| DG 1 Acquisition Co LLC | General Counsel Services | | S | 146 | 20,987 |
| DG 1 Acquisition Co LLC | Human Resources Services | | S | 146 | 44,505 |
| DG 1 Acquisition Co LLC | Information Technology Services | | s | 146 | 11,115 |
| DG 1 Acquisition Co LLC | Power Generation Support | | s | 146 | 5,500 |
| DG California Solar LLC | Integrated Supply Chain Services | | s | 146 | 505 |
| DG New Jersey Solar LLC | General Counsel Services | | s | 146 | 6,657 |
| DG Project Construction LLC | Corporate Security Support | | s | 146 | 1,432 |
| DG Project Construction LLC | Engineering & Construction Support | | s | 146 | 173,904 |
| DG Project Construction LLC | Environmental Services | | s | 146 | 5,831 |
| DG Project Construction LLC | General Counsel Services | | s | 146 | 7,483 |
| DG Project Construction LLC | Information Technology Services | | s | 146 | 18,498 |
| DG Project Construction LLC | Integrated Supply Chain Services | | s | 146 | 44,259 |
| DG West 1 LLC | Information Technology Services | | s | 146 | 500 |
| Dodge County Wind LLC | Engineering & Construction Support | | s | 146 | 38,384 |
| Dodge Flat Solar LLC | Engineering & Construction Support | | s | 146 | 44,558 |
| Double Hook Realty, LLC | Transfer of Land Option | | s | 146 | 600,000 |
| Dougherty County Solar LLC | Engineering & Construction Support | | s | 146 | 1,922 |
| Dougherty County Solar LLC | Environmental Services | | s | 146 | 332 |
| Dougherty County Solar LLC | Integrated Supply Chain Services | | s | 146 | 2,749 |
| Dougherty County Solar LLC | Power Generation Support | | s | 146 | 1,292 |
| Eagle Crest Energy Co | Information Technology Services | | s | 146 | 347 |
| East Hampton Energy Storage Center LLC | General Counsel Services | | s | 146 | 1,769 |
| East Point Energy Center LLC | General Counsel Services | | s | 146 | 964 |
| East Point Energy Center LLC | Integrated Supply Chain Services | | s | 146 | 4,621 |
| EFH Merger Co LLC | General Counsel Services | | s | 146 | 368 |
| Eight Point Wind LLC | Engineering & Construction Support | | s | 146 | 38,384 |
| Elk City Renewables II LLC | Power Delivery Support | | s | 146 | 789 |
| Elk City Wind LLC | Power Delivery Support | | s | 146 | 799 |
| Elmira Energy Storage LP | Power Generation Support | | s | 146 | 4,208 |
| Emmons-Logan Wind LLC | Power Generation Support | | s | 146 | 17,571 |
| Ensign Wind LLC | Human Resources Services | | s | 146 | 500 |
| - | | | | | |

| Ensign Wind LLC Power Generation Support Si Varwycke Partners LP Si Varwycke Partn | | Type of Service | Relevant Contract | | Total Charge for Year | | |
|--|------------------------------------|----------------------------------|-------------------|-----|-----------------------|-----------|--|
| Energy WireLLC Information Technology Survivale S 146 799 Energy WireLLC Power Delivery Support S 146 799 Energy WireLLC Power Delivery Support S 146 779 Energy WireLLC Power Generation Support S 146 779 Energy WireLLC Power Generation Support S 146 779 EST Vansyche Partwest IP Power Generation Support S 146 748 Familiagion Salur LC Enricommental Services S 148 7,246 Familiagion Salur LC Integrated Supply Chain Services S 148 7,246 Familiagion Salur LC Salor Absorbtioners S 148 15,177 Familiagion Salur LC Enricommental Supply Chain Services S 148 3,228 Familiagion Salur LC Salor Absorbtioners S 146 15,177 Familiagion Salur LC Enricommental Supply Chain Services S 148 3,228 Familiagion Salur LC Enricommental Supply Chain Services S 148 2,234 Familiagion Salur Salur LC Enricommental Supply Chain Services S 148 2,234 Familiagion Salur Salur LC Enricommental Supply Chain Services S 148 1,322 Familia Rememble Partners LLC Enricommental Supply Chain Services S 148 1,322 Familia Rememble Partners LLC Protect Development Support S 149 1,322 Familia Services S 149 1,322 Familia Supply Chain Services S 149 | | | | | | | |
| Process Part | (a) | (b) | (c) | (d) | (e) | (f) | |
| Ensign Wind LLC Power Generation Support Si Varwycke Partners LP Si Varwycke Partn | Ensign Wind LLC | Information Technology Services | | S | 146 | 600 | |
| Sil Vaneyske Partners LP | Ensign Wind LLC | Power Delivery Support | | S | 146 | 799 | |
| Sil Vampole Partners LP | Ensign Wind LLC | Power Generation Support | | S | 146 | 1,720 | |
| Farmington Solar LLC Environmental Services | ESI Vansycle Partners LP | Power Delivery Support | | S | 146 | 790 | |
| Farmington Soar LLC Integrated Supply Chain Services | ESI Vansycle Partners LP | Power Generation Support | | S | 146 | 4,494 | |
| Farmington Solar LLC Power Generation Support 3 3 148 50,200 Fish Springs Ramsh Solar LLC integrated Supply Chain Services 5 146 15,170 Finds Ramseable Partners LLC Sale of Asset/Inventory 5 146 14,205 Finds Remeable Partners LLC Environmental Services 5 146 14,205 Finds Remeable Partners LLC General Counsel Services 5 146 14,205 Finds Remeable Partners LLC General Counsel Services 5 146 14,205 Finds Remeable Partners LLC Integrated Supply Chain Services 5 146 14,205 Finds Remeable Partners LLC Project Development Support 5 146 15,332 Finds Remeable Partners LLC Project Development Support 5 146 15,332 Finds Remeable Partners LLC Project Development Support 5 146 15,332 Finds Remeable Partners LLC Project Development Support 5 146 15,332 Finds Remeable Partners LLC Project Development Support 5 146 15,332 Finds Southeast Connection LLC Cooperate Accounting Services 5 146 1,327 Finds Southeast Connection LLC Cooperate Resulting Services 5 146 1,327 Finds Southeast Connection LLC Cooperate Tax Support 5 146 1,327 Finds Southeast Connection LLC Cooperate Tax Support 5 146 1,327 Finds Southeast Connection LLC General Counsel Services 5 140 6,017 Finds Southeast Connection LLC General Counsel Services 5 140 6,017 Finds Southeast Connection LLC Project Development Support 5 146 146 154,125 Finds Southeast Connection LLC Project Development Support 5 146 146 154,125 Finds Southeast Connection LLC Project Development Support 5 146 146 154,125 Finds Southeast Connection LLC Project Development Support 5 146 146 14,171 Finds Southeast Connection LLC Project Development Support 5 146 146 146 146 146 146 146 146 146 146 | Farmington Solar LLC | Environmental Services | | S | 146 | 7,249 | |
| Fish Springs Ramch Solar LLC Integrated Supply Chain Services | Farmington Solar LLC | Integrated Supply Chain Services | | s | 146 | 92,853 | |
| | Farmington Solar LLC | Power Generation Support | | s | 146 | 59,260 | |
| Environmental Services | Fish Springs Ranch Solar LLC | Integrated Supply Chain Services | | S | 146 | 15,170 | |
| Findia Renewable Partners LLC | Florida Renewable Partners LLC | Sale of Asset/Inventory | | s | 146 | 35,228 | |
| Finds Renewable Partners LLC | Florida Renewable Partners LLC | Environmental Services | | s | 146 | 14,305 | |
| Project Development Support S 146 1,332.342 | Florida Renewable Partners LLC | General Counsel Services | | s | 146 | 2,374 | |
| Part | Florida Renewable Partners LLC | Integrated Supply Chain Services | | s | 146 | 15,332 | |
| Florida Southeast Connection LLC | Florida Renewable Partners LLC | Project Development Support | | s | 146 | 1,332,342 | |
| Florida Southeast Connection LLC Corporate Security Support S 146 1,205 | Florida Southeast Connection LLC | Natural Gas Purchases | | Р | 547 | 229,239 | |
| Florida Southeast Connection LLC | Florida Southeast Connection LLC | Corporate Accounting Services | | s | 146 | 3,877 | |
| Florida Southeast Connection LLC General Counsel Services S 146 4,771 | Florida Southeast Connection LLC | Corporate Security Support | | S | 146 | 1,205 | |
| Florida Southeast Connection LLC | Florida Southeast Connection LLC | Corporate Tax Support | | s | 146 | 4,877 | |
| Power Delivery Support S | Florida Southeast Connection LLC | General Counsel Services | | s | 146 | 4,771 | |
| Florida Southeast Connection LLC | Florida Southeast Connection LLC | Integrated Supply Chain Services | | s | 146 | 6,917 | |
| Florida Southeast Connection LLC | Florida Southeast Connection LLC | Power Delivery Support | | s | 146 | 10,352 | |
| FPL Energy Cape LLC Information Technology Services S 146 69,659 FPL Energy Hancock County Wind LLC Information Technology Services S 146 432 FPL Energy Hancock County Wind LLC Power Delivery Support S 146 799 FPL Energy Hancock County Wind LLC Power Generation Support S 146 14,171 FPL Energy Illinois Wind LLC General Counsel Services S 146 430 FPL Energy Illinois Wind LLC Power Delivery Support S 146 790 FPL Energy Illinois Wind LLC Power Generation Support S 146 56,173 FPL Energy New Mexico Wind LLC Power Generation Support S 146 56,173 FPL Energy North Dakota Wind LLC Human Resources Services S 146 565 FPL Energy North Dakota Wind LLC Power Delivery Support S 146 4,652 FPL Energy North Dakota Wind LLC Power Delivery Support S 146 790 FPL Energy Oklahoma Wind LLC Power Delivery Support S 146 790 <td>Florida Southeast Connection LLC</td> <td>Power Generation Support</td> <td></td> <td>s</td> <td>146</td> <td>154,152</td> | Florida Southeast Connection LLC | Power Generation Support | | s | 146 | 154,152 | |
| FPL Energy Hancock County Wind LLC FPU Energy Hancock County Wind LLC FPL Energy Hillinois Wind LLC FPL Energy New Mexico Wind LLC FPL Energy New Mexico Wind LLC FPL Energy New Mexico Wind LLC FPL Energy North Dakota Wind LLC FPU Energy Oliver Wind I LLC FPU Energy Oliver Wind I LLC FPU Energy Oliver Wind I LLC FPU Energy Pecos Wind I LLC FPU Energy Support FPL Energy Pecos Wind I LLC FPU Energy Pecos Wind I LLC FPU Energy Pecos Wind I LLC FPU Energy Support FPL Energy Pecos Wind I LLC FPU Energy Pecos Wind I LLC FPU Energy Pecos Wind I LLC FPU Energy Support FPL Energy Pecos Wind I LLC FPU Energy Support FPL Energy Pecos Wind I LLC FPU Energy Support FPL Energy Pecos Wind I LLC FPU Energy Support FPL Energy Pecos Wind I LLC FPU Energy Pecos Wind I LLC FPU Energy Support FPL Energy Pecos Wind I LLC FPU Energy Support FPL Energy Pecos Wind I LLC FPU Energy Support FPL Energy Support FPL Energy Pecos Wind I LLC FPU | Florida Southeast Connection LLC | Project Development Support | | s | 146 | 1,451 | |
| FPL Energy Hancock County Wind LLC Power Delivery Support S 146 799 FPL Energy Hancock County Wind LLC Power Generation Support S 146 14,171 FPL Energy Illinois Wind LLC General Counsel Services S 146 430 FPL Energy Illinois Wind LLC Power Delivery Support S 146 790 FPL Energy Illinois Wind LLC Power Generation Support S 146 56,173 FPL Energy New Mexico Wind LLC Power Generation Support S 146 4,304 FPL Energy North Dakota Wind LLC Power Generation Support S 146 4,304 FPL Energy North Dakota Wind LLC Power Delivery Support S 146 565 FPL Energy North Dakota Wind LLC Power Delivery Support S 146 4,652 FPL Energy North Dakota Wind LLC Power Generation Support S 146 799 FPL Energy Oklahoma Wind LLC Power Delivery Support S 146 799 FPL Energy Oklahoma Wind LLC Power Delivery Support S 146 790 FPL Energy Oliver Wind I LLC Power Delivery Support S 146 790 FPL Energy Pecos Wind I LLC Power Delivery Support S 146 790 FPL Energy Pecos Wind I LLC Power Delivery Support S 146 790 FPL Energy Pecos Wind I LLC Power Delivery Support S 146 1,439 | FPL Energy Cape LLC | Information Technology Services | | s | 146 | 69,659 | |
| FPL Energy Hancock County Wind LLC Power Generation Support S 146 14,171 FPL Energy Illinois Wind LLC General Counsel Services S 146 430 FPL Energy Illinois Wind LLC Power Delivery Support S 146 56,173 FPL Energy Illinois Wind LLC Power Generation Support S 146 56,173 FPL Energy New Mexico Wind LLC Power Generation Support S 146 56,173 FPL Energy North Dakota Wind LLC Power Generation Support S 146 4,304 FPL Energy North Dakota Wind LLC FPU Energy North Dakota Wind LLC Power Delivery Support S 146 4,652 FPL Energy North Dakota Wind LLC Power Generation Support S 146 790 FPL Energy North Dakota Wind LLC Power Generation Support S 146 799 FPL Energy Oklahoma Wind LLC Power Delivery Support S 146 790 FPL Energy Oklahoma Wind LLC Power Delivery Support S 146 790 FPL Energy Pecos Wind I LLC Power Delivery Support S 146 1,439 FPL Energy Pecos Wind I LLC Power Delivery Support S 146 1,439 | FPL Energy Hancock County Wind LLC | Information Technology Services | | s | 146 | 432 | |
| FPL Energy Illinois Wind LLC General Counsel Services S 146 430 FPL Energy Illinois Wind LLC Power Delivery Support S 146 790 FPL Energy Illinois Wind LLC Power Generation Support S 146 56,173 FPL Energy New Mexico Wind LLC Power Generation Support S 146 4,304 FPL Energy North Dakota Wind LLC Human Resources Services S 146 565 FPL Energy North Dakota Wind LLC Power Delivery Support S 146 4,652 FPL Energy North Dakota Wind LLC Power Generation Support S 146 32,283 FPL Energy Oklahoma Wind LLC Power Delivery Support S 146 799 FPL Energy Oliver Wind I LLC Power Delivery Support S 146 790 FPL Energy Pecos Wind I LLC General Counsel Services S 146 1,439 FPL Energy Pecos Wind I LLC Power Delivery Support S 146 1,366 | FPL Energy Hancock County Wind LLC | Power Delivery Support | | s | 146 | 799 | |
| FPL Energy Illinois Wind LLC Power Delivery Support S 146 790 FPL Energy Illinois Wind LLC Power Generation Support S 146 56,173 FPL Energy New Mexico Wind LLC Power Generation Support S 146 4,304 FPL Energy North Dakota Wind LLC Human Resources Services S 146 565 FPL Energy North Dakota Wind LLC Power Delivery Support S 146 4,652 FPL Energy North Dakota Wind LLC Power Generation Support S 146 32,283 FPL Energy Oklahoma Wind LLC Power Delivery Support S 146 790 FPL Energy Oliver Wind I LLC Power Delivery Support S 146 790 FPL Energy Pecos Wind I LLC Power Delivery Support S 146 790 FPL Energy Pecos Wind I LLC Power Delivery Support S 146 1,439 FPL Energy Pecos Wind I LLC Power Delivery Support S 146 1,439 | FPL Energy Hancock County Wind LLC | Power Generation Support | | S | 146 | 14,171 | |
| FPL Energy Illinois Wind LLC Power Generation Support S 146 56,173 FPL Energy New Mexico Wind LLC Power Generation Support S 146 4,304 FPL Energy North Dakota Wind LLC Human Resources Services S 146 565 FPL Energy North Dakota Wind LLC Power Delivery Support S 146 4,652 FPL Energy North Dakota Wind LLC Power Generation Support S 146 32,283 FPL Energy Oklahoma Wind LLC Power Delivery Support S 146 799 FPL Energy Oliver Wind I LLC Power Delivery Support S 146 790 FPL Energy Pecos Wind I LLC Power Delivery Support S 146 1,439 FPL Energy Pecos Wind I LLC Power Delivery Support S 146 1,439 | FPL Energy Illinois Wind LLC | General Counsel Services | | S | 146 | 430 | |
| FPL Energy New Mexico Wind LLC FPL Energy North Dakota Wind LLC FPL Energy Oklahoma Wind LLC FPL Energy Oklahoma Wind LLC FPL Energy Oliver Wind I LLC FPL Energy Pecos Wind I LLC | FPL Energy Illinois Wind LLC | Power Delivery Support | | S | 146 | 790 | |
| FPL Energy North Dakota Wind LLC FPU Energy North Dakota Wind LLC FPU Energy North Dakota Wind LLC FPU Energy Oklahoma Wind LLC FPU Energy Oklahoma Wind LLC FPU Energy Oklahoma Wind I LLC FPU Energy Oklahoma Wind I LLC FPU Energy Pecos Wind I LLC FP | FPL Energy Illinois Wind LLC | Power Generation Support | | s | 146 | 56,173 | |
| FPL Energy North Dakota Wind LLC Power Delivery Support S 146 4,652 FPL Energy North Dakota Wind LLC Power Generation Support S 146 32,283 FPL Energy Oklahoma Wind LLC Power Delivery Support S 146 799 FPL Energy Oliver Wind I LLC Power Delivery Support S 146 790 FPL Energy Pecos Wind I LLC General Counsel Services S 146 1,336 FPL Energy Pecos Wind I LLC Power Delivery Support S 146 1,366 | FPL Energy New Mexico Wind LLC | Power Generation Support | | s | 146 | 4,304 | |
| FPL Energy North Dakota Wind LLC Power Generation Support S 146 32,283 FPL Energy Oklahoma Wind LLC Power Delivery Support S 146 799 FPL Energy Oliver Wind I LLC Power Delivery Support S 146 790 FPL Energy Pecos Wind I LLC General Counsel Services S 146 1,439 FPL Energy Pecos Wind I LLC Power Delivery Support S 146 1,439 | FPL Energy North Dakota Wind LLC | Human Resources Services | | s | 146 | 565 | |
| FPL Energy Oklahoma Wind LLC Power Delivery Support S 146 799 FPL Energy Oliver Wind I LLC Power Delivery Support S 146 790 FPL Energy Pecos Wind I LLC General Counsel Services S 146 1,336 FPL Energy Pecos Wind I LLC Power Delivery Support S 146 1,366 | FPL Energy North Dakota Wind LLC | Power Delivery Support | | s | 146 | 4,652 | |
| FPL Energy Oliver Wind I LLC Power Delivery Support S 146 790 FPL Energy Pecos Wind I LLC General Counsel Services S 146 1,439 FPL Energy Pecos Wind I LLC Power Delivery Support S 146 1,366 | FPL Energy North Dakota Wind LLC | Power Generation Support | | s | 146 | 32,283 | |
| FPL Energy Pecos Wind I LLC General Counsel Services S 146 1,439 FPL Energy Pecos Wind I LLC Power Delivery Support S 146 1,366 | FPL Energy Oklahoma Wind LLC | Power Delivery Support | | s | 146 | 799 | |
| FPL Energy Pecos Wind I LLC Power Delivery Support S 146 1,366 | FPL Energy Oliver Wind I LLC | Power Delivery Support | | s | 146 | 790 | |
| | FPL Energy Pecos Wind I LLC | General Counsel Services | | s | 146 | 1,439 | |
| FPL Energy Pecos Wind I LLC Power Generation Support S 146 18,378 | FPL Energy Pecos Wind I LLC | Power Delivery Support | | s | 146 | 1,366 | |
| | FPL Energy Pecos Wind I LLC | Power Generation Support | | s | 146 | 18,378 | |

| | Type of Service | Relevant Contract | | | rge for Year |
|----------------------------------|--|------------------------------------|---------------|-------------------|------------------|
| Name of Affiliate | and/or Name of Product | or Agreement and Effective Date | "P" or "S" | Account Number | Dollar Amount |
| (a) | (b) | (c) | (d) | (e) | (f) |
| FPL Energy Services, Inc. | Customer Service Capital Support | | Р | 107 | 14,449 |
| FPL Energy Services, Inc. | Storm Support | | Р | 186 | 130,599 |
| FPL Energy Services, Inc. | Reimbursement of Employee Expenses | | Р | 234 | 3,518 |
| FPL Energy Services, Inc. | State Tax Payments/Distributions | | Р | 234 | 448,975 |
| FPL Energy Services, Inc. | Reimbursement of Expenses | | Р | 234 | 44,283 |
| FPL Energy Services, Inc. | Lighting Program Support | | Р | 580 | 33,130 |
| FPL Energy Services, Inc. | Call Center Services | | Р | 903 | 1,333 |
| FPL Energy Services, Inc. | Services Received by FPL | | Р | 910 | 325 |
| FPL Energy Services, Inc. | Revenue Enhancement Services | | Р | 916 | 78,683 |
| FPL Energy Services, Inc. | Revenue Enhancement Services | | Р | 923 | 10,184 |
| FPL Energy Services, Inc. | Human Resources Services | | s | 146 | 3,443 |
| FPL Energy Services, Inc. | Human Resources Services | | S | 146 | 971 |
| FPL Energy Services, Inc. | Management Fee for Care Center Support | | S | 146 | 1,000,068 |
| FPL Energy Services, Inc. | Reimbursement of Employee Expenses | | s | 146 | 2,109 |
| FPL Energy Services, Inc. | Reimbursement for Returned Customer Checks | | s | 146 | 60,444 |
| FPL Energy Services, Inc. | Reimbursement of Expenses | | s | 146 | 17,695 |
| FPL Energy Services, Inc. | State Tax Payments/Distributions | | S | 146 | 56,716 |
| FPL Energy Services, Inc. | Transfer of Employee Incentives | | S | 146 | 39,238 |
| FPL Energy Services, Inc. | Charge for Affiliate Share of Insurance Premiums | | S | 146 | 129,338 |
| FPL Energy Services, Inc. | Corporate Accounting Services | | S | 146 | 660 |
| FPL Energy Services, Inc. | Corporate Real Estate Services | | S | 146 | 1,938 |
| FPL Energy Services, Inc. | Corporate Services Charge | | s | 146 | 2,839,989 |
| FPL Energy Services, Inc. | Corporate Systems Usage Billing | | s | 146 | 106,079 |
| FPL Energy Services, Inc. | Customer Care Center Charges | | s | 146 | 635,199 |
| FPL Energy Services, Inc. | Energy Marketing & Trading Services | | s | 146 | 2,733 |
| FPL Energy Services, Inc. | Financial Planning & Analysis Services | | s | 146 | 9,662 |
| FPL Energy Services, Inc. | General Counsel Services | | s | 146 | 136,606 |
| FPL Energy Services, Inc. | Human Resources Services | | S | 146 | 251,027 |
| FPL Energy Services, Inc. | Information Technology Services | | S | 146 | 95,311 |
| FPL Energy Services, Inc. | Risk Management Services | | S | 146 | 2,345 |
| FPL Energy Services, Inc. | Sales Program Support | | s | 146 | 5,733,982 |
| FPL Energy Services, Inc. | Space & Furniture Billings | | s | 454 | 672,135 |
| FPL Energy Services, Inc. | Services Received by FPL | | Р | 580 | 16,228 |
| FPL Energy Services, Inc. | Services Received by FPL | | Р | 582 | 8,101 |
| FPL Energy Services, Inc. | Services Received by FPL | | Р | 590 | 389,466 |
| FPL Energy Services, Inc. | Services Received by FPL | | P | 923 | 26,359 |
| FPL Energy South Dakota Wind LLC | Power Delivery Support | | s | 146 | 799 |
| FPL Energy South Dakota Wind LLC | Power Generation Support | | s | 146 | 45,521 |
| FPL Energy Stateline II Inc | Power Delivery Support | | s | 146 | 790 |
| FPL Energy Stateline II Inc | Power Generation Support | | S | 146 | 19,706 |
| FPL Energy Vansycle, LLC | Power Delivery Support | | S | 146 | 790 |
| TI LENGING VAIISYOIC, LLO | Fower Delivery Support | | ٥ | 140 | 790 |

| Manage | Type of Service | Relevant Contract | "D" | | rge for Year |
|----------------------------------|------------------------------------|------------------------------------|---------------|-------------------|------------------|
| Name of Affiliate | and/or Name of Product | or Agreement and Effective Date | "P" or "S" | Account Number | Dollar Amount |
| (a) | (b) | (c) | (d) | (e) | (f) |
| FPL Energy Vansycle, LLC | Power Generation Support | | S | 146 | 29,510 |
| FPL Energy Vansycle, LLC | Sale of Asset/Inventory | | S | 146 | 47,087 |
| FPL Energy Wyman IV LLC | Power Delivery Support | | S | 146 | 1,495 |
| FPL Energy Wyman IV LLC | Power Generation Support | | S | 146 | 57,137 |
| FPL Energy Wyman LLC | Corporate Development Services | | S | 146 | 943 |
| FPL Energy Wyman LLC | Human Resources Services | | S | 146 | 2,114 |
| FPL Energy Wyman LLC | Power Delivery Support | | S | 146 | 2,751 |
| FPL Energy Wyman LLC | Power Generation Support | | S | 146 | 70,650 |
| FPL Group International Inc. | Power Generation Support | | S | 146 | 11,846 |
| FPL Readi-Power, LLC | Federal Tax Payments/Distributions | | Р | 234 | 94,295 |
| FPL Readi-Power, LLC | State Tax Payments/Distributions | | Р | 234 | 20,777 |
| FPL Readi-Power, LLC | State Tax Payments/Distributions | | S | 146 | 4,182 |
| FPL Readi-Power, LLC | Customer Care Center Charges | | s | 146 | 5,243 |
| FPL Readi-Power, LLC | Sales Program Support | | s | 146 | 16,086 |
| FPL Services, LLC | State Tax Payments/Distributions | | Р | 234 | 32,158 |
| FPL Services, LLC | Reimbursement of Expenses | | Р | 234 | 34,613 |
| FPL Services, LLC | Funding of Cash Disbursements | | s | 146 | 272,964 |
| FPL Services, LLC | Reimbursement of Employee Expenses | | S | 146 | 2,198 |
| FPL Services, LLC | Sales Program Support | | s | 146 | 2,295,188 |
| FPL Smart Services, LLC | Federal Tax Payments/Distributions | | Р | 234 | 429,576 |
| FPL Smart Services, LLC | State Tax Payments/Distributions | | Р | 234 | 96,922 |
| FPL Smart Services, LLC | State Tax Payments/Distributions | | S | 146 | 17,486 |
| FPL Smart Services, LLC | Sales Program Support | | s | 146 | 2,412 |
| FPLE Cowboy Wind, LLC | Power Delivery Support | | s | 146 | 799 |
| FPLE Green Power Wind, LLC | Power Delivery Support | | s | 146 | 790 |
| FPLE Green Power Wind, LLC | Power Generation Support | | s | 146 | 556 |
| FPLE Horse Hollow Wind LLC | Human Resources Services | | s | 146 | 755 |
| FPLE Montezuma Wind LLC | Power Delivery Support | | s | 146 | 790 |
| FPLE Montezuma Wind LLC | Power Generation Support | | s | 146 | 28,098 |
| FPLE Rockaway Peaking Facilities | General Counsel Services | | s | 146 | 1,670 |
| FPLE Solar Partners III-VII LLC | Human Resources Services | | s | 146 | 755 |
| FPLE Sooner Wind, LLC | Power Delivery Support | | s | 146 | 799 |
| FPLE Upton Wind I LLC | Power Delivery Support | | s | 146 | 790 |
| · | | | | | |
| FPLE Upton Wind I LLC | Power Generation Support | | S | 146 | 851 |
| Frontier Utilities LLC | Information Technology Services | | S | 146 | 34,139 |
| FRP Columbia County Solar LLC | Project Development Support | | S | 146 | 29,016 |
| FRP Gadsden County Solar LLC | Project Development Support | | S | 146 | 9,654 |
| FRP Gilchrist County Solar LLC | Project Development Support | | S | 146 | 21,876 |
| | | | | | |
| | | | | | |

| | Type of Service | Relevant Contract | | Total Cha | rge for Year |
|---------------------------------|--|------------------------------------|---------------|-------------------|------------------|
| Name of Affiliate | and/or Name of Product | or Agreement and Effective Date | "P" or "S" | Account Number | Dollar Amount |
| (a) | (b) | (c) | (d) | (e) | (f) |
| FRP Putnam County Solar LLC | Project Development Support | | S | 146 | 14,462 |
| Garden Wind LLC | Sale of Asset/Inventory | | S | 146 | 119,155 |
| Garden Wind LLC | Power Delivery Support | | S | 146 | 45,595 |
| Garden Wind LLC | Power Generation Support | | S | 146 | 28,189 |
| Generation Repair & Service LLC | Tool Repair Services Received by FPL | | Р | 234 | 51,324 |
| Generation Repair & Service LLC | Reimbursement of Expenses | | s | 146 | 8,100 |
| Generation Repair & Service LLC | Engineering & Construction Support | | s | 146 | 2,770 |
| Generation Repair & Service LLC | General Counsel Services | | S | 146 | 5,857 |
| Generation Repair & Service LLC | Information Technology Services | | s | 146 | 3,109 |
| Generation Repair & Service LLC | Power Generation Support | | s | 146 | 89,481 |
| Genesis Solar LLC | Corporate Security Support | | S | 146 | 2,402 |
| Genesis Solar LLC | General Counsel Services | | S | 146 | 4,432 |
| Genesis Solar LLC | Marketing & Communications Services | | s | 146 | 355 |
| Genesis Solar LLC | Power Delivery Support | | S | 146 | 11,642 |
| Genesis Solar LLC | Power Generation Support | | s | 146 | 125,407 |
| GEXA Energy Solutions LLC | Sales Program Support | | s | 146 | 9,280 |
| GEXA Energy, LP | Human Resources Services Received by FPL | | s | 146 | 1,992 |
| GEXA Energy, LP | Corporate Finance Support | | s | 146 | 122,754 |
| GEXA Energy, LP | Corporate Real Estate Services | | s | 146 | 698 |
| GEXA Energy, LP | Corporate Security Support | | s | 146 | 13,604 |
| GEXA Energy, LP | Corporate Tax Support | | s | 146 | 24,270 |
| GEXA Energy, LP | General Counsel Services | | s | 146 | 341,267 |
| GEXA Energy, LP | Human Resources Services | | s | 146 | 7,414 |
| GEXA Energy, LP | Information Technology Services | | S | 146 | 131,897 |
| GEXA Energy, LP | Sales Program Support | | s | 146 | 5,945 |
| Golden Hills North Wind LLC | Power Delivery Support | | s | 146 | 799 |
| Golden Hills Wind LLC | Power Delivery Support | | s | 146 | 790 |
| Golden Hills Wind LLC | Power Generation Support | | s | 146 | 1,801 |
| Golden West Power Partners LLC | Power Delivery Support | | s | 146 | 790 |
| GR Woodford Properties LLC | Corporate Support | | s | 146 | 129,073 |
| GR Woodford Properties LLC | Human Resources Services | | s | 146 | 5,595 |
| GR Woodford Properties LLC | State Tax Payments/Distributions | | Р | 234 | 125,449 |
| GR Woodford Properties LLC | State Tax Payments/Distributions | | s | 146 | 125,449 |
| Gray County Wind Energy LLC | Power Delivery Support | | S | 146 | 1,356 |
| Gray County Wind Energy LLC | Power Generation Support | | S | 146 | 9,118 |
| Grazing Yak Solar LLC | Integrated Supply Chain Services | | s | 146 | 1,625 |
| Grazing Yak Solar LLC | Power Generation Support | | S | 146 | 1,553 |
| Gulf Power Company | Information Technology Capital Support | | Р | 107 | 25,444 |
| Gulf Power Company | Power Generation Capital Support | | Р | 107 | 2,927 |
| Gulf Power Company | Purchase of Asset/Inventory | | Р | 154 | 8,823 |
| | | | | | |
| | | | | | |

| No. 6 | Type of Service | Relevant Contract | "D" | | rge for Year |
|----------------------|---|------------------------------------|---------------|-------------------|------------------|
| Name of Affiliate | and/or Name of Product | or Agreement and Effective Date | "P" or "S" | Account Number | Dollar Amount |
| (a) | (b) | (c) | (d) | (e) | (f) |
| Gulf Power Company | Solar Development Support | | P | 183 | 339,259 |
| Gulf Power Company | Storm Support | | P | 186 | 945,784 |
| Gulf Power Company | Services Received by FPL | | Р | 234 | 419,865 |
| Gulf Power Company | Purchase of Asset/Inventory | | Р | 234 | 70,865 |
| Gulf Power Company | Reimbursement of Employee Expenses | | Р | 234 | 15,490 |
| Gulf Power Company | Transfer of Employee Incentives | | Р | 234 | 119,954 |
| Gulf Power Company | Transfer of Project Costs | | Р | 234 | 73,325 |
| Gulf Power Company | Services Received by FPL | | Р | 408 | 9,869 |
| Gulf Power Company | Services Received by FPL | | Р | 426.5 | 1,484 |
| Gulf Power Company | Project Development Services Received by FPL | | Р | 506 | 30,057 |
| Gulf Power Company | Corporate Accounting Services Received by FPL | | Р | 923 | 6,757 |
| Gulf Power Company | Services Received by FPL | | Р | 923 | 183,498 |
| Gulf Power Company | Corporate Accounting Services Received by FPL | | Р | 926 | 431 |
| Gulf Power Company | Services Received by FPL | | Р | 926 | 13,466 |
| Gulf Power Company | Human Resources Services | | s | 146 | 2,560 |
| Gulf Power Company | Human Resources Services | | s | 146 | 3,066 |
| Gulf Power Company | Mutual Assistance Support | | s | 146 | 43,469 |
| Gulf Power Company | Power Delivery Services | | s | 146 | 1,469,213 |
| Gulf Power Company | Reimbursement of Employee Expenses | | s | 146 | 24,312 |
| Gulf Power Company | Reimbursement for Returned Customer Checks | | s | 146 | 10,133 |
| Gulf Power Company | Reimbursement of Employee Expenses | | s | 146 | 20,496 |
| Gulf Power Company | Sale of Asset/Inventory | | s | 146 | 737,268 |
| Gulf Power Company | Transfer of Employee Incentives | | s | 146 | 161,288 |
| Gulf Power Company | Transfer of Project Costs | | s | 146 | 316,413 |
| Gulf Power Company | Charge for Affiliate Share of Insurance Premiums | | s | 146 | 515,003 |
| Gulf Power Company | Compensation, Deferred Comp, Incentives, Stock Awards, RSA Amortization, Pension & Other Employee Benefits Plans | | S | 146 | 31,962 |
| Gulf Power Company | Corporate Accounting Services | | s | 146 | 11,528 |
| Gulf Power Company | Corporate Development Services | | s | 146 | 11,739 |
| Gulf Power Company | Corporate Finance Support | | s | 146 | 4,823,850 |
| Gulf Power Company | Corporate Real Estate Services | | s | 146 | 383,176 |
| Gulf Power Company | Corporate Security Support | | s | 146 | 46,826 |
| Gulf Power Company | Corporate Services Charge | | s | 146 | 13,339,312 |
| Gulf Power Company | Corporate Tax Support | | s | 146 | 229,490 |
| Gulf Power Company | Customer Service Support | | s | 146 | 4,182,899 |
| Gulf Power Company | Energy Marketing & Trading Services | | s | 146 | 132,558 |
| Gulf Power Company | Engineering & Construction Support | | s | 146 | 155,029 |
| | | | | | |
| Gulf Power Company | Environmental Services | | S | 146 | 61,751 |
| Gulf Power Company | Executive Support | | s | 146 | 95,627 |
| Gulf Power Company | External Affairs Support | | S | 146 | 15,686 |
| | | | | | |

| | Type of Service | Relevant Contract | Total Charge for Year | | | |
|-----------------------------------|--|--|-----------------------|-------------------|------------------|--|
| Name of Affiliate | and/or Name of Product | or Agreement and Effective Date | "P" or "S" | Account Number | Dollar Amount | |
| (a) | (b) | (c) | (d) | (e) | (f) | |
| Gulf Power Company | Financial Planning & Analysis Services | | S | 146 | 282,753 | |
| Gulf Power Company | General Counsel Services | | S | 146 | 630,139 | |
| Gulf Power Company | Human Resources Services | | S | 146 | 3,460,490 | |
| Gulf Power Company | Information Technology Services | | S | 146 | 15,202,296 | |
| Gulf Power Company | Integrated Supply Chain Services | | S | 146 | 3,418,853 | |
| Gulf Power Company | Internal Audit Services | | S | 146 | 216,420 | |
| Gulf Power Company | Marketing & Communications Services | | S | 146 | 57,800 | |
| Gulf Power Company | Power Delivery Support | | S | 146 | 1,365,605 | |
| Gulf Power Company | Power Generation Support | | S | 146 | 1,735,065 | |
| Gulf Power Company | Project Development Support | | S | 146 | 680,811 | |
| Gulf Power Company | Regulatory Affairs Support | | S | 146 | 442,414 | |
| Gulf Power Company | Risk Management Services | | S | 146 | 41,568 | |
| Gulf Power Company | Sales Program Support | | S | 146 | 129,617 | |
| Gulf Power Company | Storm Support | | s | 146 | 2,978,044 | |
| Gulf Power Company | Space & Furniture Billings | | S | 454 | 78,507 | |
| Gulf Power Company | Services Received by FPL | | Р | 234 | 22,150 | |
| Gulf Power Company | Services Received by FPL | | Р | 500 | 1,461 | |
| Gulf Power Company | Services Received by FPL | | Р | 546 | 2,534 | |
| Gulf Power Company | Services Received by FPL | | Р | 590 | 1,304 | |
| Gulf Power Company | Services Received by FPL | | Р | 593 | 721 | |
| Gulf Power Company | Services Received by FPL | | Р | 594 | 645 | |
| Hancock County Wind LLC | Power Generation Support | | S | 146 | 431 | |
| Harmony Florida Solar LLC | Sale of Asset/Inventory | | S | 146 | 1,720 | |
| Harmony Florida Solar LLC | Integrated Supply Chain Services | | S | 146 | 120,889 | |
| Harmony Florida Solar LLC | Power Generation Support | | S | 146 | 72,568 | |
| Hatch Solar Energy Ctr I | Power Generation Support | | S | 146 | 513 | |
| Hawkeye Power Partners LLC | Power Delivery Support | | S | 146 | 1,924 | |
| Heartland Divide Wind II LLC | Information Technology Services | | s | 146 | 1,288 | |
| Heartland Divide Wind Project LLC | Integrated Supply Chain Services | | S | 146 | 3,553 | |
| Heartland Divide Wind Project LLC | Power Generation Support | | S | 146 | 4,350 | |
| Heartland Divide Wind Project LLC | Sale of Asset/Inventory | | S | 146 | 18,048 | |
| High Lonesome Mesa LLC | Human Resources Services | | S | 146 | 820 | |
| High Lonesome Mesa LLC | Power Delivery Support | | s | 146 | 790 | |
| High Lonesome Mesa LLC | Power Generation Support | | s | 146 | 1,201 | |
| High Majestic Wind Energy LLC | Power Delivery Support | | s | 146 | 790 | |
| High Majestic Wind II LLC | Power Delivery Support | | s | 146 | 790 | |
| High Winds LLC | Sale of Asset/Inventory | | S | 146 | 14,884 | |
| High Winds LLC | Power Delivery Support | | s | 146 | 790 | |
| High Winds LLC | Power Generation Support | | s | 146 | 26,610 | |
| Horizon West Transmission LLC | Corporate Real Estate Services | Corporate Support Services Agreement dated 10/30/2020 | s | 146 | 519 | |
| Horizon West Transmission LLC | Corporate Security Support | Corporate Support Services Agreement dated 10/30/2020 | s | 146 | 1,842 | |
| Horizon West Transmission LLC | Corporate Services Charge | Corporate Support Services Agreement dated 10/30/2020 | S | 146 | 22,267 | |

| Name of | Type of Service | Relevant Contract | | | rge for Year Dollar | |
|--|--|--|---------------|-------------------|------------------------|--|
| Name of Affiliate | and/or Name of Product | or Agreement and Effective Date | "P" or "S" | Account Number | Amount | |
| (a) | (b) | (c) Corporate Support Services | (d) | (e) | (f) | |
| Horizon West Transmission LLC | Corporate Tax Support | Agreement dated 10/30/2020 Corporate Support Services | S | 146 | 18,309 | |
| Horizon West Transmission LLC | Engineering & Construction Support | Agreement dated 10/30/2020 Corporate Support Services | S | 146 | 2,384 | |
| Horizon West Transmission LLC | Environmental Services | Agreement dated 10/30/2020 Corporate Support Services | S | 146 | 13,087 | |
| Horizon West Transmission LLC | General Counsel Services | Agreement dated 10/30/2020 Corporate Support Services | S | 146 | 15,220 | |
| Horizon West Transmission LLC | Information Technology Services | Agreement dated 10/30/2020 | S | 146 | 752 | |
| Horizon West Transmission LLC | Power Delivery Support | Corporate Support Services Agreement dated 10/30/2020 | S | 146 | 123,499 | |
| Horse Hollow Gen Tie LLC | Power Delivery Support | | S | 146 | 2,024 | |
| Horse Hollow Wind I LLC | Power Delivery Support | | S | 146 | 1,332 | |
| Horse Hollow Wind I LLC | Power Generation Support | | S | 146 | 9,401 | |
| Horse Hollow Wind II LLC | Power Delivery Support | | S | 146 | 799 | |
| Horse Hollow Wind II LLC | Power Generation Support | | s | 146 | 1,577 | |
| Horse Hollow Wind III LLC | Power Delivery Support | | s | 146 | 799 | |
| Horse Hollow Wind III LLC | Power Generation Support | | S | 146 | 6,689 | |
| Horse Hollow Wind IV LLC | Power Delivery Support | | s | 146 | 799 | |
| Horse Ridge Wind Holdings LLC | Reimbursement of Expenses | | Р | 234 | 589 | |
| Horse Ridge Wind Holdings LLC | Corporate Finance Support | | s | 146 | 1,061 | |
| Indian Mesa Wind Farm LLC | Power Delivery Support | | S | 146 | 1,377 | |
| Indian Mesa Wind Farm LLC | Power Generation Support | | S | 146 | 13,915 | |
| Indiantown Cogeneration LP | State Tax Payments/Distributions | | Р | 234 | 448,769 | |
| Indiantown Cogeneration LP | Power Generation Support | | s | 146 | 116,115 | |
| Inventus Holdings LLC | General Counsel Services | | s | 146 | 17,325 | |
| Irish Creek Wind LLC | General Counsel Services | | s | 146 | 498 | |
| Javelina Wind Energy II LLC | Power Delivery Support | | s | 146 | 790 | |
| Javelina Wind Energy II LLC | Power Generation Support | | s | 146 | 1,483 | |
| Javelina Wind Energy LLC | General Counsel Services | | S | 146 | 2,558 | |
| Javelina Wind Energy LLC | Power Delivery Support | | s | 146 | 2,826 | |
| Javelina Wind Energy LLC | Power Generation Support | | S | 146 | 3,325 | |
| Jordan Creek Wind Farm LLC | Information Technology Services | | s | 146 | 42,155 | |
| Jordan Creek Wind Farm LLC | Integrated Supply Chain Services | | S | 146 | 91,273 | |
| Jupiter-Tequesta A/C, Plumbing & Electric, LLC | Services Received by FPL | | Р | 234 | 112,409 | |
| Jupiter-Tequesta A/C, Plumbing & Electric, LLC | State Tax Payments/Distributions | | Р | 234 | 230,885 | |
| Jupiter-Tequesta A/C, Plumbing & Electric, LLC | Human Resources Services Received by FPL | | s | 146 | 411 | |
| Jupiter-Tequesta A/C, Plumbing & Electric, LLC | Human Resources Services | | S | 146 | 6,446 | |
| Jupiter-Tequesta A/C, Plumbing & Electric, LLC | Information Technology Services | | S | 146 | 4,354 | |
| Jupiter-Tequesta A/C, Plumbing & Electric, LLC | Sales Program Support | | s | 146 | 345,655 | |
| Jupiter-Tequesta A/C, Plumbing & Electric, LLC | Reimbursement of Employee Expenses | | s | 146 | 307 | |
| Jupiter-Tequesta A/C, Plumbing & Electric, LLC | State Tax Payments/Distributions | | S | 146 | 49,986 | |
| Jupiter-Tequesta A/C, Plumbing & Electric, LLC | Services Received by FPL | | P | 234 | 4,235 | |
| Kingman Wind Energy I LLC | Power Delivery Support | | s | 146 | 799 | |
| Kingman Wind Energy I LLC | Power Generation Support | | s | 146 | 6,419 | |
| Kingman Wind Energy II LLC | Power Delivery Support | | s | 146 | 799 | |
| rangman wind Energy II LLC | rower belivery support | | ٥ | 140 | 799 | |

| Name of | Type of Service | Relevant Contract or Agreement and "P" of | | Total Charge for Year "P" or Account Dollar | | |
|---------------------------------|--|---|---------------|--|------------------|--|
| Name of Affiliate | and/or Name of Product | or Agreement and Effective Date | "P" or "S" | Account Number | Dollar Amount | |
| (a) | (b) | (c) | (d) | (e) | (f) | |
| KPB Financial Corporation | State Tax Payments/Distributions | | Р | 234 | 314,379 | |
| KPB Financial Corporation | Annual Fund Fees Due from Affiliate | | Р | 234 | (5,000 | |
| Lake Benton Power Partners LLC | Power Delivery Support | | S | 146 | 799 | |
| Langdon Renewables LLC | Power Generation Support | | S | 146 | 48,880 | |
| Langdon Wind LLC | Power Delivery Support | | S | 146 | 799 | |
| Langdon Wind LLC | Power Generation Support | | s | 146 | 6,013 | |
| Limon Wind II LLC | Power Delivery Support | | s | 146 | 790 | |
| Limon Wind II LLC | Power Generation Support | | s | 146 | 19,695 | |
| Limon Wind III LLC | Power Delivery Support | | s | 146 | 790 | |
| Limon Wind III LLC | Power Generation Support | | s | 146 | 126,250 | |
| Limon Wind LLC | Human Resources Services | | s | 146 | 755 | |
| Limon Wind LLC | Power Delivery Support | | s | 146 | 790 | |
| Limon Wind LLC | Power Generation Support | | s | 146 | 78,909 | |
| Little Blue Wind Project LLC | Information Technology Services | | s | 146 | 3,000 | |
| Logan Wind Energy LLC | Power Delivery Support | | S | 146 | 790 | |
| Logan Wind Energy LLC | Power Generation Support | | S | 146 | 8,190 | |
| Lone Star Transmission LLC | Information Technology Capital Support | Corporate Support Services Agreement dated 5/15/2013 | Р | 107 | 472 | |
| Lone Star Transmission LLC | Storm Support | Corporate Support Services Agreement dated 5/15/2013 | Р | 186 | 23,458 | |
| Lone Star Transmission LLC | Charge for Affiliate Share of Insurance Premiums | Corporate Support Services Agreement dated 5/15/2013 | s | 146 | 23,695 | |
| Lone Star Transmission LLC | Corporate Accounting Services | Corporate Support Services Agreement dated 5/15/2013 | S | 146 | 32,854 | |
| Lone Star Transmission LLC | Corporate Finance Support | Corporate Support Services Agreement dated 5/15/2013 | s | 146 | 446 | |
| Lone Star Transmission LLC | Corporate Real Estate Services | Corporate Support Services Agreement dated 5/15/2013 | S | 146 | 31,349 | |
| Lone Star Transmission LLC | Corporate Security Support | Corporate Support Services Agreement dated 5/15/2013 | s | 146 | 2,317 | |
| Lone Star Transmission LLC | Corporate Services Charge | Corporate Support Services Agreement dated 5/15/2013 | s | 146 | 1,458,319 | |
| Lone Star Transmission LLC | Corporate Tax Support | Corporate Support Services Agreement dated 5/15/2013 | s | 146 | 53,014 | |
| Lone Star Transmission LLC | Engineering & Construction Support | Corporate Support Services Agreement dated 5/15/2013 | s | 146 | 53,605 | |
| Lone Star Transmission LLC | Financial Planning & Analysis Services | Corporate Support Services Agreement dated 5/15/2013 | s | 146 | 1,223 | |
| Lone Star Transmission LLC | General Counsel Services | Corporate Support Services Agreement dated 5/15/2013 | s | 146 | 11,135 | |
| Lone Star Transmission LLC | Human Resources Services | Corporate Support Services Agreement dated 5/15/2013 | s | 146 | 40,972 | |
| Lone Star Transmission LLC | Information Technology Services | Corporate Support Services Agreement dated 5/15/2013 | s | 146 | 321,417 | |
| Lone Star Transmission LLC | Integrated Supply Chain Services | Corporate Support Services Agreement dated 5/15/2013 | s | 146 | 54,857 | |
| Lone Star Transmission LLC | Power Delivery Support | Corporate Support Services Agreement dated 5/15/2013 | s | 146 | 289,139 | |
| Lone Star Transmission LLC | Risk Management Services | Corporate Support Services Agreement dated 5/15/2013 | s | 146 | 2,949 | |
| Lone Star Transmission LLC | Space & Furniture Billings | Corporate Support Services Agreement dated 5/15/2013 | s | 454 | 31,409 | |
| Luz Solar Parnters LTD V | | Agreement dated 5/15/2015 | s | | | |
| | Power Delivery Support | | | 146 | 576 | |
| Luz Solar Partners LTD IV | Power Delivery Support | | S | 146 | 875 | |
| Mammoth Plains Wind Project LLC | Power Delivery Support | | S | 146 | 799 | |
| Mammoth Plains Wind Project LLC | Power Generation Support | | S | 146 | 31,110 | |
| MBWGD Investments LLC | Corporate Real Estate Services | | S | 146 | 4,390 | |
| McCoy Energy Storage LLC | Power Generation Support | | S | 146 | 3,000 | |
| McCoy Solar LLC | Power Delivery Support | | S | 146 | 1,338 | |
| McCoy Solar LLC | Power Generation Support | | S | 146 | 1,276 | |

| | Type of Service | Relevant Contract | | | rge for Year |
|-------------------------------------|--|------------------------------------|---------------|-------------------|------------------|
| Name of Affiliate | and/or Name of Product | or Agreement and Effective Date | "P" or "S" | Account Number | Dollar Amount |
| (a) | (b) | (c) | (d) | (e) | (f) |
| Minco Wind II LLC | Power Delivery Support | | S | 146 | 799 |
| Minco Wind II LLC | Power Generation Support | | S | 146 | 4,162 |
| Minco Wind III LLC | Power Delivery Support | | S | 146 | 799 |
| Minco Wind III LLC | Power Generation Support | | S | 146 | 1,679 |
| Minco Wind IV LLC | Engineering & Construction Support | | S | 146 | 18,606 |
| Minco Wind IV LLC | Power Generation Support | | S | 146 | 778 |
| Minco Wind LLC | Corporate Development Services | | S | 146 | 4,745 |
| Minco Wind LLC | Power Delivery Support | | S | 146 | 799 |
| Minuteman Energy Storage LLC | Power Generation Support | | S | 146 | 6,599 |
| Mohave County Wind Farm LLC | Environmental Services | | s | 146 | 11,803 |
| Mohave County Wind Farm LLC | Information Technology Services | | s | 146 | 12,669 |
| Mohave County Wind Farm LLC | Sale of Asset/Inventory | | s | 146 | 26,043 |
| Montauk Energy Storage LLC | General Counsel Services | | s | 146 | 10,138 |
| Mount Copper LP | Power Generation Support | | s | 146 | 17,846 |
| Mount Miller Wind Energy LP | Power Generation Support | | s | 146 | 17,464 |
| Mountain View Solar LLC | Information Technology Services | | s | 146 | 2,385 |
| Mountain View Solar LLC | Power Generation Support | | s | 146 | 16,718 |
| Mower County Wind LLC | Power Delivery Support | | s | 146 | 799 |
| NAPS Wind LLC | Engineering & Construction Support | | s | 146 | 49,973 |
| NEE Pipeline Holdings Inc. (Lowman) | Corporate Finance Support | | s | 146 | 1,266 |
| NEE Pipeline Holdings Inc. (Lowman) | Engineering & Construction Support | | s | 146 | 48,297 |
| NET Holdings Management LLC | Information Technology Services | | s | 146 | 28,238 |
| NET Mexico Pipeline Partners LLC | Information Technology Services | | s | 146 | 9,130 |
| NET Mexico Pipeline Partners LLC | Integrated Supply Chain Services | | s | 146 | 45,778 |
| New Hampshire Transmission LLC | Corporate Accounting Services | | s | 146 | 26,983 |
| New Hampshire Transmission LLC | Corporate Services Charge | | s | 146 | 117,456 |
| New Hampshire Transmission LLC | Corporate Tax Support | | s | 146 | 55,042 |
| New Hampshire Transmission LLC | Power Delivery Support | | s | 146 | 4,963,851 |
| New Mexico Wind LLC | Power Delivery Support | | s | 146 | 790 |
| New Mexico Wind LLC | Power Generation Support | | s | 146 | 5,453 |
| NextBridge Infrastructure LP | Information Technology Services | | s | 146 | 1,356 |
| NextCity Networks LLC | Sales Program Support | | s | 146 | 26,464 |
| NextEra Analytics Inc | Analytics Services Provided by Affiliate | | Р | 234 | 21,590 |
| NextEra Analytics Inc | Human Resources Services Received by FPL | | s | 146 | 3,270 |
| NextEra Analytics Inc | General Counsel Services | | s | 146 | 24,816 |
| NextEra Analytics Inc | Human Resources Services | | s | 146 | 12,142 |
| NextEra Analytics Inc | Information Technology Services | | s | 146 | 8,635 |
| NextEra Analytics Inc | Power Delivery Support | | s | 146 | 98,016 |
| NextEra Energy Bluff Point LLC | Power Delivery Support | | s | 146 | 799 |
| NextEra Energy Bluff Point LLC | Power Generation Support | | s | 146 | 1,647 |
| NextEra Energy Capital Holdings Inc | State Tax Payments/Distributions | | Р | 234 | (722,428) |

| | Type of Service | Relevant Contract | | | rge for Year |
|-------------------------------------|--|------------------------------------|---------------|-------------------|------------------|
| Name of Affiliate | and/or Name of Product | or Agreement and Effective Date | "P" or "S" | Account Number | Dollar Amount |
| (a) | (b) | (c) | (d) | (e) | (f) |
| NextEra Energy Capital Holdings Inc | Reimbursement of Expenses | | Р | 234 | 532,601 |
| NextEra Energy Capital Holdings Inc | Charge for Affiliate Share of Insurance Premiums | | S | 146 | 212,063 |
| NextEra Energy Capital Holdings Inc | Corporate Accounting Services | | S | 146 | 376 |
| NextEra Energy Capital Holdings Inc | Corporate Development Services | | s | 146 | 684,642 |
| NextEra Energy Capital Holdings Inc | Corporate Finance Support | | S | 146 | 409,429 |
| NextEra Energy Capital Holdings Inc | Corporate Real Estate Services | | S | 146 | 8,090 |
| NextEra Energy Capital Holdings Inc | Corporate Services Charge | | s | 146 | 789,606 |
| NextEra Energy Capital Holdings Inc | Financial Planning & Analysis Services | | S | 146 | 49,446 |
| NextEra Energy Capital Holdings Inc | General Counsel Services | | S | 146 | 70,009 |
| NextEra Energy Capital Holdings Inc | Government Affairs Support | | s | 146 | 30,810 |
| NextEra Energy Capital Holdings Inc | Human Resources Services | | S | 146 | 1,680,896 |
| NextEra Energy Capital Holdings Inc | Marketing & Communications Services | | s | 146 | 32,287 |
| NextEra Energy Capital Holdings Inc | Project Development Support | | S | 146 | 4,397 |
| NextEra Energy Capital Holdings Inc | Regulatory Affairs Support | | S | 146 | 13,632 |
| NextEra Energy Capital Holdings Inc | Risk Management Services | | S | 146 | 23,155 |
| NextEra Energy Capital Holdings Inc | Sales Program Support | | S | 146 | 86,040 |
| NextEra Energy Capital Holdings Inc | Workplace Charging Program | | S | 146 | 6,866 |
| NextEra Energy Capital Holdings Inc | Transfer Contributions to Affiliate | | S | 146 | 574,966 |
| NextEra Energy Capital Holdings Inc | Space & Furniture Billings | | s | 454 | 400,250 |
| NextEra Energy Constructors LLC | Solar Development Support | | Р | 183 | 873 |
| NextEra Energy Constructors LLC | Invoice Adjustment for prior year support | | Р | 234 | (285,154) |
| NextEra Energy Constructors LLC | Reimbursement of Expenses | | Р | 234 | 5,859 |
| NextEra Energy Constructors LLC | Engineering & Construction Support | | S | 146 | 285,522 |
| NextEra Energy Constructors LLC | Environmental Services | | S | 146 | 915 |
| NextEra Energy Constructors LLC | General Counsel Services | | S | 146 | 113,959 |
| NextEra Energy Constructors LLC | Government Affairs Support | | S | 146 | 94,210 |
| NextEra Energy Constructors LLC | Human Resources Services | | S | 146 | 519 |
| NextEra Energy Constructors LLC | Information Technology Services | | S | 146 | 479,410 |
| NextEra Energy Constructors LLC | Integrated Supply Chain Services | | s | 146 | 938,364 |
| NextEra Energy Constructors LLC | Marketing & Communications Services | | S | 146 | 2,511 |
| NextEra Energy Constructors LLC | Power Generation Support | | S | 146 | 22,122 |
| NextEra Energy Constructors LLC | Project Development Support | | S | 146 | 4,108 |
| NextEra Energy Constructors LLC | Power Delivery Support | | S | 146 | 790 |
| NextEra Energy Constructors LLC | Power Generation Support | | S | 146 | 28,570 |
| NextEra Energy Constructors LLC | Sale of Asset/Inventory | | s | 146 | 14,719 |
| NextEra Energy Duane Arnold LLC | Nuclear Capital Support | | Р | 107 | 491,604 |
| NextEra Energy Duane Arnold LLC | Purchase of Asset/Inventory | | Р | 234 | 5,067 |
| NextEra Energy Duane Arnold LLC | Nuclear Services Received by FPL | | Р | 234 | 46,668 |
| NextEra Energy Duane Arnold LLC | Purchase of Asset/Inventory | | Р | 234 | 101,002 |
| | | | | | |

| | Type of Service | | | Total Charge for Year | | |
|---|--|------------------------------------|---------------|-----------------------|------------------|--|
| Name of Affiliate | and/or Name of Product | or Agreement and Effective Date | "P" or "S" | Account Number | Dollar Amount | |
| (a) | (b) | (c) | (d) | (e) | (f) | |
| NextEra Energy Duane Arnold LLC | Nuclear Services Received by FPL | | Р | 517 | 133,423 | |
| NextEra Energy Duane Arnold LLC | Nuclear Services Received by FPL | | Р | 520 | 22,679 | |
| NextEra Energy Duane Arnold LLC | Nuclear Services Received by FPL | | Р | 524 | 107,309 | |
| NextEra Energy Duane Arnold LLC | Nuclear Services Received by FPL | | Р | 528 | 164,315 | |
| NextEra Energy Duane Arnold LLC | Reimbursement of Employee Expenses | | S | 146 | 3,496 | |
| NextEra Energy Duane Arnold LLC | Reimbursement of Expenses | | S | 146 | 3,877 | |
| NextEra Energy Duane Arnold LLC | Sale of Asset/Inventory | | S | 146 | 1,483 | |
| NextEra Energy Duane Arnold LLC | Transfer of Employee Incentives | | S | 146 | 13,995 | |
| NextEra Energy Duane Arnold LLC | Charge for Affiliate Share of Insurance Premiums | | S | 146 | 40,052 | |
| NextEra Energy Duane Arnold LLC | Corporate Accounting Services | | S | 146 | 10,921 | |
| NextEra Energy Duane Arnold LLC | Financial Operations Services | | s | 146 | 12,283 | |
| NextEra Energy Duane Arnold LLC | General Counsel Services | | S | 146 | 24,790 | |
| NextEra Energy Duane Arnold LLC | Human Resources Services | | s | 146 | 37,420 | |
| NextEra Energy Duane Arnold LLC | Information Technology Services | | s | 146 | 835,293 | |
| NextEra Energy Duane Arnold LLC | Integrated Supply Chain Services | | S | 146 | 389,605 | |
| NextEra Energy Duane Arnold LLC | Marketing & Communications Services | | s | 146 | 183,541 | |
| NextEra Energy Duane Arnold LLC | Nuclear Operations Support | | s | 146 | 2,130,203 | |
| NextEra Energy Duane Arnold LLC | Power Delivery Support | | s | 146 | 1,361 | |
| NextEra Energy Duane Arnold LLC | Power Generation Support | | s | 146 | 78,118 | |
| NextEra Energy Duane Arnold LLC | Risk Management Services | | s | 146 | 818 | |
| NextEra Energy Duane Arnold LLC | Corporate Finance Support | | s | 146 | 123,948 | |
| NextEra Energy Duane Arnold LLC | General Counsel Services | | s | 146 | 8,690 | |
| NextEra Energy Engineering & Construction LLC | Integrated Supply Chain Services | | s | 146 | 19,298 | |
| NextEra Energy Engineering & Construction LLC | Power Generation Support | | s | 146 | 39,944 | |
| NextEra Energy Maine Operating Services LLC | General Counsel Services | | s | 146 | 8,876 | |
| NextEra Energy Marketing LLC | Transfer of Employee Incentives | | Р | 234 | 34,800 | |
| NextEra Energy Marketing LLC | Services Received by FPL | | Р | 408 | 10,507 | |
| NextEra Energy Marketing LLC | Software Purchases | | Р | 501 | 31,308 | |
| NextEra Energy Marketing LLC | Services Received by FPL | | Р | 557 | 18,135 | |
| NextEra Energy Marketing LLC | Services Received by FPL | | Р | 921 | 439 | |
| NextEra Energy Marketing LLC | Services Received by FPL | | Р | 923 | 151,910 | |
| NextEra Energy Marketing LLC | Services Received by FPL | | Р | 926 | 9,575 | |
| NextEra Energy Marketing LLC | Human Resources Services | | s | 146 | 22,991 | |
| NextEra Energy Marketing LLC | Human Resources Services | | s | 146 | 1,389 | |
| NextEra Energy Marketing LLC | Corporate Development Services | | s | 146 | 567 | |
| NextEra Energy Marketing LLC | Corporate Development Services Corporate Real Estate Services | | s | 146 | 27,083 | |
| | | | s | | | |
| NextEra Energy Marketing LLC | Energy Marketing & Trading Services | | | 146 | 746,654 | |
| NextEra Energy Marketing LLC | General Counsel Services | | s | 146 | 99,436 | |
| NextEra Energy Marketing LLC | Human Resources Services | | S | 146 | 97,147 | |
| NextEra Energy Marketing LLC | Information Technology Services | | S | 146 | 2,490,863 | |

| | Type of Service | Relevant Contract | | | harge for Year | |
|--|--|------------------------------------|---------------|-------------------|------------------|--|
| Name of Affiliate | and/or Name of Product | or Agreement and Effective Date | "P" or "S" | Account Number | Dollar Amount | |
| (a) | (b) | (c) | (d) | (e) | (f) | |
| NextEra Energy Marketing LLC | Power Delivery Support | | S | 146 | 1,783 | |
| NextEra Energy Marketing LLC | Sales Program Support | | S | 146 | 15,246 | |
| NextEra Energy Marketing LLC | Services Received by FPL | | Р | 501 | 7,394 | |
| NextEra Energy Marketing LLC | Services Received by FPL | | Р | 547 | 346,597 | |
| NextEra Energy Operating Partners LP-US | Corporate Finance Support | | S | 146 | 3,013 | |
| NextEra Energy Operating Partners LP-US | General Counsel Services | | S | 146 | 381 | |
| NextEra Energy Operating Partners LP-US | Marketing & Communications Services | | S | 146 | 12,053 | |
| NextEra Energy Operating Services LLC | Transfer of Employee Incentives | | Р | 234 | 43,500 | |
| NextEra Energy Operating Services LLC | Human Resources Services Received by FPL | | S | 146 | 3,267 | |
| NextEra Energy Operating Services LLC | General Counsel Services | | s | 146 | 6,581 | |
| NextEra Energy Operating Services LLC | Human Resources Services | | s | 146 | 14,017 | |
| NextEra Energy Operating Services LLC | Power Generation Support | | s | 146 | 94,716 | |
| NextEra Energy Operating Services LLC FBO Backbone | Power Delivery Support | | s | 146 | 799 | |
| NextEra Energy Operating Services LLC FBO Backbone | Power Generation Support | | s | 146 | 1,564 | |
| NextEra Energy Operating Services LLC FBO Cabazon | Human Resources Services | | s | 146 | 755 | |
| NextEra Energy Operating Services LLC FBO Cabazon | Power Delivery Support | | s | 146 | 799 | |
| NextEra Energy Operating Services LLC FBO Cabazon | Power Generation Support | | s | 146 | 4,540 | |
| NextEra Energy Operating Services LLC FBO Diablo | Information Technology Services | | s | 146 | 2,221 | |
| NextEra Energy Operating Services LLC FBO Diablo | Power Delivery Support | | s | 146 | 799 | |
| NextEra Energy Operating Services LLC FBO Meyersdale | Power Delivery Support | | s | 146 | 799 | |
| NextEra Energy Operating Services LLC FBO Mill Run | Power Delivery Support | | s | 146 | 799 | |
| NextEra Energy Operating Services LLC FBO Somerset | Power Delivery Support | | s | 146 | 799 | |
| NextEra Energy Operating Services LLC FBO Waymart | Power Delivery Support | | s | 146 | 799 | |
| NextEra Energy Operating Services LLC FBO Waymart | Power Generation Support | | s | 146 | 2,027 | |
| NextEra Energy Operating Services LLC FBO Wyoming | Information Technology Services | | s | 146 | 3,790 | |
| NextEra Energy Operating Services LLC FBO Wyoming | Power Generation Support | | s | 146 | 17,846 | |
| NextEra Energy Partners Constructors LLC | Information Technology Services | | s | 146 | 1,526 | |
| NextEra Energy Pipeline Development & Acq LLC | Engineering & Construction Support | | s | 146 | 861 | |
| NextEra Energy Pipeline Development & Acq LLC | Environmental Services | | s | 146 | 120,672 | |
| NextEra Energy Pipeline Development & Acq LLC | Integrated Supply Chain Services | | s | 146 | 1,668 | |
| NextEra Energy Pipeline Services LLC | Transfer of Employee Incentives | | Р | 234 | 36,250 | |
| NextEra Energy Pipeline Services LLC | Pipeline Services Received by FPL | | Р | 501 | 1,527,545 | |
| NextEra Energy Pipeline Services LLC | Pipeline Services Received by FPL | | Р | 547 | 20,197 | |
| NextEra Energy Pipeline Services LLC | Human Resources Services | | s | 146 | 523 | |
| NextEra Energy Pipeline Services LLC | Power Generation Support | | s | 146 | 40,309 | |
| NextEra Energy Pipeline Services LLC | Pipeline Services Received by FPL | | Р | 546 | 1,266 | |
| NextEra Energy Pipeline Services LLC | Pipeline Services Received by FPL | | Р | 548 | 2,264 | |
| NextEra Energy Pipeline Services LLC | Pipeline Services Received by FPL | | Р | 549 | 1,879 | |
| NextEra Energy Pipeline Services LLC | Pipeline Services Received by FPL | | Р | 551 | 820 | |
| NextEra Energy Pipeline Services LLC | Pipeline Services Received by FPL | | Р | 552 | 1,069 | |
| NextEra Energy Pipeline Services LLC | Pipeline Services Received by FPL | | Р | 553 | 1,843 | |

| | Type of Service | Relevant Contract | "D" | | rge for Year |
|---|--|------------------------------------|---------------|-------------------|------------------|
| Name of Affiliate | and/or Name of Product | or Agreement and Effective Date | "P" or "S" | Account Number | Dollar Amount |
| (a) NextEra Energy Pipeline Services LLC | (b) Pipeline Services Received by FPL | (c) | (d) P | (e) 554 | (f) 454 |
| NextEra Energy Point Beach LLC | Nuclear Capital Support | | P | 107 | 358,585 |
| NextEra Energy Point Beach LLC | Purchase of Asset/Inventory | | P | 234 | 114,716 |
| NextEra Energy Point Beach LLC | Transfer of Employee Incentives | | P | 234 | 21,750 |
| NextEra Energy Point Beach LLC | Nuclear Services Received by FPL | | P | 234 | 60,354 |
| NextEra Energy Point Beach LLC | Nuclear Services Received by FPL | | P | 517 | 188,907 |
| NextEra Energy Point Beach LLC | Nuclear Services Received by FPL | | P | 524 | 27,343 |
| NextEra Energy Point Beach LLC | Nuclear Services Received by FPL | | Р | 528 | 19,767 |
| NextEra Energy Point Beach LLC | Nuclear Services Received by FPL | | P | 923 | 34,237 |
| NextEra Energy Point Beach LLC | Sale of Asset/Inventory | | s | 146 | 155,422 |
| NextEra Energy Point Beach LLC | Charge for Affiliate Share of Insurance Premiums | | s | 146 | 82,168 |
| NextEra Energy Point Beach LLC | Financial Operations Services | | s | 146 | 16,455 |
| NextEra Energy Point Beach LLC | Financial Planning & Analysis Services | | s | 146 | 114,458 |
| NextEra Energy Point Beach LLC | General Counsel Services | | s | 146 | 29,672 |
| NextEra Energy Point Beach LLC | Human Resources Services | | s | 146 | 42,704 |
| NextEra Energy Point Beach LLC | Information Technology Services | | s | 146 | 8,020,555 |
| NextEra Energy Point Beach LLC | Integrated Supply Chain Services | | S | 146 | 739,258 |
| NextEra Energy Point Beach LLC | Marketing & Communications Services | | S | 146 | 168,320 |
| NextEra Energy Point Beach LLC | Nuclear Operations Support | | s | 146 | 7,660,684 |
| NextEra Energy Point Beach LLC | Power Generation Support | | s | 146 | 282,876 |
| NextEra Energy Point Beach LLC | Risk Management Services | | s | 146 | 1,584 |
| NextEra Energy Project Management LLC | Power Generation Capital Support | | Р | 107 | 5,915 |
| NextEra Energy Project Management LLC | Nuclear Services Received by FPL | | Р | 120.1 | 12,115 |
| NextEra Energy Project Management LLC | Transfer of Employee Incentives | | Р | 234 | 176,900 |
| NextEra Energy Project Management LLC | Services Received by FPL | | Р | 234 | 45,580 |
| NextEra Energy Project Management LLC | Services Received by FPL | | Р | 426.5 | 2,212 |
| NextEra Energy Project Management LLC | Nuclear Services Received by FPL | | Р | 524 | 355,578 |
| NextEra Energy Project Management LLC | General Counsel Services | | Р | 588 | 31,339 |
| NextEra Energy Project Management LLC | Services Received by FPL | | Р | 921 | (7,679) |
| NextEra Energy Project Management LLC | Services Received by FPL | | Р | 923 | 246,718 |
| NextEra Energy Project Management LLC | Services Received by FPL | | Р | 931 | 620 |
| NextEra Energy Project Management LLC | Reimbursement of Employee Expenses | | s | 146 | 1,538 |
| NextEra Energy Project Management LLC | Human Resources Services | | s | 146 | 14,334 |
| NextEra Energy Project Management LLC | Corporate Accounting Services | | s | 146 | 332 |
| NextEra Energy Project Management LLC | Corporate Development Services | | s | 146 | 78,721 |
| NextEra Energy Project Management LLC | Corporate Finance Support | | s | 146 | 39,363 |
| NextEra Energy Project Management LLC | Corporate Real Estate Services | | s | 146 | 3,213 |
| NextEra Energy Project Management LLC | Energy Marketing & Trading Services | | s | 146 | 13,827 |
| NextEra Energy Project Management LLC | General Counsel Services | | S | 146 | 142,696 |

| | Type of Service | Relevant Contract | | Total Cha | al Charge for Year | |
|--|--|------------------------------------|---------------|-------------------|--------------------|--|
| Name of Affiliate | and/or Name of Product | or Agreement and Effective Date | "P" or "S" | Account Number | Dollar Amount | |
| (a) | (b) | (c) | (d) | (e) | (f) | |
| NextEra Energy Project Management LLC | Human Resources Services | | S | 146 | 75,393 | |
| NextEra Energy Project Management LLC | Information Technology Services | | S | 146 | 273,696 | |
| NextEra Energy Project Management LLC | Integrated Supply Chain Services | | s | 146 | 1,366 | |
| NextEra Energy Project Management LLC | Power Generation Support | | S | 146 | 2,447,621 | |
| NextEra Energy Project Management LLC | Services Received by FPL | | Р | 569 | 853 | |
| NextEra Energy Project Management LLC | Services Received by FPL | | Р | 923 | 211,681 | |
| NextEra Energy Project Mgmt | Reimbursement of Employee Expenses | | Р | 234 | 769 | |
| NextEra Energy Resources Development LLC | Corporate Development Services | | s | 146 | 164,810 | |
| NextEra Energy Resources Development LLC | Corporate Real Estate Services | | s | 146 | 123,643 | |
| NextEra Energy Resources Development LLC | Environmental Services | | s | 146 | 333 | |
| NextEra Energy Resources Development LLC | General Counsel Services | | s | 146 | 167,160 | |
| NextEra Energy Resources Development LLC | Human Resources Services | | s | 146 | 20,061 | |
| NextEra Energy Resources Development LLC | Information Technology Services | | s | 146 | 126,986 | |
| NextEra Energy Resources Development LLC | Project Development Support | | S | 146 | 18,759 | |
| NextEra Energy Resources LLC | Capital Support Received by FPL | | Р | 107 | 1,858,174 | |
| NextEra Energy Resources LLC | Information Technology Capital Support | | Р | 107 | 6,528,562 | |
| NextEra Energy Resources LLC | Nuclear Capital Support | | Р | 107 | 3,045 | |
| NextEra Energy Resources LLC | Nuclear Services Received by FPL | | Р | 107 | 2,865 | |
| NextEra Energy Resources LLC | Power Generation Capital Support | | Р | 107 | 7,824,024 | |
| NextEra Energy Resources LLC | Power Generation Services Received by FPL | | Р | 107 | 13,154 | |
| NextEra Energy Resources LLC | Power Delivery Capital Support | | Р | 107 | 663,055 | |
| NextEra Energy Resources LLC | Project Development Capital Support | | Р | 107 | 107,224 | |
| NextEra Energy Resources LLC | Services Received by FPL | | Р | 107 | 34,365 | |
| NextEra Energy Resources LLC | Nuclear Fuel | | Р | 120.3 | 837 | |
| NextEra Energy Resources LLC | Integrated Supply Chain Services Received by FPL | | Р | 154 | 5,582 | |
| NextEra Energy Resources LLC | Mutual Assistance Support Received by FPL | | Р | 174 | 12,771 | |
| NextEra Energy Resources LLC | Nuclear Services Received by FPL | | Р | 183 | 385 | |
| NextEra Energy Resources LLC | Project Development Services Received by FPL | | Р | 183 | 1,260 | |
| NextEra Energy Resources LLC | Solar Development Support | | Р | 183 | 896,296 | |
| NextEra Energy Resources LLC | Storm Support | | Р | 186 | 776,531 | |
| NextEra Energy Resources LLC | Fleet Services Received by FPL | | Р | 234 | 164,805 | |
| NextEra Energy Resources LLC | Integrated Supply Chain Services Received by FPL | | Р | 234 | 1,026,625 | |
| NextEra Energy Resources LLC | Power Generation Services Received by FPL | | Р | 234 | 67,198 | |
| NextEra Energy Resources LLC | Reimbursement of Employee Expenses | | Р | 234 | 49,125 | |
| NextEra Energy Resources LLC | Reimbursement of Expenses | | Р | 234 | 232,134 | |
| NextEra Energy Resources LLC | Transfer of Employee Incentives | | Р | 234 | 449,500 | |
| NextEra Energy Resources LLC | Reimbursement of Expenses | | Р | 234 | 232,815 | |
| NextEra Energy Resources LLC | Reimbursement of Employee Expenses | | Р | 234 | 25,130 | |
| NextEra Energy Resources LLC | Environmental Services Received by FPL | | Р | 253 | 2,058 | |
| NextEra Energy Resources LLC | Power Delivery Services Received by FPL | | Р | 253 | 509 | |
| NextEra Energy Resources LLC | Legal Support for Merger | | Р | 426.5 | 56,328 | |

| | Type of Service | | | Total Cha | rge for Year |
|------------------------------|---|------------------------------------|---------------|-------------------|------------------|
| Name of Affiliate | and/or Name of Product | or Agreement and Effective Date | "P" or "S" | Account Number | Dollar Amount |
| (a) | (b) | (c) | (d) | (e) | (f) |
| NextEra Energy Resources LLC | Services Received by FPL | | Р | 426.4 | 42,834 |
| NextEra Energy Resources LLC | Power Generation Services Received by FPL | | Р | 506 | 163,832 |
| NextEra Energy Resources LLC | Project Development Services Received by FPL | | Р | 506 | 60,714 |
| NextEra Energy Resources LLC | Nuclear Services Received by FPL | | Р | 517 | 9,167 |
| NextEra Energy Resources LLC | Integrated Supply Chain Services Received by FPL | | Р | 524 | 2,866 |
| NextEra Energy Resources LLC | Nuclear IT Services Received by FPL | | Р | 524 | 86,584 |
| NextEra Energy Resources LLC | Nuclear Services Received by FPL | | Р | 524 | 495,457 |
| NextEra Energy Resources LLC | Nuclear Services Received by FPL | | Р | 528 | 78,965 |
| NextEra Energy Resources LLC | Nuclear Services Received by FPL | | Р | 530 | 958 |
| NextEra Energy Resources LLC | Nuclear Services Received by FPL | | Р | 531 | 8,031 |
| NextEra Energy Resources LLC | Solar Project Support Received by FPL | | Р | 546 | 159,670 |
| NextEra Energy Resources LLC | Engineering & Construction Services Received by FPL | | Р | 549 | 9,849 |
| NextEra Energy Resources LLC | Power Generation Services Received by FPL | | Р | 549 | 98,605 |
| NextEra Energy Resources LLC | Power Generation Services Received by FPL | | Р | 551 | 756 |
| NextEra Energy Resources LLC | Solar Project Support Received by FPL | | Р | 551 | 285,718 |
| NextEra Energy Resources LLC | Power Generation Services Received by FPL | | Р | 553 | 74,568 |
| NextEra Energy Resources LLC | Solar Project Support Received by FPL | | Р | 553 | 7,982 |
| NextEra Energy Resources LLC | Services Received by FPL | | Р | 557 | 55,242 |
| NextEra Energy Resources LLC | Services Received by FPL | | Р | 580 | 20,756 |
| NextEra Energy Resources LLC | Power Delivery Services Received by FPL | | Р | 592 | 365 |
| NextEra Energy Resources LLC | Revenue Enhancement Services | | Р | 903 | 21,071 |
| NextEra Energy Resources LLC | Services Received by FPL | | Р | 908 | 7,199 |
| NextEra Energy Resources LLC | Corporate Real Estate Services Received by FPL | | Р | 921 | 957 |
| NextEra Energy Resources LLC | Environmental Services Received by FPL | | Р | 921 | 9,872 |
| NextEra Energy Resources LLC | Services Received by FPL | | Р | 921 | 102,803 |
| NextEra Energy Resources LLC | Software Purchases | | Р | 921 | 49,467 |
| NextEra Energy Resources LLC | Corporate Accounting Services Received by FPL | | Р | 923 | 251,815 |
| NextEra Energy Resources LLC | Environmental Services Received by FPL | | Р | 923 | 105,156 |
| NextEra Energy Resources LLC | Power Delivery Services Received by FPL | | Р | 923 | 5,300 |
| NextEra Energy Resources LLC | Project Development Services Received by FPL | | Р | 923 | 324 |
| NextEra Energy Resources LLC | Services Received by FPL | | Р | 923 | 3,095,734 |
| NextEra Energy Resources LLC | Services Received by FPL | | Р | 930 | 70,716 |
| NextEra Energy Resources LLC | Services Received by FPL | | Р | 931 | 460 |
| NextEra Energy Resources LLC | Human Resources Services | | s | 146 | 112,181 |
| NextEra Energy Resources LLC | Human Resources Services | | s | 146 | 5,863 |
| NextEra Energy Resources LLC | Charge for Affiliate Share of Insurance Premiums | | s | 146 | 750,046 |
| NextEra Energy Resources LLC | Corporate Accounting Services | | s | 146 | 336,687 |
| NextEra Energy Resources LLC | Corporate Development Services | | S | 146 | 30,006 |
| NextEra Energy Resources LLC | Corporate Finance Support | | s | 146 | 911,273 |
| NextEra Energy Resources LLC | Corporate Real Estate Services | | s | 146 | 503,321 |
| NextEra Energy Resources LLC | Corporate Services Charge | | s | 146 | 15,631,635 |

| | Type of Service | Relevant Contract | ı | Total Cha | rge for Year |
|------------------------------|--|------------------------------------|---------------|-------------------|------------------|
| Name of Affiliate | and/or Name of Product | or Agreement and Effective Date | "P" or "S" | Account Number | Dollar Amount |
| (a) | (b) | (c) | (d) | (e) | (f) |
| NextEra Energy Resources LLC | Corporate Systems Usage Billing | | s | 146 | 2,317 |
| NextEra Energy Resources LLC | Corporate Tax Support | | S | 146 | 599,217 |
| NextEra Energy Resources LLC | Energy Marketing & Trading Services | | S | 146 | 233,023 |
| NextEra Energy Resources LLC | Engineering & Construction Support | | S | 146 | 156,575 |
| NextEra Energy Resources LLC | Environmental Services | | S | 146 | 263,442 |
| NextEra Energy Resources LLC | Financial Planning & Analysis Services | | S | 146 | 1,364,470 |
| NextEra Energy Resources LLC | General Counsel Services | | S | 146 | 690,403 |
| NextEra Energy Resources LLC | Human Resources Services | | S | 146 | 4,386,799 |
| NextEra Energy Resources LLC | Information Technology Services | | S | 146 | 14,916,499 |
| NextEra Energy Resources LLC | Integrated Supply Chain Services | | S | 146 | 401,758 |
| NextEra Energy Resources LLC | Internal Audit Services | | S | 146 | 1,287,349 |
| NextEra Energy Resources LLC | Marketing & Communications Services | | S | 146 | 85,109 |
| NextEra Energy Resources LLC | Power Delivery Support | | S | 146 | 231,838 |
| NextEra Energy Resources LLC | Power Generation Support | | S | 146 | 2,361,380 |
| NextEra Energy Resources LLC | Project Development Support | | S | 146 | 10,363 |
| NextEra Energy Resources LLC | Regulatory Affairs Support | | S | 146 | 310,253 |
| NextEra Energy Resources LLC | Risk Management Services | | s | 146 | 254,996 |
| NextEra Energy Resources LLC | Sales Program Support | | s | 146 | 2,220 |
| NextEra Energy Resources LLC | Charge for Affiliate Share of Insurance Premiums | | s | 146 | 37,058 |
| NextEra Energy Resources LLC | Reimbursement of Employee Expenses | | s | 146 | 5,303 |
| NextEra Energy Resources LLC | Reimbursement of Expenses | | s | 146 | 5,751 |
| NextEra Energy Resources LLC | Reimbursement of Expenses | | s | 146 | 55,447 |
| NextEra Energy Resources LLC | Sale of Asset/Inventory | | s | 146 | 3,119 |
| NextEra Energy Resources LLC | Transfer of Employee Incentives | | s | 146 | 555,241 |
| NextEra Energy Resources LLC | Space & Furniture Billings | | s | 454 | 569,235 |
| NextEra Energy Resources LLC | Services Received by FPL | | Р | 234 | 450,919 |
| NextEra Energy Resources LLC | Services Received by FPL | | Р | 234 | 122,445 |
| NextEra Energy Resources LLC | Services Received by FPL | | Р | 234 | 8,657 |
| NextEra Energy Resources LLC | Services Received by FPL | | Р | 500 | 45,912 |
| NextEra Energy Resources LLC | Services Received by FPL | | Р | 501 | 12,310 |
| NextEra Energy Resources LLC | Services Received by FPL | | Р | 506 | 509,544 |
| NextEra Energy Resources LLC | Services Received by FPL | | Р | 506 | 75,476 |
| NextEra Energy Resources LLC | Services Received by FPL | | Р | 510 | 58,959 |
| NextEra Energy Resources LLC | Services Received by FPL | | Р | 512 | 78,171 |
| NextEra Energy Resources LLC | Services Received by FPL | | Р | 513 | 32,867 |
| NextEra Energy Resources LLC | Services Received by FPL | | Р | 524 | 157,766 |
| NextEra Energy Resources LLC | Services Received by FPL | | Р | 546 | 78,229 |
| NextEra Energy Resources LLC | Services Received by FPL | | Р | 547 | 603,179 |
| NextEra Energy Resources LLC | Services Received by FPL | | Р | 549 | 777,287 |
| NextEra Energy Resources LLC | Services Received by FPL | | Р | 549 | 75,476 |
| NextEra Energy Resources LLC | Services Received by FPL | | Р | 551 | 58,990 |

| Name of | Type of Service and/or | Relevant Contract or Agreement and | "P" or | Total Cha Account | narge for Year Dollar | |
|---|--|---------------------------------------|--------|----------------------|--------------------------|--|
| Affiliate | Name of Product | Effective Date | "S" | Number | Amount | |
| (a) | (b) | (c) | (d) | (e) | (f) | |
| NextEra Energy Resources LLC | Services Received by FPL | | Р | 553 | 654,746 | |
| NextEra Energy Resources LLC | Services Received by FPL | | Р | 554 | 903 | |
| NextEra Energy Resources LLC | Services Received by FPL | | Р | 568 | 801 | |
| NextEra Energy Resources LLC | Services Received by FPL | | Р | 580 | 6,911 | |
| NextEra Energy Resources LLC | Services Received by FPL | | Р | 590 | 723 | |
| NextEra Energy Resources LLC | Services Received by FPL | | Р | 593 | 8,657 | |
| NextEra Energy Resources LLC | Services Received by FPL | | Р | 910 | 2,650 | |
| NextEra Energy Resources LLC | Services Received by FPL | | Р | 910 | 6,497 | |
| NextEra Energy Resources LLC | Services Received by FPL | | Р | 923 | 1,168,116 | |
| NextEra Energy Resources LLC | Services Received by FPL | | Р | 923 | 283,159 | |
| NextEra Energy Resources O&M Services LLC | Corporate Accounting Services | | s | 146 | 71,210 | |
| NextEra Energy Resources O&M Services LLC | Information Technology Services | | s | 146 | 12,519 | |
| NextEra Energy Seabrook LLC | Nuclear Capital Support | | Р | 107 | 8,876 | |
| NextEra Energy Seabrook LLC | Purchase of Asset/Inventory | | Р | 234 | 162,793 | |
| NextEra Energy Seabrook LLC | Transfer of Employee Incentives | | Р | 234 | 7,250 | |
| NextEra Energy Seabrook LLC | Nuclear Services Received by FPL | | Р | 517 | 164,880 | |
| NextEra Energy Seabrook LLC | Nuclear Services Received by FPL | | Р | 520 | 117,076 | |
| NextEra Energy Seabrook LLC | Nuclear Services Received by FPL | | Р | 524 | 200,785 | |
| NextEra Energy Seabrook LLC | Nuclear Services Received by FPL | | Р | 528 | 4,186 | |
| NextEra Energy Seabrook LLC | Nuclear Services Received by FPL | | Р | 532 | 535 | |
| NextEra Energy Seabrook LLC | Reimbursement of Expenses | | s | 146 | 7,123 | |
| NextEra Energy Seabrook LLC | Sale of Asset/Inventory | | s | 146 | 87,060 | |
| NextEra Energy Seabrook LLC | Transfer of Employee Incentives | | s | 146 | 4,920 | |
| NextEra Energy Seabrook LLC | Charge for Affiliate Share of Insurance Premiums | | s | 146 | 81,573 | |
| NextEra Energy Seabrook LLC | Corporate Accounting Services | | s | 146 | 29,716 | |
| NextEra Energy Seabrook LLC | Corporate Tax Support | | s | 146 | 5,061 | |
| NextEra Energy Seabrook LLC | Financial Operations Services | | s | 146 | 30,688 | |
| NextEra Energy Seabrook LLC | Financial Planning & Analysis Services | | s | 146 | 102,267 | |
| NextEra Energy Seabrook LLC | General Counsel Services | | s | 146 | 82,225 | |
| NextEra Energy Seabrook LLC | Human Resources Services | | s | 146 | 50,882 | |
| NextEra Energy Seabrook LLC | Information Technology Services | | s | 146 | 7,872,594 | |
| NextEra Energy Seabrook LLC | Integrated Supply Chain Services | | s | 146 | 629,189 | |
| NextEra Energy Seabrook LLC | Marketing & Communications Services | | s | 146 | 172,601 | |
| - | | | | | | |
| NextEra Energy Seabrook LLC | Nuclear Operations Support | | S | 146 | 5,121,333 | |
| NextEra Energy Seabrook LLC | Power Delivery Support | | S | 146 | 357,548 | |
| NextEra Energy Seabrook LLC | Power Generation Support | | S | 146 | 312,869 | |
| NextEra Energy Seabrook LLC | Risk Management Services | | S | 146 | 1,663 | |
| NextEra Energy Solutions LLC | Sales Program Support | | S | 146 | 14,160 | |
| NextEra Energy Spain Holdings BV | General Counsel Services | | S | 146 | 7,290 | |
| NextEra Energy Spain Holdings BV | Project Development Support | | S | 146 | 1,490 | |

| | Type of Service | Relevant Contract | | Total Cha | rge for Year |
|--|---|------------------------------------|---------------|-------------------|------------------|
| Name of Affiliate | and/or Name of Product | or Agreement and Effective Date | "P" or "S" | Account Number | Dollar Amount |
| (a) | (b) | (c) | (d) | (e) | (f) |
| NextEra Energy Transmission LLC | Information Technology Capital Support | | Р | 107 | 56,929 |
| NextEra Energy Transmission LLC | Storm Support | | Р | 186 | 37,625 |
| NextEra Energy Transmission LLC | Reimbursement of Expenses | | Р | 234 | 13,920 |
| NextEra Energy Transmission LLC | Transfer of Employee Incentives | | Р | 234 | 40,600 |
| NextEra Energy Transmission LLC | Corporate Accounting Services Received by FPL | | Р | 923 | 23,372 |
| NextEra Energy Transmission LLC | Human Resources Services Received by FPL | | S | 146 | 4,763 |
| NextEra Energy Transmission LLC | Human Resources Services Received by FPL | | S | 146 | 545 |
| NextEra Energy Transmission LLC | Charge for Affiliate Share of Insurance Premiums | | S | 146 | 2,307 |
| NextEra Energy Transmission LLC | Corporate Accounting Services | | S | 146 | 2,980 |
| NextEra Energy Transmission LLC | Corporate Development Services | | S | 146 | 777 |
| NextEra Energy Transmission LLC | Corporate Finance Support | | s | 146 | 19,175 |
| NextEra Energy Transmission LLC | Corporate Real Estate Services | | S | 146 | 766,453 |
| NextEra Energy Transmission LLC | Corporate Services Charge | | s | 146 | 685,120 |
| NextEra Energy Transmission LLC | Financial Planning & Analysis Services | | s | 146 | 7,677 |
| NextEra Energy Transmission LLC | General Counsel Services | | s | 146 | 150,193 |
| NextEra Energy Transmission LLC | Human Resources Services | | s | 146 | 79,484 |
| NextEra Energy Transmission LLC | Information Technology Services | | s | 146 | 552,318 |
| NextEra Energy Transmission LLC | Integrated Supply Chain Services | | s | 146 | 11,411 |
| NextEra Energy Transmission LLC | Marketing & Communications Services | | s | 146 | 1,881 |
| NextEra Energy Transmission LLC | Power Delivery Support | | s | 146 | 27,627 |
| NextEra Energy Transmission LLC | Space & Furniture Billings | | s | 454 | 490,189 |
| NextEra Energy Transmission MidAtlantic Indiana Inc. | Corporate Tax Support | | s | 146 | 6,610 |
| NextEra Energy Transmission MidAtlantic Indiana Inc. | General Counsel Services | | s | 146 | 19,324 |
| NextEra Energy Transmission Midwest LLC | Corporate Tax Support | | s | 146 | 9,196 |
| NextEra Energy Transmission Midwest LLC | General Counsel Services | | s | 146 | 3,477 |
| NextEra Energy Transmission New York Inc | Corporate Development Services | | S | 146 | 10,955 |
| NextEra Energy Transmission New York Inc | Corporate Real Estate Services | | s | 146 | 143,073 |
| NextEra Energy Transmission New York Inc | Corporate Tax Support | | s | 146 | 9,196 |
| NextEra Energy Transmission New York Inc | General Counsel Services | | s | 146 | 46,131 |
| NextEra Energy Transmission New York Inc | Information Technology Services | | s | 146 | 6,800 |
| NextEra Energy Transmission New York Inc | Integrated Supply Chain Services | | s | 146 | 33,208 |
| NextEra Energy Transmission New York Inc | Power Delivery Support | | S | 146 | 45,988 |
| NextEra Energy Transmission Southwest LLC | Corporate Tax Support | | S | 146 | 9,196 |
| NextEra Energy Transmission Southwest LLC | Power Delivery Support | | S | 146 | 26,718 |
| NextEra Energy, Inc. | Capital Support Received by FPL | | Р | 107 | 16,096 |
| NextEra Energy, Inc. | Federal Excise Tax Payments | | Р | 165 | 51,098 |
| NextEra Energy, Inc. | Storm Support | | P | 186 | 25,333 |
| NextEra Energy, Inc. | Compensation, Deferred Comp, Incentives, Stock Awards, RSA Amortization, Pension & Other Employee Benefits Plans | | P | 234 | 2,385,040 |
| NextEra Energy, Inc. | State Tax Payments/Distributions | | P | 234 | 32,896 |
| NextEra Energy, Inc. | Transfer of Employee Incentives | | Р | 234 | 449,217 |
| | Transition Employee meetitives | | ' | 204 | 770,211 |

| Name of | Type of Service and/or | Relevant Contract or Agreement and | "P" or Account | | Charge for Year nt Dollar | |
|--|---|---------------------------------------|----------------|---------------|------------------------------|--|
| Affiliate (a) | Name of Product (b) | Effective Date (c) | "S" (d) | Number (e) | Amount (f) | |
| NextEra Energy, Inc. | Reimbursement of Expenses | (-7 | P | 234 | 107,500 | |
| NextEra Energy, Inc. | Federal Tax Payments/Distributions | | Р | 234 | 342,197 | |
| NextEra Energy, Inc. | Compensation, Deferred Comp, Incentives, Stock Awards, RSA Amortization, Pension & Other Employee Benefits Plans | | Р | 426.4 | 1,781,268 | |
| NextEra Energy, Inc. | Federal Government Affairs Services Received by FPL | | Р | 426.4 | 12,430 | |
| NextEra Energy, Inc. | Human Resources Services Received by FPL | | Р | 426.4 | 103,748 | |
| NextEra Energy, Inc. | Revenue Enhancement Services | | Р | 916 | 5,070 | |
| NextEra Energy, Inc. | Sales Program Support Received by FPL | | Р | 916 | 7,378 | |
| NextEra Energy, Inc. | Aviation Services Received by FPL | | Р | 923 | 63,863 | |
| NextEra Energy, Inc. | Compensation, Deferred Comp, Incentives, Stock Awards, RSA Amortization, Pension & Other Employee Benefits Plans | | Р | 923 | 6,466,761 | |
| NextEra Energy, Inc. | Corporate Tax Services Received by FPL | | Р | 923 | 358,629 | |
| NextEra Energy, Inc. | General Counsel Services Received by FPL | | Р | 923 | 5,073 | |
| NextEra Energy, Inc. | Human Resources Services Received by FPL | | Р | 923 | 76,144 | |
| NextEra Energy, Inc. | Human Resources Services Received by FPL | | s | 146 | 6,910 | |
| NextEra Energy, Inc. | Compensation, Deferred Comp, Incentives, Stock Awards, RSA Amortization, Pension & Other Employee Benefits Plans | | s | 146 | 241,311 | |
| NextEra Energy, Inc. | Reimbursement of Expenses | | S | 146 | 77,165 | |
| NextEra Energy, Inc. | Compensation, Deferred Comp, Incentives, Stock Awards, RSA Amortization, Pension & Other Employee Benefits Plans | | s | 146 | 2,002,750 | |
| NextEra Energy, Inc. | Corporate Accounting Services | | s | 146 | 6,691 | |
| NextEra Energy, Inc. | Corporate Finance Support | | s | 146 | 20,339 | |
| NextEra Energy, Inc. | Corporate Real Estate Services | | s | 146 | 62,947 | |
| NextEra Energy, Inc. | Corporate Security Support | | s | 146 | 109,925 | |
| NextEra Energy, Inc. | Corporate Systems Usage Billing | | s | 146 | 3,867 | |
| NextEra Energy, Inc. | Human Resources Services | | S | 146 | 631,458 | |
| NextEra Energy, Inc. | Marketing & Comm - National Ad Campaign | | s | 146 | 186,341 | |
| NextEra Energy, Inc. | Compensation, Deferred Comp, Incentives, Stock Awards, RSA Amortization, Pension & Other Employee Benefits Plans | | Р | 234 | 1,689,272 | |
| NextEra Energy, Inc. | Compensation, Deferred Comp, Incentives, Stock Awards, RSA Amortization, Pension & Other Employee Benefits Plans | | Р | 923 | 37,355,382 | |
| NextEra Energy, Inc. | Compensation, Deferred Comp, Incentives, Stock Awards, RSA Amortization, Pension & Other Employee Benefits Plans | | Р | 930 | 2,346,120 | |
| NextEra Maine Fossil LLC | Environmental Services | | S | 146 | 3,176 | |
| Ninnescah Wind Energy LLC | Power Delivery Support | | s | 146 | 799 | |
| Ninnescah Wind Energy LLC | Power Generation Support | | s | 146 | 5,141 | |
| Niyol Wind LLC | Engineering & Construction Support | | s | 146 | 9,911 | |
| North American Power Systems LLC | Engineering & Construction Support | | S | 146 | 28,195 | |
| North American Power Systems LLC | Integrated Supply Chain Services | | s | 146 | 19,461 | |
| North American Power Systems Solar LLC | Purchase of Asset/Inventory | | Р | 234 | 2,252 | |
| North Jersey Energy Associates | Power Generation Support | | s | 146 | 21,369 | |
| North Sky River Energy LLC | General Counsel Services | | s | 146 | 28,791 | |
| North Sky River Energy LLC | Information Technology Services | | s | 146 | 1,232 | |
| North Sky River Energy LLC | Power Delivery Support | | s | 146 | 2,163 | |
| North Sky River Energy LLC | Power Generation Support | | s | 146 | 57,231 | |
| | | | | | | |
| | | | | | | |

| Name of | | Relevant Contract or Agreement and | "P" or | Total Charge for Year or Account Dollar | | |
|-----------------------------------|--|---------------------------------------|--------|---|-----------|--|
| Affiliate | and/or Name of Product | Effective Date | "S" | Number | Amount | |
| (a) | (b) | (c) | (d) | (e) | (f) | |
| Northeast Energy Associates LP | General Counsel Services | | S | 146 | 881 | |
| Northeast Energy Associates LP | Power Delivery Support | | S | 146 | 2,337 | |
| Northeast Energy Associates LP | Power Generation Support | | S | 146 | 60,205 | |
| Northern Colorado Wind Energy LLC | Information Technology Services | | S | 146 | 600 | |
| Northern Colorado Wind Energy LLC | Power Delivery Support | | S | 146 | 1,583 | |
| Northern Colorado Wind Energy LLC | Power Generation Support | | S | 146 | 406 | |
| Northern Divide Wind LLC | Information Technology Services | | s | 146 | 12,505 | |
| Northern Divide Wind LLC | Integrated Supply Chain Services | | s | 146 | 17,688 | |
| Northern Divide Wind LLC | Power Generation Support | | S | 146 | 2,692 | |
| Nutmeg Solar LLC | Information Technology Services | | S | 146 | 38,610 | |
| Nutmeg Solar LLC | Integrated Supply Chain Services | | s | 146 | 42,802 | |
| Oklahoma Wind LLC | Power Generation Support | | s | 146 | 2,928 | |
| Oleander Power Project LP | Corporate Tax Support | | s | 146 | 874 | |
| Oleander Power Project LP | Power Delivery Support | | s | 146 | 28,143 | |
| Oleander Power Project LP | Power Generation Support | | s | 146 | 61,686 | |
| Oliver Wind II LLC | Power Delivery Support | | S | 146 | 799 | |
| Oliver Wind II LLC | Power Generation Support | | s | 146 | 33,803 | |
| Oliver Wind III LLC | Power Delivery Support | | s | 146 | 790 | |
| Oliver Wind III LLC | Power Generation Support | | s | 146 | 2,620 | |
| Osborn Wind Energy LLC | Power Delivery Support | | s | 146 | 790 | |
| Osborn Wind Energy LLC | Power Generation Support | | s | 146 | 47,575 | |
| Osceola Windpower II LLC | Power Delivery Support | | s | 146 | 799 | |
| Osceola Windpower II LLC | Power Generation Support | | s | 146 | 1,222 | |
| Osceola Windpower LLC | Power Delivery Support | | s | 146 | 799 | |
| Osceola Windpower LLC | Power Generation Support | | s | 146 | 3,489 | |
| Palms Insurance Company LTD | Reimbursement of Workers Comp Losses | | s | 146 | 1,312,065 | |
| Palms Insurance Company LTD | Fiduciary, Commercial Property, Crime & Builders Risk Premiums | | Р | 234 | 1,003,682 | |
| Palo Duro Wind Energy LLC | Human Resources Services | | s | 146 | 1,600 | |
| Palo Duro Wind Energy LLC | Power Delivery Support | | s | 146 | 790 | |
| Palo Duro Wind Energy LLC | Power Generation Support | | s | 146 | 13,226 | |
| Parry Energy Storage LP | Power Generation Support | | s | 146 | 4,204 | |
| Peetz Logan Interconnect LLC | General Counsel Services | | s | 146 | 1,674 | |
| Peetz Table Wind Energy LLC | Human Resources Services | | s | 146 | 315 | |
| Peetz Table Wind Energy LLC | Power Delivery Support | | S | 146 | 790 | |
| Peetz Table Wind Energy LLC | Power Generation Support | | s | 146 | 1,104 | |
| Pegasus Wind LLC | Engineering & Construction Support | | S | 146 | 39,859 | |
| Pegasus Wind LLC | Power Generation Support | | s | 146 | 751 | |
| Perrin Ranch Wind LLC | Power Delivery Support | | s | 146 | 790 | |
| Perrin Ranch Wind LLC | Power Generation Support | | s | 146 | 4,464 | |
| <u>,</u> | | | s | 146 | .,.54 | |

| Name of | | Relevant Contract or Agreement and | "P" or | Total Charge for Year O'' or Account Dollar | | |
|---|--|---------------------------------------|--------|---|-----------|--|
| Affiliate | and/or Name of Product | Effective Date | "S" | Number | Amount | |
| (a) | (b) | (c) | (d) | (e) | (f) | |
| Pheasant Run Wind LLC | Power Generation Support | | S | 146 | 1,333 | |
| Pima Energy Storage System LLC | Sale of Asset/Inventory | | S | 146 | 1,157 | |
| Pima Energy Storage System LLC | Power Generation Support | | S | 146 | 6,885 | |
| Pivotal Utility Holdings Inc d/b/a Florida City Gas | Storm Support | | Р | 186 | 1,233 | |
| Pivotal Utility Holdings Inc d/b/a Florida City Gas | Reimbursement of Employee Expenses | | Р | 234 | 2,444 | |
| Pivotal Utility Holdings Inc d/b/a Florida City Gas | Transfer of Employee Incentives | | Р | 234 | 7,250 | |
| Pivotal Utility Holdings Inc d/b/a Florida City Gas | State Tax Payments/Distributions | | Р | 234 | 324,698 | |
| Pivotal Utility Holdings Inc d/b/a Florida City Gas | Natural Gas Purchases | | Р | 547 | 54,813 | |
| Pivotal Utility Holdings Inc d/b/a Florida City Gas | Human Resources Services Received by FPL | | Р | 923 | 500 | |
| Pivotal Utility Holdings Inc d/b/a Florida City Gas | Interest Paid by Affiliate for Note Receivable | | s | 146 | 5,633,231 | |
| Pivotal Utility Holdings Inc d/b/a Florida City Gas | Natural Gas Sales | | S | 146 | 1,374,758 | |
| Pivotal Utility Holdings Inc d/b/a Florida City Gas | Reimbursement of Employee Expenses | | s | 146 | 320 | |
| Pivotal Utility Holdings Inc d/b/a Florida City Gas | Reimbursement of Expenses | | S | 146 | 3,264 | |
| Pivotal Utility Holdings Inc d/b/a Florida City Gas | Reimbursement for Returned Customer Checks | | s | 146 | 878 | |
| Pivotal Utility Holdings Inc d/b/a Florida City Gas | Reimbursement of Expenses | | s | 146 | 15,933 | |
| Pivotal Utility Holdings Inc d/b/a Florida City Gas | Corporate Accounting Services | | s | 146 | 320,504 | |
| Pivotal Utility Holdings Inc d/b/a Florida City Gas | Corporate Real Estate Services | | s | 146 | 419,095 | |
| Pivotal Utility Holdings Inc d/b/a Florida City Gas | Corporate Services Charge | | s | 146 | 1,536,114 | |
| Pivotal Utility Holdings Inc d/b/a Florida City Gas | Corporate Tax Support | | s | 146 | 29,269 | |
| Pivotal Utility Holdings Inc d/b/a Florida City Gas | Customer Service Support | | s | 146 | 54,279 | |
| Pivotal Utility Holdings Inc d/b/a Florida City Gas | Energy Marketing & Trading Services | | s | 146 | 569,240 | |
| Pivotal Utility Holdings Inc d/b/a Florida City Gas | Engineering & Construction Support | | s | 146 | 12,677 | |
| Pivotal Utility Holdings Inc d/b/a Florida City Gas | Environmental Services | | S | 146 | 3,425 | |
| Pivotal Utility Holdings Inc d/b/a Florida City Gas | Financial Planning & Analysis Services | | S | 146 | 29,218 | |
| Pivotal Utility Holdings Inc d/b/a Florida City Gas | General Counsel Services | | s | 146 | 107,559 | |
| Pivotal Utility Holdings Inc d/b/a Florida City Gas | Human Resources Services | | s | 146 | 161,725 | |
| Pivotal Utility Holdings Inc d/b/a Florida City Gas | Information Technology Services | | s | 146 | 2,447,049 | |
| Pivotal Utility Holdings Inc d/b/a Florida City Gas | Integrated Supply Chain Services | | s | 146 | 316,211 | |
| Pivotal Utility Holdings Inc d/b/a Florida City Gas | Internal Audit Services | | s | 146 | 66,517 | |
| Pivotal Utility Holdings Inc d/b/a Florida City Gas | Marketing & Communications Services | | s | 146 | 195,364 | |
| Pivotal Utility Holdings Inc d/b/a Florida City Gas | Power Delivery Support | | s | 146 | 66,860 | |
| Pivotal Utility Holdings Inc d/b/a Florida City Gas | Power Generation Support | | s | 146 | 1,660 | |
| Pivotal Utility Holdings Inc d/b/a Florida City Gas | Project Development Support | | s | 146 | 529,009 | |
| Pivotal Utility Holdings Inc d/b/a Florida City Gas | Regulatory Affairs Support | | s | 146 | 22,557 | |
| Pivotal Utility Holdings Inc d/b/a Florida City Gas | Space & Furniture Billings | | s | 454 | 16,192 | |
| Poinsett Solar LLC | Transfer of Project Costs | | s | 146 | 98,000 | |
| | · | | S | 146 | | |
| Poinsett Solar LLC | Power Generation Support | | | | 784 | |
| Point Beach Solar LLC | General Counsel Services | | S | 146 | 3,032 | |
| Point Beach Solar LLC | Integrated Supply Chain Services | | S | 146 | 8,975 | |
| Ponderosa Gathering LLC | Power Generation Support | | S | 146 | 52,088 | |

| | Type of Service | Relevant Contract | | Total Cha | arge for Year | |
|--------------------------------------|------------------------------------|------------------------------------|---------------|-------------------|------------------|--|
| Name of Affiliate | and/or Name of Product | or Agreement and Effective Date | "P" or "S" | Account Number | Dollar Amount | |
| (a) | (b) | (c) | (d) | (e) | (f) | |
| Ponderosa Wind LLC | Information Technology Services | | S | 146 | 11,624 | |
| Ponderosa Wind LLC | Power Generation Support | | S | 146 | 4,268 | |
| Post Wind LLC | Power Delivery Support | | S | 146 | 799 | |
| Post Wind LLC | Power Generation Support | | S | 146 | 6,289 | |
| Power Wizard LLC | Human Resources Services | | S | 146 | 588 | |
| Power Wizard LLC | Information Technology Services | | S | 146 | 12,000 | |
| Pratt Wind LLC | Information Technology Services | | S | 146 | 600 | |
| Pratt Wind LLC | Power Generation Support | | S | 146 | 1,181 | |
| Pretty Prairie Wind LLC | Power Generation Support | | S | 146 | 2,692 | |
| Quinebaug Solar LLC | Information Technology Services | | S | 146 | 38,384 | |
| Quitman Solar, LLC | Engineering & Construction Support | | S | 146 | 2,943 | |
| Quitman Solar, LLC | Environmental Services | | S | 146 | 332 | |
| Quitman Solar, LLC | Integrated Supply Chain Services | | S | 146 | 47,520 | |
| Quitman Solar, LLC | Power Generation Support | | s | 146 | 35,230 | |
| Red Mesa Wind LLC | Power Delivery Support | | s | 146 | 790 | |
| Red Mesa Wind LLC | Power Generation Support | | S | 146 | 10,716 | |
| River Bend Solar LLC | Power Generation Support | | s | 146 | 3,461 | |
| Roundhouse Renewble Energy LLC | Information Technology Services | | s | 146 | 12,283 | |
| Route 66 Solar Energy Center LLC | Engineering & Construction Support | | s | 146 | 2,566 | |
| Rush Springs Energy Storage LLC | Integrated Supply Chain Services | | s | 146 | 646 | |
| Rush Springs Energy Storage LLC | Power Generation Support | | s | 146 | 4,717 | |
| Rush Springs Wind Energy LLC | Power Delivery Support | | s | 146 | 799 | |
| Rush Springs Wind Energy LLC | Power Generation Support | | s | 146 | 3,275 | |
| Saint Solar LLC | Environmental Services | | s | 146 | 497 | |
| Saint Solar LLC | Information Technology Services | | s | 146 | 99,856 | |
| Saint Solar LLC | Integrated Supply Chain Services | | S | 146 | 12,525 | |
| Saint Solar LLC | Power Generation Support | | s | 146 | 11,608 | |
| Sanford Airport Solar LLC | Information Technology Services | | s | 146 | 32,290 | |
| Sanford Airport Solar LLC | Integrated Supply Chain Services | | s | 146 | 47,911 | |
| Sanford Airport Solar LLC | Power Generation Support | | s | 146 | 19,261 | |
| Searcy Solar LLC | Engineering & Construction Support | | S | 146 | 5,133 | |
| Seiling Wind II LLC | Power Delivery Support | | S | 146 | 799 | |
| Seiling Wind II LLC | Power Generation Support | | S | 146 | 6,660 | |
| Seiling Wind LLC | Power Delivery Support | | s | 146 | 799 | |
| Seiling Wind LLC | Power Generation Support | | s | 146 | 15,699 | |
| Shaw Creek Solar LLC | Integrated Supply Chain Services | | s | 146 | 1,177 | |
| Sholes Wind LLC | Power Generation Support | | s | 146 | 3,555 | |
| Silver State Solar Power South LLC | General Counsel Services | | s | 146 | 1,835 | |
| Silver State Solar Power South LLC | Power Delivery Support | | s | 146 | 3,671 | |
| Silver State Solar Power South LLC | | | s | 146 | 5,306 | |
| DIIVEI State Stial Fower Stutifi LLC | Power Generation Support | | 5 | 140 | 5,306 | |

| Name of | Type of Service | Relevant Contract | "D" | | narge for Year | |
|-------------------------------|--|--|---------------|-------------------|------------------|--|
| Name of Affiliate | and/or Name of Product | or Agreement and Effective Date | "P" or "S" | Account Number | Dollar Amount | |
| (a) | (b) | (c) | (d) | (e) | (f) | |
| Skeleton Creek Wind LLC | Environmental Services | | S | 146 | 463 | |
| Skeleton Creek Wind LLC | Information Technology Services | | S | 146 | 1,279 | |
| Skeleton Creek Wind LLC | Integrated Supply Chain Services | | S | 146 | 64,919 | |
| Skeleton Creek Wind LLC | Power Generation Support | | S | 146 | 13,059 | |
| Sky River LLC | Human Resources Services | | S | 146 | 415 | |
| Sky River LLC | Power Delivery Support | | S | 146 | 1,160 | |
| Soldier Creek Wind LLC | General Counsel Services | | S | 146 | 1,748 | |
| Soldier Creek Wind LLC | Information Technology Services | | s | 146 | 32,764 | |
| Soldier Creek Wind LLC | Integrated Supply Chain Services | | s | 146 | 60,773 | |
| Sooner Wind LLC | Power Generation Support | | S | 146 | 1,632 | |
| South Texas Midstream LLC | Information Technology Services | | s | 146 | 7,732 | |
| Stanton Clean Energy LLC | Corporate Tax Support | | s | 146 | 874 | |
| Stanton Clean Energy LLC | Power Generation Support | | s | 146 | 356,868 | |
| Steele Flats Wind Project LLC | Power Delivery Support | | s | 146 | 790 | |
| Steele Flats Wind Project LLC | Power Generation Support | | s | 146 | 5,093 | |
| Story Wind, LLC | Power Delivery Support | | s | 146 | 799 | |
| Story Wind, LLC | Power Generation Support | | s | 146 | 7,915 | |
| Stuttgart Solar LLC | Engineering & Construction Support | | s | 146 | 598 | |
| Stuttgart Solar LLC | Human Resources Services | | s | 146 | 300 | |
| Stuttgart Solar LLC | Power Generation Support | | s | 146 | 1,772 | |
| Taylor Creek Solar LLC | Sale of Asset/Inventory | | s | 146 | 1,653 | |
| Taylor Creek Solar LLC | Integrated Supply Chain Services | | s | 146 | 14,890 | |
| Taylor Creek Solar LLC | Power Generation Support | | s | 146 | 27,687 | |
| Titan Solar LLC | Corporate Accounting Services | | s | 146 | 587 | |
| Titan Solar LLC | Power Generation Support | | S | 146 | 818 | |
| Torrecillas Wind Energy LLC | Engineering & Construction Support | | S | 146 | 49,059 | |
| Trans Bay Cable LLC | Charge for Affiliate Share of Insurance Premiums | Corporate Support Services Agreement dated 10/30/2020 | s | 146 | 1,175 | |
| Trans Bay Cable LLC | Corporate Accounting Services | Corporate Support Services Agreement dated 10/30/2020 | s | 146 | 87,895 | |
| Trans Bay Cable LLC | Corporate Finance Support | Corporate Support Services Agreement dated 10/30/2020 | s | 146 | 67,673 | |
| Trans Bay Cable LLC | Corporate Real Estate Services | Corporate Support Services Agreement dated 10/30/2020 | s | 146 | 124,796 | |
| Trans Bay Cable LLC | Corporate Services Charge | Corporate Support Services Agreement dated 10/30/2020 | S | 146 | 79,441 | |
| Trans Bay Cable LLC | Corporate Tax Support | Corporate Support Services Agreement dated 10/30/2020 | S | 146 | 112,283 | |
| Trans Bay Cable LLC | Executive Support | Corporate Support Services Agreement dated 10/30/2020 | s | 146 | 468,954 | |
| Trans Bay Cable LLC | Financial Planning & Analysis Services | Corporate Support Services Agreement dated 10/30/2020 | s | 146 | 16,029 | |
| Trans Bay Cable LLC | General Counsel Services | Corporate Support Services Agreement dated 10/30/2020 | s | 146 | 116,433 | |
| Trans Bay Cable LLC | Human Resources Services | Corporate Support Services Agreement dated 10/30/2020 | s | 146 | 25,905 | |
| Trans Bay Cable LLC | Information Technology Services | Corporate Support Services Agreement dated 10/30/2020 | s | 146 | 432,404 | |
| Trans Bay Cable LLC | Integrated Supply Chain Services | Corporate Support Services Agreement dated 10/30/2020 | s | 146 | 42,727 | |
| Trans Bay Cable LLC | Marketing & Communications Services | Corporate Support Services Agreement dated 10/30/2020 | s | 146 | 56,981 | |
| Trans Bay Cable LLC | Power Delivery Support | Corporate Support Services | S | 146 | 16,949 | |
| Trans Day Cable LLC | Fower Delivery Support | Agreement dated 10/30/2020 | 3 | 140 | 10,949 | |

| | Type of Service | Relevant Contract | | | rge for Year |
|---|--|---|---------------|-------------------|------------------|
| Name of Affiliate | and/or Name of Product | or Agreement and Effective Date | "P" or "S" | Account Number | Dollar Amount |
| (a) | (b) | (c) Corporate Support Services | (d) | (e) 146 | (f) 500 |
| Trans Bay Cable LLC Trans Bay Cable LLC | Power Generation Support Risk Management Services | Agreement dated 10/30/2020 Corporate Support Services Agreement dated 10/30/2020 | s | 146 | 11,355 |
| Trelina Solar Energy Center LLC | Integrated Supply Chain Services | Agreement dated 10/00/2020 | s | 146 | 1,402 |
| Trinity Operating(USG) LLC | Reimbursement of Expenses | | P | 234 | 2,039 |
| Trinity Operating(USG) LLC | Corporate Real Estate Services | | s | 146 | 2,196 |
| Trinity Operating(USG) LLC | Corporate Security Support | | s | 146 | 1,757 |
| Trinity Operating(USG) LLC | General Counsel Services | | s | 146 | 2,368 |
| Trinity Operating(USG) LLC | Human Resources Services | | s | 146 | 15,178 |
| Trinity Operating(USG) LLC | Information Technology Services | | s | 146 | 164,696 |
| Trinity Operating(USG) LLC | Human Resources Services | | s | 146 | 3,156 |
| Tuscola Bay Wind LLC | Human Resources Services | | s | 146 | 1,070 |
| Tuscola Bay Wind LLC | Power Delivery Support | | s | 146 | 790 |
| Tuscola Bay Wind LLC | Power Generation Support | | S | 146 | 46,627 |
| Tuscola Wind II LLC | Power Delivery Support | | s | 146 | 790 |
| Tuscola Wind II LLC | Power Generation Support | | s | 146 | 44,990 |
| United HomeVu Illinois LLC | Sales Program Support | | s | 146 | 172,382 |
| United HomeVu Ohio LLC | Information Technology Services | | s | 146 | 95,000 |
| United HomeVu Ohio LLC | Sales Program Support | | s | 146 | 22,812 |
| United HomeVu Pennsylvania LLC | Sales Program Support | | s | 146 | 9,093 |
| US Marcellus Gas Infrastructure LLC | Environmental Services | | s | 146 | 192,127 |
| US Marcellus Gas Infrastructure LLC | General Counsel Services | | s | 146 | 102,453 |
| US Marcellus Gas Infrastructure LLC | Project Development Support | | s | 146 | 743 |
| USG Energy Gas Producer Holdings LLC | Reimbursement of Expenses | | Р | 234 | 1,812 |
| USG Energy Gas Producer Holdings LLC | Corporate Real Estate Services | | s | 146 | 107,562 |
| USG Energy Gas Producer Holdings LLC | Corporate Security Support | | s | 146 | 13,604 |
| USG Energy Gas Producer Holdings LLC | Information Technology Services | | s | 146 | 301,508 |
| USG Energy Gas Producer Holdings LLC | Power Generation Support | | s | 146 | 7,008 |
| USG Properties Barnett II LLC | Environmental Services | | s | 146 | 2,883 |
| USG Properties Haynesville LLC | Corporate Real Estate Services | | s | 146 | 2,532 |
| USG Properties Haynesville LLC | Information Technology Services | | s | 146 | 355 |
| USource LLC | Power Generation Support | | s | 146 | 6,612 |
| Vasco Winds LLC | Human Resources Services | | s | 146 | 755 |
| Vasco Winds LLC | Power Delivery Support | | s | 146 | 790 |
| Vasco Winds LLC | Power Generation Support | | s | 146 | 18,785 |
| Watkins Glen Solar Energy LLC | Integrated Supply Chain Services | | s | 146 | 2,030 |
| Wessington Springs Wind LLC | Power Generation Support | | s | 146 | 18,508 |
| Wessington Wind Energy Center LLC | Power Delivery Support | | s | 146 | 790 |
| Wessington Wind Energy Center LLC | Power Generation Support | | s | 146 | 1,566 |
| West Texas Wind Energy Partners LP | Information Technology Services | | s | 146 | 721 |
| West Texas Wind Energy Partners LP | Power Delivery Support | | s | 146 | 790 |

| Name of | Type of Service | Relevant Contract | | | harge for Year | |
|--------------------------------------|---|------------------------------------|---------------|-------------------|------------------|--|
| Affiliate | and/or Name of Product | or Agreement and Effective Date | "P" or "S" | Account Number | Dollar Amount | |
| (a) | (b) | (c) | (d) | (e) | (f) | |
| Trinity Operating(USG)LLC | Corporate Real Estate Services | | S | 146 | 14,175 | |
| Trinity Operating(USG)LLC | Engineering, Construction & Supply Chain Services | | S | 146 | 1,352 | |
| Trinity Operating(USG)LLC | General Counsel Support | | S | 146 | 27,375 | |
| Trinity Operating(USG)LLC | Human Resources and Corporate Services | | S | 146 | 135,699 | |
| Trinity Operating(USG)LLC | Human Resources and Corporate Services | | S | 146 | 1,678 | |
| Trinity Operating(USG)LLC | Information Management Services | | S | 146 | 11,043 | |
| Tuscola Bay Wind LLC | Human Resources and Corporate Services | | S | 146 | 2,428 | |
| Tuscola Bay Wind LLC | Power Delivery Support | | s | 146 | 790 | |
| Tuscola Bay Wind LLC | Power Generation Support | | S | 146 | 2,361 | |
| Tuscola Wind II LLC | Power Delivery Support | | S | 146 | 790 | |
| Tuscola Wind II LLC | Power Generation Support | | s | 146 | 746 | |
| Two Creeks Solar LLC | Power Generation Support | | s | 146 | 1,417 | |
| United HomeVu Illinois LLC | General Counsel Support | | s | 146 | 450 | |
| United HomeVu Illinois LLC | Human Resources and Corporate Services | | S | 146 | 1,082 | |
| United HomeVu Illinois LLC | Information Management Services | | S | 146 | 450 | |
| United HomeVu Illinois LLC | Sales Program Support | | s | 146 | 164,821 | |
| US Marcellus Gas Infrastructure LLC | Engineering, Construction & Supply Chain Services | | s | 146 | 1,429 | |
| US Marcellus Gas Infrastructure LLC | Environmental Services | | s | 146 | 16,853 | |
| US Marcellus Gas Infrastructure LLC | General Counsel Support | | s | 146 | 52,079 | |
| US Marcellus Gas Infrastructure LLC | Human Resources and Corporate Services | | s | 146 | 988 | |
| US Marcellus Gas Infrastructure LLC | Project Development Support | | s | 146 | 17,937 | |
| USG Energy Gas Producer Holdings LLC | General Counsel Support | | s | 146 | 2,194 | |
| USG Energy Gas Producer Holdings LLC | Human Resources and Corporate Services | | s | 146 | 67,364 | |
| USG Energy Gas Producer Holdings LLC | Information Management Services | | s | 146 | 135,237 | |
| USG Energy Gas Producer Holdings LLC | Power Generation Support | | s | 146 | 10,233 | |
| USG Midstream Bakken I LLC | Human Resources and Corporate Services | | s | 146 | 1,261 | |
| USG Properties Barnett II LLC | General Counsel Support | | s | 146 | 4,406 | |
| USource LLC | Power Generation Support | | s | 146 | 4,422 | |
| Vasco Winds LLC | Corporate Finance Support | | s | 146 | 10,328 | |
| Vasco Winds LLC | Human Resources and Corporate Services | | s | 146 | 740 | |
| Vasco Winds LLC | Power Delivery Support | | S | 146 | 790 | |
| Vasco Winds LLC | Power Generation Support | | S | 146 | 4,311 | |
| Watkins Glen Solar Energy LLC | Engineering, Construction & Supply Chain Services | | s | 146 | 1,608 | |
| Wessington Wind Energy LLC | Power Delivery Support | | s | 146 | 790 | |
| West Texas Wind Energy Partners LP | Power Delivery Support | | s | 146 | 790 | |
| West Texas Wind Energy Partners LP | Power Generation Support | | s | 146 | 40,725 | |
| Wheatridge Wind Energy LLC | Engineering, Construction & Supply Chain Services | | s | 146 | 27,485 | |
| Wheatridge Wind Energy LLC | General Counsel Support | | s | 146 | 808 | |
| Wheatridge Wind Energy LLC | Power Delivery Support | | s | 146 | 1,586 | |
| | | | s | 146 | 790 | |
| White Oak Energy LLC | Power Delivery Support | | ° | 140 | /90 | |

| | Type of Service | Relevant Contract | | | rge for Year |
|--------------------------------|----------------------------------|-------------------|--------|---------|--------------|
| Name of | and/or | or Agreement and | "P" or | Account | Dollar |
| Affiliate | Name of Product | Effective Date | "S" | Number | Amount |
| (a) | (b) | (c) | (d) | (e) | (f) |
| White Oak Energy LLC | Power Generation Support | | s | 146 | 21,760 |
| White Oak Solar LLC | Power Delivery Support | | s | 146 | 587 |
| White Pine Solar LLC | Power Generation Support | | s | 146 | 587 |
| Wildcat Ranch Wind Project LLC | Power Generation Support | | S | 146 | 4,795 |
| Wilmot Energy Center LLC | Environmental Services | | S | 146 | 635 |
| Wilmot Energy Center LLC | Information Technology Services | | S | 146 | 26,062 |
| Wilmot Energy Center LLC | Integrated Supply Chain Services | | S | 146 | 48,312 |
| Wilmot Energy Center LLC | Power Generation Support | | S | 146 | 2,417 |
| Wilton Wind II LLC | Power Delivery Support | | S | 146 | 790 |
| Wilton Wind II LLC | Power Generation Support | | S | 146 | 2,327 |
| Wolf Ridge Wind LLC | Power Delivery Support | | S | 146 | 790 |
| Wolf Ridge Wind LLC | Power Generation Support | | S | 146 | 18,508 |
| Woodward Mountain Wind LLC | Power Generation Support | | S | 146 | 12,468 |
| WPP 1993 LLC | Power Delivery Support | | S | 146 | 790 |
| WPP 1993 LLC | Power Generation Support | | S | 146 | 87,464 |
| WSGP Gas Producing LLC | Corporate Real Estate Services | | S | 146 | 1,099 |
| | | | | | |
| | | | | | |
| | | | | | |
| | | | | | |
| | | | | | |
| | | | | | |
| | | | | | |
| | | | | | |
| | | | | | |
| | | | | | |
| | | | | | |

Footnotes and General Comments:

- Note 1: Services provided by FPL primarily include accounting, financial, consulting, human resources systems and programs, education and training, land management, legal, payroll, management and administrative, computer services, printing and duplicating, physical facilities, software maintenance and license fees.
- Note 2: Services provided to affiliates are recorded in FERC account 146 (Accounts Receivable from Associated Companies).

 In FPL records, activity is netted at the GAAP account level before the balances are translated to FERC accounts, therefore the FERC account offset to account 146 is not separately identifiable.
- Note 3: Column (c) Relevant Contract or Agreement and Effective Date all activity between FPL and its affiliates is in accordance with FPL's Cost Allocation Manual (CAM)
- Note 4: Column (c) Relevant Contract or Agreement and Effective Date all activity between FPL and LoneStar Transmission LLC is governed by a Corporate Services Agreement dated 5/15/2003, which is in accordance with FPL's Cost Allocation Manual (CAM)
- Note 5: Column (c) Relevant Contract or Agreement and Effective Date all activity between FPL and Trans Bay Cable LLC is governed by a Corporate Services Agreement dated 10/30/2020, which is in accordance with FPL's Cost Allocation Manual (CAM)

General Comments:

Items exclude payments of cash collected on behalf of Affiliates.

Florida Power & Light Company For the Period Ended December 31, 2020

| Name of | Description of Asset | Cost/Orig. | Accumulated | Net Book | Fair Market Value | Purchase or Sales Price | Title Passed Yes/No |
|--|---|------------|--------------|----------|----------------------|-------------------------------|---------------------------|
| Affiliate | or Right | Cost | Depreciation | Value | (See Note 1) | | |
| Purchases/Transfers from Affiliates: | WHAT PROGRESS COMMODICALLY PACK MOUNT | 05.000 | | 05.000 | N/A | 05.000 | V |
| Gulf Power Company | WWW-PROCESSOR, COMM,ORION LX.RACK MOUNT | 65,906 | | 65,906 | N/A | 65,906 | Yes |
| Gulf Power Company | PLUG; 600 AMP INSULATING PLUG; SIZE: 15 | 244 | | 244 | N/A | 244 | Yes |
| Gulf Power Company | CLEANER, H&; SANITIZER; CONTAINER: 8 OZ | 4,419 | | 4,419 | N/A | 4,419 | Yes |
| Minuteman Energy Storage, LLC | RELAY:TIMER,RELAY TIMER 16A 230VAC 1CO | 72 | | 72 | 560 | 72 | Yes |
| North American Power Systems Solar LLC | TUBE:SOLEL WARRANTY | 2,254 | | 2,254 | 134,375 | 2,254 | Yes |
| NextEra Energy Duane Arnold, LLC | VANE,WIND CAT ID 185083-4 | 209 | | 209 | 363 | 209 | Yes |
| NextEra Energy Duane Arnold, LLC | CAT ID 344722-2 RELAY | 297 | | 297 | 863 | 297 | Yes |
| NextEra Energy Duane Arnold, LLC | CAT ID 1705953-4 RESISTOR | 624 | | 624 | 588 | 588 | Yes |
| NextEra Energy Duane Arnold, LLC | CAT ID 146761-4 BUSHING | 1,115 | | 1,115 | 8,536 | 1,115 | Yes |
| NextEra Energy Duane Arnold, LLC | CAT ID 193090-1 RELAY | 4,140 | | 4,140 | 3,171 | 3,171 | Yes |
| NextEra Energy Duane Arnold, LLC | CAT ID 147595-4 RELAY | 98 | | 98 | 465 | 98 | Yes |
| NextEra Energy Duane Arnold, LLC | CAT ID 188662-1 SOLENOID ASSY | 932 | | 932 | 3,797 | 932 | Yes |
| NextEra Energy Duane Arnold, LLC | CAT ID 1696430-2 BLOCK, TERMINAL | 144 | | 144 | 24 | 24 | Yes |
| NextEra Energy Duane Arnold, LLC | CAT ID 1708088-4 SENSOR | 248 | | 248 | 1,785 | 248 | Yes |
| NextEra Energy Duane Arnold, LLC | CAT ID 199454-2 LUG TERMINAL | 201 | | 201 | 61 | 61 | Yes |
| NextEra Energy Duane Arnold, LLC | CAT ID 198666-4 SPACER | 47 | | 47 | 1 | 1 | Yes |
| NextEra Energy Duane Arnold, LLC | CAT ID 196526-2 SOLDER | 189 | | 189 | 55 | 55 | Yes |
| NextEra Energy Duane Arnold, LLC | CAT ID 196531-2 SOLDER | 67 | | 67 | 98 | 67 | Yes |
| NextEra Energy Duane Arnold, LLC | CAT ID 147595-4 QTY 2 RELAY | 149 | | 149 | 195 | 149 | Yes |
| NextEra Energy Duane Arnold, LLC | SPENCER INDUS VACUME | 2,573 | | 2,573 | 3,289 | 2,573 | Yes |
| NextEra Energy Duane Arnold, LLC | CAT ID 146135-4 BREAKER | 46 | | 46 | 100 | 46 | Yes |
| NextEra Energy Duane Arnold, LLC | CAT ID 190491-1 RELAY | 46 | | 46 | 1,716 | 46 | Yes |
| NextEra Energy Duane Arnold, LLC | CAT ID 186133-4 RELAY AUX | 46 | | 46 | 2,594 | 46 | Yes |
| NextEra Energy Duane Arnold, LLC | CAT ID 146530-1 SWITCH | 46 | | 46 | 12,151 | 46 | Yes |
| NextEra Energy Duane Arnold, LLC | CAT ID 145323-1 TERMINAL | 46 | | 46 | 647 | 46 | Yes |
| NextEra Energy Point Beach, LLC | CAT ID 9033306-1 PAINT KIT | 2,608 | | 2,608 | 2,282 | 2,282 | Yes |
| NextEra Energy Point Beach, LLC | CAT ID 9503614-4 CIRCUIT | 166 | | 166 | 125 | 125 | Yes |
| NextEra Energy Point Beach, LLC | CAT ID 9511150-3 2EA BOARD | 1,997 | | 1,997 | 4,366 | 1,997 | Yes |
| NextEra Energy Point Beach, LLC | CAT ID 9544125-1 POWER SUPPLY | 46 | | 46 | 640 | 46 | Yes |
| NextEra Energy Point Beach, LLC | CAT ID 752218-2 ADHESIVE | 159 | | 159 | 101 | 101 | Yes |
| NextEra Energy Point Beach, LLC | CAT ID 1756560-3 RECEIVER | 10,951 | | 10,951 | 24,398 | 10,951 | Yes |
| NextEra Energy Point Beach, LLC | CAT ID 9044370-1 GASKET | 408 | | 408 | 340 | 340 | Yes |
| NextEra Energy Point Beach, LLC | POWER SUPPLY CAT ID 9545324-1 | 79,771 | | 79,771 | 71,352 | 71,352 | Yes |
| NextEra Energy Point Beach, LLC | CAT ID 362667-2 BLOCK CONTACT | 3,966 | | 3,966 | 1,593 | 1,593 | Yes |
| NextEra Energy Point Beach, LLC | CAT ID 1726034-4 SLEEVE, SHEAR | 4,572 | | 4,572 | 10,125 | 4,572 | Yes |

Florida Power & Light Company For the Period Ended December 31, 2020

| Name of Affiliate | Description of Asset or Right | Cost/Orig. Cost | Accumulated Depreciation | Net Book Value | Fair Market Value | Purchase or Sales Price | Title Passed Yes/No |
|--|--|--------------------|--------------------------|-------------------|----------------------|-------------------------------|---------------------------|
| | | | | | | | |
| Purchases/Transfers from Affiliates (continued): | | | | | | | |
| NextEra Energy Point Beach, LLC | CAT ID 6542872-1 SWITCH | 949 | | 949 | 500 | 500 | Yes |
| NextEra Energy Point Beach, LLC | CAT ID 9153953-4 FILTER | 147 | | 147 | 105 | 105 | Yes |
| NextEra Energy Point Beach, LLC | CAT ID 6555098-1 ADAPTER | 6,492 | | 6,492 | 7,976 | 6,492 | Yes |
| NextEra Energy Point Beach, LLC | CAT ID 1512536-4 SWITCH | 539 | | 539 | 441 | 441 | Yes |
| NextEra Energy Point Beach, LLC | CAT ID 1769891-1 RECEIVER | 17,332 | | 17,332 | 7,000 | 7,000 | Yes |
| NextEra Energy Point Beach, LLC | CAT ID 1660061-4 VALVE GLOBE | 1,684 | | 1,684 | 3,664 | 1,684 | Yes |
| NextEra Energy Point Beach, LLC | CAT ID 9022651-1 PIPE,TBNG,STRNRS,FLNGES | 469 | | 469 | 9,130 | 469 | Yes |
| NextEra Energy Point Beach, LLC | CAT ID 9015221-2 ELBOW | 165 | | 165 | 170 | 165 | Yes |
| NextEra Energy Point Beach, LLC | CAT ID 363316-2 TERMINAL | 470 | | 470 | 190 | 190 | Yes |
| NextEra Energy Point Beach, LLC | CAT ID 9213287-4 HANDSET | 2,458 | | 2,458 | 2,616 | 2,458 | Yes |
| NextEra Energy Point Beach, LLC | CAT ID 1664459-4 GASKET | 429 | | 429 | 213 | 213 | Yes |
| NextEra Energy Seabrook Station, LLC | CAT ID 4905-4 RELAY | 75 | | 75 | 58 | 58 | Yes |
| NextEra Energy Seabrook Station, LLC | CAT ID 1503741-4 SLEEVE | 1,543 | | 1,543 | 2,300 | 1,543 | Yes |
| NextEra Energy Seabrook Station, LLC | CAT ID 1503738-4 SLEEVE | 1,396 | | 1,396 | 2,220 | 1,396 | Yes |
| NextEra Energy Seabrook Station, LLC | CAT ID 31083-4 RING | 1,097 | | 1,097 | 4,268 | 1,097 | Yes |
| NextEra Energy Seabrook Station, LLC | CAT ID 14585-1 SWITCH | 39,972 | | 39,972 | 38,180 | 38,180 | Yes |
| NextEra Energy Seabrook Station, LLC | CAT ID 17979-3 MODULE | 316 | | 316 | 839 | 316 | Yes |
| NextEra Energy Seabrook Station, LLC | CAT ID 440138-1 KIT HEAT SHRINK | 1,292 | | 1,292 | 1,150 | 1,150 | Yes |
| NextEra Energy Seabrook Station, LLC | CAT ID 42880-7 4EA VALVE BALL | 201 | | 201 | 520 | 201 | Yes |
| NextEra Energy Seabrook Station, LLC | CAT ID 42880-4 VALVE BALL | 201 | | 201 | 520 | 201 | Yes |
| NextEra Energy Seabrook Station, LLC | CAT ID 14585-1 SWITCH LIMIT | 20,009 | | 20,009 | 19,090 | 19,090 | Yes |
| NextEra Energy Seabrook Station, LLC | CAT ID 439606-4 OF CARDS | 11,620 | | 11,620 | 12,975 | 11,620 | Yes |
| NextEra Energy Seabrook Station, LLC | CAT ID 439605-4 OF CARDS | 12,482 | | 12,482 | 13,874 | 12,482 | Yes |
| NextEra Energy Seabrook Station, LLC | CAT ID 439603-4 OF CARDS | 12,970 | | 12,970 | 14,148 | 12,970 | Yes |
| NextEra Energy Seabrook Station, LLC | CAT ID 17207-1 SWITCH | 29,371 | | 29,371 | 28,635 | 28,635 | Yes |
| NextEra Energy Seabrook Station, LLC | CAT ID 26369-4 OIL FILTER | 1,556 | | 1,556 | 1,639 | 1,556 | Yes |
| NextEra Energy Seabrook Station, LLC | CAT ID 419898-4 FUSE | 85 | | 85 | 27 | 27 | Yes |
| NextEra Energy Seabrook Station, LLC | BREAKER CIRCUIT CAT ID 7869-1 | 171 | | 171 | 171 | 171 | Yes |
| NextEra Energy Seabrook Station, LLC | CAT ID 442365-1 442365-1 BOLT ANCHOR | 294 | | 294 | 222 | 222 | Yes |

Florida Power & Light Company For the Period Ended December 31, 2020

| Name of Affiliate | Description of Asset or Right | Cost/Orig. Cost | Accumulated Depreciation | Net Book Value | Fair Market Value | Purchase or Sales Price | Title Passed Yes/No |
|--|-------------------------------------|--------------------|--------------------------|-------------------|----------------------|-------------------------------|---------------------------|
| | | | | | | | |
| Purchases/Transfers from Affiliates (continued): NextEra Energy Seabrook Station, LLC | CAT ID 14596-1 SWITCH | 10,229 | | 10,229 | 9,915 | 9,915 | Yes |
| NextEra Energy Seabrook Station, LLC | CAT ID 14585-1 SWITCH | 10,005 | | 10,005 | 9,545 | 9,545 | Yes |
| NextEra Energy Seabrook Station, LLC | CAT ID 58079-4 CONNECTOR CABLE | 88 | | 88 | 176 | 88 | Yes |
| NextEra Energy Seabrook Station, LLC | CAT ID 1704333-4 PUMP | 586 | | 586 | 426 | | Yes |
| NextEra Energy Seabrook Station, LLC | CAT ID 74803-4 ASSEMBLY LAMP | 297 | | 297 | 225 | 225 | Yes |
| NextEra Energy Seabrook Station, LLC | CAT ID 21302-4 1EA SWITCH | 88 | | 88 | 93 | 88 | Yes |
| NextEra Energy Seabrook Station, LLC | CAT ID 82083-4 RTD | 538 | | 538 | 848 | 538 | Yes |
| NextEra Energy Seabrook Station, LLC | CAT ID 14587-4 SWITCH | 468 | | 468 | 1,544 | 468 | Yes |
| NextEra Energy Seabrook Station, LLC | CAT ID 439578-4 BRUSH ELECTRICAL | 8,992 | | 8,992 | 4,541 | 4,541 | Yes |
| NextEra Energy Seabrook Station, LLC | CAT ID 442898-4 RTD. PROB. | 253 | | 253 | 199 | 199 | Yes |
| NextEra Energy Seabrook Station, LLC | CAT ID 1736730-1 CIRCUIT | 2,874 | | 2,874 | 5,567 | 2,874 | Yes |
| NextEra Energy Seabrook Station, LLC | CAT ID 26369-4 PAPER FILTER | 1,694 | | 1,694 | 1,788 | 1,694 | Yes |
| NextEra Energy Seabrook Station, LLC | CAT ID 12566-4 GASKET | 96 | | 96 | 112 | 96 | Yes |
| NextEra Energy Seabrook Station, LLC | CAT ID 1683953-1 SNUBBER | 2,169 | | 2,169 | 1,450 | 1,450 | Yes |
| NextEra Energy Seabrook Station, LLC | CAT ID 55150-4 CLAMP | 167 | | 167 | 1,430 | | Yes |
| Oleander Holdings, LLC | SIGHT GLASS;SIZE: 1 IN;MATERIAL | 593 | | 593 | 127 | 127 | Yes |
| Oleander Holdings, ELC | SIGHT GLASS,SIZE. FIN,WATERIAL | 393 | | 393 | 127 | | 165 |
| | | | | | | 359,141 | |
| | | | | | | | |
| | | | | | | | |
| | | | | | | | |
| | | | | | | | |
| | | | | | | | |
| | | | | | | | |
| | | | | | | | |
| | | | | | | | |
| | | | | | | | |
| | | | | | | | |
| | | | | | | | |
| | | | | | | | |

Florida Power & Light Company For the Period Ended December 31, 2020

| Name of | Description of Asset | Cost/Orig. | Accumulated | Net Book | Fair Market Value | Purchase or Sales Price | Title Passed Yes/No |
|---------------------------------|---|------------|--------------|-----------|----------------------|-------------------------------|---------------------------|
| Affiliate Sales to Affiliates | or Right | Cost | Depreciation | Value | (See Note 1) | | |
| Cedar Springs Wind, LLC | GRIP,GUY,ADJ 018",9/16"EHS,35K#,GLV | 4,740 | | 4,740 | 4,107 | 4,740 | Yes |
| Desert Sunlight 250, LLC | CON:CU,TRM,COMP,LUG,RING,#14-16,STUD#10 | 90 | | 90 | 60 | 90 | Yes |
| Desert Sunlight 250, LLC | CABLE,CU,CNTL #14/7S,5/C | 2,780 | | 2,780 | 2,440 | 2,780 | Yes |
| Florida Renewable Partners, LLC | ARR,SURGE,180KV,STA, X HI STR, POLY | 35,228 | | 35,228 | 30,828 | 35,228 | Yes |
| FPL Energy Vansycle, LLC | BSH,HV,230KV,2000A, 256" CREEP | 36,574 | | 36,574 | 32,594 | 36,574 | Yes |
| FPL Energy Vansycle, LLC | BSH,34KV,2000A,35" CREEP | 5,114 | | 5,114 | 4,458 | 5,114 | Yes |
| FPL Energy Vansycle, LLC | BSH,BUSHING FOR TX,115KV,800A | 5,399 | | 5,399 | 4,406 | 5,399 | Yes |
| Garden Wind, LLC | STUD,DA, 7/8"X28",A325/A449,ALL THD | 1,408 | | 1,408 | 1,352 | 1,408 | Yes |
| Garden Wind, LLC | STUD,DA, 7/8"X26",A325/A449,ALL THD | 968 | | 968 | 1,152 | 1,152 | Yes |
| Garden Wind, LLC | STUD,DA, 7/8"X24",A325/A449,ALL THD | 986 | | 986 | 1,375 | 1,375 | Yes |
| Garden Wind, LLC | WSHR,FLT,RND,GALV,2.25"D,7/8"BLT,11/64"T | 154 | | 154 | 196 | 196 | Yes |
| Garden Wind, LLC | NUT,HEX,HVY,7/8" DIA,9 UNC-2B,ASTM A563 | 384 | | 384 | 348 | 384 | Yes |
| Gulf Power Company | CABLE,ALUM 600V 1/0 3C TPLX HM/HD POLY | 10,774 | | 10,774 | N/A | 10,774 | Yes |
| Gulf Power Company | BAG:SEALABLE/LEAKPROOF | 2,750 | | 2,750 | N/A | 2,750 | Yes |
| Gulf Power Company | PEDESTAL, TELEPHONE, W/3 CARD SHELF | 10,487 | | 10,487 | N/A | 10,487 | Yes |
| Gulf Power Company | WWW-HDW,MTG FOR HRZTL KRENZ VENT FANS | 556 | | 556 | N/A | 556 | Yes |
| Gulf Power Company | ARR:ELCT,96KV,76KV MCOV,GRAY POLYMER | 21,364 | | 21,364 | N/A | 21,364 | Yes |
| Gulf Power Company | CABLE, A 600V 2#1/0 1#2 SERVICE DROP | 29,160 | | 29,160 | N/A | 29,160 | Yes |
| Gulf Power Company | PVU-L840GR 4.2 | 7,740,170 | | 7,740,170 | N/A | 7,740,170 | Yes |
| Gulf Power Company | PREVENTIVE MAINTENANCE | 129,990 | | 129,990 | N/A | 129,990 | Yes |
| Gulf Power Company | STORAGE & HANDELING | 23,551 | | 23,551 | N/A | 23,551 | Yes |
| Gulf Power Company | BX:JNCT,FBRGL,3-WAY,PRI,83" X 49" X 40"DP | 2,984 | | 2,984 | N/A | 2,984 | Yes |
| Gulf Power Company | BSH,HV,800A,230KV,264" CREEP | 34,606 | | 34,606 | N/A | 34,606 | Yes |
| Gulf Power Company | BSH,N,XV,HV,YV,23KV1200A,17" AB01,03,04 | 10,482 | | 10,482 | N/A | 10,482 | Yes |
| Gulf Power Company | WIRE,TIE,#2,125' SPOOL,SD,ALUM | 570 | | 570 | N/A | 570 | Yes |
| Gulf Power Company | CLAMP, ALUMINUM DEADEND #4-#3/0 | 4,746 | | 4,746 | N/A | 4,746 | Yes |
| Gulf Power Company | CLAMP, ALUMINUM DEADEND 343.6-568.3 ACAR | 2,336 | | 2,336 | N/A | 2,336 | Yes |
| Gulf Power Company | CLMP,AL MIDSPN,2-4/0 AL MAIN & 6-1/0 TAP | 1,387 | | 1,387 | N/A | 1,387 | Yes |
| Gulf Power Company | CON,4 SVC TO SEC MULTITAP BOX W/INSL | 2,064 | | 2,064 | N/A | 2,064 | Yes |
| Gulf Power Company | WIRE,TIE,#4,200' SPL,SOL,SDB,CU | 174 | | 174 | N/A | 174 | Yes |
| Gulf Power Company | CLMP,PG,GRDG,GALV,#4 CU TO 3/4-1GUY | 458 | | 458 | N/A | 458 | Yes |
| Gulf Power Company | INS,DEADEND SUSP,50K,75" | 1,124 | | 1,124 | N/A | 1,124 | Yes |
| Gulf Power Company | INS,LPOST,SIL,138KV,2.5X80",180"LK,900#C | 3,046 | | 3,046 | N/A | 3,046 | Yes |
| Gulf Power Company | INS,LPOST,POLY,138/230KV,96",700#UT,JMPR | 4,283 | | 4,283 | N/A | 4,283 | Yes |
| Gulf Power Company | BKT,OHGW,STDOFF,GALV,35D,3'7"OFFSET | 252 | | 252 | N/A | 252 | Yes |

Florida Power & Light Company For the Period Ended December 31, 2020

| Name of | Description of Asset | Cost/Orig. | Accumulated | Net Book | Fair Market Value | Purchase or Sales Price | Title Passed Yes/No |
|----------------------------------|--|------------|--------------|----------|----------------------|-------------------------------|---------------------------|
| Affiliate | or Right | Cost | Depreciation | Value | (See Note 1) | | |
| Sales to Affiliates (continued): | | | | | | | |
| Gulf Power Company | NUT,LOCK,PALNUT,GALV,1"D | 107 | | 107 | N/A | 107 | Yes |
| Gulf Power Company | CABLE, COPPER, 25 KV, 2/C, 1000 KCMIL | 207,714 | | 207,714 | N/A | 207,714 | Yes |
| Gulf Power Company | CABLE, A 600V 2#1/0 1#2 SERVICE DROP | 16,200 | | 16,200 | N/A | 16,200 | Yes |
| Gulf Power Company | BAG,POLY,88"W X 88"H, 1 ROLL = 20 EA | 2,446 | | 2,446 | N/A | 2,446 | Yes |
| Gulf Power Company | BAG,POLY, 58"W X 72"H, 1 ROLL = 50 EA | 3,162 | | 3,162 | N/A | 3,162 | Yes |
| Gulf Power Company | POLY BAG, 32"W X 48"H, 1 ROLL = 100 EA | 3,636 | | 3,636 | N/A | 3,636 | Yes |
| Gulf Power Company | LNK,FUSIBLE,KS,25A,FIT ALL | 2,760 | | 2,760 | N/A | 2,760 | Yes |
| Gulf Power Company | LNK,FUSIBLE,KS,30A,FIT ALL | 2,710 | | 2,710 | N/A | 2,710 | Yes |
| Gulf Power Company | LNK,FUSIBLE,KS,40A,FIT ALL | 421 | | 421 | N/A | 421 | Yes |
| Gulf Power Company | LNK,FUSIBLE,KS,50A,FIT ALL | 4,185 | | 4,185 | N/A | 4,185 | Yes |
| Gulf Power Company | LNK,FUSIBLE,KS,65A,FIT ALL | 39 | | 39 | N/A | 39 | Yes |
| Gulf Power Company | WIRE,TIE,#4,250' SPOOL,SOFT DRAWN,ALUM | 3,600 | | 3,600 | N/A | 3,600 | Yes |
| Gulf Power Company | COM,POLE SETTING FOAM | 799 | | 799 | N/A | 799 | Yes |
| Gulf Power Company | WIRE/CABLE,BARELEC,OVERHEAD,1/0 AAAC | 18,643 | | 18,643 | N/A | 18,643 | Yes |
| Gulf Power Company | WIRE/CABLE,BARELEC,1/0 AAAC,COIL | 20,700 | | 20,700 | N/A | 20,700 | Yes |
| Gulf Power Company | BRACKET, PIPE MOUNTING 1-1/4" - 2-1/2" | 2,640 | | 2,640 | N/A | 2,640 | Yes |
| Gulf Power Company | LNK,FUSIBLE,KS,100A,FIT ALL | 7,050 | | 7,050 | N/A | 7,050 | Yes |
| Gulf Power Company | WASHER,SQ,2-1/4" X 3/16",WITH 13/16 HOL | 782 | | 782 | N/A | 782 | Yes |
| Gulf Power Company | CRTG,LG,YELLOW,USE W/ WEDGE FIRING TOOL | 980 | | 980 | N/A | 980 | Yes |
| Gulf Power Company | SPL,CND,SERVICE ENTRANCE,4T1/0 | 740 | | 740 | N/A | 740 | Yes |
| Gulf Power Company | SPL,CND,SERVICE ENTRANCE,2T1/0S | 780 | | 780 | N/A | 780 | Yes |
| Gulf Power Company | SPL,CND,URD SERVICE ENTRANCE,4T2-1S | 870 | | 870 | N/A | 870 | Yes |
| Gulf Power Company | WIRE,TIE,#6,315' SPL,SOL,SDB,CU | 18,361 | | 18,361 | N/A | 18,361 | Yes |
| Gulf Power Company | CLAMP, ALUMINUM DEADEND 343.6-568.3 ACAR | 2,803 | | 2,803 | N/A | 2,803 | Yes |
| Gulf Power Company | WIRE,TIE,#4,250' SPOOL,SOFT DRAWN,ALUM | 4,800 | | 4,800 | N/A | 4,800 | Yes |
| Gulf Power Company | WIRE/CABLE,BARELEC,1/0 AAAC,COIL | 23,460 | | 23,460 | N/A | 23,460 | Yes |
| Gulf Power Company | WIRE/CABLE,BARELEC,OH DIST,#2,AAAC | 2,400 | | 2,400 | N/A | 2,400 | Yes |
| Gulf Power Company | INSULATOR,45KV,POLYMER F-NECK LINE POST | 5,650 | | 5,650 | N/A | 5,650 | Yes |
| Gulf Power Company | WIRE/CABLE,BARELEC,SOL HD,4 AWG,CU | 4,320 | | 4,320 | N/A | 4,320 | Yes |
| Gulf Power Company | WIRE/CABLE,BARELEC,1/0 AAAC,COIL | 29,325 | | 29,325 | N/A | 29,325 | Yes |

Florida Power & Light Company For the Period Ended December 31, 2020

| Name of | Description of Asset | Cost/Orig. | Accumulated | Net Book | Fair Market Value | Purchase or Sales Price | Title Passed Yes/No |
|------------------------------------|---|------------|--------------|----------|----------------------|-------------------------------|---------------------------|
| Affiliate | or Right | Cost | Depreciation | Value | (See Note 1) | | |
| Sales to Affiliates (continued): | | | | | | | |
| Gulf Power Company | WIRE/CABLE,BARELEC,OVERHEAD,1/0 AAAC | 1,482 | | 1,482 | N/A | 1,482 | Yes |
| Gulf Power Company | CTO:FUSE,OPEN D-O | 7,263 | | 7,263 | N/A | 7,263 | Yes |
| Gulf Power Company | CTO:FUSE,OPEN D-O,HD,27KV,100A,SS,POLY | 4,669 | | 4,669 | N/A | 4,669 | Yes |
| Gulf Power Company | BLT,1-1/4" X 30"L,9"THD,A325,2 NUTS,FW,LW | 1,169 | | 1,169 | N/A | 1,169 | Yes |
| Gulf Power Company | BSH,HV,115KV800A PB15,16,17,18,21,24 | 24,211 | | 24,211 | N/A | 24,211 | Yes |
| Harmony Florida Solar, LLC | BAG:FIRE GEAR,18"W X 12"H X 13/25" D | 114 | | 114 | 97 | 114 | Yes |
| Harmony Florida Solar, LLC | GLASSES:SAFETY,BLACK | 17 | | 17 | 10 | 17 | Yes |
| Harmony Florida Solar, LLC | KIT:BLOOO PATHOGENS | 20 | | 20 | 14 | 20 | Yes |
| Harmony Florida Solar, LLC | KIT:LEVEL LL FIRST AID | 42 | | 42 | 33 | 42 | Yes |
| Harmony Florida Solar, LLC | PACKAGE:AED | 1,457 | | 1,457 | 1,386 | 1,457 | Yes |
| Harmony Florida Solar, LLC | KIT:INSECT BITE | 10 | | 10 | 3 | 10 | Yes |
| Harmony Florida Solar, LLC | GLASSES:SAFETY,GRAY | 18 | | 18 | 15 | 18 | Yes |
| Harmony Florida Solar, LLC | GLOVES:LEATHER IMPACT,MEDIUM | 41 | | 41 | 31 | 41 | Yes |
| Heartland Divide Wind Project, LLC | WIRE,CND,AL,BARE,795ACSR/AW 26/7,1.1"D | 17,376 | | 17,376 | 18,048 | 18,048 | Yes |
| High Winds, LLC | BSH,N,XV,YV,34KV,3000A | 14,884 | | 14,884 | 12,507 | 14,884 | Yes |
| Mohave County Wind Farm, LLC | CABLE,CU,CNTL,#6/7S,4C,600V,SHLD | 13,695 | | 13,695 | 10,500 | 13,695 | Yes |
| Mohave County Wind Farm, LLC | CABLE,CU,CNTL,#10/7S,5/C,600V,SHLD | 6,002 | | 6,002 | 5,486 | 6,002 | Yes |
| Mohave County Wind Farm, LLC | CABLE,CU,CNTL,#10/7S,12/C,600V,SHLD | 6,311 | | 6,311 | 5,688 | 6,311 | Yes |
| Montauk Energy Storage Center, LLC | MOBILE BREAKER | 57,274 | | 57,274 | 63,041 | 63,041 | Yes |
| Nextera Energy Constructors, LLC | KIT,SPL,URD,1/0 AWG COMP STR,AL,15/25KV | 196 | | 196 | 146 | 196 | Yes |
| Nextera Energy Constructors, LLC | KIT,SPL,PREMOLDED,4/0,COPPER,25KV | 210 | | 210 | 257 | 257 | Yes |
| NextEra Energy Constructors, LLC | ARR,SURGE,132KV,STA,X HI STR, POLY | 14,265 | | 14,265 | 12,725 | 14,265 | Yes |
| NextEra Energy Duane Arnold, LLC | CAT ID 385736-3 TUBE | 280 | | 280 | 292 | 292 | Yes |
| NextEra Energy Duane Arnold, LLC | MASK,DISPOSABLE PROCEDURE | 52 | | 52 | 36 | 52 | Yes |
| NextEra Energy Duane Arnold, LLC | RESPIRATOR,N95 PARTICULATE,DISPOSABLE | 400 | | 400 | 364 | 400 | Yes |
| NextEra Energy Duane Arnold, LLC | CAT ID 366166-3 DEVELOPER | 489 | | 489 | 465 | 489 | Yes |
| NextEra Energy Duane Arnold, LLC | CAT ID 1690229-4 FILTER | 254 | | 254 | 97 | 254 | Yes |
| NextEra Energy Point Beach, LLC | CAT ID 93161-1 POWER SUPPLY | 73,330 | | 73,330 | 107,028 | 107,028 | Yes |
| NextEra Energy Point Beach, LLC | CAT ID 1301266-4 FILTER | 646 | | 646 | 1,341 | 1,341 | Yes |
| NextEra Energy Point Beach, LLC | CAT ID 238798-2 RELAYS | 1,076 | | 1,076 | 352 | 1,076 | Yes |

Florida Power & Light Company For the Period Ended December 31, 2020

| Name of | Description of Asset | Cost/Orig. | Accumulated | Net Book | Fair Market Value | Purchase or Sales Price | Title Passed Yes/No |
|----------------------------------|---|------------|--------------|----------|----------------------|-------------------------------|---------------------------|
| Affiliate | or Right | Cost | Depreciation | Value | (See Note 1) | 1 1106 | 1 03/140 |
| Sales to Affiliates (continued): | | | | | | | |
| NextEra Energy Point Beach, LLC | CAT ID 238798-4 RELAYS | 320 | | 320 | 352 | 352 | Yes |
| NextEra Energy Point Beach, LLC | CAT ID 373216-1 BOARD PRINTED | 922 | | 922 | 1,336 | 1,336 | Yes |
| NextEra Energy Point Beach, LLC | CAT ID 406970-1 FLANG | 687 | | 687 | 341 | 687 | Yes |
| NextEra Energy Point Beach, LLC | CAT ID 426518-1 BOARD | 2,375 | | 2,375 | 2,040 | 2,375 | Yes |
| NextEra Energy Point Beach, LLC | CAT ID 239378-2 O-RINGS | 104 | | 104 | 128 | 128 | Yes |
| NextEra Energy Point Beach, LLC | CAT ID 345102-2 RELAY | 2,657 | | 2,657 | 378 | 2,657 | Yes |
| NextEra Energy Point Beach, LLC | MASK,DISPOSABLE PROCEDURE | 140 | | 140 | 126 | 140 | Yes |
| NextEra Energy Point Beach, LLC | RESPIRATOR,N95 PARTICULATE,DISPOSABLE | 1,316 | | 1,316 | 1,274 | 1,316 | Yes |
| NextEra Energy Point Beach, LLC | CAT ID 1715144-2 CAPACITOR | 156 | | 156 | 9 | 156 | Yes |
| NextEra Energy Point Beach, LLC | CAT ID 239378-2 O-RINGS | 142 | | 142 | 30 | 142 | Yes |
| NextEra Energy Point Beach, LLC | CAT ID 384315-1 TUBING HEAT SHRINK | 1,746 | | 1,746 | 2,377 | 2,377 | Yes |
| NextEra Energy Point Beach, LLC | CAT ID 400886-2 TERMINAL | 439 | | 439 | 223 | 439 | Yes |
| NextEra Energy Point Beach, LLC | CAT ID 328554-4 CLAMP | 2,710 | | 2,710 | 4,415 | 4,415 | Yes |
| NextEra Energy Point Beach, LLC | CAT ID 323953-1 SCREW FINISH | 48 | | 48 | 400 | 400 | Yes |
| NextEra Energy Point Beach, LLC | CAT ID 319664-4 SEAL | 343 | | 343 | 146 | 343 | Yes |
| NextEra Energy Point Beach, LLC | CAT ID 314171-4 SEAL, OIL INBOARD | 1,313 | | 1,313 | 2,835 | 2,835 | Yes |
| NextEra Energy Point Beach, LLC | CAT ID 409414-3 GRATING STAINLESS STEEL | 5,581 | | 5,581 | 6,017 | 6,017 | Yes |
| NextEra Energy Point Beach, LLC | PACKING;SET,6 RINGS,GRAPHITE | 237 | | 237 | 154 | 237 | Yes |
| NextEra Energy Point Beach, LLC | CAT ID 303348-1 41FT WIRE | 121 | | 121 | 82 | 121 | Yes |
| NextEra Energy Point Beach, LLC | CAT ID 313906-3 BUSHING SHAFT | 1,868 | | 1,868 | 490 | 1,868 | Yes |
| NextEra Energy Point Beach, LLC | CAT ID 319845-3 DIAPHRAGM | 441 | | 441 | 445 | 445 | Yes |
| Nextera Energy Resources, LLC | CON,CU,CMPR,H-TYPE,#6-4,CU TO #2-1/0 CU | 15 | | 15 | 6 | 15 | Yes |
| Nextera Energy Resources, LLC | WSHR,FLT,SQ,GALV,4"SQ,1"BLT,1/2"THK | 85 | | 85 | 60 | 85 | Yes |
| Nextera Energy Resources, LLC | WSHR,LCK,HEL,SPRG,GALV,1"BLT | 16 | | 16 | 2 | 16 | Yes |
| Nextera Energy Resources, LLC | WIRE,TIE,#4,200'SPL,SOL,SDB,CU | 358 | | 358 | 78 | 358 | Yes |
| Nextera Energy Resources, LLC | ROD,GRD,BRZ,COUPLING | 14 | | 14 | 7 | 14 | Yes |
| Nextera Energy Resources, LLC | ROD,GRD,10X5/8",THREADLESS,COPPER-CLAD | 53 | | 53 | 41 | 53 | Yes |
| Nextera Energy Resources, LLC | BOLT,SHOULDER EYE,3/4"X16" | 47 | | 47 | 34 | 47 | Yes |
| Nextera Energy Resources, LLC | WSHR,CRVD,RECT,MI,3/4"&7/8"BLT,9/16"THK | 29 | | 29 | 20 | 29 | Yes |
| Nextera Energy Resources, LLC | WSHR,LCK,HEL,SPRG,GALV,3/4"BLT | 6 | | 6 | 0 | 6 | Yes |

Florida Power & Light Company For the Period Ended December 31, 2020

| Name of | Description of Asset | Cost/Orig. | Accumulated | Net Book | Fair Market | Purchase or Sales | Title Passed |
|--------------------------------------|--|------------|--------------|----------|-----------------------|-------------------|-----------------|
| Affiliate | or Right | Cost | Depreciation | Value | Value (See Note 1) | Price | Yes/No |
| Sales to Affiliates (continued): | | | | | , , , | | |
| Nextera Energy Resources, LLC | NUT,LOCK,M-F1,GALV,3/4"SQ,7/16"T,1-1/8"W | 6 | | 6 | 1 | 6 | Yes |
| Nextera Energy Resources, LLC | CON,TRM,BLTD,GV,15D,1HP,#4-2/0CU,3/4"BLT | 39 | ı | 39 | 32 | 39 | Yes |
| Nextera Energy Resources, LLC | CLAMP, RUBBER BLANKET, YELLOW PLASTIC | 394 | | 394 | 339 | 394 | Yes |
| Nextera Energy Resources, LLC | TIE,CBL,NYLON,RATED 175 LBS,30",BLACK | 11 | | 11 | 3 | 11 | Yes |
| Nextera Energy Resources, LLC | BLNKT,RUBBER,INSULATING,25KV,36" X 36" | 2,046 | | 2,046 | 1,823 | 2,046 | Yes |
| NextEra Energy Seabrook Station, LLC | CAT ID 321091-4 GASKET | 1,364 | | 1,364 | 336 | 1,364 | Yes |
| NextEra Energy Seabrook Station, LLC | CAT ID 367524-2 6EA HEATHER:ELECTRIC | 218 | | 218 | 80 | 218 | Yes |
| NextEra Energy Seabrook Station, LLC | CAT ID 372377-1 KIT O-RING | 478 | | 478 | 965 | 965 | Yes |
| NextEra Energy Seabrook Station, LLC | CAT ID 149365-1 TRANSDUCER | 25,483 | | 25,483 | 25,664 | 25,664 | Yes |
| NextEra Energy Seabrook Station, LLC | CAT ID 373216-1 BOARD | 922 | | 922 | 1,336 | 1,336 | Yes |
| NextEra Energy Seabrook Station, LLC | ADDITIVE:HYDROSEP POTABLE WATER,LIQUID | 98 | | 98 | 34 | 98 | Yes |
| NextEra Energy Seabrook Station, LLC | CAT ID 1504060-3 DAMPER | 842 | | 842 | 377 | 842 | Yes |
| NextEra Energy Seabrook Station, LLC | CAT ID 149365-1 TRANSDUCER | 25,483 | | 25,483 | 25,664 | 25,664 | Yes |
| NextEra Energy Seabrook Station, LLC | CAT ID 377281-4 POSITION INDICATOR VALVE | 487 | | 487 | 987 | 987 | Yes |
| NextEra Energy Seabrook Station, LLC | CAT ID 212057-3 SLEEVE | 245 | | 245 | 321 | 321 | Yes |
| NextEra Energy Seabrook Station, LLC | CAT ID 345177-1 RELAY | 1,981 | | 1,981 | 1,981 | 1,981 | Yes |
| NextEra Energy Seabrook Station, LLC | CAT ID 102803-4 CONNECTOR | 111 | | 111 | 54 | 111 | Yes |
| NextEra Energy Seabrook Station, LLC | CAT ID 345177-2 RELAY | 2,565 | | 2,565 | 3,962 | 3,962 | Yes |
| NextEra Energy Seabrook Station, LLC | CAT ID 404175-3 KIT PILOT VALVE | 308 | | 308 | 269 | 308 | Yes |
| NextEra Energy Seabrook Station, LLC | CAT ID 358960-4 PLATE ELASTIC | 104 | | 104 | 45 | 104 | Yes |
| NextEra Energy Seabrook Station, LLC | MASK,DISPOSABLE PROCEDURE | 240 | | 240 | 216 | 240 | Yes |
| NextEra Energy Seabrook Station, LLC | RESPIRATOR,N95 PARTICULATE,DISPOSABLE | 2,256 | | 2,256 | 2,184 | 2,256 | Yes |
| NextEra Energy Seabrook Station, LLC | BOARD CAT ID 84967-1 | 14,672 | | 14,672 | 14,868 | 14,868 | Yes |
| NextEra Energy Seabrook Station, LLC | CAT ID 191952-4 REGULATOR | 532 | | 532 | 1,088 | 1,088 | Yes |
| NextEra Energy Seabrook Station, LLC | CAT ID 375770-1 NUT LOCK | 614 | | 614 | 1,270 | 1,270 | Yes |
| NextEra Energy Seabrook Station, LLC | CAT ID 328594-4 CHANNEL | 636 | | 636 | 320 | 636 | Yes |
| NextEra Energy Seabrook Station, LLC | CAT ID 9030778-2 TERMINAL ELECTRICAL | 2,168 | | 2,168 | 480 | 2,168 | Yes |
| NextEra Energy Seabrook Station, LLC | CAT ID 346157-2 RESISTOR 10EA | 97 | | 97 | 657 | 657 | Yes |
| Pima Energy Storage System, LLC | CONTACTOR:DC CONTACTOR (GPR-H500A) | 438 | | 438 | 1,157 | 1,157 | Yes |
| Taylor Creek Solar, LLC | BAG:FIRE GEAR,18"W X 12"H X,13/25" D | 116 | | 116 | 97 | 116 | Yes |

Analysis of Diversification Activity Assets or Rights Purchased from or Sold to Affiliates

Florida Power & Light Company For the Period Ended December 31, 2020

Provide a summary of affiliated transactions involving asset transfers or the right to use assets.

| Name of Affiliate | Description of Asset or Right | Cost/Orig. | Accumulated Depreciation | Net Book Value | Fair Market Value (See Note 1) | Purchase or Sales Price | Title Passed Yes/No |
|---|----------------------------------|------------|--------------------------|-------------------|--------------------------------------|-------------------------------|---------------------------|
| | | 7.2.2 | | | , | | |
| Sales to Affiliates (continued): Faylor Creek Solar, LLC | GLASSES:SAFETY,CLEAR | 16 | | 16 | 8 | 16 | Yes |
| aylor Creek Solar, LLC | KIT:BLOOD PATHOGENS | 22 | | 22 | 14 | 22 | Yes |
| aylor Creek Solar, LLC | PACKAGE:AED | 1,459 | | 1,459 | 1,386 | 1,459 | Yes |
| aylor Creek Solar, LLC | KIT:INSECT BITE | 12 | | 12 | 3 | 12 | Yes |
| aylor Creek Solar, LLC | GLOVES:PROTECTOR,SIZE 9,GOATSKIN | 28 | | 28 | 18 | 28 | Yes |
| | | | | | | | |
| | | | | | | 8,933,806 | |
| | | | | | | | |
| | | | | | | | |
| | | | | | | | |
| | | | | | | | |
| | | | | | | | |
| | | | | | | | |
| | | | | | | | |
| | | | | | | | |
| | | | | | | | |
| | | | | | | | |
| | | | | | | | |
| | | | | | | | |
| | | | | | | | |
| | | | | | | | |
| | | | | | | | |
| | | | | | | | |
| | | | | | | | |
| | | | | | | | |
| | | | | | | | |
| | | | | | | | |
| | | | | | | | |

Note 1: Sales and Purchases between FPL and regulated affiliates are transacted at cost, therefore the Fair Market Value is not applicable.

List Employees earning more than \$30,000 annually transferred from/to the utility from/to an affiliate company.

| <u>Employee</u> | Company Transferred from | Company Transferred to | Old Job Assignment | New Job Assignment | Transfer Permanent or Temporary and Duration |
|-----------------|---|-------------------------------|---|---|--|
| 10086495 | Florida City Gas | Florida Power & Light Company | Rotational Assignment - NextEra (Y1) | Meter Installer | Permanent |
| 10087758 | Florida City Gas | Florida Power & Light Company | General Technician | Meter Installer | Permanent |
| 77115 | Florida Power & Light Company | FPL Energy Services, Inc | Account Specialist | Business Analyst III | Permanent |
| 10088358 | Florida Power & Light Company | FPL Energy Services, Inc | Administrative Technician | Administrative Technician | Permanent |
| 26679 | Florida Power & Light Company | FPL Energy Services, Inc | Manager of Asset Management | Mergers and Acquisitions Integration Man | Permanent |
| 30396 | Florida Power & Light Company | FPL Energy Services, Inc | Lead Account Specialist | Training Analyst I | Permanent |
| 77639 | Florida Power & Light Company | FPL Energy Services, Inc | Sr Manager Business Operations | Sr Manager Business Operations | Permanent |
| 19160 | Florida Power & Light Company | FPL Energy Services, Inc | HR Business Partner | Mgr of Strategy and Market Intelligence | Permanent |
| 80696 | Florida Power & Light Company | FPL Energy Services, Inc | Senior IT Business Systems Analyst | Senior IT Business Systems Analyst | Permanent |
| 23943 | Florida Power & Light Company | FPL Energy Services, Inc | Energy Solutions Specialist | Field Technician | Permanent |
| 28106 | Florida Power & Light Company | FPL Energy Services, Inc | Production Lead - Dsbn | Lead Project Manager | Permanent |
| 18610 | Florida Power & Light Company | FPL Energy Services, Inc | ISC Business Unit Strategy Sr Manager | Sr Director, Finance | Permanent |
| 81094 | Florida Power & Light Company | FPL Energy Services, Inc | Strategic Programs Lead | Principal Product Manager FPLES | Permanent |
| 12246 | Florida Power & Light Company | FPL Energy Services, Inc | Sourcing Specialist I | Sourcing Specialist I | Permanent |
| 17647 | Florida Power & Light Company | FPL Energy Services, Inc | Energy Solutions Specialist | Field Technician | Permanent |
| 32130 | Florida Power & Light Company | NextEra Energy Resources, LLC | Lead Communication Specialist | Lead Communication Specialist - Rotation | Permanent |
| 33000 | Florida Power & Light Company | NextEra Energy Resources, LLC | IT Technology Manager | IT Technology Manager | Permanent |
| 43837 | Florida Power & Light Company | NextEra Energy Resources, LLC | M&A Accounting Project Manager | M&A Accounting Project Manager | Permanent |
| 74991 | Florida Power & Light Company | NextEra Energy Resources, LLC | Manager Accounting Policy & Research | Sr. Manager Project Analysis & Reporting | Permanent |
| 80304 | Florida Power & Light Company | NextEra Energy Resources, LLC | Administrative Technician | Executive Administrative Assistant | Permanent |
| 10087314 | Florida Power & Light Company | NextEra Energy Resources, LLC | Technical Accounting Project Manager | Accounting Research Principal | Permanent |
| 31358 | Florida Power & Light Company | NextEra Energy Resources, LLC | Senior IT Programmer Analyst | Senior Scrum Master | Permanent |
| 44772 | Florida Power & Light Company | NextEra Energy Resources, LLC | Sr Project Manager Development | Senior Project Manager Development | Permanent |
| 73370 | Florida Power & Light Company | NextEra Energy Resources, LLC | Principal Investor Relations Analyst | Senior Project Manager Development | Permanent |
| 78927 | Florida Power & Light Company | NextEra Energy Resources, LLC | Rotational Assignment | Rotational Assignment -NextEra Resources | Permanent |
| 80372 | Florida Power & Light Company | NextEra Energy Resources, LLC | Rotational Assignment | Rotational Assignment -NextEra Resources | Permanent |
| 22188 | Florida Power & Light Company | NextEra Energy Resources, LLC | Director Project Development EMT | Director Business Management | Permanent |
| 32710 | Florida Power & Light Company | NextEra Energy Resources, LLC | Sr Attorney | Sr Attorney | Permanent |
| 34708 | Florida Power & Light Company | NextEra Energy Resources, LLC | Director Business Development EMT | Exec Director Transmission Business Mgmt | Permanent |
| 79653 | Florida Power & Light Company | NextEra Energy Resources, LLC | N Chemistry Analyst Senior | Environmental Specialist I | Permanent |
| 79721 | Florida Power & Light Company | NextEra Energy Resources, LLC | Environmental Specialist II | Environmental Specialist II | Permanent |
| 80169 | Florida Power & Light Company | NextEra Energy Resources, LLC | Financial Analyst II | Financial Analyst II | Permanent |
| 10087857 | Florida Power & Light Company | NextEra Energy Resources, LLC | Sourcing Specialist II | Compliance Analyst | Permanent |
| 25251 | Florida Power & Light Company | NextEra Energy Resources, LLC | Director Property Accounting | Director Accounting | Permanent |
| 73281 | Florida Power & Light Company | NextEra Energy Resources, LLC | Engineer I - T/S | Project Manager - E&C | Permanent |
| 81675 | Florida Power & Light Company | NextEra Energy Resources, LLC | Security Operations Specialist II | Fleet Services Program Spec I - NEER | Permanent |
| 10081756 | Florida Power & Light Company | NextEra Energy Resources, LLC | Business Analyst III | PGD Sr. Business Analyst | Permanent |
| 10082069 | Florida Power & Light Company | NextEra Energy Resources, LLC | Manager Strategic Initiatives | Director of Strategic Projects & Quality | Permanent |
| 19625 | Florida Power & Light Company | NextEra Energy Resources, LLC | Sr Director Corporate Real Estate | VP, Origination & Prospecting | Permanent |
| 42389 | Florida Power & Light Company | NextEra Energy Resources, LLC | Accountant I | Accountant I | Permanent |
| 10083095 | Florida Power & Light Company | NextEra Energy Resources, LLC | Strategic Analytics Specialist I | Sr Financial Analyst | Permanent |
| 42022 | Florida Power & Light Company | NextEra Energy Resources, LLC | PGD Technical Services Manager | Agile Delivery Manager | Permanent |
| 79561 | Florida Power & Light Company | NextEra Energy Resources, LLC | Administrative Specialist I | Executive Administrative Assistant | Permanent |
| 79699 79064 | Florida Power & Light Company | NextEra Energy Resources, LLC | Manager Strategic Initiatives | Manager Strategic Initiatives | Permanent |
| 78964 81140 | Florida Power & Light Company | NextEra Energy Resources, LLC | Project Director Development | Project Director Development | Permanent |
| 81149 77734 | Florida Power & Light Company Florida Power & Light Company | NextEra Energy Resources, LLC | Sourcing Specialist II Director, Special Projects | PGD Central Maintenance Planner Director, Special Projects | Permanent Permanent |
| 79880 | | NextEra Energy Resources, LLC | Sr Internal Auditor | Sr Financial Controller - NextEra | Permanent |
| 19000 | Florida Power & Light Company | NextEra Energy Resources, LLC | OF INICINAL AUGILOI | OF FINANCIAL CONTROLLER - NEXTERA | remanent |

| <u>Employee</u> | Company Transferred from | Company Transferred to | Old Job Assignment | New Job Assignment | Transfer Permanent or Temporary and Duration |
|-------------------|---|---|---|---|--|
| 21333 | Florida Power & Light Company | NextEra Energy Resources, LLC | Senior Electronics Technician | Senior Electronics Technician | Permanent |
| 76541 | Florida Power & Light Company | NextEra Energy Resources, LLC | Sourcing Leader | PGD Central Maintenance Manager | Permanent |
| 10087540 | Florida Power & Light Company | NextEra Energy Resources, LLC | Sourcing Specialist II | Sourcing Specialist II | Permanent |
| 35743 | Florida Power & Light Company | NextEra Energy Resources, LLC | Manager Accounting Policy & Research | Director Accounting | Permanent |
| 43648 | Florida Power & Light Company | NextEra Energy Resources, LLC | Agile Delivery Manager | Agile Delivery Manager | Permanent |
| 44801 | Florida Power & Light Company | NextEra Energy Resources, LLC | Director Finance Operations | Director Development | Permanent |
| 68842 | Florida Power & Light Company | NextEra Energy Resources, LLC | Senior Electronics Technician | Senior Electronics Technician | Permanent |
| 80638 | Florida Power & Light Company | NextEra Energy Resources, LLC | Financial Analyst II | Business Management Analyst | Permanent |
| 24505 | Florida Power & Light Company | NextEra Energy Resources, LLC | Sr Director, Strategy | Executive Director Development | Permanent |
| 10087562 | Florida Power & Light Company | NextEra Energy Resources, LLC | Rotational Assignment - FPL | Rotational Assignment -NextEra Resources | Permanent |
| 10087852 | Florida Power & Light Company | NextEra Energy Resources, LLC | Rotational Assignment - FPL | Rotational Assignment -NextEra Resources | Permanent |
| 25401 | Florida Power & Light Company | NextEra Energy Resources, LLC | VP Revenue & Rate Strategy | VP Integrated Clean Energy Solutions | Permanent |
| 35094 | Florida Power & Light Company | NextEra Energy Resources, LLC | Rotational Assignment | Director of Finance | Permanent |
| 43051 | Florida Power & Light Company | NextEra Energy Resources, LLC | Manager FP&A | Manager Strategic Initiatives | Permanent |
| 74317 | Florida Power & Light Company | NextEra Energy Resources, LLC | Principal PGD Engineer | PGD Technical Services Manager | Permanent |
| 10082263 | Florida Power & Light Company | NextEra Energy Resources, LLC | Administrative Technician | Administrative Technician | Permanent |
| 10083841 | Florida Power & Light Company | NextEra Energy Resources, LLC | Sr Business Analyst - PD | Sr Business Management Analyst | Permanent |
| 33864 | Florida Power & Light Company | NextEra Energy Resources, LLC | Principal PGD Engineer | Principal PGD Engineer | Permanent |
| 79050 | Florida Power & Light Company | NextEra Energy Resources, LLC | Sourcing Specialist II | Sourcing Specialist I | Permanent |
| 22139 | Florida Power & Light Company | NextEra Energy Resources, LLC | Manager, Strategy | Manager, Strategy | Permanent |
| 76608 | Florida Power & Light Company | NextEra Energy Resources, LLC | Administrative Technician | Business Analyst I | Permanent |
| 77388 | Florida Power & Light Company | NextEra Energy Resources, LLC | Associate Engineer | Associate Project Manager Development | Permanent |
| 15670 | Florida Power & Light Company | NextEra Energy Resources, LLC | Sr. Tax Director - State Planning | Sr. Tax Director - State Planning | Permanent |
| 25726 | Florida Power & Light Company | NextEra Energy Resources, LLC | Managing Tax Counsel | Managing Tax Counsel | Permanent |
| 28011 | Florida Power & Light Company | NextEra Energy Resources, LLC | Tax Project Manager | Tax Project Manager | Permanent |
| 44340 | Florida Power & Light Company | NextEra Energy Resources, LLC | Tax Manager | Tax Manager | Permanent |
| 73848 | Florida Power & Light Company | NextEra Energy Resources, LLC | Sr Managing Tax Counsel | Sr Managing Tax Counsel | Permanent |
| 77859 10087541 | Florida Power & Light Company | NextEra Energy Resources, LLC | Sr Tax Director Tax Analyst - State Planning | Sr Tax Director Tax Analyst - State Planning | Permanent Permanent |
| 10087554 | Florida Power & Light Company | NextEra Energy Resources, LLC NextEra Energy Resources, LLC | Director - Tax Accounting & Forecasting | Director - Tax Accounting & Forecasting | Permanent |
| 10097334 | Florida Power & Light Company Florida Power & Light Company | NextEra Energy Resources, LLC | Tax Project Manager | Tax Project Manager | Permanent |
| 10090100 | Florida Power & Light Company | NextEra Energy Resources, LLC | Sr Tax Counsel | Sr Tax Counsel | Permanent |
| 23219 | Florida Power & Light Company | NextEra Project Mgmt | Senior IT Technology Specialist | Senior IT Project Manager | Permanent |
| 80909 | Florida Power & Light Company | NextEra Project Mgmt | N Engineer I | N Engineer I | Permanent |
| 33607 | Florida Power & Light Company | NextEra Project Mgmt | Senior Director Special Projects | Sr. Director - PGD Wind Fleet Team | Permanent |
| 10082306 | Florida Power & Light Company | NextEra Project Mgmt | Senior Compliance Analyst | Sr Regulatory Affairs Analyst NEER | Permanent |
| 28105 | Florida Power & Light Company | NextEra Project Mgmt | Quality Program Manager | Principal PGD Engineer | Permanent |
| 10087633 | Florida Power & Light Company | NextEra Project Mgmt | Associate Regulatory Analyst | Associate Project Manager Development | Permanent |
| 19191 | Florida Power & Light Company | NextEra Project Mgmt | Sr Executive Administrative Assistant | Office Administrator | Permanent |
| 76229 | Florida Power & Light Company | NextEra Project Mgmt | Sr Power Coordinator - T/S | Principal PGD Engineer | Permanent |
| 79441 | Florida Power & Light Company | NextEra Operating Srvs | PGD Engineer | PGD Engineer | Permanent |
| 10082945 | Florida Power & Light Company | NextEra Operating Srvs | Assoc Inventory Services Specialist | Wind Technician III | Permanent |
| 10083129 | Florida Power & Light Company | NextEra Operating Srvs | PGD Environmental Technician | Sr PGD Environmental Specialist | Permanent |
| 43732 | Florida Power & Light Company | NextEra Operating Srvs | Engineer I - T/S | Sr PGD Engineer | Permanent |
| 75900 | Florida Power & Light Company | NextEra Operating Srvs | Sr PGD Maintenance Specialist | Wind Site Manager | Permanent |
| 73019 | Florida Power & Light Company | NextEra Operating Srvs | Sr PGD Maintenance Specialist | Production Technician II | Permanent |
| 81537 | Florida Power & Light Company | NextEra Energy Marketing, LLC | Assoc Engineer - Dsbn | Associate Quantitative Analyst | Permanent |
| 77624 | Florida Power & Light Company | NextEra Energy Marketing, LLC | Engineer I | Sr Analyst Fundamental Analysis | Permanent |
| 79671 | Florida Power & Light Company | NextEra Energy Marketing, LLC | Settlement Specialist | Settlement Specialist | Permanent |
| 29862 | Florida Power & Light Company | NextEra Energy Seabrook, LLC | Elect Plant - N Itin | N Maintenance Section Supervisor | Permanent |
| 78521 | Florida Power & Light Company | NextEra Energy Seabrook, LLC | General Manager Line | N Maintenance Site Director | Permanent |
| 81570 | Florida Power & Light Company | NextEra Analytics Inc | Engineer II - Dsbn | Resource Modeling Analyst | Permanent |
| 42309 | Florida Power & Light Company | NextEra Analytics Inc | Principal IT Architect | New Product Engineering Manager | Permanent |

| <u>Employee</u> | Company Transferred from | Company Transferred to | Old Job Assignment | New Job Assignment | Transfer Permanent or Temporary and Duration |
|----------------------|---------------------------------------|---|---|--|--|
| 75705 | Florida Power & Light Company | NextEra Point Beach | N Rad Protection Analyst Senior | N Rad Protection Section Supervisor | Permanent |
| 14504 | Florida Power & Light Company | NextEra Transmission, LLC | Director | Director Operations - T/S | Permanent |
| 72916 | Florida Power & Light Company | NextEra Transmission, LLC | Director Operations - Dsbn | Sr. Director Operations -NEET | Permanent |
| 14425 | Florida Power & Light Company | NextEra Transmission, LLC | General Manager Reliability | Director Operations - NEET | Permanent |
| 75945 | Florida Power & Light Company | NextEra Transmission, LLC | Engineer I - T/S | Rotational Assignment - FPL | Permanent |
| 17546 | Florida Power & Light Company | NextEra Transmission, LLC | Operations Manager - T/S | Operations Manager - T/S | Permanent |
| 77677 | Florida Power & Light Company | NextEra Transmission, LLC | Engineer II (GCS) | Engineer I Control Center | Permanent |
| 73165 | Florida Power & Light Company | NextEra Energy Pipeline Srvcs | I&C Spec - Dgt | Sr Gas Operations Technician | Permanent |
| 77719 | Florida Power & Light Company | Florida City Gas | Associate Financial Analyst | Business Analyst II | Permanent |
| 34025 | Florida Power & Light Company | Florida City Gas | Sr. Director and GM, Florida City Gas | Sr. Director and GM, Florida City Gas | Permanent |
| 16988 | Florida Power & Light Company | Florida City Gas | Agile Delivery Manager | Agile Delivery Manager | Permanent |
| 35462 | Florida Power & Light Company | Florida City Gas | Rotational Assignment - FPL | Lead Communication Specialist | Permanent |
| 80078 | Florida Power & Light Company | Florida City Gas | Senior IT Programmer Analyst | Senior IT Programmer Analyst | Permanent |
| 10086881 | Florida Power & Light Company | Florida City Gas | Associate Scrum Master | Scrum Master | Permanent |
| 14268 | Florida Power & Light Company | Gulf Power Company | Manager of Restoration Processes | Operations Leader - Dsbn | Permanent |
| 15590 | Florida Power & Light Company | Gulf Power Company | Business Analyst II | Sr Business Analyst | Permanent |
| 73962 | Florida Power & Light Company | Gulf Power Company | Accountant I | Sr Accountant | Permanent |
| 79204 | Florida Power & Light Company | Gulf Power Company | Engineer II - T/S | Engineer I - T/S | Permanent |
| 13612 | Florida Power & Light Company | Gulf Power Company | Environmental Services Director | Environmental Services Director | Permanent |
| 73470 | Florida Power & Light Company | Gulf Power Company | Sr Engineer - T/S | Sr Engineer - T/S | Permanent |
| 10082403 | Florida Power & Light Company | Gulf Power Company | Assoc Engineer - Dsbn | Engineer II - Dsbn | Permanent |
| 43745 | Florida Power & Light Company | Gulf Power Company | Sr Load Forecasting Analyst | Sr Regulatory Affairs Analyst | Permanent |
| 14298 | Florida Power & Light Company | Gulf Power Company | Assoc Tech Specialist - Rotation | Assoc Technical Specialist - Dsbn | Permanent |
| 19025 | Florida Power & Light Company | Gulf Power Company | Systems Analyst III | Customer Experience Journey Architect | Permanent |
| 76341 | Florida Power & Light Company | Gulf Power Company | Sr Proj Controls & Scheduling Specialist | Sr Proj Controls & Scheduling Specialist | Permanent |
| 78121 | Florida Power & Light Company | Gulf Power Company | Director Corporate Accounting | Director Accounting | Permanent |
| 72955 | Florida Power & Light Company | Gulf Power Company | IT Technology Leader | IT Technology Leader | Permanent |
| 12871 | FPL Energy Services, Inc | Florida Power & Light Company | Administrative Technician | Administrative Technician | Permanent |
| 72722 | FPL Energy Services, Inc | Florida Power & Light Company | Account Specialist | Sales Rep - Commercial & Industrial | Permanent |
| 10082321 | FPL Energy Services, Inc | Florida Power & Light Company | Inside Sales Rep III | Sales Rep - Commercial & Industrial | Permanent |
| 77639 | FPL Energy Services, Inc | Florida Power & Light Company | Mgr of Strategy and Market Intelligence | Sr Manager Business Operations | Permanent |
| 29530 | FPL Energy Services, Inc | Florida Power & Light Company | Account Specialist | Rotational Assignment - FPL (NE) | Permanent |
| 16113 | FPL Energy Services, Inc | Florida Power & Light Company | Field Technician | Meter Installer | Permanent |
| 78870 | FPL Energy Services, Inc | Florida Power & Light Company | Inside Sales Rep III | Meter Installer | Permanent |
| 10086738 | FPL Energy Services, Inc | Florida Power & Light Company | Rotational Assignment - FPL (NE) | Rotational Assignment - FPL (NE) | Permanent |
| 17395 | FPL Energy Services, Inc | Florida Power & Light Company | Channel Sales Rep | SurgeShield Coordinator | Permanent |
| 10088377 | FPL Energy Services, Inc | Florida Power & Light Company | Inside Sales Rep III | Rotational Assignment - FPL (NE) | Permanent |
| 16786 | FPL Energy Services, Inc | Florida Power & Light Company | Field Technician | Inventory Services Specialist | Permanent |
| 80733 | FPL Energy Services, Inc | Florida Power & Light Company | Field Technician | Helper | Permanent |
| 23761 | FPL Energy Services, Inc | Florida Power & Light Company | Business Analyst II | Programmer Analyst II | Permanent |
| 10084979 | Gulf Power Company | Florida Power & Light Company | Sr Engineer | Sr Engineer - T/S | Permanent |
| 10085067 10087852 | Gulf Power Company | Florida Power & Light Company | Associate Accountant Associate Accountant | Associate Accountant | Permanent Permanent |
| 10084956 | Gulf Power Company | Florida Power & Light Company | | Rotational Assignment - FPL Engineer II - T/S | |
| | Gulf Power Company | Florida Power & Light Company | Engineer II - Dsbn | 0 | Permanent |
| 15590 | Gulf Power Company | Florida Power & Light Company | Sr Business Analyst | Sr Business Analyst | Permanent |
| 10084435 10084015 | Gulf Power Company | Florida Power & Light Company Florida Power & Light Company | Sr Engineer Operations Leader - PD | Sr Engineer - T/S Area Manager - T/S | Permanent Permanent |
| 10084015 | Gulf Power Company Gulf Power Company | Florida Power & Light Company Florida Power & Light Company | Senior Product Manager | Sr Customer Advisor | Permanent Permanent |
| 44200 | , , | Florida Power & Light Company | HR Director-Gulf | Director Labor Relations and Safety | Permanent |
| 10085088 | Gulf Power Company Gulf Power Company | Florida Power & Light Company | Engineer II | Engineer I -Dsbn | Permanent |
| 10085088 | Gulf Power Company Gulf Power Company | Florida Power & Light Company Florida Power & Light Company | Engineer ii Manager - Load Forecasting | Manager - Load Forecasting | Permanent Permanent |
| 10086776 | Jupiter-Tequesta, LLC. | Florida Power & Light Company | Home Services Specialist | Associate PGD Technical Srvs Spec | Permanent |
| 79817 | Jupiter-Tequesta, LLC. | Florida Power & Light Company | Home Services Supervisor | Sr Permit Coordinator - Dsbn | Permanent |

| | | | | | <u>ranster</u> |
|-----------|-------------------------------|-------------------------------|--|--|-----------------|
| Employee | Company Transferred from | Company Transferred to | Old Job Assignment | New Job Assignment | Permanent or |
| Linployee | Company Transferred II Cit. | company Transferred to | old obs Addignitions | 110W COD / COORTINOTE | Temporary and |
| | | | | | <u>Duration</u> |
| 43139 | NextEra Analytics Inc | Florida Power & Light Company | Director Energy Resource Assessments | Sr Director Corporate Real Estate | Permanent |
| 73512 | NextEra Analytics Inc | Florida Power & Light Company | Sr Operations Engineer - Renewable | Lead Project Manager - Dsbn | Permanent |
| 81150 | NextEra Duane Arnold | Florida Power & Light Company | N Training Ops Instructor Sr | N Training Ops Instructor Sr | Permanent |
| 32002 | NextEra Duane Arnold | Florida Power & Light Company | N Training Site Manager | N Fleet Training Manager | Permanent |
| 81294 | NextEra Duane Arnold | Florida Power & Light Company | Plant Equipment Operator-RW | Assoc Nuclear Plant Oper (S) | Permanent |
| 27406 | NextEra Duane Arnold | Florida Power & Light Company | N Procedure Writer Senior | N Procedure Writer Senior | Permanent |
| 78614 | NextEra Duane Arnold | Florida Power & Light Company | N Construction Lead | N Construction Lead | Permanent |
| 80173 | NextEra Duane Arnold | Florida Power & Light Company | N Chemistry Section Supervisor | N Chemistry Analyst Senior | Permanent |
| 30655 | NextEra Duane Arnold | Florida Power & Light Company | Asst Operating Engineer RO | N Operations Unit Supervisor - Lic Class | Permanent |
| 27979 | NextEra Duane Arnold | Florida Power & Light Company | N Operations Unit Supervisor | N Operations Unit Supervisor - Lic Class | Permanent |
| 30012 | NextEra Duane Arnold | Florida Power & Light Company | N Operations Shift Manager | Manager, Governance & Oversight | Permanent |
| 80222 | NextEra Duane Arnold | Florida Power & Light Company | N Operations Unit Supervisor | N Operations Unit Supervisor - Lic Class | Permanent |
| 27303 | NextEra Duane Arnold | Florida Power & Light Company | Site VP, DAEC Nuclear Power Plant | VP, Nuclear Fleet Projects | Permanent |
| 73023 | NextEra Duane Arnold | Florida Power & Light Company | Asst Operating Engineer RO | N Operations Unit Supervisor - Lic Class | Permanent |
| 27565 | NextEra Duane Arnold | Florida Power & Light Company | N Engineer Senior | N Engineer Senior | Permanent |
| 33950 | NextEra Duane Arnold | Florida Power & Light Company | N Engineer Principal | Principal PGD Engineer | Permanent |
| 75781 | NextEra Duane Arnold | Florida Power & Light Company | N Planner Scheduler Senior | N Planner Scheduler Senior | Permanent |
| 30023 | NextEra Energy Marketing, LLC | Florida Power & Light Company | Supervisor Trading Risk Mgmt | Strategic Programs Lead | Permanent |
| 75642 | NextEra Energy Marketing, LLC | Florida Power & Light Company | Accountant II | Scheduler | Permanent |
| 78187 | NextEra Energy Marketing, LLC | Florida Power & Light Company | Regional Director Marketing/Origin | Director Project Development EMT | Permanent |
| 18056 | NextEra Energy Resources, LLC | Florida Power & Light Company | Quality Project Manager - Lead | Quality Project Manager - Lead | Permanent |
| 77416 | NextEra Energy Resources, LLC | Florida Power & Light Company | Communication Specialist | Communication Specialist - Rotation | Permanent |
| 10088301 | NextEra Energy Resources, LLC | Florida Power & Light Company | Associate Chemist Central Lab | Associate Chemist Central Lab | Permanent |
| 43174 | NextEra Energy Resources, LLC | Florida Power & Light Company | Executive Administrative Assistant | Executive Administrative Assistant | Permanent |
| 24159 | NextEra Energy Resources, LLC | Florida Power & Light Company | VP Solar, Energy Storage and Special Pro | VP PGD Fossil Operations and Pipelines | Permanent |
| 78238 | NextEra Energy Resources, LLC | Florida Power & Light Company | Tax Project Manager | Principal Investor Relations Analyst | Permanent |
| 78797 | NextEra Energy Resources, LLC | Florida Power & Light Company | Associate PGD Engineer | PGD Engineer | Permanent |
| 10087201 | NextEra Energy Resources, LLC | Florida Power & Light Company | Fall College Intern | Rotational Assignment - FPL | Permanent |
| 15698 | NextEra Energy Resources, LLC | Florida Power & Light Company | Exec Director Transmission Business Mgmt | VP Transmission and Substation | Permanent |
| 21927 | NextEra Energy Resources, LLC | Florida Power & Light Company | Environmental Specialist | Environmental Specialist I | Permanent |
| 74101 | NextEra Energy Resources, LLC | Florida Power & Light Company | Executive Administrative Assistant | Executive Administrative Assistant | Permanent |
| 77040 | NextEra Energy Resources, LLC | Florida Power & Light Company | Financial Analyst II | Communication Specialist | Permanent |
| 79744 | NextEra Energy Resources, LLC | Florida Power & Light Company | Al Program Lead | Data Science Solution Manager - Tax Tech | Permanent |
| 10081947 | NextEra Energy Resources, LLC | Florida Power & Light Company | Senior IT Business Systems Analyst | Senior IT Business Systems Analyst | Permanent |
| 10081961 | NextEra Energy Resources, LLC | Florida Power & Light Company | Rotational Assignment | Rotational Assignment - FPL | Permanent |
| 10083067 | NextEra Energy Resources, LLC | Florida Power & Light Company | Director Business Management | Director Revenue & Rate Strategy | Permanent |
| 11968 | NextEra Energy Resources, LLC | Florida Power & Light Company | Senior IT Technology Specialist | Senior IT Technology Specialist | Permanent |
| 14994 | NextEra Energy Resources, LLC | Florida Power & Light Company | Executive Administrative Assistant | Executive Administrative Assistant | Permanent |
| 35320 | NextEra Energy Resources, LLC | Florida Power & Light Company | Sr PGD Central Maintenance Specialist | Sr PGD Central Maintenance Specialist | Permanent |
| 77039 | NextEra Energy Resources, LLC | Florida Power & Light Company | Project Manager Development | Lead Project Manager Development | Permanent |
| 79780 | NextEra Energy Resources, LLC | Florida Power & Light Company | Principal Financial Analyst | Principal Regulatory Affairs Analyst (Ro | Permanent |
| 80169 | NextEra Energy Resources, LLC | Florida Power & Light Company | Accountant II | Financial Analyst II | Permanent |
| 74498 | NextEra Energy Resources, LLC | Florida Power & Light Company | Environmental Specialist II | Environmental Specialist II | Permanent |
| 75727 | NextEra Energy Resources, LLC | Florida Power & Light Company | Engineer I - T/S | Rotational Assignment - FPL | Permanent |
| 77290 | NextEra Energy Resources, LLC | Florida Power & Light Company | Financial Analyst II | Accountant I | Permanent |
| 10086614 | NextEra Energy Resources, LLC | Florida Power & Light Company | Project Manager Development | Sales Consultant | Permanent |
| 10087199 | NextEra Energy Resources, LLC | Florida Power & Light Company | Accounting Manager | Manager Corporate Accounting | Permanent |
| 10087920 | NextEra Energy Resources, LLC | Florida Power & Light Company | Principal IT Programmer Analyst | Principal IT Programmer Analyst | Permanent |
| 76512 | NextEra Energy Resources, LLC | Florida Power & Light Company | Agile Delivery Manager | Agile Delivery Manager | Permanent |
| 75664 | NextEra Energy Resources, LLC | Florida Power & Light Company | PGD Central Maintenance Specialist | PGD Central Maintenance Planner | Permanent |
| 76374 | NextEra Energy Resources, LLC | Florida Power & Light Company | Senior IT ERP Business Systems Analyst | Sr Financial Analyst | Permanent |
| 10087656 | NextEra Energy Resources, LLC | Florida Power & Light Company | Lead Project Manager | Manager Business Services - PD | Permanent |
| 10089223 | NextEra Energy Resources, LLC | Florida Power & Light Company | Manager of Palms | Manager of Palms | Permanent |
| | , | 5 , , | = | - | |

Transfer

| | | | | | <u>iranster</u> |
|-----------------|-------------------------------|-------------------------------|--|--|-----------------|
| Employee | Company Transferred from | Company Transferred to | Old Job Assignment | New Job Assignment | Permanent or |
| Lilipioyee | Company Transferred Ironi | Company Transferred to | Old Job Assignment | New Job Assignment | Temporary and |
| | | | | | Duration |
| 29264 | NextEra Energy Resources, LLC | Florida Power & Light Company | Senior Reliability Engineer | PGD Principal Technical Srvs Spec | Permanent |
| 44058 | NextEra Energy Resources, LLC | Florida Power & Light Company | IT Technology Leader | IT Technology Manager | Permanent |
| 79222 | NextEra Energy Resources, LLC | Florida Power & Light Company | Data Scientist | Data Scientist | Permanent |
| 10082672 | NextEra Energy Resources, LLC | Florida Power & Light Company | Business Manager | Senior Project Manager Development | Permanent |
| 77917 | NextEra Energy Resources, LLC | Florida Power & Light Company | Principal Financial Analyst | Principal IT Project Manager | Permanent |
| 73738 | NextEra Energy Resources, LLC | Florida Power & Light Company | Environmental Services Manager | Environmental Services Manager | Permanent |
| 76554 | NextEra Energy Resources, LLC | Florida Power & Light Company | Sr PGD Technical Services Specialist | PGD Principal Technical Srvs Spec | Permanent |
| 33000 | NextEra Energy Resources, LLC | Florida Power & Light Company | IT Technology Manager | Project Director Development | Permanent |
| 78371 | NextEra Energy Resources, LLC | Florida Power & Light Company | Senior Electronics Technician | Senior Electronics Technician | Permanent |
| 10083243 | NextEra Energy Resources, LLC | Florida Power & Light Company | Financial Analyst I | Sr Load Forecasting Analyst | Permanent |
| 26723 | NextEra Energy Resources, LLC | Florida Power & Light Company | Sr Project Manager - E&C | Sr Project Manager - E&C | Permanent |
| 33578 | NextEra Energy Resources, LLC | Florida Power & Light Company | Senior IT Business Systems Analyst | PGD Associate Central Maint Spec | Permanent |
| 42343 | | Florida Power & Light Company | Accounting Manager - NextEra | Sr. Manager Strategic Initiatives | Permanent |
| 72648 | NextEra Energy Resources, LLC | | | | Permanent |
| | NextEra Energy Resources, LLC | Florida Power & Light Company | Senior Reliability Engineer | Production Lead - Dsbn | |
| 75904 | NextEra Energy Resources, LLC | Florida Power & Light Company | Agile Leader | Agile Leader | Permanent |
| 76091 | NextEra Energy Resources, LLC | Florida Power & Light Company | Sr Financial Controller - NextEra | Sr Financial Analyst | Permanent |
| 76718 | NextEra Energy Resources, LLC | Florida Power & Light Company | Senior IT Programmer Analyst | Senior IT Programmer Analyst | Permanent |
| 77294 | NextEra Energy Resources, LLC | Florida Power & Light Company | Quality Program Manager | Manager Accounts Receivable | Permanent |
| 78455 | NextEra Energy Resources, LLC | Florida Power & Light Company | Business Analyst II | Financial Analyst I | Permanent |
| 10086711 | NextEra Energy Resources, LLC | Florida Power & Light Company | Director Accounting | Controller, Corp and Other | Permanent |
| 10087302 | NextEra Energy Resources, LLC | Florida Power & Light Company | Financial Analyst II | Financial Analyst II | Permanent |
| 78927 | NextEra Energy Resources, LLC | Florida Power & Light Company | Rotational Assignment -NextEra Resources | Scrum Master | Permanent |
| 10082414 | NextEra Energy Resources, LLC | Florida Power & Light Company | Rotational Assignment | Benefits Consultant I | Permanent |
| 10083705 | NextEra Energy Resources, LLC | Florida Power & Light Company | ROCC Engineering Operator | Power Coordinator I - T/S | Permanent |
| 18026 | NextEra Energy Resources, LLC | Florida Power & Light Company | IT Master Architect | IT Master Architect | Permanent |
| 24654 | NextEra Energy Resources, LLC | Florida Power & Light Company | Director FP&A | Director Finance Operations | Permanent |
| 10086766 | NextEra Energy Resources, LLC | Florida Power & Light Company | Recruiting & Placement Specialist I | Sr Benefits Consultant | Permanent |
| 10087560 | NextEra Energy Resources, LLC | Florida Power & Light Company | Rotational Assignment | Rotational Assignment - FPL | Permanent |
| 10089314 | NextEra Energy Resources, LLC | Florida Power & Light Company | Summer College Intern | Returning Fall College Intern | Permanent |
| 43216 | NextEra Energy Resources, LLC | Florida Power & Light Company | Accounting Manager - NextEra | Sr. Manager Accounting | Permanent |
| 10087347 | NextEra Energy Resources, LLC | Florida Power & Light Company | 9999999 | N Engineer Associate | Permanent |
| 77389 | NextEra Energy Resources, LLC | Florida Power & Light Company | Business Analyst II | PGD Associate Business Analyst | Permanent |
| 80538 | NextEra Energy Resources, LLC | Florida Power & Light Company | Business Analyst II | Business Analyst I | Permanent |
| 81614 | NextEra Energy Resources, LLC | Florida Power & Light Company | Sr. Director of Finance | Director Investor Relations | Permanent |
| 80009 | NextEra Energy Resources, LLC | Florida Power & Light Company | Financial Analyst Proj Valuation | Intermediate Internal Auditor | Permanent |
| 35217 | NextEra Energy Resources, LLC | Florida Power & Light Company | IT Technology Director | IT Technology Director | Permanent |
| 35688 | NextEra Energy Resources, LLC | Florida Power & Light Company | Director - Strategy & Innovation - Renew | Director, Enterprise Data Science & AI S | Permanent |
| 79577 | NextEra Energy Resources, LLC | Florida Power & Light Company | Project Manager - E&C | Construction Leader - T/S | Permanent |
| 10086486 | NextEra Energy Resources, LLC | Florida Power & Light Company | GIS Environmental Specialist | Development Tech Specialist - GIS | Permanent |
| 10089063 | NextEra Energy Resources, LLC | Florida Power & Light Company | Senior Scrum Master | Senior Scrum Master | Permanent |
| 76075 | NextEra Energy Resources, LLC | Florida Power & Light Company | Inventory Services Specialist | Technical Specialist II - T/S | Permanent |
| 10088242 | NextEra Energy Resources, LLC | Florida Power & Light Company | Director of Tax | Director of Tax | Permanent |
| 42290 | NextEra Energy Seabrook, LLC | Florida Power & Light Company | Senior Cybersecurity Analyst | IT Technology Leader | Permanent |
| 16154 | NextEra Energy, Inc. | Florida Power & Light Company | Senior Director IT Business Solutions | Senior Director IT Business Solutions | Permanent |
| 32914 | NextEra Operating Srvs | Florida Power & Light Company | Wind Site Manager | Sr PGD Central Maintenance Specialist | Permanent |
| 76612 | NextEra Operating Srvs | Florida Power & Light Company | PGD Engineer | PGD Engineer | Permanent |
| 74658 | NextEra Operating Srvs | Florida Power & Light Company | PGD Engineer | Sr PGD Engineer | Permanent |
| 73590 | NextEra Operating Srvs | Florida Power & Light Company | PGD Central Maintenance Manager | PGD Central Maintenance Leader | Permanent |
| 22186 | NextEra Operating Srvs | Florida Power & Light Company | Production Manager II | Lead Project Manager | Permanent |
| 10083268 | NextEra Operating Srvs | Florida Power & Light Company | Sr Production Technician | PGD Central Maintenance Planner | Permanent |
| 81650 | NextEra Operating Srvs | Florida Power & Light Company | PGD Principal Business Analyst | Sr Financial Systems Analyst | Permanent |
| 16651 | NextEra Operating Sivs | Florida Power & Light Company | Regional Wind Site Manager | Lead Project Manager | Permanent |
| 25615 | NextEra Operating Srvs | Florida Power & Light Company | CIS - Deployment | Strategic Programs Lead | Permanent |
| 20010 | Menticia Operating SIVS | i ionua rowei & Light Company | ою - Берюутені | onategic Frograms Leau | remanent |

Transfer

| <u>Employee</u> | Company Transferred from | Company Transferred to | Old Job Assignment | New Job Assignment | Transfer Permanent or Temporary and Duration |
|-----------------|---------------------------|-------------------------------|--|--|--|
| 10083289 | NextEra Operating Srvs | Florida Power & Light Company | Production Manager | PGD Plant Manager | Permanent |
| 28893 | NextEra Operating Srvs | Florida Power & Light Company | Sr PGD Engineer | Project Manager - Program Management | Permanent |
| 79563 | NextEra Point Beach | Florida Power & Light Company | N Training Operations Supervisor | N Training Operations Supervisor | Permanent |
| 12187 | NextEra Project Mgmt | Florida Power & Light Company | Sr Project Manager - E&C | Sr Project Manager - E&C | Permanent |
| 19199 | NextEra Project Mgmt | Florida Power & Light Company | Sr. Director - PGD Wind Fleet Team | Senior Director Special Projects | Permanent |
| 75982 | NextEra Project Mgmt | Florida Power & Light Company | Inventory Services Spec - NextEra | Inventory Services Specialist | Permanent |
| 79711 | NextEra Project Mgmt | Florida Power & Light Company | Sr Land Services Representative | Lead Project Manager Development | Permanent |
| 78975 | NextEra Transmission, LLC | Florida Power & Light Company | Ops Leader Nuclear Transmission - T/S | P&C Operations Lead - Rotation | Permanent |
| 11722 | NextEra Transmission, LLC | Florida Power & Light Company | Sr. Director Operations -NEET | Sr Director Construction | Permanent |
| 77226 | NextEra Transmission, LLC | Florida Power & Light Company | Sr Project Manager Development | Manager of Asset Management | Permanent |
| 15342 | NextEra Transmission, LLC | Florida Power & Light Company | Sr Business Management Analyst | Sr Financial Analyst | Permanent |
| 76590 | Trinity Operating, LLC. | Florida Power & Light Company | Rotational Assignment -NextEra Resources | Sr Learning and Development Consultant | Permanent |

Analysis of Diversification Activity Non-Tariffed Services and Products Provided by the Utility

Florida Power & Light Company

For the Year Ended December 31, 2020

Provide the following information regarding all non-tariffed services and products provided by the utility.

| Description of Product or Service (a) | Account No. | Regulated or Non-regulated (c) |
|---|-------------|--------------------------------------|
| Miscellaneous Non-Operating Income | 421.00 | Regulated |
| Miscellaneous Service Revenues | 451.00 | Regulated |
| Rent from Electric Utility Plant | 454.00 | Regulated |
| Rent from Electronic Utility Plant - Affiliates | 454.02 | Regulated |
| Rent from Future Use Property | 454.10 | Regulated |
| Rent from Leased Plant In Service Property | 454.20 | Regulated |
| Rent from Cable TV Attachments | 454.30 | Regulated |
| Rent from Pole Attachments | 454.40 | Regulated |
| Other Electric Revenues | 456.00 | Regulated |
| Reclamation and Salvage Revenue | 456.00 | Regulated |
| Bill Statement Advertising Revenues | 456.00 | Regulated |
| Revenue Enhancement Contract Fees | 456.00 | Regulated |
| JEA Reimbursement - 500 KV Line | 456.00 | Regulated |
| Other Electric Revenues - Solar Now | 456.06 | Regulated |
| Use Charge Recoveries - OUC & FMPA | 456.40 | Regulated |
| Corporate Services Charges | 922.00 | Regulated |
| | | |

Analysis of Diversification Activity Nonutility Property (Account 121)

Florida Power & Light Company For the Year Ended December 31, 2020

- 1. Give a brief description and state the location of nonutility property included in Account 121.
- 2. Designate with a double asterisk any property which is leased to another company. State name of lessee and whether lessee is an associated company.
- 3. Furnish particulars (details) concerning sales, purchases, or transfers of nonutility property during the year.
- 4. List separately all property previously devoted to public service and give date of transfer to Account 121, Nonutility Property.
- 5. Minor items (5% of the balance at the end of the year, for Account 121 or \$100,000, whichever is less) may be grouped by

| - 1 | 1) proviouely | devoted to | public service, | or (2) | \ other i | nranarti | / nonutility | / nro | nartv | |
|-----|---------------|--------------|------------------|--------|-----------|----------|--------------|-------|-------|---|
| ٠, | i / pieviousi | y devoted to | public sel vice, | 01 (2 | Other | property | rionatilit | PIO | perty | ٠ |

| Description and Location | | Balance at beginning of year | Purchases, Sales, Transfers, etc. | Balance at end of year |
|--|---------------|------------------------------|--------------------------------------|---------------------------|
| 1 PROPERTY PREVIOUSLY DEVOTED TO PUBLIC SERVICE: | | | | |
| 2 Dade County-Turkey Point Transmission Right-of-Way (Transferred 1972) | | 339,298 | | 339,29 |
| 3 Broward County-Andytown Switching Station (Transferred 1995) | | 658,345 | | 658,34 |
| 4 Manatee County-Bradenton U.S. 41 and Buckeye Rd.(Transferred 1986) | | 218,301 | | 218,30 |
| 5 Duval/Bradford Counties-Bradford-Duval#2 Right-of-Way (Transferred 1992) | | 408,648 | | 408,64 |
| 6 Volusia County-Bunnell-St. Johns Right-of-Way (Transferred 1992) | | 297,010 | | 297,01 |
| 7 St. Johns County-Bunnell-St. Johns Right-of-Way (Transferred 1992) | | 101,079 | | 101,07 |
| 8 Martin County-Tequesta Substation Site (Transferred 1992) | | 116,288 | | 116,28 |
| 9 Flagler County-Bunnell-Angela Right-of-Way (Transferred 1992) | | 198,581 | | 198,58 |
| 10 Indian River County-Sebastian Service Center (Transferred 1999) | | 109,082 | | 109,08 |
| 11 Brevard County-Eaugallie Section (Transferred 2001) | | 203,807 | | 203,80 |
| 12 Palm Beach County-Alexander Substation(Transferred 1996) | | 198,112 | | 198,11 |
| 13 Broward County-Harmony Substation Site (Transferred 2005) | | 0 | | |
| 14 Palm Beach County- Terminal Substation (Transferred 2005) | | 224,105 | | 224,10 |
| 15 Rinker Substation (Transferred 2013) | | 131,796 | | 131,79 |
| 16 Daytona Speedway Solar Patio - Infield (Transferred 2017) | | 893,640 | | 893,64 |
| 17 | | | | |
| 18 | | | | |
| 19 | TOTALS: | 4,098,092 | 0 | 4,098,09 |
| 20 | | | | |
| OTHER NON-UTILITY PROPERTY: | | | | |
| Dade County-Dade Davis Transm. Right-of-Way at SW 104 St.& 127 Ave. | | 125,815 | | 125,81 |
| Plagami Settlement (Transferred 2009) | | 3,589,333 | (270,893) | 3,318,44 |
| Tallahassee Office - General Improvements | | 4,615,910 | | 4,615,91 |
| 25 Washington DC - Leased Facility | | 176,718 | | 176,71 |
| Juno Office - General Improvements | | 0 | 355,353 | 355,35 |
| 27 | TOTALS: | 8,507,776 | 84,460 | 8,592,23 |
| 28 | | | | |
| 29 | | | | |
| MINOR ITEMS PREVIOUSLY DEVOTED TO PUBLIC SERVICE: | | | | |
| Classified from Future Use to Non-Utility 12/2008 | | 610,171 | (86) | 610,08 |
| 32 Sales of Land & Land Rights | | | | |
| Transfer from 101 to 121 | | 0 | | |
| Transfer from 121 to 105 | | 0 | | |
| Transfer from 105 to 121 | | 0 | | |
| 96 | TOTALS: | 610,171 | (86) | 610,08 |
| 37 | | | | |
| 38 MINOR ITEMS - OTHER NONUTILITY PROPERTY: | | 100,009 | | 100,00 |
| 39 40 | GRAND TOTAL: | 13,316,048 | 84,374 | 13,400,42 |
| 40 | GIVARD TOTAL. | 13,310,040 | 04,374 | 13,400, |

Number of Electric Department Employees

FLORIDA POWER & LIGHT COMPANY For the Year Ended December 31, 2020

| 1. | The data on number of employees should be reported for the payroll period ending nearest to October 31, or any payroll pe | riod |
|----|---|------|
| | ending 60 days before or after October 31. | |

- 2. If the respondent's payroll for the reporting period includes any special construction personnel, include such employees on line 3, and show the number of such special construction employees in a footnote.
- 3. The number of employees assignable to the electric department from joint functions of combination utilities may be determined by estimate, on the basis of employee equivalents. Show the estimated number of equivalent employees attributed to the electric department from joint functions.

| Payroll Period Ended (Date) | 12/31/202 |
|--|-----------|
| Total Regular Full-Time Employees | 8,53 |
| Total Part-Time and Temporary Employees | 11 |
| Total Employees | 8,64 |
| etails | |
| | |
| | |
| | |
| | |
| | |
| | |
| | |
| | |
| ote: The above numbers do not include temporary employees to remain consistent with the company's 10-K filing. | |
| | |
| | |
| | |
| | |
| | |
| | |
| | |
| | |
| | |
| | |
| | |
| | |
| | |
| | |
| | |
| | |
| | |
| | |
| | |
| | |
| | |
| | |
| | |
| | |
| | |

Particulars Concerning Certain Income Deductions and Interest Charges Accounts

Florida Power & Light Company For the Year Ended December 31, 2020

Report the information specified below, in the order given, for the respective income deduction and interest charges accounts. Provide a subheading for each account and a total for the account. Additional columns may be added if deemed appropriate with respect to any account.

- (a) Miscellaneous Amortization (Account 425) -- Describe the nature of items included in this account, the contra account charged, the total of amortization charges for the year, and the period of amortization.
- (b) Miscellaneous Income Deductions -- Report the nature, payee, and amount of other income deductions for the year as required by Accounts 426.1, Donations; 426.2, Life Insurance; 426.3, Penalties; 426.4, Expenditures for Certain Civic, Political and related Activities; and 426.5, Other Deductions, of the Uniform System of Accounts. Amounts of less than 5% of each account total for the year (or \$1,000, whichever is greater) may be grouped by classes within the above accounts.
- (c) Interest on Debt to Associated Companies (Account 430) -- For each associated company to which interest on debt was incurred during the year, indicate the amount and interest rate respectively for (a) advances on notes, (b) advances on open account, (c) notes payable, (d) accounts payable, and (e) other debt, and total interest. Explain the nature of other debt on which interest was incurred during the year.
- (d) Other Interest Expense (Account 431) -- Report particulars (details) including the amount and interest rate for other interest charges incurred during the year.

| Item | Amount | | | |
|---|------------|--|--|--|
| (a) Miscellaneous Amortization - Account 425: | - | | | |
| (b) Miscellaneous Income Deductions - Account 426: | | | | |
| Donations - Account 426.1 | | | | |
| NextEra Energy Foundation | 6,000,000 | | | |
| The Salvation Army | 737,816 | | | |
| Care to Share | 2,000,000 | | | |
| Miscellaneous | 2,699,080 | | | |
| Total Account 426.1 | 11,436,897 | | | |
| Life Insurance - Account 426.2 | - | | | |
| Penalties - Account 426.3 | | | | |
| Alabama Department of Revenue | 16,775 | | | |
| Miscellaneous | 475 | | | |
| Total Account 426.3 | 17,250 | | | |
| Expenditures for Certain Civic, Political and Related Activities - Account 426.4 | | | | |
| Lobbying Expenses | 6,646,024 | | | |
| Salary and Expenses of FPL Employees in Connection with Civic & Legislative Matters | 4,390,953 | | | |
| Executive and Employee Performance Incentives | 2,126,636 | | | |
| Professional Services | 3,931,664 | | | |
| Total Account 426.4 | 17,095,277 | | | |
| Other Deductions - Account 426.5 | | | | |
| Community Services | 3,618,616 | | | |
| Marketing and Communications | 20,546,874 | | | |
| Miscellaneous | 5,021,757 | | | |
| Total Account 426.5 | 29,187,246 | | | |

Particulars Concerning Certain Income Deductions and Interest Charges Accounts

Florida Power & Light Company For the Year Ended December 31, 2020

Report the information specified below, in the order given, for the respective income deduction and interest charges accounts. Provide a subheading for each account and a total for the account. Additional columns may be added if deemed appropriate with respect to any account.

- (a) Miscellaneous Amortization (Account 425) -- Describe the nature of items included in this account, the contra account charged, the total of amortization charges for the year, and the period of amortization.
- (b) Miscellaneous Income Deductions -- Report the nature, payee, and amount of other income deductions for the year as required by Accounts 426.1, Donations; 426.2, Life Insurance; 426.3, Penalties; 426.4, Expenditures for Certain Civic, Political and related Activities; and 426.5, Other Deductions, of the Uniform System of Accounts. Amounts of less than 5% of each account total for the year (or \$1,000, whichever is greater) may be grouped by classes within the above accounts.
- (c) Interest on Debt to Associated Companies (Account 430) -- For each associated company to which interest on debt was incurred during the year, indicate the amount and interest rate respectively for (a) advances on notes, (b) advances on open account, (c) notes payable, (d) accounts payable, and (e) other debt, and total interest. Explain the nature of other debt on which interest was incurred during the year.
- (d) Other Interest Expense (Account 431) -- Report particulars (details) including the amount and interest rate for other interest charges incurred during the year.

| Item | Amount | | | |
|---|-------------|--|--|--|
| (c) Interest on Debt to Associated Companies - Account 430: | - | | | |
| (d) Other Interest Expense - Account 431: | | | | |
| Commercial Paper (Various Rates) | 2,671,317 | | | |
| Credit Line Commitment Fees (Various Rates) | 5,807,277 | | | |
| Collateral Interest to Counterparties (Various Rates) | 19,194 | | | |
| Customer Deposits* | 9,728,078 | | | |
| FMPA and OUC - Interest owed to FPL (Various Rates) | (3,453,864) | | | |
| Lee Country Electric Cooperative (LCEC) (Various Rates) | 108,812 | | | |
| Refunds - Retail Customers (Various Rates) | 373,002 | | | |
| Refunds - Wholesale Customers (Various Rates) | 112,530 | | | |
| Tax Audits (Various Rates) | 630,746 | | | |
| Miscellaneous (Various Rates) | 38,709 | | | |
| Total Account 431 | 16,035,802 | | | |
| | | | | |
| | | | | |
| | | | | |
| | | | | |
| *Non-residential customers with cash deposits who have had 23 months or more of continuous service and have maintained a prompt payment record during the last 12 months are entitled to receive interest at the simple rate of 3% per annum. All other customers with cash deposits receive interest at the simple rate of 2% per annum. | | | | |

Budgeted and Actual In-Service Costs of Nuclear Power Plant

Florida Power & Light Company For the Year Ended December 31, 2020

Report the budgeted and actual costs as compared to the estimated in-service costs of the proposed power plant as provided in the petition for need determination or revised estimate as necessary. Per Rule 25-6.0423(8)(f)

Item

Plant Name: Turkey Point 6 & 7

| | Actual Costs as of 12/31/2020 ^(a) | | Remaining Budgeted Costs To Complete Plant | | | Total Estimated In-Service Cost | | | | Estimated Cost Provided in the Petition for Need determination | | | | |
|------------------------------------|--|-------------|--|----------------|----------------------|---------------------------------|------------|----------------|-----------|--|------------|----------------|----|----------------|
| | | | Low Range Hig | | High Range Low Range | | High Range | | Low Range | | High Range | | | |
| Site Selection | \$ | 6,118,105 | \$ | - | \$ | - | \$ | 6,118,105 | \$ | 6,118,105 | \$ | 8,000,000 | \$ | 8,000,000 |
| Pre-Construction (d) | \$ | 260,716,262 | \$ | 86,089,941 | \$ | 121,922,550 | \$ | 346,806,203 | \$ | 382,638,812 | \$ | 465,000,000 | \$ | 465,000,000 |
| Construction | \$ | - | \$ | 11,155,665,197 | \$ | 16,406,703,271 | \$ | 11,155,665,197 | \$ | 16,406,703,271 | \$ | 8,149,000,000 | \$ | 12,124,000,000 |
| AFUDC & Carrying Charges (b)(c)(d) | \$ | 51,918,716 | \$ | 3,401,722,183 | \$ | 5,027,371,551 | \$ | 3,453,640,899 | \$ | 5,079,290,267 | \$ | 3,461,000,000 | \$ | 5,160,000,000 |
| Total | \$ | 318,753,083 | \$ | 14,643,477,321 | \$ | 21,555,997,372 | \$ | 14,962,230,404 | \$: | 21,874,750,455 | \$ | 12,083,000,000 | \$ | 17,757,000,000 |

Notes

- a) Actual Sunk costs represent costs incurred on the project as of December 31, 2020. This amount does not include any termination or other cancellation costs that could be incurred in the event of project cancellation or deferral.
- b) Carrying Charges on over/under recoveries are not included as part of Sunk Costs.
- c) AFUDC is calculated on the non-incremental costs total company and includes carrying charges.
- d) Totals may not add due to rounding.

Gulf Power Company
For the Year Ended December 31, 2020

For each of the officials named in Part 1 of the Executive Summary, list the principal occupation or business affiliation if other than listed in Part 1 of the Executive Summary and all affiliations or connections with any other business or financial organizations, firms, or partnerships. For purposes of this part, the official will be considered to have an affiliation with any business or financial organization, firm or partnership in which he is an officer, director, trustee, partner, or a person exercising similar functions.

OFFICERS & DIRECTORS OF GULF POWER COMPANY

(Unless otherwise noted address for all is 700 Universe Blvd, Juno Beach, FL 33408)

Robo, James L. - Director and Chairman of the Board

700 Universe, LLC - President and Chief Executive Officer

ClearSky Power & Technology Fund I LLC – Member. Board of Members

ClearSky Power & Technology Fund II LLC - Member, Board of Members

Contra Costa Capital, LLC - Vice President

EFH Merger Co., LLC - Chief Executive Officer

Florida Power & Light Company - Director and Chairman of the Board

FPL Investments, LLC - President

Mendocino Capital, LLC - Vice President

NEE Acquisition Sub I, LLC - Chief Executive Officer

NEE Acquisition Sub II, Inc. - Director; Chairman of the Board and Chief Executive Officer

NextEra Energy Capital Holdings, Inc. - Director; Chairman of the Board, President and Chief Executive Officer

NextEra Energy Equipment Leasing, LLC - Vice President

NextEra Energy Foundation, Inc. - Director; Chairman of the Board

NextEra Energy, Inc. - Director; Chairman of the Board; President and Chief Executive Officer; Executive

Committee Chairman

NextEra Energy Partners GP, Inc. - Director; Chairman of the Board and Chief Executive Officer

NextEra Energy Partners, LP - Chairman of the Board and Chief Executive Officer

Surry Capital LLC - Member, Board of Members

JB Hunt Transportation, Inc.- Director (P.O. Box 130, Lowell, AR 72745)

Santos, Marlene M. - Director and President

Florida Power & Light Company - Vice President

Gulf Power Economic Development Fund, Inc. - Director; Chairperson

Gulf Power Foundation, Inc. - Trustee; Chairperson

Pivotal Utility Holdings, Inc. - Vice President, Customer Service

Cutler, Paul I. - Treasurer

237 State Route 96 Site 1, LLC - Vice President

237 State Route 96 Site 2, LLC - Vice President

45 North Solar, LLC - Vice President

700 Universe II, LLC - Vice President & Treasurer

700 Universe, LLC - Treasurer

Adelanto Solar Funding, LLC - Vice President

Adelanto Solar Holdings, LLC - Vice President

Adelanto Solar II, LLC - Vice President

Adelanto Solar, LLC - Vice President

Alandco I, Inc. - Treasurer

Alandco Inc. - Treasurer

Alandco/Cascade, Inc. - Treasurer

Gulf Power Company For the Year Ended December 31, 2020

ALDH Realty Holdings, LLC - Treasurer

Altamont Power LLC - Vice President

Alton Leigh Investments, LLC - Treasurer

Amite Solar, LLC - Vice President

Antelope Gap Wind, LLC - Vice President

Apple Tree Knot, LLC - Vice President

Appleseed Solar, LLC - Vice President

Aquei Development WRF FM Drive LLC - Vice President

Aquei Operating Company LLC - Vice President

Aquei Technologies LLC - Vice President

Aquilo Holdings LP, ULC - Vice President

Aquilo LP. ULC - Director: Vice President

Arlington Energy Center I, LLC - Vice President

Arlington Energy Center II, LLC - Vice President

Arlington Energy Center III, LLC - Vice President

Arlington Solar, LLC - Vice President

Armadillo Flats Wind Project, LLC - Vice President

Ashtabula Wind I, LLC - Vice President

Ashtabula Wind II, LLC - Vice President

Ashtabula Wind III, LLC - Vice President

Ashtabula Wind IV, LLC - Vice President

Ashtabula Wind, LLC - Vice President and Assistant Treasurer

Avocet Solar, LLC - Vice President

BAC Investment Corp. - Vice President

Baldwin Wind Energy, LLC - Vice President

Baldwin Wind Holdings, LLC - Vice President

Baldwin Wind, LLC - Vice President

Barrett Repowering, LLC - Vice President

Battersea Solar LP, ULC - Vice President

Battery Testing and Modeling, LLC - Vice President

Bauer Community Solar LLC - Vice President

Baxley Solar, LLC - Vice President

Bay Area Transmission Holdings, LLC - Vice President

Bayhawk Wind Funding, LLC - Vice President

Bayhawk Wind Holdings, LLC - Vice President

Bayhawk Wind SellCo, LLC - Vice President

Bayhawk Wind, LLC - Vice President

Beargrass Wind Class A Holdings, LLC - Vice President

Beargrass Wind Holdings, LLC - Vice President

Beargrass Wind, LLC - Vice President

Beech Hill Solar, LLC - Vice President

Beechwood Split, LLC - Vice President

Bell Ridge Solar, LLC - Vice President

Bellefonte Solar, LLC - Vice President

Bellflower-Lenoir Solar, LLC - Vice President

Beltran Solar, LLC - Vice President

Belvoir Ranch Wind, LLC - Vice President

Big Blue Nebraska Wind, LLC - Vice President

Big Cypress Solar, LLC - Vice President

Bison Wind Holdings, LLC - Vice President and Treasurer

Bison Wind Investments, LLC - Vice President & Treasurer

Bison Wind Portfolio, LLC - Vice President & Treasurer

Bison Wind, LLC - Vice President and Treasurer

Black Hill Point Energy Center, LLC - Vice President

Black Water Tea, LLC - Vice President

Gulf Power Company For the Year Ended December 31, 2020

Blackburn Solar, LLC - Vice President

Blackwell Wind, LLC - Vice President

Blandford Sun, LLC - Vice President

Blue Granite Development, LLC - Vice President

Blue Indigo Solar, LLC - Vice President

Blue Iris Wind Holdings, LLC - Vice President

Blue Iris Wind, LLC - Vice President

Blue Ridge Solar, LLC - Vice President

Blue Summit I Wind, LLC - Vice President

Blue Summit II Wind, LLC - Vice President

Blue Summit III Wind, LLC - Vice President

Blue Summit Interconnection, LLC - Vice President

Blue Summit Storage, LLC - Vice President

Blue Summit Wind III Funding, LLC - Vice President

Blue Summit Wind, LLC - Vice President

Blue Wind Holdings, LLC - Vice President

Bluebell Solar Class A Holdings II, LLC - Vice President

Bluebell Solar Funding II, LLC - Vice President

Bluebell Solar Holdings II, LLC - Vice President & Treasurer

Bluebell Solar II, LLC - Vice President

Bluebell Solar, LLC - Vice President

Bluestar Solar, LLC - Vice President

Blythe Energy Storage 110, LLC - Vice President

Blythe Energy Storage II, LLC - Vice President

Blythe Energy Storage III, LLC - Vice President

Blythe Solar 110, LLC - Vice President

Blythe Solar Funding II, LLC - Vice President

Blythe Solar Funding, LLC - Vice President

Blythe Solar Holdings II, LLC - Vice President

Blythe Solar Holdings III-IV, LLC - Vice President

Blythe Solar Holdings, LLC - Vice President

Blythe Solar II, LLC - Vice President

Blythe Solar III, LLC - Vice President

Blythe Solar IV, LLC - Vice President

Boggy Branch Solar, LLC - Vice President

Bonita Wind, LLC - Vice President

Borderlands Wind Holdings, LLC - Vice President

Borderlands Wind, LLC - Vice President

Bornish Wind BC Holdings, ULC - Vice President

Bornish Wind Funding GP, LLC - Vice President

Bornish Wind GP, LLC - Vice President

Brady Interconnection, LLC - Vice President

Brady Wind II, LLC - Vice President

Brady Wind, LLC - Vice President

Breckinridge Wind Class A Holdings, LLC - Vice President

Breckinridge Wind Funding, LLC - Vice President

Breckinridge Wind Holdings, LLC - Vice President

Breckinridge Wind Project, LLC - Vice President

Brickyard Solar, LLC - Vice President

Bright Wind Class A Holdings, LLC - Vice President

Bright Wind Funding, LLC - Vice President

Bright Wind Holdings, LLC - Vice President

Bright Wind Portfolio, LLC - Vice President

Bright Wind, LLC - Vice President

Bristol Solar One, LLC - Vice President

Gulf Power Company For the Year Ended December 31, 2020

Brokaw Solar, LLC - Vice President

Bronco Plains Wind, LLC - Vice President

Brookview Solar I, LLC - Vice President

BTAC Holdingz, LLC - Vice President

Buena Vista Energy Center II, LLC - Vice President

Buena Vista Energy Center, LLC - Vice President

Buffalo Jump Wind, LLC - Vice President

Buffalo Ridge Wind, LLC - Vice President

Buffalo Trail Solar LP. ULC - Vice President

Burton Hill Solar, LLC - Vice President

Butler Ridge Wind Energy Center, LLC - Vice President

CA BTM Energy Storage, LLC - Vice President

CA Energy Storage Holdings, LLC - Vice President

Cabo Solar Farm, LLC - Vice President

CalCity Solar I LLC - Vice President

Caldwell Solar 1, LLC - Vice President

Callahan Wind Divide, LLC - Vice President

Callahan Wind, LLC - Vice President

Cap Ridge Interconnection, LLC - Vice President

Cap Ridge Wind I, LLC - Vice President

Cap Ridge Wind II, LLC - Vice President

Cap Ridge Wind III, LLC - Vice President

Cap Ridge Wind IV, LLC - Vice President

Capon Solar, LLC - Vice President

Capricorn Bell Interconnection, LLC - Vice President

Capricorn Ridge Power Seller, LLC - Vice President

Capricorn Ridge Wind Holdings, LLC - Vice President

Cardinal Solar, LLC - Vice President

Carousel Wind Farm, LLC - Vice President

Carousel Wind Holdings, LLC - Vice President

Carousel Wind II, LLC - Vice President

Carpenter Creek Wind, LLC - Vice President

Casa Mesa Wind Investments, LLC - Vice President

Casa Mesa Wind, LLC - Vice President

Catamount Wind LLC - Vice President

Cattle Ridge Wind Farm, LLC - Vice President

Cattle Ridge Wind Holdings, LLC - Vice President

Cattle Run, LLC - Vice President

Cavalry Energy Center Holdings, LLC - Vice President

Cavalry Energy Center, LLC - Vice President

CCUA Solar LLC - Vice President

Cedar Bay Cogeneration, LLC - Treasurer

Cedar Bay Holdings, LLC - Treasurer

Cedar Bluff Wind, LLC - Vice President

Cedar II Power, LLC - Treasurer

Cedar River Transmission, LLC - Vice President

Cedar Springs Transmission LLC - Vice President

Cedar Springs Wind Holdings, LLC - Vice President

Cedar Springs Wind III, LLC - Vice President

Cedar Springs Wind IV, LLC - Vice President

Cedar Springs Wind, LLC - Vice President

Centennial Wind Funding, LLC - Vice President

Centennial Wind Holdings, LLC - Vice President

Centennial Wind, LLC - Vice President

Central States Wind Holdings, LLC - Vice President

Gulf Power Company For the Year Ended December 31, 2020

Central States Wind, LLC - Vice President

Cerro Gordo Wind, LLC - Vice President

Chariot Solar, LLC - Vice President

Charlie Creek Wind Farm LLC - Vice President

Chaves County Solar Holdings, LLC - Vice President

Chaves County Solar II Holdings, LLC - Vice President

Chaves County Solar II, LLC - Vice President

Chaves County Solar, LLC - Vice President

Cherry Ridge Solar, LLC - Vice President

Cherrywood Solar I, LLC - Vice President

Cherrywood Solar II, LLC - Vice President

Chesapeake Solar Project, LLC - Vice President

Cheyenne Wind Holdings, LLC - Vice President

Chevenne Wind, LLC - Vice President

Chickadee Energy Center, LLC - Vice President

Chicot Solar Holdings, LLC - Vice President

Chicot Solar, LLC - Vice President

Chinook Solar, LLC - Vice President

Chugwater Wind, LLC - Vice President

Cimarron Wind Energy, LLC - Vice President

Clarabelle I Solar LP, ULC - Vice President

Clarabelle II Solar LP, ULC - Vice President

Clarabelle III Solar LP, ULC - Vice President

Clearwater Energy Resources LLC - Vice President

Clearwater Wind Holdings, LLC - Vice President

Clover Creek Holdings, LLC - Vice President

Coldwater Creek Wind Energy, LLC - Vice President

Colwich Solar, LLC - Vice President

Common Unit Holdings, LLC - Treasurer

Constitution Solar, LLC - Vice President

Cool Springs Solar, LLC - Vice President

Coolidge Solar I, LLC - Vice President

Corby Energy Storage, LLC - Vice President

Cordukes Solar LP, ULC - Vice President

Core Solar SPV VII, LLC - Vice President

Core Solar SPV XIX. LLC - Vice President

Cortland Energy Center, LLC - Vice President

Costigan Wind LP, ULC - Vice President

Cottonwood Wind Project Holdings, LLC - Vice President

Cottonwood Wind Project, LLC - Vice President

County Line Solar, LLC - Vice President

CP II CAD Holdings LP GP, LLC - Vice President

CP II Funding GP, LLC - Vice President

CP II Funding GP, ULC - Vice President

CP II Holdings LP, ULC - Vice President

Crow Creek Solar, LLC - Vice President

Crowder Wind, LLC - Vice President

Crowned Ridge Interconnection, LLC - Vice President

Crowned Ridge Wind II, LLC - Vice President

Crowned Ridge Wind, LLC - Vice President

Crystal Lake Wind Energy I, LLC - Vice President

Crystal Lake Wind Energy II, LLC - Vice President

Crystal Lake Wind II, LLC - Vice President

Crystal Lake Wind, LLC - Vice President and Assistant Treasurer

Cypress Solar Energy, LLC - Vice President

Gulf Power Company For the Year Ended December 31, 2020

Dallas County Solar, LLC - Vice President

Data Center Investments, LLC - Vice President

Data Center Logistics, LLC - Vice President; Vice President & Treasurer

Davenport Solar, LLC - Vice President

Dawn Land Solar, LLC - Vice President

Day County Wind I, LLC - Vice President

Decatur Solar Energy Center, LLC - Vice President

Declaration Energy Center, LLC - Vice President

Desert Peak Energy Center, LLC - Vice President

Desert Peak Energy Storage I, LLC - Vice President

Desert Peak Energy Storage II, LLC - Vice President

Desert Peak Energy Storage III, LLC - Vice President

Desert Sunlight 250, LLC - Vice President

Desert Sunlight 300, LLC - Vice President

Desert Sunlight Holdings, LLC - Vice President

DG 1 Acquisition Co., LLC - Vice President

DG 1, LLC - Vice President

DG Amaze New Jersey, LLC - Vice President

DG Amaze, LLC - Vice President

DG AMP Solar, LLC - Vice President

DG Blooming Grove Solar, LLC - Vice President

DG Build Transfer Holdings, LLC - Vice President

DG California Solar, LLC - Vice President

DG Camden, LLC - Vice President

DG Central 1, LLC - Vice President

DG Central NJ Solar, LLC - Vice President

DG Cherry Hill, LLC - Vice President

DG Clean Energy Solutions, LLC - Vice President

DG Colorado Solar, LLC - Vice President

DG Connecticut Solar II, LLC - Vice President

DG Development & Acquisition, LLC - Vice President

DG Edison New Jersey, LLC - Vice President

DG Florham Park Solar, LLC - Vice President

DG Fuel Cell, LLC - Vice President

DG GSA Solar, LLC - Vice President

DG H2CA, LLC - Vice President

DG Harvest Solar, LLC - Vice President

DG Hydrogen, LLC - Vice President

DG Illinois Solar. LLC - Vice President

DG LF Portfolio 2020, LLC - Vice President

DG LF Solar, LLC - Vice President

DG Linden New Jersey, LLC - Vice President

DG Linear West I, LLC - Vice President

DG MAC 1, LLC - Vice President

DG Maine CS. LLC - Vice President

DG Massachusetts CS, LLC - Vice President

DG Meridian Solar, LLC - Vice President

DG Minnesota CS II, LLC - Vice President

DG Minnesota CSG 1, LLC - Vice President

DG Minnesota CSG, LLC - Vice President

DG Nebraska Energy Storage, LLC - Vice President

DG New Jersey CS, LLC - Vice President

DG New Jersey K Int Rooftop CS, LLC - Vice President

DG New Jersey MSP CS, LLC - Vice President

DG New Jersey Solar II, LLC - Vice President

Gulf Power Company For the Year Ended December 31, 2020

DG New Jersey Solar, LLC - Vice President DG New Jersey THP Rooftop CS, LLC - Vice President DG New Mexico CS. LLC - Vice President DG New York CS II. LLC - Vice President DG New York CS III, LLC - Vice President DG New York CS IV. LLC - Vice President DG New York CS V, LLC - Vice President DG New York CS, LLC - Vice President DG New York Energy Storage, LLC - Vice President DG New York Solar, LLC - Vice President DG NF Central 1, LLC - Vice President DG NF MAC 1. LLC - Vice President DG NF Northeast 1, LLC - Vice President DG NF West 1, LLC - Vice President DG Northeast 1. LLC - Vice President DG Northeast 2020 Holdings, LLC - Vice President DG Northeast Solar II, LLC - Vice President DG Northeast Solar III, LLC - Vice President DG Northeast Solar, LLC - Vice President DG Oregon CS I, LLC - Vice President DG PCNJ, LLC - Vice President DG Portfolio 2019 Holdings, LLC - Vice President DG Portfolio 2019, LLC - Vice President DG Portfolio Acquisition, LLC - Vice President DG Project Construction Co., LLC - Vice President DG Rhode Island Solar, LLC - Vice President DG Rodeo Solar, LLC - Vice President DG South Carolina Solar, LLC - Vice President DG Southwest Solar Portfolio 2019, LLC - Vice President DG Spartan Solar, LLC - Vice President DG SUNY Solar 1, LLC - Vice President DG VEMV, LLC - Vice President DG Vermont Solar, LLC - Vice President DG Virginia CS, LLC - Vice President DG Waipio, LLC - Vice President DG Walnut Creek, LLC - Vice President DG West 1. LLC - Vice President DG West Valley Holdings, LLC - Vice President DG Willowbrook, LLC - Vice President DG Woodbury Solar, LLC - Vice President Diamondback Solar, LLC - Vice President Distributed Energy Storage Associates, LLC - Vice President Dodge County Wind, LLC - Vice President Dodge Flat Solar, LLC - Vice President Dogwood Wind Funding II. LLC - Vice President Dogwood Wind Holdings, LLC - Vice President Dogwood Wind, LLC - Vice President Dogwood-Newberry Solar, LLC - Vice President Dooly Solar, LLC - Vice President Dothan Solar, LLC - Vice President Double Hook Realty, LLC - Treasurer

Dougherty County Solar LLC - Vice President Duane Arnold Solar, LLC - Vice President

Dunns Bridge Energy Storage, LLC - Vice President

Dunn Wind, LLC - Vice President

Gulf Power Company For the Year Ended December 31, 2020

Dunns Bridge Holdings II, LLC - Vice President

Dunns Bridge Holdings, LLC - Vice President

Dunns Bridge Solar Center, LLC - Vice President

Dunns Bridge Solar LLC - Vice President

E. Goenner Community Solar LLC - Vice President

Eagle Crest Energy Acquisitions, LLC - Vice President

Eagle Crest Energy Company - Vice President

East Durham Wind BC Holdings, ULC - Vice President

East Durham Wind Funding GP, LLC - Vice President

East Durham Wind GP, LLC - Vice President

East Light Energy Center, LLC - Vice President

East Point Energy Center, LLC - Vice President

Edmondson Ranch Wind Holdings, LLC - Vice President

EFH Merger Co., LLC - Treasurer

Eight Point Wind, LLC - Vice President

Florida Power & Light Company - Treasurer

elQ Mobility, Inc. - Vice President

Elk City II Wind Holdings, LLC - Vice President and Treasurer

Elk City Renewables II, LLC - Vice President

Elk City Wind Holdings, LLC - Vice President and Treasurer

Elk City Wind, LLC - Vice President

Ellwood Energy Center, LLC - Vice President

Elmira Energy Storage GP, LLC - Vice President

Elmira Energy Storage LP, ULC - Vice President

Elmsthorpe Wind LP, ULC - Vice President

Elora Solar, LLC - Vice President

EMB Investments, Inc. - Vice President & Treasurer; Director

Emmons-Logan Wind Class A Holdings, LLC - Vice President

Emmons-Logan Wind Funding, LLC - Vice President

Emmons-Logan Wind Holdings, LLC - Vice President Emmons-Logan Wind II, LLC - Vice President

Ellillolis-Logali Willd II, LLC - Vice Flesidelit

Emmons-Logan Wind Interconnection, LLC - Vice President

Emmons-Logan Wind Portfolio, LLC - Vice President

Emmons-Logan Wind, LLC - Vice President

Endeavor Wind I, LLC - Vice President

Endeavor Wind II, LLC - Vice President

Energy Storage Holdings, LLC - Vice President

Energy Storage Projects (Distributed), LLC - Vice President

Energy Storage Projects (Utility), LLC - Vice President

Energy Storage Systems Holdings, LLC - Vice President

Enfield Solar, LLC - Vice President

Ensign Wind, LLC - Vice President

ESI Energy, LLC - Treasurer

ESI Mojave LLC - Vice President

ESI Northeast Energy GP, LLC - Vice President

ESI Vansycle GP, Inc. - Vice President and Treasurer

ESI Vansycle LP, Inc. - Vice President and Treasurer

ESI West Texas Energy LP. LLC - Vice President: Treasurer

ESI West Texas Energy, Inc. - Vice President; Treasurer

EV Battery Storage, LLC - Vice President

Excelsior Energy Center, LLC - Vice President

Fairfield Solar II, LLC - Vice President

Fairfield Solar, LLC - Vice President

Farmington Solar, LLC - Vice President

Finchville Tpke LLC - Vice President

Gulf Power Company For the Year Ended December 31, 2020

Firewheel Holdings, LLC - Vice President Firewheel Transmission, LLC - Vice President Firewheel Wind Energy A1. LLC - Vice President Firewheel Wind Energy, LLC - Vice President First State Solar, LLC - Vice President Fish Springs Ranch Solar, LLC - Vice President Flat Fork Solar, LLC - Vice President Florence Solar, LLC - Vice President Florida Power & Light Company - Treasurer Florida Renewable Partners, LLC - Vice President Florida Southeast Connection, LLC - Treasurer FN Investments. LLC - Treasurer Fort White PV1, LLC - Vice President Fortuna GP, LLC - Vice President Fortuna GP. ULC - Vice President FPL Energy American Wind Holdings, LLC - Vice President & Treasurer FPL Energy American Wind, LLC - Vice President & Treasurer FPL Energy Burleigh County Wind, LLC - Vice President and Treasurer FPL Energy Cowboy Wind, LLC - Vice President and Treasurer FPL Energy Hancock County Wind, LLC - Vice President; Treasurer FPL Energy Horse Hollow Wind II, LLC - Vice President and Treasurer FPL Energy Illinois Wind, LLC - Vice President FPL Energy Montezuma Wind, LLC - Vice President FPL Energy Morwind, LLC - Vice President FPL Energy National Wind Holdings, LLC - Vice President and Treasurer FPL Energy National Wind Investments, LLC - Vice President FPL Energy National Wind Portfolio, LLC - Vice President FPL Energy National Wind, LLC - Vice President and Treasurer FPL Energy New Mexico Holdings, LLC - Vice President & Treasurer FPL Energy New Mexico Wind Financing, LLC - Vice President & Treasurer FPL Energy New Mexico Wind Holdings II, LLC - Vice President & Treasurer FPL Energy New Mexico Wind II, LLC - Vice President & Treasurer FPL Energy New Mexico Wind, LLC - Vice President FPL Energy New York, LLC - Vice President; Treasurer FPL Energy North Dakota Wind II, LLC - Vice President and Treasurer FPL Energy North Dakota Wind, LLC - Vice President and Treasurer FPL Energy Oklahoma Wind Finance, LLC - Vice President and Treasurer FPL Energy Oklahoma Wind, LLC - Vice President and Treasurer FPL Energy Post Wind GP, LLC - Vice President and Treasurer FPL Energy Post Wind LP, LLC - Vice President and Treasurer FPL Energy SEGS III-VII GP, LLC - Vice President FPL Energy SEGS III-VII LP, LLC - Vice President FPL Energy Services, Inc. - Treasurer FPL Energy Sooner Wind, LLC - Vice President and Treasurer FPL Energy South Dakota Wind, LLC - Vice President and Treasurer FPL Energy Stateline Holdings, L.L.C. - Vice President; Treasurer FPL Energy Stateline II Holdings, LLC - Vice President & Treasurer FPL Energy Stateline II. Inc. - Vice President: Treasurer FPL Energy Tyler Texas LP, LLC - Vice President and Treasurer FPL Energy Upton Wind I, LLC - Vice President FPL Energy Upton Wind II, LLC - Vice President FPL Energy Upton Wind III, LLC - Vice President

FPL Energy Upton Wind IV, LLC - Vice President FPL Energy Vansycle L.L.C. - Vice President

FPL Energy Wind Financing, LLC - Vice President & Treasurer

Gulf Power Company For the Year Ended December 31, 2020

FPL Energy Wind Funding Holdings, LLC - Vice President & Treasurer

FPL Energy Wind Funding, LLC - Vice President & Treasurer

FPL Enersys, Inc. - Treasurer

FPL Historical Museum, Inc. - Director; Vice President and Assistant Treasurer

FPL Investments, LLC - Treasurer and Controller

FPL Readi-Power. LLC - Treasurer

FPL Recovery Funding LLC - Manager; Treasurer

FPL Services, LLC - Treasurer

FPL Smart Services. LLC - Treasurer

FRP Columbia County Solar, LLC - Vice President

FRP Gadsden County Solar, LLC - Vice President

FRP Gilchrist County Solar, LLC - Vice President

FRP Tupelo Solar, LLC - Vice President

FSC Pipeline Holdings, LLC - Vice President & Treasurer

Fusion Solar, LLC - Vice President

Garden City Solar, LLC - Vice President

Garden Plain Solar, LLC - Vice President

Garnet Energy Center, LLC - Vice President

Gateway Energy Center Holdings, LLC - Vice President

Genesis Purchaser Holdings, LLC - Vice President

Genesis Purchaser, LLC - Vice President

Genesis Solar Funding Holdings, LLC - Vice President

Genesis Solar Funding, LLC - Vice President

Genesis Solar Holdings, LLC - Vice President

Genesis Solar, LLC - Vice President

Georgia Longleaf Solar 1, LLC - Vice President

Ghost Pine Energy Storage LP, ULC - Vice President

Gila Holdings, LLC - Vice President

Glass Hills Wind Project, LLC - Vice President

Glenn St Mary Solar, LLC - Vice President & Treasurer

Glennville Solar, LLC - Vice President

Glenridge Wind LP, ULC - Vice President

Golden Hills Energy Storage, LLC - Vice President

Golden Hills Interconnection, LLC - Vice President

Golden Hills North Wind, LLC - Vice President

Golden Hills Wind, LLC - Vice President

Golden Plains Class A Holdings, LLC - Vice President

Golden Plains Funding, LLC - Vice President

Golden Plains, LLC - Vice President

Golden Sage Solar, LLC - Vice President

Golden West Power Partners II, LLC - Vice President

Golden West Power Partners, LLC - Vice President

Golden West Wind Holdings, LLC - Vice President

Golden Winds Funding, LLC - Vice President

Golden Winds Holdings, LLC - Vice President

Golden Winds, LLC - Vice President

Goldenrod Solar, LLC - Vice President

Goleta Grove Energy Storage, LLC - Vice President

Gopher Energy Storage, LLC - Vice President

Goshen Wind BC Holdings, ULC - Vice President

Goshen Wind Funding GP, LLC - Vice President

Goshen Wind GP, LLC - Vice President

GR Woodford Properties, LLC - Treasurer

Graceville PV1, LLC - Vice President & Treasurer

Grant County Solar Holdings, LLC - Vice President

Gulf Power Company For the Year Ended December 31, 2020

Grant County Solar, LLC - Vice President

Grant Park Wind Farm LLC - Vice President

Grant Park Wind Holdings, LLC - Vice President

Gray County Wind Energy, LLC - Vice President

Gray County Wind, LLC - Vice President

Gray Sky Investments, LLC - Treasurer

Grayhawk Wind Class A Holdings, LLC - Vice President

Grayhawk Wind Holdings, LLC - Vice President

Gravhawk Wind, LLC - Vice President

Grazing Yak Solar, LLC - Vice President

Great Plains Wind Class A Holdings, LLC - Vice President

Great Plains Wind Funding, LLC - Vice President

Great Plains Wind Holdings, LLC - Vice President

Great Plains Wind Portfolio, LLC - Vice President

Great Plains Wind, LLC - Vice President

Great Prairie Wind, LLC - Vice President

Green Light Wind Holdings, LLC - Vice President

Green Mountain Storage, LLC - Vice President

Green Racer Wind Holdings, LLC - Vice President

Green Racer Wind, LLC - Vice President

Green Ridge Power LLC - Vice President

Green Ridge Services LLC - Vice President

Green River Solar, LLC - Vice President

Greenbrier Solar, LLC - Vice President

Greensboro Solar Center, LLC - Vice President

Greenwood Solar I, LLC - Vice President

GSA Solar, LLC - Vice President

Gulf Power Economic Development Fund, Inc. - Treasurer

Gulf Power Foundation, Inc. - Treasurer

Hale Wind Energy II, LLC - Vice President

Hale Wind Energy III, LLC - Vice President

Hale Wind Energy, LLC - Vice President

Hancock County Wind, LLC - Vice President

Hardy Creek Wind, ULC - Vice President

Harmony Florida Solar II, LLC - Vice President

Harmony Florida Solar, LLC - Vice President

Harquahala Flats Holdings, LLC - Vice President

Harquahala Flats Solar, LLC - Vice President

Hartland North Dakota Wind, LLC - Vice President

Hartmann Community Solar LLC - Vice President

Heartland Divide Wind II, LLC - Vice President

Heartland Divide Wind Project, LLC - Vice President

Heartland Wind Funding, LLC - Vice President and Assistant Treasurer

Heartland Wind Holding II, LLC - Vice President and Assistant Treasurer

Heartland Wind Holding, LLC - Vice President and Assistant Treasurer

Heartland Wind II, LLC - Vice President and Assistant Treasurer

Heartland Wind, LLC - Vice President and Assistant Treasurer

Heritage Wind LP, ULC - Vice President

High Banks Wind, LLC - Vice President

High Bluff Solar, LLC - Vice President

High Hills Wind LP, ULC - Vice President

High Lonesome Mesa Investments, LLC - Vice President

High Lonesome Mesa Wind Holdings, LLC - Vice President

High Lonesome Mesa Wind, LLC - Vice President

High Lonesome Mesa, LLC - Vice President

Gulf Power Company For the Year Ended December 31, 2020

High Majestic II Funding, LLC - Vice President

High Majestic II Holdings, LLC - Vice President

High Majestic II Wind Properties, LLC - Vice President

High Majestic Interconnection Services, LLC - Vice President

High Majestic Wind Energy Center, LLC - Vice President

High Majestic Wind I, LLC - Vice President

High Majestic Wind II, LLC - Vice President

High River Energy Center, LLC - Vice President

High Tree Solar, LLC - Vice President

High Winds, LLC - Vice President; Treasurer

Highgate Solar I, LLC - Vice President

Hinckley Solar, LLC - Vice President

HL Solar LLC - Vice President

Home Warranty of the Midwest, Inc. - Director; Vice President & Treasurer

Hope Energy Center, LLC - Vice President

Horse Hollow Generation Tie Holdings, LLC - Vice President

Horse Hollow Generation Tie, LLC - Assistant Treasurer

Horse Hollow Wind I, LLC - Vice President

Horse Hollow Wind II, LLC - Vice President

Horse Hollow Wind III, LLC - Vice President

Horse Hollow Wind IV, LLC - Vice President

Horse Hollow Wind, LLC - Vice President; Vice President & Treasurer

Horse Ridge Wind Class A Holdings, LLC - Vice President

Horse Ridge Wind Funding, LLC - Vice President

Horse Ridge Wind Holdings, LLC - Vice President

Horse Ridge Wind Portfolio, LLC - Vice President

Horse Ridge Wind, LLC - Vice President

Hubbard Wind, LLC - Vice President

Huron Wind, LLC - Vice President

HWFII, LLC - Vice President and Assistant Treasurer

Indian Mesa Wind, LLC - Vice President

Indian Springs Solar, LLC - Vice President

Indiantown Cogeneration Funding Corporation - Vice President & Treasurer

Indiantown Cogeneration, L.P. - Vice President and Treasurer; Alternate Representative, Management Committee

Indigo Plains Solar Funding, LLC - Vice President; Assistant Treasurer

Indigo Plains Solar Holdings, LLC - Vice President

Indigo Plains Solar, LLC - Vice President

Inventus Holdings, LLC - Vice President

Irish Creek Wind, LLC - Vice President

Iron City Solar, LLC - Vice President

Ivy Solar, LLC - Vice President

Jackson Solar Energy, LLC - Vice President

Jasper White Wind, LLC - Vice President

Java Solar, LLC - Vice President

Javelina Interconnection, LLC - Vice President

Javelina Wind Energy Holdings, LLC - Vice President

Javelina Wind Energy II, LLC - Vice President

Javelina Wind Energy, LLC - Vice President

Javelina Wind Funding, LLC - Vice President

Javelina Wind Holdings II, LLC - Vice President

Javelina Wind Holdings III, LLC - Vice President

Jefferson County Solar, LLC - Vice President

J-HAJ Entourage, LLC - Vice President

Jogee Road LLC - Vice President

Jordan Creek Wind Farm LLC - Vice President

Gulf Power Company For the Year Ended December 31, 2020

Joshua Tree Solar Farm, LLC - Vice President

Jupiter-Tequesta A/C, Plumbing & Electric, LLC - Treasurer

Keay Brook Energy Center, LLC - Vice President

Kennebec Solar, LLC - Vice President

Kepler Energy Storage, LLC - Vice President

Kerwood Wind BC Holdings, ULC - Vice President

Kerwood Wind Funding GP, LLC - Vice President

Kerwood Wind GP, LLC - Vice President

Keystone State Renewables. LLC - Vice President

Kinderwood Wind Funding, LLC - Vice President

Kinderwood Wind Holdings, LLC - Vice President

Kinderwood Wind, LLC - Vice President

King Mountain Solar, LLC - Vice President

King Mountain Upton Wind, LLC - Vice President

Kingman Wind Energy I, LLC - Vice President

Kingman Wind Energy II, LLC - Vice President

Kinnick Wind Class A Holdings, LLC - Vice President

Kinnick Wind Funding, LLC - Vice President

Kinnick Wind Holdings, LLC - Vice President

Kinnick Wind Portfolio Holdings, LLC - Vice President

Kinnick Wind Portfolio, LLC - Vice President

Kinnick Wind, LLC - Vice President

Kitscoty Wind LP, ULC - Vice President

Kola Energy Storage, LLC - Vice President

Kolach Creek Wind, LLC - Vice President

Kontiki Holdings, LLC - Vice President

KPB Financial Corp. - Treasurer

Kramer Junction Solar Funding, LLC - Treasurer; Assistant Treasurer

Krona Solar Holdings, LLC - Vice President

La Frontera Ventures, LLC - Vice President

Lakeco Holding, LLC - Vice President

Langdon Renewables, LLC - Vice President

Langdon Wind, LLC - Vice President and Assistant. Treasurer

Lapeer-Cortland Solar, LLC - Vice President

Lee North, LLC - Vice President

Legacy Holdings Ventures, LLC - Vice President

Legacy Renewables Holdings, LLC - Vice President

Legacy Renewables, LLC - Vice President

Legends Wind Funding, LLC - Vice President

Legends Wind Holdings, LLC - Vice President

Legends Wind, LLC - Vice President

Lightstream Solar, LLC - Vice President

Limon Wind II, LLC - Vice President

Limon Wind III Funding, LLC - Vice President

Limon Wind III Holdings, LLC - Vice President

Limon Wind III, LLC - Vice President

Limon Wind, LLC - Vice President

Lincoln Mill Solar, LLC - Vice President

Linear DG. LLC - Vice President

Little Blue Wind Project, LLC - Vice President

Live Oak Solar, LLC - Vice President

Living Skies Solar 10 LP, ULC - Vice President

LMR Solar, LLC - Vice President

Logan Branch Solar, LLC - Vice President

Logan Wind Energy LLC - Vice President

Gulf Power Company For the Year Ended December 31, 2020

Lone Pine Solar, LLC - Vice President Lone Star Transmission Capital, LLC - Vice President & Treasurer Lone Star Transmission Holdings, LLC - Vice President and Treasurer Lone Star Transmission. LLC - Vice President Lone Star Wind Holdings, LLC - Vice President and Treasurer Lone Star Wind, LLC - Vice President and Treasurer Long Branch Solar, LLC - Vice President Long Island Energy Generation, LLC - Vice President Long Island Energy Storage Holdings, LLC - Vice President Long Island Peaker Holdings, LLC - Vice President Long Island Solar Holdings, LLC - Vice President Longleaf Solar Funding, LLC - Vice President Longleaf Solar Holdings, LLC - Vice President Longleaf Solar, LLC - Vice President Lorenzo Wind, LLC - Vice President Loring Solar, LLC - Vice President Lotus Energy Center, LLC - Vice President Lovington Solar, LLC - Vice President Lower Road II LLC - Vice President Lower Road III LLC - Vice President LSDP 12 LLC - Vice President LSE Dorado LLC - Vice President LSE Draco LLC - Vice President Luz LP Acquisition, LLC - Vice President Magnolia State Solar, LLC - Vice President Mahogany Solar, LLC - Vice President Mammoth Plains Wind Project Holdings, LLC - Vice President Mammoth Plains Wind Project, LLC - Vice President Mantua Creek Solar, LLC - Vice President Marmaton Wind I, LLC - Vice President Marmaton Wind II, LLC - Vice President Mars Energy Storage 1 LLC - Vice President Mars Energy Storage 2 LLC - Vice President Mars Energy Storage 3 LLC - Vice President Mars Energy Storage 4 LLC - Vice President Marshall Solar, LLC - Vice President Maverick Wind Class A Holdings, LLC - Vice President Maverick Wind Funding, LLC - Vice President Maverick Wind Holdings, LLC - Vice President Maverick Wind, LLC - Vice President MBWGD Holdings, LLC - Vice President MBWGD Investments, LLC - Vice President McAdam Wind LP, ULC - Vice President McCoy Energy Storage, LLC - Vice President McCoy Solar Funding, LLC - Vice President McCoy Solar Holdings, LLC - Vice President McCoy Solar, LLC - Vice President McKay Wind Class A Holdings, LLC - Vice President McKay Wind Funding, LLC - Vice President McKay Wind Holdings, LLC - Vice President McKay Wind Portfolio, LLC - Vice President McKay Wind, LLC - Vice President

McMullen Road LLC - Vice President Meade Pipeline Co LLC - Vice President

Meade Pipeline Investment Holdings, LLC - Vice President

Gulf Power Company For the Year Ended December 31, 2020

Meade Pipeline Investment, LLC - Vice President

Meadowlark Wind Holdings, LLC - Vice President

Meadowlark Wind, LLC - Vice President

Meridian Wind Energy, LLC - Vice President

Mesaville Solar, LLC - Vice President

Meyersdale Wind II, LLC - Vice President

Michigan Wind Renewables, LLC - Vice President

Minco IV & V Interconnection, LLC - Vice President

Minco Redwood Holdings, LLC - Vice President

Minco Wind I, LLC - Vice President

Minco Wind II, LLC - Vice President

Minco Wind III, LLC - Vice President

Minco Wind Interconnection Services, LLC - Vice President

Minco Wind IV, LLC - Vice President

Minco Wind V. LLC - Vice President

Minco Wind, LLC - Vice President

Minudie Wind LP, ULC - Vice President

Minuteman Energy Storage, LLC - Vice President

Mistflower Solar, LLC - Vice President

Moca Solar Farm, LLC - Vice President

Mohave County Wind Farm Holdings, LLC - Vice President

Mohave County Wind Farm LLC - Vice President

Mohawk View Solar, LLC - Vice President

Monarch Wind Funding, LLC - Vice President

Monarch Wind Holdings, LLC - Vice President

Monarch Wind, LLC - Vice President

Montgomery Solar, LLC - Vice President

Montville Energy Center, LLC - Vice President

Moose Creek Wind, LLC - Vice President

Moose Wind, LLC - Vice President

Morning Star Blue, LLC - Vice President

Moss Creek Solar, LLC - Vice President

Mount Miller Holdco, LLC - Vice President

Mount Miller Holdings GP, LLC - Vice President

Mount Storm Acquisition Company, LLC - Vice President

Mountain Prairie Wind Holdings, LLC - Vice President

Mountain Prairie Wind, LLC - Vice President

Mountain Sunrise Funding, LLC - Vice President

Mountain Sunrise Portfolio, LLC - Vice President

Mountain Sunrise Solar, LLC - Vice President

Mountain View Solar Holdings, LLC - Vice President

Mountain View Solar, LLC - Vice President

MSAP 13 LLC - Vice President

MSAP 15 LLC - Vice President

Mt. Storm Wind Force Holdings, LLC - Vice President

Muhlenberg Solar, LLC - Vice President

Muskingum Solar, LLC - Vice President

NAPS Wind. LLC - Vice President

NEE Acquisition Sub I, LLC - Treasurer

NEE Acquisition Sub II, Inc. - Treasurer

NEP DC Holdings, LLC - Vice President

NEP Renewables Holdings II, LLC - Vice President

NEP Renewables Holdings, LLC - Vice President

NEP Renewables II, LLC - Vice President

NEP Renewables, LLC - Vice President

Gulf Power Company For the Year Ended December 31, 2020

NEP US SellCo II. LLC - Vice President NEP US SellCo, LLC - Vice President Neptune Energy Center, LLC - Vice President NET General Partners. LLC - Vice President NET Holdings Management, LLC - Vice President NET Midstream. LLC - Vice President NET Pipeline Holdings LLC - Vice President New England Energy Storage, LLC - Vice President New Liberty Energy, LLC - Vice President New Madrid Solar, LLC - Vice President New Mexico Wind, LLC - Vice President New Nightingale, LLC - Vice President New Salem Wind Project, LLC - Vice President NextCity Networks Holdings, LLC - Vice President & Treasurer NextCity Networks, LLC - Vice President & Treasurer NextEra Blythe Solar Energy Center, LLC - Vice President NextEra Canada Constructors, LLC - Vice President NextEra Canada Development GP, LLC - Vice President NextEra DG QOF Holdco, LLC - Vice President NextEra Energy Bluff Point, LLC - Vice President NextEra Energy Canada GP, LLC - Vice President & Treasurer NextEra Energy Canada Storage LP, ULC - Vice President NextEra Energy Canadian Holdings, ULC - Vice President & Treasurer NextEra Energy Canadian Operating Services, Inc. - Vice President NextEra Energy Capital Holdings, Inc. - Vice President and Treasurer; Director NextEra Energy DG Qualified Opportunity Zone Business, LLC - Vice President NextEra Energy Engineering & Construction II, LLC - Vice President NextEra Energy Engineering & Construction, LLC - Vice President NextEra Energy Equipment Leasing, LLC - Treasurer NextEra Energy Equity Partners GP, LLC - Treasurer NextEra Energy Foundation, Inc. - Vice President and Assistant Treasurer NextEra Energy Infrastructure, LLC - Treasurer NextEra Energy Maine, LLC - Vice President NextEra Energy Management Partners GP, LLC - Treasurer NextEra Energy Montezuma II Wind, LLC - Vice President NextEra Energy Mt. Storm, LLC - Vice President NextEra Energy NextBridge Holding, ULC - Vice President NextEra Energy Oklahoma Transmission Holdings, LLC - Vice President NextEra Energy Operating Partners GP, LLC - Treasurer NextEra Energy Partners Acquisitions, LLC - Vice President NextEra Energy Partners Constructors, LLC - Vice President NextEra Energy Partners GP, Inc. - Treasurer and Assistant Secretary NextEra Energy Partners Pipelines Holdings, LLC - Vice President NextEra Energy Partners Pipelines, LLC - Vice President NextEra Energy Partners Solar Acquisitions, LLC - Vice President NextEra Energy Partners Ventures, LLC - Vice President NextEra Energy Partners, LP - Treasurer and Assistant Secretary NextEra Energy Pipeline Holdings (Lowman), Inc. - Treasurer NextEra Energy Pipeline Holdings, LLC - Treasurer NextEra Energy Pipeline Services, LLC - Vice President & Treasurer NextEra Energy Qualified Opportunity Fund III, LLC - Vice President NextEra Energy Qualified Opportunity Fund, LLC - Vice President NextEra Energy Qualified Opportunity Zone Business I, LLC - Vice President

NextEra Energy Qualified Opportunity Zone Business III, LLC - Vice President NextEra Energy Qualified Opportunity Zone Business IV, LLC - Vice President

Gulf Power Company For the Year Ended December 31, 2020

NSF Angelica Site 4, LLC - Vice President Nutmeg Solar, LLC - Vice President NWE Holding, LLC - Vice President

NextEra Energy Renewables Holdings, LLC - Vice President NextEra Energy Resources Acquisitions, LLC - Vice President NextEra Energy Resources Development, LLC - Vice President NextEra Energy Resources Interconnection Holdings, LLC - Vice President NextEra Energy Resources Partners Holdings, LLC - Treasurer NextEra Energy Resources Partners, LLC - Treasurer NextEra Energy Resources, LLC - Treasurer NextEra Energy Solar Development, LLC - Vice President NextEra Energy Solar Holdings, LLC - Vice President NextEra Energy Transmission MidAtlantic Holdings, LLC - Vice President NextEra Energy Transmission, LLC - Vice President NextEra Energy US Partners Holdings, LLC - Treasurer NextEra Energy Victory Solar I, LLC - Vice President NextEra Energy, Inc. - Assistant Secretary; Treasurer NextEra Maine Fossil, LLC - Vice President NextEra QOF Holdco, LLC - Vice President NextEra Qualified Opportunity Fund DG, LLC - Vice President NextEra Qualified Opportunity Fund II, LLC - Vice President Ninnescah Wind Energy LLC - Vice President Niyol Wind, LLC - Vice President Nokota Wind Funding, LLC - Vice President Nokota Wind Holdings, LLC - Vice President Nokota Wind, LLC - Vice President North Brunswick Solar LLC - Vice President North Central Valley Energy Storage, LLC - Vice President North Coast Solar, LLC - Vice President North Fork Wind Farm, LLC - Vice President North Park Energy, LLC - Vice President North Plains Wind I, LLC - Vice President North Side Energy Center, LLC - Vice President North Sky River Energy Holdings, LLC - Vice President North Sky River Energy, LLC - Vice President Northern Colorado Holdings, LLC - Vice President Northern Colorado Interconnect, LLC - Vice President Northern Colorado Wind Energy Center II, LLC - Vice President Northern Colorado Wind Energy Center, LLC - Vice President Northern Colorado Wind Energy, LLC - Vice President Northern Cross Investments, Inc. - Vice President Northern Divide Interconnection, LLC - Vice President Northern Divide Wind, LLC - Vice President Northern Frontier Wind Funding, LLC - Vice President Northern Frontier Wind, LLC - Vice President Northern Light Solar, LLC - Vice President Northpoint \bar{I} Wind LP, ULC - Vice President Northpoint II Wind LP, ULC - Vice President Northwest Light, LLC - Vice President Northwest Wind Holdings, LLC - Vice President Novus Wind V. LLC - Vice President Novus Wind VI, LLC - Vice President NSF Angelica Site 1, LLC - Vice President NSF Angelica Site 2, LLC - Vice President NSF Angelica Site 3, LLC - Vice President

Gulf Power Company For the Year Ended December 31, 2020

Oklahoma Land Acquisition Company, LLC - Vice President

Oklahoma Wind Portfolio, LLC - Vice President

Oklahoma Wind, LLC - Vice President

Old Mill Holdings, LLC - Vice President

Old Mill Solar Partners, LLC - Vice President

Old Mill Solar, LLC - Vice President

Oleander Holdings, LLC - Vice President

Oleander Power Project GP, LLC - Vice President

Oleander Power Project LP. LLC - Vice President

Oliver Wind Energy Center II, LLC - Vice President

Oliver Wind I, LLC - Vice President

Oliver Wind III, LLC - Vice President

Orange County Distributed Energy Storage I, LLC - Vice President

Orange County Distributed Energy Storage II, LLC - Vice President

Orange Grove Title Holdings, LLC - Vice President

Orbit Bloom Energy, LLC - Vice President

Ord Mountain Solar, LLC - Vice President

Osborn Wind Energy, LLC - Vice President

Osborn Wind II, LLC - Vice President

Oslo Wind Acquisition, LLC - Vice President

Oslo Wind, LLC - Vice President

OYA 2643 Moore Road LLC - Vice President

OYA Blanchard Road 2 LLC - Vice President

OYA Blanchard Road LLC - Vice President

OYA Great Lakes Seaway LLC - Vice President

OYA NYS RTE 12 LLC - Vice President

Pacific Energy Solutions LLC - Vice President

Pacific Plains Wind Class A Holdings, LLC - Vice President

Pacific Plains Wind Funding, LLC - Vice President

Pacific Plains Wind Holdings, LLC - Vice President

Pacific Plains Wind Portfolio, LLC - Vice President

Pacific Plains Wind, LLC - Vice President

Pacific Power Investments, LLC - Vice President

Palm Power LLC - Vice President & Treasurer

Palmetto Vines Solar, LLC - Vice President

Palms Bridge Investments, LLC - Director; Vice President & Treasurer

Palms Insurance Company, Limited - Director; Treasurer

Palms Portfolio Holdings, LLC - Director; Vice President & Treasurer

Palms SC Insurance Company, LLC - Manager; Vice President & Treasurer

Palmwood Wind Class A Holdings, LLC - Vice President

Palmwood Wind Funding, LLC - Vice President

Palmwood Wind Holdings, LLC - Vice President

Palmwood Wind Portfolio, LLC - Vice President

Palmwood Wind, LLC - Vice President

Palo Duro Wind Energy II, LLC - Vice President

Palo Duro Wind Energy, LLC - Vice President

Palo Duro Wind Holdings SellCo, LLC - Vice President

Palo Duro Wind Interconnection Services, LLC - Vice President

Palo Duro Wind Portfolio. LLC - Vice President

Palo Duro Wind Project Holdings, LLC - Vice President

Palomino Wind Funding, LLC - Vice President

Palomino Wind Holdings, LLC - Vice President

Palomino Wind, LLC - Vice President

Pamplico-Florence Solar, LLC - Vice President

Pana Solar, LLC - Vice President

Gulf Power Company For the Year Ended December 31, 2020

Panama Wind, LLC - Vice President

Pandora Solar, LLC - Vice President

Paradise Solar Urban Renewal, L.L.C. - Vice President

Parcel 5A Property Owners Association, Inc. - Treasurer

Parrish 1 Solar, LLC - Vice President & Treasurer

Parrish 2 Solar, LLC - Vice President & Treasurer

Parry Energy Storage GP, LLC - Vice President

Parry Energy Storage LP, ULC - Vice President

Paxton Solar, LLC - Vice President

Peace Garden Wind Funding, LLC - Vice President and Treasurer

Peace Garden Wind Holdings, LLC - Vice President and Treasurer

Peace Garden Wind, LLC - Vice President

Pee Dee Solar Center, LLC - Vice President

Peetz Logan Interconnect, LLC - Vice President

Peetz Table Wind Energy, LLC - Vice President

Peetz Table Wind, LLC - Vice President

Pegasus Energy B, LLC - Vice President

Pegasus Shared Facilities, LLC - Vice President

Pegasus Wind A, LLC - Vice President

Pegasus Wind, LLC - Vice President

Pennsylvania Windfarms, LLC - Vice President

Penobscot Wind, LLC - Vice President

Penta Wind Holding, LLC - Vice President and Assistant Treasurer

Penta Wind, LLC - Vice President and Assistant Treasurer

Perry County Solar, LLC - Vice President

Pheasant Run Wind Holdings II, LLC - Vice President

Pheasant Run Wind Holdings, LLC - Vice President

Pheasant Run Wind, LLC - Vice President

Piedmont Solar, LLC - Vice President

Piedmont Waterhub, LLC - Vice President

Pima Energy Storage System, LLC - Vice President

Pinal Central Energy Center Holdings, LLC - Vice President

Pinal Central Energy Center, LLC - Vice President

Pine Brooke Class A Holdings, LLC - Vice President

Pine Brooke Funding, LLC - Vice President

Pine Brooke, LLC - Vice President

Pinehurst Solar, LLC - Vice President

Pinewood Solar, LLC - Vice President

Pioneer Creek Wind Project, LLC - Vice President

Pioneer Plains Wind Funding, LLC - Vice President

Pioneer Plains Wind Holdings, LLC - Vice President

Pioneer Plains Wind, LLC - Vice President

Pivotal Utility Holdings, Inc. - Treasurer

Plains and Eastern Clean Line Oklahoma LLC - Vice President

Platte Wind. LLC - Vice President

Pocatello Road LLC - Vice President

Pocomoke Solar, LLC - Vice President

Poinsett Solar, LLC - Vice President

Point Beach Solar, LLC - Vice President

Ponderosa Wind, LLC - Vice President

Port Royal Solar, LLC - Vice President

Porta del Sol Solar, LLC - Vice President

Poseidon SW Holdings, LLC - Vice President

Post Wind, LLC - Vice President

Potomac Solar, LLC - Vice President

Gulf Power Company For the Year Ended December 31, 2020

Power Wizard, LLC - Vice President

Prairie View Wind Holdings, LLC - Vice President

Pratt Wind, LLC - Vice President

Prawer Community Solar LLC - Vice President

Premier Power Solutions, LLC - Vice President

Pretty Prairie Wind, LLC - Vice President

Project Vista, Inc. - Vice President

Proxima Solar Holdings, LLC - Vice President

Proxima Solar, LLC - Vice President

Pubnico Point Wind Farm Inc. - Vice President

Quinebaug Solar, LLC - Vice President

Quitman Energy Storage, LLC - Vice President

Quitman II Solar, LLC - Vice President

Quitman Solar, LLC - Vice President

Randolph Center Solar, LLC - Vice President

Reclaim Wind Holdings, LLC - Vice President

Red Bluff Solar, LLC - Vice President

Red Brick Road, LLC - Vice President

Red Butte Transmission Line, LLC - Vice President

Red Butte Wind Holdings, LLC - Vice President

Red Butte Wind, LLC - Vice President

Red Deer Solar LP, ULC - Vice President

Red Hill Solar, LLC - Vice President

Red Mesa Wind Investments, LLC - Vice President

Red Mesa Wind, LLC - Vice President

Red Raider Wind Holdings, LLC - Vice President

Red Raider Wind, LLC - Vice President

Red River Solar, LLC - Vice President

Red River Wind Funding, LLC - Vice President

Red River Wind Holdings, LLC - Vice President

Red River Wind, LLC - Vice President

Red Sky Solar Class A Holdings, LLC - Vice President

Red Sky Solar Funding, LLC - Vice President

Red Sky Solar Holdings, LLC - Vice President

Red Sky Solar, LLC - Vice President

Redwood Meade Midstream MPC, LLC - Vice President

Redwood Meade Pipeline, LLC - Vice President

Redwood Midstream, LLC - Vice President

Redwood Trails Wind Holdings, LLC - Vice President

Redwood Trails Wind, LLC - Vice President

Renewable Choice Services, LLC - Vice President

Renewable Portfolio Holdings, LLC - Vice President

Residential Energy Holdings, LLC - Vice President

Resurgence Solar I, LLC - Vice President

Retail Consulting Holdco, LLC - Vice President

Retail Consulting Project Co. 1, LLC - Vice President

Retail Consulting Project Co. 2, LLC - Vice President

Retail Consulting Project Co. 3, LLC - Vice President

RGS Realty Holdings, LLC - Treasurer

RGS Realty, LLC - Treasurer

Rice Community Solar Two LLC - Vice President

Rising Star Solar Holdings, LLC - Vice President

Rising Star Solar, LLC - Vice President

River Bend Solar, LLC - Vice President

River Road Interests LLC - Vice President

Gulf Power Company For the Year Ended December 31, 2020

Riverline Energy Center, LLC - Vice President

Roadrunner Solar Portfolio Holdings, LLC - Vice President

Roadrunner Solar Portfolio, LLC - Vice President

Rock County Energy, LLC - Vice President

Rocksdrift Energy Center, LLC - Vice President

Rodeo Wind Class A Holdings, LLC - Vice President

Rodeo Wind Funding, LLC - Vice President

Rodeo Wind Holdings, LLC - Vice President

Rodeo Wind, LLC - Vice President

Rosales Solar Funding, LLC - Vice President

Rosales Solar Holdings, LLC - Vice President

Rosales Solar Partners, LLC - Vice President

Rose Wind Class A Holdings, LLC - Vice President

Rose Wind Funding, LLC - Vice President

Rose Wind Holdings, LLC - Vice President

Rose Wind, LLC - Vice President

Rosmar Class A Funding, LLC - Vice President

Rosmar Class A Holdings, LLC - Vice President

Rosmar Class B Funding, LLC - Vice President

Rosmar Class B Holdings, LLC - Vice President

Rosmar Holdings, LLC - Vice President

Rosmar Portfolio, LLC - Vice President

Roswell Solar Holdings, LLC - Vice President

Roswell Solar, LLC - Vice President

Roundhouse Renewable Energy, LLC - Vice President

Roundhouse Renewables Holdings, LLC - Vice President

Route 66 Solar Energy Center, LLC - Vice President

Route 66 Solar Holdings, LLC - Vice President

Rush Springs Energy Storage, LLC - Vice President

Rush Springs Wind Energy, LLC - Vice President

Rush Springs Wind Expansion, LLC - Vice President

S4 Funding Holdings, LLC - Vice President

S4 Funding, LLC - Vice President

Saint Solar II, LLC - Vice President

Saint Solar, LLC - Vice President

San Jacinto Solar 14.5, LLC - Vice President

San Jacinto Solar 5.5, LLC - Vice President

Sand Hill Energy Center, LLC - Vice President

Sandy Solar, LLC - Vice President

Sanford Airport Solar, LLC - Vice President

SCal Acquisition LLC - Vice President

Schueler Community Solar LLC - Vice President

Schwinghamer Community Solar LLC - Vice President

SCP 2 LLC - Vice President

SCP 23 LLC - Vice President

SCP 24 LLC - Vice President

SCP 26 LLC - Vice President

SCP 27 LLC - Vice President

SCP 28 LLC - Vice President

SCP 29 LLC - Vice President

SCP 3 LLC - Vice President

SCP 30 LLC - Vice President

SCP 31 LLC - Vice President

SCP 35 LLC - Vice President

SCP 4 LLC - Vice President

Gulf Power Company For the Year Ended December 31, 2020

SCP 5 LLC - Vice President

SCP 7 LLC - Vice President

Searcy Solar, LLC - Vice President

Sebree Solar, LLC - Vice President

SEC Amherst Solar One, LLC - Vice President

SEC ESSD Solar One. LLC - Vice President

SEC HSD Solar One, LLC - Vice President

SEC MC Solar One, LLC - Vice President

SEC PASD Solar One. LLC - Vice President

SEC SUSD Solar One, LLC - Vice President

Seiling Wind Holdings, LLC - Vice President

Seiling Wind II, LLC - Vice President

Seiling Wind Interconnection Services, LLC - Vice President

Seiling Wind Investments, LLC - Vice President

Seiling Wind Portfolio, LLC - Vice President

Seiling Wind, LLC - Vice President

Shafter Solar Holdings, LLC - Vice President

Shafter Solar SellCo, LLC - Vice President

Shafter Solar, LLC - Vice President

Shamrock Wind, LLC - Vice President

Shaw Creek Funding, LLC - Vice President

Shaw Creek Investments, LLC - Vice President

Shaw Creek Solar Holdings, LLC - Vice President

Shaw Creek Solar, LLC - Vice President

Sheldon Solar, LLC - Vice President

Shellman Solar, LLC - Vice President

Sholes Wind Class A Holdings, LLC - Vice President

Sholes Wind Funding, LLC - Vice President

Sholes Wind Holdings, LLC - Vice President

Sholes Wind Portfolio, LLC - Vice President

Sholes Wind, LLC - Vice President

Sidney Solar, LLC - Vice President

Siems Community Solar LLC - Vice President

Sierra Solar Funding, LLC - Vice President

Sierra Solar Holdings, LLC - Vice President

Sighten, Inc. - Vice President

Silver Maple Wind, LLC - Vice President

Silver State Solar Power South, LLC - Vice President

Silver State South Solar, LLC - Vice President

Silverline Energy Center, LLC - Vice President

SIP Management, LLC - Treasurer

SIP SellCo, LLC - Vice President

Sirius Solar, LLC - Vice President

Skeleton Creek Energy Center, LLC - Vice President

Skeleton Creek Wind, LLC - Vice President

Sky River LLC - Vice President

Sky River Wind, LLC - Vice President

Skylight Solar, LLC - Vice President

Smart Energy Capital, LLC - Vice President

Solar Holdings Portfolio 12, LLC - Vice President

Solar Holdings SellCo, LLC - Vice President

Solar Round Pond, LLC - Vice President

Solar Star Palo Alto I, LLC - Vice President

Soldier Creek Wind, LLC - Vice President

Sonoran Solar Energy, LLC - Vice President

Gulf Power Company For the Year Ended December 31, 2020

Sooner Wind, LLC - Vice President

South Lake Solar, LLC - Vice President

South Texas Gen-Tie, LLC - Vice President

South Texas Midstream Holdings, LLC - Vice President

South Texas Midstream, LLC - Vice President

South Texas Wind Holdings, LLC - Vice President

Southern Grove Solar, LLC - Vice President

Southland Solar, LLC - Vice President

Southwest Atlanta Energy Storage, LLC - Vice President

Southwest Solar Holdings, LLC - Vice President

Southwest Wind Class A Holdings, LLC - Vice President

Southwest Wind Funding, LLC - Vice President

Southwest Wind, LLC - Vice President

Spade Run, LLC - Vice President

Spencer Solar Farm, LLC - Vice President

Sponsor Holdings, LLC - Vice President

Square Lake Holdings, Inc. - Vice President

SSSS Holdings, LLC - Vice President

St. Landry Solar, LLC - Vice President

STAG Mendota Community Solar LLC - Vice President

STAG St. Paul Community Solar LLC - Vice President

Stagecoach-Cassatt Solar, LLC - Vice President

Stallion Solar, LLC - Vice President

Stanton Clean Energy, LLC - Vice President

Stark Wind, LLC - Vice President

Stateline Solar, LLC - Vice President

Steel River Solar, LLC - Vice President

Steele Flats Wind Project, LLC - Vice President

Sterling Wind Class A Holdings, LLC - Vice President

Sterling Wind Funding, LLC - Vice President

Sterling Wind Holdings, LLC - Vice President

Sterling Wind, LLC - Vice President

Storey Bend Solar, LLC - Vice President

Storey Energy Center, LLC - Vice President

Story County Wind, LLC - Vice President

Story Wind, LLC - Vice President and Assistant Treasurer

Sturbridge Road Solar Farm, LLC - Vice President

Stuttgart Solar Holdings, LLC - Vice President

Stuttgart Solar, LLC - Vice President

Sugar Creek Solar, LLC - Vice President

Sullivan Street Investments, Inc. - Vice President

Sumter County Solar, LLC - Vice President

Sustainable Water Consultants, LLC - Vice President

Sustainable Water Holdings LLC - Vice President

Swaggart Energy Transmission, LLC - Vice President

Swamp Fox Solar I, LLC - Vice President

Sweetgrass Solar, LLC - Vice President

Swift Wind LP. ULC - Vice President

Sycamore Solar, LLC - Vice President

Sylvie Wind Energy, LLC - Vice President

Talladega Solar, LLC - Vice President

Taylor Creek Solar, LLC - Vice President

TES Cove Solar 23 LLC - Vice President

TES Sports Solar 23 LLC - Vice President

TET Holdings, LLC - Vice President

Gulf Power Company For the Year Ended December 31, 2020

Texas WaterHub, LLC - Vice President

Thaleia, LLC - Vice President & Treasurer

Thames Solar LP, ULC - Vice President

Three Waters Wind Farm Holdings, LLC - Vice President

Three Waters Wind Farm, LLC - Vice President

Thunder Wolf Energy Center, LLC - Vice President

Tilton Heights Energy Center, LLC - Vice President

Timberwolf Wind, LLC - Vice President

Titan Solar, LLC - Vice President

Topaz Wind Class A Holdings, LLC - Vice President

Topaz Wind Funding, LLC - Vice President

Topaz Wind Holdings, LLC - Vice President

Topaz Wind, LLC - Vice President

Torrecillas Interconnection, LLC - Vice President

Torrecillas Wind Energy, LLC - Vice President

Torrington Solar One, LLC - Vice President

Toyan Enterprises, LLC - Vice President & Treasurer

Trailblazer Wind Class A Holdings, LLC - Vice President

Trailblazer Wind Funding, LLC - Vice President

Trailblazer Wind Holdings, LLC - Vice President

Trailblazer Wind, LLC - Vice President

Trans Bay Cable LLC - Vice President

Trans Bay Funding II LLC - Vice President

Transmission Services Holdings LLC - Vice President

Trelina Solar Energy Center, LLC - Vice President

Trout Lake I Solar LP, ULC - Vice President

Trout Lake II Solar LP, ULC - Vice President

Trout Lake III Solar LP, ULC - Vice President

Tsuga Pine Wind Holdings, LLC - Vice President

Tsuga Pine Wind, LLC - Vice President

Tuscola Wind II, LLC - Vice President

Tuscola Wind III, LLC - Vice President

Two Creeks Solar Holdings, LLC - Vice President

Two Creeks Solar, LLC - Vice President

Umatilla Depot Solar, LLC - Vice President

UniEnergy Properties II, LLC - Vice President

United HomeVu Holdings, LLC - Treasurer

United HomeVu Illinois, LLC - Treasurer

United HomeVu Kansas, LLC - Treasurer

United HomeVu Maryland, LLC - Treasurer

United HomeVu Michigan, LLC - Treasurer

United HomeVu Mississippi, LLC - Treasurer

United HomeVu Ohio, LLC - Treasurer

United HomeVu Pennsylvania, LLC - Treasurer

United HomeVu Tennessee, LLC - Treasurer

United HomeVu Texas, LLC - Treasurer

USG Energy Gas Producer Holdings, LLC - Vice President

USG Properties Mississippian Lime I, LLC - Vice President

Usource, Inc. - Director; Vice President

Usource, L.L.C. - Vice President

Valencia Energy Storage, LLC - Vice President

Valley Farms Solar, LLC - Vice President

Van Epps Solar, LLC - Vice President

Vaquero Wind Class A Holdings, LLC - Vice President

Vaquero Wind Funding, LLC - Vice President

Gulf Power Company For the Year Ended December 31, 2020

Vaquero Wind Holdings, LLC - Vice President

Vaquero Wind, LLC - Vice President

Vasco Winds. LLC - Vice President

Victory Renewables, LLC - Vice President

Virginia WaterHub, LLC - Vice President

W Portsmouth St Solar I, LLC - Vice President

Wadley Solar, LLC - Vice President

Walleye Wind, LLC - Vice President

Wallingford Renewable Energy LLC - Vice President

Washington County Solar, LLC - Vice President

Washington Republic Wind, LLC - Vice President

Watertown Solar One, LLC - Vice President

Watkins Glen Solar Energy Center, LLC - Vice President

Watkins Glen Wind, LLC - Vice President

Waymart Wind II, LLC - Vice President

Weatherford Wind, LLC - Vice President

Wessington Springs Wind, LLC - Vice President

Wessington Wind Energy Center, LLC - Vice President

West Branch Wind Project, LLC - Vice President

West Deptford Distributed Solar, LLC - Vice President

West Fork Wind, LLC - Vice President

West Gardner Solar, LLC - Vice President

West Hills Wind, LLC - Vice President

West Memphis Solar, LLC - Vice President

Western Wind Holdings, LLC - Vice President

Westside Solar, LLC - Vice President

Wheatbelt Wind, LLC - Vice President

Wheatridge East Wind, LLC - Vice President

Wheatridge Interconnection, LLC - Vice President

Wheatridge Solar Energy Center, LLC - Vice President

Wheatridge Wind Energy, LLC - Vice President

Wheatridge Wind Holdings, LLC - Vice President

Wheatridge Wind II, LLC - Vice President

Whiptail Wind, LLC - Vice President

White Butte Wind Project, LLC - Vice President

White Mesa Holdings, LLC - Vice President

White Mesa Wind, LLC - Vice President

White Oak B Company, LLC - Vice President; Assistant Treasurer

White Oak Energy Backleverage Holding, LLC - Vice President; Assistant Treasurer

White Oak Energy Funding Holding, LLC - Vice President and Assistant Treasurer

White Oak Energy Funding, LLC - Vice President

White Oak Solar, LLC - Vice President

White Pine Solar, LLC - Vice President

White Rose Blanket, LLC - Vice President

Whitehurst Solar, LLC - Vice President

Whitney Point Solar, LLC - Vice President

Wild Plains Wind Project, LLC - Vice President

Wild Prairie Wind Holdings, LLC - Vice President

Wild Prairie Wind, LLC - Vice President

Wildcat Ranch Wind Project, LLC - Vice President

Wildflower Wind Class A Holdings, LLC - Vice President

Wildflower Wind Funding, LLC - Vice President

Wildflower Wind Holdings, LLC - Vice President

Wildflower Wind Portfolio, LLC - Vice President

Wildflower Wind, LLC - Vice President

Gulf Power Company For the Year Ended December 31, 2020

Wildwood Solar, LLC - Vice President

Willow Creek Wind Project, LLC - Vice President

Wilmot Energy Center, LLC - Vice President

Wilsonville Solar, LLC - Vice President

Wilton Wind Energy I, LLC - Vice President

Wilton Wind Energy II, LLC - Vice President

Wilton Wind II, LLC - Vice President

Wilton Wind IV, LLC - Vice President

Winchendon Energy Center, LLC - Vice President

WindCo LLC - Vice President

Windpower Partners 1993, LLC - Vice President

Winslow Solar, LLC - Vice President

Wisteria Solar, LLC - Vice President

Wolf Creek Wind Energy, LLC - Vice President

Wolf Ridge Wind Energy, LLC - Vice President

Wolf Ridge Wind, LLC - Vice President

Wooden Horse, LLC - Vice President

Woods Wind Class A Holdings, LLC - Vice President

Woods Wind Funding, LLC - Vice President

Woods Wind Holdings, LLC - Vice President

Woods Wind, LLC - Vice President

Woodward Mountain Wind, LLC - Vice President

Wyman Cape Holdings, LLC - Vice President

Yellow House Solar, LLC - Vice President

Yellow Pine Energy Center I, LLC - Vice President

Yellow Pine Energy Center II, LLC - Vice President

Yellow Pine Energy Center III, LLC - Vice President

Yellow Pine Solar, LLC - Vice President

York Energy Center, LLC - Vice President

Youland Solar Barrel, LLC - Vice President

Zapata Wind Energy, LLC - Vice President

Zephyrus Wind LP, ULC - Vice President

Zion Solar, LLC - Vice President

ZNE Energy Storage, LLC - Vice President

Florida Council on Economic Education - Director (501 S. Dakota Avenue, Suite 1, Tampa, FL 33606)

University of Florida Advisory Board, Florida MBA Programs - Board Member (P.O. Box 117152, Gainesville, FL 32611)

Arechabala, Miguel - Vice President, PGD

Cedar II Power, LLC - President

Cedar Bay Cogeneration, LLC - President

ESI Northeast Energy LP, LLC - President

Florida Power & Light Company – Executive Vice President, Power Generation Division

FPL Energy Mojave Operating Services, LLC - President

FPL Historical Museum. Inc. - Director: President

Gulf Power Economic Development Fund, Inc. - Director

Indiantown Cogeneration, L.P. - Representative, Management Committee; President

Indiantown Cogeneration Funding Corporation - Director: President

NextEra Energy, Inc. - Executive Vice President, Power Generation Division

NextEra Energy Canadian Operating Services, Inc. - Director; President

NextEra Energy Maine Operating Services, LLC - President

NextEra Energy New Mexico Operating Services, LLC - President

NextEra Energy Operating Services, LLC - President

NextEra Energy Pipeline Services, LLC - President

NextEra Energy Resources O&M Services, LLC - President

Gulf Power Company For the Year Ended December 31, 2020

Palm Power LLC - President Thaleia, LLC - President Toyan Enterprises, LLC - President

Spoor, Michael G.- Vice President, Power Delivery

Florida Power & Light Company – Vice President, Transmission and Substation Gulf Power Economic Development Fund, Inc.- Director NextEra Energy Capital Holdings, Inc. – Vice President

Seeley, W. Scott - Corporate Secretary

237 State Route 96 Site 1, LLC - Assistant Secretary

237 State Route 96 Site 2, LLC - Assistant Secretary

4263766 Canada Inc. - Secretary

45 North Solar, LLC - Assistant Secretary

700 Universal, S. de R.L. de C.V. - Secretary

700 Universe II, LLC - Member, Board of Managers; Vice President & Corporate Secretary

700 Universe, LLC - Secretary

Adelanto CA I, LLC - Vice President & Secretary

Adelanto CA II, LLC - Vice President & Secretary

Adelanto Solar Funding, LLC - Assistant Secretary

Adelanto Solar Holdings, LLC - Assistant Secretary

Adelanto Solar II, LLC - Assistant Secretary

Adelanto Solar, LLC - Assistant Secretary

Alandco I, Inc. - President; Director; Secretary

Alandco Inc. - President; Director; Secretary

Alandco/Cascade, Inc. - President and Secretary; Director;

ALDH Realty Holdings, LLC - Assistant Secretary

Altamont Power LLC - Assistant Secretary

Alton Leigh Investments, LLC - Assistant Secretary

Amite Solar, LLC - Assistant Secretary

Antelope Gap Wind, LLC - Assistant Secretary

Apple Tree Knot, LLC - Assistant Secretary

Appleseed Solar, LLC - Assistant Secretary

Aquei Development WRF FM Drive LLC - Assistant Secretary

Aquei Operating Company LLC - Assistant Secretary

Aquei Technologies LLC - Assistant Secretary

Aquilo Holdings LP, ULC - Secretary

Aquilo LP, ULC - Secretary

Aries Solar Holding, LLC - Assistant Secretary

Arlington Energy Center I, LLC - Assistant Secretary

Arlington Energy Center II, LLC - Assistant Secretary

Arlington Energy Center III, LLC - Assistant Secretary

Arlington Solar, LLC - Assistant Secretary

Armadillo Flats Wind Project, LLC - Assistant Secretary

Ashtabula Wind I, LLC - Assistant Secretary

Ashtabula Wind II. LLC - Assistant Secretary

Ashtabula Wind III, LLC - Assistant Secretary

Ashtabula Wind IV, LLC - Assistant Secretary

Ashtabula Wind, LLC - Assistant Secretary

Avocet Solar, LLC - Assistant Secretary

BAC Investment Corp. - Assistant Secretary

Baldwin Wind Energy, LLC - Assistant Secretary

Baldwin Wind Holdings, LLC - Assistant Secretary

Gulf Power Company For the Year Ended December 31, 2020

Baldwin Wind, LLC - Assistant Secretary

Barrett Repowering, LLC - Assistant Secretary

Battersea Solar LP, ULC - Secretary

Battery Testing and Modeling, LLC - Assistant Secretary

Bauer Community Solar LLC - Assistant Secretary

Baxley Solar, LLC - Assistant Secretary

Bayhawk Wind Funding, LLC - Assistant Secretary

Bayhawk Wind Holdings, LLC - Assistant Secretary

Bayhawk Wind Portfolio, LLC - Vice President & Secretary

Bayhawk Wind SellCo, LLC - Assistant Secretary

Bayhawk Wind, LLC - Assistant Secretary

Beargrass Wind Class A Holdings, LLC - Assistant Secretary

Beargrass Wind Holdings, LLC - Assistant Secretary

Beargrass Wind, LLC - Assistant Secretary

Beech Hill Solar, LLC - Assistant Secretary

Beechwood Split, LLC - Assistant Secretary

Bell Ridge Solar, LLC - Assistant Secretary

Bellefonte Solar, LLC - Assistant Secretary

Bellflower-Lenoir Solar, LLC - Assistant Secretary

Beltran Solar, LLC - Assistant Secretary

Belvoir Ranch Wind, LLC - Assistant Secretary

Big Blue Nebraska Wind, LLC - Assistant Secretary

Big Cypress Solar, LLC - Assistant Secretary

Bison Wind Holdings, LLC - Assistant Secretary

Bison Wind Investments, LLC - Assistant Secretary

Bison Wind Portfolio, LLC - Assistant Secretary

Bison Wind, LLC - Assistant Secretary

Black Hill Point Energy Center, LLC - Assistant Secretary

Black Water Tea, LLC - Assistant Secretary

Blackburn Solar, LLC - Assistant Secretary

Blackwell Wind, LLC - Assistant Secretary

Blandford Sun, LLC - Assistant Secretary

Blue Granite Development, LLC - Assistant Secretary

Blue Heron Land Associates, LLC - Assistant Secretary

Blue Indigo Solar, LLC - Assistant Secretary

Blue Iris Wind Holdings, LLC - Assistant Secretary

Blue Iris Wind Portfolio, LLC - Vice President & Secretary

Blue Iris Wind, LLC - Assistant Secretary

Blue Ridge Solar, LLC - Assistant Secretary

Blue Summit I Wind, LLC - Assistant Secretary

Blue Summit II Wind, LLC - Assistant Secretary

Blue Summit III Wind, LLC - Assistant Secretary

Blue Summit Interconnection, LLC - Assistant Secretary

Blue Summit Storage, LLC - Assistant Secretary

Blue Summit Wind III Funding, LLC - Assistant Secretary

Blue Summit Wind, LLC - Assistant Secretary

Blue Wind Holdings, LLC - Assistant Secretary

Bluebell Solar Class A Holdings II, LLC - Assistant Secretary

Bluebell Solar Funding II, LLC - Assistant Secretary

Bluebell Solar Holdings II, LLC - Assistant Secretary

Bluebell Solar II, LLC - Assistant Secretary

Bluebell Solar, LLC - Assistant Secretary

Bluestar Solar, LLC - Assistant Secretary

Blythe Energy Storage 110, LLC - Assistant Secretary

Blythe Energy Storage II, LLC - Assistant Secretary

Gulf Power Company For the Year Ended December 31, 2020

Blythe Energy Storage III, LLC - Assistant Secretary

Blythe Portfolio II, LLC - Vice President & Secretary Blythe Portfolio, LLC - Vice President & Secretary Blythe Solar 110, LLC - Assistant Secretary Blythe Solar Funding II, LLC - Assistant Secretary Blythe Solar Funding, LLC - Assistant Secretary Blythe Solar Holdings II, LLC - Assistant Secretary Blythe Solar Holdings III-IV, LLC - Assistant Secretary Blythe Solar Holdings, LLC - Assistant Secretary Blythe Solar II, LLC - Assistant Secretary Blythe Solar III, LLC - Assistant Secretary Blythe Solar IV, LLC - Assistant Secretary Boggy Branch Solar, LLC - Assistant Secretary Bonita Wind, LLC - Assistant Secretary Borderlands Wind Holdings, LLC - Assistant Secretary Borderlands Wind, LLC - Assistant Secretary Bornish Wind BC Holdings, ULC - Secretary Bornish Wind Funding GP, LLC - Assistant Secretary Bornish Wind GP, LLC - Assistant Secretary Boulevard Associates, LLC - Assistant Secretary Boulevard Gas Associates, LLC - Assistant Secretary Brady Interconnection, LLC - Assistant Secretary Brady Wind II, LLC - Assistant Secretary Brady Wind, LLC - Assistant Secretary Breckinridge Wind Class A Holdings, LLC - Assistant Secretary Breckinridge Wind Funding, LLC - Assistant Secretary Breckinridge Wind Holdings, LLC - Assistant Secretary Breckinridge Wind Project, LLC - Assistant Secretary Brickyard Solar, LLC - Assistant Secretary Bright Wind Class A Holdings, LLC - Assistant Secretary Bright Wind Funding, LLC - Assistant Secretary Bright Wind Holdings, LLC - Assistant Secretary Bright Wind Portfolio, LLC - Assistant Secretary Bright Wind, LLC - Assistant Secretary Bristol Solar One, LLC - Assistant Secretary Brokaw Solar, LLC - Assistant Secretary Bronco Plains Wind, LLC - Assistant Secretary Brookview Solar I, LLC - Assistant Secretary BSGA Gas Producing, LLC - Assistant Secretary BTAC Holdingz, LLC - Assistant Secretary Buena Vista Energy Center II, LLC - Assistant Secretary Buena Vista Energy Center, LLC - Assistant Secretary Buffalo Jump Wind, LLC - Assistant Secretary Buffalo Ridge Wind Energy, LLC - Assistant Secretary Buffalo Ridge Wind, LLC - Assistant Secretary Buffalo Trail Solar LP, ULC - Secretary Burton Hill Solar, LLC - Assistant Secretary Butler Ridge Wind Energy Center, LLC - Assistant Secretary CA BTM Energy Storage, LLC - Assistant Secretary CA Energy Storage Holdings, LLC - Assistant Secretary Cabo Solar Farm, LLC - Assistant Secretary Caddeaux Gathering, LLC - Secretary CalCity Solar I LLC - Assistant Secretary Caldwell Solar 1, LLC - Assistant Secretary Callahan Wind Divide, LLC - Assistant Secretary

Gulf Power Company For the Year Ended December 31, 2020

Callahan Wind, LLC - Assistant Secretary

Cap Ridge Interconnection, LLC - Assistant Secretary Cap Ridge Wind I. LLC - Assistant Secretary Cap Ridge Wind II, LLC - Assistant Secretary Cap Ridge Wind III, LLC - Assistant Secretary Cap Ridge Wind IV, LLC - Assistant Secretary Capricorn Bell Interconnection, LLC - Assistant Secretary Capricorn Ridge Power Seller, LLC - Assistant Secretary Capricorn Ridge Wind Holdings, LLC - Assistant Secretary Capricorn Ridge Wind II, LLC - Assistant Secretary Capricorn Ridge Wind, LLC - Assistant Secretary Cardinal Solar, LLC - Assistant Secretary Carousel Wind Farm, LLC - Assistant Secretary Carousel Wind Holdings, LLC - Assistant Secretary Carousel Wind II, LLC - Assistant Secretary Carpenter Creek Wind, LLC - Assistant Secretary Casa Mesa Wind Investments, LLC - Assistant Secretary Casa Mesa Wind, LLC - Assistant Secretary Catamount Wind LLC - Assistant Secretary Cattle Ridge Wind Farm, LLC - Assistant Secretary Cattle Ridge Wind Holdings, LLC - Assistant Secretary Cattle Run, LLC - Assistant Secretary Cavalry Energy Center Holdings, LLC - Assistant Secretary Cavalry Energy Center, LLC - Assistant Secretary CCUA Solar LLC - Assistant Secretary Cedar Bay Cogeneration, LLC - Secretary Cedar Bay Holdings, LLC - Secretary Cedar Bluff Wind, LLC - Assistant Secretary Cedar II Power, LLC - Secretary Cedar River Transmission, LLC - Assistant Secretary Cedar Springs Transmission LLC - Assistant Secretary Cedar Springs Wind Holdings, LLC - Assistant Secretary Cedar Springs Wind III, LLC - Assistant Secretary Cedar Springs Wind IV, LLC - Assistant Secretary Cedar Springs Wind, LLC - Assistant Secretary Centennial Wind Funding, LLC - Assistant Secretary Centennial Wind Holdings, LLC - Assistant Secretary Centennial Wind, LLC - Assistant Secretary Central States Wind Holdings, LLC - Assistant Secretary Central States Wind, LLC - Assistant Secretary Cerro Gordo Wind, LLC - Assistant Secretary Chariot Solar, LLC - Assistant Secretary Charlie Creek Wind Farm LLC - Assistant Secretary Chaves County Solar Holdings, LLC - Assistant Secretary Chaves County Solar II Holdings, LLC - Assistant Secretary Chaves County Solar II, LLC - Assistant Secretary Chaves County Solar, LLC - Assistant Secretary Cherry Ridge Solar, LLC - Assistant Secretary Cherrywood Solar I, LLC - Assistant Secretary Cherrywood Solar II, LLC - Assistant Secretary Chesapeake Solar Project, LLC - Assistant Secretary Cheyenne Wind Holdings, LLC - Assistant Secretary Cheyenne Wind, LLC - Assistant Secretary Chickadee Energy Center, LLC - Assistant Secretary Chicot Solar Holdings, LLC - Assistant Secretary

Gulf Power Company For the Year Ended December 31, 2020

Chicot Solar, LLC - Assistant Secretary Chinook Solar, LLC - Assistant Secretary Chugwater Wind, LLC - Assistant Secretary Cimarron Wind Energy Holdings II, LLC - Assistant Secretary Cimarron Wind Energy Holdings, LLC - Assistant Secretary Cimarron Wind Energy, LLC - Assistant Secretary Clarabelle I Solar LP, ULC - Secretary Clarabelle II Solar LP, ULC - Secretary Clarabelle III Solar LP, ULC - Secretary Clearwater Energy Resources LLC - Assistant Secretary Clearwater Wind Holdings, LLC - Assistant Secretary Clover Creek Holdings, LLC - Assistant Secretary Coldwater Creek Wind Energy, LLC - Assistant Secretary Colwich Solar, LLC - Assistant Secretary Common Unit Holdings, LLC - Assistant Secretary Constitution Solar, LLC - Assistant Secretary Contra Costa Capital, LLC - Assistant Secretary Cool Springs Solar, LLC - Assistant Secretary Coolidge Solar I, LLC - Assistant Secretary Corby Energy Storage, LLC - Assistant Secretary Cordukes Solar LP, ULC - Secretary Core Solar SPV VII, LLC - Assistant Secretary Core Solar SPV XIX, LLC - Assistant Secretary Cortland Energy Center, LLC - Assistant Secretary Costigan Wind LP, ULC - Secretary Cottonwood Wind Project Holdings, LLC - Assistant Secretary Cottonwood Wind Project, LLC - Assistant Secretary County Line Solar, LLC - Assistant Secretary CP II CAD Holdings LP GP, LLC - Assistant Secretary CP II Funding GP, LLC - Assistant Secretary CP II Holdings LP, ULC - Secretary Crow Creek Solar, LLC - Assistant Secretary Crowder Wind, LLC - Assistant Secretary Crowned Ridge Interconnection, LLC - Assistant Secretary Crowned Ridge Wind II, LLC - Assistant Secretary Crowned Ridge Wind, LLC - Assistant Secretary Crystal Lake Wind Energy I, LLC - Assistant Secretary Crystal Lake Wind Energy II, LLC - Assistant Secretary Crystal Lake Wind II, LLC - Assistant Secretary Crystal Lake Wind III, LLC - Assistant Secretary Crystal Lake Wind, LLC - Assistant Secretary Cypress Solar Energy, LLC - Assistant Secretary Dallas County Solar, LLC - Assistant Secretary Data Center Investments, LLC - Assistant Secretary Data Center Logistics, LLC - Vice President & Secretary Davenport Solar, LLC - Assistant Secretary Dawn Land Solar, LLC - Assistant Secretary Day County Wind I, LLC - Assistant Secretary Day County Wind II, LLC - Assistant Secretary Day County Wind, LLC - Assistant Secretary Decatur Solar Energy Center, LLC - Assistant Secretary Declaration Energy Center, LLC - Assistant Secretary

Delaware Mountain Wind Farm, LLC - Assistant Secretary Desert Peak Energy Center, LLC - Assistant Secretary Desert Peak Energy Storage I, LLC - Assistant Secretary

Gulf Power Company For the Year Ended December 31, 2020

Desert Peak Energy Storage II, LLC - Assistant Secretary Desert Peak Energy Storage III, LLC - Assistant Secretary Desert Sunlight 250. LLC - Assistant Secretary Desert Sunlight 300, LLC - Assistant Secretary Desert Sunlight Holdings, LLC - Assistant Secretary DG 1 Acquisition Co., LLC - Assistant Secretary DG 1, LLC - Assistant Secretary DG Amaze New Jersey, LLC - Assistant Secretary DG Amaze, LLC - Assistant Secretary DG AMP Solar, LLC - Assistant Secretary DG Blooming Grove Solar, LLC - Assistant Secretary DG Build Transfer Holdings, LLC - Assistant Secretary DG California Solar, LLC - Assistant Secretary DG Camden, LLC - Assistant Secretary DG Central 1, LLC - Assistant Secretary DG Central NJ Solar, LLC - Assistant Secretary DG Cherry Hill, LLC - Assistant Secretary DG Clean Energy Solutions, LLC - Assistant Secretary DG Colorado Solar, LLC - Assistant Secretary DG Connecticut Solar II, LLC - Assistant Secretary DG Development & Acquisition, LLC - Assistant Secretary DG Edison New Jersey, LLC - Assistant Secretary DG Florham Park Solar, LLC - Assistant Secretary DG Fuel Cell, LLC - Assistant Secretary DG GSA Solar, LLC - Assistant Secretary DG H2CA, LLC - Assistant Secretary DG Harvest Solar, LLC - Assistant Secretary DG Hydrogen, LLC - Assistant Secretary DG Illinois Solar, LLC - Assistant Secretary DG LF Portfolio 2020, LLC - Assistant Secretary DG LF Solar, LLC - Assistant Secretary DG Linden New Jersey, LLC - Assistant Secretary DG Linear West I, LLC - Assistant Secretary DG MAC 1, LLC - Assistant Secretary DG Maine CS, LLC - Assistant Secretary DG Massachusetts CS, LLC - Assistant Secretary DG Meridian Solar, LLC - Assistant Secretary DG Minnesota CS II, LLC - Assistant Secretary DG Minnesota CSG 1, LLC - Assistant Secretary DG Minnesota CSG, LLC - Assistant Secretary DG Nebraska Energy Storage, LLC - Assistant Secretary DG New Jersey CS, LLC - Assistant Secretary DG New Jersey K Int Rooftop CS, LLC - Assistant Secretary DG New Jersey MSP CS, LLC - Assistant Secretary DG New Jersey Solar II, LLC - Assistant Secretary DG New Jersey Solar, LLC - Assistant Secretary DG New Jersey THP Rooftop CS, LLC - Assistant Secretary DG New Mexico CS, LLC - Assistant Secretary DG New York CS II, LLC - Assistant Secretary DG New York CS III, LLC - Assistant Secretary DG New York CS IV, LLC - Assistant Secretary DG New York CS V, LLC - Assistant Secretary DG New York CS, LLC - Assistant Secretary

DG New York Energy Storage, LLC - Assistant Secretary

DG New York Solar, LLC - Assistant Secretary

Gulf Power Company For the Year Ended December 31, 2020

```
DG NF Central 1, LLC - Assistant Secretary
DG NF MAC 1, LLC - Assistant Secretary
DG NF Northeast 1. LLC - Assistant Secretary
DG NF West 1, LLC - Assistant Secretary
DG Northeast 1, LLC - Assistant Secretary
DG Northeast 2020 Holdings, LLC - Assistant Secretary
DG Northeast Solar II, LLC - Assistant Secretary
DG Northeast Solar III, LLC - Assistant Secretary
DG Northeast Solar, LLC - Assistant Secretary
DG Oregon CS I, LLC - Assistant Secretary
DG PCNJ, LLC - Assistant Secretary
DG Portfolio 2019 Holdings, LLC - Assistant Secretary
DG Portfolio 2019, LLC - Assistant Secretary
DG Portfolio Acquisition, LLC - Assistant Secretary
DG Project Construction Co., LLC - Assistant Secretary
DG Rhode Island Solar, LLC - Assistant Secretary
DG Rodeo Solar, LLC - Assistant Secretary
DG South Carolina Solar, LLC - Assistant Secretary
DG Southwest Solar Portfolio 2019, LLC - Assistant Secretary
DG Spartan Solar, LLC - Assistant Secretary
DG SUNY Solar 1, LLC - Assistant Secretary
DG VEMV, LLC - Assistant Secretary
DG Vermont Solar, LLC - Assistant Secretary
DG Virginia CS, LLC - Assistant Secretary
DG Waipio, LLC - Assistant Secretary
DG Walnut Creek, LLC - Assistant Secretary
DG West 1, LLC - Assistant Secretary
DG West Valley Holdings, LLC - Assistant Secretary
DG Willowbrook, LLC - Assistant Secretary
DG Woodbury Solar, LLC - Assistant Secretary
Diamondback Solar, LLC - Assistant Secretary
Distributed Energy Storage Associates, LLC - Assistant Secretary
Dodge County Wind, LLC - Assistant Secretary
Dodge Flat Solar, LLC - Assistant Secretary
Dogwood Wind Funding II, LLC - Assistant Secretary
Dogwood Wind Holdings, LLC - Assistant Secretary
Dogwood Wind, LLC - Assistant Secretary
Dogwood-Newberry Solar, LLC - Assistant Secretary
Dooly Solar, LLC - Assistant Secretary
Dothan Solar, LLC - Assistant Secretary
Double Hook Realty, LLC - Assistant Secretary
Dougherty County Solar LLC - Assistant Secretary
Duane Arnold Solar, LLC - Assistant Secretary
Dunn Wind, LLC - Assistant Secretary
Dunns Bridge Energy Storage, LLC - Assistant Secretary
Dunns Bridge Holdings II, LLC - Assistant Secretary
Dunns Bridge Holdings, LLC - Assistant Secretary
Dunns Bridge Solar Center, LLC - Assistant Secretary
Dunns Bridge Solar LLC - Assistant Secretary
E. Goenner Community Solar LLC - Assistant Secretary
Eagle Crest Energy Acquisitions, LLC - Assistant Secretary
Eagle Crest Energy Company - Assistant Secretary
EarthEra, LLC - Assistant Secretary
```

East Durham Wind BC Holdings, ULC - Secretary

East Durham Wind Funding GP, LLC - Assistant Secretary

Gulf Power Company For the Year Ended December 31, 2020

East Durham Wind GP, LLC - Assistant Secretary East Durham Wind GP, ULC - Assistant Secretary East Light Energy Center, LLC - Assistant Secretary East Point Energy Center, LLC - Assistant Secretary Edmondson Ranch Wind Holdings, LLC - Assistant Secretary EFH Merger Co., LLC - Secretary Eight Point Wind, LLC - Assistant Secretary elQ Mobility, Inc. - Assistant Secretary Elk City II Wind Holdings, LLC - Assistant Secretary Elk City II Wind, LLC - Assistant Secretary Elk City Renewables II, LLC - Assistant Secretary Elk City Wind Holdings III, LLC - Assistant Secretary Elk City Wind Holdings, LLC - Assistant Secretary Elk City Wind III, LLC - Assistant Secretary Elk City Wind, LLC - Assistant Secretary Ellwood Energy Center, LLC - Assistant Secretary Elmira Energy Storage GP, LLC - Assistant Secretary Elmira Energy Storage LP, ULC - Secretary Elmsthorpe Wind LP, ULC - Secretary Elora Solar, LLC - Assistant Secretary EMB Investments, Inc. - Director; President and Secretary Emmons-Logan Wind Class A Holdings, LLC - Assistant Secretary Emmons-Logan Wind Funding, LLC - Assistant Secretary Emmons-Logan Wind Holdings, LLC - Assistant Secretary Emmons-Logan Wind II, LLC - Assistant Secretary Emmons-Logan Wind Interconnection, LLC - Assistant Secretary Emmons-Logan Wind Portfolio, LLC - Assistant Secretary Emmons-Logan Wind, LLC - Assistant Secretary Endeavor Wind I, LLC - Assistant Secretary Endeavor Wind II, LLC - Assistant Secretary Energy Storage Holdings, LLC - Assistant Secretary Energy Storage Projects (Distributed), LLC - Assistant Secretary Energy Storage Projects (Utility), LLC - Assistant Secretary Energy Storage Systems Holdings, LLC - Assistant Secretary Enfield Solar, LLC - Assistant Secretary Ensign Wind, LLC - Assistant Secretary ESI Altamont Acquisitions, Inc. - Assistant Secretary ESI Bay Area GP, Inc. - Assistant Secretary ESI Bay Area, Inc. - Assistant Secretary ESI California Holdings, Inc. - Assistant Secretary ESI Energy, LLC - Assistant Secretary ESI Mojave LLC - Assistant Secretary ESI Mojave, Inc. - Assistant Secretary ESI Northeast Energy GP, Inc. - Assistant Secretary ESI Northeast Energy GP, LLC - Assistant Secretary ESI Northeast Energy LP, LLC - Assistant Secretary ESI Northeast Fuel Management, Inc. - Assistant Secretary ESI Tehachapi Acquisitions, Inc. - Assistant Secretary ESI Tractebel Urban Renewal Corporation - Assistant Secretary ESI Vansycle GP, Inc. - Assistant Secretary ESI Vansycle LP, Inc. - Assistant Secretary ESI West Texas Energy LP, LLC - Assistant Secretary

ESI West Texas Energy, Inc. - Assistant Secretary EV Battery Storage, LLC - Assistant Secretary Excelsior Energy Center, LLC - Assistant Secretary

Gulf Power Company For the Year Ended December 31, 2020

FPL Energy Services, Inc. - Secretary

```
Fairfield Solar II, LLC - Assistant Secretary
Fairfield Solar, LLC - Assistant Secretary
Farmington Solar, LLC - Assistant Secretary
Finchville Tpke LLC - Assistant Secretary
Firewheel Holdings, LLC - Assistant Secretary
Firewheel Transmission, LLC - Assistant Secretary
Firewheel Wind Energy A1, LLC - Assistant Secretary
Firewheel Wind Energy, LLC - Assistant Secretary
First State Solar, LLC - Assistant Secretary
Fish Springs Ranch Solar, LLC - Assistant Secretary
Flat Fork Solar, LLC - Assistant Secretary
Florence Solar, LLC - Assistant Secretary
Florida Power & Light Company - Vice President, Compliance & Corporate Secretary
Florida Renewable Partners, LLC - Assistant Secretary
Florida Southeast Connection, LLC - Assistant Secretary
FN Investments, LLC - Secretary
Fort White PV1, LLC - Assistant Secretary
Fortuna GP, LLC - Assistant Secretary
FPL Energy American Wind Holdings, LLC - Assistant Secretary
FPL Energy American Wind, LLC - Assistant Secretary
FPL Energy Burleigh County Wind, LLC - Assistant Secretary
FPL Energy Cape, LLC - Assistant Secretary
FPL Energy Cowboy Wind, LLC - Assistant Secretary
FPL Energy Green Power Wind, LLC - Assistant Secretary
FPL Energy Hancock County Wind, LLC - Assistant Secretary
FPL Energy Horse Hollow Wind II, LLC - Assistant Secretary
FPL Energy Illinois Wind, LLC - Assistant Secretary
FPL Energy Mason LLC - Assistant Secretary
FPL Energy Mojave Operating Services, LLC - Assistant Secretary
FPL Energy Montezuma Wind, LLC - Assistant Secretary
FPL Energy Morwind, LLC - Assistant Secretary
FPL Energy Mower County, LLC - Assistant Secretary
FPL Energy National Wind Holdings, LLC - Assistant Secretary
FPL Energy National Wind Investments, LLC - Assistant Secretary
FPL Energy National Wind Portfolio, LLC - Assistant Secretary
FPL Energy National Wind, LLC - Assistant Secretary
FPL Energy New Mexico Holdings, LLC - Assistant Secretary
FPL Energy New Mexico Wind Financing, LLC - Assistant Secretary
FPL Energy New Mexico Wind Holdings II, LLC - Assistant Secretary
FPL Energy New Mexico Wind II, LLC - Assistant Secretary
FPL Energy New Mexico Wind, LLC - Assistant Secretary
FPL Energy New York, LLC - Assistant Secretary
FPL Energy North Dakota Wind II, LLC - Assistant Secretary
FPL Energy North Dakota Wind, LLC - Assistant Secretary
FPL Energy Oklahoma Wind Finance, LLC - Assistant Secretary
FPL Energy Oklahoma Wind, LLC - Assistant Secretary
FPL Energy Oliver Wind I, LLC - Assistant Secretary
FPL Energy Oliver Wind II. LLC - Assistant Secretary
FPL Energy Pecos Wind I, LLC - Assistant Secretary
FPL Energy Pecos Wind II, LLC - Assistant Secretary
FPL Energy Post Wind GP, LLC - Assistant Secretary
FPL Energy Post Wind LP, LLC - Assistant Secretary
FPL Energy SEGS III-VII GP, LLC - Assistant Secretary
FPL Energy SEGS III-VII LP, LLC - Assistant Secretary
```

Gulf Power Company For the Year Ended December 31, 2020

```
FPL Energy Solar Partners III-VII, LLC - Assistant Secretary
FPL Energy Sooner Wind, LLC - Assistant Secretary
FPL Energy South Dakota Wind, LLC - Assistant Secretary
FPL Energy Spruce Point LLC - Assistant Secretary
FPL Energy Stateline Holdings, L.L.C. - Assistant Secretary
FPL Energy Stateline II Holdings, LLC - Assistant Secretary
FPL Energy Stateline II, Inc. - Assistant Secretary
FPL Energy Texas Keir, LLC - Assistant Secretary
FPL Energy Texas Wind Marketing, LLC - Assistant Secretary
FPL Energy Texas, LLC - Assistant Secretary
FPL Energy Tyler Texas LP, LLC - Assistant Secretary
FPL Energy Upton Wind I, LLC - Assistant Secretary
FPL Energy Upton Wind II, LLC - Assistant Secretary
FPL Energy Upton Wind III, LLC - Assistant Secretary
FPL Energy Upton Wind IV, LLC - Assistant Secretary
FPL Energy Vansycle L.L.C. - Assistant Secretary
FPL Energy VG Wind, LLC - Assistant Secretary
FPL Energy Wind Financing, LLC - Assistant Secretary
FPL Energy Wind Funding Holdings, LLC - Assistant Secretary
FPL Energy Wind Funding, LLC - Assistant Secretary
FPL Energy Wyman IV LLC - Assistant Secretary
FPL Energy Wyman LLC - Assistant Secretary
FPL Enersys, Inc. - Secretary
FPL Group International, Inc. - Assistant Secretary
FPL Historical Museum, Inc. - Secretary
FPL Investments, LLC - Assistant Secretary
FPL Readi-Power, LLC - Secretary
FPL Services, LLC - Secretary
FPL Smart Services, LLC - Secretary
FPLE Texas Wind I, LLC - Assistant Secretary
Frontier Utilities Intermediate Holding Company, LLC - Assistant Secretary
Frontier Utilities Northeast LLC - Assistant Secretary
Frontier Utilities, LLC - Assistant Secretary
FRP Columbia County Solar, LLC - Assistant Secretary
FRP Gadsden County Solar, LLC - Assistant Secretary
FRP Gilchrist County Solar, LLC - Assistant Secretary
FRP Tupelo Solar, LLC - Assistant Secretary
FSC Pipeline Holdings, LLC - Assistant Secretary
Fusion Solar, LLC - Assistant Secretary
Garden City Solar, LLC - Assistant Secretary
Garden Plain Solar, LLC - Assistant Secretary
Garden Wind, LLC - Assistant Secretary
Garnet Energy Center, LLC - Assistant Secretary
Gateway Energy Center Holdings, LLC - Assistant Secretary
Generation Repair and Service, LLC - Assistant Secretary
Genesis Purchaser Holdings, LLC - Assistant Secretary
Genesis Purchaser, LLC - Assistant Secretary
Genesis Solar Funding Holdings, LLC - Assistant Secretary
Genesis Solar Funding, LLC - Assistant Secretary
Genesis Solar Holdings, LLC - Assistant Secretary
Genesis Solar, LLC - Assistant Secretary
Georgia Longleaf Solar 1, LLC - Assistant Secretary
Gexa Energy California, LLC - Assistant Secretary
GEXA Energy GP, LLC - Assistant Secretary
```

Gexa Energy Solutions, LLC - Assistant Secretary

Gulf Power Company For the Year Ended December 31, 2020

Ghost Pine Energy Storage LP, ULC - Secretary Gila Holdings, LLC - Assistant Secretary Glass Hills Wind Project, LLC - Assistant Secretary Glenn St Mary Solar, LLC - Vice President & Secretary Glennville Solar, LLC - Assistant Secretary Glenridge Wind LP, ULC - Secretary Golden Hills Energy Storage, LLC - Assistant Secretary Golden Hills Interconnection, LLC - Assistant Secretary Golden Hills North Wind, LLC - Assistant Secretary Golden Hills Wind, LLC - Assistant Secretary Golden Plains Class A Holdings, LLC - Assistant Secretary Golden Plains Funding, LLC - Assistant Secretary Golden Plains, LLC - Assistant Secretary Golden Sage Solar, LLC - Assistant Secretary Golden West Power Partners II, LLC - Assistant Secretary Golden West Power Partners, LLC - Assistant Secretary Golden West Wind Holdings, LLC - Assistant Secretary Golden Winds Funding, LLC - Assistant Secretary Golden Winds Holdings, LLC - Assistant Secretary Golden Winds, LLC - Assistant Secretary Goldenrod Solar, LLC - Assistant Secretary Goleta Grove Energy Storage, LLC - Assistant Secretary Gopher Energy Storage, LLC - Assistant Secretary Goshen Wind BC Holdings, ULC - Secretary Goshen Wind Funding GP, LLC - Assistant Secretary Goshen Wind GP, LLC - Assistant Secretary GR Bage (DE), LLC - President; Assistant Secretary GR Bage (FL), Inc. - Director; President GR Woodford Properties, LLC - Secretary Graceville PV1, LLC - Vice President & Secretary Grant County Solar Holdings, LLC - Assistant Secretary Grant County Solar, LLC - Assistant Secretary Grant Park Wind Farm LLC - Assistant Secretary Grant Park Wind Holdings, LLC - Assistant Secretary Gray County Wind Energy, LLC - Assistant Secretary Gray County Wind, LLC - Assistant Secretary Gray Sky Investments, LLC - Assistant Secretary Grayhawk Wind Class A Holdings, LLC - Assistant Secretary Grayhawk Wind Holdings, LLC - Assistant Secretary Grayhawk Wind, LLC - Assistant Secretary Grazing Yak Solar, LLC - Assistant Secretary Great Plains Wind Class A Holdings, LLC - Assistant Secretary Great Plains Wind Funding, LLC - Assistant Secretary Great Plains Wind Holdings, LLC - Assistant Secretary Great Plains Wind Portfolio, LLC - Assistant Secretary Great Plains Wind, LLC - Assistant Secretary Great Prairie Wind, LLC - Assistant Secretary Green Light Wind Holdings, LLC - Assistant Secretary Green Mountain Storage, LLC - Assistant Secretary Green Power CA Holdings, LLC - Vice President & Secretary Green Racer Wind Holdings, LLC - Assistant Secretary Green Racer Wind, LLC - Assistant Secretary Green Ridge Power LLC - Assistant Secretary Green Ridge Services LLC - Assistant Secretary

Green River Solar, LLC - Assistant Secretary

Gulf Power Company For the Year Ended December 31, 2020

Greenbrier Solar, LLC - Assistant Secretary Greensboro Solar Center, LLC - Assistant Secretary Greenwood Solar I. LLC - Assistant Secretary GSA Solar, LLC - Assistant Secretary Gulf Power Economic Development Fund, Inc. - Director; Secretary Gulf Power Foundation, Inc. - Trustee; Secretary Hale Wind Energy II, LLC - Assistant Secretary Hale Wind Energy III, LLC - Assistant Secretary Hale Wind Energy, LLC - Assistant Secretary Hancock County Wind, LLC - Assistant Secretary Hardy Creek Wind, ULC - Assistant Secretary Harmony Florida Solar II, LLC - Assistant Secretary Harmony Florida Solar, LLC - Assistant Secretary Harper Lake Company VIII - Assistant Secretary Harquahala Flats Holdings, LLC - Assistant Secretary Harquahala Flats Solar, LLC - Assistant Secretary Hartland North Dakota Wind, LLC - Assistant Secretary Hartmann Community Solar LLC - Assistant Secretary Hatch Solar Energy Center I LLC - Assistant Secretary Hawkeye Power Partners, LLC - Assistant Secretary Heartland Divide Wind II, LLC - Assistant Secretary Heartland Divide Wind Project, LLC - Assistant Secretary Heartland Wind Funding, LLC - Assistant Secretary Heartland Wind Holding II, LLC - Assistant Secretary Heartland Wind Holding, LLC - Assistant Secretary Heartland Wind II, LLC - Assistant Secretary Heartland Wind, LLC - Assistant Secretary Heritage Wind LP, ULC - Secretary High Banks Wind, LLC - Assistant Secretary High Bluff Solar, LLC - Assistant Secretary High Ground Investments, LLC - Assistant Secretary High Hills Wind LP, ULC - Secretary High Lonesome Mesa Investments, LLC - Assistant Secretary High Lonesome Mesa Wind Holdings, LLC - Assistant Secretary High Lonesome Mesa Wind, LLC - Assistant Secretary High Lonesome Mesa, LLC - Assistant Secretary High Majestic II Funding, LLC - Assistant Secretary High Majestic II Holdings, LLC - Assistant Secretary High Majestic II Wind Properties, LLC - Assistant Secretary High Majestic Interconnection Services, LLC - Assistant Secretary High Majestic Wind Energy Center, LLC - Assistant Secretary High Majestic Wind I, LLC - Assistant Secretary High Majestic Wind II, LLC - Assistant Secretary High Point Wind, LLC - Assistant Secretary High River Energy Center, LLC - Assistant Secretary High Tree Solar, LLC - Assistant Secretary High Winds, LLC - Assistant Secretary Highgate Solar I, LLC - Assistant Secretary Hinckley Solar, LLC - Assistant Secretary HL Solar LLC - Assistant Secretary **HLC IX Company - Assistant Secretary** Home Warranty of the Midwest, Inc. - Director; Secretary Hope Energy Center, LLC - Assistant Secretary

Horizon West Transmission, LLC - Vice President & Secretary Horse Hollow Generation Tie Holdings, LLC - Assistant Secretary

Gulf Power Company For the Year Ended December 31, 2020

Horse Hollow Generation Tie, LLC - Assistant Secretary Horse Hollow Wind I, LLC - Assistant Secretary Horse Hollow Wind II. LLC - Assistant Secretary Horse Hollow Wind III, LLC - Assistant Secretary Horse Hollow Wind IV, LLC - Assistant Secretary Horse Hollow Wind, LLC - Assistant Secretary Horse Ridge Wind Class A Holdings, LLC - Assistant Secretary Horse Ridge Wind Funding, LLC - Assistant Secretary Horse Ridge Wind Holdings, LLC - Assistant Secretary Horse Ridge Wind Portfolio, LLC - Assistant Secretary Horse Ridge Wind, LLC - Assistant Secretary Hubbard Wind, LLC - Assistant Secretary Huron Wind, LLC - Assistant Secretary HW CA Holdings, LLC - Vice President & Secretary HWFII, LLC - Assistant Secretary Hyperion IX, Inc. - Assistant Secretary Hyperion VIII, Inc. - Assistant Secretary Indian Mesa Wind Farm, LLC - Assistant Secretary Indian Mesa Wind, LLC - Assistant Secretary Indian Springs Solar, LLC - Assistant Secretary Indiantown Cogeneration Funding Corporation - Secretary Indiantown Cogeneration, L.P. - Secretary Indigo Plains Solar Funding, LLC - Assistant Secretary Indigo Plains Solar Holdings, LLC - Assistant Secretary Indigo Plains Solar, LLC - Assistant Secretary Inventus Holdings, LLC - Assistant Secretary Irish Creek Wind, LLC - Assistant Secretary Iron City Solar, LLC - Assistant Secretary Ivy Solar, LLC - Assistant Secretary Jackson Solar Energy, LLC - Assistant Secretary Jasper White Wind, LLC - Assistant Secretary Java Solar, LLC - Assistant Secretary Javelina Interconnection, LLC - Assistant Secretary Javelina Wind Energy Holdings, LLC - Assistant Secretary Javelina Wind Energy II, LLC - Assistant Secretary Javelina Wind Energy, LLC - Assistant Secretary Javelina Wind Funding, LLC - Assistant Secretary Javelina Wind Holdings II, LLC - Assistant Secretary Javelina Wind Holdings III, LLC - Assistant Secretary Jefferson County Solar, LLC - Assistant Secretary J-HAJ Entourage, LLC - Assistant Secretary Jogee Road LLC - Assistant Secretary Jones Falls Wetland and Stream Mitigation, LLC - Assistant Secretary Jordan Creek Wind Farm LLC - Assistant Secretary Joshua Tree Solar Farm, LLC - Assistant Secretary Jupiter-Tequesta A/C, Plumbing & Electric, LLC - Vice President & Secretary Keay Brook Energy Center, LLC - Assistant Secretary Kennebec Solar, LLC - Assistant Secretary Kepler Energy Storage, LLC - Assistant Secretary Kerwood Wind BC Holdings, ULC - Secretary Kerwood Wind Funding GP, LLC - Assistant Secretary Kerwood Wind GP, LLC - Assistant Secretary Keystone State Renewables, LLC - Assistant Secretary Kinderwood Wind Funding, LLC - Assistant Secretary Kinderwood Wind Holdings, LLC - Assistant Secretary

Gulf Power Company For the Year Ended December 31, 2020

Kinderwood Wind, LLC - Assistant Secretary King Mountain Solar, LLC - Assistant Secretary King Mountain Upton Wind, LLC - Assistant Secretary Kingman Wind Energy I, LLC - Assistant Secretary Kingman Wind Energy II, LLC - Assistant Secretary Kinnick Wind Class A Holdings, LLC - Assistant Secretary Kinnick Wind Funding, LLC - Assistant Secretary Kinnick Wind Holdings, LLC - Assistant Secretary Kinnick Wind Portfolio Holdings, LLC - Assistant Secretary Kinnick Wind Portfolio, LLC - Assistant Secretary Kinnick Wind, LLC - Assistant Secretary Kitscoty Wind LP, ULC - Secretary Kola Energy Storage, LLC - Assistant Secretary Kolach Creek Wind, LLC - Assistant Secretary Kontiki Holdings, LLC - Assistant Secretary Krona Solar Holdings, LLC - Assistant Secretary KW San Gorgonio Transmission, Inc. - Assistant Secretary La Frontera Ventures, LLC - Assistant Secretary La Salle County Gas Producing, LLC - Assistant Secretary Lakeco Holding, LLC - Assistant Secretary Lamar Power Partners II, LLC - Assistant Secretary Langdon Renewables, LLC - Assistant Secretary Langdon Wind, LLC - Assistant Secretary Lapeer-Cortland Solar, LLC - Assistant Secretary Lee North, LLC - Assistant Secretary Legacy Holdings Ventures, LLC - Assistant Secretary Legacy Renewables Holdings, LLC - Assistant Secretary Legacy Renewables, LLC - Assistant Secretary Legends Wind Funding, LLC - Assistant Secretary Legends Wind Holdings, LLC - Assistant Secretary Legends Wind, LLC - Assistant Secretary LET Holdings, LLC - Assistant Secretary Lightstream Solar, LLC - Assistant Secretary Limon Wind II, LLC - Assistant Secretary Limon Wind III Funding, LLC - Assistant Secretary Limon Wind III Holdings, LLC - Assistant Secretary Limon Wind III, LLC - Assistant Secretary Limon Wind, LLC - Assistant Secretary Lincoln Mill Solar, LLC - Assistant Secretary Linear DG, LLC - Assistant Secretary Little Blue Wind Project, LLC - Assistant Secretary Live Oak Solar, LLC - Assistant Secretary Living Skies Solar 10 LP, ULC - Secretary LMR Solar, LLC - Assistant Secretary Logan Branch Solar, LLC - Assistant Secretary Logan Connect LLC - Assistant Secretary Logan Energy Holdings, LLC - Assistant Secretary Logan Wind Energy LLC - Assistant Secretary Lone Pine Solar, LLC - Assistant Secretary Lone Star Transmission Capital, LLC - Assistant Secretary Lone Star Transmission Holdings, LLC - Assistant Secretary Lone Star Transmission, LLC - Secretary Lone Star Wind Holdings, LLC - Assistant Secretary Lone Star Wind, LLC - Assistant Secretary

Long Branch Solar, LLC - Assistant Secretary

Gulf Power Company For the Year Ended December 31, 2020

Long Island Energy Generation, LLC - Assistant Secretary Long Island Energy Storage Holdings, LLC - Assistant Secretary Long Island Peaker Holdings, LLC - Assistant Secretary Long Island Solar Holdings, LLC - Assistant Secretary Longleaf Solar Funding, LLC - Assistant Secretary Longleaf Solar Holdings, LLC - Assistant Secretary Longleaf Solar, LLC - Assistant Secretary Lorenzo Wind, LLC - Assistant Secretary Loring Solar, LLC - Assistant Secretary Lotus Energy Center, LLC - Assistant Secretary Lovington Solar, LLC - Assistant Secretary Lower Road II LLC - Assistant Secretary Lower Road III LLC - Assistant Secretary LSDP 12 LLC - Assistant Secretary LSE Dorado LLC - Assistant Secretary LSE Draco LLC - Assistant Secretary Lucerne Solar, LLC - Assistant Secretary Luz LP Acquisition, LLC - Assistant Secretary Magnolia State Solar, LLC - Assistant Secretary Mahogany Solar, LLC - Assistant Secretary Mammoth Plains Wind Project Holdings, LLC - Assistant Secretary Mammoth Plains Wind Project, LLC - Assistant Secretary Mantua Creek Solar, LLC - Assistant Secretary Marmaton Wind I, LLC - Assistant Secretary Marmaton Wind II, LLC - Assistant Secretary Mars Energy Storage 1 LLC - Assistant Secretary Mars Energy Storage 2 LLC - Assistant Secretary Mars Energy Storage 3 LLC - Assistant Secretary Mars Energy Storage 4 LLC - Assistant Secretary Marshall Solar, LLC - Assistant Secretary Maverick Wind Class A Holdings, LLC - Assistant Secretary Maverick Wind Funding, LLC - Assistant Secretary Maverick Wind Holdings, LLC - Assistant Secretary Maverick Wind, LLC - Assistant Secretary MBWGD Holdings, LLC - Assistant Secretary MBWGD Investments, LLC - Assistant Secretary McAdam Wind LP, ULC - Secretary McCoy CA I, LLC - Vice President & Secretary McCoy CA II, LLC - Vice President & Secretary McCoy Energy Storage, LLC - Assistant Secretary McCoy Solar Funding, LLC - Assistant Secretary McCoy Solar Holdings, LLC - Assistant Secretary McCoy Solar, LLC - Assistant Secretary McElroy Green Marketing, LLC - Assistant Secretary McKay Wind Class A Holdings, LLC - Assistant Secretary McKay Wind Funding, LLC - Assistant Secretary McKay Wind Holdings, LLC - Assistant Secretary McKay Wind Portfolio, LLC - Assistant Secretary McKay Wind, LLC - Assistant Secretary McMullen Road LLC - Assistant Secretary Meade Pipeline Co LLC - Assistant Secretary Meade Pipeline Investment Holdings, LLC - Assistant Secretary Meade Pipeline Investment, LLC - Assistant Secretary Meadowlark Wind Holdings, LLC - Assistant Secretary

Meadowlark Wind, LLC - Assistant Secretary

Gulf Power Company For the Year Ended December 31, 2020

Mendocino Capital, LLC - Assistant Secretary

Meridian Wind Energy, LLC - Assistant Secretary

Mesaville Solar, LLC - Assistant Secretary

Meyersdale Wind II, LLC - Assistant Secretary

Michigan Wind Renewables, LLC - Assistant Secretary

Minco IV & V Interconnection, LLC - Assistant Secretary

Minco Redwood Holdings, LLC - Assistant Secretary

Minco Wind I, LLC - Assistant Secretary

Minco Wind II, LLC - Assistant Secretary

Minco Wind III, LLC - Assistant Secretary

Minco Wind Interconnection Services, LLC - Assistant Secretary

Minco Wind IV, LLC - Assistant Secretary

Minco Wind V, LLC - Assistant Secretary

Minco Wind, LLC - Assistant Secretary

Minudie Wind LP, ULC - Secretary

Minuteman Energy Storage, LLC - Assistant Secretary

Mistflower Solar, LLC - Assistant Secretary

Mobility Energy Holdings, LLC - Assistant Secretary

Moca Solar Farm, LLC - Assistant Secretary

Mohave County Wind Farm Holdings, LLC - Assistant Secretary

Mohave County Wind Farm LLC - Assistant Secretary

Mohawk View Solar, LLC - Assistant Secretary

Monarch Wind Funding, LLC - Assistant Secretary

Monarch Wind Holdings, LLC - Assistant Secretary

Monarch Wind, LLC - Assistant Secretary

Montezuma Wind Holdings II, LLC - Vice President & Secretary

Montgomery Solar, LLC - Assistant Secretary

Montville Energy Center, LLC - Assistant Secretary

Moose Creek Wind, LLC - Assistant Secretary

Moose Wind, LLC - Assistant Secretary

Morning Star Blue, LLC - Assistant Secretary

Moss Creek Solar, LLC - Assistant Secretary

Mount Miller Holdco, LLC - Assistant Secretary

Mount Miller Holdco, ULC - Assistant Secretary

Mount Miller Holdings GP, LLC - Assistant Secretary

Mount Storm Acquisition Company, LLC - Assistant Secretary

Mountain Prairie Wind Holdings, LLC - Assistant Secretary

Mountain Prairie Wind, LLC - Assistant Secretary

Mountain Sunrise Funding, LLC - Assistant Secretary

Mountain Sunrise Portfolio, LLC - Assistant Secretary

Mountain Sunrise Solar, LLC - Assistant Secretary

Mountain View Solar Holdings, LLC - Assistant Secretary

Mountain View Solar, LLC - Assistant Secretary

MSAP 13 LLC - Assistant Secretary

MSAP 15 LLC - Assistant Secretary

Mt. Storm Wind Force Holdings, LLC - Assistant Secretary

Muhlenberg Solar, LLC - Assistant Secretary

Muskingum Solar, LLC - Assistant Secretary

NAPS Wind, LLC - Assistant Secretary

NEE Acquisition Sub I, LLC - Secretary

NEE Acquisition Sub II, Inc. - Secretary

NEM Mitigation, LLC - Assistant Secretary

NEP Renewables Holdings II, LLC - Assistant Secretary

NEP Renewables Holdings, LLC - Assistant Secretary

NEP Renewables II, LLC - Assistant Secretary

Gulf Power Company For the Year Ended December 31, 2020

```
NEP Renewables, LLC - Assistant Secretary
NEP US SellCo II, LLC - Assistant Secretary
NEP US SellCo. LLC - Assistant Secretary
NEPM II Holdings, LLC - Assistant Secretary
NEPM II, LLC - Assistant Secretary
Neptune Energy Center, LLC - Assistant Secretary
NET General Partners, LLC - Secretary
NET Holdings Management, LLC - Secretary
NET Mexico Pipeline Partners, LLC - Secretary
NET Midstream, LLC - Secretary
NET Pipeline Holdings LLC - Secretary
New England Energy Storage, LLC - Assistant Secretary
New Hampshire Transmission, LLC - Assistant Secretary
New Liberty Energy, LLC - Assistant Secretary
New Madrid Solar, LLC - Assistant Secretary
New Mexico Energy Investments, LLC - Assistant Secretary
New Mexico Wind Investments, LLC - Assistant Secretary
New Mexico Wind, LLC - Assistant Secretary
New Nightingale, LLC - Assistant Secretary
New Salem Wind Project, LLC - Assistant Secretary
NextCity Networks Holdings, LLC - Vice President & Secretary
NextCity Networks, LLC - Vice President & Secretary
NextEra Analytics, Inc. - Assistant Secretary
NextEra Blythe Solar Energy Center, LLC - Assistant Secretary
NextEra Canada Constructors GP, ULC - Assistant Secretary
NextEra Canada Constructors, LLC - Assistant Secretary
NextEra Canada Development GP, LLC - Assistant Secretary
NextEra Canadian IP, Inc. - Assistant Secretary
NextEra Desert Center Blythe, LLC - Assistant Secretary
NextEra Desert Sunlight Holdings, LLC - Assistant Secretary
NextEra DG QOF Holdco, LLC - Assistant Secretary
NextEra Energy Bluff Point, LLC - Assistant Secretary
NextEra Energy Canada Equipment, ULC - Assistant Secretary
NextEra Energy Canada GP, LLC - Secretary
NextEra Energy Canada Storage LP, ULC - Secretary
NextEra Energy Canadian Holdings, ULC - Assistant Secretary
NextEra Energy Canadian Operating Services, Inc. - Assistant Secretary
NextEra Energy Capital Holdings, Inc. - Secretary
NextEra Energy Constructors, LLC - Assistant Secretary
NextEra Energy DG Qualified Opportunity Zone Business, LLC - Assistant Secretary
NextEra Energy Duane Arnold, LLC - Assistant Secretary
NextEra Energy Engineering & Construction II, LLC - Assistant Secretary
NextEra Energy Engineering & Construction, LLC - Assistant Secretary
NextEra Energy Equipment Leasing, LLC - Secretary
NextEra Energy Equity Partners GP, LLC - Assistant Secretary
NextEra Energy Foundation, Inc. - Secretary
NextEra Energy Gas Producing Wyoming, LLC - Assistant Secretary
NextEra Energy Gas Producing, LLC - Assistant Secretary
NextEra Energy Honey Creek Wind, LLC - Assistant Secretary
NextEra Energy Infrastructure, LLC - Assistant Secretary
NextEra Energy Maine Operating Services, LLC - Assistant Secretary
NextEra Energy Maine, LLC - Assistant Secretary
NextEra Energy Management Partners GP, LLC - Assistant Secretary
NextEra Energy Marketing, LLC - Secretary
```

NextEra Energy Montezuma II Wind, LLC - Assistant Secretary

Gulf Power Company For the Year Ended December 31, 2020

```
NextEra Energy Mt. Storm, LLC - Assistant Secretary
NextEra Energy New Mexico Operating Services, LLC - Assistant Secretary
NextEra Energy NextBridge Holding, ULC - Assistant Secretary
NextEra Energy NextBridge Holdings GP, LLC - Assistant Secretary
NextEra Energy NextBridge Holdings GP, ULC - Assistant Secretary
NextEra Energy Oklahoma Transmission Holdings, LLC - Assistant Secretary
NextEra Energy Operating Partners GP, LLC - Assistant Secretary
NextEra Energy Operating Services, LLC - Assistant Secretary
NextEra Energy Partners Acquisitions, LLC - Assistant Secretary
NextEra Energy Partners Constructors, LLC - Assistant Secretary
NextEra Energy Partners GP, Inc. - Corporate Secretary
NextEra Energy Partners Pipelines Holdings, LLC - Assistant Secretary
NextEra Energy Partners Pipelines, LLC - Assistant Secretary
NextEra Energy Partners Solar Acquisitions, LLC - Assistant Secretary
NextEra Energy Partners Ventures, LLC - Assistant Secretary
NextEra Energy Partners, LP - Corporate Secretary
NextEra Energy Pipeline Development and Acquisitions, LLC - Assistant Secretary
NextEra Energy Pipeline Holdings (Lowman), Inc. - Secretary
NextEra Energy Pipeline Holdings, LLC - Secretary
NextEra Energy Pipeline Services, LLC - Assistant Secretary
NextEra Energy Point Beach, LLC - Assistant Secretary
NextEra Energy Producer Services, LLC - Assistant Secretary
NextEra Energy Project Management, LLC - Assistant Secretary
NextEra Energy Qualified Opportunity Fund III, LLC - Assistant Secretary
NextEra Energy Qualified Opportunity Fund, LLC - Assistant Secretary
NextEra Energy Qualified Opportunity Zone Business I, LLC - Assistant Secretary
NextEra Energy Qualified Opportunity Zone Business III, LLC - Assistant Secretary
NextEra Energy Qualified Opportunity Zone Business IV, LLC - Assistant Secretary
NextEra Energy Renewables Holdings, LLC - Assistant Secretary
NextEra Energy Resources Acquisitions, LLC - Assistant Secretary
NextEra Energy Resources Development, LLC - Assistant Secretary
NextEra Energy Resources Interconnection Holdings, LLC - Assistant Secretary
NextEra Energy Resources O&M Services, LLC - Assistant Secretary
NextEra Energy Resources Partners Holdings, LLC - Assistant Secretary
NextEra Energy Resources Partners, LLC - Assistant Secretary
NextEra Energy Resources, LLC - Secretary
NextEra Energy Sabal Trail Transmission Holdings, LLC - Assistant Secretary
NextEra Energy Seabrook, LLC - Assistant Secretary
NextEra Energy Services Arizona, LLC - Assistant Secretary
NextEra Energy Services Connecticut, LLC - Assistant Secretary
NextEra Energy Services Delaware, LLC - Assistant Secretary
NextEra Energy Services District of Columbia, LLC - Assistant Secretary
NextEra Energy Services Holdings, LLC - Assistant Secretary
NextEra Energy Services Illinois, LLC - Assistant Secretary
NextEra Energy Services Maine, LLC - Assistant Secretary
NextEra Energy Services Maryland, LLC - Assistant Secretary
NextEra Energy Services Massachusetts, LLC - Assistant Secretary
NextEra Energy Services New Hampshire, LLC - Assistant Secretary
NextEra Energy Services New Jersey, LLC - Assistant Secretary
NextEra Energy Services New York, LLC - Assistant Secretary
NextEra Energy Services Ohio, LLC - Assistant Secretary
NextEra Energy Services Pennsylvania, LLC - Assistant Secretary
NextEra Energy Services Rhode Island, LLC - Assistant Secretary
NextEra Energy Services, LLC - Assistant Secretary
NextEra Energy Solar Development, LLC - Assistant Secretary
```

Gulf Power Company For the Year Ended December 31, 2020

Northwest Light, LLC - Assistant Secretary

NextEra Energy Solar Holdings, LLC - Assistant Secretary NextEra Energy Solutions, LLC - Assistant Secretary NextEra Energy Transmission MidAtlantic Holdings, LLC - Assistant Secretary NextEra Energy Transmission MidAtlantic Indiana, Inc. - Assistant Secretary NextEra Energy Transmission Midwest, LLC - Assistant Secretary NextEra Energy Transmission New England, LLC - Assistant Secretary NextEra Energy Transmission New York, Inc. - Assistant Secretary NextEra Energy Transmission Southwest, LLC - Assistant Secretary NextEra Energy Transmission Vermont, LLC - Assistant Secretary NextEra Energy UCT Holding, Inc. - Assistant Secretary NextEra Energy US Partners Holdings, LLC - Assistant Secretary NextEra Energy Victory Solar I, LLC - Assistant Secretary NextEra Energy, Inc. - Vice President, Compliance & Corporate Secretary NextEra Maine Fossil, LLC - Assistant Secretary NextEra QOF Holdco, LLC - Assistant Secretary NextEra Qualified Opportunity Fund DG, LLC - Assistant Secretary NextEra Qualified Opportunity Fund II, LLC - Assistant Secretary NextEra Registered Agency, LLC - President NextEra Retail of Texas GP, LLC - Assistant Secretary NextEra Texas Acquisition Holdco, LLC - Assistant Secretary NextEra Texas Acquisition LP, LLC - Assistant Secretary NextEra Transmission Asset Acquisition Holdings, LLC - Assistant Secretary NextEra US Gas Assets, LLC - Assistant Secretary Ninnescah Wind Energy LLC - Assistant Secretary Nivol Wind, LLC - Assistant Secretary Nokota Wind Funding, LLC - Assistant Secretary Nokota Wind Holdings, LLC - Assistant Secretary Nokota Wind, LLC - Assistant Secretary North American Power Systems Solar, LLC - Assistant Secretary North American Power Systems, LLC - Assistant Secretary North Brunswick Solar LLC - Assistant Secretary North Central Valley Energy Storage, LLC - Assistant Secretary North Coast Solar, LLC - Assistant Secretary North Fork Wind Farm, LLC - Assistant Secretary North Park Energy, LLC - Assistant Secretary North Plains Wind I, LLC - Assistant Secretary North Side Energy Center, LLC - Assistant Secretary North Sky River Energy Holdings, LLC - Assistant Secretary North Sky River Energy, LLC - Assistant Secretary North Sky River Land Holdings, LLC - Assistant Secretary Northern Colorado Holdings, LLC - Assistant Secretary Northern Colorado Interconnect, LLC - Assistant Secretary Northern Colorado Wind Energy Center II, LLC - Assistant Secretary Northern Colorado Wind Energy Center, LLC - Assistant Secretary Northern Colorado Wind Energy, LLC - Assistant Secretary Northern Cross Investments, Inc. - Assistant Secretary Northern Divide Interconnection, LLC - Assistant Secretary Northern Divide Wind, LLC - Assistant Secretary Northern Frontier Wind Funding, LLC - Assistant Secretary Northern Frontier Wind Holding, LLC - Assistant Secretary Northern Frontier Wind, LLC - Assistant Secretary Northern Light Solar, LLC - Assistant Secretary Northpoint I Wind LP, ULC - Secretary Northpoint II Wind LP, ULC - Secretary

Gulf Power Company For the Year Ended December 31, 2020

Northwest Wind Holdings, LLC - Assistant Secretary Novus Wind V, LLC - Assistant Secretary Novus Wind VI. LLC - Assistant Secretary NSF Angelica Site 1, LLC - Assistant Secretary NSF Angelica Site 2, LLC - Assistant Secretary NSF Angelica Site 3, LLC - Assistant Secretary NSF Angelica Site 4, LLC - Assistant Secretary Nutmeg Solar, LLC - Assistant Secretary NWE Holding, LLC - Assistant Secretary Oklahoma Land Acquisition Company, LLC - Assistant Secretary Oklahoma Wind Portfolio, LLC - Assistant Secretary Oklahoma Wind, LLC - Assistant Secretary Old Mill Holdings, LLC - Assistant Secretary Old Mill Solar Partners, LLC - Assistant Secretary Old Mill Solar, LLC - Assistant Secretary Oleander Holdings, LLC - Vice President & Assistant Secretary Oleander Power Project GP, LLC - Vice President & Assistant Secretary Oleander Power Project LP, LLC - Vice President & Assistant Secretary Oliver Wind Energy Center II, LLC - Assistant Secretary Oliver Wind I, LLC - Assistant Secretary Oliver Wind III, LLC - Assistant Secretary Orange County Distributed Energy Storage I, LLC - Assistant Secretary Orange County Distributed Energy Storage II, LLC - Assistant Secretary Orange Grove Title Holdings, LLC - Secretary Orange Grove Title, LLC - Secretary Orbit Bloom Energy, LLC - Assistant Secretary Ord Mountain Solar, LLC - Assistant Secretary Osborn Wind Energy, LLC - Assistant Secretary Osborn Wind II, LLC - Assistant Secretary Osceola Windpower II, LLC - Assistant Secretary Osceola Windpower, LLC - Assistant Secretary Oslo Wind Acquisition, LLC - Assistant Secretary Oslo Wind, LLC - Assistant Secretary OTG, LLC - Assistant Secretary OYA 2643 Moore Road LLC - Assistant Secretary OYA Blanchard Road 2 LLC - Assistant Secretary OYA Blanchard Road LLC - Assistant Secretary OYA Great Lakes Seaway LLC - Assistant Secretary OYA NYS RTE 12 LLC - Assistant Secretary Pacific Energy Solutions LLC - Assistant Secretary Pacific Plains Wind Class A Holdings, LLC - Assistant Secretary Pacific Plains Wind Funding, LLC - Assistant Secretary Pacific Plains Wind Holdings, LLC - Assistant Secretary Pacific Plains Wind Portfolio, LLC - Assistant Secretary Pacific Plains Wind, LLC - Assistant Secretary Pacific Power Investments, LLC - Assistant Secretary Palm Power LLC - Secretary Palmetto Vines Solar, LLC - Assistant Secretary Palms Bridge Investments, LLC - Director; Vice President & Secretary Palms Portfolio Holdings, LLC - Director; Vice President & Secretary Palms SC Insurance Company, LLC - Secretary; Assistant Secretary Palmwood Wind Class A Holdings, LLC - Assistant Secretary Palmwood Wind Funding, LLC - Assistant Secretary

Palmwood Wind Holdings, LLC - Assistant Secretary Palmwood Wind Portfolio, LLC - Assistant Secretary

Gulf Power Company For the Year Ended December 31, 2020

Palmwood Wind, LLC - Assistant Secretary

Palo Duro Wind Energy II, LLC - Assistant Secretary

Palo Duro Wind Energy, LLC - Assistant Secretary

Palo Duro Wind Holdings SellCo, LLC - Assistant Secretary

Palo Duro Wind Interconnection Services, LLC - Assistant Secretary

Palo Duro Wind Portfolio, LLC - Assistant Secretary

Palo Duro Wind Project Holdings, LLC - Assistant Secretary

Palomino Wind Funding, LLC - Assistant Secretary

Palomino Wind Holdings, LLC - Assistant Secretary

Palomino Wind, LLC - Assistant Secretary

Pamplico-Florence Solar, LLC - Assistant Secretary

Pana Solar, LLC - Assistant Secretary

Panama Wind, LLC - Assistant Secretary

Pandora Solar, LLC - Assistant Secretary

Paradise Solar Urban Renewal, L.L.C. - Assistant Secretary

Parcel 5A Property Owners Association, Inc. - President; Director; Assistant Secretary

Parrish 1 Solar, LLC - Vice President & Secretary

Parrish 2 Solar, LLC - Vice President & Secretary

Parry Energy Storage GP, LLC - Assistant Secretary

Parry Energy Storage LP, ULC - Secretary

Patuxent Wetland and Stream Mitigation, LLC - Assistant Secretary

Paxton Solar, LLC - Assistant Secretary

Peace Garden Wind Funding, LLC - Assistant Secretary

Peace Garden Wind Holdings, LLC - Assistant Secretary

Peace Garden Wind, LLC - Assistant Secretary

Pee Dee Solar Center, LLC - Assistant Secretary

Pee Dee Wetland and Stream Mitigation, LLC - Assistant Secretary

Peetz Logan Interconnect, LLC - Assistant Secretary

Peetz Table Transmission Line, LLC - Assistant Secretary

Peetz Table Wind Energy, LLC - Assistant Secretary

Peetz Table Wind, LLC - Assistant Secretary

Pegasus Energy B, LLC - Assistant Secretary

Pegasus Shared Facilities, LLC - Assistant Secretary

Pegasus Wind A, LLC - Assistant Secretary

Pegasus Wind, LLC - Assistant Secretary

Pennsylvania Windfarms, LLC - Assistant Secretary

Penobscot Wind, LLC - Assistant Secretary

Penta Wind Holding, LLC - Assistant Secretary

Penta Wind, LLC - Assistant Secretary

Perrin Ranch Wind, LLC - Assistant Secretary

Perry County Solar, LLC - Assistant Secretary

Pheasant Run Wind Holdings II, LLC - Assistant Secretary

Pheasant Run Wind Holdings, LLC - Assistant Secretary

Pheasant Run Wind, LLC - Assistant Secretary

Piedmont Solar, LLC - Assistant Secretary

Piedmont Waterhub, LLC - Assistant Secretary

Pima Energy Storage System, LLC - Assistant Secretary

Pinal Central Energy Center Holdings, LLC - Assistant Secretary

Pinal Central Energy Center, LLC - Assistant Secretary

Pine Brooke Class A Holdings, LLC - Assistant Secretary

Pine Brooke Funding, LLC - Assistant Secretary

Pine Brooke, LLC - Assistant Secretary

Pinehurst Solar, LLC - Assistant Secretary

Pinewood Solar, LLC - Assistant Secretary

Pioneer Creek Wind Project, LLC - Assistant Secretary

Gulf Power Company For the Year Ended December 31, 2020

Pioneer Plains Wind Funding, LLC - Assistant Secretary

Pioneer Plains Wind Holdings, LLC - Assistant Secretary

Pioneer Plains Wind, LLC - Assistant Secretary

Pivotal Utility Holdings, Inc. - Vice President & Corporate Secretary

Plains and Eastern Clean Line Oklahoma LLC - Assistant Secretary

Platte Wind, LLC - Assistant Secretary

Pocatello Road LLC - Assistant Secretary

Pocomoke Solar, LLC - Assistant Secretary

Poinsett Solar, LLC - Assistant Secretary

Point Beach Solar, LLC - Assistant Secretary

Ponderosa Gathering, LLC - Assistant Secretary

Ponderosa Wind, LLC - Assistant Secretary

Port Royal Solar, LLC - Assistant Secretary

Porta del Sol Solar, LLC - Assistant Secretary

Poseidon SW Holdings, LLC - Assistant Secretary

Post Wind, LLC - Assistant Secretary

Potomac Solar, LLC - Assistant Secretary

Power Wizard, LLC - Assistant Secretary

Prairie View Wind Holdings, LLC - Assistant Secretary

Pratt Wind, LLC - Assistant Secretary

Prawer Community Solar LLC - Assistant Secretary

Premier Power Solutions, LLC - Assistant Secretary

Pretty Prairie Wind, LLC - Assistant Secretary

Project Vista, Inc. - Assistant Secretary

Proxima Solar Holdings, LLC - Assistant Secretary

Proxima Solar, LLC - Assistant Secretary

Pubnico Point Wind Farm Inc. - Assistant Secretary

PWD & PWP, LLC - Assistant Secretary

PWEC, LLC - Assistant Secretary

Quinebaug Solar, LLC - Assistant Secretary

Quitman Energy Storage, LLC - Assistant Secretary

Quitman II Solar, LLC - Assistant Secretary

Quitman Solar, LLC - Assistant Secretary

Randolph Center Solar, LLC - Assistant Secretary

Reclaim Wind Holdings, LLC - Secretary

Red Bluff Solar, LLC - Assistant Secretary

Red Brick Road, LLC - Assistant Secretary

Red Butte Transmission Line, LLC - Assistant Secretary

Red Butte Wind Holdings, LLC - Assistant Secretary

Red Butte Wind, LLC - Assistant Secretary

Red Deer Solar LP, ULC - Secretary

Red Hill Solar, LLC - Assistant Secretary

Red Mesa Wind Investments, LLC - Assistant Secretary

Red Mesa Wind, LLC - Assistant Secretary

Red Raider Wind Holdings, LLC - Assistant Secretary

Red Raider Wind, LLC - Assistant Secretary

Red River Solar, LLC - Assistant Secretary

Red River Wind Funding, LLC - Assistant Secretary

Red River Wind Holdings, LLC - Assistant Secretary

Red River Wind, LLC - Assistant Secretary

Red Sky Portfolio, LLC - Vice President & Secretary

Red Sky Solar Class A Holdings, LLC - Assistant Secretary

Red Sky Solar Funding, LLC - Assistant Secretary

Red Sky Solar Holdings, LLC - Assistant Secretary

Red Sky Solar, LLC - Assistant Secretary

Gulf Power Company For the Year Ended December 31, 2020

Redwood Meade Midstream MPC, LLC - Assistant Secretary Redwood Meade Pipeline, LLC - Assistant Secretary Redwood Midstream. LLC - Assistant Secretary Redwood Trails Portfolio, LLC - Vice President & Secretary Redwood Trails Wind Holdings, LLC - Assistant Secretary Redwood Trails Wind, LLC - Assistant Secretary Renewable Choice Services, LLC - Assistant Secretary Renewable Portfolio Holdings, LLC - Assistant Secretary Residential Energy Holdings, LLC - Assistant Secretary Resurgence Solar I, LLC - Assistant Secretary Retail Consulting Holdco, LLC - Assistant Secretary Retail Consulting Project Co. 1, LLC - Assistant Secretary Retail Consulting Project Co. 2, LLC - Assistant Secretary Retail Consulting Project Co. 3, LLC - Assistant Secretary RGS Realty Holdings, LLC - Assistant Secretary RGS Realty, LLC - Assistant Secretary Rice Community Solar Two LLC - Assistant Secretary Rising Star Solar Holdings, LLC - Assistant Secretary Rising Star Solar, LLC - Assistant Secretary River Bend Solar, LLC - Assistant Secretary River Road Interests LLC - Assistant Secretary Riverline Energy Center, LLC - Assistant Secretary Roadrunner Solar Portfolio Holdings, LLC - Assistant Secretary Roadrunner Solar Portfolio, LLC - Assistant Secretary Rock County Energy, LLC - Assistant Secretary Rocksdrift Energy Center, LLC - Assistant Secretary Rodeo Wind Class A Holdings, LLC - Assistant Secretary Rodeo Wind Funding, LLC - Assistant Secretary Rodeo Wind Holdings, LLC - Assistant Secretary Rodeo Wind, LLC - Assistant Secretary Rosales Solar Funding, LLC - Assistant Secretary Rosales Solar Holdings, LLC - Assistant Secretary Rosales Solar Partners, LLC - Assistant Secretary Rose Wind Class A Holdings, LLC - Assistant Secretary Rose Wind Funding, LLC - Assistant Secretary Rose Wind Holdings, LLC - Assistant Secretary Rose Wind, LLC - Assistant Secretary Rosmar Class A Funding, LLC - Assistant Secretary Rosmar Class A Holdings, LLC - Assistant Secretary Rosmar Class B Funding, LLC - Assistant Secretary Rosmar Class B Holdings, LLC - Assistant Secretary Rosmar Holdings, LLC - Assistant Secretary Rosmar Portfolio, LLC - Assistant Secretary Roswell Solar Holdings, LLC - Assistant Secretary Roswell Solar, LLC - Assistant Secretary Roundhouse Renewable Energy, LLC - Assistant Secretary Roundhouse Renewables Holdings, LLC - Assistant Secretary Route 66 Solar Energy Center, LLC - Assistant Secretary Route 66 Solar Holdings, LLC - Assistant Secretary Rush Springs Energy Storage, LLC - Assistant Secretary Rush Springs Wind Energy, LLC - Assistant Secretary Rush Springs Wind Expansion, LLC - Assistant Secretary S4 Funding Holdings, LLC - Assistant Secretary S4 Funding, LLC - Assistant Secretary

Saint Solar II, LLC - Assistant Secretary

Gulf Power Company For the Year Ended December 31, 2020

```
Saint Solar, LLC - Assistant Secretary
San Jacinto Solar 14.5, LLC - Assistant Secretary
San Jacinto Solar 5.5. LLC - Assistant Secretary
Sand Hill Energy Center, LLC - Assistant Secretary
Sandy Solar, LLC - Assistant Secretary
Sanford Airport Solar, LLC - Assistant Secretary
SCal Acquisition LLC - Secretary
Schueler Community Solar LLC - Assistant Secretary
Schwinghamer Community Solar LLC - Assistant Secretary
SCP 2 LLC - Assistant Secretary
SCP 23 LLC - Assistant Secretary
SCP 24 LLC - Assistant Secretary
SCP 26 LLC - Assistant Secretary
SCP 27 LLC - Assistant Secretary
SCP 28 LLC - Assistant Secretary
SCP 29 LLC - Assistant Secretary
SCP 3 LLC - Assistant Secretary
SCP 30 LLC - Assistant Secretary
SCP 31 LLC - Assistant Secretary
SCP 35 LLC - Assistant Secretary
SCP 4 LLC - Assistant Secretary
SCP 5 LLC - Assistant Secretary
SCP 7 LLC - Assistant Secretary
Searcy Solar, LLC - Assistant Secretary
Sebree Solar, LLC - Assistant Secretary
SEC Amherst Solar One, LLC - Assistant Secretary
SEC ESSD Solar One, LLC - Assistant Secretary
SEC HSD Solar One, LLC - Assistant Secretary
SEC MC Solar One, LLC - Assistant Secretary
SEC PASD Solar One, LLC - Assistant Secretary
SEC SUSD Solar One, LLC - Assistant Secretary
Seiling Wind Holdings, LLC - Assistant Secretary
Seiling Wind II, LLC - Assistant Secretary
Seiling Wind Interconnection Services, LLC - Assistant Secretary
Seiling Wind Investments, LLC - Assistant Secretary
Seiling Wind Portfolio, LLC - Assistant Secretary
Seiling Wind, LLC - Assistant Secretary
Sentry Solar, LLC - Assistant Secretary
Shafter Solar Holdings, LLC - Assistant Secretary
Shafter Solar Portfolio, LLC - Vice President & Secretary
Shafter Solar SellCo, LLC - Assistant Secretary
Shafter Solar, LLC - Assistant Secretary
Shamrock Wind, LLC - Assistant Secretary
Shaw Creek Funding, LLC - Assistant Secretary
Shaw Creek Investments, LLC - Assistant Secretary
Shaw Creek Solar Holdings, LLC - Assistant Secretary
Shaw Creek Solar, LLC - Assistant Secretary
Sheldon Solar, LLC - Assistant Secretary
Shellman Solar, LLC - Assistant Secretary
Sholes Wind Class A Holdings, LLC - Assistant Secretary
Sholes Wind Funding, LLC - Assistant Secretary
Sholes Wind Holdings, LLC - Assistant Secretary
Sholes Wind Portfolio, LLC - Assistant Secretary
Sholes Wind, LLC - Assistant Secretary
Sidney Solar, LLC - Assistant Secretary
```

Gulf Power Company For the Year Ended December 31, 2020

Siems Community Solar LLC - Assistant Secretary Sierra Solar Funding, LLC - Assistant Secretary Sierra Solar Holdings, LLC - Assistant Secretary Sighten, Inc. - Assistant Secretary Silver Maple Wind, LLC - Assistant Secretary Silver State Solar Power South, LLC - Assistant Secretary Silver State South Solar, LLC - Assistant Secretary Silverline Energy Center, LLC - Assistant Secretary SIP Management, LLC - Assistant Secretary SIP SellCo, LLC - Assistant Secretary Sirius Solar, LLC - Assistant Secretary Skeleton Creek Energy Center, LLC - Assistant Secretary Skeleton Creek Wind, LLC - Assistant Secretary Sky River LLC - Assistant Secretary Sky River Wind Holdings, LLC - Vice President & Secretary Sky River Wind, LLC - Assistant Secretary Skylight Solar, LLC - Assistant Secretary Smart Energy Capital, LLC - Assistant Secretary Solar Holdings Portfolio 12, LLC - Assistant Secretary Solar Holdings SellCo, LLC - Assistant Secretary Solar Round Pond, LLC - Assistant Secretary Solar Star Palo Alto I, LLC - Assistant Secretary Soldier Creek Wind, LLC - Assistant Secretary Sonoran Solar Energy, LLC - Assistant Secretary Sooner Wind, LLC - Assistant Secretary South Lake Solar, LLC - Assistant Secretary South Texas Energy Supply Holdings II, LLC - Secretary South Texas Energy Supply Holdings, LLC - Secretary South Texas Gen-Tie, LLC - Assistant Secretary South Texas Midstream Holdings, LLC - Assistant Secretary South Texas Midstream, LLC - Assistant Secretary South Texas Wind Holdings, LLC - Assistant Secretary Southern Grove Solar, LLC - Assistant Secretary Southland Solar, LLC - Assistant Secretary Southwest Atlanta Energy Storage, LLC - Assistant Secretary Southwest Solar Holdings, LLC - Assistant Secretary Southwest Wind Class A Holdings, LLC - Assistant Secretary Southwest Wind Funding, LLC - Assistant Secretary Southwest Wind, LLC - Assistant Secretary Spade Run, LLC - Assistant Secretary Spencer Solar Farm, LLC - Assistant Secretary Sponsor Holdings, LLC - Assistant Secretary Square Lake Holdings, Inc. - Assistant Secretary SR Wind Holdings, LLC - Vice President & Secretary SSSS Holdings, LLC - Assistant Secretary St. Landry Solar, LLC - Assistant Secretary STAG Mendota Community Solar LLC - Assistant Secretary STAG St. Paul Community Solar LLC - Assistant Secretary Stagecoach-Cassatt Solar, LLC - Assistant Secretary Stallion Solar, LLC - Assistant Secretary Stanton Clean Energy, LLC - Vice President & Assistant Secretary Stark Wind, LLC - Assistant Secretary Stateline Solar, LLC - Assistant Secretary

Steel River Solar, LLC - Assistant Secretary

Steele Flats Wind Project, LLC - Assistant Secretary

Gulf Power Company For the Year Ended December 31, 2020

Sterling Wind Class A Holdings, LLC - Assistant Secretary

Sterling Wind Funding, LLC - Assistant Secretary

Sterling Wind Holdings, LLC - Assistant Secretary

Sterling Wind, LLC - Assistant Secretary

Storey Bend Solar, LLC - Assistant Secretary

Storey Energy Center, LLC - Assistant Secretary

Story County Wind, LLC - Assistant Secretary

Story Wind, LLC - Assistant Secretary

Sturbridge Road Solar Farm, LLC - Assistant Secretary

Stuttgart Solar Holdings, LLC - Assistant Secretary

Stuttgart Solar, LLC - Assistant Secretary

Sugar Creek Solar, LLC - Assistant Secretary

Sullivan Street Investments, Inc. - Assistant Secretary

Sumter County Solar, LLC - Assistant Secretary

Sustainable Water Consultants, LLC - Assistant Secretary

Sustainable Water Holdings LLC - Assistant Secretary

Swaggart Energy Transmission, LLC - Assistant Secretary

Swamp Fox Solar I, LLC - Assistant Secretary

Sweetgrass Solar, LLC - Assistant Secretary

Swift Wind LP, ULC - Secretary

Sycamore Solar, LLC - Assistant Secretary

Sylvie Wind Energy, LLC - Assistant Secretary

Talladega Solar, LLC - Assistant Secretary

Taylor Creek Solar, LLC - Assistant Secretary

TES Cove Solar 23 LLC - Assistant Secretary

TES Sports Solar 23 LLC - Assistant Secretary

TET Holdings, LLC - Assistant Secretary

Texas WaterHub, LLC - Assistant Secretary

Thaleia, LLC - Secretary

Thames Solar LP, ULC - Secretary

Three Waters Wind Farm Holdings, LLC - Assistant Secretary

Three Waters Wind Farm, LLC - Assistant Secretary

Thunder Wolf Energy Center, LLC - Assistant Secretary

Tilton Heights Energy Center, LLC - Assistant Secretary

Timberwolf Wind, LLC - Assistant Secretary

Titan Solar, LLC - Assistant Secretary

Topaz Wind Class A Holdings, LLC - Assistant Secretary

Topaz Wind Funding, LLC - Assistant Secretary

Topaz Wind Holdings, LLC - Assistant Secretary

Topaz Wind, LLC - Assistant Secretary

Torrecillas Interconnection, LLC - Assistant Secretary

Torrecillas Wind Energy, LLC - Assistant Secretary

Torrington Solar One, LLC - Assistant Secretary

Tower Associates, LLC - Assistant Secretary

Toyan Enterprises, LLC - Secretary

Trailblazer Wind Class A Holdings, LLC - Assistant Secretary

Trailblazer Wind Funding, LLC - Assistant Secretary

Trailblazer Wind Holdings, LLC - Assistant Secretary

Trailblazer Wind, LLC - Assistant Secretary

Trans Bay Cable LLC - Secretary

Trans Bay Funding II LLC - Secretary

Transmission Services Holdings LLC - Secretary

Trelina Solar Energy Center, LLC - Assistant Secretary

Trinity Operating (USG), LLC - Assistant Secretary

Trout Lake I Solar LP, ULC - Secretary

Gulf Power Company For the Year Ended December 31, 2020

Trout Lake II Solar LP, ULC - Secretary

Trout Lake III Solar LP, ULC - Secretary Tsuga Pine Wind Holdings, LLC - Assistant Secretary Tsuga Pine Wind, LLC - Assistant Secretary Tuscola Bay Wind, LLC - Assistant Secretary Tuscola Wind II, LLC - Assistant Secretary Tuscola Wind III, LLC - Assistant Secretary Two Creeks Solar Holdings, LLC - Assistant Secretary Two Creeks Solar, LLC - Assistant Secretary U. S. Windpower Transmission Corporation - Assistant Secretary Umatilla Depot Solar, LLC - Assistant Secretary UniEnergy Properties II. LLC - Assistant Secretary United HomeVu Holdings, LLC - Vice President & Secretary United HomeVu Illinois, LLC - Vice President & Secretary United HomeVu Kansas, LLC - Vice President & Secretary United HomeVu Maryland, LLC - Vice President & Secretary United HomeVu Michigan, LLC - Vice President & Secretary United HomeVu Mississippi, LLC - Vice President & Secretary United HomeVu Ohio, LLC - Vice President & Secretary United HomeVu Pennsylvania, LLC - Vice President & Secretary United HomeVu Tennessee, LLC - Vice President & Secretary United HomeVu Texas, LLC - Vice President & Secretary US Marcellus Gas Infrastructure, LLC - Assistant Secretary US Southeastern Gas Infrastructure, LLC - Assistant Secretary USA LNG Holdings, LLC - Assistant Secretary USA RNG Holdings, LLC - Assistant Secretary USG Barnett Midstream I, LLC - Assistant Secretary USG Energy Gas Investment, LLC - Assistant Secretary USG Energy Gas Producer Holdings, LLC - Assistant Secretary USG Midstream Bakken I, LLC - Assistant Secretary USG Midstream Haynesville Sands I, LLC - Assistant Secretary USG Midstream Holdings, LLC - Assistant Secretary USG Midstream Mississippian Lime I, LLC - Assistant Secretary USG Properties Austin Chalk Holdings, LLC - Assistant Secretary USG Properties Austin Chalk I, LLC - Assistant Secretary USG Properties Austin Chalk II, LLC - Assistant Secretary USG Properties Bakken Holdings, LLC - Assistant Secretary USG Properties Bakken I, LLC - Assistant Secretary USG Properties Bakken II, LLC - Assistant Secretary USG Properties Barnett Holdings, LLC - Assistant Secretary USG Properties Barnett II, LLC - Assistant Secretary USG Properties Eagle Ford Holdings, LLC - Assistant Secretary USG Properties Eagle Ford III, LLC - Assistant Secretary USG Properties Eagle Ford IV, LLC - Assistant Secretary USG Properties Granite Wash Holdings, LLC - Assistant Secretary USG Properties Granite Wash I, LLC - Assistant Secretary USG Properties Haynesville Sand I, LLC - Assistant Secretary USG Properties Haynesville Sands Holdings, LLC - Assistant Secretary USG Properties Haynesville, LLC - Assistant Secretary USG Properties Jackfork Holdings, LLC - Assistant Secretary USG Properties Jackfork I, LLC - Assistant Secretary USG Properties Marcellus Holdings, LLC - Assistant Secretary USG Properties Mississippian Lime Holdings, LLC - Assistant Secretary USG Properties Mississippian Lime I, LLC - Assistant Secretary USG Properties Mississippian Lime II, LLC - Assistant Secretary

Gulf Power Company For the Year Ended December 31, 2020

USG Properties Niobrara Holdings, LLC - Assistant Secretary USG Properties Permian Basin Holdings, LLC - Assistant Secretary USG Properties Permian Basin I. LLC - Assistant Secretary USG Properties Permian Basin II, LLC - Assistant Secretary USG Properties Wilcox Holdings, LLC - Assistant Secretary USG Properties Wilcox I, LLC - Assistant Secretary USG Properties Woodford Holdings, LLC - Assistant Secretary USG Properties Woodford I, LLC - Assistant Secretary USG Properties Woodford II. LLC - Assistant Secretary USG Surface Facilities Holdings, LLC - Assistant Secretary USG Surface Facilities I, LLC - Assistant Secretary USG Surface Facilities II, LLC - Assistant Secretary USG Surface Facilities Mississippian Lime I, LLC - Assistant Secretary USG Technology Holdings, LLC - Assistant Secretary USG West Relay, LLC - Assistant Secretary USG Wheatland Pipeline, LLC - Assistant Secretary Usource, Inc. - Assistant Secretary Usource, L.L.C. - Assistant Secretary **USW Land Corporation - Assistant Secretary** Valencia Energy Storage, LLC - Assistant Secretary Valley Farms Solar, LLC - Assistant Secretary Van Epps Solar, LLC - Assistant Secretary Vansycle III Wind, LLC - Assistant Secretary Vaquero Wind Class A Holdings, LLC - Assistant Secretary Vaguero Wind Funding, LLC - Assistant Secretary Vaquero Wind Holdings, LLC - Assistant Secretary Vaquero Wind, LLC - Assistant Secretary Vasco Winds Holdings, LLC - Vice President & Secretary Vasco Winds, LLC - Assistant Secretary Victory Renewables, LLC - Assistant Secretary Virginia WaterHub, LLC - Assistant Secretary W Portsmouth St Solar I, LLC - Assistant Secretary W2 Solar Holdings, LLC - Vice President & Secretary Wadley Solar, LLC - Assistant Secretary Walleye Wind, LLC - Assistant Secretary Wallingford Renewable Energy LLC - Assistant Secretary Washington County Solar, LLC - Assistant Secretary Washington Republic Wind, LLC - Assistant Secretary Watertown Solar One, LLC - Assistant Secretary Watkins Glen Solar Energy Center, LLC - Assistant Secretary Watkins Glen Wind, LLC - Assistant Secretary Watonga Wind, LLC - Assistant Secretary Waymart Wind II, LLC - Assistant Secretary Weatherford Wind, LLC - Assistant Secretary Wessington Springs Wind, LLC - Assistant Secretary Wessington Wind Energy Center, LLC - Assistant Secretary West Branch Wind Project, LLC - Assistant Secretary West Deptford Distributed Solar, LLC - Assistant Secretary West Fork Wind, LLC - Assistant Secretary West Gardner Solar, LLC - Assistant Secretary West Hills Wind, LLC - Assistant Secretary West Memphis Solar, LLC - Assistant Secretary Western Wind Holdings, LLC - Assistant Secretary Westside Solar, LLC - Assistant Secretary

Wheatbelt Wind, LLC - Assistant Secretary

Gulf Power Company For the Year Ended December 31, 2020

Wheatridge East Wind, LLC - Assistant Secretary Wheatridge Interconnection, LLC - Assistant Secretary Wheatridge Solar Energy Center, LLC - Assistant Secretary Wheatridge Wind Energy, LLC - Assistant Secretary Wheatridge Wind Holdings, LLC - Assistant Secretary Wheatridge Wind II, LLC - Assistant Secretary Whiptail Wind, LLC - Assistant Secretary White Butte Wind Project, LLC - Assistant Secretary White Mesa Holdings, LLC - Assistant Secretary White Mesa Wind, LLC - Assistant Secretary White Oak B Company, LLC - Assistant Secretary White Oak Energy Backleverage Holding, LLC - Assistant Secretary White Oak Energy Funding Holding, LLC - Assistant Secretary White Oak Energy Funding, LLC - Assistant Secretary White Oak Energy Holdings, LLC - Assistant Secretary White Oak Energy LLC - Assistant Secretary White Oak Solar, LLC - Assistant Secretary White Pine Solar, LLC - Assistant Secretary White Rose Blanket, LLC - Assistant Secretary Whitehurst Solar, LLC - Assistant Secretary Whitney Point Solar, LLC - Assistant Secretary Wild Plains Wind Project, LLC - Assistant Secretary Wild Prairie Wind Holdings, LLC - Assistant Secretary Wild Prairie Wind, LLC - Assistant Secretary Wildcat Ranch Wind Project, LLC - Assistant Secretary Wildflower Wind Class A Holdings, LLC - Assistant Secretary Wildflower Wind Funding, LLC - Assistant Secretary Wildflower Wind Holdings, LLC - Assistant Secretary Wildflower Wind Portfolio, LLC - Assistant Secretary Wildflower Wind, LLC - Assistant Secretary Wildwood Solar, LLC - Assistant Secretary Willow Creek Wind Project, LLC - Assistant Secretary Wilmot Energy Center, LLC - Assistant Secretary Wilsonville Solar, LLC - Assistant Secretary Wilton Wind Energy I, LLC - Assistant Secretary Wilton Wind Energy II, LLC - Assistant Secretary Wilton Wind II, LLC - Assistant Secretary Wilton Wind IV, LLC - Assistant Secretary Winchendon Energy Center, LLC - Assistant Secretary Wind Holdings, Inc. - Assistant Secretary WindCo LLC - Assistant Secretary Windpower Partners 1993, LLC - Assistant Secretary Windpower Partners 1994, LLC - Assistant Secretary Winslow Solar, LLC - Assistant Secretary Wisteria Solar, LLC - Assistant Secretary Wolf Creek Wind Energy, LLC - Assistant Secretary Wolf Ridge Wind Energy, LLC - Assistant Secretary Wolf Ridge Wind, LLC - Assistant Secretary Wooden Horse, LLC - Assistant Secretary Woods Wind Class A Holdings, LLC - Assistant Secretary Woods Wind Funding, LLC - Assistant Secretary Woods Wind Holdings, LLC - Assistant Secretary Woods Wind, LLC - Assistant Secretary Woodward Mountain Wind, LLC - Assistant Secretary

WPP 1993 Holdings, LLC - Vice President & Secretary

Gulf Power Company For the Year Ended December 31, 2020

WSGP Gas Producing (Arkoma), LLC - Assistant Secretary

WSGP Gas Producing, LLC - Assistant Secretary

Wyman Cape Holdings, LLC - Assistant Secretary

Yellow House Solar, LLC - Assistant Secretary

Yellow Pine Energy Center I, LLC - Assistant Secretary

Yellow Pine Energy Center II, LLC - Assistant Secretary

Yellow Pine Energy Center III, LLC - Assistant Secretary

Yellow Pine Solar, LLC - Assistant Secretary

York Energy Center, LLC - Assistant Secretary

Youland Solar Barrel, LLC - Assistant Secretary

Zapata Wind Energy, LLC - Assistant Secretary

Zephyrus Wind LP, ULC - Secretary

Zion Solar, LLC - Assistant Secretary

ZNE Energy Storage, LLC - Assistant Secretary

Maltz Jupiter Theater (a non-profit charity) - Trustee (1001 East Indiantown Road, Jupiter, FL 33477)

Silagy, Eric E. - Director

Florida Power & Light Company - Director, President and Chief Executive Officer

NextEra Energy Foundation, Inc. - Director, President and Treasurer

Enterprise Florida, Inc. - Director (800 N. Magnolia Ave, Suite 1100, Orlando, FL 32803)

Florida Chamber of Commerce - Director (136 S. Bronough Street, Tallahassee, FL 32301)

The Florida Council of 100, Inc. – Director (400 North Tampa Street, Suite 1010, Tampa, FL 33602)

State University System of Florida – Board of Governors (325 West Gaines Street, Suite 1614 Tallahassee, FL 32399)

U.S. Chamber of Commerce – Director (1615 H Street, NW, Washington, DC 20062)

Kujawa, Rebecca J. - Director

700 Universe, LLC - Vice President and Chief Financial Officer

Contra Costa Capital, LLC - Vice President

EFH Merger Co., LLC - Chief Financial Officer

Florida Power & Light Company - Director, Executive Vice President, Finance and Chief Financial Officer

FPL Historical Museum, Inc. - Vice President

FPL Recovery Funding LLC - President

KPB Financial Corp. - President

MBWGD Holdings, LLC - Vice President

MBWGD Investments, LLC - Vice President

Mendocino Capital, LLC - Vice President

NextEra Energy Capital Holdings, Inc. - Director; Senior Vice President, Finance & Chief Financial Officer

NextEra Energy Equity Partners GP, LLC - Chief Financial Officer

NextEra Energy Foundation, Inc. - Director; Vice President

NextEra Energy Operating Partners GP, LLC - Vice President

NextEra Energy Partners GP. Inc. - Director: Chief Financial Officer

NextEra Energy Partners, LP - Director; Chief Financial Officer

NextEra Energy, Inc. - Executive Vice President, Finance and Chief Financial Officer

Bowline Products, Inc. - Director (19080 Loxahatchee River Road, Jupiter, FL 33458)

Nuclear Electric Insurance Limited – Director (1201 N. Market Street Suite 1100 Wilmington, DE)

Business Contracts with Officers, Directors and Affiliates

Gulf Power Company For the Year Ended December 31, 2020

List all contracts, agreements, or other business arrangements* entered into during the calendar year (other than compensation-related to position with respondent) between the respondent and each officer and director listed in Part 1 of the Executive Summary. In addition, provide the same information with respect to professional services for each firm, partnership, or organization with which the officer or director is affiliated.

Note: * Business agreement, for this schedule, shall mean any oral or written business deal which binds the concerned parties for products or services during the reporting year or future years.

| Name of Officer or Director | Name and Address of Affiliated Entity | Amount | Identification of Product or Service | | | | | | | | |
|---|--|---------------------------|---|--|--|--|--|--|--|--|--|
| 5. 255.5. | | | | | | | | | | | |
| | | | | | | | | | | | |
| | | | | | | | | | | | |
| | | | | | | | | | | | |
| No such contracts, agreements or other business arrangements to report. | | | | | | | | | | | |
| | | | | | | | | | | | |
| | | | | | | | | | | | |
| | | | | | | | | | | | |
| | | | | | | | | | | | |
| | | | | | | | | | | | |
| | | | | | | | | | | | |
| | | | | | | | | | | | |
| | | | | | | | | | | | |
| | | | | | | | | | | | |
| | | | | | | | | | | | |
| | | | | | | | | | | | |
| | | | | | | | | | | | |
| | | | | | | | | | | | |
| Note: The above listing | l excludes contributions, pay | l ments to educational | l I institutions, hospitals and | | | | | | | | |
| industry associa | | | 3 for disclosure of diversification | | | | | | | | |
| activity. | | | | | | | | | | | |
| | | | | | | | | | | | |
| | | | | | | | | | | | |
| | | | | | | | | | | | |

Reconciliation of Gross Operating Revenues Annual Report versus Regulatory Assessment Fee Return

Company: Gulf Power Company

For the Year Ended December 31, 2020

For the current year, reconcile the gross operating revenues as reported on Page 300 of this report with the gross operating revenues as reported on the utility's regulatory assessment fee return. Explain and justify any differences between the reported gross operating revenues in column (h).

| _ | | | differences between the reported gross operating revenues in column (n). | | | | | | | | | | | | | | |
|---|------|--|--|-----------------|----------------|------------------|---------------------|-----------------|------------|-----------------|-------------|------------------|----------|---------------------|-----------|------------|--|
| | | (a) | | (b) | (c) | | (d) | | (e) | | (f) | | (g) | | (h) | | |
| | | | | Gross Operating | Interstate and | | Adjusted Intrastate | | | Gross Operating | | Interstate and | | Adjusted Intrastate | | | |
| | Line | Description | | Revenues per | | Sales for Resale | | Gross Operating | | Revenues per | | Sales for Resale | | Gross Operating | | Difference | |
| | No. | | | Page 300 | Adjustments | | Revenues | | RAF Return | | Adjustments | | Revenues | | (d) - (g) | | |
| | 1 | Total Sales to Ultimate Customers (440-446, 448) | \$ | 1,233,113,340 | \$ | - | \$ | 1,233,113,340 | \$ | 1,233,060,730 | \$ | - | \$ | 1,233,060,730 | \$ | 52,610 | |
| | 2 | Sales for Resale (447) | \$ | 76,331,687 | \$ | 64,177,190 | \$ | 12,154,497 | \$ | 76,331,687 | \$ | 64,177,190 | \$ | 12,154,497 | \$ | - | |
| | 3 | Total Sales of Electricity | \$ | 1,309,445,027 | \$ | 64,177,190 | \$ | 1,245,267,837 | \$ | 1,309,392,417 | \$ | 64,177,190 | \$ | 1,245,215,227 | \$ | 52,610 | |
| | 4 | Provision for Rate Refunds (449.1) | \$ | - | \$ | - | \$ | - | \$ | - | \$ | - | \$ | - | \$ | - | |
| , | 5 | Total Net Sales of Electricity | \$ | 1,309,445,027 | \$ | 64,177,190 | \$ | 1,245,267,837 | \$ | 1,309,392,417 | \$ | 64,177,190 | \$ | 1,245,215,227 | \$ | 52,610 | |
| | 6 | Total Other Operating Revenues (450-456) | \$ | 86,516,556 | \$ | 6,558,593 | \$ | 79,957,963 | \$ | 86,454,970 | \$ | 6,558,593 | \$ | 79,896,377 | \$ | 61,586 | |
| | 7 | Other (Specify) | | | | | | | | | | | | | | | |
| | 8 | | | | | | | | | | | | | | | | |
| | 9 | | | | | | | | | | | | | | | | |
| | | | | | | | | | | | | | | | | | |
| | 10 | Total Gross Operating Revenues | \$ | 1,395,961,583 | \$ | 70,735,784 | \$ | 1,325,225,800 | \$ | 1,395,847,387 | \$ | 70,735,784 | \$ | 1,325,111,603 | \$ | 114,197 | |

Notes:

"Total Sales to Ultimate Customers" is \$1,233,113,340 on Page 300. The variance between that amount and the "Total Sales to Ultimate Customers" on the regulatory assessment fee return is caused by a reclass of \$52,610 for FERC reporting.

"Total Other Operating Revenues" is \$86,516,556 on Page 300. The variance between that amount and the "Total Other Operating Revenues" on the regulatory assessment fee return is caused by a reclass of \$61,586 for FERC reporting.

"Total Gross Operating Revenues" in Page 300 does not tie to "Total Gross Operating Revenues" in the regulatory assessment fee return by \$114,197 due to FERC reclass adjustment.

Analysis of Diversification Activity Changes in Corporate Structure

Gulf Power Company For the Year Ended December 31, 2020

| ENTITIES FORMED | | | | | | | | | | |
|------------------------|---|----------------------|---|--------------|--|--|--|--|--|--|
| DATE | ENTITY | JURISDICTION | OWNER | % OWNED | | | | | | |
| 1/7/2020 | NextEra Energy Solar Development, LLC | Delaware | ESI Energy, LLC | 100% | | | | | | |
| 1/7/2020 | Gila Holdings, LLC | Delaware | ESI Energy, LLC | 100% | | | | | | |
| 1/7/2020 | Zion Solar, LLC | Delaware | ESI Energy, LLC | 100% | | | | | | |
| 1/7/2020 | DG New York CS II, LLC | Delaware | DG 1 Acquisition Co., LLC | 100% | | | | | | |
| 1/8/2020 | DG Maine CS, LLC | Delaware | DG 1 Acquisition Co., LLC | 100% | | | | | | |
| 1/10/2010 | DG Minnesota CS II, LLC | Delaware | DG 1 Acquisition Co., LLC | 100% | | | | | | |
| 1/10/2020 | DG Oregon CS I, LLC | Delaware | DG 1 Acquisition Co., LLC | 100% | | | | | | |
| 1/14/2020 | Pegasus Wind A, LLC | Delaware | Pegasus Wind, LLC | 100% | | | | | | |
| 1/14/2020 | Pegasus Energy B, LLC | Delaware | Pegasus Wind, LLC | 100% | | | | | | |
| 1/14/2020 | Flat Fork Solar, LLC | Delaware | ESI Energy, LLC | 100% | | | | | | |
| 1/17/2020 | DG Connecticut Solar II, LLC | Delaware | DG Northeast 1, LLC | 100% | | | | | | |
| 1/24/2020 | Pegasus Shared Facilities, LLC | Delaware | Pegasus Wind, LLC | 100% | | | | | | |
| 1/27/2020 | Fairfield Solar II, LLC | Delaware | ESI Energy, LLC | 100% | | | | | | |
| 1/30/2020 | DG Central NJ Solar, LLC | Delaware | DG MAC I, LLC | 100% | | | | | | |
| 1/31/2020 | McCoy Energy Storage, LLC | Delaware | ESI Energy, LLC | 100% | | | | | | |
| 1/31/2020 | Blythe Energy Storage II, LLC | Delaware | ESI Energy, LLC | 100% | | | | | | |
| 1/31/2020 | Blythe Energy Storage III, LLC | Delaware | ESI Energy, LLC | 100% | | | | | | |
| 2/13/2020 | Peetz Table Wind, LLC | Delaware | Woods Wind Class A Holdings, LLC | 100% | | | | | | |
| 2/13/2020 | Woods Wind Class A Holdings, LLC | Delaware | Woods Wind Holdings, LLC | 100% | | | | | | |
| 2/13/2020 | Woods Wind Holdings, LLC | Delaware | Woods Wind Funding, LLC | 100% | | | | | | |
| 2/19/2020 | Buena Vista Energy Center II, LLC | Delaware | ESI Energy, LLC | 100% 100% | | | | | | |
| 3/13/2020 3/16/2020 | Bay Area Transmission Holdings, LLC High Banks Wind, LLC | Delaware Delaware | NextEra Energy Transmission, LLC ESI Energy, LLC | 100% | | | | | | |
| 4/3/2020 | Bluestar Solar, LLC | Delaware | ESI Energy, LLC | 100% | | | | | | |
| 4/3/2020 | Greenbrier Solar, LLC | Delaware | ESI Energy, LLC | 100% | | | | | | |
| 4/3/2020 | Ivy Solar, LLC | Delaware | ESI Energy, LLC | 100% | | | | | | |
| 4/3/2020 | New Salem Wind Project, LLC | Delaware | ESI Energy, LLC | 100% | | | | | | |
| 4/3/2020 | Sandy Solar, LLC | Delaware | ESI Energy, LLC | 100% | | | | | | |
| 4/7/2020 | Sebree Solar, LLC | Delaware | ESI Energy, LLC | 100% | | | | | | |
| 4/7/2020 | DG New York CS III, LLC | Delaware | DG 1 Acquisition Co., LLC | 100% | | | | | | |
| 4/8/2020 | DG Northeast 2020 Holdings, LLC | Delaware | DG 1 Acquisition Co., LLC | 100% | | | | | | |
| 4/8/2020 | Sand Hill Energy Center, LLC | Delaware | ESI Energy, LLC | 100% | | | | | | |
| 4/9/2020 | York Energy Center, LLC | Delaware | ESI Energy, LLC | 100% | | | | | | |
| 4/9/2020 | Yellow Pine Energy Center I, LLC | Delaware | ESI Energy, LLC | 100% | | | | | | |
| 4/9/2020 | Yellow Pine Energy Center II, LLC | Delaware | ESI Energy, LLC | 100% | | | | | | |
| 4/9/2020 | Yellow Pine Energy Center III, LLC | Delaware | ESI Energy, LLC | 100% | | | | | | |
| 4/9/2020 | Chickadee Energy Center, LLC | Delaware | ESI Energy, LLC | 100% | | | | | | |
| 4/9/2020 | Declaration Energy Center, LLC | Delaware | ESI Energy, LLC | 100% | | | | | | |
| 4/13/2020 | Grant County Solar Holdings, LLC | Delaware | ESI Energy, LLC | 100% | | | | | | |
| 4/15/2020 | Timberwolf Wind, LLC | Delaware | ESI Energy, LLC | 100% | | | | | | |
| 4/15/2020 | Twin Wind, LLC | Delaware | ESI Energy, LLC | 100% | | | | | | |
| 4/21/2020 | Beargrass Wind Class A Holdings, LLC | Delaware | ESI Energy, LLC | 100% | | | | | | |
| 4/21/2020 | Beargrass Wind, LLC | Delaware | Beargrass Wind Class A Holdings, LLC | 100% | | | | | | |
| 4/21/2020 | Minco Wind I, LLC | Delaware | Beargrass Wind Class A Holdings, LLC | 100% | | | | | | |
| 4/21/2020 | Weatherford Wind, LLC | Delaware | Beargrass Wind Class A Holdings, LLC | 100% | | | | | | |
| 4/21/2020 | High Majestic Wind I, LLC | Delaware | Beargrass Wind Class A Holdings, LLC | 100% | | | | | | |
| 4/30/2020 | Blythe Energy Storage 110, LLC | Delaware | ESI Energy, LLC | 100% | | | | | | |
| 4/30/2020 | West Memphis Solar II, LLC | Delaware | ESI Energy, LLC | 100% | | | | | | |
| 5/7/2020 | Renewable Portfolio Holdings, LLC | Delaware | ESI Energy, LLC | 100% | | | | | | |
| 5/7/2020 | SIP SellCo, LLC | Delaware | Renewable Portfolio Holdings, LLC USG Midstream Holdings, LLC | 100% | | | | | | |
| 5/8/2020 5/8/2020 | Caddeaux Gathering, LLC Grayhawk Wind Holdings, LLC | Delaware Delaware | ESI Energy, LLC | 100% 100% | | | | | | |
| 5/8/2020 | Grayhawk Wind Class A Holdings, LLC | Delaware | Grayhawk Wind Holdings, LLC | 100% | | | | | | |
| 5/8/2020 | Grayhawk Wind, LLC | Delaware | Grayhawk Wind Class A Holdings, LLC | 100% | | | | | | |
| 5/8/2020 | Gray County Wind, LLC | Delaware | Grayhawk Wind, LLC | 100% | | | | | | |
| 5/8/2020 | Oliver Wind I, LLC | Delaware | Grayhawk Wind, LLC | 100% | | | | | | |
| 5/15/2020 | DG Fuel Cell, LLC | Delaware | DG 1, LLC | 100% | | | | | | |
| 5/15/2020 | Borderlands Wind Holdings, LLC | Delaware | Borderlands Wind, LLC | 100% | | | | | | |
| 5/18/2020 | Rose Wind Funding, LLC | Delaware | ESI Energy, LLC | 100% | | | | | | |
| 5/18/2020 | Rose Wind Holdings, LLC | Delaware | Rose Wind Funding, LLC | 100% | | | | | | |
| 5/18/2020 | Rose Wind Class A Holdings, LLC | Delaware | Rose Wind Holdings, LLC | 100% | | | | | | |
| 5/18/2020 | Rose Wind, LLC | Delaware | Rose Wind Class A Holdings, LLC | 100% | | | | | | |
| 5/18/2020 | Cerro Gordo Wind, LLC | Delaware | Rose Wind, LLC | 100% | | | | | | |
| 5/28/2020 | Dunns Bridge Holdings, LLC | Delaware | ESI Energy, LLC | 100% | | | | | | |
| 5/28/2020 | Golden Plains, LLC | Delaware | Golden Plains Class A Holdings, LLC | 100% | | | | | | |
| 5/28/2020 | Golden Plains Funding, LLC | Delaware | NextEra Energy Partners Acquisitions, LLC | 100% | | | | | | |
| 5/28/2020 | Golden Plains Class A Holdings, LLC | Delaware | Golden Plains Funding, LLC | 100% | | | | | | |
| 5/28/2020 | Northern Colorado Wind Energy Center II, LLC | Delaware | Golden Plains, LLC | 100% | | | | | | |
| 6/8/2020 | Silverline Energy Center, LLC | Delaware | ESI Energy, LLC | 100% | | | | | | |
| 6/8/2020 | Rocksdrift Energy Center, LLC | Delaware | ESI Energy, LLC | 100% | | | | | | |
| 6/8/2020 6/9/2020 | Riverline Energy Center, LLC Crow Creek Solar, LLC | Delaware Delaware | ESI Energy, LLC Proxima Solar Holdings, LLC | 100% 100% | | | | | | |
| 6/10/2020 | White Mesa Holdings, LLC | Delaware | ESI Energy, LLC | 100% | | | | | | |
| 6/15/2020 | Green River Solar, LLC | Delaware | ESI Energy, LLC | 100% | | | | | | |
| 6/15/2020 | Brickyard Solar, LLC | Delaware | ESI Energy, LLC | 100% | | | | | | |
| 6/15/2020 | Cedar Springs Wind IV, LLC | Delaware | ESI Energy, LLC | 100% | | | | | | |
| 6/16/2020 | Northern Colorado Interconnect, LLC | Delaware | Northern Colorado Wind Energy Center, LLC | 50% | | | | | | |
| | | | Northern Colorado Wind Energy Center II, LLC | 50% | | | | | | |
| 6/24/2020 | Wolf Ridge Wind Energy, LLC | Delaware | Beargrass Wind Class A Holdings, LLC | 100% | | | | | | |
| 6/24/2020 | Clover Creek Holdings, LLC | Delaware | ESI Energy, LLC | 100% | | | | | | |
| 6/30/2020 | Cavalry Energy Center, LLC | Delaware | ESI Energy, LLC | 100% | | | | | | |
| 7/8/2020 | Steel River Solar, LLC | Delaware | ESI Energy, LLC | 100% | | | | | | |
| 7/9/2020 | Valley Farms Solar, LLC | Delaware | ESI Energy, LLC | 100% | | | | | | |
| 7/13/2020 | Silver Maple Wind, LLC | Delaware | ESI Energy, LLC | 100% | | | | | | |
| 7/13/2020 | Marmaton Wind I, LLC | Delaware | ESI Energy, LLC | 100% | | | | | | |
| 7/13/2020 | Marmaton Wind II, LLC | Delaware | ESI Energy, LLC | 100% | | | | | | |
| | | | | | | | | | | |

| 7/22/2020 | Data Center Investments, LLC | Delaware | ESI Energy, LLC | 100% |
|------------|--|----------|---|--------|
| 7/23/2020 | Beargrass Wind Holdings, LLC | Delaware | ESI Energy, LLC | 100% |
| 7/23/2020 | Cavalry Energy Center Holdings, LLC | Delaware | ESI Energy, LLC | 100% |
| 7/23/2020 | Dunns Bridge Solar Center, LLC | Delaware | Dunns Bridge Holdings, LLC | 100% |
| 7/23/2020 | Dunns Bridge Holdings II, LLC | Delaware | ESI Energy, LLC | 100% |
| 7/24/2020 | Sponsor Holdings, LLC | Delaware | ESI Energy, LLC | 100% |
| 7/24/2020 | Rodeo Wind Funding, LLC | Delaware | ESI Energy, LLC | 100% |
| 7/24/2020 | Rodeo Wind Holdings, LLC | Delaware | Rodeo Wind Funding, LLC | 100% |
| 7/24/2020 | Rodeo Wind Class A Holdings, LLC | Delaware | Rodeo Wind Holdings, LLC | 100% |
| 7/24/2020 | Rodeo Wind, LLC | Delaware | | |
| | | | Rodeo Wind Class A Holdings, LLC | 100% |
| 7/28/2020 | Dunns Bridge Energy Storage, LLC | Delaware | Dunns Bridge Holdings II, LLC | 100% |
| 8/7/2020 | United HomeVu Kansas, LLC | Delaware | United HomeVu Holdings, LLC | 100% |
| 8/7/2020 | United HomeVu Maryland, LLC | Delaware | United HomeVu Holdings, LLC | 100% |
| 8/7/2020 | United HomeVu Michigan, LLC | Delaware | United HomeVu Holdings, LLC | 100% |
| 8/7/2020 | United HomeVu Mississippi, LLC | Delaware | United HomeVu Holdings, LLC | 100% |
| 8/7/2020 | United HomeVu Tennessee, LLC | Delaware | United HomeVu Holdings, LLC | 100% |
| 8/10/2020 | DG Virginia CS, LLC | Delaware | DG 1 Acquisition Co., LLC | 100% |
| | | | Bright Wind Funding, LLC | |
| 8/12/2020 | Bright Wind Holdings, LLC | Delaware | 0 | 100% |
| 8/12/2020 | Bright Wind Funding, LLC | Delaware | ESI Energy, LLC | 100% |
| 8/12/2020 | Bright Wind Class A Holdings, LLC | Delaware | Bright Wind Holdings, LLC | 100% |
| 8/12/2020 | Bright Wind, LLC | Delaware | Bright Wind Class A Holdings, LLC | 100% |
| 8/12/2020 | DG Meridian Solar, LLC | Delaware | DG 1 Acquisition Co., LLC | 100% |
| 8/14/2020 | PNR Wind Holdings, LLC | Delaware | ESI Energy, LLC | 100% |
| 8/14/2020 | Kontiki Holdings, LLC | Delaware | ESI Energy, LLC | 100% |
| 8/14/2020 | Northwest Wind Holdings, LLC | Delaware | ESI Energy, LLC | 100% |
| 8/14/2020 | | Delaware | ESI Energy, LLC | 100% |
| | Reclaim Wind Holdings, LLC | | | |
| 8/14/2020 | DG Build Transfer Holdings, LLC | Delaware | DG 1, LLC | 100% |
| 8/14/2020 | DG Blooming Grove Solar, LLC | Delaware | DG Build Transfer Holdings, LLC | 100% |
| 8/17/2020 | DG VEMV, LLC | Delaware | DG 1 Acquisition Co., LLC | 100% |
| 8/18/2020 | Desert Peak Energy Storage I, LLC | Delaware | ESI Energy, LLC | 100% |
| 8/17/2020 | Desert Peak Energy Storage II, LLC | Delaware | ESI Energy, LLC | 100% |
| 8/17/2020 | Desert Peak Energy Storage III, LLC | Delaware | ESI Energy, LLC | 100% |
| 8/20/2020 | DG Spartan Solar, LLC | Delaware | DG MAC 1, LLC | 100% |
| 8/20/2020 | | Delaware | Wheatridge Wind Holdings, LLC | 100% |
| | Wheatridge East Wind, LLC | | | |
| 8/20/2020 | Wheatridge Interconnection, LLC | Delaware | Wheatridge Solar Energy Center, LLC | 7.04% |
| | | | Wheatridge Wind Holdings, LLC | 64.79% |
| | | | Wheatridge Wind II, LLC | 28.17% |
| 8/21/2020 | Poseidon SW Holdings, LLC | Delaware | DG 1, LLC | 100% |
| 8/27/2020 | SIP Management, LLC | Delaware | ESI Energy, LLC | 100% |
| 8/31/2020 | Blue Indigo Solar, LLC | Delaware | ESI Energy, LLC | 100% |
| 9/21/2020 | Harquahala Flats Holdings, LLC | Delaware | ESI Energy, LLC | 100% |
| | | | •• | |
| 9/23/2020 | Arlington Energy Center III, LLC | Delaware | ESI Energy, LLC | 100% |
| 9/24/2020 | DG Rodeo Solar, LLC | Delaware | DG West 1, LLC, | 100% |
| 9/25/2020 | South Texas Energy Supply Holdings, LLC | Delaware | NextEra Energy Marketing, LLC | 100% |
| 9/25/2020 | South Texas Energy Supply Holdings II, LLC | Delaware | NextEra Energy Marketing, LLC | 100% |
| 9/25/2020 | Palms Holdings, LLC | Delaware | NextEra Energy Capital Holdings, Inc. | 100% |
| | | | | |
| 9/25/2020 | Palms Bridge Investments, LLC | Delaware | Palms Portfolio Holdings, LLC | 100% |
| 9/25/2020 | Project Vista, Inc. | Delaware | DG Residential Acquisition Co., LLC | 100% |
| 9/29/2020 | Bluebell Solar Holdings II, LLC | Delaware | Bluebell Solar Funding II, LLC | 100% |
| 9/29/2020 | Bluebell Solar Class A Holdings II, LLC | Delaware | Bluebell Solar Holdings II, LLC | 100% |
| 9/29/2020 | Bluebell Solar Funding II, LLC | Delaware | ESI Energy, LLC | 100% |
| 9/30/2020 | Southwest Atlanta Energy Storage, LLC | Delaware | Energy Storage Projects (Utility), LLC | 100% |
| 10/2/2020 | Quitman Energy Storage, LLC | Delaware | Energy Storage Projects (Utility), LLC | 100% |
| 10/5/2020 | Safanad NEER Data Center LLC | Delaware | Data Center Investments, LLC | 85% |
| | | | | |
| 10/14/2020 | DG Mobility Holdings, LLC | Delaware | DG 1, LLC | 100% |
| 10/14/2020 | NextEra Energy Qualified Opportunity Fund III, LLC | Delaware | ESI Energy, LLC | 99% |
| | | | NextEra QOF Holdco, LLC | 1% |
| 10/15/2020 | Blue Summit I Wind, LLC | Delaware | Beargrass Wind Class A Holdings, LLC | 100% |
| 10/22/2020 | Blue Iris Wind Holdings, LLC | Delaware | ESI Energy, LLC | 100% |
| 10/22/2020 | Blue Iris Wind, LLC | Delaware | Blue Iris Wind Holdings, LLC | 100% |
| 11/9/2020 | DG West Valley Holdings, LLC | Delaware | DG 1 Acquisition Co., LLC | 100% |
| 11/12/2020 | DG New York CS IV, LLC | Delaware | DG New York CS, LLC | 100% |
| 11/12/2020 | USA RNG Holdings, LLC | Delaware | NextEra Energy Marketing, LLC | 100% |
| 11/16/2020 | | Delaware | | |
| | Great Prairie Wind, LLC | | ESI Energy, LLC | 100% |
| 11/17/2020 | DG Portfolio Acquisition, LLC | Delaware | DG 1, LLC | 100% |
| 11/19/2020 | Resurgence Solar I, LLC | Delaware | ESI Energy, LLC | 100% |
| 11/20/2020 | DG Linear West I, LLC | Delaware | Linear DG, LLC | 100% |
| 11/20/2020 | Nutmeg Solar Funding, LLC | Delaware | ESI Energy, LLC | 100% |
| 11/20/2020 | Nutmeg Solar Holdings, LLC | Delaware | ESI Energy, LLC | 100% |
| 11/23/2020 | Descendant Ranch Energy Center, LLC | Delaware | ESI Energy, LLC | 100% |
| 12/8/2020 | Edmondson Ranch Wind Holdings, LLC | Delaware | ESI Energy, LLC | 100% |
| 12/8/2020 | Moss Creek Solar, LLC | Delaware | ESI Energy, LLC | 100% |
| 12/9/2020 | Sky River Wind Holdings, LLC | | | |
| | | Delaware | ESI Energy, LLC | 100% |
| 12/9/2020 | SR Wind Holdings, LLC | Delaware | ESI Energy, LLC | 100% |
| 12/9/2020 | Vasco Winds Holdings, LLC | Delaware | ESI Energy, LLC | 100% |
| 12/9/2020 | Bayhawk Wind Portfolio, LLC | Delaware | NextEra Energy Partners Acquisitions, LLC | 100% |
| 12/10/2020 | W2 Solar Holdings, LLC | Delaware | ESI Energy, LLC | 100% |
| 12/10/2020 | HW CA Holdings, LLC | Delaware | ESI Energy, LLC | 100% |
| 12/10/2020 | Montezuma Wind Holdings II, LLC | Delaware | ESI Energy, LLC | 100% |
| 12/10/2020 | McCoy CA I, LLC | Delaware | Solar Holdings SellCo, LLC | 100% |
| | | | | |
| 12/10/2020 | McCoy CA II, LLC | Delaware | NextEra Energy Partners Solar Acquisitions, LLC | 100% |
| 12/11/2020 | Redwood Trails Portfolio, LLC | Delaware | ESI Energy, LLC | 100% |
| 12/11/2020 | WPP 1993 Holdings, LLC | Delaware | ESI Energy, LLC | 100% |
| 12/11/2020 | Shafter Solar Portfolio, LLC | Delaware | NextEra Energy US Partners Holdings, LLC | 100% |
| 12/11/2020 | Adelanto CA I, LLC | Delaware | Solar Holdings SellCo, LLC | 100% |
| 12/11/2020 | Adelanto CA II, LLC | Delaware | NextEra Energy Partners Solar Acquisitions, LLC | 100% |
| 12/11/2020 | Red Sky Portfolio, LLC | Delaware | ESI Energy, LLC | 100% |
| 12/11/2020 | Blythe Portfolio, LLC | Delaware | ESI Energy, LLC | 100% |
| | | | | |
| 12/11/2020 | Blythe Portfolio II, LLC | Delaware | ESI Energy, LLC | 100% |
| 12/11/2020 | Bright Wind Portfolio, LLC | Delaware | Bright Wind Holdings, LLC | 100% |
| 12/14/2020 | Shamrock Wind, LLC | Delaware | ESI Energy, LLC | 100% |
| 12/17/2020 | Harmony Florida Solar II, LLC | Delaware | ESI Energy, LLC | 100% |
| 12/17/2020 | Storey Bend Solar, LLC | Delaware | ESI Energy, LLC | 100% |
| | | | | |

| 12/17/2020 | DG New Mexico CS, LLC | Delaware | DG 1 Acquisition Co., LLC | 100% |
|--------------------------|--|---|--|----------------------------------|
| 12/21/2020 | Green Power CA Holdings, LLC | Delaware | ESI Energy, LLC | 100% |
| 12/22/2020 | DG New Jersey MSP CS, LLC | Delaware | DG New Jersey CS, LLC | 100% 100% |
| 12/22/2020 12/22/2020 | DG New Jersey THP Rooftop CS, LLC DG New Jersey K Int Rooftop CS, LLC | Delaware Delaware | DG New Jersey CS, LLC DG New Jersey CS, LLC | 100% |
| 12/28/2020 | DG H2CA, LLC | Delaware | DG Hydrogen, LLC | 100% |
| 12/28/2020 | DG Hydrogen, LLC | Delaware | DG 1, LLC | 100% |
| 12/29/2020 | Solar Holdings Portfolio 12, LLC | Delaware | ESI Energy, LLC | 100% |
| 12/29/2020 | Blue Iris Wind Portfolio, LLC | Delaware | ESI Energy, LLC | 100% |
| ACQUISITION | ONS | | | |
| DATE | ENTITY | STATE OF FORMATION | OWNER | % OWNED |
| 1/24/2020 | North Brunswick Solar LLC | New Jersey | DG MAC 1, LLC | 100% |
| 2/18/2020 3/19/2020 | Wild Plains Wind Project, LLC Wallingford Renewable Energy LLC | Delaware Delaware | Hope Energy Center, LLC DG LF Portfolio 2020, LLC | 100% 100% |
| 3/26/2020 | Caldwell Solar 1, LLC | Delaware | DG 1 Acquisition Co., LLC | 100% |
| 3/27/2020 | Rice Community Solar Two LLC | Minnesota | DG 1 Acquisition Co., LLC | 100% |
| 4/24/2020 | Sturbridge Road Solar Farm, LLC | Delaware | DG Northeast 2020 Holdings, LLC | 100% |
| 4/28/2020 | SCP 24 LLC | Delaware | DG 1 Acquisition Co., LLC | 100% |
| 4/28/2020 | Spencer Solar Farm, LLC | Delaware | DG Massachusetts Solar, LLC | 100% |
| 5/1/2020 | Home Warranty of the Midwest, Inc. | lowa | United HomeVu Holdings, LLC | 100% |
| 5/18/2020 6/2/2020 | CCUA Solar LLC Youland Solar Barrel, LLC | New Jersey Maine | DG MAC 1, LLC DG Maine CS, LLC | 100% 100% |
| 6/9/2020 | Orbit Bloom Energy, LLC | Delaware | DG Fuel Cell, LLC | 100% |
| 6/25/2020 | NSF Angelica Site 1, LLC | New York | DG New York CS, LLC | 100% |
| 6/25/2020 | NSF Angelica Site 2, LLC | New York | DG New York CS, LLC | 100% |
| 6/25/2020 | NSF Angelica Site 3, LLC | New York | DG New York CS, LLC | 100% |
| 6/25/2020 | NSF Angelica Site 4, LLC | New York | DG New York CS, LLC | 100% |
| 6/30/2020 | Solar Round Pond, LLC | Maine | DG Maine CS, LLC | 100% |
| 7/14/2020 | Three Waters Wind Farm, LLC | Delaware | Twin Wind, LLC | 100% |
| 7/20/2020 9/2/2020 | White Mesa Wind, LLC Mohawk View Solar, LLC | Delaware New York | White Mesa Holdings, LLC DG VEMV, LLC | 100% 100% |
| 9/2/2020 | Van Epps Solar, LLC | New York | DG VEMV, LLC | 100% |
| 9/4/2020 | Lincoln Mill Solar, LLC | Maine | DG Maine CS, LLC | 100% |
| 9/14/2020 | Dunns Bridge Solar, LLC | Delaware | Dunns Bridge Holdings, LLC | 100% |
| 9/15/2020 | Torrington Solar One, LLC | Connecticut | DG Connecticut Solar II, LLC | 100% |
| 9/29/2020 | Bauer Community Solar, LLC | Minnesota | DG 1 Acquisition Co., LLC | 100% |
| 10/1/2020 | UES Trestles LLC | Delaware | Harquahala Flats Holdings, LLC | 100% |
| 10/5/2020 | Charlotte Enterprise, LLC | Delaware | Safanad NEER Data Center LLC | 100% |
| 10/5/2020 10/30/2020 | Houston Enterprise, LLC Sighten, Inc. | Delaware Delaware | Safanad NEER Data Center LLC DG Residential Acquisition Co., LLC | 100% 100% |
| 10/27/2020 | Fort White PV1, LLC | Florida | Florida Renewables Partners, LLC | 100% |
| 10/27/2020 | Glenn St. Mary Solar, LLC | Florida | Florida Power & Light Company | 100% |
| 10/27/2020 | Graceville PV1, LLC | Florida | Florida Power & Light Company | 100% |
| 10/27/2020 | Parrish 1 Solar, LLC | Florida | Florida Power & Light Company | 100% |
| 10/27/2020 | Parrish 2 Solar, LLC | Florida | Florida Power & Light Company | 100% |
| 11/5/2020 | Sustainable Water Holdings LLC | Delaware | Poseidon SW Holdings, LLC | 100% |
| 11/5/2020 11/5/2020 | Sustainable Water Consultants, LLC Aquei Operating Company LLC | Virginia Delaware | Sustainable Water Holdings LLC Sustainable Water Holdings LLC | 100% 100% |
| 11/5/2020 | Aquei Technologies LLC | Delaware | Sustainable Water Holdings LLC | 100% |
| 11/5/2020 | Aquei Development WRF FM Drive LLC | Delaware | Sustainable Water Holdings LLC | 100% |
| 11/5/2020 | Virginia WaterHub, LLC | Georgia | Sustainable Water Holdings LLC | 100% |
| 11/5/2020 | Piedmont WaterHub, LLC | Virginia | Sustainable Water Holdings LLC | 100% |
| 11/5/2020 | Texas WaterHub, LLC | Texas | Sustainable Water Holdings LLC | 100% |
| 11/16/2020 | Bristol Solar One, LLC | Connecticut | DG Connecticut Solar II, LLC | 100% |
| 11/20/2020 | West Valley Solar LLC | New York | DG West Valley Holdings, LLC | 100% |
| 11/23/2020 12/4/2020 | eIQ Mobility, Inc. Helios Energy New York 5 LLC | Delaware Delaware | DG Mobility Holdings, LLC DG New York CS, LLC | 100% 100% |
| 12/11/2020 | Watertown Solar One, LLC | Connecticut | DG Connecticut Solar II, LLC | 100% |
| 12/18/2020 | Pine Bend RNG LLC | Delaware | USA RNG Holdings, LLC | 50% Class B |
| 12/21/2020 | Java Solar, LLC | Delaware | DG West 1, LLC | 100% |
| 12/28/2020 | Catskill View Solar, LLC | New York | DG VEMV, LLC | 100% |
| 12/28/2020 | Claverack Creek Solar, LLC | New York | DG VEMV, LLC | 100% |
| OWNERSH | IP CHANGES | | | |
| DATE | ENTITY | ASSIGNOR | ASSIGNEE | % OWNED |
| 1/1/2020 | Horse Hollow Generation Tie Holdings, LLC | South Texas Gen Tie, LLC | NextEra Energy Infrastructure, LLC | 100% |
| 2/10/2020 | North Brunswick Solar LLC | DG MAC 1, LLC | DG Central NJ Solar, LLC | 100% |
| 2/11/2020 | Day County Wind I, LLC | Woods Wind Funding, LLC | ESI Energy, LLC | 100% |
| 2/20/2020 | SCAI Acquisition LLC | Trans Bay Funding II LLC | NextEra Energy Transmission, LLC | 100% |
| 3/2/2020 3/2/2020 | North Jersey Energy Associates, A Limited Partnership North Jersey Energy Associates, A Limited Partnership | Northeast Energy, LP Northeast Energy, LLC | North Jersey Energy Holdings, LLC Northeast Energy, LP | 1% GP interest 1% LP Interest |
| 3/2/2020 | Northeast Energy, LP | Dynegy Northeast Generation GP, Inc. | ESI Northeast Energy GP, LLC | 1% GP interest |
| 3/2/2020 | Northeast Energy, LP | Dynegy Associates Northeast LP, Inc. | ESI Northeast Energy LP, LLC | 49% LP interest |
| 3/2/2020 | North Jersey Energy Associates, A Limited Partnership | Northeast Energy, LP | Dynegy Northeast Associates LP, Inc. | 98% LP Interest |
| 3/2/2020 | North Jersey Energy Holdings, LLC | Northeast Energy, LP | Dynegy Northeast Generation GP, Inc. | 100% |
| 3/2/2020 | North Jersey Energy Associates, A Limited Partnership | Northeast Energy, LP | Dynegy Northeast Generation GP, Inc. | 1% LP Interest |
| 3/5/2020 | Sugar Creek Solar, LLC | ESI Energy, LLC | BTAC Holdingz, LLC | 100% |
| 3/5/2020 | Wilton Wind Energy I, LLC | Woods Wind Funding, LLC | Woods Wind Class A Holdings, LLC | 100% |
| 3/5/2020 3/5/2020 | Woods Wind, LLC Oliver Wind II, LLC | Woods Wind Funding, LLC Woods Wind Funding, LLC | Woods Wind Class A Holdings, LLC Woods Wind Class A Holdings, LLC | 100% 100% |
| 3/5/2020 | Sooner Wind, LLC | Woods Wind Funding, LLC Woods Wind Funding, LLC | Woods Wind Class A Holdings, LLC Woods Wind Class A Holdings, LLC | 100% |
| 3/5/2020 | Oklahoma Wind, LLC | Woods Wind Funding, LLC | Woods Wind Class A Holdings, LLC | 100% |
| | | • | | |

| 3/5/2020 | Wilton Wind Energy I, LLC | Woods Wind Class A Holdings, LLC | Woods Wind, LLC | 100% |
|--|---|--|---|---|
| 3/5/2020 | Sooner Wind, LLC | Woods Wind Class A Holdings, LLC | Woods Wind, LLC | 100% |
| | | | • | 100% |
| 3/5/2020 | Oklahoma Wind, LLC | Woods Wind Class A Holdings, LLC | Woods Wind, LLC | |
| 3/5/2020 | Blue Summit III Wind, LLC | Blue Summit Wind III Portfolio, LLC | Blue Summit Wind III Funding, LLC | 95% |
| 3/5/2020 | Blue Summit III Wind, LLC | Blue Summit Wind III Funding, LLC | Pine Brooke, LLC | 95% |
| 3/16/2020 | Pine Brooke Class A Holdings, LLC | Blue Summit Wind III Funding, LLC | ESI Energy, LLC | 100% |
| 3/22/2020 | Harmony Florida Solar, LLC | ESI Energy, LLC | Pine Brooke, LLC | 100% |
| 3/22/2020 | Taylor Creek Solar, LLC | ESI Energy, LLC | Pine Brooke, LLC | 100% |
| 3/24/2020 | NextEra Energy Qualified Opportunity Zone Business III, LLC | NextEra Energy Qualified Opportunity Fund, LLC | ESI Energy, LLC | 99% |
| 3/24/2020 | NextEra Energy Qualified Opportunity Zone Business III, LLC | ESI Energy, LLC | NextEra Qualified Opportunity Fund II, LLC | 99% |
| | ** | 67. | | |
| 3/26/2020 | Blythe Solar III, LLC | Blythe Solar Holdings III-IV, LLC | ESI Energy, LLC | 100% |
| 3/26/2020 | Blythe Solar IV, LLC | Blythe Solar Holdings III-IV, LLC | ESI Energy, LLC | 100% |
| 3/26/2020 | Blythe Solar III, LLC | ESI Energy, LLC | Red Sky Solar, LLC | 100% |
| 3/26/2020 | Blythe Solar IV, LLC | ESI Energy, LLC | Red Sky Solar, LLC | 100% |
| | | | | |
| 3/20/2020 | Kitscoty Wind, LP | Métis Economic Trade and Industries Services Corporation | Kitscoty Wind LP, ULC | 25% |
| | | · | | |
| 3/20/2020 | Heritage Wind, LP | Métis Economic Trade and Industries Services Corporation | Heritage Wind LP, ULC | 25% |
| 0/20/2020 | riomage rima, zi | | Tromago Tima Er , 020 | 2070 |
| 2/20/2020 | Dad Daar Calan I D | Mátic Economic Trade and Industriae Carriago Corneration | Ded Deer Calcul D. III C | 050/ |
| 3/20/2020 | Red Deer Solar, LP | Métis Economic Trade and Industries Services Corporation | Red Deer Solar LP, ULC | 25% |
| 3/30/2020 | Pine Brooke Funding, LLC | Blue Summit Wind III Funding, LLC | ESI Energy, LLC | 100% |
| 3/30/2020 | Pine Brooke Class A Holdings, LLC | ESI Energy, LLC | Pine Brooke Funding, LLC | 100% |
| 3/31/2020 | Horse Ridge Wind, LLC | BNP Paribas US Wholesale Holdings, Corp. | Capricorn Ridge Power Seller, LLC | 33.3% Class B |
| 4/1/2020 | Trans Bay Funding II LLC | NextEra Energy Transmission, LLC | Bay Area Transmission Holdings, LLC | 100% |
| 4/24/2020 | Red Sky Solar, LLC | Red Sky Solar Class A Holdings, LLC | JPM Capital Corporation | 100% Class B |
| 5/1/2020 | Butler Ridge Wind Energy Center, LLC | Central States Wind, LLC | Central States Wind Holdings, LLC | 100% |
| | | | | |
| 5/1/2020 | Butler Ridge Wind Energy Center, LLC | Central States Wind Holdings, LLC | ESI Energy, LLC | 100% |
| F /4 /0000 | Blood Committee and Committee | Blue Summit Wind, LLC | Di 0 | 050/ |
| 5/1/2020 | Blue Summit Interconnection, LLC | Bide Sullillik Willia, LLC | Blue Summit III Wind, LLC | 25% |
| | | Blue Summit II Wind, LLC | | 25% |
| | | Blue Summit Storage, LLC | | 25% |
| 5/8/2020 | Pine Brooke Funding, LLC | ESI Energy, LLC | Renewable Portfolio Holdings, LLC | 100% |
| | o . | | 3 · | |
| 5/11/2020 | Grant County Solar, LLC | ESI Energy, LLC | Grant County Solar Holdings, LLC | 100% |
| 5/15/2020 | Minco Wind, LLC | Minco Redwood Holdings, LLC | Redwood Trails Wind, LLC | 100% |
| 5/15/2020 | Minco Wind II, LLC | Minco Redwood Holdings, LLC | Redwood Trails Wind, LLC | 100% |
| 5/15/2020 | Butler Ridge Wind Energy Center, LLC | ESI Energy, LLC | Redwood Trails Wind Holdings, LLC | 100% |
| 5/15/2020 | Butler Ridge Wind Energy Center, LLC | Redwood Trails Wind Holdings, LLC | Redwood Trails Wind, LLC | 100% |
| 5/15/2020 | Minco Wind Interconnection Services, LLC | Minco Redwood Holdings, LLC | Minco Wind, LLC | 50% |
| 5/15/2020 | Minco Wind Interconnection Services, LLC | Minco Redwood Holdings, LLC | Minco Wind II, LLC | 50% |
| | | <u> </u> | | |
| 5/15/2020 | Minco Wind, LLC | Minco Redwood Holdings, LLC | Redwood Trail Wind, LLC | 100% |
| 5/15/2020 | Minco Wind II, LLC | Minco Redwood Holdings, LLC | Redwood Trails Wind, LLC | 100% |
| 5/15/2020 | Minco Redwood Holdings, LLC | Redwood Trails Wind, LLC | Redwood Trails Wind Holdings, LLC | 100% |
| 5/15/2020 | Minco Redwood Holdings, LLC | Redwood Trails Wind Holdings, LLC | ESI Energy, LLC | 100% |
| 5/15/2020 | Minco Wind, LLC | Redwood Trails Wind, LLC | Redwood Trails Wind Holdings, LLC | 100% |
| 5/15/2020 | Minco Wind, LLC | • | - | 100% |
| | • | Redwood Trails Wind Holdings, LLC | ESI Energy, LLC | |
| 5/20/2020 | Pine Brooke, LLC | Pine Brooke Class A Holdings, LLC | BAL Investment & Advisory, Inc. | 100% Class B |
| 6/2/2020 | FPL Energy Oklahoma Wind Finance, LLC | FPL Energy Oklahoma Wind, LLC | Oklahoma Wind, LLC | 100% |
| 6/2/2020 | Woods Wind Holdings, LLC | FPL Energy Oklahoma Wind, LLC | FPL Energy Sooner Wind, LLC | 25% |
| 6/2/2020 | Woods Wind Holdings, LLC | FPL Energy Oklahoma Wind, LLC | FPL Energy Burleigh County Wind, LLC | 25% |
| | VVOOGS VVIIIG I IOIGIIIGS, EEC | FPL Energy Oklahoma Wind, LLC | Woods Wind Funding, LLC | 0.50/ |
| 6/2/2020 | • | | | 25% |
| 6/2/2020 6/2/2020 | Woods Wind Holdings, LLC | • | o - | 25% 25% |
| 6/2/2020 | Woods Wind Holdings, LLC Woods Wind Holdings, LLC | FPL Energy Oklahoma Wind, LLC | FPL Energy Oklahoma Wind, LLC | 25% |
| 6/2/2020 6/3/2020 | Woods Wind Holdings, LLC Woods Wind Holdings, LLC Wheatridge Wind II, LLC | FPL Energy Oklahoma Wind, LLC Wheatridge Wind Holdings, LLC | FPL Energy Oklahoma Wind, LLC ESI Energy, LLC | 25% 100% |
| 6/2/2020 6/3/2020 6/3/2020 | Woods Wind Holdings, LLC Woods Wind Holdings, LLC Wheatridge Wind II, LLC Jordan Creek Wind Farm, LLC | FPL Energy Oklahoma Wind, LLC Wheatridge Wind Holdings, LLC NextEra Energy Renewables Holdings, LLC | FPL Energy Oklahoma Wind, LLC ESI Energy, LLC ESI Energy, LLC | 25% 100% 100% |
| 6/2/2020 6/3/2020 | Woods Wind Holdings, LLC Woods Wind Holdings, LLC Wheatridge Wind II, LLC | FPL Energy Oklahoma Wind, LLC Wheatridge Wind Holdings, LLC | FPL Energy Oklahoma Wind, LLC ESI Energy, LLC | 25% 100% |
| 6/2/2020 6/3/2020 6/3/2020 | Woods Wind Holdings, LLC Woods Wind Holdings, LLC Wheatridge Wind II, LLC Jordan Creek Wind Farm, LLC | FPL Energy Oklahoma Wind, LLC Wheatridge Wind Holdings, LLC NextEra Energy Renewables Holdings, LLC | FPL Energy Oklahoma Wind, LLC ESI Energy, LLC ESI Energy, LLC | 25% 100% 100% |
| 6/2/2020 6/3/2020 6/3/2020 6/3/2020 | Woods Wind Holdings, LLC Woods Wind Holdings, LLC Wheatridge Wind II, LLC Jordan Creek Wind Farm, LLC Northern Divide Wind, LLC | FPL Energy Oklahoma Wind, LLC Wheatridge Wind Holdings, LLC NextEra Energy Renewables Holdings, LLC ESI Energy, LLC | FPL Energy Oklahoma Wind, LLC ESI Energy, LLC ESI Energy, LLC Rose Wind Funding, LLC | 25% 100% 100% 100% |
| 6/2/2020 6/3/2020 6/3/2020 6/3/2020 6/3/2020 6/3/2020 | Woods Wind Holdings, LLC Woods Wind Holdings, LLC Wheatridge Wind II, LLC Jordan Creek Wind Farm, LLC Northern Divide Wind, LLC Northern Divide Wind, LLC | FPL Energy Oklahoma Wind, LLC Wheatridge Wind Holdings, LLC NextEra Energy Renewables Holdings, LLC ESI Energy, LLC Rose Wind Funding, LLC Rose Wind Holdings, LLC | FPL Energy Oklahoma Wind, LLC ESI Energy, LLC ESI Energy, LLC Rose Wind Funding, LLC Rose Wind Holdings, LLC Rose Wind Class A Holdings, LLC | 25% 100% 100% 100% 100% 100% |
| 6/2/2020 6/3/2020 6/3/2020 6/3/2020 6/3/2020 6/3/2020 6/3/2020 | Woods Wind Holdings, LLC Woods Wind Holdings, LLC Wheatridge Wind II, LLC Jordan Creek Wind Farm, LLC Northern Divide Wind, LLC | FPL Energy Oklahoma Wind, LLC Wheatridge Wind Holdings, LLC NextEra Energy Renewables Holdings, LLC ESI Energy, LLC Rose Wind Funding, LLC Rose Wind Holdings, LLC Rose Wind Class A Holdings, LLC | FPL Energy Oklahoma Wind, LLC ESI Energy, LLC ESI Energy, LLC Rose Wind Funding, LLC Rose Wind Holdings, LLC Rose Wind Class A Holdings, LLC Rose Wind, LLC | 25% 100% 100% 100% 100% 100% |
| 6/2/2020 6/3/2020 6/3/2020 6/3/2020 6/3/2020 6/3/2020 6/3/2020 6/3/2020 | Woods Wind Holdings, LLC Woods Wind Holdings, LLC Wheatridge Wind II, LLC Jordan Creek Wind Farm, LLC Northern Divide Wind, LLC Northern Divide Wind, LLC Northern Divide Wind, LLC Northern Divide Wind, LLC Jordan Creek Wind Farm, LLC | FPL Energy Oklahoma Wind, LLC Wheatridge Wind Holdings, LLC NextEra Energy Renewables Holdings, LLC ESI Energy, LLC Rose Wind Funding, LLC Rose Wind Holdings, LLC Rose Wind Class A Holdings, LLC ESI Energy, LLC | FPL Energy Oklahoma Wind, LLC ESI Energy, LLC ESI Energy, LLC Rose Wind Funding, LLC Rose Wind Holdings, LLC Rose Wind Class A Holdings, LLC Rose Wind, LLC Rose Wind, LLC | 25% 100% 100% 100% 100% 100% 100% |
| 6/2/2020 6/3/2020 6/3/2020 6/3/2020 6/3/2020 6/3/2020 6/3/2020 6/3/2020 6/3/2020 | Woods Wind Holdings, LLC Woods Wind Holdings, LLC Wheatridge Wind II, LLC Jordan Creek Wind Farm, LLC Northern Divide Wind, LLC Northern Divide Wind, LLC Northern Divide Wind, LLC Northern Divide Wind, LLC Jordan Creek Wind Farm, LLC Jordan Creek Wind Farm, LLC | FPL Energy Oklahoma Wind, LLC Wheatridge Wind Holdings, LLC NextEra Energy Renewables Holdings, LLC ESI Energy, LLC Rose Wind Funding, LLC Rose Wind Holdings, LLC ESI Energy, LLC Rose Wind Funding, LLC ESI Energy, LLC Rose Wind Funding, LLC | FPL Energy Oklahoma Wind, LLC ESI Energy, LLC ESI Energy, LLC Rose Wind Funding, LLC Rose Wind Holdings, LLC Rose Wind Class A Holdings, LLC Rose Wind, LLC Rose Wind Funding, LLC Rose Wind Holdings, LLC | 25% 100% 100% 100% 100% 100% 100% 100% |
| 6/2/2020 6/3/2020 6/3/2020 6/3/2020 6/3/2020 6/3/2020 6/3/2020 6/3/2020 6/3/2020 6/3/2020 | Woods Wind Holdings, LLC Woods Wind Holdings, LLC Wheatridge Wind II, LLC Jordan Creek Wind Farm, LLC Northern Divide Wind, LLC Northern Divide Wind, LLC Northern Divide Wind, LLC Northern Divide Wind, LLC Jordan Creek Wind Farm, LLC | FPL Energy Oklahoma Wind, LLC Wheatridge Wind Holdings, LLC NextEra Energy Renewables Holdings, LLC ESI Energy, LLC Rose Wind Funding, LLC Rose Wind Holdings, LLC ESI Energy, LLC Rose Wind Funding, LLC Rose Wind Funding, LLC Rose Wind Funding, LLC Rose Wind Funding, LLC Rose Wind Holdings, LLC | FPL Energy Oklahoma Wind, LLC ESI Energy, LLC ESI Energy, LLC Rose Wind Funding, LLC Rose Wind Holdings, LLC Rose Wind Class A Holdings, LLC Rose Wind Funding, LLC Rose Wind Funding, LLC Rose Wind Holdings, LLC Rose Wind Holdings, LLC Rose Wind Class A Holdings, LLC | 25% 100% 100% 100% 100% 100% 100% 100% 10 |
| 6/2/2020 6/3/2020 6/3/2020 6/3/2020 6/3/2020 6/3/2020 6/3/2020 6/3/2020 6/3/2020 6/3/2020 6/3/2020 | Woods Wind Holdings, LLC Woods Wind Holdings, LLC Wheatridge Wind II, LLC Jordan Creek Wind Farm, LLC Northern Divide Wind, LLC Northern Divide Wind, LLC Northern Divide Wind, LLC Northern Divide Wind, LLC Jordan Creek Wind Farm, LLC | FPL Energy Oklahoma Wind, LLC Wheatridge Wind Holdings, LLC NextEra Energy Renewables Holdings, LLC ESI Energy, LLC Rose Wind Funding, LLC Rose Wind Class A Holdings, LLC ESI Energy, LLC Rose Wind Funding, LLC Rose Wind Funding, LLC Rose Wind Holdings, LLC Rose Wind Holdings, LLC Rose Wind Holdings, LLC Rose Wind Class A Holdings, LLC | FPL Energy Oklahoma Wind, LLC ESI Energy, LLC ESI Energy, LLC Rose Wind Funding, LLC Rose Wind Holdings, LLC Rose Wind Class A Holdings, LLC Rose Wind Funding, LLC Rose Wind Funding, LLC Rose Wind Holdings, LLC Rose Wind Class A Holdings, LLC Rose Wind Class A Holdings, LLC Rose Wind, LLC | 25% 100% 100% 100% 100% 100% 100% 100% 10 |
| 6/2/2020 6/3/2020 6/3/2020 6/3/2020 6/3/2020 6/3/2020 6/3/2020 6/3/2020 6/3/2020 6/3/2020 | Woods Wind Holdings, LLC Woods Wind Holdings, LLC Wheatridge Wind II, LLC Jordan Creek Wind Farm, LLC Northern Divide Wind, LLC Northern Divide Wind, LLC Northern Divide Wind, LLC Northern Divide Wind, LLC Jordan Creek Wind Farm, LLC | FPL Energy Oklahoma Wind, LLC Wheatridge Wind Holdings, LLC NextEra Energy Renewables Holdings, LLC ESI Energy, LLC Rose Wind Funding, LLC Rose Wind Holdings, LLC ESI Energy, LLC Rose Wind Funding, LLC Rose Wind Funding, LLC Rose Wind Funding, LLC Rose Wind Funding, LLC Rose Wind Holdings, LLC | FPL Energy Oklahoma Wind, LLC ESI Energy, LLC ESI Energy, LLC Rose Wind Funding, LLC Rose Wind Holdings, LLC Rose Wind Class A Holdings, LLC Rose Wind Funding, LLC Rose Wind Funding, LLC Rose Wind Holdings, LLC Rose Wind Holdings, LLC Rose Wind Class A Holdings, LLC | 25% 100% 100% 100% 100% 100% 100% 100% 10 |
| 6/2/2020 6/3/2020 6/3/2020 6/3/2020 6/3/2020 6/3/2020 6/3/2020 6/3/2020 6/3/2020 6/3/2020 6/3/2020 | Woods Wind Holdings, LLC Woods Wind Holdings, LLC Wheatridge Wind II, LLC Jordan Creek Wind Farm, LLC Northern Divide Wind, LLC Northern Divide Wind, LLC Northern Divide Wind, LLC Northern Divide Wind, LLC Jordan Creek Wind Farm, LLC | FPL Energy Oklahoma Wind, LLC Wheatridge Wind Holdings, LLC NextEra Energy Renewables Holdings, LLC ESI Energy, LLC Rose Wind Funding, LLC Rose Wind Class A Holdings, LLC ESI Energy, LLC Rose Wind Funding, LLC Rose Wind Funding, LLC Rose Wind Holdings, LLC Rose Wind Holdings, LLC Rose Wind Holdings, LLC Rose Wind Class A Holdings, LLC | FPL Energy Oklahoma Wind, LLC ESI Energy, LLC ESI Energy, LLC Rose Wind Funding, LLC Rose Wind Holdings, LLC Rose Wind Class A Holdings, LLC Rose Wind Funding, LLC Rose Wind Funding, LLC Rose Wind Holdings, LLC Rose Wind Class A Holdings, LLC Rose Wind Class A Holdings, LLC Rose Wind, LLC | 25% 100% 100% 100% 100% 100% 100% 100% 10 |
| 6/2/2020 6/3/2020 6/3/2020 6/3/2020 6/3/2020 6/3/2020 6/3/2020 6/3/2020 6/3/2020 6/3/2020 6/3/2020 6/3/2020 6/3/2020 | Woods Wind Holdings, LLC Woods Wind Holdings, LLC Wheatridge Wind II, LLC Jordan Creek Wind Farm, LLC Northern Divide Wind, LLC Northern Divide Wind, LLC Northern Divide Wind, LLC Northern Divide Wind, LLC Jordan Creek Wind Farm, LLC Wheatridge Wind II, LLC Wheatridge Wind II, LLC | FPL Energy Oklahoma Wind, LLC Wheatridge Wind Holdings, LLC NextEra Energy Renewables Holdings, LLC ESI Energy, LLC Rose Wind Funding, LLC Rose Wind Holdings, LLC Rose Wind Class A Holdings, LLC ESI Energy, LLC Rose Wind Funding, LLC Rose Wind Holdings, LLC Rose Wind Funding, LLC Rose Wind Class A Holdings, LLC Rose Wind Class A Holdings, LLC ESI Energy, LLC Rose Wind Funding, LLC Rose Wind Funding, LLC | FPL Energy Oklahoma Wind, LLC ESI Energy, LLC ESI Energy, LLC Rose Wind Funding, LLC Rose Wind Holdings, LLC Rose Wind Class A Holdings, LLC Rose Wind Funding, LLC Rose Wind Funding, LLC Rose Wind Funding, LLC Rose Wind Holdings, LLC Rose Wind LLC Rose Wind, LLC Rose Wind, LLC Rose Wind, LLC Rose Wind Funding, LLC Rose Wind Funding, LLC Rose Wind Holdings, LLC | 25% 100% 100% 100% 100% 100% 100% 100% 10 |
| 6/2/2020 6/3/2020 6/3/2020 6/3/2020 6/3/2020 6/3/2020 6/3/2020 6/3/2020 6/3/2020 6/3/2020 6/3/2020 6/3/2020 6/3/2020 6/3/2020 | Woods Wind Holdings, LLC Woods Wind Holdings, LLC Wheatridge Wind II, LLC Jordan Creek Wind Farm, LLC Northern Divide Wind, LLC Northern Divide Wind, LLC Northern Divide Wind, LLC Northern Divide Wind, LLC Jordan Creek Wind Farm, LLC Wheatridge Wind II, LLC Wheatridge Wind II, LLC Wheatridge Wind II, LLC | FPL Energy Oklahoma Wind, LLC Wheatridge Wind Holdings, LLC NextEra Energy Renewables Holdings, LLC ESI Energy, LLC Rose Wind Funding, LLC Rose Wind Holdings, LLC ESI Energy, LLC Rose Wind Funding, LLC Rose Wind Funding, LLC Rose Wind Holdings, LLC ESI Energy, LLC Rose Wind Holdings, LLC Rose Wind Holdings, LLC Rose Wind Funding, LLC Rose Wind Holdings, LLC | FPL Energy Oklahoma Wind, LLC ESI Energy, LLC ESI Energy, LLC Rose Wind Funding, LLC Rose Wind Class A Holdings, LLC Rose Wind LLC Rose Wind Funding, LLC Rose Wind Funding, LLC Rose Wind Funding, LLC Rose Wind Holdings, LLC Rose Wind Llc Rose Wind, LLC Rose Wind, LLC Rose Wind Funding, LLC Rose Wind Funding, LLC Rose Wind Funding, LLC Rose Wind Funding, LLC Rose Wind Fundings, LLC Rose Wind Fundings, LLC Rose Wind Class A Holdings, LLC | 25% 100% 100% 100% 100% 100% 100% 100% 10 |
| 6/2/2020 6/3/2020 6/3/2020 6/3/2020 6/3/2020 6/3/2020 6/3/2020 6/3/2020 6/3/2020 6/3/2020 6/3/2020 6/3/2020 6/3/2020 6/3/2020 | Woods Wind Holdings, LLC Woods Wind Holdings, LLC Wheatridge Wind II, LLC Jordan Creek Wind Farm, LLC Northern Divide Wind, LLC Northern Divide Wind, LLC Northern Divide Wind, LLC Northern Divide Wind, LLC Jordan Creek Wind Farm, LLC Jordan Creek Wind Farm, LLC Jordan Creek Wind Farm, LLC Wheatridge Wind II, LLC | FPL Energy Oklahoma Wind, LLC Wheatridge Wind Holdings, LLC NextEra Energy Renewables Holdings, LLC ESI Energy, LLC Rose Wind Funding, LLC Rose Wind Holdings, LLC ESI Energy, LLC Rose Wind Funding, LLC Rose Wind Funding, LLC ESI Energy, LLC Rose Wind Holdings, LLC Rose Wind Holdings, LLC Rose Wind Funding, LLC Rose Wind Class A Holdings, LLC | FPL Energy Oklahoma Wind, LLC ESI Energy, LLC ESI Energy, LLC Rose Wind Funding, LLC Rose Wind Holdings, LLC Rose Wind Class A Holdings, LLC Rose Wind, LLC Rose Wind Funding, LLC Rose Wind Holdings, LLC Rose Wind Holdings, LLC Rose Wind Class A Holdings, LLC Rose Wind, LLC Rose Wind Funding, LLC Rose Wind Funding, LLC Rose Wind Holdings, LLC Rose Wind Holdings, LLC Rose Wind Class A Holdings, LLC Rose Wind Class A Holdings, LLC Rose Wind Class A Holdings, LLC Rose Wind, LLC | 25% 100% 100% 100% 100% 100% 100% 100% 10 |
| 6/2/2020 6/3/2020 6/3/2020 6/3/2020 6/3/2020 6/3/2020 6/3/2020 6/3/2020 6/3/2020 6/3/2020 6/3/2020 6/3/2020 6/3/2020 6/3/2020 6/3/2020 6/3/2020 6/3/2020 6/3/2020 | Woods Wind Holdings, LLC Woods Wind Holdings, LLC Wheatridge Wind II, LLC Jordan Creek Wind Farm, LLC Northern Divide Wind, LLC Northern Divide Wind, LLC Northern Divide Wind, LLC Northern Divide Wind, LLC Jordan Creek Wind Farm, LLC Jordan Creek Wind Farm, LLC Jordan Creek Wind Farm, LLC Wheatridge Wind II, LLC Sanford Airport Solar, LLC | FPL Energy Oklahoma Wind, LLC Wheatridge Wind Holdings, LLC NextEra Energy Renewables Holdings, LLC ESI Energy, LLC Rose Wind Funding, LLC Rose Wind Class A Holdings, LLC ESI Energy, LLC Rose Wind Funding, LLC Rose Wind Funding, LLC Rose Wind Funding, LLC Rose Wind Holdings, LLC Rose Wind Class A Holdings, LLC ESI Energy, LLC Rose Wind Funding, LLC Rose Wind Funding, LLC ESI Energy, LLC Rose Wind Holdings, LLC Rose Wind Funding, LLC Rose Wind Holdings, LLC Rose Wind Class A Holdings, LLC Rose Wind Class A Holdings, LLC Rose Wind Class A Holdings, LLC | FPL Energy Oklahoma Wind, LLC ESI Energy, LLC ESI Energy, LLC Rose Wind Funding, LLC Rose Wind Class A Holdings, LLC Rose Wind, LLC Rose Wind Funding, LLC Rose Wind Funding, LLC Rose Wind Holdings, LLC Rose Wind Holdings, LLC Rose Wind Class A Holdings, LLC Rose Wind Funding, LLC Rose Wind Funding, LLC Rose Wind Funding, LLC Rose Wind Class A Holdings, LLC Rose Wind, LLC ESI Energy, LLC | 25% 100% 100% 100% 100% 100% 100% 100% 10 |
| 6/2/2020 6/3/2020 6/3/2020 6/3/2020 6/3/2020 6/3/2020 6/3/2020 6/3/2020 6/3/2020 6/3/2020 6/3/2020 6/3/2020 6/3/2020 6/3/2020 6/3/2020 6/3/2020 6/3/2020 6/3/2020 6/3/2020 6/3/2020 | Woods Wind Holdings, LLC Woods Wind Holdings, LLC Wheatridge Wind II, LLC Jordan Creek Wind Farm, LLC Northern Divide Wind, LLC Northern Divide Wind, LLC Northern Divide Wind, LLC Northern Divide Wind, LLC Jordan Creek Wind Farm, LLC Jordan Creek Wind Farm, LLC Jordan Creek Wind Farm, LLC Wheatridge Wind II, LLC Wheatridge Wind II, LLC Wheatridge Wind II, LLC Sanford Airport Solar, LLC Sanford Airport Solar, LLC | FPL Energy Oklahoma Wind, LLC Wheatridge Wind Holdings, LLC NextEra Energy Renewables Holdings, LLC ESI Energy, LLC Rose Wind Funding, LLC Rose Wind Funding, LLC Rose Wind Funding, LLC ESI Energy, LLC Rose Wind Funding, LLC Rose Wind Holdings, LLC ESI Energy, LLC Rose Wind Holdings, LLC Rose Wind Funding, LLC Rose Wind Holdings, LLC ESI Energy, LLC Rose Wind Funding, LLC Rose Wind Funding, LLC Rose Wind Funding, LLC Rose Wind Holdings, LLC Rose Wind Class A Holdings, LLC Rose Wind Class A Holdings, LLC NextEra Energy Renewables Holdings, LLC ESI Energy, LLC | FPL Energy Oklahoma Wind, LLC ESI Energy, LLC ESI Energy, LLC Rose Wind Funding, LLC Rose Wind Holdings, LLC Rose Wind Holdings, LLC Rose Wind Funding, LLC Rose Wind Funding, LLC Rose Wind Holdings, LLC Rose Wind Glass A Holdings, LLC Rose Wind Class A Holdings, LLC Rose Wind, LLC Rose Wind, LLC Rose Wind Funding, LLC Rose Wind Holdings, LLC Rose Wind Holdings, LLC Rose Wind LLC Rose Wind, LLC Rose Wind LLC Rose Rose Wind LLC Rose Rose Wind LLC Rose | 25% 100% 100% 100% 100% 100% 100% 100% 10 |
| 6/2/2020 6/3/2020 6/3/2020 6/3/2020 6/3/2020 6/3/2020 6/3/2020 6/3/2020 6/3/2020 6/3/2020 6/3/2020 6/3/2020 6/3/2020 6/3/2020 6/3/2020 6/3/2020 6/3/2020 6/3/2020 6/3/2020 6/3/2020 6/16/2020 6/16/2020 | Woods Wind Holdings, LLC Woods Wind Holdings, LLC Wheatridge Wind II, LLC Jordan Creek Wind Farm, LLC Northern Divide Wind, LLC Northern Divide Wind, LLC Northern Divide Wind, LLC Northern Divide Wind, LLC Jordan Creek Wind Farm, LLC Wheatridge Wind II, LLC Wheatridge Wind II, LLC Wheatridge Wind II, LLC Sanford Airport Solar, LLC Sanford Airport Solar, LLC Sanford Airport Solar, LLC | FPL Energy Oklahoma Wind, LLC Wheatridge Wind Holdings, LLC NextEra Energy Renewables Holdings, LLC ESI Energy, LLC Rose Wind Funding, LLC Rose Wind Fordings, LLC ESI Energy, LLC Rose Wind Funding, LLC ESI Energy, LLC Rose Wind Funding, LLC Rose Wind Holdings, LLC ESI Energy, LLC Rose Wind Funding, LLC Rose Wind Class A Holdings, LLC ESI Energy, LLC Rose Wind Glass A Holdings, LLC Rose Wind Funding, LLC Rose Wind Funding, LLC Rose Wind Class A Holdings, LLC Rose Wind Class A Holdings, LLC Rose Wind Class A Holdings, LLC Rose Energy Renewables Holdings, LLC ESI Energy, LLC Renewable Portfolio Holdings, LLC | FPL Energy Oklahoma Wind, LLC ESI Energy, LLC ESI Energy, LLC Rose Wind Funding, LLC Rose Wind Holdings, LLC Rose Wind Class A Holdings, LLC Rose Wind Funding, LLC Rose Wind Funding, LLC Rose Wind Funding, LLC Rose Wind Class A Holdings, LLC Rose Wind LLC Rose Wind, LLC Rose Wind, LLC Rose Wind Funding, LLC Rose Wind Holdings, LLC Rose Wind Holdings, LLC Rose Wind LLC ESI Energy, LLC Renewable Portfolio Holdings, LLC Pine Brooke Funding, LLC | 25% 100% 100% 100% 100% 100% 100% 100% 10 |
| 6/2/2020 6/3/2020 6/3/2020 6/3/2020 6/3/2020 6/3/2020 6/3/2020 6/3/2020 6/3/2020 6/3/2020 6/3/2020 6/3/2020 6/3/2020 6/3/2020 6/3/2020 6/3/2020 6/3/2020 6/3/2020 6/3/2020 6/3/2020 | Woods Wind Holdings, LLC Woods Wind Holdings, LLC Wheatridge Wind II, LLC Jordan Creek Wind Farm, LLC Northern Divide Wind, LLC Northern Divide Wind, LLC Northern Divide Wind, LLC Northern Divide Wind, LLC Jordan Creek Wind Farm, LLC Jordan Creek Wind Farm, LLC Jordan Creek Wind Farm, LLC Wheatridge Wind II, LLC Wheatridge Wind II, LLC Wheatridge Wind II, LLC Sanford Airport Solar, LLC Sanford Airport Solar, LLC | FPL Energy Oklahoma Wind, LLC Wheatridge Wind Holdings, LLC NextEra Energy Renewables Holdings, LLC ESI Energy, LLC Rose Wind Funding, LLC Rose Wind Funding, LLC Rose Wind Funding, LLC ESI Energy, LLC Rose Wind Funding, LLC Rose Wind Holdings, LLC ESI Energy, LLC Rose Wind Holdings, LLC Rose Wind Funding, LLC Rose Wind Holdings, LLC ESI Energy, LLC Rose Wind Funding, LLC Rose Wind Funding, LLC Rose Wind Funding, LLC Rose Wind Holdings, LLC Rose Wind Class A Holdings, LLC Rose Wind Class A Holdings, LLC NextEra Energy Renewables Holdings, LLC ESI Energy, LLC | FPL Energy Oklahoma Wind, LLC ESI Energy, LLC ESI Energy, LLC Rose Wind Funding, LLC Rose Wind Holdings, LLC Rose Wind Holdings, LLC Rose Wind Funding, LLC Rose Wind Funding, LLC Rose Wind Holdings, LLC Rose Wind Glass A Holdings, LLC Rose Wind Class A Holdings, LLC Rose Wind, LLC Rose Wind, LLC Rose Wind Funding, LLC Rose Wind Holdings, LLC Rose Wind Holdings, LLC Rose Wind LLC Rose Wind, LLC Rose Wind LLC Rose Rose Wind LLC Rose Rose Wind LLC Rose | 25% 100% 100% 100% 100% 100% 100% 100% 10 |
| 6/2/2020 6/3/2020 6/3/2020 6/3/2020 6/3/2020 6/3/2020 6/3/2020 6/3/2020 6/3/2020 6/3/2020 6/3/2020 6/3/2020 6/3/2020 6/3/2020 6/3/2020 6/3/2020 6/3/2020 6/3/2020 6/3/2020 6/3/2020 6/16/2020 6/16/2020 | Woods Wind Holdings, LLC Woods Wind Holdings, LLC Wheatridge Wind II, LLC Jordan Creek Wind Farm, LLC Northern Divide Wind, LLC Northern Divide Wind, LLC Northern Divide Wind, LLC Northern Divide Wind, LLC Jordan Creek Wind Farm, LLC Wheatridge Wind II, LLC Wheatridge Wind II, LLC Wheatridge Wind II, LLC Sanford Airport Solar, LLC Sanford Airport Solar, LLC Sanford Airport Solar, LLC | FPL Energy Oklahoma Wind, LLC Wheatridge Wind Holdings, LLC NextEra Energy Renewables Holdings, LLC ESI Energy, LLC Rose Wind Funding, LLC Rose Wind Fordings, LLC ESI Energy, LLC Rose Wind Funding, LLC ESI Energy, LLC Rose Wind Funding, LLC Rose Wind Holdings, LLC ESI Energy, LLC Rose Wind Funding, LLC Rose Wind Class A Holdings, LLC ESI Energy, LLC Rose Wind Glass A Holdings, LLC Rose Wind Funding, LLC Rose Wind Funding, LLC Rose Wind Class A Holdings, LLC Rose Wind Class A Holdings, LLC Rose Wind Class A Holdings, LLC Rose Energy Renewables Holdings, LLC ESI Energy, LLC Renewable Portfolio Holdings, LLC | FPL Energy Oklahoma Wind, LLC ESI Energy, LLC ESI Energy, LLC Rose Wind Funding, LLC Rose Wind Holdings, LLC Rose Wind Class A Holdings, LLC Rose Wind Funding, LLC Rose Wind Funding, LLC Rose Wind Funding, LLC Rose Wind Class A Holdings, LLC Rose Wind LLC Rose Wind, LLC Rose Wind, LLC Rose Wind Funding, LLC Rose Wind Holdings, LLC Rose Wind Holdings, LLC Rose Wind LLC ESI Energy, LLC Renewable Portfolio Holdings, LLC Pine Brooke Funding, LLC | 25% 100% 100% 100% 100% 100% 100% 100% 10 |
| 6/2/2020 6/3/2020 6/3/2020 6/3/2020 6/3/2020 6/3/2020 6/3/2020 6/3/2020 6/3/2020 6/3/2020 6/3/2020 6/3/2020 6/3/2020 6/3/2020 6/3/2020 6/3/2020 6/3/2020 6/16/2020 6/16/2020 6/16/2020 6/16/2020 | Woods Wind Holdings, LLC Woods Wind Holdings, LLC Wheatridge Wind II, LLC Jordan Creek Wind Farm, LLC Northern Divide Wind, LLC Northern Divide Wind, LLC Northern Divide Wind, LLC Northern Divide Wind, LLC Jordan Creek Wind Farm, LLC Wheatridge Wind II, LLC Wheatridge Wind II, LLC Wheatridge Wind II, LLC Sanford Airport Solar, LLC Sanford Airport Solar, LLC Sanford Airport Solar, LLC Sanford Airport Solar, LLC | FPL Energy Oklahoma Wind, LLC Wheatridge Wind Holdings, LLC NextEra Energy Renewables Holdings, LLC ESI Energy, LLC Rose Wind Funding, LLC Rose Wind Holdings, LLC ESI Energy, LLC Rose Wind Glass A Holdings, LLC ESI Energy, LLC Rose Wind Funding, LLC Rose Wind Funding, LLC Rose Wind Funding, LLC Rose Wind Class A Holdings, LLC ESI Energy, LLC Rose Wind Class A Holdings, LLC Rose Wind Funding, LLC Rose Wind Funding, LLC Rose Wind Class A Holdings, LLC Rose Wind Class A Holdings, LLC Rese Wind Class A Holdings, LLC Rese Wind Class A Holdings, LLC Rese Wind Funding, LLC Rose Wind Class A Holdings, LLC Rose Wind Funding, LLC | FPL Energy Oklahoma Wind, LLC ESI Energy, LLC ESI Energy, LLC Rose Wind Funding, LLC Rose Wind Class A Holdings, LLC Rose Wind Class A Holdings, LLC Rose Wind Funding, LLC Rose Wind Funding, LLC Rose Wind Funding, LLC Rose Wind Holdings, LLC Rose Wind LLC Rose Wind, LLC Rose Wind Funding, LLC Rose Wind Funding, LLC Rose Wind Funding, LLC Rose Wind Funding, LLC Rose Wind Class A Holdings, LLC Rose Wind, LLC Rose Wind LLC Rose Wind, LLC Rose Rose Wind, LLC Rose Rose Rose Rose Rose Rose Rose Rose | 25% 100% 100% 100% 100% 100% 100% 100% 10 |
| 6/2/2020 6/3/2020 6/3/2020 6/3/2020 6/3/2020 6/3/2020 6/3/2020 6/3/2020 6/3/2020 6/3/2020 6/3/2020 6/3/2020 6/3/2020 6/3/2020 6/3/2020 6/3/2020 6/16/2020 6/16/2020 6/16/2020 6/16/2020 6/16/2020 6/16/2020 | Woods Wind Holdings, LLC Woods Wind Holdings, LLC Wheatridge Wind II, LLC Jordan Creek Wind Farm, LLC Northern Divide Wind, LLC Northern Divide Wind, LLC Northern Divide Wind, LLC Northern Divide Wind, LLC Jordan Creek Wind Farm, LLC Jordan Creek Wind Farm, LLC Jordan Creek Wind Farm, LLC Wheatridge Wind II, LLC Wheatridge Wind II, LLC Wheatridge Wind II, LLC Wheatridge Wind II, LLC Sanford Airport Solar, LLC Sanford Airport Solar, LLC Sanford Airport Solar, LLC Saint Solar, LLC Saint Solar, LLC Saint Solar, LLC Saint Solar, LLC | FPL Energy Oklahoma Wind, LLC Wheatridge Wind Holdings, LLC NextEra Energy Renewables Holdings, LLC ESI Energy, LLC Rose Wind Funding, LLC Rose Wind Holdings, LLC ESI Energy, LLC Rose Wind Funding, LLC Rose Wind Holdings, LLC Rose Wind Funding, LLC ESI Energy, LLC Renewable Portfolio Holdings, LLC Renewable Portfolio Holdings, LLC Renewable Portfolio Holdings, LLC | FPL Energy Oklahoma Wind, LLC ESI Energy, LLC ESI Energy, LLC Rose Wind Funding, LLC Rose Wind Class A Holdings, LLC Rose Wind Class A Holdings, LLC Rose Wind Funding, LLC Rose Wind Holdings, LLC Rose Wind Holdings, LLC Rose Wind Holdings, LLC Rose Wind Holdings, LLC Rose Wind Funding, LLC Rose Wind Funding, LLC Rose Wind Funding, LLC Rose Wind Holdings, LLC Rose Wind Holdings, LLC Rose Wind Holdings, LLC Rose Wind LLC ESI Energy, LLC Renewable Portfolio Holdings, LLC Pine Brooke Class A Holdings, LLC Renewable Portfolio Holdings, LLC | 25% 100% 100% 100% 100% 100% 100% 100% 10 |
| 6/2/2020 6/3/2020 6/3/2020 6/3/2020 6/3/2020 6/3/2020 6/3/2020 6/3/2020 6/3/2020 6/3/2020 6/3/2020 6/3/2020 6/3/2020 6/3/2020 6/3/2020 6/3/2020 6/3/2020 6/16/2020 6/16/2020 6/16/2020 6/16/2020 6/16/2020 6/16/2020 6/16/2020 | Woods Wind Holdings, LLC Woods Wind Holdings, LLC Wheatridge Wind II, LLC Jordan Creek Wind Farm, LLC Northern Divide Wind, LLC Northern Divide Wind, LLC Northern Divide Wind, LLC Northern Divide Wind, LLC Jordan Creek Wind Farm, LLC Jordan Creek Wind Farm, LLC Jordan Creek Wind Farm, LLC Undestridge Wind II, LLC Wheatridge Wind II, LLC Wheatridge Wind II, LLC Wheatridge Wind II, LLC Sanford Airport Solar, LLC Sanford Airport Solar, LLC Sanford Airport Solar, LLC Saint Solar, LLC | FPL Energy Oklahoma Wind, LLC Wheatridge Wind Holdings, LLC NextEra Energy Renewables Holdings, LLC ESI Energy, LLC Rose Wind Funding, LLC Rose Wind Funding, LLC Rose Wind Funding, LLC ESI Energy, LLC Rose Wind Funding, LLC Rose Wind Holdings, LLC ESI Energy, LLC Rose Wind Holdings, LLC Rose Wind Holdings, LLC ESI Energy, LLC Rose Wind Funding, LLC Rose Wind Funding, LLC ESI Energy, LLC Rose Wind Funding, LLC Rose Wind Funding, LLC Rose Wind Funding, LLC Rose Wind Holdings, LLC Rose Wind Class A Holdings, LLC Rose Wind Class A Holdings, LLC ESI Energy, LLC Renewable Portfolio Holdings, LLC Pine Brooke Funding, LLC Renewable Portfolio Holdings, LLC Renewable Portfolio Holdings, LLC Pine Brooke Funding, LLC | FPL Energy Oklahoma Wind, LLC ESI Energy, LLC ESI Energy, LLC Rose Wind Funding, LLC Rose Wind Holdings, LLC Rose Wind Class A Holdings, LLC Rose Wind Class A Holdings, LLC Rose Wind Funding, LLC Rose Wind Funding, LLC Rose Wind Funding, LLC Rose Wind Class A Holdings, LLC Rose Wind Class A Holdings, LLC Rose Wind, LLC ESI Energy, LLC Renewable Portfolio Holdings, LLC Pine Brooke Funding, LLC Pine Brooke Class A Holdings, LLC Pine Brooke Class A Holdings, LLC | 25% 100% 100% 100% 100% 100% 100% 100% 10 |
| 6/2/2020 6/3/2020 6/3/2020 6/3/2020 6/3/2020 6/3/2020 6/3/2020 6/3/2020 6/3/2020 6/3/2020 6/3/2020 6/3/2020 6/3/2020 6/3/2020 6/3/2020 6/3/2020 6/16/2020 6/16/2020 6/16/2020 6/16/2020 6/16/2020 6/16/2020 6/16/2020 6/16/2020 | Woods Wind Holdings, LLC Woods Wind Holdings, LLC Wheatridge Wind II, LLC Jordan Creek Wind Farm, LLC Northern Divide Wind, LLC Northern Divide Wind, LLC Northern Divide Wind, LLC Northern Divide Wind, LLC Jordan Creek Wind Farm, LLC Wheatridge Wind II, LLC Wheatridge Wind II, LLC Wheatridge Wind II, LLC Wheatridge Wind II, LLC Sanford Airport Solar, LLC Sanford Airport Solar, LLC Sanford Airport Solar, LLC Saint Solar, LLC Ponderosa Wind, LLC | FPL Energy Oklahoma Wind, LLC Wheatridge Wind Holdings, LLC NextEra Energy Renewables Holdings, LLC ESI Energy, LLC Rose Wind Funding, LLC Rose Wind Funding, LLC Rose Wind Funding, LLC ESI Energy, LLC Rose Wind Funding, LLC Rose Wind Holdings, LLC ESI Energy, LLC Rose Wind Holdings, LLC Rose Wind Holdings, LLC Rose Wind Holdings, LLC ESI Energy, LLC Rose Wind Funding, LLC Rose Wind Holdings, LLC Rose Wind Holdings, LLC Rose Wind Holdings, LLC Rose Wind Class A Holdings, LLC Rose Wind Class A Holdings, LLC Rose Wind Class A Holdings, LLC Rose Inergy, LLC Renewable Portfolio Holdings, LLC ESI Energy, LLC Renewable Portfolio Holdings, LLC Pine Brooke Funding, LLC ESI Energy, LLC Renewable Portfolio Holdings, LLC Pine Brooke Funding, LLC ESI Energy, LLC Renewable Portfolio Holdings, LLC Pine Brooke Funding, LLC ESI Energy, LLC | FPL Energy Oklahoma Wind, LLC ESI Energy, LLC ESI Energy, LLC Rose Wind Funding, LLC Rose Wind Holdings, LLC Rose Wind Holdings, LLC Rose Wind Funding, LLC Rose Wind Funding, LLC Rose Wind Funding, LLC Rose Wind Funding, LLC Rose Wind Holdings, LLC Rose Wind Holdings, LLC Rose Wind, LLC Rose Wind, LLC Rose Wind Funding, LLC Rose Wind Holdings, LLC Rose Wind Holdings, LLC Rose Wind Holdings, LLC Rose Wind, LLC ESI Energy, LLC Renewable Portfolio Holdings, LLC Pine Brooke Class A Holdings, LLC Pine Brooke Funding, LLC Pine Brooke Funding, LLC Pine Brooke Class A Holdings, LLC Pine Brooke Class A Holdings, LLC Pine Brooke Class A Holdings, LLC Renewable Portfolio Holdings, LLC Renewable Portfolio Holdings, LLC Renewable Portfolio Holdings, LLC Renewable Portfolio Holdings, LLC | 25% 100% 100% 100% 100% 100% 100% 100% 10 |
| 6/2/2020 6/3/2020 6/3/2020 6/3/2020 6/3/2020 6/3/2020 6/3/2020 6/3/2020 6/3/2020 6/3/2020 6/3/2020 6/3/2020 6/3/2020 6/3/2020 6/3/2020 6/16/2020 6/16/2020 6/16/2020 6/16/2020 6/16/2020 6/16/2020 6/16/2020 6/16/2020 6/16/2020 6/16/2020 | Woods Wind Holdings, LLC Woods Wind Holdings, LLC Wheatridge Wind II, LLC Jordan Creek Wind Farm, LLC Northern Divide Wind, LLC Northern Divide Wind, LLC Northern Divide Wind, LLC Northern Divide Wind, LLC Jordan Creek Wind Farm, LLC Wheatridge Wind II, LLC Wheatridge Wind II, LLC Wheatridge Wind II, LLC Wheatridge Wind II, LLC Sanford Airport Solar, LLC Sanford Airport Solar, LLC Sanford Airport Solar, LLC Saint Solar, LLC Saint Solar, LLC Saint Solar, LLC Saint Solar, LLC Ponderosa Wind, LLC Ponderosa Wind, LLC | FPL Energy Oklahoma Wind, LLC Wheatridge Wind Holdings, LLC NextEra Energy Renewables Holdings, LLC ESI Energy, LLC Rose Wind Funding, LLC Rose Wind Holdings, LLC ESI Energy, LLC Rose Wind Funding, LLC ESI Energy, LLC Rose Wind Funding, LLC Rose Wind Class A Holdings, LLC ESI Energy, LLC Renewable Portfolio Holdings, LLC ESI Energy, LLC Renewable Portfolio Holdings, LLC ESI Energy, LLC Renewable Portfolio Holdings, LLC | FPL Energy Oklahoma Wind, LLC ESI Energy, LLC ESI Energy, LLC Rose Wind Funding, LLC Rose Wind Holdings, LLC Rose Wind Class A Holdings, LLC Rose Wind Funding, LLC Rose Wind Funding, LLC Rose Wind Funding, LLC Rose Wind Funding, LLC Rose Wind Class A Holdings, LLC Rose Wind LLC Rose Wind, LLC Rose Wind Holdings, LLC Rose Wind Holdings, LLC Rose Wind LLC Rose Wind LLC ESI Energy, LLC Renewable Portfolio Holdings, LLC Pine Brooke Class A Holdings, LLC Pine Brooke Funding, LLC Pine Brooke Class A Holdings, LLC Pine Brooke Class A Holdings, LLC Renewable Portfolio Holdings, LLC | 25% 100% 100% 100% 100% 100% 100% 100% 10 |
| 6/2/2020 6/3/2020 6/3/2020 6/3/2020 6/3/2020 6/3/2020 6/3/2020 6/3/2020 6/3/2020 6/3/2020 6/3/2020 6/3/2020 6/3/2020 6/3/2020 6/3/2020 6/3/2020 6/16/2020 6/16/2020 6/16/2020 6/16/2020 6/16/2020 6/16/2020 6/16/2020 6/16/2020 | Woods Wind Holdings, LLC Woods Wind Holdings, LLC Wheatridge Wind II, LLC Jordan Creek Wind Farm, LLC Northern Divide Wind, LLC Northern Divide Wind, LLC Northern Divide Wind, LLC Northern Divide Wind, LLC Jordan Creek Wind Farm, LLC Wheatridge Wind II, LLC Wheatridge Wind II, LLC Wheatridge Wind II, LLC Wheatridge Wind II, LLC Sanford Airport Solar, LLC Sanford Airport Solar, LLC Sanford Airport Solar, LLC Saint Solar, LLC Ponderosa Wind, LLC | FPL Energy Oklahoma Wind, LLC Wheatridge Wind Holdings, LLC NextEra Energy Renewables Holdings, LLC ESI Energy, LLC Rose Wind Funding, LLC Rose Wind Funding, LLC Rose Wind Funding, LLC ESI Energy, LLC Rose Wind Funding, LLC Rose Wind Holdings, LLC ESI Energy, LLC Rose Wind Holdings, LLC Rose Wind Holdings, LLC Rose Wind Holdings, LLC ESI Energy, LLC Rose Wind Funding, LLC Rose Wind Holdings, LLC Rose Wind Holdings, LLC Rose Wind Holdings, LLC Rose Wind Class A Holdings, LLC Rose Wind Class A Holdings, LLC Rose Wind Class A Holdings, LLC Rose Inergy, LLC Renewable Portfolio Holdings, LLC ESI Energy, LLC Renewable Portfolio Holdings, LLC Pine Brooke Funding, LLC ESI Energy, LLC Renewable Portfolio Holdings, LLC Pine Brooke Funding, LLC ESI Energy, LLC Renewable Portfolio Holdings, LLC Pine Brooke Funding, LLC ESI Energy, LLC | FPL Energy Oklahoma Wind, LLC ESI Energy, LLC ESI Energy, LLC Rose Wind Funding, LLC Rose Wind Holdings, LLC Rose Wind Holdings, LLC Rose Wind Funding, LLC Rose Wind Funding, LLC Rose Wind Funding, LLC Rose Wind Funding, LLC Rose Wind Holdings, LLC Rose Wind Holdings, LLC Rose Wind, LLC Rose Wind, LLC Rose Wind Funding, LLC Rose Wind Holdings, LLC Rose Wind Holdings, LLC Rose Wind Holdings, LLC Rose Wind, LLC ESI Energy, LLC Renewable Portfolio Holdings, LLC Pine Brooke Class A Holdings, LLC Pine Brooke Funding, LLC Pine Brooke Funding, LLC Pine Brooke Class A Holdings, LLC Pine Brooke Class A Holdings, LLC Pine Brooke Class A Holdings, LLC Renewable Portfolio Holdings, LLC Renewable Portfolio Holdings, LLC Renewable Portfolio Holdings, LLC Renewable Portfolio Holdings, LLC | 25% 100% 100% 100% 100% 100% 100% 100% 10 |
| 6/2/2020 6/3/2020 6/3/2020 6/3/2020 6/3/2020 6/3/2020 6/3/2020 6/3/2020 6/3/2020 6/3/2020 6/3/2020 6/3/2020 6/3/2020 6/3/2020 6/3/2020 6/16/2020 6/16/2020 6/16/2020 6/16/2020 6/16/2020 6/16/2020 6/16/2020 6/16/2020 6/16/2020 6/16/2020 | Woods Wind Holdings, LLC Woods Wind Holdings, LLC Wheatridge Wind II, LLC Jordan Creek Wind Farm, LLC Northern Divide Wind, LLC Northern Divide Wind, LLC Northern Divide Wind, LLC Northern Divide Wind, LLC Jordan Creek Wind Farm, LLC Wheatridge Wind II, LLC Wheatridge Wind II, LLC Wheatridge Wind II, LLC Wheatridge Wind II, LLC Sanford Airport Solar, LLC Sanford Airport Solar, LLC Sanford Airport Solar, LLC Saint Solar, LLC Saint Solar, LLC Saint Solar, LLC Saint Solar, LLC Ponderosa Wind, LLC Ponderosa Wind, LLC | FPL Energy Oklahoma Wind, LLC Wheatridge Wind Holdings, LLC NextEra Energy Renewables Holdings, LLC ESI Energy, LLC Rose Wind Funding, LLC Rose Wind Holdings, LLC ESI Energy, LLC Rose Wind Funding, LLC ESI Energy, LLC Rose Wind Funding, LLC Rose Wind Class A Holdings, LLC ESI Energy, LLC Renewable Portfolio Holdings, LLC ESI Energy, LLC Renewable Portfolio Holdings, LLC ESI Energy, LLC Renewable Portfolio Holdings, LLC | FPL Energy Oklahoma Wind, LLC ESI Energy, LLC ESI Energy, LLC Rose Wind Funding, LLC Rose Wind Holdings, LLC Rose Wind Class A Holdings, LLC Rose Wind Funding, LLC Rose Wind Funding, LLC Rose Wind Funding, LLC Rose Wind Funding, LLC Rose Wind Class A Holdings, LLC Rose Wind LLC Rose Wind, LLC Rose Wind Holdings, LLC Rose Wind Holdings, LLC Rose Wind LLC Rose Wind LLC ESI Energy, LLC Renewable Portfolio Holdings, LLC Pine Brooke Class A Holdings, LLC Pine Brooke Funding, LLC Pine Brooke Class A Holdings, LLC Pine Brooke Class A Holdings, LLC Renewable Portfolio Holdings, LLC | 25% 100% 100% 100% 100% 100% 100% 100% 10 |
| 6/2/2020 6/3/2020 6/3/2020 6/3/2020 6/3/2020 6/3/2020 6/3/2020 6/3/2020 6/3/2020 6/3/2020 6/3/2020 6/3/2020 6/3/2020 6/3/2020 6/3/2020 6/16/2020 6/16/2020 6/16/2020 6/16/2020 6/16/2020 6/16/2020 6/16/2020 6/16/2020 6/16/2020 6/16/2020 6/16/2020 6/16/2020 6/16/2020 6/16/2020 6/16/2020 6/16/2020 6/16/2020 6/16/2020 6/16/2020 | Woods Wind Holdings, LLC Woods Wind Holdings, LLC Wheatridge Wind II, LLC Jordan Creek Wind Farm, LLC Northern Divide Wind, LLC Northern Divide Wind, LLC Northern Divide Wind, LLC Northern Divide Wind, LLC Jordan Creek Wind Farm, LLC Jordan Creek Wind Farm, LLC Jordan Creek Wind Farm, LLC Wheatridge Wind II, LLC Wheatridge Wind II, LLC Wheatridge Wind II, LLC Wheatridge Wind II, LLC Sanford Airport Solar, LLC Sanford Airport Solar, LLC Sanford Airport Solar, LLC Saint Solar, LLC Saint Solar, LLC Saint Solar, LLC Ponderosa Wind, LLC Ponderosa Wind, LLC Ponderosa Wind, LLC Soldier Creek Wind, LLC | FPL Energy Oklahoma Wind, LLC Wheatridge Wind Holdings, LLC NextEra Energy Renewables Holdings, LLC ESI Energy, LLC Rose Wind Funding, LLC Rose Wind Holdings, LLC Rose Wind Holdings, LLC ESI Energy, LLC Rose Wind Holdings, LLC Rose Wind Funding, LLC Rose Wind Holdings, LLC Rose Wind Holdings, LLC Rose Wind Holdings, LLC Rose Wind Class A Holdings, LLC Rose Wind Class A Holdings, LLC Rose Wind Class A Holdings, LLC Rose Wind Funding, LLC Rose Wind Holdings, LLC Rose Wind Holdings, LLC Rose Wind Holdings, LLC Renewable Portfolio Holdings, LLC Pine Brooke Funding, LLC ESI Energy, LLC Renewable Portfolio Holdings, LLC Pine Brooke Funding, LLC ESI Energy, LLC Renewable Portfolio Holdings, LLC Pine Brooke Funding, LLC ESI Energy, LLC Renewable Portfolio Holdings, LLC Pine Brooke Funding, LLC ESI Energy, LLC Renewable Portfolio Holdings, LLC Pine Brooke Funding, LLC ESI Energy, LLC Renewable Portfolio Holdings, LLC Pine Brooke Funding, LLC ESI Energy, LLC | FPL Energy Oklahoma Wind, LLC ESI Energy, LLC ESI Energy, LLC Rose Wind Funding, LLC Rose Wind Holdings, LLC Rose Wind Class A Holdings, LLC Rose Wind Funding, LLC Rose Wind Funding, LLC Rose Wind Funding, LLC Rose Wind Holdings, LLC Rose Wind Holdings, LLC Rose Wind Holdings, LLC Rose Wind Funding, LLC Rose Wind Funding, LLC Rose Wind Funding, LLC Rose Wind Holdings, LLC Rose Wind Funding, LLC Rose Wind LLC ESI Energy, LLC ESI Energy, LLC Pine Brooke Funding, LLC Pine Brooke Class A Holdings, LLC Pine Brooke Funding, LLC Pine Brooke Class A Holdings, LLC Pine Brooke Funding, LLC Pine Brooke Funding, LLC Pine Brooke Class A Holdings, LLC Renewable Portfolio Holdings, LLC Renewable Portfolio Holdings, LLC Renewable Portfolio Holdings, LLC Renewable Portfolio Holdings, LLC | 25% 100% 100% 100% 100% 100% 100% 100% 10 |
| 6/2/2020 6/3/2020 6/3/2020 6/3/2020 6/3/2020 6/3/2020 6/3/2020 6/3/2020 6/3/2020 6/3/2020 6/3/2020 6/3/2020 6/3/2020 6/3/2020 6/3/2020 6/16/2020 6/16/2020 6/16/2020 6/16/2020 6/16/2020 6/16/2020 6/16/2020 6/16/2020 6/16/2020 6/16/2020 6/16/2020 6/16/2020 6/16/2020 6/16/2020 6/16/2020 6/16/2020 6/16/2020 | Woods Wind Holdings, LLC Woods Wind Holdings, LLC Wheatridge Wind II, LLC Jordan Creek Wind Farm, LLC Northern Divide Wind, LLC Northern Divide Wind, LLC Northern Divide Wind, LLC Northern Divide Wind, LLC Jordan Creek Wind Farm, LLC Jordan Creek Wind Farm, LLC Jordan Creek Wind Farm, LLC Wheatridge Wind II, LLC Wheatridge Wind II, LLC Wheatridge Wind II, LLC Wheatridge Wind II, LLC Sanford Airport Solar, LLC Sanford Airport Solar, LLC Sanford Airport Solar, LLC Saint Solar, LLC Saint Solar, LLC Saint Solar, LLC Ponderosa Wind, LLC Ponderosa Wind, LLC Ponderosa Wind, LLC Soldier Creek Wind, LLC Soldier Creek Wind, LLC | FPL Energy Oklahoma Wind, LLC Wheatridge Wind Holdings, LLC NextEra Energy Renewables Holdings, LLC ESI Energy, LLC Rose Wind Funding, LLC Rose Wind Funding, LLC Rose Wind Foldings, LLC ESI Energy, LLC Rose Wind Funding, LLC Rose Wind Holdings, LLC Rose Wind Holdings, LLC Rose Wind Holdings, LLC Rose Wind Holdings, LLC Rose Wind Funding, LLC Rose Wind Holdings, LLC Rose Wind Holdings, LLC Rose Wind Class A Holdings, LLC ESI Energy, LLC Renewable Portfolio Holdings, LLC Pine Brooke Funding, LLC ESI Energy, LLC Renewable Portfolio Holdings, LLC Pine Brooke Funding, LLC ESI Energy, LLC Renewable Portfolio Holdings, LLC Pine Brooke Funding, LLC ESI Energy, LLC Renewable Portfolio Holdings, LLC Pine Brooke Funding, LLC ESI Energy, LLC Renewable Portfolio Holdings, LLC Pine Brooke Funding, LLC ESI Energy, LLC Renewable Portfolio Holdings, LLC Renewable Portfolio Holdings, LLC Renewable Portfolio Holdings, LLC Renewable Portfolio Holdings, LLC | FPL Energy Oklahoma Wind, LLC ESI Energy, LLC ESI Energy, LLC Rose Wind Funding, LLC Rose Wind Holdings, LLC Rose Wind Holdings, LLC Rose Wind Funding, LLC Rose Wind Holdings, LLC Rose Wind Holdings, LLC Rose Wind Funding, LLC Rose Wind Class A Holdings, LLC Rose Wind Class A Holdings, LLC Rose Wind Funding, LLC Rose Wind Holdings, LLC Rose Wind LLC ESI Energy, LLC Renewable Portfolio Holdings, LLC Pine Brooke Funding, LLC Renewable Portfolio Holdings, LLC Pine Brooke Funding, LLC Pine Brooke Class A Holdings, LLC Pine Brooke Class A Holdings, LLC Pine Brooke Class A Holdings, LLC Renewable Portfolio Holdings, LLC | 25% 100% 100% 100% 100% 100% 100% 100% 10 |
| 6/2/2020 6/3/2020 6/3/2020 6/3/2020 6/3/2020 6/3/2020 6/3/2020 6/3/2020 6/3/2020 6/3/2020 6/3/2020 6/3/2020 6/3/2020 6/3/2020 6/3/2020 6/3/2020 6/16/2020 | Woods Wind Holdings, LLC Woods Wind Holdings, LLC Wheatridge Wind II, LLC Jordan Creek Wind Farm, LLC Northern Divide Wind, LLC Northern Divide Wind, LLC Northern Divide Wind, LLC Northern Divide Wind, LLC Jordan Creek Wind Farm, LLC Jordan Creek Wind Farm, LLC Jordan Creek Wind Farm, LLC Wheatridge Wind II, LLC Wheatridge Wind II, LLC Wheatridge Wind II, LLC Wheatridge Wind II, LLC Sanford Airport Solar, LLC Sanford Airport Solar, LLC Sanford Airport Solar, LLC Saint Solar, LLC Saint Solar, LLC Saint Solar, LLC Saint Solar, LLC Soldier Creek Wind, LLC Soldier Creek Wind, LLC | FPL Energy Oklahoma Wind, LLC Wheatridge Wind Holdings, LLC NextEra Energy Renewables Holdings, LLC ESI Energy, LLC Rose Wind Funding, LLC Rose Wind Funding, LLC Rose Wind Foldings, LLC ESI Energy, LLC Rose Wind Funding, LLC Rose Wind Funding, LLC Rose Wind Holdings, LLC Rose Wind Holdings, LLC Rose Wind Holdings, LLC Rose Wind Funding, LLC Rose Wind Holdings, LLC Rose Wind Holdings, LLC Rose Wind Class A Holdings, LLC Rose Wind Class A Holdings, LLC Rose Wind Class A Holdings, LLC ESI Energy, LLC Renewable Portfolio Holdings, LLC Pine Brooke Funding, LLC ESI Energy, LLC Renewable Portfolio Holdings, LLC Pine Brooke Funding, LLC ESI Energy, LLC Renewable Portfolio Holdings, LLC Pine Brooke Funding, LLC ESI Energy, LLC Renewable Portfolio Holdings, LLC Pine Brooke Funding, LLC ESI Energy, LLC Renewable Portfolio Holdings, LLC Pine Brooke Funding, LLC Renewable Portfolio Holdings, LLC Pine Brooke Funding, LLC Renewable Portfolio Holdings, LLC Pine Brooke Funding, LLC | FPL Energy Oklahoma Wind, LLC ESI Energy, LLC ESI Energy, LLC Rose Wind Funding, LLC Rose Wind Holdings, LLC Rose Wind Holdings, LLC Rose Wind Funding, LLC Rose Wind Funding, LLC Rose Wind Holdings, LLC Rose Wind Funding, LLC Rose Wind Holdings, LLC Rose Wind Holdings, LLC Rose Wind Holdings, LLC Rose Wind Funding, LLC Rose Wind Funding, LLC Rose Wind Holdings, LLC Rose Wind Holdings, LLC Rose Wind Holdings, LLC Rose Wind, LLC ESI Energy, LLC Renewable Portfolio Holdings, LLC Pine Brooke Funding, LLC Pine Brooke Class A Holdings, LLC Pine Brooke Funding, LLC Pine Brooke Class A Holdings, LLC Pine Brooke Class A Holdings, LLC | 25% 100% 100% 100% 100% 100% 100% 100% 10 |
| 6/2/2020 6/3/2020 6/3/2020 6/3/2020 6/3/2020 6/3/2020 6/3/2020 6/3/2020 6/3/2020 6/3/2020 6/3/2020 6/3/2020 6/3/2020 6/3/2020 6/3/2020 6/16/2020 | Woods Wind Holdings, LLC Woods Wind Holdings, LLC Wheatridge Wind II, LLC Jordan Creek Wind Farm, LLC Northern Divide Wind, LLC Northern Divide Wind, LLC Northern Divide Wind, LLC Northern Divide Wind, LLC Jordan Creek Wind Farm, LLC Wheatridge Wind II, LLC Wheatridge Wind II, LLC Wheatridge Wind II, LLC Wheatridge Wind II, LLC Sanford Airport Solar, LLC Sanford Airport Solar, LLC Sanford Airport Solar, LLC Saint Solar, LLC Saint Solar, LLC Saint Solar, LLC Saint Solar, LLC Soint Solar, LLC Soint Cleek Wind, LLC Ponderosa Wind, LLC Ponderosa Wind, LLC Soldier Creek Wind, LLC Soldier Creek Wind, LLC Soldier Creek Wind, LLC FPL Energy Mower County, LLC | FPL Energy Oklahoma Wind, LLC Wheatridge Wind Holdings, LLC NextEra Energy Renewables Holdings, LLC ESI Energy, LLC Rose Wind Funding, LLC Rose Wind Funding, LLC Rose Wind For LLC Rose Wind Funding, LLC ESI Energy, LLC Rose Wind Funding, LLC Rose Wind Class A Holdings, LLC ESI Energy, LLC Renewable Portfolio Holdings, LLC Pine Brooke Funding, LLC ESI Energy, LLC Renewable Portfolio Holdings, LLC Pine Brooke Funding, LLC ESI Energy, LLC Renewable Portfolio Holdings, LLC Pine Brooke Funding, LLC ESI Energy, LLC Renewable Portfolio Holdings, LLC Pine Brooke Funding, LLC Renewable Portfolio Holdings, LLC | FPL Energy Oklahoma Wind, LLC ESI Energy, LLC ESI Energy, LLC Rose Wind Funding, LLC Rose Wind Holdings, LLC Rose Wind Class A Holdings, LLC Rose Wind Funding, LLC Rose Wind Funding, LLC Rose Wind Funding, LLC Rose Wind Funding, LLC Rose Wind Class A Holdings, LLC Rose Wind Holdings, LLC Rose Wind Funding, LLC Rose Wind LLC Rose Wind Holdings, LLC Rose Wind Holdings, LLC Rose Wind Funding, LLC Rose Wind LLC ESI Energy, LLC Renewable Portfolio Holdings, LLC Pine Brooke Funding, LLC Pine Brooke Class A Holdings, LLC Pine Brooke Class A Holdings, LLC Pine Brooke Funding, LLC Pine Brooke Funding, LLC Pine Brooke Class A Holdings, LLC Pine Brooke Funding, LLC Pine Brooke Funding, LLC Pine Brooke Funding, LLC Pine Brooke Class A Holdings, LLC Pine Brooke Funding, LLC Pine Brooke Funding, LLC Pine Brooke Class A Holdings, LLC Pine Brooke Funding, LLC | 25% 100% 100% 100% 100% 100% 100% 100% 10 |
| 6/2/2020 6/3/2020 6/3/2020 6/3/2020 6/3/2020 6/3/2020 6/3/2020 6/3/2020 6/3/2020 6/3/2020 6/3/2020 6/3/2020 6/3/2020 6/3/2020 6/3/2020 6/3/2020 6/16/2020 | Woods Wind Holdings, LLC Woods Wind Holdings, LLC Wheatridge Wind II, LLC Jordan Creek Wind Farm, LLC Northern Divide Wind, LLC Northern Divide Wind, LLC Northern Divide Wind, LLC Northern Divide Wind, LLC Jordan Creek Wind Farm, LLC Wheatridge Wind II, LLC Wheatridge Wind II, LLC Wheatridge Wind II, LLC Wheatridge Wind II, LLC Sanford Airport Solar, LLC Sanford Airport Solar, LLC Sanford Airport Solar, LLC Saint Solar, LLC Saint Solar, LLC Saint Solar, LLC Saint Solar, LLC Soint Solar, LLC Soidier Creek Wind, LLC Soldier Creek Wind, LLC FPL Energy Mower County, LLC FPL Energy Mower County, LLC | FPL Energy Oklahoma Wind, LLC Wheatridge Wind Holdings, LLC NextEra Energy Renewables Holdings, LLC ESI Energy, LLC Rose Wind Funding, LLC Rose Wind Holdings, LLC Rose Wind Glass A Holdings, LLC ESI Energy, LLC Rose Wind Funding, LLC Rose Wind Holdings, LLC ESI Energy, LLC Rose Wind Funding, LLC Rose Wind Funding, LLC Rose Wind Funding, LLC Rose Wind Holdings, LLC Rose Wind Holdings, LLC Rose Wind Class A Holdings, LLC ESI Energy, LLC Renewable Portfolio Holdings, LLC Pine Brooke Funding, LLC ESI Energy, LLC Renewable Portfolio Holdings, LLC Pine Brooke Funding, LLC ESI Energy, LLC Renewable Portfolio Holdings, LLC Pine Brooke Funding, LLC Pine Brooke Funding, LLC Renewable Portfolio Holdings, LLC Pine Brooke Funding, LLC Renewable Portfolio Holdings, LLC Pine Brooke Funding, LLC Renewable Portfolio Holdings, LLC Pine Brooke Funding, LLC Northern Frontier Wind, LLC Northern Frontier Wind, LLC | FPL Energy Oklahoma Wind, LLC ESI Energy, LLC ESI Energy, LLC Rose Wind Funding, LLC Rose Wind Holdings, LLC Rose Wind Class A Holdings, LLC Rose Wind Funding, LLC Rose Wind Funding, LLC Rose Wind Funding, LLC Rose Wind Funding, LLC Rose Wind Class A Holdings, LLC Rose Wind Holdings, LLC Rose Wind LLC Rose Wind, LLC Rose Wind LLC Rose Wind Funding, LLC Rose Wind Holdings, LLC Rose Wind, LLC Rose Rose Funding, LLC Rose Rose Rose Rose Rose Rose Rose Rose | 25% 100% 100% 100% 100% 100% 100% 100% 10 |
| 6/2/2020 6/3/2020 6/3/2020 6/3/2020 6/3/2020 6/3/2020 6/3/2020 6/3/2020 6/3/2020 6/3/2020 6/3/2020 6/3/2020 6/3/2020 6/3/2020 6/3/2020 6/16/2020 | Woods Wind Holdings, LLC Woods Wind Holdings, LLC Wheatridge Wind II, LLC Jordan Creek Wind Farm, LLC Northern Divide Wind, LLC Northern Divide Wind, LLC Northern Divide Wind, LLC Northern Divide Wind, LLC Jordan Creek Wind Farm, LLC Wheatridge Wind II, LLC Wheatridge Wind II, LLC Wheatridge Wind II, LLC Wheatridge Wind II, LLC Sanford Airport Solar, LLC Sanford Airport Solar, LLC Sanford Airport Solar, LLC Saint Solar, LLC Saint Solar, LLC Saint Solar, LLC Saint Solar, LLC Soint Solar, LLC Soint Cleek Wind, LLC Ponderosa Wind, LLC Ponderosa Wind, LLC Soldier Creek Wind, LLC Soldier Creek Wind, LLC Soldier Creek Wind, LLC FPL Energy Mower County, LLC | FPL Energy Oklahoma Wind, LLC Wheatridge Wind Holdings, LLC NextEra Energy Renewables Holdings, LLC ESI Energy, LLC Rose Wind Funding, LLC Rose Wind Funding, LLC Rose Wind For LLC Rose Wind Funding, LLC ESI Energy, LLC Rose Wind Funding, LLC Rose Wind Class A Holdings, LLC ESI Energy, LLC Renewable Portfolio Holdings, LLC Pine Brooke Funding, LLC ESI Energy, LLC Renewable Portfolio Holdings, LLC Pine Brooke Funding, LLC ESI Energy, LLC Renewable Portfolio Holdings, LLC Pine Brooke Funding, LLC ESI Energy, LLC Renewable Portfolio Holdings, LLC Pine Brooke Funding, LLC Renewable Portfolio Holdings, LLC | FPL Energy Oklahoma Wind, LLC ESI Energy, LLC ESI Energy, LLC Rose Wind Funding, LLC Rose Wind Holdings, LLC Rose Wind Class A Holdings, LLC Rose Wind Funding, LLC Rose Wind Funding, LLC Rose Wind Funding, LLC Rose Wind Funding, LLC Rose Wind Class A Holdings, LLC Rose Wind Holdings, LLC Rose Wind Funding, LLC Rose Wind LLC Rose Wind Holdings, LLC Rose Wind Holdings, LLC Rose Wind Funding, LLC Rose Wind LLC ESI Energy, LLC Renewable Portfolio Holdings, LLC Pine Brooke Funding, LLC Pine Brooke Class A Holdings, LLC Pine Brooke Class A Holdings, LLC Pine Brooke Funding, LLC Pine Brooke Funding, LLC Pine Brooke Class A Holdings, LLC Pine Brooke Funding, LLC Pine Brooke Funding, LLC Pine Brooke Funding, LLC Pine Brooke Class A Holdings, LLC Pine Brooke Funding, LLC Pine Brooke Funding, LLC Pine Brooke Class A Holdings, LLC Pine Brooke Funding, LLC | 25% 100% 100% 100% 100% 100% 100% 100% 10 |
| 6/2/2020 6/3/2020 6/3/2020 6/3/2020 6/3/2020 6/3/2020 6/3/2020 6/3/2020 6/3/2020 6/3/2020 6/3/2020 6/3/2020 6/3/2020 6/3/2020 6/3/2020 6/3/2020 6/16/2020 | Woods Wind Holdings, LLC Woods Wind Holdings, LLC Wheatridge Wind II, LLC Jordan Creek Wind Farm, LLC Northern Divide Wind, LLC Northern Divide Wind, LLC Northern Divide Wind, LLC Northern Divide Wind, LLC Jordan Creek Wind Farm, LLC Wheatridge Wind II, LLC Wheatridge Wind II, LLC Wheatridge Wind II, LLC Wheatridge Wind II, LLC Sanford Airport Solar, LLC Sanford Airport Solar, LLC Sanford Airport Solar, LLC Saint Solar, LLC Saint Solar, LLC Saint Solar, LLC Saint Solar, LLC Soint Solar, LLC Soidier Creek Wind, LLC Soldier Creek Wind, LLC FPL Energy Mower County, LLC FPL Energy Mower County, LLC | FPL Energy Oklahoma Wind, LLC Wheatridge Wind Holdings, LLC NextEra Energy Renewables Holdings, LLC ESI Energy, LLC Rose Wind Funding, LLC Rose Wind Holdings, LLC Rose Wind Glass A Holdings, LLC ESI Energy, LLC Rose Wind Funding, LLC Rose Wind Holdings, LLC ESI Energy, LLC Rose Wind Funding, LLC Rose Wind Funding, LLC Rose Wind Funding, LLC Rose Wind Holdings, LLC Rose Wind Holdings, LLC Rose Wind Class A Holdings, LLC ESI Energy, LLC Renewable Portfolio Holdings, LLC Pine Brooke Funding, LLC ESI Energy, LLC Renewable Portfolio Holdings, LLC Pine Brooke Funding, LLC ESI Energy, LLC Renewable Portfolio Holdings, LLC Pine Brooke Funding, LLC Pine Brooke Funding, LLC Renewable Portfolio Holdings, LLC Pine Brooke Funding, LLC Renewable Portfolio Holdings, LLC Pine Brooke Funding, LLC Renewable Portfolio Holdings, LLC Pine Brooke Funding, LLC Northern Frontier Wind, LLC Northern Frontier Wind, LLC | FPL Energy Oklahoma Wind, LLC ESI Energy, LLC ESI Energy, LLC Rose Wind Funding, LLC Rose Wind Holdings, LLC Rose Wind Class A Holdings, LLC Rose Wind Funding, LLC Rose Wind Funding, LLC Rose Wind Funding, LLC Rose Wind Funding, LLC Rose Wind Class A Holdings, LLC Rose Wind Holdings, LLC Rose Wind LLC Rose Wind, LLC Rose Wind LLC Rose Wind Funding, LLC Rose Wind Holdings, LLC Rose Wind, LLC Rose Rose Funding, LLC Rose Rose Rose Rose Rose Rose Rose Rose | 25% 100% 100% 100% 100% 100% 100% 100% 10 |

| 6/16/2020 | Hancock County Wind, LLC | Grayhawk Wind Holdings, LLC | Grayhawk Wind Class A Holdings, LLC | 100% |
|--|--|--|--|--|
| 6/16/2020 | Hancock County Wind, LLC | Grayhawk Wind Class A Holdings, LLC | Grayhawk Wind, LLC | 100% |
| 6/18/2020 | Monarch Wind Funding, LLC | NEP US SellCo, LLC | ESI Energy, LLC | 100% |
| 6/18/2020 | 5 . | | | 100% |
| | Palomino Wind Funding, LLC | NEP US SellCo, LLC | ESI Energy, LLC | |
| 6/18/2020 | Pacific Plains Wind Funding, LLC | NEP US SellCo, LLC | ESI Energy, LLC | 100% |
| 6/18/2020 | White Oak Energy Backleverage Holding, LLC | NEP US SellCo, LLC | ESI Energy, LLC | 100% |
| 6/18/2020 | Monarch Wind Funding, LLC | ESI Energy, LLC | GR Bage (DE), LLC | 100% |
| 6/18/2020 | Palomino Wind Funding, LLC | ESI Energy, LLC | GR Bage (DE), LLC | 100% |
| 6/18/2020 | Pacific Plains Wind Funding, LLC | ESI Energy, LLC | GR Bage (DE), LLC | 100% |
| 6/18/2020 | White Oak Energy Backleverage Holding, LLC | ESI Energy, LLC | GR Bage (DE), LLC | 100% |
| 6/18/2020 | Wilmot Energy Center, LLC | ESI Energy, LLC | NEP US SellCo, LLC | 100% |
| 6/18/2020 | NEP US SellCo, LLC | ESI Energy, LLC | Renewable Portfolio Holdings, LLC | 100% |
| 7/8/2020 | Woods Wind, LLC | Woods Wind Class A Holdings, LLC | EFS Renewables Holdings, LLC | 100% Class B |
| 7/22/2020 | FPL Energy Oliver Wind II, LLC | Northern Frontier Wind, LLC | Northern Frontier Wind Funding, LLC | 100% |
| 7/22/2020 | FPL Energy Oliver Wind II, LLC | Northern Frontier Wind Funding, LLC | Northern Frontier Wind Holdings, LLC | 100% |
| 7/22/2020 | | Northern Frontier Wind Holdings, LLC | • | 100% |
| | FPL Energy Oliver Wind II, LLC | | ESI Energy, LLC | |
| 7/22/2020 | FPL Energy Oliver Wind II, LLC | ESI Energy, LLC | Woods Wind Funding, LLC | 100% |
| 7/22/2020 | FPL Energy Oliver Wind II, LLC | Woods Wind Funding, LLC | Woods Wind Holdings, LLC | 100% |
| 7/22/2020 | Peetz Table Wind Energy, LLC | Northern Frontier Wind, LLC | Northern Frontier Wind Funding, LLC | 100% |
| 7/22/2020 | Peetz Table Wind Energy, LLC | Northern Frontier Wind Funding, LLC | Northern Frontier Wind Holdings, LLC | 100% |
| 7/22/2020 | Peetz Table Wind Energy, LLC | Northern Frontier Wind Holdings, LLC | ESI Energy, LLC | 100% |
| 7/22/2020 | Peetz Table Wind Energy, LLC | ESI Energy, LLC | Woods Wind Funding, LLC | 100% |
| 7/22/2020 | Peetz Table Wind Energy, LLC | Woods Wind Funding, LLC | Woods Wind Holdings, LLC | 100% |
| 7/31/2020 | Horse Ridge Wind, LLC | Capricorn Ridge Power Seller, LLC | Wells Fargo Central Pacific Holdings, Inc. | 100% Class B |
| 8/3/2020 | Beargrass Wind Class A Holdings, LLC | ESI Energy, LLC | Beargrass Wind Holdings, LLC | 100% |
| 8/3/2020 | Day County Wind I, LLC | ESI Energy, LLC | Beargrass Wind, LLC | 100% |
| 8/3/2020 | Minco Wind I, LLC | Beargrass Wind Class A Holdings, LLC | Beargrass Wind, LLC | 100% |
| 8/4/2020 | Northern Colorado Wind Energy Center, LLC | NextEra Energy US Partners Holdings, LLC | Golden Plains Class A Holdings, LLC | 100% |
| 8/4/2020 | Baldwin Wind Energy, LLC | NextEra Energy US Partners Holdings, LLC | Golden Plains Class A Holdings, LLC | 100% |
| | | | • | |
| 8/4/2020 | Cavalry Energy Center, LLC | ESI Energy, LLC | Cavalry Energy Center Holdings, LLC | 100% |
| 8/7/2020 | Bell Ridge Solar, LLC | Florida Renewable Partners, LLC | ESI Energy, LLC | 100% |
| 9/4/2020 | Mount Storm Acquisition Company, LLC | Mt. Storm Wind Force Holdings, LLC | NextEra Energy Mt. Storm, LLC | 100% |
| 9/24/2020 | Sanford Airport Solar, LLC | Pine Brooke Class A Holdings, LLC | Pine Brooke, LLC | 100% |
| 9/30/2020 | Peetz Logan Interconnection, LLC | Peetz Table Wind Energy, LLC | Peetz Table Wind, LLC | 50% |
| 9/30/2020 | Red River Wind, LLC | JPM Capital Corporation | Red River Wind Holdings, LLC | 100% Class B |
| 10/6/2020 | Pegasus Wind, LLC | ESI Energy, LLC | Bright Wind Funding, LLC | 100% |
| 10/6/2020 | Pegasus Wind, LLC | Bright Wind Funding, LLC | Bright Wind Holdings, LLC | 100% |
| 10/6/2020 | Pegasus Wind, LLC | Bright Wind Holdings, LLC | Bright Wind Class A Holdings, LLC | 100% |
| 10/6/2020 | Pegasus Wind, LLC | Bright Wind Class A Holdings, LLC | Bright Wind, LLC | 100% |
| 10/6/2020 | Skeleton Creek Wind, LLC | ESI Energy, LLC | Bright Wind Funding, LLC | 100% |
| 10/6/2020 | Skeleton Creek Wind, LLC | Bright Wind Funding, LLC | Bright Wind Holdings, LLC | 100% |
| | | • | | 100% |
| 10/6/2020 | Skeleton Creek Wind, LLC | Bright Wind Holdings, LLC | Bright Wind Class A Holdings, LLC | |
| 10/6/2020 | Skeleton Creek Wind, LLC | Bright Wind Class A Holdings, LLC | Bright Wind, LLC | 100% |
| 10/6/2020 | Northern Colorado Wind Energy Center, LLC | Golden Plains Class A Holdings, LLC | Golden Plains, LLC | 100% |
| 10/6/2020 | Baldwin Wind Energy, LLC | Golden Plains Class A Holdings, LLC | Golden Plains, LLC | 100% |
| 10/6/2020 | Bluebell Solar II, LLC | ESI Energy, LLC | Bluebell Solar Funding II, LLC | 100% |
| 10/6/2020 | Bluebell Solar II, LLC | Bluebell Solar Funding II, LLC | Bluebell Solar Holdings II, LLC | 100% |
| 10/6/2020 | Bluebell Solar II, LLC | Bluebell Solar Holdings II, LLC | Bluebell Class A Holdings II, LLC | 100% |
| | | | NextEra Energy Qualified Opportunity Zone | |
| 10/9/2020 | Quitman II Solar, LLC | ESI Energy, LLC | Business III, LLC | 100% |
| 10/13/2020 | Day County Wind, LLC | Wild Prairie Wind, LLC | ESI Energy, LLC | 100% |
| 10/13/2020 | Day County Wind, LLC | ESI Energy, LLC | Beargrass Wind Holdings, LLC | 100% |
| | • | 55 . | | 100% Class A and |
| 10/19/2020 | Palms Insurance Company, Limited | NextEra Energy Capital Holdings, Inc. | Palms Portfolio Holdings, LLC | B Common |
| 10/16/2020 | Roundhouse Renewable Energy, LLC | Roundhouse Renewable Holdings, LLC | ESI Energy, LLC | 100% |
| 10/16/2020 | Roundhouse Renewable Energy, LLC | ESI Energy, LLC | Rodeo Wind Holdings, LLC | 100% |
| 10/16/2020 | Roundhouse Renewable Energy, LLC | Rodeo Wind Holdings, LLC | Rodeo Wind, LLC | 100% |
| 10/16/2020 | Mohave County Wind Farm, LLC | Mohave County Wind Farm Holdings, LLC | ESI Energy, LLC | 100% |
| 10/16/2020 | Mohave County Wind Farm, LLC | ESI Energy, LLC | Rodeo Wind Holdings, LLC | 100% |
| 10/16/2020 | Cedar Springs Wind III, LLC | ESI Energy, LLC | Rodeo Wind Holdings, LLC | 100% |
| 10/16/2020 | Elk City Wind, LLC | 6,7 | NextEra Energy US Partners Holdings, LLC | 100% |
| | | Elk City Wind Holdings, LLC | 0, | |
| 10/28/2020 | Elk City Wind, LLC | NextEra Energy US Partners Holdings, LLC | Genesis Solar Funding, LLC | 100% |
| 10/28/2020 10/28/2020 | Oliver Wind Energy Center II, LLC Peetz Table Wind, LLC | Woods Wind Class A Holdings, LLC Woods Wind Class A Holdings, LLC | Woods Wind, LLC Woods Wind, LLC | 100% 100% |
| | | | | |
| | ** | | Wells Fargo Central Pacific Holdings Inc | |
| 10/30/2020 | Bluebell Solar II, LLC | Bluebell Solar Class A Holdings II, LLC | Wells Fargo Central Pacific Holdings, Inc. | 100% Class B |
| 10/30/2020 11/5/2020 | Bluebell Solar II, LLC DG New York CS II, LLC | Bluebell Solar Class A Holdings II, LLC DG 1 Acquisition Co., LLC | DG New York CS, LLC | 100% Class B 100% |
| 10/30/2020 11/5/2020 11/5/2020 | Bluebell Solar II, LLC DG New York CS II, LLC DG New York CS III, LLC | Bluebell Solar Class A Holdings II, LLC DG 1 Acquisition Co., LLC DG 1 Acquisition Co., LLC | DG New York CS, LLC DG New York CS, LLC | 100% Class B 100% 100% |
| 10/30/2020 11/5/2020 11/5/2020 11/5/2020 | Bluebell Solar II, LLC DG New York CS II, LLC DG New York CS III, LLC DG Development & Acquisition, LLC | Bluebell Solar Class A Holdings II, LLC DG 1 Acquisition Co., LLC DG 1 Acquisition Co., LLC DG 1 Acquisition Co., LLC | DG New York CS, LLC DG New York CS, LLC DG 1, LLC | 100% Class B 100% 100% 100% |
| 10/30/2020 11/5/2020 11/5/2020 11/5/2020 11/12/2020 | Bluebell Solar II, LLC DG New York CS II, LLC DG New York CS III, LLC DG Development & Acquisition, LLC Caldwell Solar 1, LLC | Bluebell Solar Class A Holdings II, LLC DG 1 Acquisition Co., LLC | DG New York CS, LLC DG New York CS, LLC DG 1, LLC DG MAC 1, LLC | 100% Class B 100% 100% 100% 100% |
| 10/30/2020 11/5/2020 11/5/2020 11/5/2020 11/12/2020 11/13/2020 | Bluebell Solar II, LLC DG New York CS II, LLC DG New York CS III, LLC DG Development & Acquisition, LLC Caldwell Solar 1, LLC Saint Solar, LLC | Bluebell Solar Class A Holdings II, LLC DG 1 Acquisition Co., LLC Pine Brooke Class A Holdings, LLC | DG New York CS, LLC DG New York CS, LLC DG 1, LLC DG MAC 1, LLC Pine Brooke, LLC | 100% Class B 100% 100% 100% 100% 100% |
| 10/30/2020 11/5/2020 11/5/2020 11/5/2020 11/5/2020 11/12/2020 11/13/2020 11/19/2020 | Bluebell Solar II, LLC DG New York CS II, LLC DG New York CS III, LLC DG Development & Acquisition, LLC Caldwell Solar 1, LLC Saint Solar, LLC High Majestic II Holdings, LLC | Bluebell Solar Class A Holdings II, LLC DG 1 Acquisition Co., LLC Pine Brooke Class A Holdings, LLC High Majestic II Funding, LLC | DG New York CS, LLC DG New York CS, LLC DG 1, LLC DG MAC 1, LLC Pine Brooke, LLC ESI Energy, LLC | 100% Class B 100% 100% 100% 100% 100% 100% |
| 10/30/2020 11/5/2020 11/5/2020 11/5/2020 11/12/2020 11/13/2020 11/19/2020 11/20/2020 | Bluebell Solar II, LLC DG New York CS II, LLC DG New York CS III, LLC DG Development & Acquisition, LLC Caldwell Solar 1, LLC Saint Solar, LLC High Majestic II Holdings, LLC DG West Valley Holdings, LLC | Bluebell Solar Class A Holdings II, LLC DG 1 Acquisition Co., LLC Pine Brooke Class A Holdings, LLC High Majestic II Funding, LLC DG 1 Acquisition Co., LLC | DG New York CS, LLC DG New York CS, LLC DG 1, LLC DG MAC 1, LLC Pine Brooke, LLC ESI Energy, LLC DG New York CS, LLC | 100% Class B 100% 100% 100% 100% 100% 100% 100% |
| 10/30/2020 11/5/2020 11/5/2020 11/5/2020 11/12/2020 11/13/2020 11/19/2020 11/20/2020 11/23/2020 | Bluebell Solar II, LLC DG New York CS II, LLC DG New York CS III, LLC DG Development & Acquisition, LLC Caldwell Solar 1, LLC Saint Solar, LLC High Majestic II Holdings, LLC DG West Valley Holdings, LLC Rodeo Wind, LLC | Bluebell Solar Class A Holdings II, LLC DG 1 Acquisition Co., LLC Pine Brooke Class A Holdings, LLC High Majestic II Funding, LLC | DG New York CS, LLC DG New York CS, LLC DG 1, LLC DG MAC 1, LLC Pine Brooke, LLC ESI Energy, LLC | 100% Class B 100% 100% 100% 100% 100% 100% 100% 100 |
| 10/30/2020 11/5/2020 11/5/2020 11/5/2020 11/12/2020 11/13/2020 11/19/2020 11/20/2020 | Bluebell Solar II, LLC DG New York CS II, LLC DG New York CS III, LLC DG Development & Acquisition, LLC Caldwell Solar 1, LLC Saint Solar, LLC High Majestic II Holdings, LLC DG West Valley Holdings, LLC | Bluebell Solar Class A Holdings II, LLC DG 1 Acquisition Co., LLC Pine Brooke Class A Holdings, LLC High Majestic II Funding, LLC DG 1 Acquisition Co., LLC | DG New York CS, LLC DG New York CS, LLC DG 1, LLC DG MAC 1, LLC Pine Brooke, LLC ESI Energy, LLC DG New York CS, LLC | 100% Class B 100% 100% 100% 100% 100% 100% 100% |
| 10/30/2020 11/5/2020 11/5/2020 11/5/2020 11/12/2020 11/13/2020 11/19/2020 11/20/2020 11/23/2020 | Bluebell Solar II, LLC DG New York CS II, LLC DG New York CS III, LLC DG Development & Acquisition, LLC Caldwell Solar 1, LLC Saint Solar, LLC High Majestic II Holdings, LLC DG West Valley Holdings, LLC Rodeo Wind, LLC | Bluebell Solar Class A Holdings II, LLC DG 1 Acquisition Co., LLC Pine Brooke Class A Holdings, LLC High Majestic II Funding, LLC DG 1 Acquisition Co., LLC Rodeo Wind Class A Holdings, LLC | DG New York CS, LLC DG New York CS, LLC DG 1, LLC DG MAC 1, LLC Pine Brooke, LLC ESI Energy, LLC DG New York CS, LLC JPM Capital Corporation | 100% Class B 100% 100% 100% 100% 100% 100% 100% 100 |
| 10/30/2020 11/5/2020 11/5/2020 11/5/2020 11/15/2020 11/12/2020 11/13/2020 11/20/2020 11/23/2020 11/24/2020 11/24/2020 11/24/2020 | Bluebell Solar II, LLC DG New York CS II, LLC DG New York CS III, LLC DG Development & Acquisition, LLC Caldwell Solar 1, LLC Saint Solar, LLC High Majestic II Holdings, LLC DG West Valley Holdings, LLC Rodeo Wind, LLC Nutmeg Solar Holdings, LLC | Bluebell Solar Class A Holdings II, LLC DG 1 Acquisition Co., LLC Pine Brooke Class A Holdings, LLC High Majestic II Funding, LLC DG 1 Acquisition Co., LLC Rodeo Wind Class A Holdings, LLC ESI Energy, LLC | DG New York CS, LLC DG New York CS, LLC DG 1, LLC DG MAC 1, LLC Pine Brooke, LLC ESI Energy, LLC DG New York CS, LLC JPM Capital Corporation Nutmeg Solar Funding, LLC | 100% Class B 100% 100% 100% 100% 100% 100% 100% 100 |
| 10/30/2020 11/5/2020 11/5/2020 11/5/2020 11/15/2020 11/12/2020 11/13/2020 11/20/2020 11/23/2020 11/24/2020 11/24/2020 | Bluebell Solar II, LLC DG New York CS II, LLC DG New York CS III, LLC DG Development & Acquisition, LLC Caldwell Solar 1, LLC Saint Solar, LLC High Majestic II Holdings, LLC DG West Valley Holdings, LLC Rodeo Wind, LLC Nutmeg Solar Holdings, LLC Nutmeg Solar Holdings, LLC Nutmeg Solar, LLC | Bluebell Solar Class A Holdings II, LLC DG 1 Acquisition Co., LLC Pine Brooke Class A Holdings, LLC High Majestic II Funding, LLC DG 1 Acquisition Co., LLC Rodeo Wind Class A Holdings, LLC ESI Energy, LLC NextEra Energy Renewables Holdings, LLC | DG New York CS, LLC DG New York CS, LLC DG 1, LLC DG MAC 1, LLC Pine Brooke, LLC ESI Energy, LLC DG New York CS, LLC JPM Capital Corporation Nutmeg Solar Funding, LLC ESI Energy, LLC | 100% Class B 100% 100% 100% 100% 100% 100% 100% 100 |
| 10/30/2020 11/5/2020 11/5/2020 11/5/2020 11/15/2020 11/12/2020 11/13/2020 11/20/2020 11/23/2020 11/24/2020 11/24/2020 11/24/2020 | Bluebell Solar II, LLC DG New York CS II, LLC DG New York CS III, LLC DG Development & Acquisition, LLC Caldwell Solar 1, LLC Saint Solar, LLC High Majestic II Holdings, LLC DG West Valley Holdings, LLC Rodeo Wind, LLC Nutmeg Solar Holdings, LLC Nutmeg Solar, LLC Nutmeg Solar, LLC | Bluebell Solar Class A Holdings II, LLC DG 1 Acquisition Co., LLC Pine Brooke Class A Holdings, LLC High Majestic II Funding, LLC DG 1 Acquisition Co., LLC Rodeo Wind Class A Holdings, LLC ESI Energy, LLC NextEra Energy Renewables Holdings, LLC ESI Energy, LLC | DG New York CS, LLC DG New York CS, LLC DG 1, LLC DG MAC 1, LLC Pine Brooke, LLC ESI Energy, LLC DG New York CS, LLC JPM Capital Corporation Nutmeg Solar Funding, LLC ESI Energy, LLC Nutmeg Solar Holdings, LLC | 100% Class B 100% 100% 100% 100% 100% 100% 100% Class B 1% 100% 100% |
| 10/30/2020 11/5/2020 11/5/2020 11/5/2020 11/12/2020 11/13/2020 11/19/2020 11/20/2020 11/23/2020 11/24/2020 11/24/2020 11/24/2020 11/24/2020 12/4/2020 | Bluebell Solar II, LLC DG New York CS II, LLC DG New York CS III, LLC DG Development & Acquisition, LLC Caldwell Solar 1, LLC Saint Solar, LLC High Majestic II Holdings, LLC DG West Valley Holdings, LLC Rodeo Wind, LLC Nutmeg Solar, LLC Nutmeg Solar, LLC Nutmeg Solar, LLC Ponderosa Wind, LLC | Bluebell Solar Class A Holdings II, LLC DG 1 Acquisition Co., LLC Pine Brooke Class A Holdings, LLC High Majestic II Funding, LLC DG 1 Acquisition Co., LLC Rodeo Wind Class A Holdings, LLC ESI Energy, LLC NextEra Energy Renewables Holdings, LLC ESI Energy, LLC Pine Brooke Class A Holdings, LLC | DG New York CS, LLC DG New York CS, LLC DG 1, LLC DG MAC 1, LLC Pine Brooke, LLC ESI Energy, LLC DG New York CS, LLC JPM Capital Corporation Nutmeg Solar Funding, LLC ESI Energy, LLC Nutmeg Solar Holdings, LLC Pine Brooke, LLC | 100% Class B 100% 100% 100% 100% 100% 100% 100% Class B 1% 100% 100% |
| 10/30/2020 11/5/2020 11/5/2020 11/5/2020 11/12/2020 11/13/2020 11/19/2020 11/20/2020 11/23/2020 11/24/2020 11/24/2020 12/4/2020 12/4/2020 12/9/2020 | Bluebell Solar II, LLC DG New York CS II, LLC DG New York CS III, LLC DG Development & Acquisition, LLC Caldwell Solar 1, LLC Saint Solar, LLC High Majestic II Holdings, LLC DG West Valley Holdings, LLC Rodeo Wind, LLC Nutmeg Solar Holdings, LLC Nutmeg Solar, LLC Nutmeg Solar, LLC Ponderosa Wind, LLC Wolf Ridge Wind Energy, LLC | Bluebell Solar Class A Holdings II, LLC DG 1 Acquisition Co., LLC Pine Brooke Class A Holdings, LLC High Majestic II Funding, LLC DG 1 Acquisition Co., LLC Rodeo Wind Class A Holdings, LLC ESI Energy, LLC NextEra Energy Renewables Holdings, LLC ESI Energy, LLC Pine Brooke Class A Holdings, LLC Beargrass Wind Class A Holdings, LLC | DG New York CS, LLC DG New York CS, LLC DG 1, LLC DG MAC 1, LLC Pine Brooke, LLC ESI Energy, LLC DG New York CS, LLC JPM Capital Corporation Nutmeg Solar Funding, LLC ESI Energy, LLC Nutmeg Solar Holdings, LLC Pine Brooke, LLC Beargrass Wind, LLC | 100% Class B 100% 100% 100% 100% 100% 100% 100% 100 |
| 10/30/2020 11/5/2020 11/5/2020 11/5/2020 11/15/2020 11/12/2020 11/13/2020 11/20/2020 11/23/2020 11/24/2020 11/24/2020 11/24/2020 12/4/2020 12/9/2020 | Bluebell Solar II, LLC DG New York CS II, LLC DG New York CS III, LLC DG Development & Acquisition, LLC Caldwell Solar 1, LLC Saint Solar, LLC High Majestic II Holdings, LLC DG West Valley Holdings, LLC Rodeo Wind, LLC Nutmeg Solar Holdings, LLC Nutmeg Solar, LLC Nutmeg Solar, LLC Volumeg Solar, LLC Volumeg Solar, LLC Volumeg Solar, LLC Voling Ridge Wind Energy, LLC High Majestic Wind I, LLC, | Bluebell Solar Class A Holdings II, LLC DG 1 Acquisition Co., LLC Pine Brooke Class A Holdings, LLC High Majestic II Funding, LLC DG 1 Acquisition Co., LLC Rodeo Wind Class A Holdings, LLC ESI Energy, LLC NextEra Energy Renewables Holdings, LLC ESI Energy, LLC Pine Brooke Class A Holdings, LLC Beargrass Wind Class A Holdings, LLC Beargrass Wind Class A Holdings, LLC Beargrass Wind Class A Holdings, LLC | DG New York CS, LLC DG New York CS, LLC DG 1, LLC DG MAC 1, LLC Pine Brooke, LLC ESI Energy, LLC DG New York CS, LLC JPM Capital Corporation Nutmeg Solar Funding, LLC ESI Energy, LLC Nutmeg Solar Holdings, LLC Pine Brooke, LLC Beargrass Wind, LLC Beargrass Wind, LLC Beargrass Wind, LLC | 100% Class B 100% 100% 100% 100% 100% 100% 100% 100 |
| 10/30/2020 11/5/2020 11/5/2020 11/5/2020 11/15/2020 11/12/2020 11/13/2020 11/20/2020 11/23/2020 11/24/2020 11/24/2020 11/24/2020 12/9/2020 12/9/2020 12/9/2020 | Bluebell Solar II, LLC DG New York CS II, LLC DG New York CS III, LLC DG Development & Acquisition, LLC Caldwell Solar 1, LLC Saint Solar, LLC High Majestic II Holdings, LLC DG West Valley Holdings, LLC Rodeo Wind, LLC Nutmeg Solar Holdings, LLC Nutmeg Solar, LLC Wutmeg Solar, LLC Wutmeg Solar, LLC Wolf Ridge Wind, LLC Wolf Ridge Wind Energy, LLC High Majestic Wind I, LLC, Weatherford Wind I, LLC, | Bluebell Solar Class A Holdings II, LLC DG 1 Acquisition Co., LLC Pine Brooke Class A Holdings, LLC High Majestic II Funding, LLC DG 1 Acquisition Co., LLC Rodeo Wind Class A Holdings, LLC ESI Energy, LLC NextEra Energy Renewables Holdings, LLC ESI Energy, LLC Pine Brooke Class A Holdings, LLC Beargrass Wind Class A Holdings, LLC | DG New York CS, LLC DG New York CS, LLC DG 1, LLC DG MAC 1, LLC Pine Brooke, LLC ESI Energy, LLC DG New York CS, LLC JPM Capital Corporation Nutmeg Solar Funding, LLC ESI Energy, LLC Nutmeg Solar Holdings, LLC Pine Brooke, LLC Beargrass Wind, LLC Beargrass Wind, LLC Beargrass Wind, LLC | 100% Class B 100% 100% 100% 100% 100% 100% 100% 100 |
| 10/30/2020 11/5/2020 11/5/2020 11/5/2020 11/15/2020 11/13/2020 11/13/2020 11/20/2020 11/23/2020 11/24/2020 11/24/2020 12/4/2020 12/9/2020 12/9/2020 12/9/2020 | Bluebell Solar II, LLC DG New York CS II, LLC DG New York CS III, LLC DG Development & Acquisition, LLC Caldwell Solar 1, LLC Saint Solar, LLC High Majestic II Holdings, LLC DG West Valley Holdings, LLC Rodeo Wind, LLC Nutmeg Solar, LLC Nutmeg Solar, LLC Nutmeg Solar, LLC Volf Ridge Wind Energy, LLC High Majestic Wind I, LLC Weatherford Wind, LLC Weatherford Wind, LLC Blue Summit I Wind, LLC | Bluebell Solar Class A Holdings II, LLC DG 1 Acquisition Co., LLC Pine Brooke Class A Holdings, LLC High Majestic II Funding, LLC DG 1 Acquisition Co., LLC Rodeo Wind Class A Holdings, LLC ESI Energy, LLC NextEra Energy Renewables Holdings, LLC ESI Energy, LLC Pine Brooke Class A Holdings, LLC Beargrass Wind Class A Holdings, LLC | DG New York CS, LLC DG New York CS, LLC DG 1, LLC DG MAC 1, LLC Pine Brooke, LLC ESI Energy, LLC DG New York CS, LLC JPM Capital Corporation Nutmeg Solar Funding, LLC ESI Energy, LLC Nutmeg Solar Holdings, LLC Pine Brooke, LLC Beargrass Wind, LLC | 100% Class B 100% 100% 100% 100% 100% 100% 100% Class B 1% 100% 100% 100% 100% 100% |

| | | | | 95% Class A; |
|--------------------------|--|---|--|------------------------------|
| 12/10/2020 | Grayhawk Wind, LLC | Grayhawk Wind Class A Holdings, LLC | Sponsor Holdings, LLC | 100% Class B |
| 12/11/2020 | Golden Plains, LLC | Golden Plains Class A Holdings, LLC | BAL Investment & Advisory, Inc. | 100% Class B |
| 12/11/2020 | Grayhawk Wind, LLC | Sponsor Holdings, LLC | Wells Fargo Central Pacific Holdings, LLC | 100% Class B |
| 12/14/2020 | Minco Wind Interconnection Services, LLC | Minco Wind, LLC | Minco Wind I, LLC | 50% |
| 12/16/2020 | Soldier Creek Wind, LLC | Pine Brooke Class A Holdings, LLC | Pine Brooke, LLC | 100% |
| 12/16/2020 | Pine Brooke Class A Holdings, LLC | Pine Brooke Funding, LLC | Renewable Portfolio Holdings, LLC | 100% Class B |
| 12/16/2020 | Pine Brooke Class A Holdings, LLC | Pine Brooke Funding, LLC | Renewable Portfolio Holdings, LLC | 100% Class C |
| 12/16/2020 | Pine Brooke Class A Holdings, LLC | Renewable Portfolio Holdings, LLC | SIP SellCo, LLC | 100% Class B |
| 12/16/2020 | Pine Brooke Class A Holdings, LLC | Renewable Portfolio Holdings, LLC | NEP US SellCo, LLC | 100% Class C |
| 12/18/2020 | Pine Brooke Class A Holdings, LLC | NEP US SellCo, LLC | NextEra Energy Partners Acquisitions, LLC | 100% Class C |
| 12/18/2020 | Wilmot Energy Center, LLC | NEP US SellCo, LLC | NextEra Energy Partners Acquisitions, LLC | 100% |
| 12/16/2020 | Golden Plains Class A Holdings, LLC | Golden Plains Funding, LLC | NextEra Energy Partners Acquisitions, LLC | 100% |
| 12/18/2020 | Pine Brooke Class A Holdings, LLC | NextEra Energy Partners Acquisitions, LLC | NextEra Energy US Partners Holdings, LLC | 100% Class C |
| 12/18/2020 | Golden Plains Class A Holdings, LLC | NextEra Energy Partners Acquisitions, LLC | NextEra Energy US Partners Holdings, LLC | 100% |
| 12/18/2020 12/18/2020 | Pine Brooke Class A Holdings, LLC Golden Plains Class A Holdings, LLC | NextEra Energy US Partners Holdings, LLC NextEra Energy US Partners Holdings, LLC | Genesis Purchaser Holdings, LLC Genesis Purchaser Holdings, LLC | 100% Class C 100% |
| 12/18/2020 | Pine Brooke Class A Holdings, LLC | Genesis Purchaser Holdings, LLC | Genesis Purchaser, LLC | 100% 100% Class C |
| 12/18/2020 | Golden Plains Class A Holdings, LLC | Genesis Purchaser Holdings, LLC | Genesis Purchaser, LLC | 100% Class C |
| 12/18/2020 | Pine Brooke Class A Holdings, LLC | Genesis Purchaser, LLC | Genesis Funding Holdings, LLC | 100% 100% Class C |
| 12/18/2020 | Golden Plains Class A Holdings, LLC | Genesis Purchaser, LLC | Genesis Solar Funding Holdings, LLC | 100% Class C |
| 12/18/2020 | Pine Brooke Class A Holdings, LLC | Genesis Solar Funding Holdings, LLC | Genesis Solar Funding, LLC | 100% Class C |
| 12/18/2020 | Golden Plains Class A Holdings, LLC | Genesis Solar Funding Holdings, LLC | Genesis Solar Funding, LLC | 100% |
| 12/18/2020 | Pine Brooke Class A Holdings, LLC | Genesis Solar Funding, LLC | Genesis Solar Holdings, LLC | 100% Class C |
| 12/18/2020 | Pine Brooke Class A Holdings, LLC | SIP SellCo, LLC | KKR Pine Brooke Issuer, LLC | 100% Class B |
| 12/18/2020 | Elk City Wind, LLC | Genesis Solar Funding, LLC | Genesis Solar Holdings, LLC | 100% |
| 12/18/2020 | Golden Plains Class A Holdings, LLC | Genesis Solar Funding, LLC | Genesis Solar Holdings, LLC | 100% |
| | · 3-, | 5, · | g-, | |
| 12/18/2020 | Genesis Solar Holdings, LLC | Genesis Solar Funding, LLC | KKR Genesis TL Borrower LLC | 68.4869% Class B |
| 12/18/2020 | Wilmot Energy Center, LLC | NextEra Energy Partners Acquisitions, LLC | Genesis Solar Holdings, LLC | 100% |
| 12/18/2020 | Wilmot Energy Center, LLC | Genesis Solar Holdings, LLC | Golden Plains Class A Holdings, LLC | 100% |
| | | | | 100% Class B; |
| 12/19/2020 | Bright Wind, LLC | Bright Wind Class A Holdings, LLC | Bright Wind Portfolio, LLC | 95% Class A |
| 12/23/2020 | Blue Summit Interconnection, LLC | Blue Summit Wind, LLC | Blue Summit I Wind, LLC | 25% |
| 12/23/2020 | Vasco Winds, LLC | Golden Winds Holdings, LLC | ESI Energy, LLC | 100% |
| 12/23/2020 | Windpower Partners 1993, LLC | Golden Winds Holdings, LLC | ESI Energy, LLC | 100% |
| 12/23/2020 | NextEra Energy Montezuma II Wind, LLC | Golden Winds Holdings, LLC | ESI Energy, LLC | 100% |
| 12/23/2020 | Sky River LLC | Legacy Renewables, LLC | ESI Energy, LLC | 100% |
| 12/23/2020 | High Winds, LLC | FPL Energy American Wind, LLC | ESI Energy, LLC | 100% |
| 12/23/2020 12/27/2020 | FPL Energy Green Power Wind, LLC Tuscola Wind II, LLC | ESI California Holdings, Inc. Green Racer Wind, LLC | ESI Energy, LLC ESI Energy, LLC | 100% 100% |
| 12/27/2020 | North Sky River Energy, LLC | North Sky River Energy Holdings, LLC | ESI Energy, LLC | 100% |
| 12/27/2020 | Red Mesa Wind Investments, LLC | Tsuga Pine Wind, LLC | ESI Energy, LLC | 100% |
| 12/28/2020 | Lee North, LLC | Tsuga Pine Wind, LLC | ESI Energy, LLC | 100% |
| 12/29/2020 | Red Mesa Wind Investments, LLC | ESI Energy, LLC | Blue Iris Wind, LLC | 100% |
| 12/30/2020 | Lee North, LLC | ESI Energy, LLC | Blue Iris Wind, LLC | 100% |
| 12/31/2020 | Tuscola Wind II, LLC | ESI Energy, LLC | Blue Iris Wind, LLC | 100% |
| 1/1/2021 | North Sky River Energy, LLC | ESI Energy, LLC | Blue Iris Wind, LLC | 100% |
| 12/29/2020 12/29/2020 | Bright Wind, LLC | Bright Wind Portfolio, LLC | Wells Fargo Central Pacific Holdings, Inc. | 100% Class B 100% Class B |
| 12/29/2020 | Rose Wind, LLC Beargrass Wind, LLC | Rose Wind Class A Holdings, LLC Beargrass Wind Class A Holdings, LLC | JPM Capital Corporation EFS Renewables Holdings, LLC | 100% Class B |
| 12/30/2020 | NextEra Energy Qualified Opportunity Zone Business I, LLC | ESI Energy, LLC | Rodeo Wind, LLC | 100% Class B |
| 12/30/2020 | Cedar Springs Wind III, LLC | Rodeo Wind Holdings, LLC | Rodeo Wind, LLC | 100% |
| 12/30/2020 | Mohave County Wind Farm LLC | Rodeo Wind Holdings, LLC | Rodeo Wind, LLC | 100% |
| 12/31/2020 | Wilmot Energy Center, LLC | Golden Plains Class A Holdings, LLC | Golden Plains, LLC | 100% |
| 12/31/2020 | High Majestic II Wind Properties, LLC | JPM Capital Corporation | High Majestic II Funding, LLC | 100% Class B |
| 12/31/2020 | DG Portfolio 2019 Holdings, LLC | DG 1 Acquisition Co., LLC | ESI Energy, LLC | 100% |
| 12/31/2020 | DG Waipio, LLC | DG 1 Acquisition Co., LLC | ESI Energy, LLC | 100% |
| 12/31/2020 | Chicot Solar Holdings, LLC W2 Solar Holdings, LLC | ESI Energy, LLC | Solar Holdings Portfolio 12, LLC | 100% |
| 1/1/2021 1/2/2021 | DG Portfolio 2019 Holdings, LLC | ESI Energy, LLC | Solar Holdings Portfolio 12, LLC Solar Holdings Portfolio 12, LLC | 100% 100% |
| 1/3/2021 | DG Waipio, LLC | ESI Energy, LLC ESI Energy, LLC | Solar Holdings Portfolio 12, LLC | 100% |
| 12/31/2020 | Solar Holdings Portfolio 12, LLC | ESI Energy, LLC | NEP US SellCo II, LLC | 66% Class A |
| 12/31/2020 | Solar Holdings Portfolio 12, LLC | ESI Energy, LLC | NEP US SellCo II, LLC | 33% Class C |
| 12/31/2020 | Solar Holdings Portfolio 12, LLC | ESI Energy, LLC | Renewable Portfolio Holdings, LLC | 1% Class B |
| 12/31/2020 | Sky River LLC | ESI Energy, LLC | Sky River Wind Holdings, LLC | 100% |
| 12/31/2020 | Sky River Wind, LLC | ESI Energy, LLC | SR Wind Holdings, LLC | 100% |
| 12/31/2020 | Vasco Winds, LLC | ESI Energy, LLC | Vasco Winds Holdings, LLC | 100% |
| 12/31/2020 | Bayhawk Wind Holdings, LLC | NextEra Energy Partners Acquisitions, LLC | Bayhawk Wind Portfolio, LLC Blue Iris Wind Portfolio, LLC | 100% |
| 12/31/2020 12/31/2020 | Blue Iris Wind Holdings, LLC Sierra Solar Funding, LLC | ESI Energy, LLC ESI Energy, LLC | W2 Solar Holdings, LLC | 100% 100% |
| 12/31/2020 | Blythe Solar Funding, LLC | ESI Energy, LLC | Blythe Portfolio, LLC | 100% |
| 12/31/2020 | Blythe Solar Funding II, LLC | ESI Energy, LLC | Blythe Portfolio II, LLC | 100% |
| 12/31/2020 | Red Sky Solar Funding, LLC | ESI Energy, LLC | Red Sky Portfolio, LLC | 100% |
| 12/31/2020 | FPL Energy Green Power Wind, LLC | ESI Energy, LLC | Green Power CA Holdings, LLC | 100% |
| 12/31/2020 | Redwood Trails Wind Holdings, LLC | ESI Energy, LLC | Redwood Trails Portfolio, LLC | 100% |
| 12/31/2020 | High Winds, LLC | ESI Energy, LLC | HW CA Holdings, LLC | 100% |
| 12/31/2020 | NextEra Energy Montezuma II Wind, LLC | ESI Energy, LLC | Montezuma Wind Holdings II, LLC | 100% |
| 12/31/2020 | Windpower Partners 1993, LLC | ESI Energy, LLC | WPP 1993 Holdings, LLC | 100% |
| 12/31/2020 | Shafter Solar Holdings, LLC | NextEra Energy US Partners Holdings, LLC | Shafter Solar Portfolio, LLC | 100% |
| 12/31/2020 | McCoy Solar Holdings, LLC | Solar Holdings SellCo, LLC | McCoy CA II, LLC | 49.99% |
| 12/31/2020 | McCoy Solar Holdings, LLC | NextEra Energy Solar Partners Acquisitions, LLC | McCoy CA II, LLC | 50.01% |
| 12/31/2020 12/31/2020 | Adelanto Solar Funding, LLC Adelanto Solar Funding, LLC | Solar Holdings SellCo, LLC NextEra Energy Solar Partners Acquisitions, LLC | Adelanto CA I, LLC Adelanto CA II, LLC | 49.99% 50.01% |
| 1210 112020 | Adolatio Oolat i unuity, LLO | HOMEIA ETIOTYY OOIAI FAITHEIS ACQUISITIOTIS, ELC | Adelanto OA II, LLO | JU.U 1 /0 |
| | | | | |

CONVERSIONS

DATE ENTIT

3/1/2020 ESI N CONVERTED TO (Jurisdiction)
ESI Northeast Energy GP, LLC (DE LLC) ENTITY (Jurisdiction) ESI Northeast Energy GP, Inc. (FL corp)

| NAME CHA | ANGES | | |
|-------------------------|---|--|--|
| DATE | FORMER NAME | CHANGED TO | |
| 1/10/2020 | Alcove Springs Wind, LLC | Irish Creek Wind, LLC | |
| 1/28/2020 | Hallam Wind, LLC | Gage Wind, LLC | |
| 2/10/2020 | Granite Energy Center, LLC | High Tree Solar, LLC | |
| 3/5/2020 | Blue Summit Wind III Class A Holdings, LLC | Pine Brooke, LLC | |
| 3/5/2020 | Blue Summit Wind III Holdings, LLC | Pine Brooke Class A Holdings, LLC | |
| 3/20/2020 | Table Top Wind Project LLC | Platte Wind, LLC | |
| 3/30/2020 | Blue Summit Wind III Portfolio, LLC | Pine Brooke Funding, LLC | |
| 4/21/2020 | Oliver Wind II, LLC | Oliver Wind Energy Center II, LLC | |
| 6/4/2020 | Burke Wind Interconnection, LLC | Northern Divide Interconnection, LLC | |
| 6/8/2020 | DG Massachusetts Solar, LLC | DG Massachusetts CS, LLC | |
| 8/19/2020 | Twin Wind, LLC | Three Waters Wind Farm Holdings, LLC | |
| 9/29/2020 | Palms Holdings, LLC | Palms Portfolio Holdings, LLC | |
| 10/22/2020 | Safanad NEER Data Center LLC | Safanad DC I LLC | |
| 11/12/2020 | UES Trestles LLC | Harquahala Flats Solar, LLC | |
| 12/9/2020 | Houston Enterprise, LLC | Houston Enterprise DC, LLC | |
| MERGERS | | | |
| DATE | MERGING ENTITY | MERGED WITH AND INTO | |
| 6/17/2020 | Logan Connect LLC | Logan Wind Energy LLC | |
| 6/17/2020 | Peetz Table Transmission Line, LLC | Peetz Table Wind Energy, LLC | |
| 6/30/2020 | Pegasus Wind A, LLC | Pegasus Wind, LLC | |
| 6/30/2020 | Pegasus Shared Facilities, LLC | Pegasus Wind, LLC | |
| 6/30/2020 | Pegasus Energy B, LLC | Pegasus Wind, LLC | |
| 10/30/2020 | Project Vista, Inc. | Sighten, Inc. | |
| 12/18/2020 | Northern Divide Interconnection, LLC | GR Bage (DE), LLC | |
| | | | |
| DISSOLUT | | | |
| DATE | ENTITY | JURISDICTION | |
| 12/31/2020 | Parrish 1 Solar, LLC | Florida | |
| 12/31/2020 | Parrish 2 Solar, LLC | Florida | |
| 12/31/2020 | Graceville PV1, LLC | Florida | |
| 12/31/2020 | Glenn St. Mary Solar, LLC | Florida | |
| ENTITIES | 201.0 | | |
| ENTITIES S | | 001070 | |
| DATE | ENTITY | SOLD TO | |
| 2/11/2020 | NextEra Energy Espana, S.L.(1) | Saeta, a subsidiary of Brookfield | |
| 4/27/2020 | Sugar Creek Solar, LLC | Railsplitter Solar, LLC | |
| 9/16/2020 9/25/2020 | Cherrywood Solar II, LLC | Blue Planet Renewable Energy, LLC | |
| 9/25/2020 12/17/2020 | Mt. Storm Wind Force Holdings, LLC (2) Mount Storm Acquisition Company, LLC | Renew Development Holdco LLC Renew Development Holdco LLC | |
| 12/17/2020 | Crowned Ridge Wind II, LLC (3) | Northern States Power Company | |
| Notes | | | |
| Notes Note 1 | Included 1009/ oursership intercets in Nov45 5 | Engage Objecting Services S.I. Digete Termonolog Entermodure S.I.I. and Digete Termonolog Entermodure 2.C.I.I. and Termonolog Entermodure 2.C.I.I. | |
| NOIE I | interest in Evacuacion Valdecabelleros, S.L. | Espana Operating Services, S.L., Planta Termosolar Extremadura, S.L.U. and Planta Termosola Extremadura 2 S.L.U. and partial ownership | |
| Note 2 | Included 100% membership interest in Mt. Storm Wind I | Force LLC | |
| Note 3 | Included 50% ownership interest in Crowned Ridge Inte | | |
| .1010 0 | | | |

```
NextEra Energy, Inc.
 700 Universe, LLC (100%; Sole Member)
 Gulf Power Company (100%; Shareholder)
   Gulf Power Economic Development Fund, Inc. (100%; Member)
   Gulf Power Foundation, Inc. (100%; Shareholder)
 EFH Merger Co., LLC (100%; Sole Member)
 FPL Historical Museum, Inc. (100%; Member)
 Florida Power & Light Company (100%; Shareholder)
   ALDH Realty Holdings, LLC (100%; Sole Member)
     Alton Leigh Investments, LLC (100%; Sole Member)
     Double Hook Realty, LLC (100%; Sole Member)
   APOG, LLC (25%; Member)
   Cedar Bay Holdings, LLC (100%; Sole Member)
     Cedar Bay Cogeneration, LLC (100%; Sole Member)
      Cedar Bay Generating Company, Limited Partnership (2%; Limited Partner)
      Cedar Bay Generating Company, Limited Partnership (78%; General Partner)
     Cedar II Power, LLC (100%; Sole Member)
      Cedar Bay Generating Company, Limited Partnership (20%; Managing General
      Partner)
   FPL Energy Services, Inc. (100%; Shareholder)
     FPL Readi-Power, LLC (100%; Sole Member)
     FPL Smart Services, LLC (100%; Sole Member)
     Jupiter-Tequesta A/C, Plumbing & Electric, LLC (100%; Sole Member)
   FPL Enersys, Inc. (100%; Shareholder)
     FPL Services, LLC (100%; Sole Member)
   FPL Recovery Funding LLC (100%; Sole Member)
   Florida Maid Drainage and Irrigation Association (100%; Sole Member)
   GR Woodford Properties, LLC (100%; Sole Member)
   KPB Financial Corp. (100%; Shareholder)
   Palm Power LLC (100%; Sole Member)
     Indiantown Cogeneration, L.P. (10%; General Partner)
      Indiantown Cogeneration Funding Corporation (100%; Shareholder)
     Thaleia, LLC (100%; Sole Member)
      Indiantown Cogeneration, L.P. (40%; Limited Partner)
        Indiantown Cogeneration Funding Corporation (100%; Shareholder)
      Indiantown Project Investment Partnership, L.P. (75.19%; Limited Partner)
        Indiantown Cogeneration, L.P. (19.95%; General Partner)
          Indiantown Cogeneration Funding Corporation (100%; Shareholder)
   Parcel 5A Property Owners Association, Inc. (100%; Member)
   Pivotal Utility Holdings, Inc. (100%; Shareholder)
   Private Fuel Storage L.L.C. (12.5%; Member)
   RGS Realty Holdings, LLC (100%; Sole Member)
     Gray Sky Investments, LLC (100%; Sole Member)
     RGS Realty, LLC (100%; Sole Member)
   Toyan Enterprises, LLC (100%; Sole Member)
     Indiantown Cogeneration, L.P. (30.05%; Limited Partner)
      Indiantown Cogeneration Funding Corporation (100%; Shareholder)
     Indiantown Project Investment Partnership, L.P. (24.81%; General Partner)
      Indiantown Cogeneration, L.P. (19.95%; General Partner)
        Indiantown Cogeneration Funding Corporation (100%; Shareholder)
 NEE Acquisition Sub I, LLC (100%; Sole Member)
 NEE Acquisition Sub II, Inc. (100%; Shareholder)
 NextEra Energy Capital Holdings, Inc. (100%; Shareholder)
```

```
Alandco Inc. (100%; Shareholder)
 Alandco I, Inc. (100%; Shareholder)
 Alandco/Cascade, Inc. (100%; Shareholder)
Data Center Logistics, LLC (100%; Sole Member)
EMB Investments, Inc. (100%; Shareholder)
FN Investments, LLC (100%; Sole Member)
FPL Investments, LLC (100%; Sole Member)
NextCity Networks Holdings, LLC (100%; Sole Member)
 NextCity Networks, LLC (100%; Sole Member)
NextEra Energy Equipment Leasing, LLC (100%; Sole Member)
NextEra Energy Infrastructure, LLC (100%; Sole Member)
 Horse Hollow Generation Tie Holdings, LLC (100%; Sole Member)
   Horse Hollow Generation Tie, LLC (100%; Sole Member)
 NextEra Energy Transmission, LLC (100%; Sole Member)
   Bay Area Transmission Holdings, LLC (100%; Sole Member)
     Trans Bay Funding II LLC (100%; Sole Member)
      Transmission Services Holdings LLC (100%; Sole Member)
        Trans Bay Cable LLC (100%; Sole Member)
   Blue Heron Land Associates, LLC (100%; Sole Member)
   Horizon West Transmission, LLC (100%; Sole Member)
   Lone Star Transmission Holdings, LLC (100%; Sole Member)
     Lone Star Transmission Capital, LLC (100%; Sole Member)
      Lone Star Transmission, LLC (100%; Sole Member)
   New Hampshire Transmission, LLC (100%; Sole Member)
   NextEra Energy Hawaii, LLC (100%; Sole Member)
   NextEra Energy Transmission Investments, LLC (100%; Sole Member)
   NextEra Energy Transmission MidAtlantic Holdings, LLC (100%; Sole Member)
    NextEra Energy Transmission MidAtlantic Indiana, Inc. (100%; Shareholder)
   NextEra Energy Transmission Midwest, LLC (100%; Sole Member)
   NextEra Energy Transmission New England, LLC (100%; Sole Member)
    NextEra Energy Transmission Vermont, LLC (100%; Sole Member)
   NextEra Energy Transmission New York, Inc. (100%; Shareholder)
   NextEra Energy Transmission Southwest, LLC (100%; Sole Member)
   NextEra Transmission Asset Acquisition Holdings, LLC (100%; Sole Member)
   PWD & PWP, LLC (100%; Sole Member)
   SCal Acquisition LLC (100%; Sole Member)
NextEra Energy Resources, LLC (100%; Sole Member)
 BAC Investment Corp. (100%; Shareholder)
 Common Unit Holdings, LLC (100%; Sole Member)
   NextEra Energy Partners, LP (0.817091994%; Limited Partner)
    NextEra Energy Operating Partners GP, LLC (100%; Sole Member)
      NextEra Energy Operating Partners, LP (100%; General Partner)
        NextEra Energy US Partners Holdings, LLC (100%; Sole Member)
          Elk City Wind Holdings, LLC (100%; Sole Member)
          Genesis Purchaser Holdings, LLC (100%; Sole Member)
           Genesis Purchaser, LLC (100%; Sole Member)
             Genesis Solar Funding Holdings, LLC (100%; Sole Member)
               Genesis Solar Funding, LLC (100%; Sole Member)
                 Genesis Solar Holdings, LLC (31.5131%; Class B Member)
                  Elk City Wind, LLC (100%; Sole Member)
                  Genesis Solar, LLC (100%; Sole Member)
                    NextEra Desert Center Blythe, LLC (50%; Member)
```

```
Golden Plains, LLC (100%; Class A Member)
            Baldwin Wind Energy, LLC (100%; Sole Member)
           Northern Colorado Wind Energy Center II, LLC (100%; Sole
             Northern Colorado Interconnect, LLC (12.9%; Member)
           Northern Colorado Wind Energy Center, LLC (100%; Sole
             Northern Colorado Interconnect, LLC (87.1%; Managing
             Member)
           Wilmot Energy Center, LLC (100%; Sole Member)
        Pine Brooke Class A Holdings, LLC (40%; Class C
        Member)
          Pine Brooke, LLC (100%; Class A Member)
           Blue Summit III Wind, LLC (100%; Sole Member)
             Blue Summit Interconnection, LLC (25%; Member)
           Harmony Florida Solar, LLC (100%; Sole Member)
            Ponderosa Wind, LLC (100%; Sole Member)
            Saint Solar, LLC (100%; Sole Member)
            Sanford Airport Solar, LLC (100%; Sole Member)
            Soldier Creek Wind, LLC (100%; Sole Member)
            Taylor Creek Solar, LLC (100%; Sole Member)
      Genesis Solar Holdings, LLC (100% Class A Member)
        Elk City Wind, LLC (100%; Sole Member)
        Genesis Solar, LLC (100%; Sole Member)
          NextEra Desert Center Blythe, LLC (50%; Member)
        Golden Plains Class A Holdings, LLC (100%; Sole Member)
          Golden Plains, LLC (100%; Class A Member)
            Baldwin Wind Energy, LLC (100%; Sole Member)
           Northern Colorado Wind Energy Center II, LLC (100%; Sole
             Northern Colorado Interconnect, LLC (12.9%; Member)
           Northern Colorado Wind Energy Center, LLC (100%; Sole
           Member)
             Northern Colorado Interconnect, LLC (87.1%; Managing
             Member)
            Wilmot Energy Center, LLC (100%; Sole Member)
        Pine Brooke Class A Holdings, LLC (40%; Class C Member)
          Pine Brooke, LLC (100%; Class A Member)
            Blue Summit III Wind, LLC (100%; Sole Member)
             Blue Summit Interconnection, LLC (25%; Member)
            Harmony Florida Solar, LLC (100%; Sole Member)
            Ponderosa Wind, LLC (100%; Sole Member)
            Saint Solar, LLC (100%; Sole Member)
            Sanford Airport Solar, LLC (100%; Sole Member)
            Soldier Creek Wind, LLC (100%; Sole Member)
            Taylor Creek Solar, LLC (100%; Sole Member)
Mountain Prairie Wind Holdings, LLC (100%; Sole Member)
 Mountain Prairie Wind, LLC (100%; Sole Member)
   Northern Colorado Wind Energy, LLC (100%; Sole Member)
NextEra Energy Partners Acquisitions, LLC (100%; Sole Member)
 Baldwin Wind Holdings, LLC (100%; Sole Member)
   Baldwin Wind, LLC (100%; Sole Member)
```

Golden Plains Class A Holdings, LLC (100%; Sole Member)

```
Bayhawk Wind Portfolio, LLC (100%; Sole Member)
 Bayhawk Wind Holdings, LLC (100%; Sole Member)
   Bayhawk Wind, LLC (100%; Class A Member)
     Cedar Bluff Wind, LLC (100%; Sole Member)
     Golden Hills Wind, LLC (100%; Sole Member)
      Golden Hills Interconnection, LLC (67.6%; Managing Member)
Golden Plains Funding, LLC (100%; Sole Member)
Golden West Wind Holdings, LLC (100%; Sole Member)
 Golden West Power Partners, LLC (100%; Class A Member)
Javelina Wind Funding, LLC (100%; Sole Member)
 Javelina Wind Energy Holdings, LLC (100%; Class A Member)
   Javelina Wind Energy, LLC (100%; Sole Member)
     Javelina Interconnection, LLC (55%; Managing Member)
Mammoth Plains Wind Project Holdings, LLC (100%; Sole Member)
 Mammoth Plains Wind Project, LLC (100%; Class A
 Member)
Meadowlark Wind Holdings, LLC (100%; Sole Member)
 Meadowlark Wind, LLC (100%; Sole Member)
   FPL Energy Stateline Holdings, L.L.C. (100%; Sole Member)
NEP Renewables Holdings II, LLC (100%; Sole Member)
 NEP Renewables II, LLC (100% Class A; Managing Member)
   Ashtabula Wind II, LLC (100%; Sole Member)
   Ashtabula Wind III, LLC (100%; Sole Member)
   FPL Energy Vansycle L.L.C. (100%; Sole Member)
   Garden Wind, LLC (100%; Sole Member)
   Perrin Ranch Wind, LLC (100%; Sole Member)
   Rosmar Portfolio, LLC (100%; Sole Member)
     Rosmar Holdings, LLC (100% Class C; Member)
      Marshall Solar, LLC (100%; Sole Member)
      Roswell Solar, LLC (100%; Sole Member)
        Roswell Solar Holdings, LLC (100%; Sole Member)
   SSSS Holdings, LLC (100%; Sole Member)
     Silver State South Solar, LLC (49.99%; Managing Member)
      Silver State Solar Power South, LLC (100%; Sole Member)
   Tuscola Bay Wind, LLC (100%; Sole Member)
   White Oak Energy Holdings, LLC (100%; Sole Member)
     White Oak Energy LLC (100%; Sole Member)
NEP Renewables Holdings, LLC (100%; Sole Member)
 NEP Renewables, LLC (100% Class A; Managing Member)
   Breckinridge Wind Class A Holdings, LLC (100%; Sole Member)
     Breckinridge Wind Project, LLC (100%; Class A Member)
   Carousel Wind Holdings, LLC (100%; Sole Member)
     Carousel Wind Farm, LLC (100%; Class A Member)
   Monarch Wind Holdings, LLC (100%; Sole Member)
     Monarch Wind, LLC (100%; Class A Member)
      Javelina Wind Holdings II, LLC (100%; Sole Member)
        Javelina Wind Energy II, LLC (100%; Sole Member)
          Javelina Interconnection, LLC (45%; Member)
      Rush Springs Wind Energy, LLC (100%; Sole Member)
   Mountain View Solar Holdings, LLC (100%; Sole Member)
     Mountain View Solar, LLC (100%; Sole Member)
```

```
Pacific Plains Wind Class A Holdings, LLC (100%; Sole Member)
      Pacific Plains Wind, LLC (100%; Class A Member)
        Cottonwood Wind Project Holdings, LLC (100%; Sole Member)
          Cottonwood Wind Project, LLC (100%; Sole Member)
        Golden Hills North Wind, LLC (100%; Sole Member)
          Golden Hills Interconnection, LLC (32.4%; Member)
        NextEra Energy Bluff Point, LLC (100%; Sole Member)
     Palomino Wind Holdings, LLC (100%; Sole Member)
      Palomino Wind, LLC (100%; Class A Member)
        Kingman Wind Energy I, LLC (100%; Sole Member)
        Kingman Wind Energy II, LLC (100%; Sole Member)
        Prairie View Wind Holdings, LLC (100%; Sole Member)
          Ninnescah Wind Energy LLC (100%; Sole Member)
 NextEra Desert Sunlight Holdings, LLC (99.8%; Member)
   Desert Sunlight Investment Holdings, LLC (50%; Managing Member)
     Desert Sunlight Holdings, LLC (100%; Sole Member)
      Desert Sunlight 250, LLC (100%; Sole Member)
      Desert Sunlight 300, LLC (100%; Sole Member)
 Nokota Wind Holdings, LLC (100%; Sole Member)
   Nokota Wind, LLC (100%; Class A Member)
     Brady Wind II, LLC (100%; Sole Member)
      Brady Interconnection, LLC (50%; Member)
     Brady Wind, LLC (100%; Sole Member)
      Brady Interconnection, LLC (50%; Managing Member)
 Seiling Wind Investments, LLC (100%; Sole Member)
   Seiling Wind Holdings, LLC (100%; Sole Member)
     Seiling Wind Portfolio, LLC (100%; Class A Member)
      Seiling Wind II, LLC (100%; Sole Member)
        Seiling Wind Interconnection Services, LLC (33%; Member)
      Seiling Wind, LLC (100%; Sole Member)
        Seiling Wind Interconnection Services, LLC (67%; Managing
        Member)
NextEra Energy Partners Constructors, LLC (100%; Sole Member)
NextEra Energy Partners Solar Acquisitions, LLC (100%; Sole Member)
 Adelanto CA II, LLC (100%; Sole Member)
   Adelanto Solar Funding, LLC (50.01%; Member)
     Adelanto Solar Holdings, LLC (100%; Sole Member)
      Adelanto Solar II, LLC (100%; Sole Member)
      Adelanto Solar, LLC (100%; Sole Member)
 McCoy CA II, LLC (100%; Sole Member)
   McCoy Solar Holdings, LLC (50.01%; Member)
     McCoy Solar Funding, LLC (100%; Sole Member)
      McCoy Solar, LLC (100%; Sole Member)
        NextEra Desert Center Blythe, LLC (50%; Member)
NextEra Energy Partners Ventures, LLC (100%; Sole Member)
 NEP DC Holdings, LLC (100%; Sole Member)
   Dos Caminos, LLC (50%; Member)
 NET Holdings Management, LLC (100%; Sole Member)
 NextEra Energy Partners Pipelines Holdings, LLC (100%; Sole Member)
   NextEra Energy Partners Pipelines, LLC (100% Class A; Managing
     Meade Pipeline Investment Holdings, LLC (100%; Sole Member)
      Meade Pipeline Investment, LLC (100%; Sole Member)
        Meade Pipeline Co LLC (75%; Managing Member)
```

```
Redwood Meade Pipeline, LLC (100%; Sole Member)
               Redwood Midstream, LLC (90%; Managing Member)
                 Redwood Meade Midstream MPC, LLC (100%; Sole Member)
                  Meade Pipeline Co LLC (15%; Member)
                 River Road Interests LLC (100%; Sole Member)
                  Meade Pipeline Co LLC (10%; Member)
             Redwood Midstream, LLC (10%; Member)
               Redwood Meade Midstream MPC, LLC (100%; Sole Member)
                 Meade Pipeline Co LLC (15%; Member)
               River Road Interests LLC (100%; Sole Member)
                Meade Pipeline Co LLC (10%; Member)
      South Texas Midstream Holdings, LLC (100%; Sole Member)
        South Texas Midstream, LLC (100% Class A; Managing Member)
          NET Midstream, LLC (100%; Sole Member)
           NET General Partners, LLC (100%; Sole Member)
             Eagle Ford Midstream, LP (0.1%; General Partner)
             LaSalle Pipeline, LP (0.1%; General Partner)
             Mission Natural Gas Company, LP (0.1%; General Partner)
             Mission Valley Pipeline Company, LP (0.1%; General Partner)
             Monument Pipeline, LP (0.1%; General Partner)
             NET Mexico Pipeline, LP (0.1%; General Partner)
               NET Mexico Pipeline Partners, LLC (90%; Member)
             Red Gate Pipeline, LP (0.1%; General Partner)
             South Shore Pipeline L.P. (0.1%; General Partner)
           NET Pipeline Holdings LLC (100%; Sole Member)
             Eagle Ford Midstream, LP (99.9%; Limited Partner)
             LaSalle Pipeline, LP (99.9%; Limited Partner)
             Mission Natural Gas Company, LP (99.9%; Limited Partner)
             Mission Valley Pipeline Company, LP (99.9%; Limited Partner)
             Monument Pipeline, LP (99.9%; Limited Partner)
             NET Mexico Pipeline, LP (99.9%; Limited Partner)
               NET Mexico Pipeline Partners, LLC (90%; Member)
             Red Gate Pipeline, LP (99.9%; Limited Partner)
             South Shore Pipeline L.P. (99.9%; Limited Partner)
     Palo Duro Wind Portfolio, LLC (100%; Sole Member)
      Palo Duro Wind Project Holdings, LLC (100%; Sole Member)
        Palo Duro Wind Energy, LLC (100%; Class A Member)
          Palo Duro Wind Interconnection Services, LLC (88%; Managing
          Member)
     Shafter Solar Portfolio, LLC (100%; Sole Member)
      Shafter Solar Holdings, LLC (100%; Sole Member)
        Shafter Solar, LLC (100%; Sole Member)
NextEra Energy Operating Partners, LP (Limited Partner)
 NextEra Energy US Partners Holdings, LLC (100%; Sole Member)
   Elk City Wind Holdings, LLC (100%; Sole Member)
   Genesis Purchaser Holdings, LLC (100%; Sole Member)
     Genesis Purchaser, LLC (100%; Sole Member)
      Genesis Solar Funding Holdings, LLC (100%; Sole Member)
        Genesis Solar Funding, LLC (100%; Sole Member)
          Genesis Solar Holdings, LLC (31.5131%; Class B Member)
           Elk City Wind, LLC (100%; Sole Member)
           Genesis Solar, LLC (100%; Sole Member)
             NextEra Desert Center Blythe, LLC (50%; Member)
```

```
Golden Plains Class A Holdings, LLC (100%; Sole Member)
          Golden Plains, LLC (100%; Class A Member)
            Baldwin Wind Energy, LLC (100%; Sole Member)
           Northern Colorado Wind Energy Center II, LLC (100%; Sole
             Northern Colorado Interconnect, LLC (12.9%; Member)
           Northern Colorado Wind Energy Center, LLC (100%; Sole
           Member)
             Northern Colorado Interconnect, LLC (87.1%; Managing
             Member)
           Wilmot Energy Center, LLC (100%; Sole Member)
        Pine Brooke Class A Holdings, LLC (40%; Class C Member)
          Pine Brooke, LLC (100%; Class A Member)
           Blue Summit III Wind, LLC (100%; Sole Member)
             Blue Summit Interconnection, LLC (25%; Member)
           Harmony Florida Solar, LLC (100%; Sole Member)
           Ponderosa Wind, LLC (100%; Sole Member)
            Saint Solar, LLC (100%; Sole Member)
            Sanford Airport Solar, LLC (100%; Sole Member)
            Soldier Creek Wind, LLC (100%; Sole Member)
            Taylor Creek Solar, LLC (100%; Sole Member)
      Genesis Solar Holdings, LLC (100%; Class A Member)
        Elk City Wind, LLC (100%; Sole Member)
        Genesis Solar, LLC (100%; Sole Member)
          NextEra Desert Center Blythe, LLC (50%; Member)
        Golden Plains Class A Holdings, LLC (100%; Sole Member)
          Golden Plains, LLC (100%; Class A Member)
           Baldwin Wind Energy, LLC (100%; Sole Member)
           Northern Colorado Wind Energy Center II, LLC (100%; Sole
           Member)
             Northern Colorado Interconnect, LLC (12.9%; Member)
           Northern Colorado Wind Energy Center, LLC (100%; Sole
           Member)
             Northern Colorado Interconnect, LLC (87.1%; Managing
             Member)
           Wilmot Energy Center, LLC (100%; Sole Member)
        Pine Brooke Class A Holdings, LLC (40%; Class C Member)
          Pine Brooke, LLC (100%; Class A Member)
           Blue Summit III Wind, LLC (100%; Sole Member)
             Blue Summit Interconnection, LLC (25%; Member)
           Harmony Florida Solar, LLC (100%; Sole Member)
           Ponderosa Wind, LLC (100%; Sole Member)
            Saint Solar, LLC (100%; Sole Member)
            Sanford Airport Solar, LLC (100%; Sole Member)
            Soldier Creek Wind, LLC (100%; Sole Member)
            Taylor Creek Solar, LLC (100%; Sole Member)
Mountain Prairie Wind Holdings, LLC (100%; Sole Member)
 Mountain Prairie Wind, LLC (100%; Sole Member)
   Northern Colorado Wind Energy, LLC (100%; Sole Member)
NextEra Energy Partners Acquisitions, LLC (100%; Sole Member)
 Baldwin Wind Holdings, LLC (100%; Sole Member)
   Baldwin Wind, LLC (100%; Sole Member)
 Bayhawk Wind Portfolio, LLC (100%; Sole Member)
```

```
Bayhawk Wind Holdings, LLC (100%; Sole Member)
   Bayhawk Wind, LLC (100%; Class A Member)
     Cedar Bluff Wind, LLC (100%; Sole Member)
     Golden Hills Wind, LLC (100%; Sole Member)
      Golden Hills Interconnection, LLC (67.6%; Managing Member)
Golden Plains Funding, LLC (100%; Sole Member)
Golden West Wind Holdings, LLC (100%; Sole Member)
 Golden West Power Partners, LLC (100%; Class A Member)
Javelina Wind Funding, LLC (100%; Sole Member)
 Javelina Wind Energy Holdings, LLC (100%; Class A Member)
   Javelina Wind Energy, LLC (100%; Sole Member)
     Javelina Interconnection, LLC (55%; Managing Member)
Mammoth Plains Wind Project Holdings, LLC (100%; Sole Member)
 Mammoth Plains Wind Project, LLC (100%; Class A Member)
Meadowlark Wind Holdings, LLC (100%; Sole Member)
 Meadowlark Wind, LLC (100%; Sole Member)
   FPL Energy Stateline Holdings, L.L.C. (100%; Sole Member)
NEP Renewables Holdings II, LLC (100%; Sole Member)
 NEP Renewables II, LLC (100% Class A; Managing Member)
   Ashtabula Wind II, LLC (100%; Sole Member)
   Ashtabula Wind III, LLC (100%; Sole Member)
   FPL Energy Vansycle L.L.C. (100%; Sole Member)
   Garden Wind, LLC (100%; Sole Member)
   Perrin Ranch Wind, LLC (100%; Sole Member)
   Rosmar Portfolio, LLC (100%; Sole Member)
     Rosmar Holdings, LLC (100% Class C; Member)
      Marshall Solar, LLC (100%; Sole Member)
      Roswell Solar, LLC (100%; Sole Member)
        Roswell Solar Holdings, LLC (100%; Sole Member)
   SSSS Holdings, LLC (100%; Sole Member)
     Silver State South Solar, LLC (49.99%; Managing Member)
      Silver State Solar Power South, LLC (100%; Sole Member)
   Tuscola Bay Wind, LLC (100%; Sole Member)
   White Oak Energy Holdings, LLC (100%; Sole Member)
     White Oak Energy LLC (100%; Sole Member)
NEP Renewables Holdings, LLC (100%; Sole Member)
 NEP Renewables, LLC (100% Class A; Managing Member)
   Breckinridge Wind Class A Holdings, LLC (100%; Sole Member)
     Breckinridge Wind Project, LLC (100%; Class A Member)
   Carousel Wind Holdings, LLC (100%; Sole Member)
     Carousel Wind Farm, LLC (100%; Class A Member)
   Monarch Wind Holdings, LLC (100%; Sole Member)
     Monarch Wind, LLC (100%; Class A Member)
      Javelina Wind Holdings II, LLC (100%; Sole Member)
        Javelina Wind Energy II, LLC (100%; Sole Member)
          Javelina Interconnection, LLC (45%; Member)
      Rush Springs Wind Energy, LLC (100%; Sole Member)
   Mountain View Solar Holdings, LLC (100%; Sole Member)
     Mountain View Solar, LLC (100%; Sole Member)
   Pacific Plains Wind Class A Holdings, LLC (100%; Sole Member)
     Pacific Plains Wind, LLC (100%; Class A Member)
      Cottonwood Wind Project Holdings, LLC (100%; Sole Member)
        Cottonwood Wind Project, LLC (100%; Sole Member)
```

```
Golden Hills North Wind, LLC (100%; Sole Member)
          Golden Hills Interconnection, LLC (32.4%; Member)
        NextEra Energy Bluff Point, LLC (100%; Sole Member)
     Palomino Wind Holdings, LLC (100%; Sole Member)
      Palomino Wind, LLC (100%; Class A Member)
        Kingman Wind Energy I, LLC (100%; Sole Member)
        Kingman Wind Energy II, LLC (100%; Sole Member)
        Prairie View Wind Holdings, LLC (100%; Sole Member)
          Ninnescah Wind Energy LLC (100%; Sole Member)
 NextEra Desert Sunlight Holdings, LLC (99.8%; Member)
   Desert Sunlight Investment Holdings, LLC (50%; Managing Member)
     Desert Sunlight Holdings, LLC (100%; Sole Member)
      Desert Sunlight 250, LLC (100%; Sole Member)
      Desert Sunlight 300, LLC (100%; Sole Member)
 Nokota Wind Holdings, LLC (100%; Sole Member)
   Nokota Wind, LLC (100%; Class A Member)
     Brady Wind II, LLC (100%; Sole Member)
      Brady Interconnection, LLC (50%; Member)
     Brady Wind, LLC (100%; Sole Member)
      Brady Interconnection, LLC (50%; Managing Member)
 Seiling Wind Investments, LLC (100%; Sole Member)
   Seiling Wind Holdings, LLC (100%; Sole Member)
     Seiling Wind Portfolio, LLC (100%; Class A Member)
       Seiling Wind II, LLC (100%; Sole Member)
        Seiling Wind Interconnection Services, LLC (33%; Member)
      Seiling Wind, LLC (100%; Sole Member)
        Seiling Wind Interconnection Services, LLC (67%; Managing
        Member)
NextEra Energy Partners Constructors, LLC (100%; Sole Member)
NextEra Energy Partners Solar Acquisitions, LLC (100%; Sole Member)
 Adelanto CA II, LLC (100%; Sole Member)
   Adelanto Solar Funding, LLC (50.01%; Member)
     Adelanto Solar Holdings, LLC (100%; Sole Member)
      Adelanto Solar II, LLC (100%; Sole Member)
      Adelanto Solar, LLC (100%; Sole Member)
 McCoy CA II, LLC (100%; Sole Member)
   McCoy Solar Holdings, LLC (50.01%; Member)
     McCoy Solar Funding, LLC (100%; Sole Member)
      McCoy Solar, LLC (100%; Sole Member)
        NextEra Desert Center Blythe, LLC (50%; Member)
NextEra Energy Partners Ventures, LLC (100%; Sole Member)
 NEP DC Holdings, LLC (100%; Sole Member)
   Dos Caminos, LLC (50%; Member)
 NET Holdings Management, LLC (100%; Sole Member)
 NextEra Energy Partners Pipelines Holdings, LLC (100%; Sole Member)
   NextEra Energy Partners Pipelines, LLC (100% Class A; Managing
     Meade Pipeline Investment Holdings, LLC (100%; Sole Member)
      Meade Pipeline Investment, LLC (100%; Sole Member)
        Meade Pipeline Co LLC (75%; Managing Member)
        Redwood Meade Pipeline, LLC (100%; Sole Member)
          Redwood Midstream, LLC (90%; Managing Member)
            Redwood Meade Midstream MPC, LLC (100%; Sole Member)
             Meade Pipeline Co LLC (15%; Member)
            River Road Interests LLC (100%; Sole Member)
```

```
Meade Pipeline Co LLC (10%; Member)
           Redwood Midstream, LLC (10%; Member)
             Redwood Meade Midstream MPC, LLC (100%; Sole Member)
               Meade Pipeline Co LLC (15%; Member)
             River Road Interests LLC (100%; Sole Member)
               Meade Pipeline Co LLC (10%; Member)
     South Texas Midstream Holdings, LLC (100%; Sole Member)
      South Texas Midstream, LLC (100% Class A; Managing Member)
        NET Midstream, LLC (100%; Sole Member)
          NET General Partners, LLC (100%; Sole Member)
           Eagle Ford Midstream, LP (0.1%; General Partner)
           LaSalle Pipeline, LP (0.1%; General Partner)
           Mission Natural Gas Company, LP (0.1%; General Partner)
           Mission Valley Pipeline Company, LP (0.1%; General Partner)
           Monument Pipeline, LP (0.1%; General Partner)
           NET Mexico Pipeline, LP (0.1%; General Partner)
             NET Mexico Pipeline Partners, LLC (90%; Member)
           Red Gate Pipeline, LP (0.1%; General Partner)
           South Shore Pipeline L.P. (0.1%; General Partner)
          NET Pipeline Holdings LLC (100%; Sole Member)
           Eagle Ford Midstream, LP (99.9%; Limited Partner)
           LaSalle Pipeline, LP (99.9%; Limited Partner)
           Mission Natural Gas Company, LP (99.9%; Limited Partner)
           Mission Valley Pipeline Company, LP (99.9%; Limited Partner)
           Monument Pipeline, LP (99.9%; Limited Partner)
           NET Mexico Pipeline, LP (99.9%; Limited Partner)
             NET Mexico Pipeline Partners, LLC (90%; Member)
           Red Gate Pipeline, LP (99.9%; Limited Partner)
           South Shore Pipeline L.P. (99.9%; Limited Partner)
   Palo Duro Wind Portfolio, LLC (100%; Sole Member)
     Palo Duro Wind Project Holdings, LLC (100%; Sole Member)
      Palo Duro Wind Energy, LLC (100%; Class A Member)
        Palo Duro Wind Interconnection Services, LLC (88%; Managing
        Member)
   Shafter Solar Portfolio, LLC (100%; Sole Member)
     Shafter Solar Holdings, LLC (100%; Sole Member)
      Shafter Solar, LLC (100%; Sole Member)
NextEra Energy Operating Partners, LP (Limited Partner)
 NextEra Energy US Partners Holdings, LLC (100%; Sole Member)
   Elk City Wind Holdings, LLC (100%; Sole Member)
   Genesis Purchaser Holdings, LLC (100%; Sole Member)
     Genesis Purchaser, LLC (100%; Sole Member)
      Genesis Solar Funding Holdings, LLC (100%; Sole Member)
        Genesis Solar Funding, LLC (100%; Sole Member)
          Genesis Solar Holdings, LLC (31.5131%; Class B Member)
           Elk City Wind, LLC (100%; Sole Member)
           Genesis Solar, LLC (100%; Sole Member)
             NextEra Desert Center Blythe, LLC (50%; Member)
           Golden Plains Class A Holdings, LLC (100%; Sole Member)
             Golden Plains, LLC (100%; Class A Member)
               Baldwin Wind Energy, LLC (100%; Sole Member)
               Northern Colorado Wind Energy Center II, LLC (100%; Sole
               Member)
```

```
Northern Colorado Interconnect, LLC (12.9%; Member)
           Northern Colorado Wind Energy Center, LLC (100%; Sole
           Member)
             Northern Colorado Interconnect, LLC (87.1%; Managing
             Member)
           Wilmot Energy Center, LLC (100%; Sole Member)
        Pine Brooke Class A Holdings, LLC (40%; Class C Member)
          Pine Brooke, LLC (100%; Class A Member)
            Blue Summit III Wind, LLC (100%; Sole Member)
             Blue Summit Interconnection, LLC (25%; Member)
           Harmony Florida Solar, LLC (100%; Sole Member)
            Ponderosa Wind, LLC (100%; Sole Member)
            Saint Solar, LLC (100%; Sole Member)
            Sanford Airport Solar, LLC (100%; Sole Member)
            Soldier Creek Wind, LLC (100%; Sole Member)
            Taylor Creek Solar, LLC (100%; Sole Member)
      Genesis Solar Holdings, LLC (100%; Class A Member)
        Elk City Wind, LLC (100%; Sole Member)
        Genesis Solar, LLC (100%; Sole Member)
          NextEra Desert Center Blythe, LLC (50%; Member)
        Golden Plains Class A Holdings, LLC (100%; Sole Member)
          Golden Plains, LLC (100%; Class A Member)
           Baldwin Wind Energy, LLC (100%; Sole Member)
           Northern Colorado Wind Energy Center II, LLC (100%; Sole
           Member)
             Northern Colorado Interconnect, LLC (12.9%; Member)
           Northern Colorado Wind Energy Center, LLC (100%; Sole
           Member)
             Northern Colorado Interconnect, LLC (87.1%; Managing
             Member)
            Wilmot Energy Center, LLC (100%; Sole Member)
        Pine Brooke Class A Holdings, LLC (40%; Class C Member)
          Pine Brooke, LLC (100%; Class A Member)
           Blue Summit III Wind, LLC (100%; Sole Member)
             Blue Summit Interconnection, LLC (25%; Member)
           Harmony Florida Solar, LLC (100%; Sole Member)
           Ponderosa Wind, LLC (100%; Sole Member)
            Saint Solar, LLC (100%; Sole Member)
            Sanford Airport Solar, LLC (100%; Sole Member)
            Soldier Creek Wind, LLC (100%; Sole Member)
            Taylor Creek Solar, LLC (100%; Sole Member)
Mountain Prairie Wind Holdings, LLC (100%; Sole Member)
 Mountain Prairie Wind, LLC (100%; Sole Member)
   Northern Colorado Wind Energy, LLC (100%; Sole Member)
NextEra Energy Partners Acquisitions, LLC (100%; Sole Member)
 Baldwin Wind Holdings, LLC (100%; Sole Member)
   Baldwin Wind, LLC (100%; Sole Member)
 Bayhawk Wind Portfolio, LLC (100%; Sole Member)
   Bayhawk Wind Holdings, LLC (100%; Sole Member)
     Bayhawk Wind, LLC (100%; Class A Member)
      Cedar Bluff Wind, LLC (100%; Sole Member)
      Golden Hills Wind, LLC (100%; Sole Member)
        Golden Hills Interconnection, LLC (67.6%; Managing Member)
```

```
Golden Plains Funding, LLC (100%; Sole Member)
Golden West Wind Holdings, LLC (100%; Sole Member)
 Golden West Power Partners, LLC (100%; Class A Member)
Javelina Wind Funding, LLC (100%; Sole Member)
 Javelina Wind Energy Holdings, LLC (100%; Class A Member)
   Javelina Wind Energy, LLC (100%; Sole Member)
     Javelina Interconnection, LLC (55%; Managing Member)
Mammoth Plains Wind Project Holdings, LLC (100%; Sole Member)
 Mammoth Plains Wind Project, LLC (100%; Class A Member)
Meadowlark Wind Holdings, LLC (100%; Sole Member)
 Meadowlark Wind, LLC (100%; Sole Member)
   FPL Energy Stateline Holdings, L.L.C. (100%; Sole Member)
NEP Renewables Holdings II, LLC (100%; Sole Member)
 NEP Renewables II, LLC (100% Class A; Managing Member)
   Ashtabula Wind II, LLC (100%; Sole Member)
   Ashtabula Wind III, LLC (100%; Sole Member)
   FPL Energy Vansycle L.L.C. (100%; Sole Member)
   Garden Wind, LLC (100%; Sole Member)
   Perrin Ranch Wind, LLC (100%; Sole Member)
   Rosmar Portfolio, LLC (100%; Sole Member)
     Rosmar Holdings, LLC (100% Class C; Member)
      Marshall Solar, LLC (100%; Sole Member)
      Roswell Solar, LLC (100%; Sole Member)
        Roswell Solar Holdings, LLC (100%; Sole Member)
   SSSS Holdings, LLC (100%; Sole Member)
     Silver State South Solar, LLC (49.99%; Managing Member)
      Silver State Solar Power South, LLC (100%; Sole Member)
   Tuscola Bay Wind, LLC (100%; Sole Member)
   White Oak Energy Holdings, LLC (100%; Sole Member)
     White Oak Energy LLC (100%; Sole Member)
NEP Renewables Holdings, LLC (100%; Sole Member)
 NEP Renewables, LLC (100% Class A; Managing Member)
   Breckinridge Wind Class A Holdings, LLC (100%; Sole Member)
     Breckinridge Wind Project, LLC (100%; Class A Member)
   Carousel Wind Holdings, LLC (100%; Sole Member)
     Carousel Wind Farm, LLC (100%; Class A Member)
   Monarch Wind Holdings, LLC (100%; Sole Member)
     Monarch Wind, LLC (100%; Class A Member)
      Javelina Wind Holdings II, LLC (100%; Sole Member)
        Javelina Wind Energy II, LLC (100%; Sole Member)
          Javelina Interconnection, LLC (45%; Member)
      Rush Springs Wind Energy, LLC (100%; Sole Member)
   Mountain View Solar Holdings, LLC (100%; Sole Member)
     Mountain View Solar, LLC (100%; Sole Member)
   Pacific Plains Wind Class A Holdings, LLC (100%; Sole Member)
     Pacific Plains Wind, LLC (100%; Class A Member)
      Cottonwood Wind Project Holdings, LLC (100%; Sole Member)
        Cottonwood Wind Project, LLC (100%; Sole Member)
      Golden Hills North Wind, LLC (100%; Sole Member)
        Golden Hills Interconnection, LLC (32.4%; Member)
      NextEra Energy Bluff Point, LLC (100%; Sole Member)
   Palomino Wind Holdings, LLC (100%; Sole Member)
     Palomino Wind, LLC (100%; Class A Member)
```

```
Kingman Wind Energy I, LLC (100%; Sole Member)
        Kingman Wind Energy II, LLC (100%; Sole Member)
        Prairie View Wind Holdings, LLC (100%; Sole Member)
          Ninnescah Wind Energy LLC (100%; Sole Member)
 NextEra Desert Sunlight Holdings, LLC (99.8%; Member)
   Desert Sunlight Investment Holdings, LLC (50%; Managing Member)
     Desert Sunlight Holdings, LLC (100%; Sole Member)
      Desert Sunlight 250, LLC (100%; Sole Member)
      Desert Sunlight 300, LLC (100%; Sole Member)
 Nokota Wind Holdings, LLC (100%; Sole Member)
   Nokota Wind, LLC (100%; Class A Member)
     Brady Wind II, LLC (100%; Sole Member)
      Brady Interconnection, LLC (50%; Member)
     Brady Wind, LLC (100%; Sole Member)
      Brady Interconnection, LLC (50%; Managing Member)
 Seiling Wind Investments, LLC (100%; Sole Member)
   Seiling Wind Holdings, LLC (100%; Sole Member)
     Seiling Wind Portfolio, LLC (100%; Class A Member)
      Seiling Wind II, LLC (100%; Sole Member)
        Seiling Wind Interconnection Services, LLC (33%; Member)
      Seiling Wind, LLC (100%; Sole Member)
        Seiling Wind Interconnection Services, LLC (67%; Managing
        Member)
NextEra Energy Partners Constructors, LLC (100%; Sole Member)
NextEra Energy Partners Solar Acquisitions, LLC (100%; Sole Member)
 Adelanto CA II, LLC (100%; Sole Member)
   Adelanto Solar Funding, LLC (50.01%; Member)
     Adelanto Solar Holdings, LLC (100%; Sole Member)
      Adelanto Solar II, LLC (100%; Sole Member)
      Adelanto Solar, LLC (100%; Sole Member)
 McCoy CA II, LLC (100%; Sole Member)
   McCoy Solar Holdings, LLC (50.01%; Member)
     McCoy Solar Funding, LLC (100%; Sole Member)
      McCoy Solar, LLC (100%; Sole Member)
        NextEra Desert Center Blythe, LLC (50%; Member)
NextEra Energy Partners Ventures, LLC (100%; Sole Member)
 NEP DC Holdings, LLC (100%; Sole Member)
   Dos Caminos, LLC (50%; Member)
 NET Holdings Management, LLC (100%; Sole Member)
 NextEra Energy Partners Pipelines Holdings, LLC (100%; Sole Member)
   NextEra Energy Partners Pipelines, LLC (100% Class A; Managing
     Meade Pipeline Investment Holdings, LLC (100%; Sole Member)
      Meade Pipeline Investment, LLC (100%; Sole Member)
        Meade Pipeline Co LLC (75%; Managing Member)
        Redwood Meade Pipeline, LLC (100%; Sole Member)
          Redwood Midstream, LLC (90%; Managing Member)
            Redwood Meade Midstream MPC, LLC (100%; Sole Member)
             Meade Pipeline Co LLC (15%; Member)
           River Road Interests LLC (100%; Sole Member)
             Meade Pipeline Co LLC (10%; Member)
        Redwood Midstream, LLC (10%; Member)
          Redwood Meade Midstream MPC, LLC (100%; Sole Member)
           Meade Pipeline Co LLC (15%; Member)
          River Road Interests LLC (100%; Sole Member)
```

```
Meade Pipeline Co LLC (10%; Member)
        South Texas Midstream Holdings, LLC (100%; Sole Member)
          South Texas Midstream, LLC (100% Class A; Managing Member)
           NET Midstream, LLC (100%; Sole Member)
             NET General Partners, LLC (100%; Sole Member)
               Eagle Ford Midstream, LP (0.1%; General Partner)
               LaSalle Pipeline, LP (0.1%; General Partner)
               Mission Natural Gas Company, LP (0.1%; General Partner)
               Mission Valley Pipeline Company, LP (0.1%; General Partner)
               Monument Pipeline, LP (0.1%; General Partner)
               NET Mexico Pipeline, LP (0.1%; General Partner)
                NET Mexico Pipeline Partners, LLC (90%; Member)
               Red Gate Pipeline, LP (0.1%; General Partner)
               South Shore Pipeline L.P. (0.1%; General Partner)
             NET Pipeline Holdings LLC (100%; Sole Member)
               Eagle Ford Midstream, LP (99.9%; Limited Partner)
               LaSalle Pipeline, LP (99.9%; Limited Partner)
               Mission Natural Gas Company, LP (99.9%; Limited Partner)
               Mission Valley Pipeline Company, LP (99.9%; Limited Partner)
               Monument Pipeline, LP (99.9%; Limited Partner)
               NET Mexico Pipeline, LP (99.9%; Limited Partner)
                NET Mexico Pipeline Partners, LLC (90%; Member)
               Red Gate Pipeline, LP (99.9%; Limited Partner)
               South Shore Pipeline L.P. (99.9%; Limited Partner)
      Palo Duro Wind Portfolio, LLC (100%; Sole Member)
        Palo Duro Wind Project Holdings, LLC (100%; Sole Member)
          Palo Duro Wind Energy, LLC (100%; Class A Member)
           Palo Duro Wind Interconnection Services, LLC (88%; Managing
           Member)
      Shafter Solar Portfolio, LLC (100%; Sole Member)
        Shafter Solar Holdings, LLC (100%; Sole Member)
          Shafter Solar, LLC (100%; Sole Member)
ESI Energy, LLC (100%; Sole Member)
 Amite Solar, LLC (100%; Sole Member)
 Antelope Gap Wind, LLC (100%; Sole Member)
 Apple Tree Knot, LLC (100%; Sole Member)
 Appleseed Solar, LLC (100%; Sole Member)
 Aries Solar Holding, LLC (100%; Sole Member)
   Joshua Tree Solar Farm, LLC (100%; Sole Member)
   San Jacinto Solar 14.5, LLC (100%; Sole Member)
   San Jacinto Solar 5.5, LLC (100%; Sole Member)
   Shafter Solar SellCo, LLC (100%; Sole Member)
 Arlington Energy Center I, LLC (100%; Sole Member)
 Arlington Energy Center II, LLC (100%; Sole Member)
 Arlington Energy Center III, LLC (100%; Sole Member)
 Arlington Solar, LLC (100%; Sole Member)
 Ashtabula Wind IV, LLC (100%; Sole Member)
 Avocet Solar, LLC (100%; Sole Member)
 BTAC Holdingz, LLC (100%; Sole Member)
 Battery Testing and Modeling, LLC (100%; Sole Member)
 Baxley Solar, LLC (100%; Sole Member)
 Bayhawk Wind Funding, LLC (100%; Sole Member)
   Bayhawk Wind SellCo, LLC (100%; Sole Member)
 Beargrass Wind Holdings, LLC (100%; Sole Member)
```

```
Beargrass Wind Class A Holdings, LLC (100%; Sole Member)
   Beargrass Wind, LLC (100%; Class A Member)
    Blue Summit I Wind, LLC (100%; Sole Member)
      Blue Summit Interconnection, LLC (25%; Managing Member)
    Day County Wind I, LLC (100%; Sole Member)
    High Majestic Wind I, LLC (100%; Sole Member)
      High Majestic Interconnection Services, LLC (50%; Member)
    Minco Wind I, LLC (100%; Sole Member)
      Minco Wind Interconnection Services, LLC (50%; Member)
    Weatherford Wind, LLC (100%; Sole Member)
    Wolf Ridge Wind Energy, LLC (100%; Sole Member)
 Day County Wind, LLC (100%; Sole Member)
Beech Hill Solar, LLC (100%; Sole Member)
Beechwood Split, LLC (100%; Sole Member)
Bell Ridge Solar, LLC (100%; Sole Member)
Bellefonte Solar, LLC (100%; Sole Member)
Bellflower-Lenoir Solar, LLC (100%; Sole Member)
Belvoir Ranch Wind, LLC (100%; Sole Member)
Bison Wind Investments, LLC (100%; Sole Member)
 Bison Wind Portfolio, LLC (100%; Sole Member)
   Bison Wind Holdings, LLC (100%; Sole Member)
     Bison Wind, LLC (100%; Sole Member)
      FPL Energy Burleigh County Wind, LLC (100%; Sole Member)
        Woods Wind Holdings, LLC (25%; Member)
          FPL Energy Oliver Wind II, LLC (100%; Sole Member)
          Peetz Table Wind Energy, LLC (100%; Sole Member)
          Woods Wind Class A Holdings, LLC (100%; Sole Member)
           Woods Wind, LLC (100%; Class A Member)
             Oklahoma Wind, LLC (100%; Sole Member)
               FPL Energy Oklahoma Wind Finance, LLC (100%; Sole Member)
             Oliver Wind Energy Center II, LLC (100%; Sole Member)
             Peetz Table Wind, LLC (100%; Sole Member)
               Peetz Logan Interconnect, LLC (50%; Managing Member)
             Sooner Wind, LLC (100%; Sole Member)
             Wilton Wind Energy I, LLC (100%; Sole Member)
      FPL Energy Cowboy Wind, LLC (100%; Sole Member)
Black Hill Point Energy Center, LLC (100%; Sole Member)
Black Water Tea, LLC (100%; Sole Member)
Blackburn Solar, LLC (100%; Sole Member)
Blue Granite Development, LLC (100%; Sole Member)
Blue Indigo Solar, LLC (100%; Sole Member)
Blue Iris Wind Portfolio, LLC (100%; Sole Member)
 Blue Iris Wind Holdings, LLC (100%; Sole Member)
   Blue Iris Wind, LLC (100%; Sole Member)
    Lee North, LLC (100%; Sole Member)
      FPL Energy Illinois Wind, LLC (100%; Sole Member)
    North Sky River Energy, LLC (100%; Sole Member)
    Red Mesa Wind Investments, LLC (100%; Sole Member)
      Red Mesa Wind, LLC (100%; Sole Member)
     Tuscola Wind II, LLC (100%; Sole Member)
Blue Ridge Solar, LLC (100%; Sole Member)
Blue Summit Wind III Funding, LLC (100%; Sole Member)
Blue Wind Holdings, LLC (100%; Sole Member)
 Big Blue Nebraska Wind, LLC (100%; Sole Member)
```

```
Gage Wind, LLC (100%; Sole Member)
Bluebell Solar Funding II, LLC (100%; Sole Member)
 Bluebell Solar Holdings II, LLC (100%; Sole Member)
   Bluebell Solar Class A Holdings II, LLC (100%; Sole Member)
     Bluebell Solar II, LLC (100%; Class A Member)
      Capricorn Bell Interconnection, LLC (25%; Member)
Bluestar Solar, LLC (100%; Sole Member)
Blythe Energy Storage 110, LLC (100%; Sole Member)
Blythe Energy Storage II, LLC (100%; Sole Member)
Blythe Energy Storage III, LLC (100%; Sole Member)
Blythe Portfolio II, LLC (100%; Sole Member)
 Blythe Solar Funding II, LLC (100%; Sole Member)
   Blythe Solar Holdings II, LLC (100%; Sole Member)
    Blythe Solar 110, LLC (49.9%; Member)
      NextEra Blythe Solar Energy Center, LLC (25%; Managing Member)
    Blythe Solar II, LLC (49.9%; Member)
      NextEra Blythe Solar Energy Center, LLC (25%; Member)
Blythe Portfolio, LLC (100%; Sole Member)
 Blythe Solar Funding, LLC (100%; Sole Member)
   Blythe Solar Holdings, LLC (100%; Sole Member)
    Blythe Solar 110, LLC (50.1%; Managing Member)
      NextEra Blythe Solar Energy Center, LLC (25%; Managing Member)
    Blythe Solar II, LLC (50.1%; Managing Member)
      NextEra Blythe Solar Energy Center, LLC (25%; Member)
Blythe Solar Holdings III-IV, LLC (100%; Sole Member)
Boggy Branch Solar, LLC (100%; Sole Member)
Borderlands Wind, LLC (100%; Sole Member)
 Borderlands Wind Holdings, LLC (100%; Sole Member)
Boulevard Associates, LLC (100%; Sole Member)
Breckinridge Wind Funding, LLC (100%; Sole Member)
 Breckinridge Wind Holdings, LLC (100%; Sole Member)
Brickyard Solar, LLC (100%; Sole Member)
Bright Wind Funding, LLC (100%; Sole Member)
 Bright Wind Holdings, LLC (100%; Sole Member)
   Bright Wind Class A Holdings, LLC (100%; Sole Member)
    Bright Wind, LLC (5%; Class A Member)
      Pegasus Wind, LLC (100%; Sole Member)
      Skeleton Creek Wind, LLC (100%; Sole Member)
   Bright Wind Portfolio, LLC (100%; Sole Member)
    Bright Wind, LLC (95%; Class A Member)
      Pegasus Wind, LLC (100%; Sole Member)
      Skeleton Creek Wind, LLC (100%; Sole Member)
Brokaw Solar, LLC (100%; Sole Member)
Buena Vista Energy Center II, LLC (100%; Sole Member)
Buena Vista Energy Center, LLC (100%; Sole Member)
Buffalo Jump Wind, LLC (100%; Sole Member)
Buffalo Ridge Wind Energy, LLC (100%; Sole Member)
Buffalo Ridge Wind, LLC (100%; Sole Member)
Capon Solar, LLC (100%; Sole Member)
Capricorn Ridge Power Seller, LLC (100%; Sole Member)
Capricorn Ridge Wind Holdings, LLC (100%; Sole Member)
 Capricorn Ridge Wind II, LLC (100%; Sole Member)
 Capricorn Ridge Wind, LLC (100%; Sole Member)
Cardinal Solar, LLC (100%; Sole Member)
```

```
Carpenter Creek Wind, LLC (100%; Sole Member)
Cattle Ridge Wind Holdings, LLC (100%; Sole Member)
 Cattle Ridge Wind Farm, LLC (100%; Sole Member)
Cattle Run, LLC (100%; Sole Member)
Cavalry Energy Center Holdings, LLC (100%; Sole Member)
 Cavalry Energy Center, LLC (100%; Sole Member)
Cedar River Transmission, LLC (100%; Sole Member)
Cedar Springs Wind Holdings, LLC (100%; Sole Member)
 Cedar Springs Transmission LLC (100%; Sole Member)
Cedar Springs Wind IV, LLC (100%; Sole Member)
Chaves County Solar II Holdings, LLC (100%; Sole Member)
 Chaves County Solar II, LLC (100%; Sole Member)
Cherry Ridge Solar, LLC (100%; Sole Member)
Cheyenne Wind Holdings, LLC (100%; Sole Member)
 Cheyenne Wind, LLC (100%; Sole Member)
Chickadee Energy Center, LLC (100%; Sole Member)
Chugwater Wind, LLC (100%; Sole Member)
Cimarron Wind Energy Holdings, LLC (100%; Sole Member)
 Cimarron Wind Energy Holdings II, LLC (100%; Sole Member)
   Cimarron Wind Energy, LLC (1%; Member)
 Cimarron Wind Energy, LLC (99%; Managing Member)
Clearwater Wind Holdings, LLC (100%; Sole Member)
 Clearwater Energy Resources LLC (100%; Sole Member)
Clover Creek Holdings, LLC (100%; Sole Member)
Colwich Solar, LLC (100%; Sole Member)
Cool Springs Solar, LLC (100%; Sole Member)
County Line Solar, LLC (100%; Sole Member)
Crowder Wind, LLC (100%; Sole Member)
Crowned Ridge Wind II, LLC (100%; Sole Member)
 Crowned Ridge Interconnection, LLC (50%; Member)
Crystal Lake Wind II, LLC (100%; Sole Member)
Crystal Lake Wind III, LLC (100%; Sole Member)
Cypress Solar Energy, LLC (100%; Sole Member)
DG 1, LLC (100%; Sole Member)
 DG 1 Acquisition Co., LLC (100%; Sole Member)
   Bauer Community Solar LLC (100%; Sole Member)
   CalCity Solar I LLC (100%; Sole Member)
   DG AMP Solar, LLC (100%; Sole Member)
   DG Amaze New Jersey, LLC (100%; Sole Member)
   DG Camden, LLC (100%; Sole Member)
   DG Central 1, LLC (100%; Sole Member)
   DG Cherry Hill, LLC (100%; Sole Member)
   DG Clean Energy Solutions, LLC (100%; Sole Member)
   DG Edison New Jersey, LLC (100%; Sole Member)
   DG Florham Park Solar, LLC (100%; Sole Member)
   DG GSA Solar, LLC (100%; Sole Member)
    GSA Solar, LLC (100%; Sole Member)
   DG Harvest Solar, LLC (100%; Sole Member)
   DG Illinois Solar, LLC (100%; Sole Member)
   DG LF Portfolio 2020, LLC (100%; Sole Member)
    MSAP 13 LLC (100%; Sole Member)
    Wallingford Renewable Energy LLC (100%; Sole Member)
   DG Linden New Jersey, LLC (100%; Sole Member)
   DG MAC 1, LLC (100%; Sole Member)
```

```
CCUA Solar LLC (100%; Sole Member)
 Caldwell Solar 1, LLC (100%; Sole Member)
 DG Central NJ Solar, LLC (100%; Sole Member)
   North Brunswick Solar LLC (100%; Sole Member)
 DG PCNJ, LLC (100%; Sole Member)
 DG Spartan Solar, LLC (100%; Sole Member)
 West Deptford Distributed Solar, LLC (100%; Sole Member)
DG Maine CS, LLC (100%; Sole Member)
 Lincoln Mill Solar, LLC (100%; Sole Member)
  Solar Round Pond, LLC (100%; Sole Member)
 Youland Solar Barrel, LLC (100%; Sole Member)
DG Massachusetts CS, LLC (100%; Sole Member)
 Blandford Sun, LLC (100%; Sole Member)
  Spencer Solar Farm, LLC (100%; Sole Member)
DG Meridian Solar, LLC (100%; Sole Member)
DG Minnesota CS II, LLC (100%; Sole Member)
DG NF Central 1, LLC (100%; Sole Member)
DG NF MAC 1, LLC (100%; Sole Member)
DG NF Northeast 1, LLC (100%; Sole Member)
DG NF West 1, LLC (100%; Sole Member)
DG New Jersey CS, LLC (100%; Sole Member)
 DG New Jersey K Int Rooftop CS, LLC (100%; Sole Member)
 DG New Jersey MSP CS, LLC (100%; Sole Member)
 DG New Jersey THP Rooftop CS, LLC (100%; Sole Member)
DG New Jersey Solar II, LLC (100%; Sole Member)
DG New Mexico CS, LLC (100%; Sole Member)
DG New York CS, LLC (100%; Sole Member)
 DG New York CS II, LLC (100%; Sole Member)
 DG New York CS III, LLC (100%; Sole Member)
 DG New York CS IV, LLC (100%; Sole Member)
 DG West Valley Holdings, LLC (100%; Sole Member)
   West Valley Solar LLC (100%; Sole Member)
 Finchville Tpke LLC (100%; Sole Member)
 Helios Energy New York 5 LLC (100%; Sole Member)
 Jogee Road LLC (100%; Sole Member)
 Lapeer-Cortland Solar, LLC (100%; Sole Member)
 Lower Road II LLC (100%; Sole Member)
 Lower Road III LLC (100%; Sole Member)
 McMullen Road LLC (100%; Sole Member)
 NSF Angelica Site 1, LLC (100%; Sole Member)
 NSF Angelica Site 2, LLC (Sole Member)
 NSF Angelica Site 3, LLC (100%; Sole Member)
 NSF Angelica Site 4, LLC (100%; Sole Member)
 OYA 2643 Moore Road LLC (100%; Sole Member)
 OYA Blanchard Road 2 LLC (100%; Sole Member)
 OYA Blanchard Road, LLC (100%; Sole Member)
 OYA Great Lakes Seaway LLC (100%; Sole Member)
 OYA NYS RTE 12 LLC (100%; Sole Member)
 Pocatello Road LLC (100%; Sole Member)
DG Northeast 1, LLC (100%; Sole Member)
 DG Connecticut Solar II, LLC (100%; Sole Member)
   Bristol Solar One, LLC (100%; Sole Member)
   Torrington Solar One, LLC (100%; Sole Member)
   Watertown Solar One, LLC (100%; Sole Member)
```

```
DG Vermont Solar, LLC (100%; Sole Member)
 MSAP 15 LLC (100%; Sole Member)
DG Northeast 2020 Holdings, LLC (100%; Sole Member)
  Sturbridge Road Solar Farm, LLC (100%; Sole Member)
DG Northeast Solar II, LLC (100%; Sole Member)
DG Northeast Solar III, LLC (100%; Sole Member)
DG Oregon CS I, LLC (100%; Sole Member)
DG Rhode Island Solar, LLC (100%; Sole Member)
DG South Carolina Solar, LLC (100%; Sole Member)
DG VEMV, LLC (100%; Sole Member)
 Catskill View Solar, LLC (100%; Sole Member)
 Claverack Creek Solar, LLC (100%; Sole Member)
 Mohawk View Solar, LLC (100%; Sole Member)
 Van Epps Solar, LLC (100%; Sole Member)
DG Virginia CS, LLC (100%; Sole Member)
DG Walnut Creek, LLC (100%; Sole Member)
DG West 1, LLC (100%; Sole Member)
 DG Rodeo Solar, LLC (100%; Sole Member)
 Java Solar, LLC (100%; Sole Member)
DG Willowbrook, LLC (100%; Sole Member)
DG Woodbury Solar, LLC (100%; Sole Member)
E. Goenner Community Solar LLC (100%; Sole Member)
Hartmann Community Solar LLC (100%; Sole Member)
LSDP 12 LLC (100%; Sole Member)
LSE Dorado LLC (100%; Sole Member)
LSE Draco LLC (100%; Sole Member)
NextEra DG QOF Holdco, LLC (100%; Sole Member)
 NextEra Qualified Opportunity Fund DG, LLC (1%; Managing Member)
   NextEra Energy DG Qualified Opportunity Zone Business, LLC (99%;
   Member)
     237 State Route 96 Site 1, LLC (100%; Sole Member)
     237 State Route 96 Site 2, LLC (100%; Sole Member)
NextEra Energy DG Qualified Opportunity Zone Business, LLC (1%; Managing
Member)
  237 State Route 96 Site 1, LLC (100%; Sole Member)
  237 State Route 96 Site 2, LLC (100%; Sole Member)
NextEra Qualified Opportunity Fund DG, LLC (99%; Member)
 NextEra Energy DG Qualified Opportunity Zone Business, LLC (99%;
 Member)
   237 State Route 96 Site 1, LLC (100%; Sole Member)
   237 State Route 96 Site 2, LLC (100%; Sole Member)
Old Mill Holdings, LLC (100%; Sole Member)
  Old Mill Solar, LLC (99%; Managing Member)
Old Mill Solar Partners, LLC (100%; Sole Member)
 Old Mill Solar, LLC (1%; Member)
Prawer Community Solar LLC (100%; Sole Member)
Rice Community Solar Two LLC (100%; Sole Member)
SCP 2 LLC (100%; Sole Member)
SCP 23 LLC (100%; Sole Member)
SCP 24 LLC (100%; Sole Member)
SCP 26 LLC (100%; Sole Member)
SCP 27 LLC (100%; Sole Member)
SCP 28 LLC (100%; Sole Member)
SCP 29 LLC (100%; Sole Member)
```

```
SCP 3 LLC (100%; Sole Member)
   SCP 30 LLC (100%; Sole Member)
   SCP 31 LLC (100%; Sole Member)
   SCP 35 LLC (100%; Sole Member)
   SCP 4 LLC (100%; Sole Member)
   SCP 5 LLC (100%; Sole Member)
   SCP 7 LLC (100%; Sole Member)
   SEC HSD Solar One, LLC (100%; Sole Member)
   STAG Mendota Community Solar LLC (100%; Sole Member)
   STAG St. Paul Community Solar LLC (100%; Sole Member)
   Schueler Community Solar LLC (100%; Sole Member)
   Schwinghamer Community Solar LLC (100%; Sole Member)
   Siems Community Solar LLC (100%; Sole Member)
   Smart Energy Capital, LLC (100%; Sole Member)
    Lakeco Holding, LLC (100%; Sole Member)
     SEC Amherst Solar One, LLC (100%; Sole Member)
     SEC ESSD Solar One, LLC (100%; Sole Member)
     SEC MC Solar One, LLC (100%; Sole Member)
     SEC PASD Solar One, LLC (100%; Sole Member)
     SEC SUSD Solar One, LLC (100%; Sole Member)
   Solar Star Palo Alto I, LLC (100%; Sole Member)
   TES Cove Solar 23 LLC (100%; Sole Member)
   TES Sports Solar 23 LLC (100%; Sole Member)
   UniEnergy Properties II, LLC (100%; Sole Member)
 DG Build Transfer Holdings, LLC (100%; Sole Member)
   DG Blooming Grove Solar, LLC (100%; Sole Member)
 DG Development & Acquisition, LLC (100%; Sole Member)
 DG Fuel Cell, LLC (100%; Sole Member)
   Orbit Bloom Energy, LLC (100%; Sole Member)
 DG Hydrogen, LLC (100%; Sole Member)
   DG H2CA, LLC (100%; Sole Member)
 DG Mobility Holdings, LLC (100%; Sole Member)
   eIQ Mobility, Inc. (100%; Shareholder)
 DG Portfolio Acquisition, LLC (100%; Sole Member)
 DG Project Construction Co., LLC (100%; Sole Member)
 DG Residential Acquisition Co., LLC (100%; Sole Member)
   Sighten, Inc. (100%; Shareholder)
 Linear DG, LLC (100%; Sole Member)
   DG Linear West I, LLC (100%; Sole Member)
 Poseidon SW Holdings, LLC (100%; Sole Member)
   Sustainable Water Holdings LLC (100%; Sole Member)
     Aquei Development WRF FM Drive LLC (100%; Sole Member)
     Aquei Operating Company LLC (100%; Sole Member)
     Aquei Technologies LLC (100%; Sole Member)
     Piedmont Waterhub, LLC (100%; Sole Member)
     Sustainable Water Consultants, LLC (100%; Sole Member)
     Texas WaterHub, LLC (100%; Sole Member)
     Virginia WaterHub, LLC (100%; Sole Member)
Data Center Investments, LLC (100%; Sole Member)
 Safanad DC I LLC (85%; Member)
   Houston Enterprise DC, LLC (100%; Sole Member)
   Charlotte Enterprise, LLC (100%; Member)
Day County Wind II, LLC (100%; Sole Member)
Decatur Solar Energy Center, LLC (100%; Sole Member)
```

```
Declaration Energy Center, LLC (100%; Sole Member)
Descendant Ranch Energy Center, LLC (100%; Sole Member)
Desert Peak Energy Storage I, LLC (100%; Sole Member)
Desert Peak Energy Storage II, LLC (100%; Sole Member)
Desert Peak Energy Storage III, LLC (100%; Sole Member)
Diamondback Solar, LLC (100%; Sole Member)
Dodge County Wind, LLC (100%; Sole Member)
Dodge Flat Solar, LLC (100%; Sole Member)
Dogwood Wind Funding II, LLC (100%; Sole Member)
 Dogwood Wind Holdings, LLC (100%; Sole Member)
   Dogwood Wind, LLC (100%; Class A Member)
     Oliver Wind III, LLC (100%; Sole Member)
     Osborn Wind Energy, LLC (100%; Sole Member)
Dogwood-Newberry Solar, LLC (100%; Sole Member)
Dooly Solar, LLC (100%; Sole Member)
Dothan Solar, LLC (100%; Sole Member)
Duane Arnold Solar, LLC (100%; Sole Member)
Dunn Wind, LLC (100%; Sole Member)
Dunns Bridge Holdings II, LLC (100%; Sole Member)
 Dunns Bridge Energy Storage, LLC (100%; Sole Member)
Dunns Bridge Holdings, LLC (100%; Sole Member)
 Dunns Bridge Solar Center, LLC (100%; Sole Member)
 Dunns Bridge Solar LLC (100%; Sole Member)
ESI Altamont Acquisitions, Inc. (100%; Shareholder)
 Green Ridge Power LLC (100%; Sole Member)
   Altamont Infrastructure Company LLC (8.97%; Managing Member)
     U. S. Windpower Transmission Corporation (100%; Shareholder)
   USW Land Corporation (100%; Shareholder)
ESI Bay Area GP, Inc. (100%; Shareholder)
 Windpower Partners 1990, L.P. (1%; General Partner)
   Altamont Infrastructure Company LLC (6.74%; Member)
     U. S. Windpower Transmission Corporation (100%; Shareholder)
 Windpower Partners 1991, L.P. (1%; General Partner)
   Altamont Infrastructure Company LLC (11.83%; Member)
     U. S. Windpower Transmission Corporation (100%; Shareholder)
   KW San Gorgonio Transmission, Inc. (100%; Shareholder)
 Windpower Partners 1991-2, L.P. (1%; General Partner)
   Altamont Infrastructure Company LLC (13.84%; Member)
     U. S. Windpower Transmission Corporation (100%; Shareholder)
 Windpower Partners 1992, L.P. (1%; General Partner)
   Altamont Infrastructure Company LLC (12.3%; Member)
     U. S. Windpower Transmission Corporation (100%; Shareholder)
ESI Bay Area, Inc. (100%; Shareholder)
 Windpower Partners 1990, L.P. (99%; Limited Partner)
   Altamont Infrastructure Company LLC (6.74%; Member)
     U. S. Windpower Transmission Corporation (100%; Shareholder)
 Windpower Partners 1991, L.P. (99%; Limited Partner)
   Altamont Infrastructure Company LLC (11.83%; Member)
     U. S. Windpower Transmission Corporation (100%; Shareholder)
   KW San Gorgonio Transmission, Inc. (100%; Shareholder)
 Windpower Partners 1991-2, L.P. (99%; Limited Partner)
   Altamont Infrastructure Company LLC (13.84%; Member)
     U. S. Windpower Transmission Corporation (100%; Shareholder)
 Windpower Partners 1992, L.P. (99%; Limited Partner)
```

```
Altamont Infrastructure Company LLC (12.3%; Member)
     U. S. Windpower Transmission Corporation (100%; Shareholder)
ESI California Holdings, Inc. (100%; Shareholder)
ESI Mojave LLC (99%; Member)
ESI Mojave, Inc. (100%; Shareholder)
 ESI Mojave LLC (1%; Member)
ESI Northeast Energy GP, LLC (100%; Sole Member)
 Northeast Energy, LP (2%; General Partner)
   Northeast Energy Associates, A Limited Partnership (1%; General Partner)
   Northeast Energy Associates, A Limited Partnership (98%; Limited
   Partner)
   Northeast Energy, LLC (100%; Sole Member)
    Northeast Energy Associates, A Limited Partnership (1%; Limited
     Partner)
ESI Northeast Energy LP, LLC (100%; Sole Member)
 New Mexico Energy Investments, LLC (99%; Member)
   FPL Energy New Mexico Wind Holdings II, LLC (100%; Sole Member)
    FPL Energy New Mexico Wind II, LLC (100%; Sole Member)
      FPL Energy New Mexico Wind Financing, LLC (100%; Sole Member)
        FPL Energy New Mexico Holdings, LLC (100%; Sole Member)
          FPL Energy New Mexico Wind, LLC (100%; Sole Member)
 New Mexico Wind Investments, LLC (100%; Sole Member)
   New Mexico Energy Investments, LLC (1%; Member)
    FPL Energy New Mexico Wind Holdings II, LLC (100%; Sole Member)
      FPL Energy New Mexico Wind II, LLC (100%; Sole Member)
        FPL Energy New Mexico Wind Financing, LLC (100%; Sole Member)
          FPL Energy New Mexico Holdings, LLC (100%; Sole Member)
           FPL Energy New Mexico Wind, LLC (100%; Sole Member)
 NextEra Energy New Mexico Operating Services, LLC (100%; Sole Member)
 North American Power Systems, LLC (100%; Sole Member)
   NAPS Wind, LLC (100%; Sole Member)
 Northeast Energy, LP (98%; Limited Partner)
   Northeast Energy Associates, A Limited Partnership (1%; General Partner)
   Northeast Energy Associates, A Limited Partnership (98%; Limited
   Northeast Energy, LLC (100%; Sole Member)
    Northeast Energy Associates, A Limited Partnership (1%; Limited
     Partner)
ESI Northeast Fuel Management, Inc. (100%; Shareholder)
ESI Tehachapi Acquisitions, Inc. (100%; Shareholder)
 WindCo LLC (100%; Sole Member)
   Altamont Power LLC (100%; Sole Member)
EV Battery Storage, LLC (100%; Sole Member)
Eagle Crest Energy Acquisitions, LLC (100%; Sole Member)
 Eagle Crest Energy Company (70%; Shareholder)
Edmondson Ranch Wind Holdings, LLC (100%; Sole Member)
Eight Point Wind, LLC (100%; Sole Member)
Elk City II Wind Holdings, LLC (100%; Sole Member)
 Elk City II Wind, LLC (100%; Sole Member)
Elk City Wind Holdings III, LLC (100%; Sole Member)
 Elk City Wind III, LLC (100%; Sole Member)
Ellwood Energy Center, LLC (100%; Sole Member)
Elora Solar, LLC (100%; Sole Member)
Emmons-Logan Wind Funding, LLC (100%; Sole Member)
```

```
Emmons-Logan Wind Holdings, LLC (100%; Sole Member)
   Emmons-Logan Wind Class A Holdings, LLC (100%; Sole Member)
     Emmons-Logan Wind, LLC (5% Class A; Managing Member)
      Emmons-Logan Wind Interconnection, LLC (100%; Sole Member)
 Emmons-Logan Wind Portfolio, LLC (100%; Sole Member)
   Emmons-Logan Wind, LLC (95%; Class A Member)
     Emmons-Logan Wind Interconnection, LLC (100%; Sole Member)
Emmons-Logan Wind II, LLC (100%; Sole Member)
Energy Storage Holdings, LLC (100%; Sole Member)
Energy Storage Systems Holdings, LLC (100%; Sole Member)
 Energy Storage Projects (Distributed), LLC (100%; Sole Member)
   CA BTM Energy Storage, LLC (100%; Sole Member)
   CA Energy Storage Holdings, LLC (100%; Sole Member)
    Mars Energy Storage 1 LLC (100%; Sole Member)
    Mars Energy Storage 2 LLC (100%; Sole Member)
    Mars Energy Storage 3 LLC (100%; Sole Member)
    Mars Energy Storage 4 LLC (100%; Sole Member)
   DG Nebraska Energy Storage, LLC (100%; Sole Member)
   DG New York Energy Storage, LLC (100%; Sole Member)
   Distributed Energy Storage Associates, LLC (100%; Sole Member)
   Kepler Energy Storage, LLC (100%; Sole Member)
   New England Energy Storage, LLC (100%; Sole Member)
   Orange County Distributed Energy Storage I, LLC (100%; Sole Member)
   Orange County Distributed Energy Storage II, LLC (100%; Sole Member)
   ZNE Energy Storage, LLC (100%; Sole Member)
 Energy Storage Projects (Utility), LLC (100%; Sole Member)
   Blue Summit Storage, LLC (100%; Sole Member)
     Blue Summit Interconnection, LLC (25%; Member)
   Corby Energy Storage, LLC (100%; Sole Member)
   Desert Peak Energy Center, LLC (100%; Sole Member)
   Goleta Grove Energy Storage, LLC (100%; Sole Member)
   Gopher Energy Storage, LLC (100%; Sole Member)
   Kola Energy Storage, LLC (100%; Sole Member)
   Minuteman Energy Storage, LLC (100%; Sole Member)
   North Central Valley Energy Storage, LLC (100%; Sole Member)
   Pima Energy Storage System, LLC (100%; Sole Member)
   Quitman Energy Storage, LLC (100%; Sole Member)
   Southwest Atlanta Energy Storage, LLC (100%; Sole Member)
FPL Energy Mojave Operating Services, LLC (100%; Sole Member)
FPL Energy Morwind, LLC (100%; Sole Member)
FPL Energy Mower County, LLC (100%; Sole Member)
FPL Energy National Wind Investments, LLC (100%; Sole Member)
 FPL Energy National Wind Portfolio, LLC (100%; Sole Member)
   FPL Energy National Wind Holdings, LLC (100%; Sole Member)
FPL Energy National Wind, LLC (100%; Sole Member)
 ESI Vansycle GP, Inc. (100%; Shareholder)
   ESI Vansycle Partners, L.P. (1%; General Partner)
 ESI Vansycle LP, Inc. (100%; Shareholder)
   ESI Vansycle Partners, L.P. (99%; Limited Partner)
 FPL Energy North Dakota Wind II, LLC (100%; Sole Member)
 FPL Energy North Dakota Wind, LLC (100%; Sole Member)
 FPL Energy Oklahoma Wind, LLC (100%; Sole Member)
   Woods Wind Holdings, LLC (25%; Member)
     FPL Energy Oliver Wind II, LLC (100%; Sole Member)
```

```
Peetz Table Wind Energy, LLC (100%; Sole Member)
    Woods Wind Class A Holdings, LLC (100%; Sole Member)
      Woods Wind, LLC (100%; Class A Member)
        Oklahoma Wind, LLC (100%; Sole Member)
          FPL Energy Oklahoma Wind Finance, LLC (100%; Sole Member)
        Oliver Wind Energy Center II, LLC (100%; Sole Member)
        Peetz Table Wind, LLC (100%; Sole Member)
          Peetz Logan Interconnect, LLC (50%; Managing Member)
        Sooner Wind, LLC (100%; Sole Member)
        Wilton Wind Energy I, LLC (100%; Sole Member)
 FPL Energy Sooner Wind, LLC (100%; Sole Member)
   Woods Wind Holdings, LLC (25%; Member)
     FPL Energy Oliver Wind II, LLC (100%; Sole Member)
     Peetz Table Wind Energy, LLC (100%; Sole Member)
    Woods Wind Class A Holdings, LLC (100%; Sole Member)
      Woods Wind, LLC (100%; Class A Member)
        Oklahoma Wind, LLC (100%; Sole Member)
          FPL Energy Oklahoma Wind Finance, LLC (100%; Sole Member)
        Oliver Wind Energy Center II, LLC (100%; Sole Member)
        Peetz Table Wind, LLC (100%; Sole Member)
          Peetz Logan Interconnect, LLC (50%; Managing Member)
        Sooner Wind, LLC (100%; Sole Member)
        Wilton Wind Energy I, LLC (100%; Sole Member)
 FPL Energy South Dakota Wind, LLC (100%; Sole Member)
FPL Energy New York, LLC (100%; Sole Member)
FPL Energy SEGS III-VII GP, LLC (100%; Sole Member)
 Kramer Junction Solar Funding, LLC (25%; Member)
 Luz Solar Partners Ltd., III, a California Limited Partnership (0.333%;
 General Partner)
 Luz Solar Partners Ltd., IV, a California Limited Partnership (0.25%;
 General Partner)
 Luz Solar Partners Ltd., V, a California Limited Partnership (0.25%;
 General Partner)
 Luz Solar Partners Ltd., VI, a California Limited Partnership (0.583%;
 General Partner)
 Luz Solar Partners Ltd., VII, a California Limited Partnership (0.679%;
 General Partner)
FPL Energy SEGS III-VII LP, LLC (100%; Sole Member)
 Kramer Junction Solar Funding, LLC (25%; Member)
 Luz Solar Partners Ltd., III, a California Limited Partnership (45.1216%;
 Limited Partner)
 Luz Solar Partners Ltd., IV, a California Limited Partnership (37.5788%;
 Limited Partner)
 Luz Solar Partners Ltd., V, a California Limited Partnership (45.5862%;
 Limited Partner)
 Luz Solar Partners Ltd., VI, a California Limited Partnership (40.5793%;
 Limited Partner)
 Luz Solar Partners Ltd., VII, a California Limited Partnership (49.321%;
 Limited Partner)
FPL Energy Solar Partners III-VII, LLC (100%; Sole Member)
FPL Energy Stateline II Holdings, LLC (100%; Sole Member)
 FPL Energy Stateline II, Inc. (100%; Shareholder)
FPL Energy Texas Keir, LLC (100%; Sole Member)
FPL Energy Texas Wind Marketing, LLC (100%; Sole Member)
FPL Energy Texas, LLC (100%; Sole Member)
```

```
FPL Energy Tyler Texas LP, LLC (100%; Sole Member)
 Delaware Mountain Wind Farm, LLC (100%; Sole Member)
 FPL Energy Pecos Wind I, LLC (100%; Sole Member)
 FPL Energy Pecos Wind II, LLC (100%; Sole Member)
 Indian Mesa Wind Farm, LLC (100%; Sole Member)
 La Frontera Ventures, LLC (100%; Sole Member)
 Lamar Power Partners II, LLC (100%; Sole Member)
FPL Energy VG Wind, LLC (100%; Sole Member)
FPL Energy Wind Funding Holdings, LLC (100%; Sole Member)
 FPL Energy Wind Funding, LLC (100%; Sole Member)
   FPL Energy Wind Financing, LLC (100%; Sole Member)
    FPL Energy American Wind Holdings, LLC (100%; Sole Member)
      FPL Energy American Wind, LLC (100%; Sole Member)
        ESI West Texas Energy LP, LLC (100%; Sole Member)
          West Texas Wind Energy Partners, L.P. (99%; Limited Partner)
        ESI West Texas Energy, Inc. (100%; Shareholder)
          West Texas Wind Energy Partners, L.P. (1%; General Partner)
        FPL Energy Hancock County Wind, LLC (100%; Sole Member)
        Hawkeye Power Partners, LLC (100%; Sole Member)
FPLE Texas Wind I, LLC (100%; Sole Member)
FRP Columbia County Solar, LLC (100%; Sole Member)
FRP Gadsden County Solar, LLC (100%; Sole Member)
FRP Gilchrist County Solar, LLC (100%; Sole Member)
FRP Putnam County Solar, LLC (100%; Sole Member)
Fairfield Solar II, LLC (100%; Sole Member)
Fairfield Solar, LLC (100%; Sole Member)
Firewheel Holdings, LLC (100%; Sole Member)
Fish Springs Ranch Solar, LLC (100%; Sole Member)
Flat Fork Solar, LLC (100%; Sole Member)
Florida Renewable Partners Holdings, LLC (100%; Sole Member)
Florida Renewable Partners, LLC (100%; Sole Member)
 Fort White PV1, LLC (100%; Sole Member)
 LMR Solar, LLC (100%; Sole Member)
Fusion Solar, LLC (100%; Sole Member)
 Chesapeake Solar Project, LLC (100%; Sole Member)
 Core Solar SPV VII, LLC (100%; Sole Member)
 Core Solar SPV XIX, LLC (100%; Sole Member)
 Dallas County Solar, LLC (100%; Sole Member)
 Perry County Solar, LLC (100%; Sole Member)
GR Bage (DE), LLC (100%; Sole Member)
 Callahan Wind, LLC (100%; Sole Member)
 FPL Energy Horse Hollow Wind II, LLC (100%; Sole Member)
 Horse Hollow Wind, LLC (100%; Sole Member)
 Monarch Wind Funding, LLC (100%; Sole Member)
 Nokota Wind Funding, LLC (100%; Sole Member)
 Pacific Plains Wind Funding, LLC (100%; Sole Member)
   Pacific Plains Wind Holdings, LLC (100%; Sole Member)
   Pacific Plains Wind Portfolio, LLC (100%; Sole Member)
 Palomino Wind Funding, LLC (100%; Sole Member)
 South Texas Wind Holdings, LLC (100%; Sole Member)
 White Oak Energy Backleverage Holding, LLC (100%; Sole Member)
   White Oak Energy Funding Holding, LLC (100%; Sole Member)
    White Oak B Company, LLC (100%; Sole Member)
    White Oak Energy Funding, LLC (100%; Sole Member)
```

```
GR Bage (FL), Inc. (100%; Shareholder)
Garden City Solar, LLC (100%; Sole Member)
Garden Plain Solar, LLC (100%; Sole Member)
Garnet Energy Center, LLC (100%; Sole Member)
Gateway Energy Center Holdings, LLC (100%; Sole Member)
Generation Repair and Service, LLC (100%; Sole Member)
Georgia Longleaf Solar 1, LLC (100%; Sole Member)
Gila Holdings, LLC (100%; Sole Member)
Glennville Solar, LLC (100%; Sole Member)
Golden Hills Energy Storage, LLC (100%; Sole Member)
Golden Sage Solar, LLC (100%; Sole Member)
Golden Winds Funding, LLC (100%; Sole Member)
 Golden Winds Holdings, LLC (100%; Sole Member)
   Golden Winds, LLC (100%; Sole Member)
Goldenrod Solar, LLC (100%; Sole Member)
 New Madrid Solar, LLC (100%; Sole Member)
 Sidney Solar, LLC (100%; Sole Member)
Grant County Solar Holdings, LLC (100%; Sole Member)
 Grant County Solar, LLC (100%; Sole Member)
Grant Park Wind Holdings, LLC (100%; Sole Member)
 Grant Park Wind Farm LLC (100%; Sole Member)
Gray County Wind Energy, LLC (100%; Sole Member)
Grayhawk Wind Holdings, LLC (100%; Sole Member)
 Grayhawk Wind Class A Holdings, LLC (100%; Sole Member)
   Grayhawk Wind, LLC (5%; Class A Member)
     Gray County Wind, LLC (100%; Sole Member)
    Hancock County Wind, LLC (100%; Sole Member)
     Oliver Wind I, LLC (100%; Sole Member)
 Sponsor Holdings, LLC (100%; Sole Member)
   Grayhawk Wind, LLC (95%; Class A Member)
     Gray County Wind, LLC (100%; Sole Member)
    Hancock County Wind, LLC (100%; Sole Member)
     Oliver Wind I, LLC (100%; Sole Member)
Great Prairie Wind, LLC (100%; Sole Member)
Green Light Wind Holdings, LLC (100%; Sole Member)
 Rock County Energy, LLC (100%; Sole Member)
Green Mountain Storage, LLC (100%; Sole Member)
Green Power CA Holdings, LLC (100%; Sole Member)
 FPL Energy Green Power Wind, LLC (100%; Sole Member)
Green Racer Wind Holdings, LLC (100%; Sole Member)
 Green Racer Wind, LLC (100%; Sole Member)
   Ensign Wind, LLC (100%; Sole Member)
Green Ridge Services LLC (100%; Sole Member)
Green River Solar, LLC (100%; Sole Member)
Greenbrier Solar, LLC (100%; Sole Member)
Greensboro Solar Center, LLC (100%; Sole Member)
HW CA Holdings, LLC (100%; Sole Member)
 High Winds, LLC (100%; Sole Member)
HWFII, LLC (100%; Sole Member)
 Heartland Wind Funding, LLC (100%; Sole Member)
   Heartland Wind Holding, LLC (100%; Sole Member)
    Heartland Wind, LLC (100%; Sole Member)
      Crystal Lake Wind, LLC (100%; Sole Member)
Hale Wind Energy II, LLC (100%; Sole Member)
```

```
Hale Wind Energy III, LLC (100%; Sole Member)
Hale Wind Energy, LLC (100%; Sole Member)
Harmony Florida Solar II, LLC (100%; Sole Member)
Harquahala Flats Holdings, LLC (100%; Sole Member)
 Harquahala Flats Solar, LLC (100%; Sole Member)
Hartland North Dakota Wind, LLC (100%; Sole Member)
Heartland Divide Wind II, LLC (100%; Sole Member)
High Banks Wind, LLC (100%; Sole Member)
High Bluff Solar, LLC (100%; Sole Member)
High Desert Land Acquisition LLC (90%; Member)
High Lonesome Mesa Wind Holdings, LLC (100%; Sole Member)
 High Lonesome Mesa, LLC (100%; Sole Member)
High Majestic II Funding, LLC (100%; Sole Member)
 High Majestic II Wind Properties, LLC (100%; Class B Member)
   High Majestic Wind II, LLC (100%; Sole Member)
     High Majestic Interconnection Services, LLC (50%; Member)
High Majestic II Holdings, LLC (100%; Sole Member)
 High Majestic II Wind Properties, LLC (100%; Class A Member)
   High Majestic Wind II, LLC (100%; Sole Member)
     High Majestic Interconnection Services, LLC (50%; Member)
High Point Wind, LLC (100%; Sole Member)
High Tree Solar, LLC (100%; Sole Member)
Hope Energy Center, LLC (100%; Sole Member)
 Wild Plains Wind Project, LLC (100%; Sole Member)
Hubbard Wind, LLC (100%; Sole Member)
Huron Wind, LLC (100%; Sole Member)
Hyperion IX, Inc. (100%; Shareholder)
 HLC IX Company (100%; Shareholder)
Hyperion VIII, Inc. (100%; Shareholder)
 Harper Lake Company VIII (100%; Shareholder)
Indian Springs Solar, LLC (100%; Sole Member)
Indigo Plains Solar Funding, LLC (100%; Sole Member)
 Indigo Plains Solar Holdings, LLC (100%; Sole Member)
   Indigo Plains Solar, LLC (100%; Class A Member)
     Chaves County Solar, LLC (100%; Sole Member)
      Chaves County Solar Holdings, LLC (100%; Sole Member)
    Live Oak Solar, LLC (100%; Sole Member)
    River Bend Solar, LLC (100%; Sole Member)
Irish Creek Wind, LLC (100%; Sole Member)
Iron City Solar, LLC (100%; Sole Member)
Ivy Solar, LLC (100%; Sole Member)
J-HAJ Entourage, LLC (100%; Sole Member)
Jackson Solar Energy, LLC (100%; Sole Member)
Jasper White Wind, LLC (100%; Sole Member)
Jefferson County Solar, LLC (100%; Sole Member)
Keay Brook Energy Center, LLC (100%; Sole Member)
Kennebec Solar, LLC (100%; Sole Member)
Keystone State Renewables, LLC (100%; Sole Member)
Kinderwood Wind Funding, LLC (100%; Sole Member)
 Kinderwood Wind Holdings, LLC (100%; Sole Member)
   Kinderwood Wind, LLC (100%; Class A Member)
     Indian Mesa Wind, LLC (100%; Sole Member)
    King Mountain Upton Wind, LLC (100%; Sole Member)
    Woodward Mountain Wind, LLC (100%; Sole Member)
```

```
King Mountain Solar, LLC (100%; Sole Member)
Kinnick Wind Funding, LLC (100%; Sole Member)
 Kinnick Wind Holdings, LLC (100%; Sole Member)
   Kinnick Wind Class A Holdings, LLC (100%; Sole Member)
     Kinnick Wind, LLC (5% Class A; Managing Member)
      Crystal Lake Wind Energy I, LLC (100%; Sole Member)
      Story County Wind, LLC (100%; Sole Member)
 Kinnick Wind Portfolio Holdings, LLC (100%; Sole Member)
   Kinnick Wind Portfolio, LLC (100%; Sole Member)
     Kinnick Wind, LLC (95%; Class A Member)
      Crystal Lake Wind Energy I, LLC (100%; Sole Member)
      Story County Wind, LLC (100%; Sole Member)
Kolach Creek Wind, LLC (100%; Sole Member)
Kontiki Holdings, LLC (100%; Sole Member)
Krona Solar Holdings, LLC (100%; Sole Member)
LET Holdings, LLC (100%; Sole Member)
Legacy Holdings Ventures, LLC (100%; Sole Member)
Legacy Renewables Holdings, LLC (100%; Sole Member)
 Legacy Renewables, LLC (100%; Sole Member)
   FPL Energy Upton Wind I, LLC (100%; Sole Member)
   FPL Energy Upton Wind II, LLC (100%; Sole Member)
   FPL Energy Upton Wind III, LLC (100%; Sole Member)
   FPL Energy Upton Wind IV, LLC (100%; Sole Member)
Legends Wind Funding, LLC (100%; Sole Member)
 Legends Wind Holdings, LLC (100%; Sole Member)
   Legends Wind, LLC (100%; Class A Member)
     Steele Flats Wind Project, LLC (100%; Sole Member)
Lightstream Solar, LLC (100%; Sole Member)
Logan Branch Solar, LLC (100%; Sole Member)
Long Branch Solar, LLC (100%; Sole Member)
Long Island Energy Generation, LLC (100%; Sole Member)
 Barrett Repowering, LLC (100%; Sole Member)
   Island Park Energy Center, LLC (50%; Member)
 Long Island Energy Storage Holdings, LLC (100%; Sole Member)
   LI Energy Storage System, LLC (50%; Member)
    East Hampton Energy Storage Center, LLC (100%; Sole Member)
    Montauk Energy Storage Center, LLC (100%; Sole Member)
 Long Island Peaker Holdings, LLC (100%; Sole Member)
   Clean Energy Generation, LLC (50%; Member)
 Long Island Solar Holdings, LLC (100%; Sole Member)
   LI Solar Generation, LLC (50%; Member)
Longleaf Solar Funding, LLC (100%; Sole Member)
 Longleaf Solar Holdings, LLC (100%; Sole Member)
   Longleaf Solar, LLC (100%; Class A Member)
    White Oak Solar, LLC (100%; Sole Member)
    White Pine Solar, LLC (100%; Sole Member)
Lotus Energy Center, LLC (100%; Sole Member)
Lovington Solar, LLC (100%; Sole Member)
Lucerne Solar, LLC (100%; Sole Member)
Luz LP Acquisition, LLC (100%; Sole Member)
 Luz Solar Partners Ltd., IV, a California Limited Partnership (12.1712%;
 Limited Partner)
 Luz Solar Partners Ltd., V, a California Limited Partnership (4.1638%;
 Limited Partner)
```

```
Luz Solar Partners Ltd., VI, a California Limited Partnership (8.8377%;
 Limited Partner)
MBWGD Holdings, LLC (100%; Sole Member)
 Contra Costa Capital, LLC (100%; Sole Member)
 MBWGD Investments, LLC (100%; Sole Member)
   ClearSky Power & Technology Fund I LLC (32.382%; Member)
     CSPTF I Powerphase LLC (100%; Sole Member)
     ClearSky Funding I LLC (100%; Sole Member)
    Mainspring Energy, Inc. (9.7%; Shareholder)
    Novinium, Inc. (29%; Shareholder)
       UtilX Corporation (100%; Shareholder)
   ClearSky Power & Technology Fund II LLC (47.628%; Member)
     Altamira Parent Holdings, LLC (6.3%; Member)
       Altamira Intermediate Company I, Inc. (100%; Shareholder)
         Altamira Intermediate Company II, Inc. (100%; Shareholder)
           Altamira Technologies Corporation (100%; Shareholder)
     CSPTF II Ubicquia LLC (100%; Member)
       Ubicquia Funding I LLC (28.2%; Member)
         Ubicquia LLC (5.3%; Member)
       Ubicquia LLC (6.8%; Member)
     IS5 Comunications Inc. (10.2%; Shareholder)
    Ubicquia Funding I LLC (26.7%; Member)
       Ubicquia LLC (5.3%; Member)
     Ubicquia LLC (3%; Member)
   ClearSky Security Fund I LLC (24.767%; Member)
     Altamira Parent Holdings, LLC (25.3%; Member)
        Altamira Intermediate Company I, Inc. (100%; Shareholder)
          Altamira Intermediate Company II, Inc. (100%; Shareholder)
            Altamira Technologies Corporation (100%; Shareholder)
    CSF I Fortress LLC (100%; Member)
     CSF I Olive LLC (100%; Sole Member)
    CSF I Skout LLC (100%; Member)
     IS5 Comunications Inc. (6.4%; Shareholder)
     Okera, Inc. (21.1%; Shareholder)
   ClearSky Security Fund I-A LLC (29.6%; Member)
     Altamira Parent Holdings, LLC (28.1%; Member)
        Altamira Intermediate Company I, Inc. (100%; Shareholder)
          Altamira Intermediate Company II, Inc. (100%; Shareholder)
            Altamira Technologies Corporation (100%; Shareholder)
   Surry Capital LLC (37.163%; Member)
 Mendocino Capital, LLC (100%; Sole Member)
   IS5 Comunications Inc. (9%; Shareholder)
  Novinium, Inc. (2.5%; Shareholder)
     UtilX Corporation (100%; Shareholder)
  Ubicquia Funding I LLC (56.3%; Member)
     Ubicquia LLC (5.3%; Member)
   Ubicquia LLC (6.3%; Member)
Magnolia State Solar, LLC (100%; Sole Member)
Mahogany Solar, LLC (100%; Sole Member)
Mantua Creek Solar, LLC (100%; Sole Member)
Marmaton Wind I, LLC (100%; Sole Member)
Marmaton Wind II, LLC (100%; Sole Member)
Maverick Wind Funding, LLC (100%; Sole Member)
 Maverick Wind Holdings, LLC (100%; Sole Member)
```

```
Maverick Wind Class A Holdings, LLC (100%; Sole Member)
     Maverick Wind, LLC (100%; Class A Member)
      Heartland Divide Wind Project, LLC (100%; Sole Member)
      Minco Wind IV, LLC (100%; Sole Member)
        Minco IV & V Interconnection, LLC (25.69%; Member)
      Pratt Wind, LLC (100%; Sole Member)
McCoy Energy Storage, LLC (100%; Sole Member)
McKay Wind Funding, LLC (100%; Sole Member)
 McKay Wind Holdings, LLC (100%; Sole Member)
   McKay Wind Class A Holdings, LLC (100%; Sole Member)
     McKay Wind, LLC (5% Class A; Managing Member)
      Crystal Lake Wind Energy II, LLC (100%; Sole Member)
      Endeavor Wind I, LLC (100%; Sole Member)
      Endeavor Wind II, LLC (100%; Sole Member)
      High Lonesome Mesa Wind, LLC (100%; Sole Member)
        High Lonesome Mesa Investments, LLC (100%; Sole Member)
 McKay Wind Portfolio, LLC (100%; Sole Member)
   McKay Wind, LLC (95%; Class A Member)
     Crystal Lake Wind Energy II, LLC (100%; Sole Member)
     Endeavor Wind I, LLC (100%; Sole Member)
     Endeavor Wind II, LLC (100%; Sole Member)
     High Lonesome Mesa Wind, LLC (100%; Sole Member)
      High Lonesome Mesa Investments, LLC (100%; Sole Member)
Mesaville Solar, LLC (100%; Sole Member)
Meyersdale Wind II, LLC (100%; Sole Member)
Michigan Wind Renewables, LLC (100%; Sole Member)
Minco Redwood Holdings, LLC (100%; Sole Member)
Minco Wind V, LLC (100%; Sole Member)
 Minco IV & V Interconnection, LLC (47.27%; Member)
Minco Wind, LLC (100%; Sole Member)
Mistflower Solar, LLC (100%; Sole Member)
Montezuma Wind Holdings II, LLC (100%; Sole Member)
 NextEra Energy Montezuma II Wind, LLC (100%; Sole Member)
Montgomery Solar, LLC (100%; Sole Member)
Montville Energy Center, LLC (100%; Sole Member)
Moose Creek Wind, LLC (100%; Sole Member)
Moose Wind, LLC (100%; Sole Member)
Morning Star Blue, LLC (100%; Sole Member)
Moss Creek Solar, LLC (100%; Sole Member)
Muhlenberg Solar, LLC (100%; Sole Member)
NEP US SellCo II, LLC (100%; Sole Member)
 Solar Holdings Portfolio 12, LLC (33%; Class C Member)
   Chicot Solar Holdings, LLC (100%; Sole Member)
     Chicot Solar, LLC (100%; Sole Member)
   DG Portfolio 2019 Holdings, LLC (100%; Sole Member)
     DG Portfolio 2019, LLC (100%; Sole Member)
      DG Amaze, LLC (100%; Sole Member)
      DG California Solar, LLC (100%; Sole Member)
      DG Colorado Solar, LLC (100%; Sole Member)
      DG LF Solar, LLC (100%; Sole Member)
      DG Minnesota CSG 1, LLC (100%; Sole Member)
      DG Minnesota CSG, LLC (100%; Sole Member)
      DG New Jersey Solar, LLC (100%; Sole Member)
      DG New York Solar, LLC (100%; Sole Member)
```

```
DG Northeast Solar, LLC (100%; Sole Member)
      DG SUNY Solar 1, LLC (100%; Sole Member)
      DG Southwest Solar Portfolio 2019, LLC (100%; Sole Member)
      HL Solar LLC (100%; Sole Member)
   DG Waipio, LLC (100% Sole Member)
     Pacific Energy Solutions LLC (100%; Sole Member)
   W2 Solar Holdings, LLC (100%; Sole Member)
     Sierra Solar Funding, LLC (100%; Sole Member)
       Sierra Solar Holdings, LLC (100%; Sole Member)
        Westside Solar, LLC (100%; Sole Member)
        Whitney Point Solar, LLC (100%; Sole Member)
  Solar Holdings Portfolio 12, LLC (66%; Class A Member)
   Chicot Solar Holdings, LLC (100%; Sole Member)
     Chicot Solar, LLC (100%; Sole Member)
   DG Portfolio 2019 Holdings, LLC (100%; Sole Member)
     DG Portfolio 2019, LLC (100%; Sole Member)
      DG Amaze, LLC (100%; Sole Member)
      DG California Solar, LLC (100%; Sole Member)
      DG Colorado Solar, LLC (100%; Sole Member)
      DG LF Solar, LLC (100%; Sole Member)
      DG Minnesota CSG 1, LLC (100%; Sole Member)
      DG Minnesota CSG, LLC (100%; Sole Member)
      DG New Jersey Solar, LLC (100%; Sole Member)
      DG New York Solar, LLC (100%; Sole Member)
      DG Northeast Solar, LLC (100%; Sole Member)
      DG SUNY Solar 1, LLC (100%; Sole Member)
      DG Southwest Solar Portfolio 2019, LLC (100%; Sole Member)
      HL Solar LLC (100%; Sole Member)
   DG Waipio, LLC (100% Sole Member)
     Pacific Energy Solutions LLC (100%; Sole Member)
   W2 Solar Holdings, LLC (100%; Sole Member)
     Sierra Solar Funding, LLC (100%; Sole Member)
       Sierra Solar Holdings, LLC (100%; Sole Member)
        Westside Solar, LLC (100%; Sole Member)
        Whitney Point Solar, LLC (100%; Sole Member)
NWE Holding, LLC (100%; Sole Member)
 Novus Wind V, LLC (100%; Sole Member)
 Novus Wind VI, LLC (100%; Sole Member)
New Nightingale, LLC (100%; Sole Member)
New Salem Wind Project, LLC (100%; Sole Member)
NextEra Desert Sunlight Holdings, LLC (0.2%; Managing Member)
 Desert Sunlight Investment Holdings, LLC (50%; Managing Member)
   Desert Sunlight Holdings, LLC (100%; Sole Member)
     Desert Sunlight 250, LLC (100%; Sole Member)
     Desert Sunlight 300, LLC (100%; Sole Member)
NextEra Energy Constructors, LLC (100%; Sole Member)
NextEra Energy Duane Arnold, LLC (100%; Sole Member)
NextEra Energy Engineering & Construction II, LLC (100%; Sole Member)
NextEra Energy Engineering & Construction, LLC (100%; Sole Member)
NextEra Energy Honey Creek Wind, LLC (100%; Sole Member)
NextEra Energy Mt. Storm, LLC (100%; Sole Member)
 Mt. Storm Wind Force Holdings, LLC (100%; Sole Member)
   Mt. Storm Wind Force, LLC (100%; Sole Member)
NextEra Energy Oklahoma Transmission Holdings, LLC (100%; Sole Member)
```

```
Plains and Eastern Clean Line Oklahoma LLC (100%; Sole Member)
   Oklahoma Land Acquisition Company, LLC (100%; Sole Member)
NextEra Energy Operating Services, LLC (100%; Sole Member)
NextEra Energy Point Beach, LLC (100%; Sole Member)
NextEra Energy Qualified Opportunity Fund III, LLC (99%; Sole Member)
NextEra Energy Qualified Opportunity Fund, LLC (100%; Sole Member)
 NextEra Energy Qualified Opportunity Zone Business I, LLC (100%; Class A
 Member)
   Cedar Springs Wind, LLC (100%; Sole Member)
 NextEra Energy Qualified Opportunity Zone Business IV, LLC (99%; Member)
NextEra Energy Qualified Opportunity Zone Business III, LLC (1%; Managing
Member)
 Quitman II Solar, LLC (100%; Sole Member)
NextEra Energy Qualified Opportunity Zone Business IV, LLC (1%; Managing
Member)
NextEra Energy Renewables Holdings, LLC (100%; Sole Member)
 45 North Solar, LLC (100%; Sole Member)
 Brookview Solar I, LLC (100%; Sole Member)
 Burton Hill Solar, LLC (100%; Sole Member)
 Chariot Solar, LLC (100%; Sole Member)
 Charlie Creek Wind Farm LLC (100%; Sole Member)
 Cherrywood Solar I, LLC (100%; Sole Member)
 Chinook Solar, LLC (100%; Sole Member)
 Coldwater Creek Wind Energy, LLC (100%; Sole Member)
 Constitution Solar, LLC (100%; Sole Member)
 Davenport Solar, LLC (100%; Sole Member)
 Dawn Land Solar, LLC (100%; Sole Member)
 Enfield Solar, LLC (100%; Sole Member)
 Farmington Solar, LLC (100%; Sole Member)
 Firewheel Transmission, LLC (100%; Sole Member)
 Firewheel Wind Energy A1, LLC (100%; Sole Member)
 Firewheel Wind Energy, LLC (100%; Sole Member)
 First State Solar, LLC (100%; Sole Member)
 Florence Solar, LLC (100%; Sole Member)
 Glass Hills Wind Project, LLC (100%; Sole Member)
 Greenwood Solar I, LLC (100%; Sole Member)
 Highgate Solar I, LLC (100%; Sole Member)
 Hinckley Solar, LLC (100%; Sole Member)
 Little Blue Wind Project, LLC (100%; Sole Member)
 Lone Pine Solar, LLC (100%; Sole Member)
 Loring Solar, LLC (100%; Sole Member)
 Meridian Wind Energy, LLC (100%; Sole Member)
 Mohave County Wind Farm Holdings, LLC (100%; Sole Member)
 Muskingum Solar, LLC (100%; Sole Member)
 New Liberty Energy, LLC (100%; Sole Member)
 North Plains Wind I, LLC (100%; Sole Member)
 Northern Light Solar, LLC (100%; Sole Member)
 Northwest Light, LLC (100%; Sole Member)
 Pioneer Creek Wind Project, LLC (100%; Sole Member)
 Platte Wind, LLC (100%; Sole Member)
 Potomac Solar, LLC (100%; Sole Member)
 Quinebaug Solar, LLC (100%; Sole Member)
 Randolph Center Solar, LLC (100%; Sole Member)
 Sheldon Solar, LLC (100%; Sole Member)
```

```
Stallion Solar, LLC (100%; Sole Member)
 Sylvie Wind Energy, LLC (100%; Sole Member)
 W Portsmouth St Solar I, LLC (100%; Sole Member)
 West Branch Wind Project, LLC (100%; Sole Member)
 White Butte Wind Project, LLC (100%; Sole Member)
 Willow Creek Wind Project, LLC (100%; Sole Member)
 Winslow Solar, LLC (100%; Sole Member)
 Wolf Creek Wind Energy, LLC (100%; Sole Member)
 Zapata Wind Energy, LLC (100%; Sole Member)
NextEra Energy Resources Acquisitions, LLC (100%; Sole Member)
NextEra Energy Resources Development, LLC (100%; Sole Member)
NextEra Energy Resources Interconnection Holdings, LLC (100%; Sole Member)
NextEra Energy Resources O&M Services, LLC (100%; Sole Member)
NextEra Energy Resources Partners Holdings, LLC (100%; Sole Member)
 NextEra Energy Resources Partners, LLC (100%; Sole Member)
   NextEra Energy Equity Partners GP, LLC (100%; Sole Member)
     NextEra Energy Equity Partners, LP (100%; General Partner)
      NextEra Energy Operating Partners, LP (0.582603849%; Limited Partner)
        NextEra Energy US Partners Holdings, LLC (100%; Sole Member)
          Elk City Wind Holdings, LLC (100%; Sole Member)
          Genesis Purchaser Holdings, LLC (100%; Sole Member)
           Genesis Purchaser, LLC (100%; Sole Member)
             Genesis Solar Funding Holdings, LLC (100%; Sole Member)
               Genesis Solar Funding, LLC (100%; Sole Member)
                 Genesis Solar Holdings, LLC (31.5131%; Class B Member)
                  Elk City Wind, LLC (100%; Sole Member)
                  Genesis Solar, LLC (100%; Sole Member)
                    NextEra Desert Center Blythe, LLC (50%; Member)
                  Golden Plains Class A Holdings, LLC (100%; Sole Member)
                    Golden Plains, LLC (100%; Class A Member)
                     Baldwin Wind Energy, LLC (100%; Sole Member)
                     Northern Colorado Wind Energy Center II, LLC (100%;
                      Sole Member)
                       Northern Colorado Interconnect, LLC (12.9%; Member)
                     Northern Colorado Wind Energy Center, LLC (100%; Sole
                     Member)
                       Northern Colorado Interconnect, LLC (87.1%; Managing
                       Member)
                     Wilmot Energy Center, LLC (100%; Sole Member)
                  Pine Brooke Class A Holdings, LLC (40%; Class C Member)
                    Pine Brooke, LLC (100%; Class A Member)
                     Blue Summit III Wind, LLC (100%; Sole Member)
                       Blue Summit Interconnection, LLC (25%; Member)
                     Harmony Florida Solar, LLC (100%; Sole Member)
                      Ponderosa Wind, LLC (100%; Sole Member)
                      Saint Solar, LLC (100%; Sole Member)
                      Sanford Airport Solar, LLC (100%; Sole Member)
                      Soldier Creek Wind, LLC (100%; Sole Member)
                      Taylor Creek Solar, LLC (100%; Sole Member)
                 Genesis Solar Holdings, LLC (100%; Class A Member)
                  Elk City Wind, LLC (100%; Sole Member)
                  Genesis Solar, LLC (100%; Sole Member)
```

```
NextEra Desert Center Blythe, LLC (50%; Member)
        Golden Plains Class A Holdings, LLC (100%; Sole Member)
          Golden Plains, LLC (100%; Class A Member)
           Baldwin Wind Energy, LLC (100%; Sole Member)
           Northern Colorado Wind Energy Center II, LLC (100%;
           Sole Member)
             Northern Colorado Interconnect, LLC (12.9%; Member)
           Northern Colorado Wind Energy Center, LLC (100%; Sole
           Member)
             Northern Colorado Interconnect, LLC (87.1%; Managing
             Member)
           Wilmot Energy Center, LLC (100%; Sole Member)
        Pine Brooke Class A Holdings, LLC (40%; Class C Member)
          Pine Brooke, LLC (100%; Class A Member)
           Blue Summit III Wind, LLC (100%; Sole Member)
             Blue Summit Interconnection, LLC (25%; Member)
           Harmony Florida Solar, LLC (100%; Sole Member)
           Ponderosa Wind, LLC (100%; Sole Member)
            Saint Solar, LLC (100%; Sole Member)
            Sanford Airport Solar, LLC (100%; Sole Member)
            Soldier Creek Wind, LLC (100%; Sole Member)
            Taylor Creek Solar, LLC (100%; Sole Member)
Mountain Prairie Wind Holdings, LLC (100%; Sole Member)
 Mountain Prairie Wind, LLC (100%; Sole Member)
   Northern Colorado Wind Energy, LLC (100%; Sole Member)
NextEra Energy Partners Acquisitions, LLC (100%; Sole Member)
 Baldwin Wind Holdings, LLC (100%; Sole Member)
   Baldwin Wind, LLC (100%; Sole Member)
 Bayhawk Wind Portfolio, LLC (100%; Sole Member)
   Bayhawk Wind Holdings, LLC (100%; Sole Member)
     Bayhawk Wind, LLC (100%; Class A Member)
      Cedar Bluff Wind, LLC (100%; Sole Member)
      Golden Hills Wind, LLC (100%; Sole Member)
        Golden Hills Interconnection, LLC (67.6%; Managing
        Member)
 Golden Plains Funding, LLC (100%; Sole Member)
 Golden West Wind Holdings, LLC (100%; Sole Member)
   Golden West Power Partners, LLC (100%; Class A Member)
 Javelina Wind Funding, LLC (100%; Sole Member)
   Javelina Wind Energy Holdings, LLC (100%; Class A Member)
     Javelina Wind Energy, LLC (100%; Sole Member)
      Javelina Interconnection, LLC (55%; Managing Member)
 Mammoth Plains Wind Project Holdings, LLC (100%; Sole Member)
   Mammoth Plains Wind Project, LLC (100%; Class A Member)
 Meadowlark Wind Holdings, LLC (100%; Sole Member)
   Meadowlark Wind, LLC (100%; Sole Member)
     FPL Energy Stateline Holdings, L.L.C. (100%; Sole Member)
 NEP Renewables Holdings II, LLC (100%; Sole Member)
   NEP Renewables II, LLC (100% Class A; Managing Member)
     Ashtabula Wind II, LLC (100%; Sole Member)
     Ashtabula Wind III, LLC (100%; Sole Member)
```

```
FPL Energy Vansycle L.L.C. (100%; Sole Member)
   Garden Wind, LLC (100%; Sole Member)
   Perrin Ranch Wind, LLC (100%; Sole Member)
   Rosmar Portfolio, LLC (100%; Sole Member)
     Rosmar Holdings, LLC (100% Class C; Member)
      Marshall Solar, LLC (100%; Sole Member)
      Roswell Solar, LLC (100%; Sole Member)
        Roswell Solar Holdings, LLC (100%; Sole Member)
   SSSS Holdings, LLC (100%; Sole Member)
     Silver State South Solar, LLC (49.99%; Managing Member)
      Silver State Solar Power South, LLC (100%; Sole Member)
   Tuscola Bay Wind, LLC (100%; Sole Member)
   White Oak Energy Holdings, LLC (100%; Sole Member)
     White Oak Energy LLC (100%; Sole Member)
NEP Renewables Holdings, LLC (100%; Sole Member)
 NEP Renewables, LLC (100% Class A; Managing Member)
   Breckinridge Wind Class A Holdings, LLC (100%; Sole Member)
     Breckinridge Wind Project, LLC (100%; Class A Member)
   Carousel Wind Holdings, LLC (100%; Sole Member)
     Carousel Wind Farm, LLC (100%; Class A Member)
   Monarch Wind Holdings, LLC (100%; Sole Member)
    Monarch Wind, LLC (100%; Class A Member)
      Javelina Wind Holdings II, LLC (100%; Sole Member)
        Javelina Wind Energy II, LLC (100%; Sole Member)
          Javelina Interconnection, LLC (45%; Member)
      Rush Springs Wind Energy, LLC (100%; Sole Member)
   Mountain View Solar Holdings, LLC (100%; Sole Member)
     Mountain View Solar, LLC (100%; Sole Member)
   Pacific Plains Wind Class A Holdings, LLC (100%; Sole
   Member)
     Pacific Plains Wind, LLC (100%; Class A Member)
      Cottonwood Wind Project Holdings, LLC (100%; Sole Member)
        Cottonwood Wind Project, LLC (100%; Sole Member)
      Golden Hills North Wind, LLC (100%; Sole Member)
        Golden Hills Interconnection, LLC (32.4%; Member)
      NextEra Energy Bluff Point, LLC (100%; Sole Member)
   Palomino Wind Holdings, LLC (100%; Sole Member)
     Palomino Wind, LLC (100%; Class A Member)
      Kingman Wind Energy I, LLC (100%; Sole Member)
      Kingman Wind Energy II, LLC (100%; Sole Member)
      Prairie View Wind Holdings, LLC (100%; Sole Member)
        Ninnescah Wind Energy LLC (100%; Sole Member)
NextEra Desert Sunlight Holdings, LLC (99.8%; Member)
 Desert Sunlight Investment Holdings, LLC (50%; Managing
 Member)
   Desert Sunlight Holdings, LLC (100%; Sole Member)
     Desert Sunlight 250, LLC (100%; Sole Member)
     Desert Sunlight 300, LLC (100%; Sole Member)
Nokota Wind Holdings, LLC (100%; Sole Member)
 Nokota Wind, LLC (100%; Class A Member)
   Brady Wind II, LLC (100%; Sole Member)
     Brady Interconnection, LLC (50%; Member)
   Brady Wind, LLC (100%; Sole Member)
```

```
Brady Interconnection, LLC (50%; Managing Member)
 Seiling Wind Investments, LLC (100%; Sole Member)
   Seiling Wind Holdings, LLC (100%; Sole Member)
     Seiling Wind Portfolio, LLC (100%; Class A Member)
      Seiling Wind II, LLC (100%; Sole Member)
        Seiling Wind Interconnection Services, LLC (33%; Member)
      Seiling Wind, LLC (100%; Sole Member)
        Seiling Wind Interconnection Services, LLC (67%; Managing
        Member)
NextEra Energy Partners Constructors, LLC (100%; Sole Member)
NextEra Energy Partners Solar Acquisitions, LLC (100%; Sole
Member)
 Adelanto CA II, LLC (100%; Sole Member)
   Adelanto Solar Funding, LLC (50.01%; Member)
     Adelanto Solar Holdings, LLC (100%; Sole Member)
      Adelanto Solar II, LLC (100%; Sole Member)
      Adelanto Solar, LLC (100%; Sole Member)
 McCoy CA II, LLC (100%; Sole Member)
   McCoy Solar Holdings, LLC (50.01%; Member)
     McCoy Solar Funding, LLC (100%; Sole Member)
      McCoy Solar, LLC (100%; Sole Member)
        NextEra Desert Center Blythe, LLC (50%; Member)
NextEra Energy Partners Ventures, LLC (100%; Sole Member)
 NEP DC Holdings, LLC (100%; Sole Member)
   Dos Caminos, LLC (50%; Member)
 NET Holdings Management, LLC (100%; Sole Member)
 NextEra Energy Partners Pipelines Holdings, LLC (100%; Sole
 Member)
   NextEra Energy Partners Pipelines, LLC (100% Class A; Managing
     Meade Pipeline Investment Holdings, LLC (100%; Sole Member)
      Meade Pipeline Investment, LLC (100%; Sole Member)
        Meade Pipeline Co LLC (75%; Managing Member)
        Redwood Meade Pipeline, LLC (100%; Sole Member)
          Redwood Midstream, LLC (90%; Managing Member)
           Redwood Meade Midstream MPC, LLC (100%; Sole Member)
             Meade Pipeline Co LLC (15%; Member)
           River Road Interests LLC (100%; Sole Member)
             Meade Pipeline Co LLC (10%; Member)
        Redwood Midstream, LLC (10%; Member)
          Redwood Meade Midstream MPC, LLC (100%; Sole Member)
           Meade Pipeline Co LLC (15%; Member)
          River Road Interests LLC (100%; Sole Member)
           Meade Pipeline Co LLC (10%; Member)
 South Texas Midstream Holdings, LLC (100%; Sole Member)
   South Texas Midstream, LLC (100% Class A; Managing Member)
     NET Midstream, LLC (100%; Sole Member)
      NET General Partners, LLC (100%; Sole Member)
        Eagle Ford Midstream, LP (0.1%; General Partner)
        LaSalle Pipeline, LP (0.1%; General Partner)
        Mission Natural Gas Company, LP (0.1%; General Partner)
        Mission Valley Pipeline Company, LP (0.1%; General
        Partner)
        Monument Pipeline, LP (0.1%; General Partner)
```

```
NET Mexico Pipeline, LP (0.1%; General Partner)
             NET Mexico Pipeline Partners, LLC (90%; Member)
           Red Gate Pipeline, LP (0.1%; General Partner)
            South Shore Pipeline L.P. (0.1%; General Partner)
          NET Pipeline Holdings LLC (100%; Sole Member)
            Eagle Ford Midstream, LP (99.9%; Limited Partner)
            LaSalle Pipeline, LP (99.9%; Limited Partner)
           Mission Natural Gas Company, LP (99.9%; Limited Partner)
           Mission Valley Pipeline Company, LP (99.9%; Limited
           Monument Pipeline, LP (99.9%; Limited Partner)
           NET Mexico Pipeline, LP (99.9%; Limited Partner)
             NET Mexico Pipeline Partners, LLC (90%; Member)
           Red Gate Pipeline, LP (99.9%; Limited Partner)
            South Shore Pipeline L.P. (99.9%; Limited Partner)
   Palo Duro Wind Portfolio, LLC (100%; Sole Member)
     Palo Duro Wind Project Holdings, LLC (100%; Sole Member)
      Palo Duro Wind Energy, LLC (100%; Class A Member)
        Palo Duro Wind Interconnection Services, LLC (88%; Managing
        Member)
   Shafter Solar Portfolio, LLC (100%; Sole Member)
     Shafter Solar Holdings, LLC (100%; Sole Member)
      Shafter Solar, LLC (100%; Sole Member)
NextEra Energy Operating Partners, LP (0.582603849%; Limited Partner)
 NextEra Energy US Partners Holdings, LLC (100%; Sole Member)
   Elk City Wind Holdings, LLC (100%; Sole Member)
   Genesis Purchaser Holdings, LLC (100%; Sole Member)
     Genesis Purchaser, LLC (100%; Sole Member)
      Genesis Solar Funding Holdings, LLC (100%; Sole Member)
        Genesis Solar Funding, LLC (100%; Sole Member)
          Genesis Solar Holdings, LLC (31.5131%; Class B Member)
            Elk City Wind, LLC (100%; Sole Member)
            Genesis Solar, LLC (100%; Sole Member)
             NextEra Desert Center Blythe, LLC (50%; Member)
            Golden Plains Class A Holdings, LLC (100%; Sole Member)
             Golden Plains, LLC (100%; Class A Member)
               Baldwin Wind Energy, LLC (100%; Sole Member)
               Northern Colorado Wind Energy Center II, LLC (100%;
               Sole Member)
                 Northern Colorado Interconnect, LLC (12.9%; Member)
               Northern Colorado Wind Energy Center, LLC (100%; Sole
                 Northern Colorado Interconnect, LLC (87.1%; Managing
                 Member)
               Wilmot Energy Center, LLC (100%; Sole Member)
            Pine Brooke Class A Holdings, LLC (40%; Class C Member)
             Pine Brooke, LLC (100%; Class A Member)
               Blue Summit III Wind, LLC (100%; Sole Member)
                 Blue Summit Interconnection, LLC (25%; Member)
               Harmony Florida Solar, LLC (100%; Sole Member)
               Ponderosa Wind, LLC (100%; Sole Member)
               Saint Solar, LLC (100%; Sole Member)
               Sanford Airport Solar, LLC (100%; Sole Member)
```

```
Soldier Creek Wind, LLC (100%; Sole Member)
            Taylor Creek Solar, LLC (100%; Sole Member)
      Genesis Solar Holdings, LLC (100%; Class A Member)
        Elk City Wind, LLC (100%; Sole Member)
        Genesis Solar, LLC (100%; Sole Member)
          NextEra Desert Center Blythe, LLC (50%; Member)
        Golden Plains Class A Holdings, LLC (100%; Sole Member)
          Golden Plains, LLC (100%; Class A Member)
           Baldwin Wind Energy, LLC (100%; Sole Member)
           Northern Colorado Wind Energy Center II, LLC (100%;
           Sole Member)
             Northern Colorado Interconnect, LLC (12.9%; Member)
           Northern Colorado Wind Energy Center, LLC (100%; Sole
           Member)
             Northern Colorado Interconnect, LLC (87.1%; Managing
             Member)
           Wilmot Energy Center, LLC (100%; Sole Member)
        Pine Brooke Class A Holdings, LLC (40%; Class C Member)
          Pine Brooke, LLC (100%; Class A Member)
           Blue Summit III Wind, LLC (100%; Sole Member)
             Blue Summit Interconnection, LLC (25%; Member)
           Harmony Florida Solar, LLC (100%; Sole Member)
           Ponderosa Wind, LLC (100%; Sole Member)
            Saint Solar, LLC (100%; Sole Member)
            Sanford Airport Solar, LLC (100%; Sole Member)
            Soldier Creek Wind, LLC (100%; Sole Member)
           Taylor Creek Solar, LLC (100%; Sole Member)
Mountain Prairie Wind Holdings, LLC (100%; Sole Member)
 Mountain Prairie Wind, LLC (100%; Sole Member)
   Northern Colorado Wind Energy, LLC (100%; Sole Member)
NextEra Energy Partners Acquisitions, LLC (100%; Sole Member)
 Baldwin Wind Holdings, LLC (100%; Sole Member)
   Baldwin Wind, LLC (100%; Sole Member)
 Bayhawk Wind Portfolio, LLC (100%; Sole Member)
   Bayhawk Wind Holdings, LLC (100%; Sole Member)
     Bayhawk Wind, LLC (100%; Class A Member)
      Cedar Bluff Wind, LLC (100%; Sole Member)
      Golden Hills Wind, LLC (100%; Sole Member)
        Golden Hills Interconnection, LLC (67.6%; Managing
        Member)
 Golden Plains Funding, LLC (100%; Sole Member)
 Golden West Wind Holdings, LLC (100%; Sole Member)
   Golden West Power Partners, LLC (100%; Class A Member)
 Javelina Wind Funding, LLC (100%; Sole Member)
   Javelina Wind Energy Holdings, LLC (100%; Class A Member)
     Javelina Wind Energy, LLC (100%; Sole Member)
      Javelina Interconnection, LLC (55%; Managing Member)
 Mammoth Plains Wind Project Holdings, LLC (100%; Sole Member)
   Mammoth Plains Wind Project, LLC (100%; Class A Member)
 Meadowlark Wind Holdings, LLC (100%; Sole Member)
```

```
Meadowlark Wind, LLC (100%; Sole Member)
   FPL Energy Stateline Holdings, L.L.C. (100%; Sole Member)
NEP Renewables Holdings II, LLC (100%; Sole Member)
 NEP Renewables II, LLC (100% Class A; Managing Member)
   Ashtabula Wind II, LLC (100%; Sole Member)
   Ashtabula Wind III, LLC (100%; Sole Member)
   FPL Energy Vansycle L.L.C. (100%; Sole Member)
   Garden Wind, LLC (100%; Sole Member)
   Perrin Ranch Wind, LLC (100%; Sole Member)
   Rosmar Portfolio, LLC (100%; Sole Member)
     Rosmar Holdings, LLC (100% Class C; Member)
      Marshall Solar, LLC (100%; Sole Member)
      Roswell Solar, LLC (100%; Sole Member)
        Roswell Solar Holdings, LLC (100%; Sole Member)
   SSSS Holdings, LLC (100%; Sole Member)
     Silver State South Solar, LLC (49.99%; Managing Member)
      Silver State Solar Power South, LLC (100%; Sole Member)
   Tuscola Bay Wind, LLC (100%; Sole Member)
   White Oak Energy Holdings, LLC (100%; Sole Member)
     White Oak Energy LLC (100%; Sole Member)
NEP Renewables Holdings, LLC (100%; Sole Member)
 NEP Renewables, LLC (100% Class A; Managing Member)
   Breckinridge Wind Class A Holdings, LLC (100%; Sole Member)
     Breckinridge Wind Project, LLC (100%; Class A Member)
   Carousel Wind Holdings, LLC (100%; Sole Member)
     Carousel Wind Farm, LLC (100%; Class A Member)
   Monarch Wind Holdings, LLC (100%; Sole Member)
     Monarch Wind, LLC (100%; Class A Member)
      Javelina Wind Holdings II, LLC (100%; Sole Member)
        Javelina Wind Energy II, LLC (100%; Sole Member)
          Javelina Interconnection, LLC (45%; Member)
      Rush Springs Wind Energy, LLC (100%; Sole Member)
   Mountain View Solar Holdings, LLC (100%; Sole Member)
     Mountain View Solar, LLC (100%; Sole Member)
   Pacific Plains Wind Class A Holdings, LLC (100%; Sole
   Member)
     Pacific Plains Wind, LLC (100%; Class A Member)
      Cottonwood Wind Project Holdings, LLC (100%; Sole Member)
        Cottonwood Wind Project, LLC (100%; Sole Member)
      Golden Hills North Wind, LLC (100%; Sole Member)
        Golden Hills Interconnection, LLC (32.4%; Member)
      NextEra Energy Bluff Point, LLC (100%; Sole Member)
   Palomino Wind Holdings, LLC (100%; Sole Member)
     Palomino Wind, LLC (100%; Class A Member)
      Kingman Wind Energy I, LLC (100%; Sole Member)
      Kingman Wind Energy II, LLC (100%; Sole Member)
      Prairie View Wind Holdings, LLC (100%; Sole Member)
        Ninnescah Wind Energy LLC (100%; Sole Member)
NextEra Desert Sunlight Holdings, LLC (99.8%; Member)
 Desert Sunlight Investment Holdings, LLC (50%; Managing
 Member)
   Desert Sunlight Holdings, LLC (100%; Sole Member)
     Desert Sunlight 250, LLC (100%; Sole Member)
```

```
Desert Sunlight 300, LLC (100%; Sole Member)
 Nokota Wind Holdings, LLC (100%; Sole Member)
   Nokota Wind, LLC (100%; Class A Member)
     Brady Wind II, LLC (100%; Sole Member)
      Brady Interconnection, LLC (50%; Member)
     Brady Wind, LLC (100%; Sole Member)
      Brady Interconnection, LLC (50%; Managing Member)
 Seiling Wind Investments, LLC (100%; Sole Member)
   Seiling Wind Holdings, LLC (100%; Sole Member)
     Seiling Wind Portfolio, LLC (100%; Class A Member)
      Seiling Wind II, LLC (100%; Sole Member)
        Seiling Wind Interconnection Services, LLC (33%; Member)
      Seiling Wind, LLC (100%; Sole Member)
        Seiling Wind Interconnection Services, LLC (67%; Managing
        Member)
NextEra Energy Partners Constructors, LLC (100%; Sole Member)
NextEra Energy Partners Solar Acquisitions, LLC (100%; Sole
 Adelanto CA II, LLC (100%; Sole Member)
   Adelanto Solar Funding, LLC (50.01%; Member)
     Adelanto Solar Holdings, LLC (100%; Sole Member)
      Adelanto Solar II, LLC (100%; Sole Member)
      Adelanto Solar, LLC (100%; Sole Member)
 McCoy CA II, LLC (100%; Sole Member)
   McCoy Solar Holdings, LLC (50.01%; Member)
     McCoy Solar Funding, LLC (100%; Sole Member)
      McCoy Solar, LLC (100%; Sole Member)
        NextEra Desert Center Blythe, LLC (50%; Member)
NextEra Energy Partners Ventures, LLC (100%; Sole Member)
 NEP DC Holdings, LLC (100%; Sole Member)
   Dos Caminos, LLC (50%; Member)
 NET Holdings Management, LLC (100%; Sole Member)
 NextEra Energy Partners Pipelines Holdings, LLC (100%; Sole
 Member)
   NextEra Energy Partners Pipelines, LLC (100% Class A; Managing
     Meade Pipeline Investment Holdings, LLC (100%; Sole Member)
      Meade Pipeline Investment, LLC (100%; Sole Member)
        Meade Pipeline Co LLC (75%; Managing Member)
        Redwood Meade Pipeline, LLC (100%; Sole Member)
          Redwood Midstream, LLC (90%; Managing Member)
           Redwood Meade Midstream MPC, LLC (100%; Sole Member)
             Meade Pipeline Co LLC (15%; Member)
           River Road Interests LLC (100%; Sole Member)
             Meade Pipeline Co LLC (10%; Member)
        Redwood Midstream, LLC (10%; Member)
          Redwood Meade Midstream MPC, LLC (100%; Sole Member)
           Meade Pipeline Co LLC (15%; Member)
          River Road Interests LLC (100%; Sole Member)
           Meade Pipeline Co LLC (10%; Member)
 South Texas Midstream Holdings, LLC (100%; Sole Member)
   South Texas Midstream, LLC (100% Class A; Managing Member)
     NET Midstream, LLC (100%; Sole Member)
      NET General Partners, LLC (100%; Sole Member)
```

```
Eagle Ford Midstream, LP (0.1%; General Partner)
            LaSalle Pipeline, LP (0.1%; General Partner)
           Mission Natural Gas Company, LP (0.1%; General Partner)
           Mission Valley Pipeline Company, LP (0.1%; General
            Partner)
           Monument Pipeline, LP (0.1%; General Partner)
           NET Mexico Pipeline, LP (0.1%; General Partner)
             NET Mexico Pipeline Partners, LLC (90%; Member)
           Red Gate Pipeline, LP (0.1%; General Partner)
            South Shore Pipeline L.P. (0.1%; General Partner)
          NET Pipeline Holdings LLC (100%; Sole Member)
            Eagle Ford Midstream, LP (99.9%; Limited Partner)
            LaSalle Pipeline, LP (99.9%; Limited Partner)
           Mission Natural Gas Company, LP (99.9%; Limited Partner)
           Mission Valley Pipeline Company, LP (99.9%; Limited
            Partner)
           Monument Pipeline, LP (99.9%; Limited Partner)
           NET Mexico Pipeline, LP (99.9%; Limited Partner)
             NET Mexico Pipeline Partners, LLC (90%; Member)
           Red Gate Pipeline, LP (99.9%; Limited Partner)
            South Shore Pipeline L.P. (99.9%; Limited Partner)
   Palo Duro Wind Portfolio, LLC (100%; Sole Member)
     Palo Duro Wind Project Holdings, LLC (100%; Sole Member)
      Palo Duro Wind Energy, LLC (100%; Class A Member)
        Palo Duro Wind Interconnection Services, LLC (88%; Managing
        Member)
   Shafter Solar Portfolio, LLC (100%; Sole Member)
     Shafter Solar Holdings, LLC (100%; Sole Member)
      Shafter Solar, LLC (100%; Sole Member)
NextEra Energy Operating Partners, LP (59.09933442%; Limited Partner)
 NextEra Energy US Partners Holdings, LLC (100%; Sole Member)
   Elk City Wind Holdings, LLC (100%; Sole Member)
   Genesis Purchaser Holdings, LLC (100%; Sole Member)
     Genesis Purchaser, LLC (100%; Sole Member)
      Genesis Solar Funding Holdings, LLC (100%; Sole Member)
        Genesis Solar Funding, LLC (100%; Sole Member)
          Genesis Solar Holdings, LLC (31.5131%; Class B Member)
            Elk City Wind, LLC (100%; Sole Member)
            Genesis Solar, LLC (100%; Sole Member)
             NextEra Desert Center Blythe, LLC (50%; Member)
            Golden Plains Class A Holdings, LLC (100%; Sole Member)
             Golden Plains, LLC (100%; Class A Member)
               Baldwin Wind Energy, LLC (100%; Sole Member)
               Northern Colorado Wind Energy Center II, LLC (100%;
               Sole Member)
                Northern Colorado Interconnect, LLC (12.9%; Member)
               Northern Colorado Wind Energy Center, LLC (100%; Sole
                Northern Colorado Interconnect, LLC (87.1%; Managing
                Member)
               Wilmot Energy Center, LLC (100%; Sole Member)
            Pine Brooke Class A Holdings, LLC (40%; Class C Member)
```

```
Blue Summit III Wind, LLC (100%; Sole Member)
             Blue Summit Interconnection, LLC (25%; Member)
           Harmony Florida Solar, LLC (100%; Sole Member)
           Ponderosa Wind, LLC (100%; Sole Member)
            Saint Solar, LLC (100%; Sole Member)
            Sanford Airport Solar, LLC (100%; Sole Member)
            Soldier Creek Wind, LLC (100%; Sole Member)
            Taylor Creek Solar, LLC (100%; Sole Member)
      Genesis Solar Holdings, LLC (100%; Class A Member)
        Elk City Wind, LLC (100%; Sole Member)
        Genesis Solar, LLC (100%; Sole Member)
          NextEra Desert Center Blythe, LLC (50%; Member)
        Golden Plains Class A Holdings, LLC (100%; Sole Member)
          Golden Plains, LLC (100%; Class A Member)
           Baldwin Wind Energy, LLC (100%; Sole Member)
           Northern Colorado Wind Energy Center II, LLC (100%;
           Sole Member)
             Northern Colorado Interconnect, LLC (12.9%; Member)
           Northern Colorado Wind Energy Center, LLC (100%; Sole
             Northern Colorado Interconnect, LLC (87.1%; Managing
             Member)
           Wilmot Energy Center, LLC (100%; Sole Member)
        Pine Brooke Class A Holdings, LLC (40%; Class C Member)
          Pine Brooke, LLC (100%; Class A Member)
           Blue Summit III Wind, LLC (100%; Sole Member)
             Blue Summit Interconnection, LLC (25%; Member)
           Harmony Florida Solar, LLC (100%; Sole Member)
           Ponderosa Wind, LLC (100%; Sole Member)
            Saint Solar, LLC (100%; Sole Member)
            Sanford Airport Solar, LLC (100%; Sole Member)
            Soldier Creek Wind, LLC (100%; Sole Member)
           Taylor Creek Solar, LLC (100%; Sole Member)
Mountain Prairie Wind Holdings, LLC (100%; Sole Member)
 Mountain Prairie Wind, LLC (100%; Sole Member)
   Northern Colorado Wind Energy, LLC (100%; Sole Member)
NextEra Energy Partners Acquisitions, LLC (100%; Sole Member)
 Baldwin Wind Holdings, LLC (100%; Sole Member)
   Baldwin Wind, LLC (100%; Sole Member)
 Bayhawk Wind Portfolio, LLC (100%; Sole Member)
   Bayhawk Wind Holdings, LLC (100%; Sole Member)
     Bayhawk Wind, LLC (100%; Class A Member)
      Cedar Bluff Wind, LLC (100%; Sole Member)
      Golden Hills Wind, LLC (100%; Sole Member)
        Golden Hills Interconnection, LLC (67.6%; Managing
        Member)
 Golden Plains Funding, LLC (100%; Sole Member)
 Golden West Wind Holdings, LLC (100%; Sole Member)
   Golden West Power Partners, LLC (100%; Class A Member)
 Javelina Wind Funding, LLC (100%; Sole Member)
   Javelina Wind Energy Holdings, LLC (100%; Class A
```

Pine Brooke, LLC (100%; Class A Member)

```
Member)
   Javelina Wind Energy, LLC (100%; Sole Member)
     Javelina Interconnection, LLC (55%; Managing Member)
Mammoth Plains Wind Project Holdings, LLC (100%; Sole Member)
 Mammoth Plains Wind Project, LLC (100%; Class A Member)
Meadowlark Wind Holdings, LLC (100%; Sole Member)
 Meadowlark Wind, LLC (100%; Sole Member)
   FPL Energy Stateline Holdings, L.L.C. (100%; Sole Member)
NEP Renewables Holdings II, LLC (100%; Sole Member)
 NEP Renewables II, LLC (100% Class A; Managing Member)
   Ashtabula Wind II, LLC (100%; Sole Member)
   Ashtabula Wind III, LLC (100%; Sole Member)
   FPL Energy Vansycle L.L.C. (100%; Sole Member)
   Garden Wind, LLC (100%; Sole Member)
   Perrin Ranch Wind, LLC (100%; Sole Member)
   Rosmar Portfolio, LLC (100%; Sole Member)
     Rosmar Holdings, LLC (100% Class C; Member)
      Marshall Solar, LLC (100%; Sole Member)
      Roswell Solar, LLC (100%; Sole Member)
        Roswell Solar Holdings, LLC (100%; Sole Member)
   SSSS Holdings, LLC (100%; Sole Member)
     Silver State South Solar, LLC (49.99%; Managing Member)
      Silver State Solar Power South, LLC (100%; Sole Member)
   Tuscola Bay Wind, LLC (100%; Sole Member)
   White Oak Energy Holdings, LLC (100%; Sole Member)
     White Oak Energy LLC (100%; Sole Member)
NEP Renewables Holdings, LLC (100%; Sole Member)
 NEP Renewables, LLC (100% Class A; Managing Member)
   Breckinridge Wind Class A Holdings, LLC (100%; Sole Member)
     Breckinridge Wind Project, LLC (100%; Class A Member)
   Carousel Wind Holdings, LLC (100%; Sole Member)
     Carousel Wind Farm, LLC (100%; Class A Member)
   Monarch Wind Holdings, LLC (100%; Sole Member)
    Monarch Wind, LLC (100%; Class A Member)
      Javelina Wind Holdings II, LLC (100%; Sole Member)
        Javelina Wind Energy II, LLC (100%; Sole Member)
          Javelina Interconnection, LLC (45%; Member)
      Rush Springs Wind Energy, LLC (100%; Sole Member)
   Mountain View Solar Holdings, LLC (100%; Sole Member)
     Mountain View Solar, LLC (100%; Sole Member)
   Pacific Plains Wind Class A Holdings, LLC (100%; Sole
     Pacific Plains Wind, LLC (100%; Class A Member)
      Cottonwood Wind Project Holdings, LLC (100%; Sole Member)
        Cottonwood Wind Project, LLC (100%; Sole Member)
      Golden Hills North Wind, LLC (100%; Sole Member)
        Golden Hills Interconnection, LLC (32.4%; Member)
      NextEra Energy Bluff Point, LLC (100%; Sole Member)
   Palomino Wind Holdings, LLC (100%; Sole Member)
     Palomino Wind, LLC (100%; Class A Member)
      Kingman Wind Energy I, LLC (100%; Sole Member)
      Kingman Wind Energy II, LLC (100%; Sole Member)
```

```
Prairie View Wind Holdings, LLC (100%; Sole Member)
          Ninnescah Wind Energy LLC (100%; Sole Member)
 NextEra Desert Sunlight Holdings, LLC (99.8%; Member)
   Desert Sunlight Investment Holdings, LLC (50%; Managing
   Member)
     Desert Sunlight Holdings, LLC (100%; Sole Member)
      Desert Sunlight 250, LLC (100%; Sole Member)
      Desert Sunlight 300, LLC (100%; Sole Member)
 Nokota Wind Holdings, LLC (100%; Sole Member)
   Nokota Wind, LLC (100%; Class A Member)
     Brady Wind II, LLC (100%; Sole Member)
      Brady Interconnection, LLC (50%; Member)
     Brady Wind, LLC (100%; Sole Member)
      Brady Interconnection, LLC (50%; Managing Member)
 Seiling Wind Investments, LLC (100%; Sole Member)
   Seiling Wind Holdings, LLC (100%; Sole Member)
     Seiling Wind Portfolio, LLC (100%; Class A Member)
      Seiling Wind II, LLC (100%; Sole Member)
        Seiling Wind Interconnection Services, LLC (33%; Member)
      Seiling Wind, LLC (100%; Sole Member)
        Seiling Wind Interconnection Services, LLC (67%; Managing
        Member)
NextEra Energy Partners Constructors, LLC (100%; Sole Member)
NextEra Energy Partners Solar Acquisitions, LLC (100%; Sole
 Adelanto CA II, LLC (100%; Sole Member)
   Adelanto Solar Funding, LLC (50.01%; Member)
     Adelanto Solar Holdings, LLC (100%; Sole Member)
      Adelanto Solar II, LLC (100%; Sole Member)
      Adelanto Solar, LLC (100%; Sole Member)
 McCoy CA II, LLC (100%; Sole Member)
   McCoy Solar Holdings, LLC (50.01%; Member)
     McCoy Solar Funding, LLC (100%; Sole Member)
      McCoy Solar, LLC (100%; Sole Member)
        NextEra Desert Center Blythe, LLC (50%; Member)
NextEra Energy Partners Ventures, LLC (100%; Sole Member)
 NEP DC Holdings, LLC (100%; Sole Member)
   Dos Caminos, LLC (50%; Member)
 NET Holdings Management, LLC (100%; Sole Member)
 NextEra Energy Partners Pipelines Holdings, LLC (100%; Sole
   NextEra Energy Partners Pipelines, LLC (100% Class A; Managing
     Meade Pipeline Investment Holdings, LLC (100%; Sole Member)
      Meade Pipeline Investment, LLC (100%; Sole Member)
        Meade Pipeline Co LLC (75%; Managing Member)
        Redwood Meade Pipeline, LLC (100%; Sole Member)
          Redwood Midstream, LLC (90%; Managing Member)
           Redwood Meade Midstream MPC, LLC (100%; Sole Member)
             Meade Pipeline Co LLC (15%; Member)
           River Road Interests LLC (100%; Sole Member)
             Meade Pipeline Co LLC (10%; Member)
        Redwood Midstream, LLC (10%; Member)
          Redwood Meade Midstream MPC, LLC (100%; Sole Member)
```

```
Meade Pipeline Co LLC (15%; Member)
             River Road Interests LLC (100%; Sole Member)
               Meade Pipeline Co LLC (10%; Member)
     South Texas Midstream Holdings, LLC (100%; Sole Member)
      South Texas Midstream, LLC (100% Class A; Managing Member)
        NET Midstream, LLC (100%; Sole Member)
          NET General Partners, LLC (100%; Sole Member)
            Eagle Ford Midstream, LP (0.1%; General Partner)
            LaSalle Pipeline, LP (0.1%; General Partner)
           Mission Natural Gas Company, LP (0.1%; General Partner)
           Mission Valley Pipeline Company, LP (0.1%; General
           Monument Pipeline, LP (0.1%; General Partner)
           NET Mexico Pipeline, LP (0.1%; General Partner)
             NET Mexico Pipeline Partners, LLC (90%; Member)
            Red Gate Pipeline, LP (0.1%; General Partner)
            South Shore Pipeline L.P. (0.1%; General Partner)
          NET Pipeline Holdings LLC (100%; Sole Member)
            Eagle Ford Midstream, LP (99.9%; Limited Partner)
            LaSalle Pipeline, LP (99.9%; Limited Partner)
           Mission Natural Gas Company, LP (99.9%; Limited Partner)
           Mission Valley Pipeline Company, LP (99.9%; Limited
            Partner)
           Monument Pipeline, LP (99.9%; Limited Partner)
           NET Mexico Pipeline, LP (99.9%; Limited Partner)
             NET Mexico Pipeline Partners, LLC (90%; Member)
           Red Gate Pipeline, LP (99.9%; Limited Partner)
            South Shore Pipeline L.P. (99.9%; Limited Partner)
   Palo Duro Wind Portfolio, LLC (100%; Sole Member)
     Palo Duro Wind Project Holdings, LLC (100%; Sole Member)
      Palo Duro Wind Energy, LLC (100%; Class A Member)
        Palo Duro Wind Interconnection Services, LLC (88%; Managing
   Shafter Solar Portfolio, LLC (100%; Sole Member)
     Shafter Solar Holdings, LLC (100%; Sole Member)
      Shafter Solar, LLC (100%; Sole Member)
NextEra Energy Partners, LP (59.09933442%; Limited Partner)
 NextEra Energy Operating Partners GP, LLC (100%; Sole Member)
   NextEra Energy Operating Partners, LP (100%; General Partner)
     NextEra Energy US Partners Holdings, LLC (100%; Sole Member)
      Elk City Wind Holdings, LLC (100%; Sole Member)
      Genesis Purchaser Holdings, LLC (100%; Sole Member)
        Genesis Purchaser, LLC (100%; Sole Member)
          Genesis Solar Funding Holdings, LLC (100%; Sole Member)
            Genesis Solar Funding, LLC (100%; Sole Member)
             Genesis Solar Holdings, LLC (31.5131%; Class B Member)
               Elk City Wind, LLC (100%; Sole Member)
               Genesis Solar, LLC (100%; Sole Member)
                NextEra Desert Center Blythe, LLC (50%; Member)
               Golden Plains Class A Holdings, LLC (100%; Sole
               Member)
                 Golden Plains, LLC (100%; Class A Member)
                  Baldwin Wind Energy, LLC (100%; Sole Member)
```

```
(100%; Sole Member)
             Northern Colorado Interconnect, LLC (12.9%;
           Northern Colorado Wind Energy Center, LLC (100%;
           Sole Member)
             Northern Colorado Interconnect, LLC (87.1%;
             Managing Member)
           Wilmot Energy Center, LLC (100%; Sole Member)
        Pine Brooke Class A Holdings, LLC (40%; Class C
        Member)
          Pine Brooke, LLC (100%; Class A Member)
           Blue Summit III Wind, LLC (100%; Sole Member)
             Blue Summit Interconnection, LLC (25%; Member)
           Harmony Florida Solar, LLC (100%; Sole Member)
           Ponderosa Wind, LLC (100%; Sole Member)
            Saint Solar, LLC (100%; Sole Member)
            Sanford Airport Solar, LLC (100%; Sole Member)
           Soldier Creek Wind, LLC (100%; Sole Member)
           Taylor Creek Solar, LLC (100%; Sole Member)
      Genesis Solar Holdings, LLC (100%; Class A Member)
        Elk City Wind, LLC (100%; Sole Member)
        Genesis Solar, LLC (100%; Sole Member)
          NextEra Desert Center Blythe, LLC (50%; Member)
        Golden Plains Class A Holdings, LLC (100%; Sole
          Golden Plains, LLC (100%; Class A Member)
           Baldwin Wind Energy, LLC (100%; Sole Member)
           Northern Colorado Wind Energy Center II, LLC
            (100%; Sole Member)
             Northern Colorado Interconnect, LLC (12.9%;
             Member)
           Northern Colorado Wind Energy Center, LLC (100%;
           Sole Member)
             Northern Colorado Interconnect, LLC (87.1%;
             Managing Member)
           Wilmot Energy Center, LLC (100%; Sole Member)
        Pine Brooke Class A Holdings, LLC (40%; Class C
          Pine Brooke, LLC (100%; Class A Member)
           Blue Summit III Wind, LLC (100%; Sole Member)
             Blue Summit Interconnection, LLC (25%; Member)
           Harmony Florida Solar, LLC (100%; Sole Member)
           Ponderosa Wind, LLC (100%; Sole Member)
           Saint Solar, LLC (100%; Sole Member)
           Sanford Airport Solar, LLC (100%; Sole Member)
           Soldier Creek Wind, LLC (100%; Sole Member)
           Taylor Creek Solar, LLC (100%; Sole Member)
Mountain Prairie Wind Holdings, LLC (100%; Sole Member)
 Mountain Prairie Wind, LLC (100%; Sole Member)
   Northern Colorado Wind Energy, LLC (100%; Sole Member)
NextEra Energy Partners Acquisitions, LLC (100%; Sole Member)
 Baldwin Wind Holdings, LLC (100%; Sole Member)
   Baldwin Wind, LLC (100%; Sole Member)
 Bayhawk Wind Portfolio, LLC (100%; Sole Member)
```

Northern Colorado Wind Energy Center II, LLC

```
Bayhawk Wind Holdings, LLC (100%; Sole Member)
   Bayhawk Wind, LLC (100%; Class A Member)
     Cedar Bluff Wind, LLC (100%; Sole Member)
     Golden Hills Wind, LLC (100%; Sole Member)
      Golden Hills Interconnection, LLC (67.6%; Managing
      Member)
Golden Plains Funding, LLC (100%; Sole Member)
Golden West Wind Holdings, LLC (100%; Sole Member)
 Golden West Power Partners, LLC (100%; Class A Member)
Javelina Wind Funding, LLC (100%; Sole Member)
 Javelina Wind Energy Holdings, LLC (100%; Class A Member)
   Javelina Wind Energy, LLC (100%; Sole Member)
     Javelina Interconnection, LLC (55%; Managing Member)
Mammoth Plains Wind Project Holdings, LLC (100%; Sole
Member)
 Mammoth Plains Wind Project, LLC (100%; Class A Member)
Meadowlark Wind Holdings, LLC (100%; Sole Member)
 Meadowlark Wind, LLC (100%; Sole Member)
   FPL Energy Stateline Holdings, L.L.C. (100%; Sole Member)
NEP Renewables Holdings II, LLC (100%; Sole Member)
 NEP Renewables II, LLC (100% Class A; Managing Member)
   Ashtabula Wind II, LLC (100%; Sole Member)
   Ashtabula Wind III, LLC (100%; Sole Member)
   FPL Energy Vansycle L.L.C. (100%; Sole Member)
   Garden Wind, LLC (100%; Sole Member)
   Perrin Ranch Wind, LLC (100%; Sole Member)
   Rosmar Portfolio, LLC (100%; Sole Member)
     Rosmar Holdings, LLC (100% Class C; Member)
      Marshall Solar, LLC (100%; Sole Member)
      Roswell Solar, LLC (100%; Sole Member)
        Roswell Solar Holdings, LLC (100%; Sole Member)
   SSSS Holdings, LLC (100%; Sole Member)
     Silver State South Solar, LLC (49.99%; Managing Member)
      Silver State Solar Power South, LLC (100%; Sole
      Member)
   Tuscola Bay Wind, LLC (100%; Sole Member)
   White Oak Energy Holdings, LLC (100%; Sole Member)
     White Oak Energy LLC (100%; Sole Member)
NEP Renewables Holdings, LLC (100%; Sole Member)
 NEP Renewables, LLC (100% Class A; Managing Member)
   Breckinridge Wind Class A Holdings, LLC (100%; Sole
   Member)
     Breckinridge Wind Project, LLC (100%; Class A Member)
   Carousel Wind Holdings, LLC (100%; Sole Member)
     Carousel Wind Farm, LLC (100%; Class A Member)
   Monarch Wind Holdings, LLC (100%; Sole Member)
     Monarch Wind, LLC (100%; Class A Member)
      Javelina Wind Holdings II, LLC (100%; Sole Member)
        Javelina Wind Energy II, LLC (100%; Sole Member)
          Javelina Interconnection, LLC (45%; Member)
```

```
Rush Springs Wind Energy, LLC (100%; Sole Member)
     Mountain View Solar Holdings, LLC (100%; Sole Member)
      Mountain View Solar, LLC (100%; Sole Member)
     Pacific Plains Wind Class A Holdings, LLC (100%; Sole
      Pacific Plains Wind, LLC (100%; Class A Member)
        Cottonwood Wind Project Holdings, LLC (100%; Sole
          Cottonwood Wind Project, LLC (100%; Sole Member)
        Golden Hills North Wind, LLC (100%; Sole Member)
          Golden Hills Interconnection, LLC (32.4%; Member)
        NextEra Energy Bluff Point, LLC (100%; Sole Member)
     Palomino Wind Holdings, LLC (100%; Sole Member)
      Palomino Wind, LLC (100%; Class A Member)
        Kingman Wind Energy I, LLC (100%; Sole Member)
        Kingman Wind Energy II, LLC (100%; Sole Member)
        Prairie View Wind Holdings, LLC (100%; Sole Member)
          Ninnescah Wind Energy LLC (100%; Sole Member)
 NextEra Desert Sunlight Holdings, LLC (99.8%; Member)
   Desert Sunlight Investment Holdings, LLC (50%; Managing
   Member)
     Desert Sunlight Holdings, LLC (100%; Sole Member)
      Desert Sunlight 250, LLC (100%; Sole Member)
      Desert Sunlight 300, LLC (100%; Sole Member)
 Nokota Wind Holdings, LLC (100%; Sole Member)
   Nokota Wind, LLC (100%; Class A Member)
     Brady Wind II, LLC (100%; Sole Member)
      Brady Interconnection, LLC (50%; Member)
     Brady Wind, LLC (100%; Sole Member)
      Brady Interconnection, LLC (50%; Managing Member)
 Seiling Wind Investments, LLC (100%; Sole Member)
   Seiling Wind Holdings, LLC (100%; Sole Member)
     Seiling Wind Portfolio, LLC (100%; Class A Member)
      Seiling Wind II, LLC (100%; Sole Member)
        Seiling Wind Interconnection Services, LLC (33%;
        Member)
      Seiling Wind, LLC (100%; Sole Member)
        Seiling Wind Interconnection Services, LLC (67%;
        Managing Member)
NextEra Energy Partners Constructors, LLC (100%; Sole Member)
NextEra Energy Partners Solar Acquisitions, LLC (100%; Sole
Member)
 Adelanto CA II, LLC (100%; Sole Member)
   Adelanto Solar Funding, LLC (50.01%; Member)
     Adelanto Solar Holdings, LLC (100%; Sole Member)
      Adelanto Solar II, LLC (100%; Sole Member)
      Adelanto Solar, LLC (100%; Sole Member)
 McCoy CA II, LLC (100%; Sole Member)
   McCoy Solar Holdings, LLC (50.01%; Member)
     McCoy Solar Funding, LLC (100%; Sole Member)
      McCoy Solar, LLC (100%; Sole Member)
        NextEra Desert Center Blythe, LLC (50%; Member)
NextEra Energy Partners Ventures, LLC (100%; Sole Member)
```

```
NEP DC Holdings, LLC (100%; Sole Member)
   Dos Caminos, LLC (50%; Member)
 NET Holdings Management, LLC (100%; Sole Member)
 NextEra Energy Partners Pipelines Holdings, LLC (100%; Sole
   NextEra Energy Partners Pipelines, LLC (100% Class A;
   Managing Member)
    Meade Pipeline Investment Holdings, LLC (100%; Sole
      Meade Pipeline Investment, LLC (100%; Sole Member)
        Meade Pipeline Co LLC (75%; Managing Member)
        Redwood Meade Pipeline, LLC (100%; Sole Member)
          Redwood Midstream, LLC (90%; Managing Member)
           Redwood Meade Midstream MPC, LLC (100%; Sole
           Member)
             Meade Pipeline Co LLC (15%; Member)
           River Road Interests LLC (100%; Sole Member)
             Meade Pipeline Co LLC (10%; Member)
        Redwood Midstream, LLC (10%; Member)
          Redwood Meade Midstream MPC, LLC (100%; Sole Member)
           Meade Pipeline Co LLC (15%; Member)
          River Road Interests LLC (100%; Sole Member)
           Meade Pipeline Co LLC (10%; Member)
 South Texas Midstream Holdings, LLC (100%; Sole Member)
   South Texas Midstream, LLC (100% Class A; Managing Member)
    NET Midstream, LLC (100%; Sole Member)
      NET General Partners, LLC (100%; Sole Member)
        Eagle Ford Midstream, LP (0.1%; General Partner)
        LaSalle Pipeline, LP (0.1%; General Partner)
        Mission Natural Gas Company, LP (0.1%; General
        Partner)
        Mission Valley Pipeline Company, LP (0.1%; General
        Partner)
        Monument Pipeline, LP (0.1%; General Partner)
        NET Mexico Pipeline, LP (0.1%; General Partner)
         NET Mexico Pipeline Partners, LLC (90%; Member)
        Red Gate Pipeline, LP (0.1%; General Partner)
        South Shore Pipeline L.P. (0.1%; General Partner)
      NET Pipeline Holdings LLC (100%; Sole Member)
        Eagle Ford Midstream, LP (99.9%; Limited Partner)
        LaSalle Pipeline, LP (99.9%; Limited Partner)
        Mission Natural Gas Company, LP (99.9%; Limited
        Partner)
        Mission Valley Pipeline Company, LP (99.9%; Limited
        Partner)
        Monument Pipeline, LP (99.9%; Limited Partner)
        NET Mexico Pipeline, LP (99.9%; Limited Partner)
         NET Mexico Pipeline Partners, LLC (90%; Member)
        Red Gate Pipeline, LP (99.9%; Limited Partner)
        South Shore Pipeline L.P. (99.9%; Limited Partner)
Palo Duro Wind Portfolio, LLC (100%; Sole Member)
 Palo Duro Wind Project Holdings, LLC (100%; Sole Member)
   Palo Duro Wind Energy, LLC (100%; Class A Member)
```

```
Palo Duro Wind Interconnection Services, LLC (88%;
          Managing Member)
     Shafter Solar Portfolio, LLC (100%; Sole Member)
      Shafter Solar Holdings, LLC (100%; Sole Member)
        Shafter Solar, LLC (100%; Sole Member)
NextEra Energy Operating Partners, LP (Limited Partner)
 NextEra Energy US Partners Holdings, LLC (100%; Sole Member)
   Elk City Wind Holdings, LLC (100%; Sole Member)
   Genesis Purchaser Holdings, LLC (100%; Sole Member)
     Genesis Purchaser, LLC (100%; Sole Member)
      Genesis Solar Funding Holdings, LLC (100%; Sole Member)
        Genesis Solar Funding, LLC (100%; Sole Member)
          Genesis Solar Holdings, LLC (31.5131%; Class B Member)
           Elk City Wind, LLC (100%; Sole Member)
           Genesis Solar, LLC (100%; Sole Member)
             NextEra Desert Center Blythe, LLC (50%; Member)
           Golden Plains Class A Holdings, LLC (100%; Sole Member)
             Golden Plains, LLC (100%; Class A Member)
               Baldwin Wind Energy, LLC (100%; Sole Member)
               Northern Colorado Wind Energy Center II, LLC (100%;
               Sole Member)
                Northern Colorado Interconnect, LLC (12.9%;
                Member)
               Northern Colorado Wind Energy Center, LLC (100%;
               Sole Member)
                Northern Colorado Interconnect, LLC (87.1%;
                 Managing Member)
               Wilmot Energy Center, LLC (100%; Sole Member)
           Pine Brooke Class A Holdings, LLC (40%; Class C Member)
             Pine Brooke, LLC (100%; Class A Member)
               Blue Summit III Wind, LLC (100%; Sole Member)
                Blue Summit Interconnection, LLC (25%; Member)
               Harmony Florida Solar, LLC (100%; Sole Member)
               Ponderosa Wind, LLC (100%; Sole Member)
               Saint Solar, LLC (100%; Sole Member)
               Sanford Airport Solar, LLC (100%; Sole Member)
               Soldier Creek Wind, LLC (100%; Sole Member)
               Taylor Creek Solar, LLC (100%; Sole Member)
          Genesis Solar Holdings, LLC (100%; Class A Member)
           Elk City Wind, LLC (100%; Sole Member)
           Genesis Solar, LLC (100%; Sole Member)
             NextEra Desert Center Blythe, LLC (50%; Member)
           Golden Plains Class A Holdings, LLC (100%; Sole Member)
             Golden Plains, LLC (100%; Class A Member)
               Baldwin Wind Energy, LLC (100%; Sole Member)
               Northern Colorado Wind Energy Center II, LLC (100%;
               Sole Member)
                Northern Colorado Interconnect, LLC (12.9%;
               Northern Colorado Wind Energy Center, LLC (100%;
               Sole Member)
```

```
Northern Colorado Interconnect, LLC (87.1%;
             Managing Member)
           Wilmot Energy Center, LLC (100%; Sole Member)
        Pine Brooke Class A Holdings, LLC (40%; Class C Member)
          Pine Brooke, LLC (100%; Class A Member)
           Blue Summit III Wind, LLC (100%; Sole Member)
             Blue Summit Interconnection, LLC (25%; Member)
           Harmony Florida Solar, LLC (100%; Sole Member)
           Ponderosa Wind, LLC (100%; Sole Member)
           Saint Solar, LLC (100%; Sole Member)
           Sanford Airport Solar, LLC (100%; Sole Member)
           Soldier Creek Wind, LLC (100%; Sole Member)
           Taylor Creek Solar, LLC (100%; Sole Member)
Mountain Prairie Wind Holdings, LLC (100%; Sole Member)
 Mountain Prairie Wind, LLC (100%; Sole Member)
   Northern Colorado Wind Energy, LLC (100%; Sole Member)
NextEra Energy Partners Acquisitions, LLC (100%; Sole Member)
 Baldwin Wind Holdings, LLC (100%; Sole Member)
   Baldwin Wind, LLC (100%; Sole Member)
 Bayhawk Wind Portfolio, LLC (100%; Sole Member)
   Bayhawk Wind Holdings, LLC (100%; Sole Member)
     Bayhawk Wind, LLC (100%; Class A Member)
      Cedar Bluff Wind, LLC (100%; Sole Member)
      Golden Hills Wind, LLC (100%; Sole Member)
        Golden Hills Interconnection, LLC (67.6%; Managing
        Member)
 Golden Plains Funding, LLC (100%; Sole Member)
 Golden West Wind Holdings, LLC (100%; Sole Member)
   Golden West Power Partners, LLC (100%; Class A Member)
 Javelina Wind Funding, LLC (100%; Sole Member)
   Javelina Wind Energy Holdings, LLC (100%; Class A Member)
     Javelina Wind Energy, LLC (100%; Sole Member)
      Javelina Interconnection, LLC (55%; Managing Member)
 Mammoth Plains Wind Project Holdings, LLC (100%; Sole Member)
   Mammoth Plains Wind Project, LLC (100%; Class A Member)
 Meadowlark Wind Holdings, LLC (100%; Sole Member)
   Meadowlark Wind, LLC (100%; Sole Member)
    FPL Energy Stateline Holdings, L.L.C. (100%; Sole Member)
 NEP Renewables Holdings II, LLC (100%; Sole Member)
   NEP Renewables II, LLC (100% Class A; Managing Member)
     Ashtabula Wind II, LLC (100%; Sole Member)
     Ashtabula Wind III, LLC (100%; Sole Member)
     FPL Energy Vansycle L.L.C. (100%; Sole Member)
     Garden Wind, LLC (100%; Sole Member)
     Perrin Ranch Wind, LLC (100%; Sole Member)
     Rosmar Portfolio, LLC (100%; Sole Member)
      Rosmar Holdings, LLC (100% Class C; Member)
        Marshall Solar, LLC (100%; Sole Member)
        Roswell Solar, LLC (100%; Sole Member)
          Roswell Solar Holdings, LLC (100%; Sole Member)
     SSSS Holdings, LLC (100%; Sole Member)
```

```
Silver State South Solar, LLC (49.99%; Managing Member)
      Silver State Solar Power South, LLC (100%; Sole Member)
   Tuscola Bay Wind, LLC (100%; Sole Member)
   White Oak Energy Holdings, LLC (100%; Sole Member)
     White Oak Energy LLC (100%; Sole Member)
NEP Renewables Holdings, LLC (100%; Sole Member)
 NEP Renewables, LLC (100% Class A; Managing Member)
   Breckinridge Wind Class A Holdings, LLC (100%; Sole Member)
     Breckinridge Wind Project, LLC (100%; Class A Member)
   Carousel Wind Holdings, LLC (100%; Sole Member)
     Carousel Wind Farm, LLC (100%; Class A Member)
   Monarch Wind Holdings, LLC (100%; Sole Member)
     Monarch Wind, LLC (100%; Class A Member)
      Javelina Wind Holdings II, LLC (100%; Sole Member)
        Javelina Wind Energy II, LLC (100%; Sole Member)
          Javelina Interconnection, LLC (45%; Member)
      Rush Springs Wind Energy, LLC (100%; Sole Member)
   Mountain View Solar Holdings, LLC (100%; Sole Member)
     Mountain View Solar, LLC (100%; Sole Member)
   Pacific Plains Wind Class A Holdings, LLC (100%; Sole
   Member)
     Pacific Plains Wind, LLC (100%; Class A Member)
      Cottonwood Wind Project Holdings, LLC (100%; Sole
      Member)
        Cottonwood Wind Project, LLC (100%; Sole Member)
      Golden Hills North Wind, LLC (100%; Sole Member)
        Golden Hills Interconnection, LLC (32.4%; Member)
      NextEra Energy Bluff Point, LLC (100%; Sole Member)
   Palomino Wind Holdings, LLC (100%; Sole Member)
     Palomino Wind, LLC (100%; Class A Member)
      Kingman Wind Energy I, LLC (100%; Sole Member)
      Kingman Wind Energy II, LLC (100%; Sole Member)
      Prairie View Wind Holdings, LLC (100%; Sole Member)
        Ninnescah Wind Energy LLC (100%; Sole Member)
NextEra Desert Sunlight Holdings, LLC (99.8%; Member)
 Desert Sunlight Investment Holdings, LLC (50%; Managing
 Member)
   Desert Sunlight Holdings, LLC (100%; Sole Member)
     Desert Sunlight 250, LLC (100%; Sole Member)
     Desert Sunlight 300, LLC (100%; Sole Member)
Nokota Wind Holdings, LLC (100%; Sole Member)
 Nokota Wind, LLC (100%; Class A Member)
   Brady Wind II, LLC (100%; Sole Member)
     Brady Interconnection, LLC (50%; Member)
   Brady Wind, LLC (100%; Sole Member)
     Brady Interconnection, LLC (50%; Managing Member)
Seiling Wind Investments, LLC (100%; Sole Member)
 Seiling Wind Holdings, LLC (100%; Sole Member)
   Seiling Wind Portfolio, LLC (100%; Class A Member)
     Seiling Wind II, LLC (100%; Sole Member)
      Seiling Wind Interconnection Services, LLC (33%;
      Member)
```

```
Seiling Wind, LLC (100%; Sole Member)
        Seiling Wind Interconnection Services, LLC (67%;
        Managing Member)
NextEra Energy Partners Constructors, LLC (100%; Sole Member)
NextEra Energy Partners Solar Acquisitions, LLC (100%; Sole
Member)
 Adelanto CA II, LLC (100%; Sole Member)
   Adelanto Solar Funding, LLC (50.01%; Member)
     Adelanto Solar Holdings, LLC (100%; Sole Member)
      Adelanto Solar II, LLC (100%; Sole Member)
      Adelanto Solar, LLC (100%; Sole Member)
 McCoy CA II, LLC (100%; Sole Member)
   McCoy Solar Holdings, LLC (50.01%; Member)
     McCoy Solar Funding, LLC (100%; Sole Member)
      McCoy Solar, LLC (100%; Sole Member)
        NextEra Desert Center Blythe, LLC (50%; Member)
NextEra Energy Partners Ventures, LLC (100%; Sole Member)
 NEP DC Holdings, LLC (100%; Sole Member)
   Dos Caminos, LLC (50%; Member)
 NET Holdings Management, LLC (100%; Sole Member)
 NextEra Energy Partners Pipelines Holdings, LLC (100%; Sole
 Member)
   NextEra Energy Partners Pipelines, LLC (100% Class A;
   Managing Member)
     Meade Pipeline Investment Holdings, LLC (100%; Sole Member)
      Meade Pipeline Investment, LLC (100%; Sole Member)
        Meade Pipeline Co LLC (75%; Managing Member)
        Redwood Meade Pipeline, LLC (100%; Sole Member)
          Redwood Midstream, LLC (90%; Managing Member)
           Redwood Meade Midstream MPC, LLC (100%; Sole Member)
             Meade Pipeline Co LLC (15%; Member)
           River Road Interests LLC (100%; Sole Member)
             Meade Pipeline Co LLC (10%; Member)
        Redwood Midstream, LLC (10%; Member)
          Redwood Meade Midstream MPC, LLC (100%; Sole Member)
           Meade Pipeline Co LLC (15%; Member)
          River Road Interests LLC (100%; Sole Member)
           Meade Pipeline Co LLC (10%; Member)
 South Texas Midstream Holdings, LLC (100%; Sole Member)
   South Texas Midstream, LLC (100% Class A; Managing Member)
     NET Midstream, LLC (100%; Sole Member)
      NET General Partners, LLC (100%; Sole Member)
        Eagle Ford Midstream, LP (0.1%; General Partner)
        LaSalle Pipeline, LP (0.1%; General Partner)
        Mission Natural Gas Company, LP (0.1%; General Partner)
        Mission Valley Pipeline Company, LP (0.1%; General
        Partner)
        Monument Pipeline, LP (0.1%; General Partner)
        NET Mexico Pipeline, LP (0.1%; General Partner)
          NET Mexico Pipeline Partners, LLC (90%; Member)
        Red Gate Pipeline, LP (0.1%; General Partner)
        South Shore Pipeline L.P. (0.1%; General Partner)
      NET Pipeline Holdings LLC (100%; Sole Member)
        Eagle Ford Midstream, LP (99.9%; Limited Partner)
```

```
LaSalle Pipeline, LP (99.9%; Limited Partner)
           Mission Natural Gas Company, LP (99.9%; Limited
            Partner)
           Mission Valley Pipeline Company, LP (99.9%; Limited
           Partner)
           Monument Pipeline, LP (99.9%; Limited Partner)
           NET Mexico Pipeline, LP (99.9%; Limited Partner)
             NET Mexico Pipeline Partners, LLC (90%; Member)
           Red Gate Pipeline, LP (99.9%; Limited Partner)
           South Shore Pipeline L.P. (99.9%; Limited Partner)
   Palo Duro Wind Portfolio, LLC (100%; Sole Member)
     Palo Duro Wind Project Holdings, LLC (100%; Sole Member)
      Palo Duro Wind Energy, LLC (100%; Class A Member)
        Palo Duro Wind Interconnection Services, LLC (88%; Managing
        Member)
   Shafter Solar Portfolio, LLC (100%; Sole Member)
     Shafter Solar Holdings, LLC (100%; Sole Member)
      Shafter Solar, LLC (100%; Sole Member)
NextEra Energy Operating Partners, LP (Limited Partner)
 NextEra Energy US Partners Holdings, LLC (100%; Sole Member)
   Elk City Wind Holdings, LLC (100%; Sole Member)
   Genesis Purchaser Holdings, LLC (100%; Sole Member)
     Genesis Purchaser, LLC (100%; Sole Member)
      Genesis Solar Funding Holdings, LLC (100%; Sole Member)
        Genesis Solar Funding, LLC (100%; Sole Member)
          Genesis Solar Holdings, LLC (31.5131%; Class B Member)
           Elk City Wind, LLC (100%; Sole Member)
           Genesis Solar, LLC (100%; Sole Member)
             NextEra Desert Center Blythe, LLC (50%; Member)
           Golden Plains Class A Holdings, LLC (100%; Sole Member)
             Golden Plains, LLC (100%; Class A Member)
               Baldwin Wind Energy, LLC (100%; Sole Member)
               Northern Colorado Wind Energy Center II, LLC (100%;
               Sole Member)
                Northern Colorado Interconnect, LLC (12.9%;
               Northern Colorado Wind Energy Center, LLC (100%;
               Sole Member)
                Northern Colorado Interconnect, LLC (87.1%;
                 Managing Member)
               Wilmot Energy Center, LLC (100%; Sole Member)
           Pine Brooke Class A Holdings, LLC (40%; Class C Member)
             Pine Brooke, LLC (100%; Class A Member)
               Blue Summit III Wind, LLC (100%; Sole Member)
                Blue Summit Interconnection, LLC (25%; Member)
               Harmony Florida Solar, LLC (100%; Sole Member)
               Ponderosa Wind, LLC (100%; Sole Member)
               Saint Solar, LLC (100%; Sole Member)
               Sanford Airport Solar, LLC (100%; Sole Member)
               Soldier Creek Wind, LLC (100%; Sole Member)
               Taylor Creek Solar, LLC (100%; Sole Member)
          Genesis Solar Holdings, LLC (100%; Class A Member)
```

```
Elk City Wind, LLC (100%; Sole Member)
        Genesis Solar, LLC (100%; Sole Member)
          NextEra Desert Center Blythe, LLC (50%; Member)
        Golden Plains Class A Holdings, LLC (100%; Sole Member)
          Golden Plains, LLC (100%; Class A Member)
           Baldwin Wind Energy, LLC (100%; Sole Member)
           Northern Colorado Wind Energy Center II, LLC (100%;
           Sole Member)
             Northern Colorado Interconnect, LLC (12.9%;
             Member)
           Northern Colorado Wind Energy Center, LLC (100%;
           Sole Member)
             Northern Colorado Interconnect, LLC (87.1%;
             Managing Member)
           Wilmot Energy Center, LLC (100%; Sole Member)
        Pine Brooke Class A Holdings, LLC (40%; Class C Member)
          Pine Brooke, LLC (100%; Class A Member)
           Blue Summit III Wind, LLC (100%; Sole Member)
             Blue Summit Interconnection, LLC (25%; Member)
           Harmony Florida Solar, LLC (100%; Sole Member)
           Ponderosa Wind, LLC (100%; Sole Member)
           Saint Solar, LLC (100%; Sole Member)
           Sanford Airport Solar, LLC (100%; Sole Member)
           Soldier Creek Wind, LLC (100%; Sole Member)
           Taylor Creek Solar, LLC (100%; Sole Member)
Mountain Prairie Wind Holdings, LLC (100%; Sole Member)
 Mountain Prairie Wind, LLC (100%; Sole Member)
   Northern Colorado Wind Energy, LLC (100%; Sole Member)
NextEra Energy Partners Acquisitions, LLC (100%; Sole Member)
 Baldwin Wind Holdings, LLC (100%; Sole Member)
   Baldwin Wind, LLC (100%; Sole Member)
 Bayhawk Wind Portfolio, LLC (100%; Sole Member)
   Bayhawk Wind Holdings, LLC (100%; Sole Member)
     Bayhawk Wind, LLC (100%; Class A Member)
      Cedar Bluff Wind, LLC (100%; Sole Member)
      Golden Hills Wind, LLC (100%; Sole Member)
        Golden Hills Interconnection, LLC (67.6%; Managing
 Golden Plains Funding, LLC (100%; Sole Member)
 Golden West Wind Holdings, LLC (100%; Sole Member)
   Golden West Power Partners, LLC (100%; Class A Member)
 Javelina Wind Funding, LLC (100%; Sole Member)
   Javelina Wind Energy Holdings, LLC (100%; Class A Member)
     Javelina Wind Energy, LLC (100%; Sole Member)
      Javelina Interconnection, LLC (55%; Managing Member)
 Mammoth Plains Wind Project Holdings, LLC (100%; Sole Member)
   Mammoth Plains Wind Project, LLC (100%; Class A Member)
 Meadowlark Wind Holdings, LLC (100%; Sole Member)
   Meadowlark Wind, LLC (100%; Sole Member)
     FPL Energy Stateline Holdings, L.L.C. (100%; Sole Member)
 NEP Renewables Holdings II, LLC (100%; Sole Member)
```

```
NEP Renewables II, LLC (100% Class A; Managing Member)
   Ashtabula Wind II, LLC (100%; Sole Member)
   Ashtabula Wind III, LLC (100%; Sole Member)
   FPL Energy Vansycle L.L.C. (100%; Sole Member)
   Garden Wind, LLC (100%; Sole Member)
   Perrin Ranch Wind, LLC (100%; Sole Member)
   Rosmar Portfolio, LLC (100%; Sole Member)
     Rosmar Holdings, LLC (100% Class C; Member)
      Marshall Solar, LLC (100%; Sole Member)
      Roswell Solar, LLC (100%; Sole Member)
        Roswell Solar Holdings, LLC (100%; Sole Member)
   SSSS Holdings, LLC (100%; Sole Member)
     Silver State South Solar, LLC (49.99%; Managing Member)
      Silver State Solar Power South, LLC (100%; Sole Member)
   Tuscola Bay Wind, LLC (100%; Sole Member)
   White Oak Energy Holdings, LLC (100%; Sole Member)
     White Oak Energy LLC (100%; Sole Member)
NEP Renewables Holdings, LLC (100%; Sole Member)
 NEP Renewables, LLC (100% Class A; Managing Member)
   Breckinridge Wind Class A Holdings, LLC (100%; Sole Member)
     Breckinridge Wind Project, LLC (100%; Class A Member)
   Carousel Wind Holdings, LLC (100%; Sole Member)
     Carousel Wind Farm, LLC (100%; Class A Member)
   Monarch Wind Holdings, LLC (100%; Sole Member)
    Monarch Wind, LLC (100%; Class A Member)
      Javelina Wind Holdings II, LLC (100%; Sole Member)
        Javelina Wind Energy II, LLC (100%; Sole Member)
          Javelina Interconnection, LLC (45%; Member)
      Rush Springs Wind Energy, LLC (100%; Sole Member)
   Mountain View Solar Holdings, LLC (100%; Sole Member)
     Mountain View Solar, LLC (100%; Sole Member)
   Pacific Plains Wind Class A Holdings, LLC (100%; Sole
   Member)
     Pacific Plains Wind, LLC (100%; Class A Member)
      Cottonwood Wind Project Holdings, LLC (100%; Sole
        Cottonwood Wind Project, LLC (100%; Sole Member)
      Golden Hills North Wind, LLC (100%; Sole Member)
        Golden Hills Interconnection, LLC (32.4%; Member)
      NextEra Energy Bluff Point, LLC (100%; Sole Member)
   Palomino Wind Holdings, LLC (100%; Sole Member)
     Palomino Wind, LLC (100%; Class A Member)
      Kingman Wind Energy I, LLC (100%; Sole Member)
      Kingman Wind Energy II, LLC (100%; Sole Member)
      Prairie View Wind Holdings, LLC (100%; Sole Member)
        Ninnescah Wind Energy LLC (100%; Sole Member)
NextEra Desert Sunlight Holdings, LLC (99.8%; Member)
 Desert Sunlight Investment Holdings, LLC (50%; Managing
   Desert Sunlight Holdings, LLC (100%; Sole Member)
     Desert Sunlight 250, LLC (100%; Sole Member)
     Desert Sunlight 300, LLC (100%; Sole Member)
```

```
Nokota Wind Holdings, LLC (100%; Sole Member)
   Nokota Wind, LLC (100%; Class A Member)
     Brady Wind II, LLC (100%; Sole Member)
      Brady Interconnection, LLC (50%; Member)
     Brady Wind, LLC (100%; Sole Member)
      Brady Interconnection, LLC (50%; Managing Member)
 Seiling Wind Investments, LLC (100%; Sole Member)
   Seiling Wind Holdings, LLC (100%; Sole Member)
     Seiling Wind Portfolio, LLC (100%; Class A Member)
      Seiling Wind II, LLC (100%; Sole Member)
        Seiling Wind Interconnection Services, LLC (33%;
        Member)
      Seiling Wind, LLC (100%; Sole Member)
        Seiling Wind Interconnection Services, LLC (67%;
        Managing Member)
NextEra Energy Partners Constructors, LLC (100%; Sole Member)
NextEra Energy Partners Solar Acquisitions, LLC (100%; Sole
Member)
 Adelanto CA II, LLC (100%; Sole Member)
   Adelanto Solar Funding, LLC (50.01%; Member)
     Adelanto Solar Holdings, LLC (100%; Sole Member)
      Adelanto Solar II, LLC (100%; Sole Member)
      Adelanto Solar, LLC (100%; Sole Member)
 McCoy CA II, LLC (100%; Sole Member)
   McCoy Solar Holdings, LLC (50.01%; Member)
    McCoy Solar Funding, LLC (100%; Sole Member)
      McCoy Solar, LLC (100%; Sole Member)
        NextEra Desert Center Blythe, LLC (50%; Member)
NextEra Energy Partners Ventures, LLC (100%; Sole Member)
 NEP DC Holdings, LLC (100%; Sole Member)
   Dos Caminos, LLC (50%; Member)
 NET Holdings Management, LLC (100%; Sole Member)
 NextEra Energy Partners Pipelines Holdings, LLC (100%; Sole
 Member)
   NextEra Energy Partners Pipelines, LLC (100% Class A;
   Managing Member)
     Meade Pipeline Investment Holdings, LLC (100%; Sole Member)
      Meade Pipeline Investment, LLC (100%; Sole Member)
        Meade Pipeline Co LLC (75%; Managing Member)
        Redwood Meade Pipeline, LLC (100%; Sole Member)
          Redwood Midstream, LLC (90%; Managing Member)
           Redwood Meade Midstream MPC, LLC (100%; Sole Member)
             Meade Pipeline Co LLC (15%; Member)
           River Road Interests LLC (100%; Sole Member)
             Meade Pipeline Co LLC (10%; Member)
        Redwood Midstream, LLC (10%; Member)
          Redwood Meade Midstream MPC, LLC (100%; Sole Member)
           Meade Pipeline Co LLC (15%; Member)
          River Road Interests LLC (100%; Sole Member)
           Meade Pipeline Co LLC (10%; Member)
 South Texas Midstream Holdings, LLC (100%; Sole Member)
   South Texas Midstream, LLC (100% Class A; Managing Member)
     NET Midstream, LLC (100%; Sole Member)
      NET General Partners, LLC (100%; Sole Member)
```

```
Eagle Ford Midstream, LP (0.1%; General Partner)
                 LaSalle Pipeline, LP (0.1%; General Partner)
                Mission Natural Gas Company, LP (0.1%; General Partner)
                Mission Valley Pipeline Company, LP (0.1%; General
                 Partner)
                Monument Pipeline, LP (0.1%; General Partner)
                NET Mexico Pipeline, LP (0.1%; General Partner)
                  NET Mexico Pipeline Partners, LLC (90%; Member)
                Red Gate Pipeline, LP (0.1%; General Partner)
                 South Shore Pipeline L.P. (0.1%; General Partner)
               NET Pipeline Holdings LLC (100%; Sole Member)
                 Eagle Ford Midstream, LP (99.9%; Limited Partner)
                 LaSalle Pipeline, LP (99.9%; Limited Partner)
                Mission Natural Gas Company, LP (99.9%; Limited
                 Partner)
                Mission Valley Pipeline Company, LP (99.9%; Limited
                 Partner)
                Monument Pipeline, LP (99.9%; Limited Partner)
                NET Mexico Pipeline, LP (99.9%; Limited Partner)
                  NET Mexico Pipeline Partners, LLC (90%; Member)
                Red Gate Pipeline, LP (99.9%; Limited Partner)
                 South Shore Pipeline L.P. (99.9%; Limited Partner)
        Palo Duro Wind Portfolio, LLC (100%; Sole Member)
          Palo Duro Wind Project Holdings, LLC (100%; Sole Member)
           Palo Duro Wind Energy, LLC (100%; Class A Member)
             Palo Duro Wind Interconnection Services, LLC (88%; Managing
             Member)
        Shafter Solar Portfolio, LLC (100%; Sole Member)
          Shafter Solar Holdings, LLC (100%; Sole Member)
           Shafter Solar, LLC (100%; Sole Member)
NextEra Energy Equity Partners, LP (100%; Limited Partner)
 NextEra Energy Operating Partners, LP (0.582603849%; Limited Partner)
   NextEra Energy US Partners Holdings, LLC (100%; Sole Member)
     Elk City Wind Holdings, LLC (100%; Sole Member)
     Genesis Purchaser Holdings, LLC (100%; Sole Member)
      Genesis Purchaser, LLC (100%; Sole Member)
        Genesis Solar Funding Holdings, LLC (100%; Sole Member)
          Genesis Solar Funding, LLC (100%; Sole Member)
           Genesis Solar Holdings, LLC (31.5131%; Class B Member)
             Elk City Wind, LLC (100%; Sole Member)
             Genesis Solar, LLC (100%; Sole Member)
               NextEra Desert Center Blythe, LLC (50%; Member)
             Golden Plains Class A Holdings, LLC (100%; Sole Member)
               Golden Plains, LLC (100%; Class A Member)
                 Baldwin Wind Energy, LLC (100%; Sole Member)
                Northern Colorado Wind Energy Center II, LLC (100%;
                  Northern Colorado Interconnect, LLC (12.9%; Member)
                Northern Colorado Wind Energy Center, LLC (100%; Sole
                  Northern Colorado Interconnect, LLC (87.1%; Managing
                  Member)
                 Wilmot Energy Center, LLC (100%; Sole Member)
```

```
Pine Brooke Class A Holdings, LLC (40%; Class C Member)
          Pine Brooke, LLC (100%; Class A Member)
           Blue Summit III Wind, LLC (100%; Sole Member)
             Blue Summit Interconnection, LLC (25%; Member)
           Harmony Florida Solar, LLC (100%; Sole Member)
           Ponderosa Wind, LLC (100%; Sole Member)
           Saint Solar, LLC (100%; Sole Member)
            Sanford Airport Solar, LLC (100%; Sole Member)
           Soldier Creek Wind, LLC (100%; Sole Member)
            Taylor Creek Solar, LLC (100%; Sole Member)
      Genesis Solar Holdings, LLC (100%; Class A Member)
        Elk City Wind, LLC (100%; Sole Member)
        Genesis Solar, LLC (100%; Sole Member)
          NextEra Desert Center Blythe, LLC (50%; Member)
        Golden Plains Class A Holdings, LLC (100%; Sole Member)
          Golden Plains, LLC (100%; Class A Member)
           Baldwin Wind Energy, LLC (100%; Sole Member)
           Northern Colorado Wind Energy Center II, LLC (100%;
           Sole Member)
             Northern Colorado Interconnect, LLC (12.9%; Member)
           Northern Colorado Wind Energy Center, LLC (100%; Sole
           Member)
             Northern Colorado Interconnect, LLC (87.1%; Managing
             Member)
           Wilmot Energy Center, LLC (100%; Sole Member)
        Pine Brooke Class A Holdings, LLC (40%; Class C Member)
          Pine Brooke, LLC (100%; Class A Member)
           Blue Summit III Wind, LLC (100%; Sole Member)
             Blue Summit Interconnection, LLC (25%; Member)
           Harmony Florida Solar, LLC (100%; Sole Member)
           Ponderosa Wind, LLC (100%; Sole Member)
            Saint Solar, LLC (100%; Sole Member)
           Sanford Airport Solar, LLC (100%; Sole Member)
           Soldier Creek Wind, LLC (100%; Sole Member)
           Taylor Creek Solar, LLC (100%; Sole Member)
Mountain Prairie Wind Holdings, LLC (100%; Sole Member)
 Mountain Prairie Wind, LLC (100%; Sole Member)
   Northern Colorado Wind Energy, LLC (100%; Sole Member)
NextEra Energy Partners Acquisitions, LLC (100%; Sole Member)
 Baldwin Wind Holdings, LLC (100%; Sole Member)
   Baldwin Wind, LLC (100%; Sole Member)
 Bayhawk Wind Portfolio, LLC (100%; Sole Member)
   Bayhawk Wind Holdings, LLC (100%; Sole Member)
     Bayhawk Wind, LLC (100%; Class A Member)
      Cedar Bluff Wind, LLC (100%; Sole Member)
      Golden Hills Wind, LLC (100%; Sole Member)
        Golden Hills Interconnection, LLC (67.6%; Managing Member)
 Golden Plains Funding, LLC (100%; Sole Member)
 Golden West Wind Holdings, LLC (100%; Sole Member)
   Golden West Power Partners, LLC (100%; Class A Member)
 Javelina Wind Funding, LLC (100%; Sole Member)
```

```
Javelina Wind Energy Holdings, LLC (100%; Class A Member)
   Javelina Wind Energy, LLC (100%; Sole Member)
     Javelina Interconnection, LLC (55%; Managing Member)
Mammoth Plains Wind Project Holdings, LLC (100%; Sole Member)
 Mammoth Plains Wind Project, LLC (100%; Class A Member)
Meadowlark Wind Holdings, LLC (100%; Sole Member)
 Meadowlark Wind, LLC (100%; Sole Member)
   FPL Energy Stateline Holdings, L.L.C. (100%; Sole Member)
NEP Renewables Holdings II, LLC (100%; Sole Member)
 NEP Renewables II, LLC (100% Class A; Managing Member)
   Ashtabula Wind II, LLC (100%; Sole Member)
   Ashtabula Wind III, LLC (100%; Sole Member)
   FPL Energy Vansycle L.L.C. (100%; Sole Member)
   Garden Wind, LLC (100%; Sole Member)
   Perrin Ranch Wind, LLC (100%; Sole Member)
   Rosmar Portfolio, LLC (100%; Sole Member)
     Rosmar Holdings, LLC (100% Class C; Member)
      Marshall Solar, LLC (100%; Sole Member)
      Roswell Solar, LLC (100%; Sole Member)
        Roswell Solar Holdings, LLC (100%; Sole Member)
   SSSS Holdings, LLC (100%; Sole Member)
     Silver State South Solar, LLC (49.99%; Managing Member)
      Silver State Solar Power South, LLC (100%; Sole Member)
   Tuscola Bay Wind, LLC (100%; Sole Member)
   White Oak Energy Holdings, LLC (100%; Sole Member)
     White Oak Energy LLC (100%; Sole Member)
NEP Renewables Holdings, LLC (100%; Sole Member)
 NEP Renewables, LLC (100% Class A; Managing Member)
   Breckinridge Wind Class A Holdings, LLC (100%; Sole Member)
     Breckinridge Wind Project, LLC (100%; Class A Member)
   Carousel Wind Holdings, LLC (100%; Sole Member)
     Carousel Wind Farm, LLC (100%; Class A Member)
   Monarch Wind Holdings, LLC (100%; Sole Member)
     Monarch Wind, LLC (100%; Class A Member)
      Javelina Wind Holdings II, LLC (100%; Sole Member)
        Javelina Wind Energy II, LLC (100%; Sole Member)
          Javelina Interconnection, LLC (45%; Member)
      Rush Springs Wind Energy, LLC (100%; Sole Member)
   Mountain View Solar Holdings, LLC (100%; Sole Member)
     Mountain View Solar, LLC (100%; Sole Member)
   Pacific Plains Wind Class A Holdings, LLC (100%; Sole Member)
     Pacific Plains Wind, LLC (100%; Class A Member)
      Cottonwood Wind Project Holdings, LLC (100%; Sole Member)
        Cottonwood Wind Project, LLC (100%; Sole Member)
      Golden Hills North Wind, LLC (100%; Sole Member)
        Golden Hills Interconnection, LLC (32.4%; Member)
      NextEra Energy Bluff Point, LLC (100%; Sole Member)
   Palomino Wind Holdings, LLC (100%; Sole Member)
     Palomino Wind, LLC (100%; Class A Member)
      Kingman Wind Energy I, LLC (100%; Sole Member)
      Kingman Wind Energy II, LLC (100%; Sole Member)
```

```
Prairie View Wind Holdings, LLC (100%; Sole Member)
          Ninnescah Wind Energy LLC (100%; Sole Member)
 NextEra Desert Sunlight Holdings, LLC (99.8%; Member)
   Desert Sunlight Investment Holdings, LLC (50%; Managing Member)
     Desert Sunlight Holdings, LLC (100%; Sole Member)
      Desert Sunlight 250, LLC (100%; Sole Member)
      Desert Sunlight 300, LLC (100%; Sole Member)
 Nokota Wind Holdings, LLC (100%; Sole Member)
   Nokota Wind, LLC (100%; Class A Member)
     Brady Wind II, LLC (100%; Sole Member)
      Brady Interconnection, LLC (50%; Member)
     Brady Wind, LLC (100%; Sole Member)
      Brady Interconnection, LLC (50%; Managing Member)
 Seiling Wind Investments, LLC (100%; Sole Member)
   Seiling Wind Holdings, LLC (100%; Sole Member)
     Seiling Wind Portfolio, LLC (100%; Class A Member)
      Seiling Wind II, LLC (100%; Sole Member)
        Seiling Wind Interconnection Services, LLC (33%; Member)
      Seiling Wind, LLC (100%; Sole Member)
        Seiling Wind Interconnection Services, LLC (67%; Managing
        Member)
NextEra Energy Partners Constructors, LLC (100%; Sole Member)
NextEra Energy Partners Solar Acquisitions, LLC (100%; Sole Member)
 Adelanto CA II, LLC (100%; Sole Member)
   Adelanto Solar Funding, LLC (50.01%; Member)
     Adelanto Solar Holdings, LLC (100%; Sole Member)
      Adelanto Solar II, LLC (100%; Sole Member)
      Adelanto Solar, LLC (100%; Sole Member)
 McCoy CA II, LLC (100%; Sole Member)
   McCoy Solar Holdings, LLC (50.01%; Member)
     McCoy Solar Funding, LLC (100%; Sole Member)
      McCoy Solar, LLC (100%; Sole Member)
        NextEra Desert Center Blythe, LLC (50%; Member)
NextEra Energy Partners Ventures, LLC (100%; Sole Member)
 NEP DC Holdings, LLC (100%; Sole Member)
   Dos Caminos, LLC (50%; Member)
 NET Holdings Management, LLC (100%; Sole Member)
 NextEra Energy Partners Pipelines Holdings, LLC (100%; Sole
 Member)
   NextEra Energy Partners Pipelines, LLC (100% Class A; Managing
     Meade Pipeline Investment Holdings, LLC (100%; Sole Member)
      Meade Pipeline Investment, LLC (100%; Sole Member)
        Meade Pipeline Co LLC (75%; Managing Member)
        Redwood Meade Pipeline, LLC (100%; Sole Member)
          Redwood Midstream, LLC (90%; Managing Member)
           Redwood Meade Midstream MPC, LLC (100%; Sole Member)
             Meade Pipeline Co LLC (15%; Member)
           River Road Interests LLC (100%; Sole Member)
             Meade Pipeline Co LLC (10%; Member)
        Redwood Midstream, LLC (10%; Member)
          Redwood Meade Midstream MPC, LLC (100%; Sole Member)
           Meade Pipeline Co LLC (15%; Member)
          River Road Interests LLC (100%; Sole Member)
           Meade Pipeline Co LLC (10%; Member)
```

```
South Texas Midstream Holdings, LLC (100%; Sole Member)
      South Texas Midstream, LLC (100% Class A; Managing Member)
        NET Midstream, LLC (100%; Sole Member)
          NET General Partners, LLC (100%; Sole Member)
            Eagle Ford Midstream, LP (0.1%; General Partner)
            LaSalle Pipeline, LP (0.1%; General Partner)
            Mission Natural Gas Company, LP (0.1%; General Partner)
            Mission Valley Pipeline Company, LP (0.1%; General Partner)
           Monument Pipeline, LP (0.1%; General Partner)
           NET Mexico Pipeline, LP (0.1%; General Partner)
             NET Mexico Pipeline Partners, LLC (90%; Member)
           Red Gate Pipeline, LP (0.1%; General Partner)
            South Shore Pipeline L.P. (0.1%; General Partner)
          NET Pipeline Holdings LLC (100%; Sole Member)
            Eagle Ford Midstream, LP (99.9%; Limited Partner)
            LaSalle Pipeline, LP (99.9%; Limited Partner)
           Mission Natural Gas Company, LP (99.9%; Limited Partner)
           Mission Valley Pipeline Company, LP (99.9%; Limited
            Monument Pipeline, LP (99.9%; Limited Partner)
            NET Mexico Pipeline, LP (99.9%; Limited Partner)
             NET Mexico Pipeline Partners, LLC (90%; Member)
            Red Gate Pipeline, LP (99.9%; Limited Partner)
            South Shore Pipeline L.P. (99.9%; Limited Partner)
   Palo Duro Wind Portfolio, LLC (100%; Sole Member)
     Palo Duro Wind Project Holdings, LLC (100%; Sole Member)
      Palo Duro Wind Energy, LLC (100%; Class A Member)
        Palo Duro Wind Interconnection Services, LLC (88%; Managing
        Member)
   Shafter Solar Portfolio, LLC (100%; Sole Member)
     Shafter Solar Holdings, LLC (100%; Sole Member)
       Shafter Solar, LLC (100%; Sole Member)
NextEra Energy Operating Partners, LP (0.582603849%; Limited Partner)
 NextEra Energy US Partners Holdings, LLC (100%; Sole Member)
   Elk City Wind Holdings, LLC (100%; Sole Member)
   Genesis Purchaser Holdings, LLC (100%; Sole Member)
     Genesis Purchaser, LLC (100%; Sole Member)
      Genesis Solar Funding Holdings, LLC (100%; Sole Member)
        Genesis Solar Funding, LLC (100%; Sole Member)
          Genesis Solar Holdings, LLC (31.5131%; Class B Member)
            Elk City Wind, LLC (100%; Sole Member)
            Genesis Solar, LLC (100%; Sole Member)
             NextEra Desert Center Blythe, LLC (50%; Member)
            Golden Plains Class A Holdings, LLC (100%; Sole Member)
             Golden Plains, LLC (100%; Class A Member)
               Baldwin Wind Energy, LLC (100%; Sole Member)
               Northern Colorado Wind Energy Center II, LLC (100%;
                 Northern Colorado Interconnect, LLC (12.9%; Member)
               Northern Colorado Wind Energy Center, LLC (100%; Sole
                 Northern Colorado Interconnect, LLC (87.1%; Managing
                 Member)
               Wilmot Energy Center, LLC (100%; Sole Member)
```

```
Pine Brooke Class A Holdings, LLC (40%; Class C Member)
          Pine Brooke, LLC (100%; Class A Member)
           Blue Summit III Wind, LLC (100%; Sole Member)
             Blue Summit Interconnection, LLC (25%; Member)
           Harmony Florida Solar, LLC (100%; Sole Member)
           Ponderosa Wind, LLC (100%; Sole Member)
           Saint Solar, LLC (100%; Sole Member)
            Sanford Airport Solar, LLC (100%; Sole Member)
           Soldier Creek Wind, LLC (100%; Sole Member)
           Taylor Creek Solar, LLC (100%; Sole Member)
      Genesis Solar Holdings, LLC (100%; Class A Member)
        Elk City Wind, LLC (100%; Sole Member)
        Genesis Solar, LLC (100%; Sole Member)
          NextEra Desert Center Blythe, LLC (50%; Member)
        Golden Plains Class A Holdings, LLC (100%; Sole Member)
          Golden Plains, LLC (100%; Class A Member)
           Baldwin Wind Energy, LLC (100%; Sole Member)
           Northern Colorado Wind Energy Center II, LLC (100%;
           Sole Member)
             Northern Colorado Interconnect, LLC (12.9%; Member)
           Northern Colorado Wind Energy Center, LLC (100%; Sole
           Member)
             Northern Colorado Interconnect, LLC (87.1%; Managing
             Member)
           Wilmot Energy Center, LLC (100%; Sole Member)
        Pine Brooke Class A Holdings, LLC (40%; Class C Member)
          Pine Brooke, LLC (100%; Class A Member)
           Blue Summit III Wind, LLC (100%; Sole Member)
             Blue Summit Interconnection, LLC (25%; Member)
           Harmony Florida Solar, LLC (100%; Sole Member)
           Ponderosa Wind, LLC (100%; Sole Member)
            Saint Solar, LLC (100%; Sole Member)
           Sanford Airport Solar, LLC (100%; Sole Member)
           Soldier Creek Wind, LLC (100%; Sole Member)
           Taylor Creek Solar, LLC (100%; Sole Member)
Mountain Prairie Wind Holdings, LLC (100%; Sole Member)
 Mountain Prairie Wind, LLC (100%; Sole Member)
   Northern Colorado Wind Energy, LLC (100%; Sole Member)
NextEra Energy Partners Acquisitions, LLC (100%; Sole Member)
 Baldwin Wind Holdings, LLC (100%; Sole Member)
   Baldwin Wind, LLC (100%; Sole Member)
 Bayhawk Wind Portfolio, LLC (100%; Sole Member)
   Bayhawk Wind Holdings, LLC (100%; Sole Member)
     Bayhawk Wind, LLC (100%; Class A Member)
      Cedar Bluff Wind, LLC (100%; Sole Member)
      Golden Hills Wind, LLC (100%; Sole Member)
        Golden Hills Interconnection, LLC (67.6%; Managing Member)
 Golden Plains Funding, LLC (100%; Sole Member)
 Golden West Wind Holdings, LLC (100%; Sole Member)
   Golden West Power Partners, LLC (100%; Class A Member)
 Javelina Wind Funding, LLC (100%; Sole Member)
```

```
Javelina Wind Energy Holdings, LLC (100%; Class A Member)
   Javelina Wind Energy, LLC (100%; Sole Member)
     Javelina Interconnection, LLC (55%; Managing Member)
Mammoth Plains Wind Project Holdings, LLC (100%; Sole Member)
 Mammoth Plains Wind Project, LLC (100%; Class A Member)
Meadowlark Wind Holdings, LLC (100%; Sole Member)
 Meadowlark Wind, LLC (100%; Sole Member)
   FPL Energy Stateline Holdings, L.L.C. (100%; Sole Member)
NEP Renewables Holdings II, LLC (100%; Sole Member)
 NEP Renewables II, LLC (100% Class A; Managing Member)
   Ashtabula Wind II, LLC (100%; Sole Member)
   Ashtabula Wind III, LLC (100%; Sole Member)
   FPL Energy Vansycle L.L.C. (100%; Sole Member)
   Garden Wind, LLC (100%; Sole Member)
   Perrin Ranch Wind, LLC (100%; Sole Member)
   Rosmar Portfolio, LLC (100%; Sole Member)
     Rosmar Holdings, LLC (100% Class C; Member)
      Marshall Solar, LLC (100%; Sole Member)
      Roswell Solar, LLC (100%; Sole Member)
        Roswell Solar Holdings, LLC (100%; Sole Member)
   SSSS Holdings, LLC (100%; Sole Member)
     Silver State South Solar, LLC (49.99%; Managing Member)
      Silver State Solar Power South, LLC (100%; Sole Member)
   Tuscola Bay Wind, LLC (100%; Sole Member)
   White Oak Energy Holdings, LLC (100%; Sole Member)
     White Oak Energy LLC (100%; Sole Member)
NEP Renewables Holdings, LLC (100%; Sole Member)
 NEP Renewables, LLC (100% Class A; Managing Member)
   Breckinridge Wind Class A Holdings, LLC (100%; Sole Member)
     Breckinridge Wind Project, LLC (100%; Class A Member)
   Carousel Wind Holdings, LLC (100%; Sole Member)
     Carousel Wind Farm, LLC (100%; Class A Member)
   Monarch Wind Holdings, LLC (100%; Sole Member)
     Monarch Wind, LLC (100%; Class A Member)
      Javelina Wind Holdings II, LLC (100%; Sole Member)
        Javelina Wind Energy II, LLC (100%; Sole Member)
          Javelina Interconnection, LLC (45%; Member)
      Rush Springs Wind Energy, LLC (100%; Sole Member)
   Mountain View Solar Holdings, LLC (100%; Sole Member)
     Mountain View Solar, LLC (100%; Sole Member)
   Pacific Plains Wind Class A Holdings, LLC (100%; Sole Member)
     Pacific Plains Wind, LLC (100%; Class A Member)
      Cottonwood Wind Project Holdings, LLC (100%; Sole Member)
        Cottonwood Wind Project, LLC (100%; Sole Member)
      Golden Hills North Wind, LLC (100%; Sole Member)
        Golden Hills Interconnection, LLC (32.4%; Member)
      NextEra Energy Bluff Point, LLC (100%; Sole Member)
   Palomino Wind Holdings, LLC (100%; Sole Member)
     Palomino Wind, LLC (100%; Class A Member)
      Kingman Wind Energy I, LLC (100%; Sole Member)
      Kingman Wind Energy II, LLC (100%; Sole Member)
```

```
Prairie View Wind Holdings, LLC (100%; Sole Member)
          Ninnescah Wind Energy LLC (100%; Sole Member)
 NextEra Desert Sunlight Holdings, LLC (99.8%; Member)
   Desert Sunlight Investment Holdings, LLC (50%; Managing Member)
     Desert Sunlight Holdings, LLC (100%; Sole Member)
      Desert Sunlight 250, LLC (100%; Sole Member)
      Desert Sunlight 300, LLC (100%; Sole Member)
 Nokota Wind Holdings, LLC (100%; Sole Member)
   Nokota Wind, LLC (100%; Class A Member)
     Brady Wind II, LLC (100%; Sole Member)
      Brady Interconnection, LLC (50%; Member)
     Brady Wind, LLC (100%; Sole Member)
      Brady Interconnection, LLC (50%; Managing Member)
 Seiling Wind Investments, LLC (100%; Sole Member)
   Seiling Wind Holdings, LLC (100%; Sole Member)
     Seiling Wind Portfolio, LLC (100%; Class A Member)
      Seiling Wind II, LLC (100%; Sole Member)
        Seiling Wind Interconnection Services, LLC (33%; Member)
      Seiling Wind, LLC (100%; Sole Member)
        Seiling Wind Interconnection Services, LLC (67%; Managing
        Member)
NextEra Energy Partners Constructors, LLC (100%; Sole Member)
NextEra Energy Partners Solar Acquisitions, LLC (100%; Sole Member)
 Adelanto CA II, LLC (100%; Sole Member)
   Adelanto Solar Funding, LLC (50.01%; Member)
     Adelanto Solar Holdings, LLC (100%; Sole Member)
      Adelanto Solar II, LLC (100%; Sole Member)
      Adelanto Solar, LLC (100%; Sole Member)
 McCoy CA II, LLC (100%; Sole Member)
   McCoy Solar Holdings, LLC (50.01%; Member)
     McCoy Solar Funding, LLC (100%; Sole Member)
      McCoy Solar, LLC (100%; Sole Member)
        NextEra Desert Center Blythe, LLC (50%; Member)
NextEra Energy Partners Ventures, LLC (100%; Sole Member)
 NEP DC Holdings, LLC (100%; Sole Member)
   Dos Caminos, LLC (50%; Member)
 NET Holdings Management, LLC (100%; Sole Member)
 NextEra Energy Partners Pipelines Holdings, LLC (100%; Sole
 Member)
   NextEra Energy Partners Pipelines, LLC (100% Class A; Managing
     Meade Pipeline Investment Holdings, LLC (100%; Sole Member)
      Meade Pipeline Investment, LLC (100%; Sole Member)
        Meade Pipeline Co LLC (75%; Managing Member)
        Redwood Meade Pipeline, LLC (100%; Sole Member)
          Redwood Midstream, LLC (90%; Managing Member)
           Redwood Meade Midstream MPC, LLC (100%; Sole Member)
             Meade Pipeline Co LLC (15%; Member)
           River Road Interests LLC (100%; Sole Member)
             Meade Pipeline Co LLC (10%; Member)
        Redwood Midstream, LLC (10%; Member)
          Redwood Meade Midstream MPC, LLC (100%; Sole Member)
           Meade Pipeline Co LLC (15%; Member)
          River Road Interests LLC (100%; Sole Member)
           Meade Pipeline Co LLC (10%; Member)
```

```
South Texas Midstream Holdings, LLC (100%; Sole Member)
      South Texas Midstream, LLC (100% Class A; Managing Member)
        NET Midstream, LLC (100%; Sole Member)
          NET General Partners, LLC (100%; Sole Member)
            Eagle Ford Midstream, LP (0.1%; General Partner)
           LaSalle Pipeline, LP (0.1%; General Partner)
           Mission Natural Gas Company, LP (0.1%; General Partner)
           Mission Valley Pipeline Company, LP (0.1%; General Partner)
           Monument Pipeline, LP (0.1%; General Partner)
           NET Mexico Pipeline, LP (0.1%; General Partner)
             NET Mexico Pipeline Partners, LLC (90%; Member)
           Red Gate Pipeline, LP (0.1%; General Partner)
            South Shore Pipeline L.P. (0.1%; General Partner)
          NET Pipeline Holdings LLC (100%; Sole Member)
            Eagle Ford Midstream, LP (99.9%; Limited Partner)
           LaSalle Pipeline, LP (99.9%; Limited Partner)
           Mission Natural Gas Company, LP (99.9%; Limited Partner)
           Mission Valley Pipeline Company, LP (99.9%; Limited
           Monument Pipeline, LP (99.9%; Limited Partner)
           NET Mexico Pipeline, LP (99.9%; Limited Partner)
             NET Mexico Pipeline Partners, LLC (90%; Member)
           Red Gate Pipeline, LP (99.9%; Limited Partner)
            South Shore Pipeline L.P. (99.9%; Limited Partner)
   Palo Duro Wind Portfolio, LLC (100%; Sole Member)
     Palo Duro Wind Project Holdings, LLC (100%; Sole Member)
      Palo Duro Wind Energy, LLC (100%; Class A Member)
        Palo Duro Wind Interconnection Services, LLC (88%; Managing
        Member)
   Shafter Solar Portfolio, LLC (100%; Sole Member)
     Shafter Solar Holdings, LLC (100%; Sole Member)
      Shafter Solar, LLC (100%; Sole Member)
NextEra Energy Operating Partners, LP (59.09933442%; Limited Partner)
 NextEra Energy US Partners Holdings, LLC (100%; Sole Member)
   Elk City Wind Holdings, LLC (100%; Sole Member)
   Genesis Purchaser Holdings, LLC (100%; Sole Member)
     Genesis Purchaser, LLC (100%; Sole Member)
      Genesis Solar Funding Holdings, LLC (100%; Sole Member)
        Genesis Solar Funding, LLC (100%; Sole Member)
          Genesis Solar Holdings, LLC (31.5131%; Class B Member)
            Elk City Wind, LLC (100%; Sole Member)
            Genesis Solar, LLC (100%; Sole Member)
             NextEra Desert Center Blythe, LLC (50%; Member)
           Golden Plains Class A Holdings, LLC (100%; Sole Member)
             Golden Plains, LLC (100%; Class A Member)
               Baldwin Wind Energy, LLC (100%; Sole Member)
               Northern Colorado Wind Energy Center II, LLC (100%;
                Northern Colorado Interconnect, LLC (12.9%; Member)
               Northern Colorado Wind Energy Center, LLC (100%; Sole
                Northern Colorado Interconnect, LLC (87.1%; Managing
                 Member)
               Wilmot Energy Center, LLC (100%; Sole Member)
```

```
Pine Brooke Class A Holdings, LLC (40%; Class C Member)
          Pine Brooke, LLC (100%; Class A Member)
           Blue Summit III Wind, LLC (100%; Sole Member)
             Blue Summit Interconnection, LLC (25%; Member)
           Harmony Florida Solar, LLC (100%; Sole Member)
           Ponderosa Wind, LLC (100%; Sole Member)
           Saint Solar, LLC (100%; Sole Member)
           Sanford Airport Solar, LLC (100%; Sole Member)
           Soldier Creek Wind, LLC (100%; Sole Member)
           Taylor Creek Solar, LLC (100%; Sole Member)
      Genesis Solar Holdings, LLC (100%; Class A Member)
        Elk City Wind, LLC (100%; Sole Member)
        Genesis Solar, LLC (100%; Sole Member)
          NextEra Desert Center Blythe, LLC (50%; Member)
        Golden Plains Class A Holdings, LLC (100%; Sole Member)
          Golden Plains, LLC (100%; Class A Member)
           Baldwin Wind Energy, LLC (100%; Sole Member)
           Northern Colorado Wind Energy Center II, LLC (100%;
           Sole Member)
             Northern Colorado Interconnect, LLC (12.9%; Member)
           Northern Colorado Wind Energy Center, LLC (100%; Sole
           Member)
             Northern Colorado Interconnect, LLC (87.1%; Managing
             Member)
           Wilmot Energy Center, LLC (100%; Sole Member)
        Pine Brooke Class A Holdings, LLC (40%; Class C Member)
          Pine Brooke, LLC (100%; Class A Member)
           Blue Summit III Wind, LLC (100%; Sole Member)
             Blue Summit Interconnection, LLC (25%; Member)
           Harmony Florida Solar, LLC (100%; Sole Member)
           Ponderosa Wind, LLC (100%; Sole Member)
           Saint Solar, LLC (100%; Sole Member)
            Sanford Airport Solar, LLC (100%; Sole Member)
           Soldier Creek Wind, LLC (100%; Sole Member)
           Taylor Creek Solar, LLC (100%; Sole Member)
Mountain Prairie Wind Holdings, LLC (100%; Sole Member)
 Mountain Prairie Wind, LLC (100%; Sole Member)
   Northern Colorado Wind Energy, LLC (100%; Sole Member)
NextEra Energy Partners Acquisitions, LLC (100%; Sole Member)
 Baldwin Wind Holdings, LLC (100%; Sole Member)
   Baldwin Wind, LLC (100%; Sole Member)
 Bayhawk Wind Portfolio, LLC (100%; Sole Member)
   Bayhawk Wind Holdings, LLC (100%; Sole Member)
     Bayhawk Wind, LLC (100%; Class A Member)
      Cedar Bluff Wind, LLC (100%; Sole Member)
      Golden Hills Wind, LLC (100%; Sole Member)
        Golden Hills Interconnection, LLC (67.6%; Managing Member)
 Golden Plains Funding, LLC (100%; Sole Member)
 Golden West Wind Holdings, LLC (100%; Sole Member)
   Golden West Power Partners, LLC (100%; Class A Member)
 Javelina Wind Funding, LLC (100%; Sole Member)
```

```
Javelina Wind Energy Holdings, LLC (100%; Class A Member)
   Javelina Wind Energy, LLC (100%; Sole Member)
     Javelina Interconnection, LLC (55%; Managing Member)
Mammoth Plains Wind Project Holdings, LLC (100%; Sole Member)
 Mammoth Plains Wind Project, LLC (100%; Class A Member)
Meadowlark Wind Holdings, LLC (100%; Sole Member)
 Meadowlark Wind, LLC (100%; Sole Member)
   FPL Energy Stateline Holdings, L.L.C. (100%; Sole Member)
NEP Renewables Holdings II, LLC (100%; Sole Member)
 NEP Renewables II, LLC (100% Class A; Managing Member)
   Ashtabula Wind II, LLC (100%; Sole Member)
   Ashtabula Wind III, LLC (100%; Sole Member)
   FPL Energy Vansycle L.L.C. (100%; Sole Member)
   Garden Wind, LLC (100%; Sole Member)
   Perrin Ranch Wind, LLC (100%; Sole Member)
   Rosmar Portfolio, LLC (100%; Sole Member)
     Rosmar Holdings, LLC (100% Class C; Member)
      Marshall Solar, LLC (100%; Sole Member)
      Roswell Solar, LLC (100%; Sole Member)
        Roswell Solar Holdings, LLC (100%; Sole Member)
   SSSS Holdings, LLC (100%; Sole Member)
     Silver State South Solar, LLC (49.99%; Managing Member)
      Silver State Solar Power South, LLC (100%; Sole Member)
   Tuscola Bay Wind, LLC (100%; Sole Member)
   White Oak Energy Holdings, LLC (100%; Sole Member)
     White Oak Energy LLC (100%; Sole Member)
NEP Renewables Holdings, LLC (100%; Sole Member)
 NEP Renewables, LLC (100% Class A; Managing Member)
   Breckinridge Wind Class A Holdings, LLC (100%; Sole Member)
     Breckinridge Wind Project, LLC (100%; Class A Member)
   Carousel Wind Holdings, LLC (100%; Sole Member)
     Carousel Wind Farm, LLC (100%; Class A Member)
   Monarch Wind Holdings, LLC (100%; Sole Member)
     Monarch Wind, LLC (100%; Class A Member)
      Javelina Wind Holdings II, LLC (100%; Sole Member)
        Javelina Wind Energy II, LLC (100%; Sole Member)
          Javelina Interconnection, LLC (45%; Member)
      Rush Springs Wind Energy, LLC (100%; Sole Member)
   Mountain View Solar Holdings, LLC (100%; Sole Member)
     Mountain View Solar, LLC (100%; Sole Member)
   Pacific Plains Wind Class A Holdings, LLC (100%; Sole Member)
     Pacific Plains Wind, LLC (100%; Class A Member)
      Cottonwood Wind Project Holdings, LLC (100%; Sole Member)
        Cottonwood Wind Project, LLC (100%; Sole Member)
      Golden Hills North Wind, LLC (100%; Sole Member)
        Golden Hills Interconnection, LLC (32.4%; Member)
      NextEra Energy Bluff Point, LLC (100%; Sole Member)
   Palomino Wind Holdings, LLC (100%; Sole Member)
     Palomino Wind, LLC (100%; Class A Member)
      Kingman Wind Energy I, LLC (100%; Sole Member)
      Kingman Wind Energy II, LLC (100%; Sole Member)
```

```
Prairie View Wind Holdings, LLC (100%; Sole Member)
          Ninnescah Wind Energy LLC (100%; Sole Member)
 NextEra Desert Sunlight Holdings, LLC (99.8%; Member)
   Desert Sunlight Investment Holdings, LLC (50%; Managing Member)
     Desert Sunlight Holdings, LLC (100%; Sole Member)
      Desert Sunlight 250, LLC (100%; Sole Member)
      Desert Sunlight 300, LLC (100%; Sole Member)
 Nokota Wind Holdings, LLC (100%; Sole Member)
   Nokota Wind, LLC (100%; Class A Member)
     Brady Wind II, LLC (100%; Sole Member)
      Brady Interconnection, LLC (50%; Member)
     Brady Wind, LLC (100%; Sole Member)
      Brady Interconnection, LLC (50%; Managing Member)
 Seiling Wind Investments, LLC (100%; Sole Member)
   Seiling Wind Holdings, LLC (100%; Sole Member)
     Seiling Wind Portfolio, LLC (100%; Class A Member)
      Seiling Wind II, LLC (100%; Sole Member)
        Seiling Wind Interconnection Services, LLC (33%; Member)
      Seiling Wind, LLC (100%; Sole Member)
        Seiling Wind Interconnection Services, LLC (67%; Managing
        Member)
NextEra Energy Partners Constructors, LLC (100%; Sole Member)
NextEra Energy Partners Solar Acquisitions, LLC (100%; Sole Member)
 Adelanto CA II, LLC (100%; Sole Member)
   Adelanto Solar Funding, LLC (50.01%; Member)
     Adelanto Solar Holdings, LLC (100%; Sole Member)
      Adelanto Solar II, LLC (100%; Sole Member)
      Adelanto Solar, LLC (100%; Sole Member)
 McCoy CA II, LLC (100%; Sole Member)
   McCoy Solar Holdings, LLC (50.01%; Member)
     McCoy Solar Funding, LLC (100%; Sole Member)
      McCoy Solar, LLC (100%; Sole Member)
        NextEra Desert Center Blythe, LLC (50%; Member)
NextEra Energy Partners Ventures, LLC (100%; Sole Member)
 NEP DC Holdings, LLC (100%; Sole Member)
   Dos Caminos, LLC (50%; Member)
 NET Holdings Management, LLC (100%; Sole Member)
 NextEra Energy Partners Pipelines Holdings, LLC (100%; Sole
 Member)
   NextEra Energy Partners Pipelines, LLC (100% Class A; Managing
     Meade Pipeline Investment Holdings, LLC (100%; Sole Member)
      Meade Pipeline Investment, LLC (100%; Sole Member)
        Meade Pipeline Co LLC (75%; Managing Member)
        Redwood Meade Pipeline, LLC (100%; Sole Member)
          Redwood Midstream, LLC (90%; Managing Member)
           Redwood Meade Midstream MPC, LLC (100%; Sole Member)
             Meade Pipeline Co LLC (15%; Member)
           River Road Interests LLC (100%; Sole Member)
             Meade Pipeline Co LLC (10%; Member)
        Redwood Midstream, LLC (10%; Member)
          Redwood Meade Midstream MPC, LLC (100%; Sole Member)
           Meade Pipeline Co LLC (15%; Member)
          River Road Interests LLC (100%; Sole Member)
           Meade Pipeline Co LLC (10%; Member)
```

```
South Texas Midstream Holdings, LLC (100%; Sole Member)
      South Texas Midstream, LLC (100% Class A; Managing Member)
        NET Midstream, LLC (100%; Sole Member)
          NET General Partners, LLC (100%; Sole Member)
            Eagle Ford Midstream, LP (0.1%; General Partner)
            LaSalle Pipeline, LP (0.1%; General Partner)
            Mission Natural Gas Company, LP (0.1%; General Partner)
            Mission Valley Pipeline Company, LP (0.1%; General Partner)
           Monument Pipeline, LP (0.1%; General Partner)
           NET Mexico Pipeline, LP (0.1%; General Partner)
             NET Mexico Pipeline Partners, LLC (90%; Member)
           Red Gate Pipeline, LP (0.1%; General Partner)
            South Shore Pipeline L.P. (0.1%; General Partner)
          NET Pipeline Holdings LLC (100%; Sole Member)
            Eagle Ford Midstream, LP (99.9%; Limited Partner)
            LaSalle Pipeline, LP (99.9%; Limited Partner)
           Mission Natural Gas Company, LP (99.9%; Limited Partner)
           Mission Valley Pipeline Company, LP (99.9%; Limited
            Monument Pipeline, LP (99.9%; Limited Partner)
            NET Mexico Pipeline, LP (99.9%; Limited Partner)
             NET Mexico Pipeline Partners, LLC (90%; Member)
            Red Gate Pipeline, LP (99.9%; Limited Partner)
            South Shore Pipeline L.P. (99.9%; Limited Partner)
   Palo Duro Wind Portfolio, LLC (100%; Sole Member)
     Palo Duro Wind Project Holdings, LLC (100%; Sole Member)
      Palo Duro Wind Energy, LLC (100%; Class A Member)
        Palo Duro Wind Interconnection Services, LLC (88%; Managing
        Member)
   Shafter Solar Portfolio, LLC (100%; Sole Member)
     Shafter Solar Holdings, LLC (100%; Sole Member)
       Shafter Solar, LLC (100%; Sole Member)
NextEra Energy Partners, LP (59.09933442%; Limited Partner)
 NextEra Energy Operating Partners GP, LLC (100%; Sole Member)
   NextEra Energy Operating Partners, LP (100%; General Partner)
     NextEra Energy US Partners Holdings, LLC (100%; Sole Member)
      Elk City Wind Holdings, LLC (100%; Sole Member)
      Genesis Purchaser Holdings, LLC (100%; Sole Member)
        Genesis Purchaser, LLC (100%; Sole Member)
          Genesis Solar Funding Holdings, LLC (100%; Sole Member)
            Genesis Solar Funding, LLC (100%; Sole Member)
             Genesis Solar Holdings, LLC (31.5131%; Class B Member)
               Elk City Wind, LLC (100%; Sole Member)
               Genesis Solar, LLC (100%; Sole Member)
                 NextEra Desert Center Blythe, LLC (50%; Member)
               Golden Plains Class A Holdings, LLC (100%; Sole Member)
                 Golden Plains, LLC (100%; Class A Member)
                  Baldwin Wind Energy, LLC (100%; Sole Member)
                  Northern Colorado Wind Energy Center II, LLC (100%;
                  Sole Member)
                    Northern Colorado Interconnect, LLC (12.9%;
                  Northern Colorado Wind Energy Center, LLC (100%;
                  Sole Member)
```

```
Northern Colorado Interconnect, LLC (87.1%;
             Managing Member)
           Wilmot Energy Center, LLC (100%; Sole Member)
        Pine Brooke Class A Holdings, LLC (40%; Class C Member)
          Pine Brooke, LLC (100%; Class A Member)
           Blue Summit III Wind, LLC (100%; Sole Member)
             Blue Summit Interconnection, LLC (25%; Member)
           Harmony Florida Solar, LLC (100%; Sole Member)
           Ponderosa Wind, LLC (100%; Sole Member)
           Saint Solar, LLC (100%; Sole Member)
           Sanford Airport Solar, LLC (100%; Sole Member)
           Soldier Creek Wind, LLC (100%; Sole Member)
           Taylor Creek Solar, LLC (100%; Sole Member)
      Genesis Solar Holdings, LLC (100%; Class A Member)
        Elk City Wind, LLC (100%; Sole Member)
        Genesis Solar, LLC (100%; Sole Member)
          NextEra Desert Center Blythe, LLC (50%; Member)
        Golden Plains Class A Holdings, LLC (100%; Sole Member)
          Golden Plains, LLC (100%; Class A Member)
           Baldwin Wind Energy, LLC (100%; Sole Member)
           Northern Colorado Wind Energy Center II, LLC (100%;
           Sole Member)
             Northern Colorado Interconnect, LLC (12.9%;
             Member)
           Northern Colorado Wind Energy Center, LLC (100%;
           Sole Member)
             Northern Colorado Interconnect, LLC (87.1%;
             Managing Member)
           Wilmot Energy Center, LLC (100%; Sole Member)
        Pine Brooke Class A Holdings, LLC (40%; Class C Member)
          Pine Brooke, LLC (100%; Class A Member)
           Blue Summit III Wind, LLC (100%; Sole Member)
             Blue Summit Interconnection, LLC (25%; Member)
           Harmony Florida Solar, LLC (100%; Sole Member)
           Ponderosa Wind, LLC (100%; Sole Member)
           Saint Solar, LLC (100%; Sole Member)
           Sanford Airport Solar, LLC (100%; Sole Member)
           Soldier Creek Wind, LLC (100%; Sole Member)
           Taylor Creek Solar, LLC (100%; Sole Member)
Mountain Prairie Wind Holdings, LLC (100%; Sole Member)
 Mountain Prairie Wind, LLC (100%; Sole Member)
   Northern Colorado Wind Energy, LLC (100%; Sole Member)
NextEra Energy Partners Acquisitions, LLC (100%; Sole Member)
 Baldwin Wind Holdings, LLC (100%; Sole Member)
   Baldwin Wind, LLC (100%; Sole Member)
 Bayhawk Wind Portfolio, LLC (100%; Sole Member)
   Bayhawk Wind Holdings, LLC (100%; Sole Member)
     Bayhawk Wind, LLC (100%; Class A Member)
      Cedar Bluff Wind, LLC (100%; Sole Member)
      Golden Hills Wind, LLC (100%; Sole Member)
        Golden Hills Interconnection, LLC (67.6%; Managing
        Member)
```

```
Golden Plains Funding, LLC (100%; Sole Member)
Golden West Wind Holdings, LLC (100%; Sole Member)
 Golden West Power Partners, LLC (100%; Class A Member)
Javelina Wind Funding, LLC (100%; Sole Member)
 Javelina Wind Energy Holdings, LLC (100%; Class A Member)
   Javelina Wind Energy, LLC (100%; Sole Member)
     Javelina Interconnection, LLC (55%; Managing Member)
Mammoth Plains Wind Project Holdings, LLC (100%; Sole Member)
 Mammoth Plains Wind Project, LLC (100%; Class A Member)
Meadowlark Wind Holdings, LLC (100%; Sole Member)
 Meadowlark Wind, LLC (100%; Sole Member)
   FPL Energy Stateline Holdings, L.L.C. (100%; Sole Member)
NEP Renewables Holdings II, LLC (100%; Sole Member)
 NEP Renewables II, LLC (100% Class A; Managing Member)
   Ashtabula Wind II, LLC (100%; Sole Member)
   Ashtabula Wind III, LLC (100%; Sole Member)
   FPL Energy Vansycle L.L.C. (100%; Sole Member)
   Garden Wind, LLC (100%; Sole Member)
   Perrin Ranch Wind, LLC (100%; Sole Member)
   Rosmar Portfolio, LLC (100%; Sole Member)
     Rosmar Holdings, LLC (100% Class C; Member)
      Marshall Solar, LLC (100%; Sole Member)
      Roswell Solar, LLC (100%; Sole Member)
        Roswell Solar Holdings, LLC (100%; Sole Member)
   SSSS Holdings, LLC (100%; Sole Member)
     Silver State South Solar, LLC (49.99%; Managing Member)
      Silver State Solar Power South, LLC (100%; Sole Member)
   Tuscola Bay Wind, LLC (100%; Sole Member)
   White Oak Energy Holdings, LLC (100%; Sole Member)
     White Oak Energy LLC (100%; Sole Member)
NEP Renewables Holdings, LLC (100%; Sole Member)
 NEP Renewables, LLC (100% Class A; Managing Member)
   Breckinridge Wind Class A Holdings, LLC (100%; Sole Member)
     Breckinridge Wind Project, LLC (100%; Class A Member)
   Carousel Wind Holdings, LLC (100%; Sole Member)
     Carousel Wind Farm, LLC (100%; Class A Member)
   Monarch Wind Holdings, LLC (100%; Sole Member)
     Monarch Wind, LLC (100%; Class A Member)
      Javelina Wind Holdings II, LLC (100%; Sole Member)
        Javelina Wind Energy II, LLC (100%; Sole Member)
          Javelina Interconnection, LLC (45%; Member)
      Rush Springs Wind Energy, LLC (100%; Sole Member)
   Mountain View Solar Holdings, LLC (100%; Sole Member)
     Mountain View Solar, LLC (100%; Sole Member)
   Pacific Plains Wind Class A Holdings, LLC (100%; Sole
   Member)
     Pacific Plains Wind, LLC (100%; Class A Member)
      Cottonwood Wind Project Holdings, LLC (100%; Sole
      Member)
        Cottonwood Wind Project, LLC (100%; Sole Member)
```

```
Golden Hills North Wind, LLC (100%; Sole Member)
          Golden Hills Interconnection, LLC (32.4%; Member)
        NextEra Energy Bluff Point, LLC (100%; Sole Member)
     Palomino Wind Holdings, LLC (100%; Sole Member)
      Palomino Wind, LLC (100%; Class A Member)
        Kingman Wind Energy I, LLC (100%; Sole Member)
        Kingman Wind Energy II, LLC (100%; Sole Member)
        Prairie View Wind Holdings, LLC (100%; Sole Member)
          Ninnescah Wind Energy LLC (100%; Sole Member)
 NextEra Desert Sunlight Holdings, LLC (99.8%; Member)
   Desert Sunlight Investment Holdings, LLC (50%; Managing
   Member)
     Desert Sunlight Holdings, LLC (100%; Sole Member)
      Desert Sunlight 250, LLC (100%; Sole Member)
      Desert Sunlight 300, LLC (100%; Sole Member)
 Nokota Wind Holdings, LLC (100%; Sole Member)
   Nokota Wind, LLC (100%; Class A Member)
     Brady Wind II, LLC (100%; Sole Member)
      Brady Interconnection, LLC (50%; Member)
     Brady Wind, LLC (100%; Sole Member)
      Brady Interconnection, LLC (50%; Managing Member)
 Seiling Wind Investments, LLC (100%; Sole Member)
   Seiling Wind Holdings, LLC (100%; Sole Member)
     Seiling Wind Portfolio, LLC (100%; Class A Member)
      Seiling Wind II, LLC (100%; Sole Member)
        Seiling Wind Interconnection Services, LLC (33%;
        Member)
      Seiling Wind, LLC (100%; Sole Member)
        Seiling Wind Interconnection Services, LLC (67%;
        Managing Member)
NextEra Energy Partners Constructors, LLC (100%; Sole Member)
NextEra Energy Partners Solar Acquisitions, LLC (100%; Sole
Member)
 Adelanto CA II, LLC (100%; Sole Member)
   Adelanto Solar Funding, LLC (50.01%; Member)
     Adelanto Solar Holdings, LLC (100%; Sole Member)
      Adelanto Solar II, LLC (100%; Sole Member)
      Adelanto Solar, LLC (100%; Sole Member)
 McCoy CA II, LLC (100%; Sole Member)
   McCoy Solar Holdings, LLC (50.01%; Member)
     McCoy Solar Funding, LLC (100%; Sole Member)
      McCoy Solar, LLC (100%; Sole Member)
        NextEra Desert Center Blythe, LLC (50%; Member)
NextEra Energy Partners Ventures, LLC (100%; Sole Member)
 NEP DC Holdings, LLC (100%; Sole Member)
   Dos Caminos, LLC (50%; Member)
 NET Holdings Management, LLC (100%; Sole Member)
 NextEra Energy Partners Pipelines Holdings, LLC (100%; Sole
 Member)
   NextEra Energy Partners Pipelines, LLC (100% Class A;
   Managing Member)
     Meade Pipeline Investment Holdings, LLC (100%; Sole Member)
      Meade Pipeline Investment, LLC (100%; Sole Member)
        Meade Pipeline Co LLC (75%; Managing Member)
```

```
Redwood Meade Pipeline, LLC (100%; Sole Member)
               Redwood Midstream, LLC (90%; Managing Member)
                 Redwood Meade Midstream MPC, LLC (100%; Sole Member)
                  Meade Pipeline Co LLC (15%; Member)
                River Road Interests LLC (100%; Sole Member)
                  Meade Pipeline Co LLC (10%; Member)
             Redwood Midstream, LLC (10%; Member)
               Redwood Meade Midstream MPC, LLC (100%; Sole Member)
                 Meade Pipeline Co LLC (15%; Member)
               River Road Interests LLC (100%; Sole Member)
                Meade Pipeline Co LLC (10%; Member)
      South Texas Midstream Holdings, LLC (100%; Sole Member)
        South Texas Midstream, LLC (100% Class A; Managing Member)
          NET Midstream, LLC (100%; Sole Member)
           NET General Partners, LLC (100%; Sole Member)
             Eagle Ford Midstream, LP (0.1%; General Partner)
             LaSalle Pipeline, LP (0.1%; General Partner)
             Mission Natural Gas Company, LP (0.1%; General Partner)
             Mission Valley Pipeline Company, LP (0.1%; General
             Partner)
             Monument Pipeline, LP (0.1%; General Partner)
             NET Mexico Pipeline, LP (0.1%; General Partner)
               NET Mexico Pipeline Partners, LLC (90%; Member)
             Red Gate Pipeline, LP (0.1%; General Partner)
             South Shore Pipeline L.P. (0.1%; General Partner)
           NET Pipeline Holdings LLC (100%; Sole Member)
             Eagle Ford Midstream, LP (99.9%; Limited Partner)
             LaSalle Pipeline, LP (99.9%; Limited Partner)
             Mission Natural Gas Company, LP (99.9%; Limited
             Partner)
             Mission Valley Pipeline Company, LP (99.9%; Limited
             Partner)
             Monument Pipeline, LP (99.9%; Limited Partner)
             NET Mexico Pipeline, LP (99.9%; Limited Partner)
               NET Mexico Pipeline Partners, LLC (90%; Member)
             Red Gate Pipeline, LP (99.9%; Limited Partner)
             South Shore Pipeline L.P. (99.9%; Limited Partner)
     Palo Duro Wind Portfolio, LLC (100%; Sole Member)
      Palo Duro Wind Project Holdings, LLC (100%; Sole Member)
        Palo Duro Wind Energy, LLC (100%; Class A Member)
          Palo Duro Wind Interconnection Services, LLC (88%; Managing
          Member)
     Shafter Solar Portfolio, LLC (100%; Sole Member)
      Shafter Solar Holdings, LLC (100%; Sole Member)
        Shafter Solar, LLC (100%; Sole Member)
NextEra Energy Operating Partners, LP (Limited Partner)
 NextEra Energy US Partners Holdings, LLC (100%; Sole Member)
   Elk City Wind Holdings, LLC (100%; Sole Member)
   Genesis Purchaser Holdings, LLC (100%; Sole Member)
     Genesis Purchaser, LLC (100%; Sole Member)
      Genesis Solar Funding Holdings, LLC (100%; Sole Member)
        Genesis Solar Funding, LLC (100%; Sole Member)
          Genesis Solar Holdings, LLC (31.5131%; Class B Member)
```

```
Elk City Wind, LLC (100%; Sole Member)
        Genesis Solar, LLC (100%; Sole Member)
          NextEra Desert Center Blythe, LLC (50%; Member)
        Golden Plains Class A Holdings, LLC (100%; Sole Member)
          Golden Plains, LLC (100%; Class A Member)
           Baldwin Wind Energy, LLC (100%; Sole Member)
           Northern Colorado Wind Energy Center II, LLC (100%;
             Northern Colorado Interconnect, LLC (12.9%; Member)
           Northern Colorado Wind Energy Center, LLC (100%; Sole
           Member)
             Northern Colorado Interconnect, LLC (87.1%; Managing
             Member)
           Wilmot Energy Center, LLC (100%; Sole Member)
        Pine Brooke Class A Holdings, LLC (40%; Class C Member)
          Pine Brooke, LLC (100%; Class A Member)
           Blue Summit III Wind, LLC (100%; Sole Member)
             Blue Summit Interconnection, LLC (25%; Member)
           Harmony Florida Solar, LLC (100%; Sole Member)
           Ponderosa Wind, LLC (100%; Sole Member)
            Saint Solar, LLC (100%; Sole Member)
            Sanford Airport Solar, LLC (100%; Sole Member)
            Soldier Creek Wind, LLC (100%; Sole Member)
            Taylor Creek Solar, LLC (100%; Sole Member)
      Genesis Solar Holdings, LLC (100%; Class A Member)
        Elk City Wind, LLC (100%; Sole Member)
        Genesis Solar, LLC (100%; Sole Member)
          NextEra Desert Center Blythe, LLC (50%; Member)
        Golden Plains Class A Holdings, LLC (100%; Sole Member)
          Golden Plains, LLC (100%; Class A Member)
           Baldwin Wind Energy, LLC (100%; Sole Member)
           Northern Colorado Wind Energy Center II, LLC (100%;
           Sole Member)
             Northern Colorado Interconnect, LLC (12.9%; Member)
           Northern Colorado Wind Energy Center, LLC (100%; Sole
           Member)
             Northern Colorado Interconnect, LLC (87.1%; Managing
             Member)
           Wilmot Energy Center, LLC (100%; Sole Member)
        Pine Brooke Class A Holdings, LLC (40%; Class C Member)
          Pine Brooke, LLC (100%; Class A Member)
           Blue Summit III Wind, LLC (100%; Sole Member)
             Blue Summit Interconnection, LLC (25%; Member)
           Harmony Florida Solar, LLC (100%; Sole Member)
           Ponderosa Wind, LLC (100%; Sole Member)
            Saint Solar, LLC (100%; Sole Member)
            Sanford Airport Solar, LLC (100%; Sole Member)
            Soldier Creek Wind, LLC (100%; Sole Member)
            Taylor Creek Solar, LLC (100%; Sole Member)
Mountain Prairie Wind Holdings, LLC (100%; Sole Member)
 Mountain Prairie Wind, LLC (100%; Sole Member)
   Northern Colorado Wind Energy, LLC (100%; Sole Member)
```

```
NextEra Energy Partners Acquisitions, LLC (100%; Sole Member)
 Baldwin Wind Holdings, LLC (100%; Sole Member)
   Baldwin Wind, LLC (100%; Sole Member)
 Bayhawk Wind Portfolio, LLC (100%; Sole Member)
   Bayhawk Wind Holdings, LLC (100%; Sole Member)
     Bayhawk Wind, LLC (100%; Class A Member)
      Cedar Bluff Wind, LLC (100%; Sole Member)
      Golden Hills Wind, LLC (100%; Sole Member)
        Golden Hills Interconnection, LLC (67.6%; Managing
 Golden Plains Funding, LLC (100%; Sole Member)
 Golden West Wind Holdings, LLC (100%; Sole Member)
   Golden West Power Partners, LLC (100%; Class A Member)
 Javelina Wind Funding, LLC (100%; Sole Member)
   Javelina Wind Energy Holdings, LLC (100%; Class A Member)
     Javelina Wind Energy, LLC (100%; Sole Member)
      Javelina Interconnection, LLC (55%; Managing Member)
 Mammoth Plains Wind Project Holdings, LLC (100%; Sole Member)
   Mammoth Plains Wind Project, LLC (100%; Class A Member)
 Meadowlark Wind Holdings, LLC (100%; Sole Member)
   Meadowlark Wind, LLC (100%; Sole Member)
     FPL Energy Stateline Holdings, L.L.C. (100%; Sole Member)
 NEP Renewables Holdings II, LLC (100%; Sole Member)
   NEP Renewables II, LLC (100% Class A; Managing Member)
     Ashtabula Wind II, LLC (100%; Sole Member)
     Ashtabula Wind III, LLC (100%; Sole Member)
     FPL Energy Vansycle L.L.C. (100%; Sole Member)
     Garden Wind, LLC (100%; Sole Member)
     Perrin Ranch Wind, LLC (100%; Sole Member)
     Rosmar Portfolio, LLC (100%; Sole Member)
      Rosmar Holdings, LLC (100% Class C; Member)
        Marshall Solar, LLC (100%; Sole Member)
        Roswell Solar, LLC (100%; Sole Member)
          Roswell Solar Holdings, LLC (100%; Sole Member)
     SSSS Holdings, LLC (100%; Sole Member)
      Silver State South Solar, LLC (49.99%; Managing Member)
        Silver State Solar Power South, LLC (100%; Sole Member)
     Tuscola Bay Wind, LLC (100%; Sole Member)
     White Oak Energy Holdings, LLC (100%; Sole Member)
      White Oak Energy LLC (100%; Sole Member)
 NEP Renewables Holdings, LLC (100%; Sole Member)
   NEP Renewables, LLC (100% Class A; Managing Member)
     Breckinridge Wind Class A Holdings, LLC (100%; Sole Member)
      Breckinridge Wind Project, LLC (100%; Class A Member)
     Carousel Wind Holdings, LLC (100%; Sole Member)
      Carousel Wind Farm, LLC (100%; Class A Member)
     Monarch Wind Holdings, LLC (100%; Sole Member)
      Monarch Wind, LLC (100%; Class A Member)
        Javelina Wind Holdings II, LLC (100%; Sole Member)
          Javelina Wind Energy II, LLC (100%; Sole Member)
```

```
Javelina Interconnection, LLC (45%; Member)
        Rush Springs Wind Energy, LLC (100%; Sole Member)
     Mountain View Solar Holdings, LLC (100%; Sole Member)
      Mountain View Solar, LLC (100%; Sole Member)
     Pacific Plains Wind Class A Holdings, LLC (100%; Sole
     Member)
      Pacific Plains Wind, LLC (100%; Class A Member)
        Cottonwood Wind Project Holdings, LLC (100%; Sole Member)
          Cottonwood Wind Project, LLC (100%; Sole Member)
        Golden Hills North Wind, LLC (100%; Sole Member)
          Golden Hills Interconnection, LLC (32.4%; Member)
        NextEra Energy Bluff Point, LLC (100%; Sole Member)
     Palomino Wind Holdings, LLC (100%; Sole Member)
      Palomino Wind, LLC (100%; Class A Member)
        Kingman Wind Energy I, LLC (100%; Sole Member)
        Kingman Wind Energy II, LLC (100%; Sole Member)
        Prairie View Wind Holdings, LLC (100%; Sole Member)
          Ninnescah Wind Energy LLC (100%; Sole Member)
 NextEra Desert Sunlight Holdings, LLC (99.8%; Member)
   Desert Sunlight Investment Holdings, LLC (50%; Managing
   Member)
     Desert Sunlight Holdings, LLC (100%; Sole Member)
      Desert Sunlight 250, LLC (100%; Sole Member)
      Desert Sunlight 300, LLC (100%; Sole Member)
 Nokota Wind Holdings, LLC (100%; Sole Member)
   Nokota Wind, LLC (100%; Class A Member)
     Brady Wind II, LLC (100%; Sole Member)
      Brady Interconnection, LLC (50%; Member)
     Brady Wind, LLC (100%; Sole Member)
      Brady Interconnection, LLC (50%; Managing Member)
 Seiling Wind Investments, LLC (100%; Sole Member)
   Seiling Wind Holdings, LLC (100%; Sole Member)
     Seiling Wind Portfolio, LLC (100%; Class A Member)
      Seiling Wind II, LLC (100%; Sole Member)
        Seiling Wind Interconnection Services, LLC (33%; Member)
      Seiling Wind, LLC (100%; Sole Member)
        Seiling Wind Interconnection Services, LLC (67%; Managing
        Member)
NextEra Energy Partners Constructors, LLC (100%; Sole Member)
NextEra Energy Partners Solar Acquisitions, LLC (100%; Sole
 Adelanto CA II, LLC (100%; Sole Member)
   Adelanto Solar Funding, LLC (50.01%; Member)
     Adelanto Solar Holdings, LLC (100%; Sole Member)
      Adelanto Solar II, LLC (100%; Sole Member)
      Adelanto Solar, LLC (100%; Sole Member)
 McCoy CA II, LLC (100%; Sole Member)
   McCoy Solar Holdings, LLC (50.01%; Member)
     McCoy Solar Funding, LLC (100%; Sole Member)
      McCoy Solar, LLC (100%; Sole Member)
        NextEra Desert Center Blythe, LLC (50%; Member)
NextEra Energy Partners Ventures, LLC (100%; Sole Member)
 NEP DC Holdings, LLC (100%; Sole Member)
```

```
Dos Caminos, LLC (50%; Member)
     NET Holdings Management, LLC (100%; Sole Member)
     NextEra Energy Partners Pipelines Holdings, LLC (100%; Sole
     Member)
      NextEra Energy Partners Pipelines, LLC (100% Class A; Managing
        Meade Pipeline Investment Holdings, LLC (100%; Sole Member)
          Meade Pipeline Investment, LLC (100%; Sole Member)
           Meade Pipeline Co LLC (75%; Managing Member)
           Redwood Meade Pipeline, LLC (100%; Sole Member)
             Redwood Midstream, LLC (90%; Managing Member)
               Redwood Meade Midstream MPC, LLC (100%; Sole Member)
                Meade Pipeline Co LLC (15%; Member)
               River Road Interests LLC (100%; Sole Member)
                Meade Pipeline Co LLC (10%; Member)
           Redwood Midstream, LLC (10%; Member)
             Redwood Meade Midstream MPC, LLC (100%; Sole Member)
               Meade Pipeline Co LLC (15%; Member)
             River Road Interests LLC (100%; Sole Member)
               Meade Pipeline Co LLC (10%; Member)
     South Texas Midstream Holdings, LLC (100%; Sole Member)
      South Texas Midstream, LLC (100% Class A; Managing Member)
        NET Midstream, LLC (100%; Sole Member)
          NET General Partners, LLC (100%; Sole Member)
            Eagle Ford Midstream, LP (0.1%; General Partner)
            LaSalle Pipeline, LP (0.1%; General Partner)
           Mission Natural Gas Company, LP (0.1%; General Partner)
           Mission Valley Pipeline Company, LP (0.1%; General
            Partner)
           Monument Pipeline, LP (0.1%; General Partner)
           NET Mexico Pipeline, LP (0.1%; General Partner)
             NET Mexico Pipeline Partners, LLC (90%; Member)
            Red Gate Pipeline, LP (0.1%; General Partner)
            South Shore Pipeline L.P. (0.1%; General Partner)
          NET Pipeline Holdings LLC (100%; Sole Member)
            Eagle Ford Midstream, LP (99.9%; Limited Partner)
            LaSalle Pipeline, LP (99.9%; Limited Partner)
           Mission Natural Gas Company, LP (99.9%; Limited Partner)
           Mission Valley Pipeline Company, LP (99.9%; Limited
            Partner)
           Monument Pipeline, LP (99.9%; Limited Partner)
           NET Mexico Pipeline, LP (99.9%; Limited Partner)
             NET Mexico Pipeline Partners, LLC (90%; Member)
           Red Gate Pipeline, LP (99.9%; Limited Partner)
            South Shore Pipeline L.P. (99.9%; Limited Partner)
   Palo Duro Wind Portfolio, LLC (100%; Sole Member)
     Palo Duro Wind Project Holdings, LLC (100%; Sole Member)
      Palo Duro Wind Energy, LLC (100%; Class A Member)
        Palo Duro Wind Interconnection Services, LLC (88%; Managing
   Shafter Solar Portfolio, LLC (100%; Sole Member)
     Shafter Solar Holdings, LLC (100%; Sole Member)
      Shafter Solar, LLC (100%; Sole Member)
NextEra Energy Operating Partners, LP (Limited Partner)
 NextEra Energy US Partners Holdings, LLC (100%; Sole Member)
```

```
Elk City Wind Holdings, LLC (100%; Sole Member)
Genesis Purchaser Holdings, LLC (100%; Sole Member)
 Genesis Purchaser, LLC (100%; Sole Member)
   Genesis Solar Funding Holdings, LLC (100%; Sole Member)
     Genesis Solar Funding, LLC (100%; Sole Member)
      Genesis Solar Holdings, LLC (31.5131%; Class B Member)
        Elk City Wind, LLC (100%; Sole Member)
        Genesis Solar, LLC (100%; Sole Member)
          NextEra Desert Center Blythe, LLC (50%; Member)
        Golden Plains Class A Holdings, LLC (100%; Sole Member)
          Golden Plains, LLC (100%; Class A Member)
           Baldwin Wind Energy, LLC (100%; Sole Member)
           Northern Colorado Wind Energy Center II, LLC (100%;
           Sole Member)
             Northern Colorado Interconnect, LLC (12.9%; Member)
           Northern Colorado Wind Energy Center, LLC (100%; Sole
             Northern Colorado Interconnect, LLC (87.1%; Managing
             Member)
           Wilmot Energy Center, LLC (100%; Sole Member)
        Pine Brooke Class A Holdings, LLC (40%; Class C Member)
          Pine Brooke, LLC (100%; Class A Member)
           Blue Summit III Wind, LLC (100%; Sole Member)
             Blue Summit Interconnection, LLC (25%; Member)
           Harmony Florida Solar, LLC (100%; Sole Member)
           Ponderosa Wind, LLC (100%; Sole Member)
            Saint Solar, LLC (100%; Sole Member)
            Sanford Airport Solar, LLC (100%; Sole Member)
            Soldier Creek Wind, LLC (100%; Sole Member)
            Taylor Creek Solar, LLC (100%; Sole Member)
      Genesis Solar Holdings, LLC (100%; Class A Member)
        Elk City Wind, LLC (100%; Sole Member)
        Genesis Solar, LLC (100%; Sole Member)
          NextEra Desert Center Blythe, LLC (50%; Member)
        Golden Plains Class A Holdings, LLC (100%; Sole Member)
          Golden Plains, LLC (100%; Class A Member)
            Baldwin Wind Energy, LLC (100%; Sole Member)
           Northern Colorado Wind Energy Center II, LLC (100%;
            Sole Member)
             Northern Colorado Interconnect, LLC (12.9%; Member)
           Northern Colorado Wind Energy Center, LLC (100%; Sole
           Member)
             Northern Colorado Interconnect, LLC (87.1%; Managing
             Member)
           Wilmot Energy Center, LLC (100%; Sole Member)
        Pine Brooke Class A Holdings, LLC (40%; Class C Member)
          Pine Brooke, LLC (100%; Class A Member)
           Blue Summit III Wind, LLC (100%; Sole Member)
             Blue Summit Interconnection, LLC (25%; Member)
           Harmony Florida Solar, LLC (100%; Sole Member)
           Ponderosa Wind, LLC (100%; Sole Member)
```

```
Saint Solar, LLC (100%; Sole Member)
            Sanford Airport Solar, LLC (100%; Sole Member)
            Soldier Creek Wind, LLC (100%; Sole Member)
            Taylor Creek Solar, LLC (100%; Sole Member)
Mountain Prairie Wind Holdings, LLC (100%; Sole Member)
 Mountain Prairie Wind, LLC (100%; Sole Member)
   Northern Colorado Wind Energy, LLC (100%; Sole Member)
NextEra Energy Partners Acquisitions, LLC (100%; Sole Member)
 Baldwin Wind Holdings, LLC (100%; Sole Member)
   Baldwin Wind, LLC (100%; Sole Member)
 Bayhawk Wind Portfolio, LLC (100%; Sole Member)
   Bayhawk Wind Holdings, LLC (100%; Sole Member)
     Bayhawk Wind, LLC (100%; Class A Member)
      Cedar Bluff Wind, LLC (100%; Sole Member)
      Golden Hills Wind, LLC (100%; Sole Member)
        Golden Hills Interconnection, LLC (67.6%; Managing
 Golden Plains Funding, LLC (100%; Sole Member)
 Golden West Wind Holdings, LLC (100%; Sole Member)
   Golden West Power Partners, LLC (100%; Class A Member)
 Javelina Wind Funding, LLC (100%; Sole Member)
   Javelina Wind Energy Holdings, LLC (100%; Class A Member)
     Javelina Wind Energy, LLC (100%; Sole Member)
      Javelina Interconnection, LLC (55%; Managing Member)
 Mammoth Plains Wind Project Holdings, LLC (100%; Sole Member)
   Mammoth Plains Wind Project, LLC (100%; Class A Member)
 Meadowlark Wind Holdings, LLC (100%; Sole Member)
   Meadowlark Wind, LLC (100%; Sole Member)
     FPL Energy Stateline Holdings, L.L.C. (100%; Sole Member)
 NEP Renewables Holdings II, LLC (100%; Sole Member)
   NEP Renewables II, LLC (100% Class A; Managing Member)
     Ashtabula Wind II, LLC (100%; Sole Member)
     Ashtabula Wind III, LLC (100%; Sole Member)
     FPL Energy Vansycle L.L.C. (100%; Sole Member)
     Garden Wind, LLC (100%; Sole Member)
     Perrin Ranch Wind, LLC (100%; Sole Member)
     Rosmar Portfolio, LLC (100%; Sole Member)
      Rosmar Holdings, LLC (100% Class C; Member)
        Marshall Solar, LLC (100%; Sole Member)
        Roswell Solar, LLC (100%; Sole Member)
          Roswell Solar Holdings, LLC (100%; Sole Member)
     SSSS Holdings, LLC (100%; Sole Member)
      Silver State South Solar, LLC (49.99%; Managing Member)
        Silver State Solar Power South, LLC (100%; Sole Member)
     Tuscola Bay Wind, LLC (100%; Sole Member)
     White Oak Energy Holdings, LLC (100%; Sole Member)
      White Oak Energy LLC (100%; Sole Member)
 NEP Renewables Holdings, LLC (100%; Sole Member)
   NEP Renewables, LLC (100% Class A; Managing Member)
     Breckinridge Wind Class A Holdings, LLC (100%; Sole Member)
```

```
Breckinridge Wind Project, LLC (100%; Class A Member)
     Carousel Wind Holdings, LLC (100%; Sole Member)
      Carousel Wind Farm, LLC (100%; Class A Member)
     Monarch Wind Holdings, LLC (100%; Sole Member)
      Monarch Wind, LLC (100%; Class A Member)
        Javelina Wind Holdings II, LLC (100%; Sole Member)
          Javelina Wind Energy II, LLC (100%; Sole Member)
            Javelina Interconnection, LLC (45%; Member)
        Rush Springs Wind Energy, LLC (100%; Sole Member)
     Mountain View Solar Holdings, LLC (100%; Sole Member)
      Mountain View Solar, LLC (100%; Sole Member)
     Pacific Plains Wind Class A Holdings, LLC (100%; Sole
     Member)
      Pacific Plains Wind, LLC (100%; Class A Member)
        Cottonwood Wind Project Holdings, LLC (100%; Sole Member)
          Cottonwood Wind Project, LLC (100%; Sole Member)
        Golden Hills North Wind, LLC (100%; Sole Member)
          Golden Hills Interconnection, LLC (32.4%; Member)
        NextEra Energy Bluff Point, LLC (100%; Sole Member)
     Palomino Wind Holdings, LLC (100%; Sole Member)
      Palomino Wind, LLC (100%; Class A Member)
        Kingman Wind Energy I, LLC (100%; Sole Member)
        Kingman Wind Energy II, LLC (100%; Sole Member)
        Prairie View Wind Holdings, LLC (100%; Sole Member)
          Ninnescah Wind Energy LLC (100%; Sole Member)
 NextEra Desert Sunlight Holdings, LLC (99.8%; Member)
   Desert Sunlight Investment Holdings, LLC (50%; Managing
   Member)
     Desert Sunlight Holdings, LLC (100%; Sole Member)
      Desert Sunlight 250, LLC (100%; Sole Member)
      Desert Sunlight 300, LLC (100%; Sole Member)
 Nokota Wind Holdings, LLC (100%; Sole Member)
   Nokota Wind, LLC (100%; Class A Member)
     Brady Wind II, LLC (100%; Sole Member)
      Brady Interconnection, LLC (50%; Member)
     Brady Wind, LLC (100%; Sole Member)
      Brady Interconnection, LLC (50%; Managing Member)
 Seiling Wind Investments, LLC (100%; Sole Member)
   Seiling Wind Holdings, LLC (100%; Sole Member)
     Seiling Wind Portfolio, LLC (100%; Class A Member)
      Seiling Wind II, LLC (100%; Sole Member)
        Seiling Wind Interconnection Services, LLC (33%; Member)
      Seiling Wind, LLC (100%; Sole Member)
        Seiling Wind Interconnection Services, LLC (67%; Managing
        Member)
NextEra Energy Partners Constructors, LLC (100%; Sole Member)
NextEra Energy Partners Solar Acquisitions, LLC (100%; Sole
Member)
 Adelanto CA II, LLC (100%; Sole Member)
   Adelanto Solar Funding, LLC (50.01%; Member)
     Adelanto Solar Holdings, LLC (100%; Sole Member)
      Adelanto Solar II, LLC (100%; Sole Member)
      Adelanto Solar, LLC (100%; Sole Member)
```

```
McCoy CA II, LLC (100%; Sole Member)
   McCoy Solar Holdings, LLC (50.01%; Member)
     McCoy Solar Funding, LLC (100%; Sole Member)
      McCoy Solar, LLC (100%; Sole Member)
        NextEra Desert Center Blythe, LLC (50%; Member)
NextEra Energy Partners Ventures, LLC (100%; Sole Member)
 NEP DC Holdings, LLC (100%; Sole Member)
   Dos Caminos, LLC (50%; Member)
 NET Holdings Management, LLC (100%; Sole Member)
 NextEra Energy Partners Pipelines Holdings, LLC (100%; Sole
 Member)
   NextEra Energy Partners Pipelines, LLC (100% Class A; Managing
     Meade Pipeline Investment Holdings, LLC (100%; Sole Member)
      Meade Pipeline Investment, LLC (100%; Sole Member)
        Meade Pipeline Co LLC (75%; Managing Member)
        Redwood Meade Pipeline, LLC (100%; Sole Member)
          Redwood Midstream, LLC (90%; Managing Member)
           Redwood Meade Midstream MPC, LLC (100%; Sole Member)
             Meade Pipeline Co LLC (15%; Member)
           River Road Interests LLC (100%; Sole Member)
             Meade Pipeline Co LLC (10%; Member)
        Redwood Midstream, LLC (10%; Member)
          Redwood Meade Midstream MPC, LLC (100%; Sole Member)
           Meade Pipeline Co LLC (15%; Member)
          River Road Interests LLC (100%; Sole Member)
           Meade Pipeline Co LLC (10%; Member)
 South Texas Midstream Holdings, LLC (100%; Sole Member)
   South Texas Midstream, LLC (100% Class A; Managing Member)
     NET Midstream, LLC (100%; Sole Member)
      NET General Partners, LLC (100%; Sole Member)
        Eagle Ford Midstream, LP (0.1%; General Partner)
        LaSalle Pipeline, LP (0.1%; General Partner)
        Mission Natural Gas Company, LP (0.1%; General Partner)
        Mission Valley Pipeline Company, LP (0.1%; General
        Partner)
        Monument Pipeline, LP (0.1%; General Partner)
        NET Mexico Pipeline, LP (0.1%; General Partner)
          NET Mexico Pipeline Partners, LLC (90%; Member)
        Red Gate Pipeline, LP (0.1%; General Partner)
        South Shore Pipeline L.P. (0.1%; General Partner)
      NET Pipeline Holdings LLC (100%; Sole Member)
        Eagle Ford Midstream, LP (99.9%; Limited Partner)
        LaSalle Pipeline, LP (99.9%; Limited Partner)
        Mission Natural Gas Company, LP (99.9%; Limited Partner)
        Mission Valley Pipeline Company, LP (99.9%; Limited
        Partner)
        Monument Pipeline, LP (99.9%; Limited Partner)
        NET Mexico Pipeline, LP (99.9%; Limited Partner)
          NET Mexico Pipeline Partners, LLC (90%; Member)
        Red Gate Pipeline, LP (99.9%; Limited Partner)
        South Shore Pipeline L.P. (99.9%; Limited Partner)
Palo Duro Wind Portfolio, LLC (100%; Sole Member)
 Palo Duro Wind Project Holdings, LLC (100%; Sole Member)
   Palo Duro Wind Energy, LLC (100%; Class A Member)
```

```
Palo Duro Wind Interconnection Services, LLC (88%; Managing
            Member)
       Shafter Solar Portfolio, LLC (100%; Sole Member)
        Shafter Solar Holdings, LLC (100%; Sole Member)
          Shafter Solar, LLC (100%; Sole Member)
NextEra Energy Management Partners GP, LLC (100%; Sole Member)
 NextEra Energy Management Partners, LP (100%; General Partner)
   NextEra Energy Partners GP, Inc. (100%; Shareholder)
     NextEra Energy Partners, LP (100%; General Partner)
      NextEra Energy Operating Partners GP, LLC (100%; Sole Member)
        NextEra Energy Operating Partners, LP (100%; General Partner)
          NextEra Energy US Partners Holdings, LLC (100%; Sole Member)
            Elk City Wind Holdings, LLC (100%; Sole Member)
            Genesis Purchaser Holdings, LLC (100%; Sole Member)
             Genesis Purchaser, LLC (100%; Sole Member)
               Genesis Solar Funding Holdings, LLC (100%; Sole Member)
                 Genesis Solar Funding, LLC (100%; Sole Member)
                  Genesis Solar Holdings, LLC (31.5131%; Class B Member)
                    Elk City Wind, LLC (100%; Sole Member)
                    Genesis Solar, LLC (100%; Sole Member)
                      NextEra Desert Center Blythe, LLC (50%; Member)
                    Golden Plains Class A Holdings, LLC (100%; Sole
                    Member)
                      Golden Plains, LLC (100%; Class A Member)
                       Baldwin Wind Energy, LLC (100%; Sole Member)
                       Northern Colorado Wind Energy Center II, LLC
                        (100%; Sole Member)
                         Northern Colorado Interconnect, LLC (12.9%;
                       Northern Colorado Wind Energy Center, LLC (100%;
                       Sole Member)
                         Northern Colorado Interconnect, LLC (87.1%;
                         Managing Member)
                       Wilmot Energy Center, LLC (100%; Sole Member)
                    Pine Brooke Class A Holdings, LLC (40%; Class C
                    Member)
                      Pine Brooke, LLC (100%; Class A Member)
                       Blue Summit III Wind, LLC (100%; Sole Member)
                         Blue Summit Interconnection, LLC (25%; Member)
                       Harmony Florida Solar, LLC (100%; Sole Member)
                       Ponderosa Wind, LLC (100%; Sole Member)
                       Saint Solar, LLC (100%; Sole Member)
                       Sanford Airport Solar, LLC (100%; Sole Member)
                       Soldier Creek Wind, LLC (100%; Sole Member)
                       Taylor Creek Solar, LLC (100%; Sole Member)
                  Genesis Solar Holdings, LLC (100%; Class A Member)
                    Elk City Wind, LLC (100%; Sole Member)
                    Genesis Solar, LLC (100%; Sole Member)
                      NextEra Desert Center Blythe, LLC (50%; Member)
                    Golden Plains Class A Holdings, LLC (100%; Sole
                    Member)
                      Golden Plains, LLC (100%; Class A Member)
                       Baldwin Wind Energy, LLC (100%; Sole Member)
```

```
Northern Colorado Wind Energy Center II, LLC
            (100%; Sole Member)
             Northern Colorado Interconnect, LLC (12.9%;
           Northern Colorado Wind Energy Center, LLC (100%;
           Sole Member)
             Northern Colorado Interconnect, LLC (87.1%;
             Managing Member)
           Wilmot Energy Center, LLC (100%; Sole Member)
        Pine Brooke Class A Holdings, LLC (40%; Class C
        Member)
          Pine Brooke, LLC (100%; Class A Member)
           Blue Summit III Wind, LLC (100%; Sole Member)
             Blue Summit Interconnection, LLC (25%; Member)
           Harmony Florida Solar, LLC (100%; Sole Member)
           Ponderosa Wind, LLC (100%; Sole Member)
           Saint Solar, LLC (100%; Sole Member)
           Sanford Airport Solar, LLC (100%; Sole Member)
           Soldier Creek Wind, LLC (100%; Sole Member)
           Taylor Creek Solar, LLC (100%; Sole Member)
Mountain Prairie Wind Holdings, LLC (100%; Sole Member)
 Mountain Prairie Wind, LLC (100%; Sole Member)
   Northern Colorado Wind Energy, LLC (100%; Sole Member)
NextEra Energy Partners Acquisitions, LLC (100%; Sole
Member)
 Baldwin Wind Holdings, LLC (100%; Sole Member)
   Baldwin Wind, LLC (100%; Sole Member)
 Bayhawk Wind Portfolio, LLC (100%; Sole Member)
   Bayhawk Wind Holdings, LLC (100%; Sole Member)
     Bayhawk Wind, LLC (100%; Class A Member)
      Cedar Bluff Wind, LLC (100%; Sole Member)
      Golden Hills Wind, LLC (100%; Sole Member)
        Golden Hills Interconnection, LLC (67.6%; Managing
        Member)
 Golden Plains Funding, LLC (100%; Sole Member)
 Golden West Wind Holdings, LLC (100%; Sole Member)
   Golden West Power Partners, LLC (100%; Class A Member)
 Javelina Wind Funding, LLC (100%; Sole Member)
   Javelina Wind Energy Holdings, LLC (100%; Class A Member)
     Javelina Wind Energy, LLC (100%; Sole Member)
      Javelina Interconnection, LLC (55%; Managing Member)
 Mammoth Plains Wind Project Holdings, LLC (100%; Sole
   Mammoth Plains Wind Project, LLC (100%; Class A Member)
 Meadowlark Wind Holdings, LLC (100%; Sole Member)
   Meadowlark Wind, LLC (100%; Sole Member)
     FPL Energy Stateline Holdings, L.L.C. (100%; Sole
     Member)
 NEP Renewables Holdings II, LLC (100%; Sole Member)
   NEP Renewables II, LLC (100% Class A; Managing Member)
     Ashtabula Wind II, LLC (100%; Sole Member)
     Ashtabula Wind III, LLC (100%; Sole Member)
     FPL Energy Vansycle L.L.C. (100%; Sole Member)
```

```
Garden Wind, LLC (100%; Sole Member)
   Perrin Ranch Wind, LLC (100%; Sole Member)
   Rosmar Portfolio, LLC (100%; Sole Member)
    Rosmar Holdings, LLC (100% Class C; Member)
      Marshall Solar, LLC (100%; Sole Member)
      Roswell Solar, LLC (100%; Sole Member)
        Roswell Solar Holdings, LLC (100%; Sole Member)
   SSSS Holdings, LLC (100%; Sole Member)
     Silver State South Solar, LLC (49.99%; Managing
    Member)
      Silver State Solar Power South, LLC (100%; Sole
      Member)
   Tuscola Bay Wind, LLC (100%; Sole Member)
   White Oak Energy Holdings, LLC (100%; Sole Member)
    White Oak Energy LLC (100%; Sole Member)
NEP Renewables Holdings, LLC (100%; Sole Member)
 NEP Renewables, LLC (100% Class A; Managing Member)
   Breckinridge Wind Class A Holdings, LLC (100%; Sole
    Breckinridge Wind Project, LLC (100%; Class A Member)
   Carousel Wind Holdings, LLC (100%; Sole Member)
     Carousel Wind Farm, LLC (100%; Class A Member)
   Monarch Wind Holdings, LLC (100%; Sole Member)
    Monarch Wind, LLC (100%; Class A Member)
      Javelina Wind Holdings II, LLC (100%; Sole Member)
        Javelina Wind Energy II, LLC (100%; Sole Member)
          Javelina Interconnection, LLC (45%; Member)
      Rush Springs Wind Energy, LLC (100%; Sole Member)
   Mountain View Solar Holdings, LLC (100%; Sole Member)
    Mountain View Solar, LLC (100%; Sole Member)
   Pacific Plains Wind Class A Holdings, LLC (100%; Sole
   Member)
    Pacific Plains Wind, LLC (100%; Class A
    Member)
      Cottonwood Wind Project Holdings, LLC (100%; Sole
        Cottonwood Wind Project, LLC (100%; Sole Member)
      Golden Hills North Wind, LLC (100%; Sole Member)
        Golden Hills Interconnection, LLC (32.4%; Member)
      NextEra Energy Bluff Point, LLC (100%; Sole Member)
   Palomino Wind Holdings, LLC (100%; Sole Member)
     Palomino Wind, LLC (100%; Class A Member)
      Kingman Wind Energy I, LLC (100%; Sole Member)
      Kingman Wind Energy II, LLC (100%; Sole Member)
      Prairie View Wind Holdings, LLC (100%; Sole Member)
        Ninnescah Wind Energy LLC (100%; Sole Member)
NextEra Desert Sunlight Holdings, LLC (99.8%; Member)
 Desert Sunlight Investment Holdings, LLC (50%; Managing
 Member)
   Desert Sunlight Holdings, LLC (100%; Sole Member)
    Desert Sunlight 250, LLC (100%; Sole Member)
    Desert Sunlight 300, LLC (100%; Sole Member)
```

```
Nokota Wind Holdings, LLC (100%; Sole Member)
   Nokota Wind, LLC (100%; Class A Member)
     Brady Wind II, LLC (100%; Sole Member)
      Brady Interconnection, LLC (50%; Member)
     Brady Wind, LLC (100%; Sole Member)
       Brady Interconnection, LLC (50%; Managing Member)
 Seiling Wind Investments, LLC (100%; Sole Member)
   Seiling Wind Holdings, LLC (100%; Sole Member)
     Seiling Wind Portfolio, LLC (100%; Class A Member)
       Seiling Wind II, LLC (100%; Sole Member)
        Seiling Wind Interconnection Services, LLC (33%;
        Member)
       Seiling Wind, LLC (100%; Sole Member)
        Seiling Wind Interconnection Services, LLC (67%;
        Managing Member)
NextEra Energy Partners Constructors, LLC (100%; Sole
Member)
NextEra Energy Partners Solar Acquisitions, LLC (100%; Sole
Member)
 Adelanto CA II, LLC (100%; Sole Member)
   Adelanto Solar Funding, LLC (50.01%; Member)
     Adelanto Solar Holdings, LLC (100%; Sole Member)
       Adelanto Solar II, LLC (100%; Sole Member)
      Adelanto Solar, LLC (100%; Sole Member)
 McCoy CA II, LLC (100%; Sole Member)
   McCoy Solar Holdings, LLC (50.01%; Member)
     McCoy Solar Funding, LLC (100%; Sole Member)
      McCoy Solar, LLC (100%; Sole Member)
        NextEra Desert Center Blythe, LLC (50%; Member)
NextEra Energy Partners Ventures, LLC (100%; Sole Member)
 NEP DC Holdings, LLC (100%; Sole Member)
   Dos Caminos, LLC (50%; Member)
 NET Holdings Management, LLC (100%; Sole Member)
 NextEra Energy Partners Pipelines Holdings, LLC (100%; Sole
 Member)
   NextEra Energy Partners Pipelines, LLC (100% Class A;
   Managing Member)
    Meade Pipeline Investment Holdings, LLC (100%; Sole
     Member)
      Meade Pipeline Investment, LLC (100%; Sole Member)
        Meade Pipeline Co LLC (75%; Managing Member)
        Redwood Meade Pipeline, LLC (100%; Sole Member)
          Redwood Midstream, LLC (90%; Managing Member)
           Redwood Meade Midstream MPC, LLC (100%; Sole
             Meade Pipeline Co LLC (15%; Member)
           River Road Interests LLC (100%; Sole Member)
             Meade Pipeline Co LLC (10%; Member)
        Redwood Midstream, LLC (10%; Member)
          Redwood Meade Midstream MPC, LLC (100%; Sole
          Member)
           Meade Pipeline Co LLC (15%; Member)
          River Road Interests LLC (100%; Sole Member)
           Meade Pipeline Co LLC (10%; Member)
```

```
South Texas Midstream Holdings, LLC (100%; Sole Member)
        South Texas Midstream, LLC (100% Class A; Managing
          NET Midstream, LLC (100%; Sole Member)
           NET General Partners, LLC (100%; Sole Member)
             Eagle Ford Midstream, LP (0.1%; General Partner)
             LaSalle Pipeline, LP (0.1%; General Partner)
             Mission Natural Gas Company, LP (0.1%; General
             Partner)
             Mission Valley Pipeline Company, LP (0.1%; General
             Partner)
             Monument Pipeline, LP (0.1%; General Partner)
             NET Mexico Pipeline, LP (0.1%; General Partner)
               NET Mexico Pipeline Partners, LLC (90%; Member)
             Red Gate Pipeline, LP (0.1%; General Partner)
             South Shore Pipeline L.P. (0.1%; General Partner)
           NET Pipeline Holdings LLC (100%; Sole Member)
             Eagle Ford Midstream, LP (99.9%; Limited Partner)
             LaSalle Pipeline, LP (99.9%; Limited Partner)
             Mission Natural Gas Company, LP (99.9%; Limited
             Partner)
             Mission Valley Pipeline Company, LP (99.9%; Limited
             Partner)
             Monument Pipeline, LP (99.9%; Limited Partner)
             NET Mexico Pipeline, LP (99.9%; Limited Partner)
               NET Mexico Pipeline Partners, LLC (90%; Member)
             Red Gate Pipeline, LP (99.9%; Limited Partner)
             South Shore Pipeline L.P. (99.9%; Limited Partner)
     Palo Duro Wind Portfolio, LLC (100%; Sole Member)
      Palo Duro Wind Project Holdings, LLC (100%; Sole Member)
        Palo Duro Wind Energy, LLC (100%; Class A Member)
          Palo Duro Wind Interconnection Services, LLC (88%;
          Managing Member)
     Shafter Solar Portfolio, LLC (100%; Sole Member)
      Shafter Solar Holdings, LLC (100%; Sole Member)
        Shafter Solar, LLC (100%; Sole Member)
NextEra Energy Operating Partners, LP (Limited Partner)
 NextEra Energy US Partners Holdings, LLC (100%; Sole Member)
   Elk City Wind Holdings, LLC (100%; Sole Member)
   Genesis Purchaser Holdings, LLC (100%; Sole Member)
     Genesis Purchaser, LLC (100%; Sole Member)
      Genesis Solar Funding Holdings, LLC (100%; Sole Member)
        Genesis Solar Funding, LLC (100%; Sole Member)
          Genesis Solar Holdings, LLC (31.5131%; Class B Member)
           Elk City Wind, LLC (100%; Sole Member)
           Genesis Solar, LLC (100%; Sole Member)
             NextEra Desert Center Blythe, LLC (50%; Member)
           Golden Plains Class A Holdings, LLC (100%; Sole
           Member)
             Golden Plains, LLC (100%; Class A Member)
               Baldwin Wind Energy, LLC (100%; Sole Member)
               Northern Colorado Wind Energy Center II, LLC
               (100%; Sole Member)
```

```
Member)
           Northern Colorado Wind Energy Center, LLC (100%;
           Sole Member)
             Northern Colorado Interconnect, LLC (87.1%;
             Managing Member)
           Wilmot Energy Center, LLC (100%; Sole Member)
        Pine Brooke Class A Holdings, LLC (40%; Class C
        Member)
          Pine Brooke, LLC (100%; Class A Member)
           Blue Summit III Wind, LLC (100%; Sole Member)
             Blue Summit Interconnection, LLC (25%; Member)
           Harmony Florida Solar, LLC (100%; Sole Member)
           Ponderosa Wind, LLC (100%; Sole Member)
            Saint Solar, LLC (100%; Sole Member)
            Sanford Airport Solar, LLC (100%; Sole Member)
            Soldier Creek Wind, LLC (100%; Sole Member)
           Taylor Creek Solar, LLC (100%; Sole Member)
      Genesis Solar Holdings, LLC (100%; Class A Member)
        Elk City Wind, LLC (100%; Sole Member)
        Genesis Solar, LLC (100%; Sole Member)
          NextEra Desert Center Blythe, LLC (50%; Member)
        Golden Plains Class A Holdings, LLC (100%; Sole
        Member)
          Golden Plains, LLC (100%; Class A Member)
           Baldwin Wind Energy, LLC (100%; Sole Member)
           Northern Colorado Wind Energy Center II, LLC
            (100%; Sole Member)
             Northern Colorado Interconnect, LLC (12.9%;
             Member)
           Northern Colorado Wind Energy Center, LLC (100%;
           Sole Member)
             Northern Colorado Interconnect, LLC (87.1%;
             Managing Member)
           Wilmot Energy Center, LLC (100%; Sole Member)
        Pine Brooke Class A Holdings, LLC (40%; Class C
        Member)
          Pine Brooke, LLC (100%; Class A Member)
           Blue Summit III Wind, LLC (100%; Sole Member)
             Blue Summit Interconnection, LLC (25%; Member)
           Harmony Florida Solar, LLC (100%; Sole Member)
           Ponderosa Wind, LLC (100%; Sole Member)
           Saint Solar, LLC (100%; Sole Member)
            Sanford Airport Solar, LLC (100%; Sole Member)
           Soldier Creek Wind, LLC (100%; Sole Member)
           Taylor Creek Solar, LLC (100%; Sole Member)
Mountain Prairie Wind Holdings, LLC (100%; Sole Member)
 Mountain Prairie Wind, LLC (100%; Sole Member)
   Northern Colorado Wind Energy, LLC (100%; Sole Member)
NextEra Energy Partners Acquisitions, LLC (100%; Sole Member)
 Baldwin Wind Holdings, LLC (100%; Sole Member)
   Baldwin Wind, LLC (100%; Sole Member)
 Bayhawk Wind Portfolio, LLC (100%; Sole Member)
   Bayhawk Wind Holdings, LLC (100%; Sole Member)
```

Northern Colorado Interconnect, LLC (12.9%;

```
Bayhawk Wind, LLC (100%; Class A Member)
     Cedar Bluff Wind, LLC (100%; Sole Member)
     Golden Hills Wind, LLC (100%; Sole Member)
      Golden Hills Interconnection, LLC (67.6%; Managing
      Member)
Golden Plains Funding, LLC (100%; Sole Member)
Golden West Wind Holdings, LLC (100%; Sole Member)
 Golden West Power Partners, LLC (100%; Class A Member)
Javelina Wind Funding, LLC (100%; Sole Member)
 Javelina Wind Energy Holdings, LLC (100%; Class A Member)
   Javelina Wind Energy, LLC (100%; Sole Member)
     Javelina Interconnection, LLC (55%; Managing Member)
Mammoth Plains Wind Project Holdings, LLC (100%; Sole
 Mammoth Plains Wind Project, LLC (100%; Class A Member)
Meadowlark Wind Holdings, LLC (100%; Sole Member)
 Meadowlark Wind, LLC (100%; Sole Member)
   FPL Energy Stateline Holdings, L.L.C. (100%; Sole Member)
NEP Renewables Holdings II, LLC (100%; Sole Member)
 NEP Renewables II, LLC (100% Class A; Managing Member)
   Ashtabula Wind II, LLC (100%; Sole Member)
   Ashtabula Wind III, LLC (100%; Sole Member)
   FPL Energy Vansycle L.L.C. (100%; Sole Member)
   Garden Wind, LLC (100%; Sole Member)
   Perrin Ranch Wind, LLC (100%; Sole Member)
   Rosmar Portfolio, LLC (100%; Sole Member)
     Rosmar Holdings, LLC (100% Class C; Member)
      Marshall Solar, LLC (100%; Sole Member)
      Roswell Solar, LLC (100%; Sole Member)
        Roswell Solar Holdings, LLC (100%; Sole Member)
   SSSS Holdings, LLC (100%; Sole Member)
     Silver State South Solar, LLC (49.99%; Managing Member)
      Silver State Solar Power South, LLC (100%; Sole
   Tuscola Bay Wind, LLC (100%; Sole Member)
   White Oak Energy Holdings, LLC (100%; Sole Member)
     White Oak Energy LLC (100%; Sole Member)
NEP Renewables Holdings, LLC (100%; Sole Member)
 NEP Renewables, LLC (100% Class A; Managing Member)
   Breckinridge Wind Class A Holdings, LLC (100%; Sole
     Breckinridge Wind Project, LLC (100%; Class A Member)
   Carousel Wind Holdings, LLC (100%; Sole Member)
     Carousel Wind Farm, LLC (100%; Class A Member)
   Monarch Wind Holdings, LLC (100%; Sole Member)
     Monarch Wind, LLC (100%; Class A Member)
      Javelina Wind Holdings II, LLC (100%; Sole Member)
        Javelina Wind Energy II, LLC (100%; Sole Member)
          Javelina Interconnection, LLC (45%; Member)
      Rush Springs Wind Energy, LLC (100%; Sole Member)
```

```
Mountain View Solar Holdings, LLC (100%; Sole Member)
      Mountain View Solar, LLC (100%; Sole Member)
     Pacific Plains Wind Class A Holdings, LLC (100%; Sole
     Member)
      Pacific Plains Wind, LLC (100%; Class A Member)
        Cottonwood Wind Project Holdings, LLC (100%; Sole
        Member)
          Cottonwood Wind Project, LLC (100%; Sole Member)
        Golden Hills North Wind, LLC (100%; Sole Member)
          Golden Hills Interconnection, LLC (32.4%; Member)
        NextEra Energy Bluff Point, LLC (100%; Sole Member)
     Palomino Wind Holdings, LLC (100%; Sole Member)
      Palomino Wind, LLC (100%; Class A Member)
        Kingman Wind Energy I, LLC (100%; Sole Member)
        Kingman Wind Energy II, LLC (100%; Sole Member)
        Prairie View Wind Holdings, LLC (100%; Sole Member)
          Ninnescah Wind Energy LLC (100%; Sole Member)
 NextEra Desert Sunlight Holdings, LLC (99.8%; Member)
   Desert Sunlight Investment Holdings, LLC (50%; Managing
   Member)
     Desert Sunlight Holdings, LLC (100%; Sole Member)
      Desert Sunlight 250, LLC (100%; Sole Member)
      Desert Sunlight 300, LLC (100%; Sole Member)
 Nokota Wind Holdings, LLC (100%; Sole Member)
   Nokota Wind, LLC (100%; Class A Member)
     Brady Wind II, LLC (100%; Sole Member)
      Brady Interconnection, LLC (50%; Member)
     Brady Wind, LLC (100%; Sole Member)
      Brady Interconnection, LLC (50%; Managing Member)
 Seiling Wind Investments, LLC (100%; Sole Member)
   Seiling Wind Holdings, LLC (100%; Sole Member)
     Seiling Wind Portfolio, LLC (100%; Class A Member)
      Seiling Wind II, LLC (100%; Sole Member)
        Seiling Wind Interconnection Services, LLC (33%;
      Seiling Wind, LLC (100%; Sole Member)
        Seiling Wind Interconnection Services, LLC (67%;
        Managing Member)
NextEra Energy Partners Constructors, LLC (100%; Sole Member)
NextEra Energy Partners Solar Acquisitions, LLC (100%; Sole
Member)
 Adelanto CA II, LLC (100%; Sole Member)
   Adelanto Solar Funding, LLC (50.01%; Member)
     Adelanto Solar Holdings, LLC (100%; Sole Member)
      Adelanto Solar II, LLC (100%; Sole Member)
      Adelanto Solar, LLC (100%; Sole Member)
 McCoy CA II, LLC (100%; Sole Member)
   McCoy Solar Holdings, LLC (50.01%; Member)
     McCoy Solar Funding, LLC (100%; Sole Member)
      McCoy Solar, LLC (100%; Sole Member)
        NextEra Desert Center Blythe, LLC (50%; Member)
NextEra Energy Partners Ventures, LLC (100%; Sole Member)
 NEP DC Holdings, LLC (100%; Sole Member)
```

```
Dos Caminos, LLC (50%; Member)
 NET Holdings Management, LLC (100%; Sole Member)
 NextEra Energy Partners Pipelines Holdings, LLC (100%; Sole
 Member)
   NextEra Energy Partners Pipelines, LLC (100% Class A;
   Managing Member)
    Meade Pipeline Investment Holdings, LLC (100%; Sole
    Member)
      Meade Pipeline Investment, LLC (100%; Sole Member)
        Meade Pipeline Co LLC (75%; Managing Member)
        Redwood Meade Pipeline, LLC (100%; Sole Member)
          Redwood Midstream, LLC (90%; Managing Member)
           Redwood Meade Midstream MPC, LLC (100%; Sole
           Member)
             Meade Pipeline Co LLC (15%; Member)
           River Road Interests LLC (100%; Sole Member)
             Meade Pipeline Co LLC (10%; Member)
        Redwood Midstream, LLC (10%; Member)
          Redwood Meade Midstream MPC, LLC (100%; Sole Member)
           Meade Pipeline Co LLC (15%; Member)
         River Road Interests LLC (100%; Sole Member)
           Meade Pipeline Co LLC (10%; Member)
 South Texas Midstream Holdings, LLC (100%; Sole Member)
   South Texas Midstream, LLC (100% Class A; Managing Member)
    NET Midstream, LLC (100%; Sole Member)
      NET General Partners, LLC (100%; Sole Member)
        Eagle Ford Midstream, LP (0.1%; General Partner)
        LaSalle Pipeline, LP (0.1%; General Partner)
        Mission Natural Gas Company, LP (0.1%; General
        Partner)
        Mission Valley Pipeline Company, LP (0.1%; General
        Partner)
        Monument Pipeline, LP (0.1%; General Partner)
        NET Mexico Pipeline, LP (0.1%; General Partner)
         NET Mexico Pipeline Partners, LLC (90%; Member)
        Red Gate Pipeline, LP (0.1%; General Partner)
        South Shore Pipeline L.P. (0.1%; General Partner)
      NET Pipeline Holdings LLC (100%; Sole Member)
        Eagle Ford Midstream, LP (99.9%; Limited Partner)
        LaSalle Pipeline, LP (99.9%; Limited Partner)
        Mission Natural Gas Company, LP (99.9%; Limited
        Mission Valley Pipeline Company, LP (99.9%; Limited
        Partner)
        Monument Pipeline, LP (99.9%; Limited Partner)
        NET Mexico Pipeline, LP (99.9%; Limited Partner)
         NET Mexico Pipeline Partners, LLC (90%; Member)
        Red Gate Pipeline, LP (99.9%; Limited Partner)
        South Shore Pipeline L.P. (99.9%; Limited Partner)
Palo Duro Wind Portfolio, LLC (100%; Sole Member)
 Palo Duro Wind Project Holdings, LLC (100%; Sole Member)
   Palo Duro Wind Energy, LLC (100%; Class A Member)
     Palo Duro Wind Interconnection Services, LLC (88%;
```

Managing Member)

```
Shafter Solar Portfolio, LLC (100%; Sole Member)
     Shafter Solar Holdings, LLC (100%; Sole Member)
       Shafter Solar, LLC (100%; Sole Member)
NextEra Energy Operating Partners, LP (Limited Partner)
 NextEra Energy US Partners Holdings, LLC (100%; Sole Member)
   Elk City Wind Holdings, LLC (100%; Sole Member)
   Genesis Purchaser Holdings, LLC (100%; Sole Member)
     Genesis Purchaser, LLC (100%; Sole Member)
       Genesis Solar Funding Holdings, LLC (100%; Sole Member)
        Genesis Solar Funding, LLC (100%; Sole Member)
          Genesis Solar Holdings, LLC (31.5131%; Class B Member)
           Elk City Wind, LLC (100%; Sole Member)
           Genesis Solar, LLC (100%; Sole Member)
             NextEra Desert Center Blythe, LLC (50%; Member)
           Golden Plains Class A Holdings, LLC (100%; Sole
             Golden Plains, LLC (100%; Class A Member)
               Baldwin Wind Energy, LLC (100%; Sole Member)
               Northern Colorado Wind Energy Center II, LLC
               (100%; Sole Member)
                 Northern Colorado Interconnect, LLC (12.9%;
                 Member)
               Northern Colorado Wind Energy Center, LLC (100%;
               Sole Member)
                 Northern Colorado Interconnect, LLC (87.1%;
                 Managing Member)
               Wilmot Energy Center, LLC (100%; Sole Member)
           Pine Brooke Class A Holdings, LLC (40%; Class C
           Member)
             Pine Brooke, LLC (100%; Class A Member)
               Blue Summit III Wind, LLC (100%; Sole Member)
                 Blue Summit Interconnection, LLC (25%; Member)
               Harmony Florida Solar, LLC (100%; Sole Member)
               Ponderosa Wind, LLC (100%; Sole Member)
               Saint Solar, LLC (100%; Sole Member)
               Sanford Airport Solar, LLC (100%; Sole Member)
               Soldier Creek Wind, LLC (100%; Sole Member)
               Taylor Creek Solar, LLC (100%; Sole Member)
          Genesis Solar Holdings, LLC (100%; Class A Member)
           Elk City Wind, LLC (100%; Sole Member)
           Genesis Solar, LLC (100%; Sole Member)
             NextEra Desert Center Blythe, LLC (50%; Member)
           Golden Plains Class A Holdings, LLC (100%; Sole
           Member)
             Golden Plains, LLC (100%; Class A Member)
               Baldwin Wind Energy, LLC (100%; Sole Member)
               Northern Colorado Wind Energy Center II, LLC
               (100%; Sole Member)
                 Northern Colorado Interconnect, LLC (12.9%;
               Northern Colorado Wind Energy Center, LLC (100\%)
               Sole Member)
                 Northern Colorado Interconnect, LLC (87.1%;
                 Managing Member)
```

```
Wilmot Energy Center, LLC (100%; Sole Member)
        Pine Brooke Class A Holdings, LLC (40%; Class C
        Member)
          Pine Brooke, LLC (100%; Class A Member)
           Blue Summit III Wind, LLC (100%; Sole Member)
             Blue Summit Interconnection, LLC (25%; Member)
           Harmony Florida Solar, LLC (100%; Sole Member)
           Ponderosa Wind, LLC (100%; Sole Member)
           Saint Solar, LLC (100%; Sole Member)
           Sanford Airport Solar, LLC (100%; Sole Member)
            Soldier Creek Wind, LLC (100%; Sole Member)
           Taylor Creek Solar, LLC (100%; Sole Member)
Mountain Prairie Wind Holdings, LLC (100%; Sole Member)
 Mountain Prairie Wind, LLC (100%; Sole Member)
   Northern Colorado Wind Energy, LLC (100%; Sole Member)
NextEra Energy Partners Acquisitions, LLC (100%; Sole Member)
 Baldwin Wind Holdings, LLC (100%; Sole Member)
   Baldwin Wind, LLC (100%; Sole Member)
 Bayhawk Wind Portfolio, LLC (100%; Sole Member)
   Bayhawk Wind Holdings, LLC (100%; Sole Member)
     Bayhawk Wind, LLC (100%; Class A Member)
      Cedar Bluff Wind, LLC (100%; Sole Member)
      Golden Hills Wind, LLC (100%; Sole Member)
        Golden Hills Interconnection, LLC (67.6%; Managing
        Member)
 Golden Plains Funding, LLC (100%; Sole Member)
 Golden West Wind Holdings, LLC (100%; Sole Member)
   Golden West Power Partners, LLC (100%; Class A Member)
 Javelina Wind Funding, LLC (100%; Sole Member)
   Javelina Wind Energy Holdings, LLC (100%; Class A Member)
     Javelina Wind Energy, LLC (100%; Sole Member)
      Javelina Interconnection, LLC (55%; Managing Member)
 Mammoth Plains Wind Project Holdings, LLC (100%; Sole
 Member)
   Mammoth Plains Wind Project, LLC (100%; Class A Member)
 Meadowlark Wind Holdings, LLC (100%; Sole Member)
   Meadowlark Wind, LLC (100%; Sole Member)
     FPL Energy Stateline Holdings, L.L.C. (100%; Sole Member)
 NEP Renewables Holdings II, LLC (100%; Sole Member)
   NEP Renewables II, LLC (100% Class A; Managing Member)
     Ashtabula Wind II, LLC (100%; Sole Member)
     Ashtabula Wind III, LLC (100%; Sole Member)
     FPL Energy Vansycle L.L.C. (100%; Sole Member)
     Garden Wind, LLC (100%; Sole Member)
     Perrin Ranch Wind, LLC (100%; Sole Member)
     Rosmar Portfolio, LLC (100%; Sole Member)
      Rosmar Holdings, LLC (100% Class C; Member)
        Marshall Solar, LLC (100%; Sole Member)
        Roswell Solar, LLC (100%; Sole Member)
          Roswell Solar Holdings, LLC (100%; Sole Member)
     SSSS Holdings, LLC (100%; Sole Member)
      Silver State South Solar, LLC (49.99%; Managing Member)
```

```
Silver State Solar Power South, LLC (100%; Sole
      Member)
   Tuscola Bay Wind, LLC (100%; Sole Member)
   White Oak Energy Holdings, LLC (100%; Sole Member)
     White Oak Energy LLC (100%; Sole Member)
NEP Renewables Holdings, LLC (100%; Sole Member)
 NEP Renewables, LLC (100% Class A; Managing Member)
   Breckinridge Wind Class A Holdings, LLC (100%; Sole
   Member)
     Breckinridge Wind Project, LLC (100%; Class A Member)
   Carousel Wind Holdings, LLC (100%; Sole Member)
     Carousel Wind Farm, LLC (100%; Class A
     Member)
   Monarch Wind Holdings, LLC (100%; Sole Member)
     Monarch Wind, LLC (100%; Class A Member)
      Javelina Wind Holdings II, LLC (100%; Sole Member)
        Javelina Wind Energy II, LLC (100%; Sole Member)
          Javelina Interconnection, LLC (45%; Member)
      Rush Springs Wind Energy, LLC (100%; Sole Member)
   Mountain View Solar Holdings, LLC (100%; Sole Member)
     Mountain View Solar, LLC (100%; Sole Member)
   Pacific Plains Wind Class A Holdings, LLC (100%; Sole
   Member)
     Pacific Plains Wind, LLC (100%; Class A Member)
      Cottonwood Wind Project Holdings, LLC (100%; Sole
      Member)
        Cottonwood Wind Project, LLC (100%; Sole Member)
      Golden Hills North Wind, LLC (100%; Sole Member)
        Golden Hills Interconnection, LLC (32.4%; Member)
      NextEra Energy Bluff Point, LLC (100%; Sole Member)
   Palomino Wind Holdings, LLC (100%; Sole Member)
     Palomino Wind, LLC (100%; Class A Member)
      Kingman Wind Energy I, LLC (100%; Sole Member)
      Kingman Wind Energy II, LLC (100%; Sole Member)
      Prairie View Wind Holdings, LLC (100%; Sole Member)
        Ninnescah Wind Energy LLC (100%; Sole Member)
NextEra Desert Sunlight Holdings, LLC (99.8%; Member)
 Desert Sunlight Investment Holdings, LLC (50%; Managing
 Member)
   Desert Sunlight Holdings, LLC (100%; Sole Member)
     Desert Sunlight 250, LLC (100%; Sole Member)
     Desert Sunlight 300, LLC (100%; Sole Member)
Nokota Wind Holdings, LLC (100%; Sole Member)
 Nokota Wind, LLC (100%; Class A Member)
   Brady Wind II, LLC (100%; Sole Member)
     Brady Interconnection, LLC (50%; Member)
   Brady Wind, LLC (100%; Sole Member)
     Brady Interconnection, LLC (50%; Managing Member)
Seiling Wind Investments, LLC (100%; Sole Member)
 Seiling Wind Holdings, LLC (100%; Sole Member)
   Seiling Wind Portfolio, LLC (100%; Class A Member)
     Seiling Wind II, LLC (100%; Sole Member)
```

```
Seiling Wind Interconnection Services, LLC (33%;
        Member)
      Seiling Wind, LLC (100%; Sole Member)
        Seiling Wind Interconnection Services, LLC (67%;
        Managing Member)
NextEra Energy Partners Constructors, LLC (100%; Sole Member)
NextEra Energy Partners Solar Acquisitions, LLC (100%; Sole
Member)
 Adelanto CA II, LLC (100%; Sole Member)
   Adelanto Solar Funding, LLC (50.01%; Member)
     Adelanto Solar Holdings, LLC (100%; Sole Member)
      Adelanto Solar II, LLC (100%; Sole Member)
      Adelanto Solar, LLC (100%; Sole Member)
 McCoy CA II, LLC (100%; Sole Member)
   McCoy Solar Holdings, LLC (50.01%; Member)
     McCoy Solar Funding, LLC (100%; Sole Member)
      McCoy Solar, LLC (100%; Sole Member)
        NextEra Desert Center Blythe, LLC (50%; Member)
NextEra Energy Partners Ventures, LLC (100%; Sole Member)
 NEP DC Holdings, LLC (100%; Sole Member)
   Dos Caminos, LLC (50%; Member)
 NET Holdings Management, LLC (100%; Sole Member)
 NextEra Energy Partners Pipelines Holdings, LLC (100%; Sole
 Member)
   NextEra Energy Partners Pipelines, LLC (100% Class A;
   Managing Member)
    Meade Pipeline Investment Holdings, LLC (100%; Sole
     Member)
      Meade Pipeline Investment, LLC (100%; Sole Member)
        Meade Pipeline Co LLC (75%; Managing Member)
        Redwood Meade Pipeline, LLC (100%; Sole Member)
          Redwood Midstream, LLC (90%; Managing Member)
           Redwood Meade Midstream MPC, LLC (100%; Sole
           Member)
             Meade Pipeline Co LLC (15%; Member)
           River Road Interests LLC (100%; Sole Member)
             Meade Pipeline Co LLC (10%; Member)
        Redwood Midstream, LLC (10%; Member)
          Redwood Meade Midstream MPC, LLC (100%; Sole Member)
           Meade Pipeline Co LLC (15%; Member)
          River Road Interests LLC (100%; Sole Member)
           Meade Pipeline Co LLC (10%; Member)
 South Texas Midstream Holdings, LLC (100%; Sole Member)
   South Texas Midstream, LLC (100% Class A; Managing Member)
    NET Midstream, LLC (100%; Sole Member)
      NET General Partners, LLC (100%; Sole Member)
        Eagle Ford Midstream, LP (0.1%; General Partner)
        LaSalle Pipeline, LP (0.1%; General Partner)
        Mission Natural Gas Company, LP (0.1%; General
        Partner)
        Mission Valley Pipeline Company, LP (0.1%; General
        Monument Pipeline, LP (0.1%; General Partner)
        NET Mexico Pipeline, LP (0.1%; General Partner)
          NET Mexico Pipeline Partners, LLC (90%; Member)
```

```
Red Gate Pipeline, LP (0.1%; General Partner)
                  South Shore Pipeline L.P. (0.1%; General Partner)
                NET Pipeline Holdings LLC (100%; Sole Member)
                  Eagle Ford Midstream, LP (99.9%; Limited Partner)
                  LaSalle Pipeline, LP (99.9%; Limited Partner)
                  Mission Natural Gas Company, LP (99.9%; Limited
                  Partner)
                  Mission Valley Pipeline Company, LP (99.9%; Limited
                  Partner)
                  Monument Pipeline, LP (99.9%; Limited Partner)
                  NET Mexico Pipeline, LP (99.9%; Limited Partner)
                    NET Mexico Pipeline Partners, LLC (90%; Member)
                  Red Gate Pipeline, LP (99.9%; Limited Partner)
                  South Shore Pipeline L.P. (99.9%; Limited Partner)
          Palo Duro Wind Portfolio, LLC (100%; Sole Member)
           Palo Duro Wind Project Holdings, LLC (100%; Sole Member)
             Palo Duro Wind Energy, LLC (100%; Class A Member)
               Palo Duro Wind Interconnection Services, LLC (88%;
               Managing Member)
          Shafter Solar Portfolio, LLC (100%; Sole Member)
           Shafter Solar Holdings, LLC (100%; Sole Member)
             Shafter Solar, LLC (100%; Sole Member)
NextEra Energy Management Partners, LP (100%; Limited Partner)
 NextEra Energy Partners GP, Inc. (100%; Shareholder)
   NextEra Energy Partners, LP (100%; General Partner)
     NextEra Energy Operating Partners GP, LLC (100%; Sole Member)
      NextEra Energy Operating Partners, LP (100%; General Partner)
        NextEra Energy US Partners Holdings, LLC (100%; Sole Member)
          Elk City Wind Holdings, LLC (100%; Sole Member)
          Genesis Purchaser Holdings, LLC (100%; Sole Member)
           Genesis Purchaser, LLC (100%; Sole Member)
             Genesis Solar Funding Holdings, LLC (100%; Sole Member)
               Genesis Solar Funding, LLC (100%; Sole Member)
                 Genesis Solar Holdings, LLC (31.5131%; Class B Member)
                  Elk City Wind, LLC (100%; Sole Member)
                  Genesis Solar, LLC (100%; Sole Member)
                    NextEra Desert Center Blythe, LLC (50%; Member)
                  Golden Plains Class A Holdings, LLC (100%; Sole
                  Member)
                    Golden Plains, LLC (100%; Class A Member)
                      Baldwin Wind Energy, LLC (100%; Sole Member)
                     Northern Colorado Wind Energy Center II, LLC
                      (100%; Sole Member)
                       Northern Colorado Interconnect, LLC (12.9%;
                     Northern Colorado Wind Energy Center, LLC (100%;
                      Sole Member)
                       Northern Colorado Interconnect, LLC (87.1%;
                       Managing Member)
                     Wilmot Energy Center, LLC (100%; Sole Member)
                  Pine Brooke Class A Holdings, LLC (40%; Class C
                  Member)
                    Pine Brooke, LLC (100%; Class A Member)
```

```
Blue Summit III Wind, LLC (100%; Sole Member)
             Blue Summit Interconnection, LLC (25%; Member)
           Harmony Florida Solar, LLC (100%; Sole Member)
           Ponderosa Wind, LLC (100%; Sole Member)
            Saint Solar, LLC (100%; Sole Member)
            Sanford Airport Solar, LLC (100%; Sole Member)
           Soldier Creek Wind, LLC (100%; Sole Member)
           Taylor Creek Solar, LLC (100%; Sole Member)
      Genesis Solar Holdings, LLC (100%; Class A Member)
        Elk City Wind, LLC (100%; Sole Member)
        Genesis Solar, LLC (100%; Sole Member)
          NextEra Desert Center Blythe, LLC (50%; Member)
        Golden Plains Class A Holdings, LLC (100%; Sole
        Member)
          Golden Plains, LLC (100%; Class A Member)
           Baldwin Wind Energy, LLC (100%; Sole Member)
           Northern Colorado Wind Energy Center II, LLC
            (100%; Sole Member)
             Northern Colorado Interconnect, LLC (12.9%;
             Member)
           Northern Colorado Wind Energy Center, LLC (100%;
           Sole Member)
             Northern Colorado Interconnect, LLC (87.1%;
             Managing Member)
           Wilmot Energy Center, LLC (100%; Sole Member)
        Pine Brooke Class A Holdings, LLC (40%; Class C
          Pine Brooke, LLC (100%; Class A Member)
           Blue Summit III Wind, LLC (100%; Sole Member)
             Blue Summit Interconnection, LLC (25%; Member)
           Harmony Florida Solar, LLC (100%; Sole Member)
           Ponderosa Wind, LLC (100%; Sole Member)
            Saint Solar, LLC (100%; Sole Member)
            Sanford Airport Solar, LLC (100%; Sole Member)
           Soldier Creek Wind, LLC (100%; Sole Member)
           Taylor Creek Solar, LLC (100%; Sole Member)
Mountain Prairie Wind Holdings, LLC (100%; Sole Member)
 Mountain Prairie Wind, LLC (100%; Sole Member)
   Northern Colorado Wind Energy, LLC (100%; Sole Member)
NextEra Energy Partners Acquisitions, LLC (100%; Sole Member)
 Baldwin Wind Holdings, LLC (100%; Sole Member)
   Baldwin Wind, LLC (100%; Sole Member)
 Bayhawk Wind Portfolio, LLC (100%; Sole Member)
   Bayhawk Wind Holdings, LLC (100%; Sole Member)
     Bayhawk Wind, LLC (100%; Class A Member)
      Cedar Bluff Wind, LLC (100%; Sole Member)
      Golden Hills Wind, LLC (100%; Sole Member)
        Golden Hills Interconnection, LLC (67.6%; Managing
        Member)
 Golden Plains Funding, LLC (100%; Sole Member)
 Golden West Wind Holdings, LLC (100%; Sole Member)
   Golden West Power Partners, LLC (100%; Class A Member)
```

```
Javelina Wind Funding, LLC (100%; Sole Member)
 Javelina Wind Energy Holdings, LLC (100%; Class A Member)
   Javelina Wind Energy, LLC (100%; Sole Member)
     Javelina Interconnection, LLC (55%; Managing Member)
Mammoth Plains Wind Project Holdings, LLC (100%; Sole
Member)
 Mammoth Plains Wind Project, LLC (100%; Class A Member)
Meadowlark Wind Holdings, LLC (100%; Sole Member)
 Meadowlark Wind, LLC (100%; Sole Member)
   FPL Energy Stateline Holdings, L.L.C. (100%; Sole Member)
NEP Renewables Holdings II, LLC (100%; Sole Member)
 NEP Renewables II, LLC (100% Class A; Managing Member)
   Ashtabula Wind II, LLC (100%; Sole Member)
   Ashtabula Wind III, LLC (100%; Sole Member)
   FPL Energy Vansycle L.L.C. (100%; Sole Member)
   Garden Wind, LLC (100%; Sole Member)
   Perrin Ranch Wind, LLC (100%; Sole Member)
   Rosmar Portfolio, LLC (100%; Sole Member)
     Rosmar Holdings, LLC (100% Class C; Member)
      Marshall Solar, LLC (100%; Sole Member)
      Roswell Solar, LLC (100%; Sole Member)
        Roswell Solar Holdings, LLC (100%; Sole Member)
   SSSS Holdings, LLC (100%; Sole Member)
     Silver State South Solar, LLC (49.99%; Managing Member)
      Silver State Solar Power South, LLC (100%; Sole
      Member)
   Tuscola Bay Wind, LLC (100%; Sole Member)
   White Oak Energy Holdings, LLC (100%; Sole Member)
     White Oak Energy LLC (100%; Sole Member)
NEP Renewables Holdings, LLC (100%; Sole Member)
 NEP Renewables, LLC (100% Class A; Managing Member)
   Breckinridge Wind Class A Holdings, LLC (100%; Sole
     Breckinridge Wind Project, LLC (100%; Class A Member)
   Carousel Wind Holdings, LLC (100%; Sole Member)
     Carousel Wind Farm, LLC (100%; Class A Member)
   Monarch Wind Holdings, LLC (100%; Sole Member)
     Monarch Wind, LLC (100%; Class A Member)
      Javelina Wind Holdings II, LLC (100%; Sole Member)
        Javelina Wind Energy II, LLC (100%; Sole Member)
          Javelina Interconnection, LLC (45%; Member)
      Rush Springs Wind Energy, LLC (100%; Sole Member)
   Mountain View Solar Holdings, LLC (100%; Sole Member)
     Mountain View Solar, LLC (100%; Sole Member)
   Pacific Plains Wind Class A Holdings, LLC (100%; Sole
   Member)
     Pacific Plains Wind, LLC (100%; Class A Member)
      Cottonwood Wind Project Holdings, LLC (100%; Sole
      Member)
        Cottonwood Wind Project, LLC (100%; Sole Member)
```

```
Golden Hills North Wind, LLC (100%; Sole Member)
          Golden Hills Interconnection, LLC (32.4%; Member)
        NextEra Energy Bluff Point, LLC (100%; Sole Member)
     Palomino Wind Holdings, LLC (100%; Sole Member)
      Palomino Wind, LLC (100%; Class A Member)
        Kingman Wind Energy I, LLC (100%; Sole Member)
        Kingman Wind Energy II, LLC (100%; Sole Member)
        Prairie View Wind Holdings, LLC (100%; Sole Member)
          Ninnescah Wind Energy LLC (100%; Sole Member)
 NextEra Desert Sunlight Holdings, LLC (99.8%; Member)
   Desert Sunlight Investment Holdings, LLC (50%; Managing
   Member)
     Desert Sunlight Holdings, LLC (100%; Sole Member)
      Desert Sunlight 250, LLC (100%; Sole Member)
      Desert Sunlight 300, LLC (100%; Sole Member)
 Nokota Wind Holdings, LLC (100%; Sole Member)
   Nokota Wind, LLC (100%; Class A Member)
     Brady Wind II, LLC (100%; Sole Member)
      Brady Interconnection, LLC (50%; Member)
     Brady Wind, LLC (100%; Sole Member)
      Brady Interconnection, LLC (50%; Managing Member)
 Seiling Wind Investments, LLC (100%; Sole Member)
   Seiling Wind Holdings, LLC (100%; Sole Member)
     Seiling Wind Portfolio, LLC (100%; Class A Member)
      Seiling Wind II, LLC (100%; Sole Member)
        Seiling Wind Interconnection Services, LLC (33%;
      Seiling Wind, LLC (100%; Sole Member)
        Seiling Wind Interconnection Services, LLC (67%;
        Managing Member)
NextEra Energy Partners Constructors, LLC (100%; Sole Member)
NextEra Energy Partners Solar Acquisitions, LLC (100%; Sole
Member)
 Adelanto CA II, LLC (100%; Sole Member)
   Adelanto Solar Funding, LLC (50.01%; Member)
     Adelanto Solar Holdings, LLC (100%; Sole Member)
      Adelanto Solar II, LLC (100%; Sole Member)
      Adelanto Solar, LLC (100%; Sole Member)
 McCoy CA II, LLC (100%; Sole Member)
   McCoy Solar Holdings, LLC (50.01%; Member)
    McCoy Solar Funding, LLC (100%; Sole Member)
      McCoy Solar, LLC (100%; Sole Member)
        NextEra Desert Center Blythe, LLC (50%; Member)
NextEra Energy Partners Ventures, LLC (100%; Sole Member)
 NEP DC Holdings, LLC (100%; Sole Member)
   Dos Caminos, LLC (50%; Member)
 NET Holdings Management, LLC (100%; Sole Member)
 NextEra Energy Partners Pipelines Holdings, LLC (100%; Sole
 Member)
   NextEra Energy Partners Pipelines, LLC (100% Class A;
   Managing Member)
     Meade Pipeline Investment Holdings, LLC (100%; Sole
     Member)
      Meade Pipeline Investment, LLC (100%; Sole Member)
```

```
Meade Pipeline Co LLC (75%; Managing Member)
             Redwood Meade Pipeline, LLC (100%; Sole Member)
               Redwood Midstream, LLC (90%; Managing Member)
                 Redwood Meade Midstream MPC, LLC (100%; Sole
                 Member)
                  Meade Pipeline Co LLC (15%; Member)
                River Road Interests LLC (100%; Sole Member)
                  Meade Pipeline Co LLC (10%; Member)
             Redwood Midstream, LLC (10%; Member)
               Redwood Meade Midstream MPC, LLC (100%; Sole Member)
                Meade Pipeline Co LLC (15%; Member)
               River Road Interests LLC (100%; Sole Member)
                Meade Pipeline Co LLC (10%; Member)
      South Texas Midstream Holdings, LLC (100%; Sole Member)
        South Texas Midstream, LLC (100% Class A; Managing Member)
          NET Midstream, LLC (100%; Sole Member)
           NET General Partners, LLC (100%; Sole Member)
             Eagle Ford Midstream, LP (0.1%; General Partner)
             LaSalle Pipeline, LP (0.1%; General Partner)
             Mission Natural Gas Company, LP (0.1%; General
             Partner)
             Mission Valley Pipeline Company, LP (0.1%; General
             Partner)
             Monument Pipeline, LP (0.1%; General Partner)
             NET Mexico Pipeline, LP (0.1%; General Partner)
               NET Mexico Pipeline Partners, LLC (90%; Member)
             Red Gate Pipeline, LP (0.1%; General Partner)
             South Shore Pipeline L.P. (0.1%; General Partner)
           NET Pipeline Holdings LLC (100%; Sole Member)
             Eagle Ford Midstream, LP (99.9%; Limited Partner)
             LaSalle Pipeline, LP (99.9%; Limited Partner)
             Mission Natural Gas Company, LP (99.9%; Limited
             Partner)
             Mission Valley Pipeline Company, LP (99.9%; Limited
             Partner)
             Monument Pipeline, LP (99.9%; Limited Partner)
             NET Mexico Pipeline, LP (99.9%; Limited Partner)
               NET Mexico Pipeline Partners, LLC (90%; Member)
             Red Gate Pipeline, LP (99.9%; Limited Partner)
             South Shore Pipeline L.P. (99.9%; Limited Partner)
     Palo Duro Wind Portfolio, LLC (100%; Sole Member)
      Palo Duro Wind Project Holdings, LLC (100%; Sole Member)
        Palo Duro Wind Energy, LLC (100%; Class A Member)
          Palo Duro Wind Interconnection Services, LLC (88%;
          Managing Member)
     Shafter Solar Portfolio, LLC (100%; Sole Member)
      Shafter Solar Holdings, LLC (100%; Sole Member)
        Shafter Solar, LLC (100%; Sole Member)
NextEra Energy Operating Partners, LP (Limited Partner)
 NextEra Energy US Partners Holdings, LLC (100%; Sole Member)
   Elk City Wind Holdings, LLC (100%; Sole Member)
   Genesis Purchaser Holdings, LLC (100%; Sole Member)
     Genesis Purchaser, LLC (100%; Sole Member)
      Genesis Solar Funding Holdings, LLC (100%; Sole Member)
```

```
Genesis Solar Funding, LLC (100%; Sole Member)
 Genesis Solar Holdings, LLC (31.5131%; Class B Member)
   Elk City Wind, LLC (100%; Sole Member)
   Genesis Solar, LLC (100%; Sole Member)
    NextEra Desert Center Blythe, LLC (50%; Member)
   Golden Plains Class A Holdings, LLC (100%; Sole Member)
     Golden Plains, LLC (100%; Class A Member)
      Baldwin Wind Energy, LLC (100%; Sole Member)
      Northern Colorado Wind Energy Center II, LLC (100%;
      Sole Member)
        Northern Colorado Interconnect, LLC (12.9%;
        Member)
      Northern Colorado Wind Energy Center, LLC (100%;
      Sole Member)
        Northern Colorado Interconnect, LLC (87.1%;
        Managing Member)
      Wilmot Energy Center, LLC (100%; Sole Member)
   Pine Brooke Class A Holdings, LLC (40%; Class C Member)
    Pine Brooke, LLC (100%; Class A Member)
      Blue Summit III Wind, LLC (100%; Sole Member)
        Blue Summit Interconnection, LLC (25%; Member)
      Harmony Florida Solar, LLC (100%; Sole Member)
      Ponderosa Wind, LLC (100%; Sole Member)
      Saint Solar, LLC (100%; Sole Member)
      Sanford Airport Solar, LLC (100%; Sole Member)
      Soldier Creek Wind, LLC (100%; Sole Member)
      Taylor Creek Solar, LLC (100%; Sole Member)
 Genesis Solar Holdings, LLC (100%; Class A Member)
   Elk City Wind, LLC (100%; Sole Member)
   Genesis Solar, LLC (100%; Sole Member)
     NextEra Desert Center Blythe, LLC (50%; Member)
   Golden Plains Class A Holdings, LLC (100%; Sole Member)
    Golden Plains, LLC (100%; Class A Member)
      Baldwin Wind Energy, LLC (100%; Sole Member)
      Northern Colorado Wind Energy Center II, LLC (100%;
      Sole Member)
        Northern Colorado Interconnect, LLC (12.9%;
      Northern Colorado Wind Energy Center, LLC (100%;
      Sole Member)
        Northern Colorado Interconnect, LLC (87.1%;
        Managing Member)
      Wilmot Energy Center, LLC (100%; Sole Member)
   Pine Brooke Class A Holdings, LLC (40%; Class C Member)
    Pine Brooke, LLC (100%; Class A Member)
      Blue Summit III Wind, LLC (100%; Sole Member)
        Blue Summit Interconnection, LLC (25%; Member)
      Harmony Florida Solar, LLC (100%; Sole Member)
      Ponderosa Wind, LLC (100%; Sole Member)
      Saint Solar, LLC (100%; Sole Member)
      Sanford Airport Solar, LLC (100%; Sole Member)
      Soldier Creek Wind, LLC (100%; Sole Member)
```

```
Taylor Creek Solar, LLC (100%; Sole Member)
Mountain Prairie Wind Holdings, LLC (100%; Sole Member)
 Mountain Prairie Wind, LLC (100%; Sole Member)
   Northern Colorado Wind Energy, LLC (100%; Sole Member)
NextEra Energy Partners Acquisitions, LLC (100%; Sole Member)
 Baldwin Wind Holdings, LLC (100%; Sole Member)
   Baldwin Wind, LLC (100%; Sole Member)
 Bayhawk Wind Portfolio, LLC (100%; Sole Member)
   Bayhawk Wind Holdings, LLC (100%; Sole Member)
     Bayhawk Wind, LLC (100%; Class A Member)
      Cedar Bluff Wind, LLC (100%; Sole Member)
      Golden Hills Wind, LLC (100%; Sole Member)
        Golden Hills Interconnection, LLC (67.6%; Managing
        Member)
 Golden Plains Funding, LLC (100%; Sole Member)
 Golden West Wind Holdings, LLC (100%; Sole Member)
   Golden West Power Partners, LLC (100%; Class A Member)
 Javelina Wind Funding, LLC (100%; Sole Member)
   Javelina Wind Energy Holdings, LLC (100%; Class A Member)
     Javelina Wind Energy, LLC (100%; Sole Member)
      Javelina Interconnection, LLC (55%; Managing Member)
 Mammoth Plains Wind Project Holdings, LLC (100%; Sole Member)
   Mammoth Plains Wind Project, LLC (100%; Class A Member)
 Meadowlark Wind Holdings, LLC (100%; Sole Member)
   Meadowlark Wind, LLC (100%; Sole Member)
     FPL Energy Stateline Holdings, L.L.C. (100%; Sole Member)
 NEP Renewables Holdings II, LLC (100%; Sole Member)
   NEP Renewables II, LLC (100% Class A; Managing Member)
     Ashtabula Wind II, LLC (100%; Sole Member)
     Ashtabula Wind III, LLC (100%; Sole Member)
     FPL Energy Vansycle L.L.C. (100%; Sole Member)
     Garden Wind, LLC (100%; Sole Member)
     Perrin Ranch Wind, LLC (100%; Sole Member)
     Rosmar Portfolio, LLC (100%; Sole Member)
      Rosmar Holdings, LLC (100% Class C; Member)
        Marshall Solar, LLC (100%; Sole Member)
        Roswell Solar, LLC (100%; Sole Member)
          Roswell Solar Holdings, LLC (100%; Sole Member)
     SSSS Holdings, LLC (100%; Sole Member)
      Silver State South Solar, LLC (49.99%; Managing Member)
        Silver State Solar Power South, LLC (100%; Sole Member)
     Tuscola Bay Wind, LLC (100%; Sole Member)
     White Oak Energy Holdings, LLC (100%; Sole Member)
      White Oak Energy LLC (100%; Sole Member)
 NEP Renewables Holdings, LLC (100%; Sole Member)
   NEP Renewables, LLC (100% Class A; Managing Member)
     Breckinridge Wind Class A Holdings, LLC (100%; Sole Member)
      Breckinridge Wind Project, LLC (100%; Class A Member)
     Carousel Wind Holdings, LLC (100%; Sole Member)
      Carousel Wind Farm, LLC (100%; Class A Member)
```

```
Monarch Wind Holdings, LLC (100%; Sole Member)
      Monarch Wind, LLC (100%; Class A Member)
        Javelina Wind Holdings II, LLC (100%; Sole Member)
          Javelina Wind Energy II, LLC (100%; Sole Member)
           Javelina Interconnection, LLC (45%; Member)
        Rush Springs Wind Energy, LLC (100%; Sole Member)
     Mountain View Solar Holdings, LLC (100%; Sole Member)
      Mountain View Solar, LLC (100%; Sole Member)
     Pacific Plains Wind Class A Holdings, LLC (100%; Sole
      Pacific Plains Wind, LLC (100%; Class A Member)
        Cottonwood Wind Project Holdings, LLC (100%; Sole
        Member)
          Cottonwood Wind Project, LLC (100%; Sole Member)
        Golden Hills North Wind, LLC (100%; Sole Member)
          Golden Hills Interconnection, LLC (32.4%; Member)
        NextEra Energy Bluff Point, LLC (100%; Sole Member)
     Palomino Wind Holdings, LLC (100%; Sole Member)
      Palomino Wind, LLC (100%; Class A Member)
        Kingman Wind Energy I, LLC (100%; Sole Member)
        Kingman Wind Energy II, LLC (100%; Sole Member)
        Prairie View Wind Holdings, LLC (100%; Sole Member)
          Ninnescah Wind Energy LLC (100%; Sole Member)
 NextEra Desert Sunlight Holdings, LLC (99.8%; Member)
   Desert Sunlight Investment Holdings, LLC (50%; Managing
   Member)
     Desert Sunlight Holdings, LLC (100%; Sole Member)
      Desert Sunlight 250, LLC (100%; Sole Member)
      Desert Sunlight 300, LLC (100%; Sole Member)
 Nokota Wind Holdings, LLC (100%; Sole Member)
   Nokota Wind, LLC (100%; Class A Member)
     Brady Wind II, LLC (100%; Sole Member)
      Brady Interconnection, LLC (50%; Member)
     Brady Wind, LLC (100%; Sole Member)
      Brady Interconnection, LLC (50%; Managing Member)
 Seiling Wind Investments, LLC (100%; Sole Member)
   Seiling Wind Holdings, LLC (100%; Sole Member)
     Seiling Wind Portfolio, LLC (100%; Class A Member)
      Seiling Wind II, LLC (100%; Sole Member)
        Seiling Wind Interconnection Services, LLC (33%;
        Member)
      Seiling Wind, LLC (100%; Sole Member)
        Seiling Wind Interconnection Services, LLC (67%;
        Managing Member)
NextEra Energy Partners Constructors, LLC (100%; Sole Member)
NextEra Energy Partners Solar Acquisitions, LLC (100%; Sole
Member)
 Adelanto CA II, LLC (100%; Sole Member)
   Adelanto Solar Funding, LLC (50.01%; Member)
     Adelanto Solar Holdings, LLC (100%; Sole Member)
      Adelanto Solar II, LLC (100%; Sole Member)
      Adelanto Solar, LLC (100%; Sole Member)
 McCoy CA II, LLC (100%; Sole Member)
```

```
McCoy Solar Holdings, LLC (50.01%; Member)
     McCoy Solar Funding, LLC (100%; Sole Member)
      McCoy Solar, LLC (100%; Sole Member)
        NextEra Desert Center Blythe, LLC (50%; Member)
NextEra Energy Partners Ventures, LLC (100%; Sole Member)
 NEP DC Holdings, LLC (100%; Sole Member)
   Dos Caminos, LLC (50%; Member)
 NET Holdings Management, LLC (100%; Sole Member)
 NextEra Energy Partners Pipelines Holdings, LLC (100%; Sole
   NextEra Energy Partners Pipelines, LLC (100% Class A;
   Managing Member)
     Meade Pipeline Investment Holdings, LLC (100%; Sole Member)
      Meade Pipeline Investment, LLC (100%; Sole Member)
        Meade Pipeline Co LLC (75%; Managing Member)
        Redwood Meade Pipeline, LLC (100%; Sole Member)
          Redwood Midstream, LLC (90%; Managing Member)
           Redwood Meade Midstream MPC, LLC (100%; Sole Member)
             Meade Pipeline Co LLC (15%; Member)
           River Road Interests LLC (100%; Sole Member)
             Meade Pipeline Co LLC (10%; Member)
        Redwood Midstream, LLC (10%; Member)
          Redwood Meade Midstream MPC, LLC (100%; Sole Member)
           Meade Pipeline Co LLC (15%; Member)
          River Road Interests LLC (100%; Sole Member)
           Meade Pipeline Co LLC (10%; Member)
 South Texas Midstream Holdings, LLC (100%; Sole Member)
   South Texas Midstream, LLC (100% Class A; Managing Member)
     NET Midstream, LLC (100%; Sole Member)
      NET General Partners, LLC (100%; Sole Member)
        Eagle Ford Midstream, LP (0.1%; General Partner)
        LaSalle Pipeline, LP (0.1%; General Partner)
        Mission Natural Gas Company, LP (0.1%; General Partner)
        Mission Valley Pipeline Company, LP (0.1%; General
        Partner)
        Monument Pipeline, LP (0.1%; General Partner)
        NET Mexico Pipeline, LP (0.1%; General Partner)
          NET Mexico Pipeline Partners, LLC (90%; Member)
        Red Gate Pipeline, LP (0.1%; General Partner)
        South Shore Pipeline L.P. (0.1%; General Partner)
      NET Pipeline Holdings LLC (100%; Sole Member)
        Eagle Ford Midstream, LP (99.9%; Limited Partner)
        LaSalle Pipeline, LP (99.9%; Limited Partner)
        Mission Natural Gas Company, LP (99.9%; Limited
        Mission Valley Pipeline Company, LP (99.9%; Limited
        Partner)
        Monument Pipeline, LP (99.9%; Limited Partner)
        NET Mexico Pipeline, LP (99.9%; Limited Partner)
          NET Mexico Pipeline Partners, LLC (90%; Member)
        Red Gate Pipeline, LP (99.9%; Limited Partner)
        South Shore Pipeline L.P. (99.9%; Limited Partner)
Palo Duro Wind Portfolio, LLC (100%; Sole Member)
 Palo Duro Wind Project Holdings, LLC (100%; Sole Member)
```

```
Palo Duro Wind Energy, LLC (100%; Class A Member)
        Palo Duro Wind Interconnection Services, LLC (88%; Managing
   Shafter Solar Portfolio, LLC (100%; Sole Member)
     Shafter Solar Holdings, LLC (100%; Sole Member)
      Shafter Solar, LLC (100%; Sole Member)
NextEra Energy Operating Partners, LP (Limited Partner)
 NextEra Energy US Partners Holdings, LLC (100%; Sole Member)
   Elk City Wind Holdings, LLC (100%; Sole Member)
   Genesis Purchaser Holdings, LLC (100%; Sole Member)
     Genesis Purchaser, LLC (100%; Sole Member)
      Genesis Solar Funding Holdings, LLC (100%; Sole Member)
        Genesis Solar Funding, LLC (100%; Sole Member)
          Genesis Solar Holdings, LLC (31.5131%; Class B Member)
           Elk City Wind, LLC (100%; Sole Member)
           Genesis Solar, LLC (100%; Sole Member)
             NextEra Desert Center Blythe, LLC (50%; Member)
           Golden Plains Class A Holdings, LLC (100%; Sole Member)
             Golden Plains, LLC (100%; Class A Member)
               Baldwin Wind Energy, LLC (100%; Sole Member)
               Northern Colorado Wind Energy Center II, LLC (100%;
               Sole Member)
                Northern Colorado Interconnect, LLC (12.9%;
                Member)
               Northern Colorado Wind Energy Center, LLC (100%;
               Sole Member)
                Northern Colorado Interconnect, LLC (87.1%;
                Managing Member)
               Wilmot Energy Center, LLC (100%; Sole Member)
           Pine Brooke Class A Holdings, LLC (40%; Class C Member)
             Pine Brooke, LLC (100%; Class A Member)
               Blue Summit III Wind, LLC (100%; Sole Member)
                 Blue Summit Interconnection, LLC (25%; Member)
               Harmony Florida Solar, LLC (100%; Sole Member)
               Ponderosa Wind, LLC (100%; Sole Member)
               Saint Solar, LLC (100%; Sole Member)
               Sanford Airport Solar, LLC (100%; Sole Member)
               Soldier Creek Wind, LLC (100%; Sole Member)
               Taylor Creek Solar, LLC (100%; Sole Member)
          Genesis Solar Holdings, LLC (100%; Class A Member)
           Elk City Wind, LLC (100%; Sole Member)
           Genesis Solar, LLC (100%; Sole Member)
             NextEra Desert Center Blythe, LLC (50%; Member)
           Golden Plains Class A Holdings, LLC (100%; Sole Member)
             Golden Plains, LLC (100%; Class A Member)
               Baldwin Wind Energy, LLC (100%; Sole Member)
               Northern Colorado Wind Energy Center II, LLC (100%;
               Sole Member)
                Northern Colorado Interconnect, LLC (12.9%;
               Northern Colorado Wind Energy Center, LLC (100%;
               Sole Member)
```

```
Northern Colorado Interconnect, LLC (87.1%;
             Managing Member)
           Wilmot Energy Center, LLC (100%; Sole Member)
        Pine Brooke Class A Holdings, LLC (40%; Class C Member)
          Pine Brooke, LLC (100%; Class A Member)
           Blue Summit III Wind, LLC (100%; Sole Member)
             Blue Summit Interconnection, LLC (25%; Member)
           Harmony Florida Solar, LLC (100%; Sole Member)
           Ponderosa Wind, LLC (100%; Sole Member)
           Saint Solar, LLC (100%; Sole Member)
           Sanford Airport Solar, LLC (100%; Sole Member)
           Soldier Creek Wind, LLC (100%; Sole Member)
           Taylor Creek Solar, LLC (100%; Sole Member)
Mountain Prairie Wind Holdings, LLC (100%; Sole Member)
 Mountain Prairie Wind, LLC (100%; Sole Member)
   Northern Colorado Wind Energy, LLC (100%; Sole Member)
NextEra Energy Partners Acquisitions, LLC (100%; Sole Member)
 Baldwin Wind Holdings, LLC (100%; Sole Member)
   Baldwin Wind, LLC (100%; Sole Member)
 Bayhawk Wind Portfolio, LLC (100%; Sole Member)
   Bayhawk Wind Holdings, LLC (100%; Sole Member)
     Bayhawk Wind, LLC (100%; Class A Member)
      Cedar Bluff Wind, LLC (100%; Sole Member)
      Golden Hills Wind, LLC (100%; Sole Member)
        Golden Hills Interconnection, LLC (67.6%; Managing
        Member)
 Golden Plains Funding, LLC (100%; Sole Member)
 Golden West Wind Holdings, LLC (100%; Sole Member)
   Golden West Power Partners, LLC (100%; Class A Member)
 Javelina Wind Funding, LLC (100%; Sole Member)
   Javelina Wind Energy Holdings, LLC (100%; Class A Member)
     Javelina Wind Energy, LLC (100%; Sole Member)
      Javelina Interconnection, LLC (55%; Managing Member)
 Mammoth Plains Wind Project Holdings, LLC (100%; Sole Member)
   Mammoth Plains Wind Project, LLC (100%; Class A Member)
 Meadowlark Wind Holdings, LLC (100%; Sole Member)
   Meadowlark Wind, LLC (100%; Sole Member)
    FPL Energy Stateline Holdings, L.L.C. (100%; Sole Member)
 NEP Renewables Holdings II, LLC (100%; Sole Member)
   NEP Renewables II, LLC (100% Class A; Managing Member)
     Ashtabula Wind II, LLC (100%; Sole Member)
     Ashtabula Wind III, LLC (100%; Sole Member)
     FPL Energy Vansycle L.L.C. (100%; Sole Member)
     Garden Wind, LLC (100%; Sole Member)
     Perrin Ranch Wind, LLC (100%; Sole Member)
     Rosmar Portfolio, LLC (100%; Sole Member)
      Rosmar Holdings, LLC (100% Class C; Member)
        Marshall Solar, LLC (100%; Sole Member)
        Roswell Solar, LLC (100%; Sole Member)
          Roswell Solar Holdings, LLC (100%; Sole Member)
     SSSS Holdings, LLC (100%; Sole Member)
```

```
Silver State South Solar, LLC (49.99%; Managing Member)
      Silver State Solar Power South, LLC (100%; Sole Member)
   Tuscola Bay Wind, LLC (100%; Sole Member)
   White Oak Energy Holdings, LLC (100%; Sole Member)
     White Oak Energy LLC (100%; Sole Member)
NEP Renewables Holdings, LLC (100%; Sole Member)
 NEP Renewables, LLC (100% Class A; Managing Member)
   Breckinridge Wind Class A Holdings, LLC (100%; Sole Member)
     Breckinridge Wind Project, LLC (100%; Class A Member)
   Carousel Wind Holdings, LLC (100%; Sole Member)
     Carousel Wind Farm, LLC (100%; Class A Member)
   Monarch Wind Holdings, LLC (100%; Sole Member)
     Monarch Wind, LLC (100%; Class A Member)
      Javelina Wind Holdings II, LLC (100%; Sole Member)
        Javelina Wind Energy II, LLC (100%; Sole Member)
          Javelina Interconnection, LLC (45%; Member)
      Rush Springs Wind Energy, LLC (100%; Sole Member)
   Mountain View Solar Holdings, LLC (100%; Sole Member)
     Mountain View Solar, LLC (100%; Sole Member)
   Pacific Plains Wind Class A Holdings, LLC (100%; Sole
   Member)
     Pacific Plains Wind, LLC (100%; Class A Member)
      Cottonwood Wind Project Holdings, LLC (100%; Sole
      Member)
        Cottonwood Wind Project, LLC (100%; Sole Member)
      Golden Hills North Wind, LLC (100%; Sole Member)
        Golden Hills Interconnection, LLC (32.4%; Member)
      NextEra Energy Bluff Point, LLC (100%; Sole Member)
   Palomino Wind Holdings, LLC (100%; Sole Member)
     Palomino Wind, LLC (100%; Class A Member)
      Kingman Wind Energy I, LLC (100%; Sole Member)
      Kingman Wind Energy II, LLC (100%; Sole Member)
      Prairie View Wind Holdings, LLC (100%; Sole Member)
        Ninnescah Wind Energy LLC (100%; Sole Member)
NextEra Desert Sunlight Holdings, LLC (99.8%; Member)
 Desert Sunlight Investment Holdings, LLC (50%; Managing
 Member)
   Desert Sunlight Holdings, LLC (100%; Sole Member)
     Desert Sunlight 250, LLC (100%; Sole Member)
     Desert Sunlight 300, LLC (100%; Sole Member)
Nokota Wind Holdings, LLC (100%; Sole Member)
 Nokota Wind, LLC (100%; Class A Member)
   Brady Wind II, LLC (100%; Sole Member)
     Brady Interconnection, LLC (50%; Member)
   Brady Wind, LLC (100%; Sole Member)
     Brady Interconnection, LLC (50%; Managing Member)
Seiling Wind Investments, LLC (100%; Sole Member)
 Seiling Wind Holdings, LLC (100%; Sole Member)
   Seiling Wind Portfolio, LLC (100%; Class A Member)
     Seiling Wind II, LLC (100%; Sole Member)
      Seiling Wind Interconnection Services, LLC (33%;
      Member)
```

```
Seiling Wind, LLC (100%; Sole Member)
        Seiling Wind Interconnection Services, LLC (67%;
        Managing Member)
NextEra Energy Partners Constructors, LLC (100%; Sole Member)
NextEra Energy Partners Solar Acquisitions, LLC (100%; Sole
Member)
 Adelanto CA II, LLC (100%; Sole Member)
   Adelanto Solar Funding, LLC (50.01%; Member)
     Adelanto Solar Holdings, LLC (100%; Sole Member)
      Adelanto Solar II, LLC (100%; Sole Member)
      Adelanto Solar, LLC (100%; Sole Member)
 McCoy CA II, LLC (100%; Sole Member)
   McCoy Solar Holdings, LLC (50.01%; Member)
     McCoy Solar Funding, LLC (100%; Sole Member)
      McCoy Solar, LLC (100%; Sole Member)
        NextEra Desert Center Blythe, LLC (50%; Member)
NextEra Energy Partners Ventures, LLC (100%; Sole Member)
 NEP DC Holdings, LLC (100%; Sole Member)
   Dos Caminos, LLC (50%; Member)
 NET Holdings Management, LLC (100%; Sole Member)
 NextEra Energy Partners Pipelines Holdings, LLC (100%; Sole
 Member)
   NextEra Energy Partners Pipelines, LLC (100% Class A;
   Managing Member)
    Meade Pipeline Investment Holdings, LLC (100%; Sole Member)
      Meade Pipeline Investment, LLC (100%; Sole Member)
        Meade Pipeline Co LLC (75%; Managing Member)
        Redwood Meade Pipeline, LLC (100%; Sole Member)
          Redwood Midstream, LLC (90%; Managing Member)
           Redwood Meade Midstream MPC, LLC (100%; Sole Member)
             Meade Pipeline Co LLC (15%; Member)
           River Road Interests LLC (100%; Sole Member)
             Meade Pipeline Co LLC (10%; Member)
        Redwood Midstream, LLC (10%; Member)
          Redwood Meade Midstream MPC, LLC (100%; Sole Member)
           Meade Pipeline Co LLC (15%; Member)
          River Road Interests LLC (100%; Sole Member)
           Meade Pipeline Co LLC (10%; Member)
 South Texas Midstream Holdings, LLC (100%; Sole Member)
   South Texas Midstream, LLC (100% Class A; Managing Member)
     NET Midstream, LLC (100%; Sole Member)
      NET General Partners, LLC (100%; Sole Member)
        Eagle Ford Midstream, LP (0.1%; General Partner)
        LaSalle Pipeline, LP (0.1%; General Partner)
        Mission Natural Gas Company, LP (0.1%; General Partner)
        Mission Valley Pipeline Company, LP (0.1%; General
        Partner)
        Monument Pipeline, LP (0.1%; General Partner)
        NET Mexico Pipeline, LP (0.1%; General Partner)
          NET Mexico Pipeline Partners, LLC (90%; Member)
        Red Gate Pipeline, LP (0.1%; General Partner)
        South Shore Pipeline L.P. (0.1%; General Partner)
      NET Pipeline Holdings LLC (100%; Sole Member)
        Eagle Ford Midstream, LP (99.9%; Limited Partner)
```

```
LaSalle Pipeline, LP (99.9%; Limited Partner)
                    Mission Natural Gas Company, LP (99.9%; Limited
                    Partner)
                    Mission Valley Pipeline Company, LP (99.9%; Limited
                    Partner)
                    Monument Pipeline, LP (99.9%; Limited Partner)
                    NET Mexico Pipeline, LP (99.9%; Limited Partner)
                     NET Mexico Pipeline Partners, LLC (90%; Member)
                    Red Gate Pipeline, LP (99.9%; Limited Partner)
                    South Shore Pipeline L.P. (99.9%; Limited Partner)
           Palo Duro Wind Portfolio, LLC (100%; Sole Member)
             Palo Duro Wind Project Holdings, LLC (100%; Sole Member)
               Palo Duro Wind Energy, LLC (100%; Class A Member)
                 Palo Duro Wind Interconnection Services, LLC (88%; Managing
                Member)
            Shafter Solar Portfolio, LLC (100%; Sole Member)
             Shafter Solar Holdings, LLC (100%; Sole Member)
               Shafter Solar, LLC (100%; Sole Member)
NextEra Energy Seabrook, LLC (100%; Sole Member)
NextEra Energy Services Holdings, LLC (100%; Sole Member)
 GEXA Energy GP, LLC (100%; Sole Member)
   Gexa Energy, LP (1%; General Partner)
     Gexa Energy Solutions, LLC (100%; Sole Member)
 NextEra Energy Services, LLC (100%; Sole Member)
   Frontier Utilities Intermediate Holding Company, LLC (100%; Sole Member)
     Frontier Utilities Northeast LLC (100%; Sole Member)
     Frontier Utilities, LLC (100%; Sole Member)
   Gexa Energy California, LLC (100%; Sole Member)
   Gexa Energy, LP (99%; Limited Partner)
     Gexa Energy Solutions, LLC (100%; Sole Member)
   NextEra Energy Services Arizona, LLC (100%; Sole Member)
   NextEra Energy Services Connecticut, LLC (100%; Sole Member)
   NextEra Energy Services Delaware, LLC (100%; Sole Member)
   NextEra Energy Services District of Columbia, LLC (100%; Sole Member)
   NextEra Energy Services Illinois, LLC (100%; Sole Member)
   NextEra Energy Services Maine, LLC (100%; Sole Member)
   NextEra Energy Services Maryland, LLC (100%; Sole Member)
   NextEra Energy Services Massachusetts, LLC (100%; Sole Member)
   NextEra Energy Services New Hampshire, LLC (100%; Sole Member)
   NextEra Energy Services New Jersey, LLC (100%; Sole Member)
   NextEra Energy Services New York, LLC (100%; Sole Member)
   NextEra Energy Services Ohio, LLC (100%; Sole Member)
   NextEra Energy Services Pennsylvania, LLC (100%; Sole Member)
   NextEra Energy Services Rhode Island, LLC (100%; Sole Member)
   Power Wizard, LLC (100%; Sole Member)
 NextEra Energy Solutions, LLC (100%; Sole Member)
NextEra Energy Solar Development, LLC (100%; Sole Member)
NextEra Energy Solar Holdings, LLC (100%; Sole Member)
NextEra Energy Victory Solar I, LLC (100%; Sole Member)
NextEra QOF Holdco, LLC (100%; Sole Member)
 NextEra Energy Qualified Opportunity Fund III, LLC (1%; Sole Member)
 NextEra Qualified Opportunity Fund II, LLC (1%; Managing Member)
   NextEra Energy Qualified Opportunity Zone Business III, LLC (99%;
   Member)
```

```
Quitman II Solar, LLC (100%; Sole Member)
NextEra Qualified Opportunity Fund II, LLC (99%; Member)
 NextEra Energy Qualified Opportunity Zone Business III, LLC (99%; Member)
   Quitman II Solar, LLC (100%; Sole Member)
NextEra Registered Agency, LLC (100%; Sole Member)
North American Power Systems Solar, LLC (100%; Sole Member)
North Fork Wind Farm, LLC (100%; Sole Member)
North Park Energy, LLC (100%; Sole Member)
 Cortland Energy Center, LLC (100%; Sole Member)
 East Light Energy Center, LLC (100%; Sole Member)
 East Point Energy Center, LLC (100%; Sole Member)
 Excelsior Energy Center, LLC (100%; Sole Member)
 High River Energy Center, LLC (100%; Sole Member)
 North Side Energy Center, LLC (100%; Sole Member)
 Trelina Solar Energy Center, LLC (100%; Sole Member)
 Watkins Glen Solar Energy Center, LLC (100%; Sole Member)
North Sky River Energy Holdings, LLC (100%; Sole Member)
North Sky River Land Holdings, LLC (100%; Sole Member)
Northern Colorado Holdings, LLC (100%; Sole Member)
 Carousel Wind II, LLC (100%; Sole Member)
 Centennial Wind Holdings, LLC (100%; Sole Member)
   Centennial Wind Funding, LLC (100%; Sole Member)
     Centennial Wind, LLC (100%; Class A Member)
      Limon Wind II, LLC (100%; Sole Member)
      Limon Wind, LLC (100%; Sole Member)
 Golden West Power Partners II, LLC (100%; Sole Member)
 Great Plains Wind Funding, LLC (100%; Sole Member)
   Great Plains Wind Holdings, LLC (100%; Sole Member)
     Great Plains Wind Class A Holdings, LLC (100%; Sole Member)
      Great Plains Wind, LLC (5% Class A; Managing Member)
        Bronco Plains Wind, LLC (100%; Sole Member)
        Crowned Ridge Wind, LLC (100%; Sole Member)
          Crowned Ridge Interconnection, LLC (50%; Managing Member)
   Great Plains Wind Portfolio, LLC (100%; Sole Member)
     Great Plains Wind, LLC (95%; Class A Member)
      Bronco Plains Wind, LLC (100%; Sole Member)
      Crowned Ridge Wind, LLC (100%; Sole Member)
        Crowned Ridge Interconnection, LLC (50%; Managing Member)
 Limon Wind III Funding, LLC (100%; Sole Member)
   Limon Wind III Holdings, LLC (100%; Sole Member)
     Limon Wind III, LLC (100%; Class A Member)
 Mountain Sunrise Funding, LLC (100%; Sole Member)
   Mountain Sunrise Portfolio, LLC (100%; Sole Member)
     Mountain Sunrise Solar, LLC (100%; Class A Member)
      Bluebell Solar, LLC (100%; Sole Member)
        Capricorn Bell Interconnection, LLC (25%; Member)
      Coolidge Solar I, LLC (100%; Sole Member)
      Titan Solar, LLC (100%; Sole Member)
 Neptune Energy Center, LLC (100%; Sole Member)
 Niyol Wind, LLC (100%; Sole Member)
 Rosales Solar Partners, LLC (100%; Sole Member)
   Rosales Solar Funding, LLC (1%; Member)
     Rosales Solar Holdings, LLC (100%; Sole Member)
      Dougherty County Solar LLC (100%; Sole Member)
```

```
Grazing Yak Solar, LLC (100%; Sole Member)
      Quitman Solar, LLC (100%; Sole Member)
 Thunder Wolf Energy Center, LLC (100%; Sole Member)
Northern Cross Investments, Inc. (100%; Shareholder)
Northern Frontier Wind Holding, LLC (100%; Sole Member)
 Northern Frontier Wind Funding, LLC (100%; Sole Member)
   Northern Frontier Wind, LLC (100%; Sole Member)
     FPL Energy Oliver Wind I, LLC (100%; Sole Member)
     Logan Energy Holdings, LLC (100%; Sole Member)
      Logan Wind Energy LLC (100%; Sole Member)
        Peetz Logan Interconnect, LLC (50%; Member)
Northwest Wind Holdings, LLC (100%; Sole Member)
Nutmeg Solar Funding, LLC (100%; Sole Member)
 Nutmeg Solar Holdings, LLC (1%; Member)
   Nutmeg Solar, LLC (100%; Sole Member)
Nutmeg Solar Holdings, LLC (99%; Member)
 Nutmeg Solar, LLC (100%; Sole Member)
OTG, LLC (100%; Sole Member)
Oklahoma Wind Portfolio, LLC (100%; Sole Member)
Oleander Holdings, LLC (100%; Sole Member)
 Oleander Power Project GP, LLC (100%; Sole Member)
   Oleander Power Project, Limited Partnership (1%; General Partner)
 Oleander Power Project LP, LLC (100%; Sole Member)
   Oleander Power Project, Limited Partnership (99%; Limited Partner)
Orange Grove Title Holdings, LLC (100%; Sole Member)
 Orange Grove Title, LLC (100%; Sole Member)
Ord Mountain Solar, LLC (100%; Sole Member)
Osborn Wind II, LLC (100%; Sole Member)
Osceola Windpower II, LLC (100%; Sole Member)
Osceola Windpower, LLC (100%; Sole Member)
Oslo Wind Acquisition, LLC (100%; Sole Member)
 Oslo Wind, LLC (100%; Sole Member)
PNR Wind Holdings, LLC (100%; Sole Member)
PWEC, LLC (100%; Sole Member)
Palmetto Vines Solar, LLC (100%; Sole Member)
Palo Duro Wind Energy II, LLC (100%; Sole Member)
 Palo Duro Wind Interconnection Services, LLC (12%; Member)
Palo Duro Wind Holdings SellCo, LLC (100%; Sole Member)
Pamplico-Florence Solar, LLC (100%; Sole Member)
Pana Solar, LLC (100%; Sole Member)
Pandora Solar, LLC (100%; Sole Member)
Paradise Solar Urban Renewal, L.L.C. (100%; Sole Member)
Paxton Solar, LLC (100%; Sole Member)
Peace Garden Wind Holdings, LLC (100%; Sole Member)
 Peace Garden Wind Funding, LLC (100%; Sole Member)
   Peace Garden Wind, LLC (100%; Sole Member)
     Wilton Wind II, LLC (100%; Sole Member)
Pee Dee Solar Center, LLC (100%; Sole Member)
Pennsylvania Windfarms, LLC (100%; Sole Member)
Penobscot Wind, LLC (100%; Sole Member)
Penta Wind Holding, LLC (100%; Sole Member)
 Penta Wind, LLC (100%; Sole Member)
   Central States Wind Holdings, LLC (100%; Sole Member)
     Central States Wind, LLC (100%; Sole Member)
```

```
High Majestic Wind Energy Center, LLC (100%; Sole Member)
      Wessington Wind Energy Center, LLC (100%; Sole Member)
   Heartland Wind Holding II, LLC (100%; Sole Member)
     Heartland Wind II, LLC (100%; Sole Member)
      Ashtabula Wind, LLC (100%; Sole Member)
      Story Wind, LLC (100%; Sole Member)
Pheasant Run Wind Holdings II, LLC (100%; Sole Member)
Pheasant Run Wind Holdings, LLC (100%; Sole Member)
 Pheasant Run Wind, LLC (100%; Sole Member)
Piedmont Solar, LLC (100%; Sole Member)
Pinal Central Energy Center Holdings, LLC (100%; Sole Member)
 Pinal Central Energy Center, LLC (100%; Sole Member)
Pinehurst Solar, LLC (100%; Sole Member)
Pinewood Solar, LLC (100%; Sole Member)
Pioneer Plains Wind Funding, LLC (100%; Sole Member)
 Pioneer Plains Wind Holdings, LLC (100%; Sole Member)
   Pioneer Plains Wind, LLC (100%; Class A Member)
     Blackwell Wind, LLC (100%; Sole Member)
     Minco Wind III, LLC (100%; Sole Member)
      Minco IV & V Interconnection, LLC (27.04%; Managing Member)
Pocomoke Solar, LLC (100%; Sole Member)
Poinsett Solar, LLC (100%; Sole Member)
Point Beach Solar, LLC (100%; Sole Member)
Port Royal Solar, LLC (100%; Sole Member)
Porta del Sol Solar, LLC (100%; Sole Member)
 Cabo Solar Farm, LLC (100%; Sole Member)
 Moca Solar Farm, LLC (100%; Sole Member)
 North Coast Solar, LLC (100%; Sole Member)
Pretty Prairie Wind, LLC (100%; Sole Member)
Proxima Solar Holdings, LLC (100%; Sole Member)
 Beltran Solar, LLC (100%; Sole Member)
 Crow Creek Solar, LLC (100%; Sole Member)
 Proxima Solar, LLC (100%; Sole Member)
Reclaim Wind Holdings, LLC (100%; Sole Member)
Red Bluff Solar, LLC (100%; Sole Member)
Red Brick Road, LLC (100%; Sole Member)
Red Butte Wind Holdings, LLC (100%; Sole Member)
 Red Butte Wind, LLC (100%; Sole Member)
   Red Butte Transmission Line, LLC (100%; Sole Member)
Red Hill Solar, LLC (100%; Sole Member)
Red Raider Wind Holdings, LLC (100%; Sole Member)
 Red Raider Wind, LLC (100%; Sole Member)
Red River Solar, LLC (100%; Sole Member)
Red River Wind Funding, LLC (100%; Sole Member)
 Red River Wind Holdings, LLC (100%; Sole Member)
   Red River Wind, LLC (100%; Class A Member)
     Blue Summit Wind, LLC (100%; Sole Member)
     Wolf Ridge Wind, LLC (100%; Sole Member)
Red Sky Portfolio, LLC (100%; Sole Member)
 Red Sky Solar Funding, LLC (100%; Sole Member)
   Red Sky Solar Holdings, LLC (100%; Sole Member)
     Red Sky Solar Class A Holdings, LLC (100%; Sole Member)
      Red Sky Solar, LLC (100%; Class A Member)
        Blythe Solar III, LLC (100%; Sole Member)
```

```
NextEra Blythe Solar Energy Center, LLC (25%; Member)
        Blythe Solar IV, LLC (100%; Sole Member)
          NextEra Blythe Solar Energy Center, LLC (25%; Member)
Redwood Trails Portfolio, LLC (100%; Sole Member)
 Redwood Trails Wind Holdings, LLC (100%; Sole Member)
   Redwood Trails Wind, LLC (100%; Sole Member)
    Butler Ridge Wind Energy Center, LLC (100%; Sole Member)
    FPL Energy Montezuma Wind, LLC (100%; Sole Member)
    Minco Wind II, LLC (100%; Sole Member)
      Minco Wind Interconnection Services, LLC (50%; Member)
Renewable Choice Services, LLC (100%; Sole Member)
Renewable Portfolio Holdings, LLC (100%; Sole Member)
 NEP US SellCo, LLC (100%; Sole Member)
   Rosmar Class B Funding, LLC (100%; Sole Member)
    Rosmar Class B Holdings, LLC (100%; Sole Member)
      Rosmar Holdings, LLC (100% Class B; Member)
        Marshall Solar, LLC (100%; Sole Member)
        Roswell Solar, LLC (100%; Sole Member)
          Roswell Solar Holdings, LLC (100%; Sole Member)
 Pine Brooke Funding, LLC (100%; Sole Member)
   Pine Brooke Class A Holdings, LLC (10%; Class A Member)
    Pine Brooke, LLC (100%; Class A Member)
      Blue Summit III Wind, LLC (100%; Sole Member)
        Blue Summit Interconnection, LLC (25%; Member)
      Harmony Florida Solar, LLC (100%; Sole Member)
      Ponderosa Wind, LLC (100%; Sole Member)
      Saint Solar, LLC (100%; Sole Member)
      Sanford Airport Solar, LLC (100%; Sole Member)
      Soldier Creek Wind, LLC (100%; Sole Member)
      Taylor Creek Solar, LLC (100%; Sole Member)
 SIP SellCo, LLC (100%; Sole Member)
 Solar Holdings Portfolio 12, LLC (1%; Class B Member)
   Chicot Solar Holdings, LLC (100%; Sole Member)
     Chicot Solar, LLC (100%; Sole Member)
   DG Portfolio 2019 Holdings, LLC (100%; Sole Member)
    DG Portfolio 2019, LLC (100%; Sole Member)
      DG Amaze, LLC (100%; Sole Member)
      DG California Solar, LLC (100%; Sole Member)
      DG Colorado Solar, LLC (100%; Sole Member)
      DG LF Solar, LLC (100%; Sole Member)
      DG Minnesota CSG 1, LLC (100%; Sole Member)
      DG Minnesota CSG, LLC (100%; Sole Member)
      DG New Jersey Solar, LLC (100%; Sole Member)
      DG New York Solar, LLC (100%; Sole Member)
      DG Northeast Solar, LLC (100%; Sole Member)
      DG SUNY Solar 1, LLC (100%; Sole Member)
      DG Southwest Solar Portfolio 2019, LLC (100%; Sole Member)
      HL Solar LLC (100%; Sole Member)
   DG Waipio, LLC (100% Sole Member)
     Pacific Energy Solutions LLC (100%; Sole Member)
   W2 Solar Holdings, LLC (100%; Sole Member)
     Sierra Solar Funding, LLC (100%; Sole Member)
      Sierra Solar Holdings, LLC (100%; Sole Member)
        Westside Solar, LLC (100%; Sole Member)
```

```
Whitney Point Solar, LLC (100%; Sole Member)
Resurgence Solar I, LLC (100%; Sole Member)
Retail Consulting Holdco, LLC (100%; Sole Member)
 Retail Consulting Project Co. 1, LLC (100%; Sole Member)
   Premier Power Solutions, LLC (100%; Sole Member)
 Retail Consulting Project Co. 2, LLC (100%; Sole Member)
   Usource, Inc. (100%; Shareholder)
     Usource, L.L.C. (100%; Sole Member)
 Retail Consulting Project Co. 3, LLC (100%; Sole Member)
Rising Star Solar Holdings, LLC (100%; Sole Member)
 Rising Star Solar, LLC (100%; Sole Member)
Riverline Energy Center, LLC (100%; Sole Member)
Roadrunner Solar Portfolio Holdings, LLC (100%; Sole Member)
 Roadrunner Solar Portfolio, LLC (100%; Sole Member)
Rocksdrift Energy Center, LLC (100%; Sole Member)
Rodeo Wind Funding, LLC (100%; Sole Member)
 Rodeo Wind Holdings, LLC (100%; Sole Member)
   Rodeo Wind Class A Holdings, LLC (100%; Sole Member)
    Rodeo Wind, LLC (100%; Class A Member)
      Cedar Springs Wind III, LLC (100%; Sole Member)
      Mohave County Wind Farm LLC (100%; Sole Member)
      NextEra Energy Qualified Opportunity Zone Business I, LLC (100%;
      Class B Member)
        Cedar Springs Wind, LLC (100%; Sole Member)
      Roundhouse Renewable Energy, LLC (100%; Sole Member)
Rosales Solar Funding, LLC (99%; Managing Member)
 Rosales Solar Holdings, LLC (100%; Sole Member)
   Dougherty County Solar LLC (100%; Sole Member)
   Grazing Yak Solar, LLC (100%; Sole Member)
   Quitman Solar, LLC (100%; Sole Member)
Rose Wind Funding, LLC (100%; Sole Member)
 Rose Wind Holdings, LLC (100%; Sole Member)
   Rose Wind Class A Holdings, LLC (100%; Sole Member)
    Rose Wind, LLC (100%; Class A Member)
      Cerro Gordo Wind, LLC (100%; Sole Member)
      Jordan Creek Wind Farm LLC (100%; Sole Member)
      Northern Divide Wind, LLC (100%; Sole Member)
      Wheatridge Wind II, LLC (100%; Sole Member)
        Wheatridge Interconnection, LLC (28.17%; Member)
Rosmar Class A Funding, LLC (100%; Sole Member)
 Rosmar Class A Holdings, LLC (100%; Sole Member)
   Rosmar Holdings, LLC (100% Class A; Managing Member)
    Marshall Solar, LLC (100%; Sole Member)
    Roswell Solar, LLC (100%; Sole Member)
      Roswell Solar Holdings, LLC (100%; Sole Member)
Roundhouse Renewables Holdings, LLC (100%; Sole Member)
Route 66 Solar Energy Center, LLC (100%; Sole Member)
 Route 66 Solar Holdings, LLC (100%; Sole Member)
Rush Springs Energy Storage, LLC (100%; Sole Member)
Rush Springs Wind Expansion, LLC (100%; Sole Member)
S4 Funding, LLC (100%; Sole Member)
 S4 Funding Holdings, LLC (100%; Sole Member)
   Silver State South Solar, LLC (50.01%; Member)
     Silver State Solar Power South, LLC (100%; Sole Member)
```

```
SIP Management, LLC (100%; Sole Member)
SR Wind Holdings, LLC (100%; Sole Member)
 Sky River Wind, LLC (100%; Sole Member)
Saint Solar II, LLC (100%; Sole Member)
Sand Hill Energy Center, LLC (100%; Sole Member)
Sandy Solar, LLC (100%; Sole Member)
Searcy Solar, LLC (100%; Sole Member)
Sebree Solar, LLC (100%; Sole Member)
Sentry Solar, LLC (100%; Sole Member)
Shamrock Wind, LLC (100%; Sole Member)
Shaw Creek Funding, LLC (100%; Sole Member)
 Shaw Creek Solar Holdings, LLC (99%; Managing Member)
   Shaw Creek Solar, LLC (100%; Sole Member)
Shaw Creek Investments, LLC (100%; Sole Member)
 Shaw Creek Solar Holdings, LLC (1%; Member)
   Shaw Creek Solar, LLC (100%; Sole Member)
Shellman Solar, LLC (100%; Sole Member)
Sholes Wind Funding, LLC (100%; Sole Member)
 Sholes Wind Holdings, LLC (100%; Sole Member)
   Sholes Wind Class A Holdings, LLC (100%; Sole Member)
     Sholes Wind, LLC (5% Class A; Managing Member)
 Sholes Wind Portfolio, LLC (100%; Sole Member)
   Sholes Wind, LLC (95%; Class A Member)
Silver Maple Wind, LLC (100%; Sole Member)
Silverline Energy Center, LLC (100%; Sole Member)
Sirius Solar, LLC (100%; Sole Member)
Skeleton Creek Energy Center, LLC (100%; Sole Member)
Sky River Wind Holdings, LLC (100%; Sole Member)
 Sky River LLC (100%; Sole Member)
Skylight Solar, LLC (100%; Sole Member)
Solar Holdings SellCo, LLC (100%; Sole Member)
 Adelanto CA I, LLC (100%; Sole Member)
   Adelanto Solar Funding, LLC (49.99%; Managing Member)
    Adelanto Solar Holdings, LLC (100%; Sole Member)
      Adelanto Solar II, LLC (100%; Sole Member)
      Adelanto Solar, LLC (100%; Sole Member)
 McCoy CA I, LLC (100%; Sole Member)
   McCoy Solar Holdings, LLC (49.99%; Managing Member)
    McCoy Solar Funding, LLC (100%; Sole Member)
      McCoy Solar, LLC (100%; Sole Member)
        NextEra Desert Center Blythe, LLC (50%; Member)
Sonoran Solar Energy, LLC (100%; Sole Member)
South Lake Solar, LLC (100%; Sole Member)
South Texas Gen-Tie, LLC (100%; Sole Member)
 Horse Ridge Wind Funding, LLC (100%; Sole Member)
   Horse Ridge Wind Holdings, LLC (100%; Sole Member)
    Horse Ridge Wind Class A Holdings, LLC (100%; Sole Member)
      Horse Ridge Wind, LLC (5% Class A; Managing Member)
        Cap Ridge Wind II, LLC (100%; Sole Member)
          Cap Ridge Interconnection, LLC (27%; Member)
        Horse Hollow Wind II, LLC (100%; Sole Member)
        Horse Hollow Wind IV, LLC (100%; Sole Member)
   Horse Ridge Wind Portfolio, LLC (100%; Sole Member)
    Horse Ridge Wind, LLC (95%; Class A Member)
```

```
Cap Ridge Wind II, LLC (100%; Sole Member)
        Cap Ridge Interconnection, LLC (27%; Member)
      Horse Hollow Wind II, LLC (100%; Sole Member)
      Horse Hollow Wind IV, LLC (100%; Sole Member)
 Lone Star Wind Holdings, LLC (100%; Sole Member)
   Lone Star Wind, LLC (100%; Sole Member)
    FPL Energy Post Wind GP, LLC (100%; Sole Member)
      Post Wind Farm LP (1%; General Partner)
    FPL Energy Post Wind LP, LLC (100%; Sole Member)
      Post Wind Farm LP (99%; Limited Partner)
 Palmwood Wind Funding, LLC (100%; Sole Member)
   Palmwood Wind Holdings, LLC (100%; Sole Member)
     Palmwood Wind Class A Holdings, LLC (100%; Sole Member)
      Palmwood Wind, LLC (100%; Class A Member)
        Horse Hollow Wind III, LLC (100%; Sole Member)
        Post Wind, LLC (100%; Sole Member)
   Palmwood Wind Portfolio, LLC (100%; Sole Member)
 Topaz Wind Funding, LLC (100%; Sole Member)
   Topaz Wind Holdings, LLC (100%; Sole Member)
     Topaz Wind Class A Holdings, LLC (100%; Sole Member)
      Topaz Wind, LLC (100%; Class A Member)
        Callahan Wind Divide, LLC (100%; Sole Member)
        Horse Hollow Wind I, LLC (100%; Sole Member)
Southern Grove Solar, LLC (100%; Sole Member)
Southland Solar, LLC (100%; Sole Member)
Southwest Solar Holdings, LLC (100%; Sole Member)
 Hatch Solar Energy Center I LLC (100%; Sole Member)
Southwest Wind Funding, LLC (100%; Sole Member)
 Southwest Wind Class A Holdings, LLC (100%; Sole Member)
   Langdon Wind, LLC (100%; Sole Member)
   Southwest Wind, LLC (100%; Class A Member)
     Elk City Renewables II, LLC (100%; Sole Member)
   Whiptail Wind, LLC (100%; Class A Member)
     Casa Mesa Wind, LLC (100%; Sole Member)
      Casa Mesa Wind Investments, LLC (100%; Sole Member)
    Langdon Renewables, LLC (100%; Sole Member)
    New Mexico Wind, LLC (100%; Sole Member)
      Pacific Power Investments, LLC (100%; Sole Member)
Spade Run, LLC (100%; Sole Member)
St. Landry Solar, LLC (100%; Sole Member)
Stagecoach-Cassatt Solar, LLC (100%; Sole Member)
Stanton Clean Energy, LLC (100%; Sole Member)
Stark Wind, LLC (100%; Sole Member)
Stateline Solar, LLC (100%; Sole Member)
Steel River Solar, LLC (100%; Sole Member)
Sterling Wind Funding, LLC (100%; Sole Member)
 Sterling Wind Holdings, LLC (100%; Sole Member)
   Sterling Wind Class A Holdings, LLC (100%; Sole Member)
     Sterling Wind, LLC (100%; Class A Member)
      Cap Ridge Wind I, LLC (100%; Sole Member)
        Cap Ridge Interconnection, LLC (39%; Managing Member)
      Cap Ridge Wind III, LLC (100%; Sole Member)
        Cap Ridge Interconnection, LLC (34%; Member)
      Cap Ridge Wind IV, LLC (100%; Sole Member)
```

```
Capricorn Bell Interconnection, LLC (50%; Managing Member)
Storey Bend Solar, LLC (100%; Sole Member)
Storey Energy Center, LLC (100%; Sole Member)
Stuttgart Solar Holdings, LLC (100%; Sole Member)
 Stuttgart Solar, LLC (100%; Sole Member)
Sullivan Street Investments, Inc. (100%; Shareholder)
Sumter County Solar, LLC (100%; Sole Member)
Swamp Fox Solar I, LLC (100%; Sole Member)
Sweetgrass Solar, LLC (100%; Sole Member)
Sycamore Solar, LLC (100%; Sole Member)
TET Holdings, LLC (100%; Sole Member)
Talladega Solar, LLC (100%; Sole Member)
Three Waters Wind Farm Holdings, LLC (100%; Sole Member)
 Three Waters Wind Farm, LLC (100%; Sole Member)
Tilton Heights Energy Center, LLC (100%; Sole Member)
Timberwolf Wind, LLC (100%; Sole Member)
Tower Associates, LLC (100%; Sole Member)
Trailblazer Wind Funding, LLC (100%; Sole Member)
 Trailblazer Wind Holdings, LLC (100%; Sole Member)
   Trailblazer Wind Class A Holdings, LLC (100%; Sole Member)
     Trailblazer Wind, LLC (100%; Class A Member)
      Blue Summit II Wind, LLC (100%; Sole Member)
        Blue Summit Interconnection, LLC (25%; Member)
      Javelina Wind Holdings III, LLC (100%; Sole Member)
        Torrecillas Wind Energy, LLC (100%; Sole Member)
          Torrecillas Interconnection, LLC (100%; Sole Member)
Tsuga Pine Wind Holdings, LLC (100%; Sole Member)
 Tsuga Pine Wind, LLC (100%; Sole Member)
Tuscola Wind III, LLC (100%; Sole Member)
Two Creeks Solar Holdings, LLC (100%; Sole Member)
 Two Creeks Solar, LLC (100%; Sole Member)
Umatilla Depot Solar, LLC (100%; Sole Member)
Valencia Energy Storage, LLC (100%; Sole Member)
Valley Farms Solar, LLC (100%; Sole Member)
Vansycle III Wind, LLC (100%; Sole Member)
Vaquero Wind Funding, LLC (100%; Sole Member)
 Vaquero Wind Holdings, LLC (100%; Sole Member)
   Vaquero Wind Class A Holdings, LLC (100%; Sole Member)
    Vaguero Wind, LLC (100%; Class A Member)
      Armadillo Flats Wind Project, LLC (100%; Sole Member)
      Bonita Wind, LLC (100%; Sole Member)
        Lorenzo Wind, LLC (100%; Sole Member)
        Wildcat Ranch Wind Project, LLC (100%; Sole Member)
Vasco Winds Holdings, LLC (100%; Sole Member)
 Vasco Winds, LLC (100%; Sole Member)
Victory Renewables, LLC (100%; Sole Member)
WPP 1993 Holdings, LLC (100%; Sole Member)
 Windpower Partners 1993, LLC (100%; Sole Member)
Wadley Solar, LLC (100%; Sole Member)
Walleye Wind, LLC (100%; Sole Member)
Washington County Solar, LLC (100%; Sole Member)
Washington Republic Wind, LLC (100%; Sole Member)
Watkins Glen Wind, LLC (100%; Sole Member)
Watonga Wind, LLC (100%; Sole Member)
```

```
Waymart Wind II, LLC (100%; Sole Member)
West Fork Wind, LLC (100%; Sole Member)
West Gardner Solar, LLC (100%; Sole Member)
West Hills Wind, LLC (100%; Sole Member)
West Memphis Solar II, LLC (100%; Sole Member)
West Memphis Solar, LLC (100%; Sole Member)
Western Wind Holdings, LLC (100%; Sole Member)
Wheatbelt Wind, LLC (100%; Sole Member)
Wheatridge Solar Energy Center, LLC (100%; Sole Member)
 Wheatridge Interconnection, LLC (7.04%; Member)
Wheatridge Wind Holdings, LLC (100%; Sole Member)
 Swaggart Energy Transmission, LLC (100%; Sole Member)
 Wheatridge East Wind, LLC (100%; Sole Member)
 Wheatridge Interconnection, LLC (64.79%; Managing Member)
 Wheatridge Wind Energy, LLC (100%; Sole Member)
White Mesa Holdings, LLC (100%; Sole Member)
 White Mesa Wind, LLC (100%; Sole Member)
White Rose Blanket, LLC (100%; Sole Member)
Whitehurst Solar, LLC (100%; Sole Member)
Wild Prairie Wind Holdings, LLC (100%; Sole Member)
 Wild Prairie Wind, LLC (100%; Sole Member)
Wildflower Wind Funding, LLC (100%; Sole Member)
 Wildflower Wind Holdings, LLC (100%; Sole Member)
   Wildflower Wind Class A Holdings, LLC (100%; Sole Member)
    Wildflower Wind, LLC (5% Class A; Managing Member)
      Ashtabula Wind I, LLC (100%; Sole Member)
      Wessington Springs Wind, LLC (100%; Sole Member)
      Wilton Wind Energy II, LLC (100%; Sole Member)
 Wildflower Wind Portfolio, LLC (100%; Sole Member)
   Wildflower Wind, LLC (95%; Class A Member)
     Ashtabula Wind I, LLC (100%; Sole Member)
    Wessington Springs Wind, LLC (100%; Sole Member)
    Wilton Wind Energy II, LLC (100%; Sole Member)
Wildwood Solar, LLC (100%; Sole Member)
Wilsonville Solar, LLC (100%; Sole Member)
Wilton Wind IV, LLC (100%; Sole Member)
Winchendon Energy Center, LLC (100%; Sole Member)
Wind Holdings, Inc. (100%; Shareholder)
 NextEra Analytics, Inc. (100%; Shareholder)
Windpower Partners 1994, LLC (100%; Sole Member)
Wisteria Solar, LLC (100%; Sole Member)
Wooden Horse, LLC (100%; Sole Member)
Woods Wind Funding, LLC (100%; Sole Member)
 Woods Wind Holdings, LLC (25%; Managing Member)
   FPL Energy Oliver Wind II, LLC (100%; Sole Member)
   Peetz Table Wind Energy, LLC (100%; Sole Member)
   Woods Wind Class A Holdings, LLC (100%; Sole Member)
    Woods Wind, LLC (100%; Class A Member)
      Oklahoma Wind, LLC (100%; Sole Member)
        FPL Energy Oklahoma Wind Finance, LLC (100%; Sole Member)
      Oliver Wind Energy Center II, LLC (100%; Sole Member)
      Peetz Table Wind, LLC (100%; Sole Member)
        Peetz Logan Interconnect, LLC (50%; Managing Member)
      Sooner Wind, LLC (100%; Sole Member)
```

```
Wilton Wind Energy I, LLC (100%; Sole Member)
 Yellow Pine Energy Center I, LLC (100%; Sole Member)
 Yellow Pine Energy Center II, LLC (100%; Sole Member)
 Yellow Pine Energy Center III, LLC (100%; Sole Member)
 Yellow Pine Solar, LLC (100%; Sole Member)
 York Energy Center, LLC (100%; Sole Member)
 Zion Solar, LLC (100%; Sole Member)
FPL Group International, Inc. (100%; Shareholder)
 High Ground Investments, LLC (100%; Sole Member)
   NextEra Energy Global Holdings Cooperatieve U.A. (0.1%; Member)
    NextEra Energy Global Holdings B.V. (100%; Shareholder)
      NextEra Energy Canada Holdings B.V. (100%; Shareholder)
        NextEra Energy Canada GP, LLC (100%; Sole Member)
          NextEra Energy Canada, LP (0.0001%; General Partner)
           Aquilo Holdings LP, ULC (100%; Shareholder)
             Aquilo LP, ULC (100%; Shareholder)
               Mount Copper, LP (99.99%; Limited Partner)
               Pubnico Point Wind Farm Inc. (100%; Shareholder)
               Pubnico Point, LP (99.99%; Limited Partner)
           Battersea Solar GP, Inc. (100%; Shareholder)
             Battersea Solar, LP (0.0001%; General Partner)
           Battersea Solar LP, ULC (100%; Shareholder)
             Battersea Solar, LP (89.9999%; Limited Partner)
           Buffalo Trail Solar GP, Inc. (100%; Shareholder)
             Buffalo Trail Solar, LP (0.0001%; General Partner)
           Buffalo Trail Solar LP, ULC (100%; Shareholder)
             Buffalo Trail Solar, LP (99.9999%; Limited Partner)
           Clarabelle I Solar GP, Inc. (100%; Shareholder)
             Clarabelle I Solar, LP (0.0001%; General Partner)
           Clarabelle I Solar LP, ULC (100%; Shareholder)
             Clarabelle I Solar, LP (89.9999%; Limited Partner)
           Clarabelle II Solar LP, ULC (100%; Shareholder)
             Clarabelle II Solar, LP (89.9999%; Limited Partner)
           Clarabelle II Solar GP, Inc. (100%; Shareholder)
             Clarabelle II Solar, LP (0.0001%; General Partner)
           Clarabelle III Solar GP, Inc. (100%; Shareholder)
             Clarabelle III Solar, LP (0.0001%; General Partner)
           Clarabelle III Solar LP, ULC (100%; Shareholder)
             Clarabelle III Solar, LP (99.9999%; Limited Partner)
           Cordukes Solar GP, Inc. (100%; Shareholder)
             Cordukes Solar, LP (0.0001%; General Partner)
           Cordukes Solar LP, ULC (100%; Shareholder)
             Cordukes Solar, LP (89.9999%; Limited Partner)
           Costigan Wind GP, Inc. (100%; Shareholder)
             Costigan Wind, LP (0.0001%; General Partner)
           Costigan Wind LP, ULC (100%; Shareholder)
             Costigan Wind, LP (99.9999%; Limited Partner)
           Elmira Energy Storage GP, LLC (100%; Sole Member)
             Elmira Energy Storage GP, ULC (100%; Shareholder)
               Elmira Energy Storage, LP (0.0001%; General Partner)
           Elmira Energy Storage LP, ULC (100%; Shareholder)
             Elmira Energy Storage, LP (99.9999%; Limited Partner)
           Elmsthorpe Wind GP, Inc. (100%; Shareholder)
             Elmsthorpe Wind, LP (0.0001%; General Partner)
```

```
Elmsthorpe Wind LP, ULC (100%; Shareholder)
 Elmsthorpe Wind, LP (99.9999%; Limited Partner)
Ghost Pine Energy Storage GP, Inc. (100%; Shareholder)
 Ghost Pine Energy Storage, LP (0.0001%; General Partner)
Ghost Pine Energy Storage LP, ULC (100%; Shareholder)
 Ghost Pine Energy Storage, LP (99.9999%; Limited Partner)
Glenridge Wind GP, Inc. (100%; Shareholder)
 Glenridge Wind, LP (0.0001%; General Partner)
Glenridge Wind LP, ULC (100%; Shareholder)
 Glenridge Wind, LP (99.9999%; Limited Partner)
Hardy Creek Wind GP, Inc. (100%; Shareholder)
 Hardy Creek Wind, LP (0.0001%; General Partner)
Hardy Creek Wind, ULC (100%; Shareholder)
 Hardy Creek Wind, LP (89.9999%; Limited Partner)
Heritage Wind GP, Inc. (100%; Shareholder)
 Heritage Wind, LP (0.0001%; General Partner)
Heritage Wind LP, ULC (100%; Shareholder)
 Heritage Wind, LP (99.9999%; Limited Partner)
High Hills Wind GP, Inc. (100%; Shareholder)
 High Hills Wind, LP (0.0001%; General Partner)
High Hills Wind LP, ULC (100%; Shareholder)
 High Hills Wind, LP (99.9999%; Limited Partner)
Kitscoty Wind GP, Inc. (100%; Shareholder)
 Kitscoty Wind, LP (0.0001%; General Partner)
Kitscoty Wind LP, ULC (100%; Shareholder)
 Kitscoty Wind, LP (99.9999%; Limited Partner)
Living Skies Solar 10 GP, Inc. (100%; Shareholder)
 Living Skies Solar 10, LP (0.0001%; General Partner)
Living Skies Solar 10 LP, ULC (100%; Shareholder)
 Living Skies Solar 10, LP (99.9999%; Limited Partner)
McAdam Wind GP, Inc. (100%; Shareholder)
 McAdam Wind, LP (0.0001%; General Partner)
McAdam Wind LP, ULC (100%; Shareholder)
 McAdam Wind, LP (99.9999%; Limited Partner)
Minudie Wind GP, Inc. (100%; Shareholder)
 Minudie Wind, LP (0.0001%; General Partner)
Minudie Wind LP, ULC (100%; Shareholder)
 Minudie Wind, LP (99.9999%; Limited Partner)
Mount Copper GP, Inc. (100%; Shareholder)
 Mount Copper, LP (0.01%; General Partner)
NextEra Energy Canada Storage GP, Inc. (100%; Shareholder)
 NextEra Energy Canada Storage, LP (0.0001%; General Partner)
NextEra Energy Canada Storage LP, ULC (100%; Shareholder)
 NextEra Energy Canada Storage, LP (99.9999%; Limited Partner)
NextEra Energy Canadian Holdings, ULC (100%; Shareholder)
 Bornish Wind BC Holdings, ULC (100%; Shareholder)
   Bornish Wind Funding GP, LLC (100%; Sole Member)
     Bornish Wind Funding GP, ULC (100%; Shareholder)
      Bornish Wind Funding, LP (0.0001%; General Partner)
        Bornish Wind GP, LLC (100%; Sole Member)
          Bornish Wind GP, ULC (100%; Shareholder)
           Bornish Wind, LP (0.01%; General Partner)
        Bornish Wind, LP (99.99%; Limited Partner)
   Bornish Wind Funding, LP (99.9999%; Limited Partner)
```

```
Bornish Wind GP, LLC (100%; Sole Member)
     Bornish Wind GP, ULC (100%; Shareholder)
      Bornish Wind, LP (0.01%; General Partner)
   Bornish Wind, LP (99.99%; Limited Partner)
CP II CAD Holdings LP GP, LLC (100%; Sole Member)
 CP II Holdings LP GP, ULC (100%; Shareholder)
   CP II Holdings, LP (0.0001%; General Partner)
     CP II Funding GP, LLC (100%; Sole Member)
      CP II Funding GP, ULC (100%; Shareholder)
        CP II Funding, LP (0.0001%; General Partner)
          Cedar Point II Limited Partnership (49.995%; Limited
          Partner)
     CP II Holdings LP, ULC (100%; Shareholder)
      CP II Funding, LP (99.9999%; Limited Partner)
        Cedar Point II Limited Partnership (49.995%; Limited
        Partner)
CP II Holdings GP, Inc. (100%; Shareholder)
 Cedar Point II GP Inc. (50%; Shareholder)
   Cedar Point II Limited Partnership (0.01%; General Partner)
CP II Holdings, LP (99.9999%; Limited Partner)
 CP II Funding GP, LLC (100%; Sole Member)
   CP II Funding GP, ULC (100%; Shareholder)
     CP II Funding, LP (0.0001%; General Partner)
      Cedar Point II Limited Partnership (49.995%; Limited
      Partner)
 CP II Holdings LP, ULC (100%; Shareholder)
   CP II Funding, LP (99.9999%; Limited Partner)
     Cedar Point II Limited Partnership (49.995%; Limited
     Partner)
East Durham Wind BC Holdings, ULC (100%; Shareholder)
 East Durham Wind Funding GP, LLC (100%; Sole Member)
   East Durham Wind Funding GP, ULC (100%; Shareholder)
     East Durham Wind Funding, LP (0.0001%; General Partner)
      East Durham Wind GP, LLC (100%; Sole Member)
        East Durham Wind GP, ULC (100%; Shareholder)
          East Durham Wind, LP (0.0001%; General Partner)
      East Durham Wind, LP (99.9999%; Limited Partner)
 East Durham Wind Funding, LP (99.9999%; Limited Partner)
   East Durham Wind GP, LLC (100%; Sole Member)
     East Durham Wind GP, ULC (100%; Shareholder)
      East Durham Wind, LP (0.0001%; General Partner)
   East Durham Wind, LP (99.9999%; Limited Partner)
Goshen Wind BC Holdings, ULC (100%; Shareholder)
 Goshen Wind Funding GP, LLC (100%; Sole Member)
   Goshen Wind Funding GP, ULC (100%; Shareholder)
     Goshen Wind Funding, LP (0.0001%; General Partner)
      Goshen Wind GP, LLC (100%; Sole Member)
        Goshen Wind GP, ULC (100%; Shareholder)
          Goshen Wind, LP (0.0001%; General Partner)
      Goshen Wind, LP (99.9999%; Limited Partner)
 Goshen Wind Funding, LP (99.9999%; Limited Partner)
   Goshen Wind GP, LLC (100%; Sole Member)
     Goshen Wind GP, ULC (100%; Shareholder)
      Goshen Wind, LP (0.0001%; General Partner)
```

```
Goshen Wind, LP (99.9999%; Limited Partner)
Kerwood Wind BC Holdings, ULC (100%; Shareholder)
 Kerwood Wind Funding GP, LLC (100%; Sole Member)
   Kerwood Wind Funding GP, ULC (100%; Shareholder)
     Kerwood Wind Funding, LP (0.0001%; General Partner)
      Kerwood Wind GP, LLC (100%; Sole Member)
        Kerwood Wind GP, ULC (100%; Shareholder)
          Kerwood Wind, LP (0.0001%; General Partner)
      Kerwood Wind, LP (99.9999%; Limited Partner)
 Kerwood Wind Funding, LP (99.9999%; Limited Partner)
   Kerwood Wind GP, LLC (100%; Sole Member)
     Kerwood Wind GP, ULC (100%; Shareholder)
      Kerwood Wind, LP (0.0001%; General Partner)
   Kerwood Wind, LP (99.9999%; Limited Partner)
Mount Miller Holdings GP, LLC (100%; Sole Member)
 Mount Miller Holdings GP, ULC (100%; Shareholder)
   Mount Miller Holdings II, LP (0.0001%; General Partner)
     Mount Miller Holdco, LLC (100%; Sole Member)
      Mount Miller Holdco, ULC (100%; Shareholder)
        4263766 Canada Inc. (100%; Shareholder)
        Mount Miller GP, ULC (100%; Shareholder)
          Mount Miller Wind Energy Limited Partnership (0.01%;
          General Partner)
        Mount Miller GP, ULC (100%; Shareholder)
          Mount Miller Wind Energy Limited Partnership (0.01%;
          General Partner)
     Mount Miller Wind Energy Limited Partnership (99.99%;
     Limited Partner)
     Mount Miller Wind Energy Limited Partnership (Limited
     Partner)
Mount Miller Holdings II, LP (99.9999%; Limited Partner)
 Mount Miller Holdco, LLC (100%; Sole Member)
   Mount Miller Holdco, ULC (100%; Shareholder)
     4263766 Canada Inc. (100%; Shareholder)
     Mount Miller GP, ULC (100%; Shareholder)
      Mount Miller Wind Energy Limited Partnership (0.01%;
      General Partner)
     Mount Miller GP, ULC (100%; Shareholder)
      Mount Miller Wind Energy Limited Partnership (0.01%;
      General Partner)
 Mount Miller Wind Energy Limited Partnership (99.99%; Limited
 Partner)
 Mount Miller Wind Energy Limited Partnership (Limited Partner)
NECD Holdings, LP (99.9999%; Limited Partner)
 NextEra Canada Development, LP (99.9999%; Limited Partner)
NextEra Canada Constructors, LLC (100%; Sole Member)
 NextEra Canada Constructors GP, ULC (100%; Shareholder)
   NextEra Canada Constructors, LP (0.0001%; General Partner)
NextEra Canada Constructors, LP (99.9999%; Limited Partner)
NextEra Canada Development GP, LLC (100%; Sole Member)
 NextEra Canada Development GP, ULC (100%; Shareholder)
   NECD Holdings, LP (0.0001%; General Partner)
    NextEra Canada Development, LP (99.9999%; Limited Partner)
   NextEra Canada Development, LP (0.0001%; General Partner)
NextEra Canadian IP, Inc. (100%; Shareholder)
```

```
NextEra Energy Canada Equipment, ULC (100%; Shareholder)
   Fortuna GP, LLC (100%; Sole Member)
     Fortuna GP, ULC (100%; Shareholder)
      Ghost Pine Windfarm, LP (0.01%; General Partner)
   Ghost Pine Windfarm, LP (99.99%; Limited Partner)
 NextEra Energy Canadian Operating Services, Inc. (100%;
 Shareholder)
NextEra Energy Equity Partners, LP (100%; Limited Partner)
 NextEra Energy Operating Partners, LP (0.582603849%; Limited
 Partner)
   NextEra Energy US Partners Holdings, LLC (100%; Sole Member)
     Elk City Wind Holdings, LLC (100%; Sole Member)
     Genesis Purchaser Holdings, LLC (100%; Sole Member)
      Genesis Purchaser, LLC (100%; Sole Member)
        Genesis Solar Funding Holdings, LLC (100%; Sole Member)
          Genesis Solar Funding, LLC (100%; Sole Member)
           Genesis Solar Holdings, LLC (31.5131%; Class B Member)
             Elk City Wind, LLC (100%; Sole Member)
             Genesis Solar, LLC (100%; Sole Member)
               NextEra Desert Center Blythe, LLC (50%; Member)
             Golden Plains Class A Holdings, LLC (100%; Sole
             Member)
               Golden Plains, LLC (100%; Class A Member)
                 Baldwin Wind Energy, LLC (100%; Sole Member)
                 Northern Colorado Wind Energy Center II, LLC
                 (100%; Sole Member)
                  Northern Colorado Interconnect, LLC (12.9%;
                  Member)
                 Northern Colorado Wind Energy Center, LLC (100%;
                 Sole Member)
                  Northern Colorado Interconnect, LLC (87.1%;
                  Managing Member)
                 Wilmot Energy Center, LLC (100%; Sole Member)
             Pine Brooke Class A Holdings, LLC (40%; Class C
             Member)
               Pine Brooke, LLC (100%; Class A Member)
                 Blue Summit III Wind, LLC (100%; Sole Member)
                  Blue Summit Interconnection, LLC (25%; Member)
                 Harmony Florida Solar, LLC (100%; Sole Member)
                 Ponderosa Wind, LLC (100%; Sole Member)
                 Saint Solar, LLC (100%; Sole Member)
                 Sanford Airport Solar, LLC (100%; Sole Member)
                 Soldier Creek Wind, LLC (100%; Sole Member)
                 Taylor Creek Solar, LLC (100%; Sole Member)
           Genesis Solar Holdings, LLC (100%; Class A Member)
             Elk City Wind, LLC (100%; Sole Member)
             Genesis Solar, LLC (100%; Sole Member)
               NextEra Desert Center Blythe, LLC (50%; Member)
             Golden Plains Class A Holdings, LLC (100%; Sole
             Member)
               Golden Plains, LLC (100%; Class A Member)
                 Baldwin Wind Energy, LLC (100%; Sole Member)
                 Northern Colorado Wind Energy Center II, LLC
```

```
(100%; Sole Member)
             Northern Colorado Interconnect, LLC (12.9%;
           Northern Colorado Wind Energy Center, LLC (100%;
           Sole Member)
             Northern Colorado Interconnect, LLC (87.1%;
             Managing Member)
           Wilmot Energy Center, LLC (100%; Sole Member)
        Pine Brooke Class A Holdings, LLC (40%; Class C
        Member)
          Pine Brooke, LLC (100%; Class A Member)
           Blue Summit III Wind, LLC (100%; Sole Member)
             Blue Summit Interconnection, LLC (25%; Member)
           Harmony Florida Solar, LLC (100%; Sole Member)
           Ponderosa Wind, LLC (100%; Sole Member)
           Saint Solar, LLC (100%; Sole Member)
           Sanford Airport Solar, LLC (100%; Sole Member)
           Soldier Creek Wind, LLC (100%; Sole Member)
           Taylor Creek Solar, LLC (100%; Sole Member)
Mountain Prairie Wind Holdings, LLC (100%; Sole Member)
 Mountain Prairie Wind, LLC (100%; Sole Member)
   Northern Colorado Wind Energy, LLC (100%; Sole Member)
NextEra Energy Partners Acquisitions, LLC (100%; Sole
Member)
 Baldwin Wind Holdings, LLC (100%; Sole Member)
   Baldwin Wind, LLC (100%; Sole Member)
 Bayhawk Wind Portfolio, LLC (100%; Sole Member)
   Bayhawk Wind Holdings, LLC (100%; Sole Member)
     Bayhawk Wind, LLC (100%; Class A Member)
      Cedar Bluff Wind, LLC (100%; Sole Member)
      Golden Hills Wind, LLC (100%; Sole Member)
        Golden Hills Interconnection, LLC (67.6%; Managing
        Member)
 Golden Plains Funding, LLC (100%; Sole Member)
 Golden West Wind Holdings, LLC (100%; Sole Member)
   Golden West Power Partners, LLC (100%; Class A Member)
 Javelina Wind Funding, LLC (100%; Sole Member)
   Javelina Wind Energy Holdings, LLC (100%; Class A Member)
     Javelina Wind Energy, LLC (100%; Sole Member)
      Javelina Interconnection, LLC (55%; Managing Member)
 Mammoth Plains Wind Project Holdings, LLC (100%; Sole
 Member)
   Mammoth Plains Wind Project, LLC (100%; Class A Member)
 Meadowlark Wind Holdings, LLC (100%; Sole Member)
   Meadowlark Wind, LLC (100%; Sole Member)
     FPL Energy Stateline Holdings, L.L.C. (100%; Sole
     Member)
 NEP Renewables Holdings II, LLC (100%; Sole Member)
   NEP Renewables II, LLC (100% Class A; Managing Member)
     Ashtabula Wind II, LLC (100%; Sole Member)
     Ashtabula Wind III, LLC (100%; Sole Member)
     FPL Energy Vansycle L.L.C. (100%; Sole Member)
```

```
Garden Wind, LLC (100%; Sole Member)
   Perrin Ranch Wind, LLC (100%; Sole Member)
   Rosmar Portfolio, LLC (100%; Sole Member)
    Rosmar Holdings, LLC (100% Class C; Member)
      Marshall Solar, LLC (100%; Sole Member)
      Roswell Solar, LLC (100%; Sole Member)
        Roswell Solar Holdings, LLC (100%; Sole Member)
   SSSS Holdings, LLC (100%; Sole Member)
     Silver State South Solar, LLC (49.99%; Managing
    Member)
      Silver State Solar Power South, LLC (100%; Sole
      Member)
   Tuscola Bay Wind, LLC (100%; Sole Member)
   White Oak Energy Holdings, LLC (100%; Sole Member)
    White Oak Energy LLC (100%; Sole Member)
NEP Renewables Holdings, LLC (100%; Sole Member)
 NEP Renewables, LLC (100% Class A; Managing Member)
   Breckinridge Wind Class A Holdings, LLC (100%; Sole
    Breckinridge Wind Project, LLC (100%; Class A Member)
   Carousel Wind Holdings, LLC (100%; Sole Member)
     Carousel Wind Farm, LLC (100%; Class A Member)
   Monarch Wind Holdings, LLC (100%; Sole Member)
    Monarch Wind, LLC (100%; Class A Member)
      Javelina Wind Holdings II, LLC (100%; Sole Member)
        Javelina Wind Energy II, LLC (100%; Sole Member)
          Javelina Interconnection, LLC (45%; Member)
      Rush Springs Wind Energy, LLC (100%; Sole Member)
   Mountain View Solar Holdings, LLC (100%; Sole Member)
    Mountain View Solar, LLC (100%; Sole Member)
   Pacific Plains Wind Class A Holdings, LLC (100%; Sole
   Member)
    Pacific Plains Wind, LLC (100%; Class A Member)
      Cottonwood Wind Project Holdings, LLC (100%; Sole
        Cottonwood Wind Project, LLC (100%; Sole Member)
      Golden Hills North Wind, LLC (100%; Sole Member)
        Golden Hills Interconnection, LLC (32.4%; Member)
      NextEra Energy Bluff Point, LLC (100%; Sole Member)
   Palomino Wind Holdings, LLC (100%; Sole Member)
     Palomino Wind, LLC (100%; Class A Member)
      Kingman Wind Energy I, LLC (100%; Sole Member)
      Kingman Wind Energy II, LLC (100%; Sole Member)
      Prairie View Wind Holdings, LLC (100%; Sole Member)
        Ninnescah Wind Energy LLC (100%; Sole Member)
NextEra Desert Sunlight Holdings, LLC (99.8%; Member)
 Desert Sunlight Investment Holdings, LLC (50%; Managing
 Member)
   Desert Sunlight Holdings, LLC (100%; Sole Member)
    Desert Sunlight 250, LLC (100%; Sole Member)
    Desert Sunlight 300, LLC (100%; Sole Member)
Nokota Wind Holdings, LLC (100%; Sole Member)
```

```
Nokota Wind, LLC (100%; Class A Member)
     Brady Wind II, LLC (100%; Sole Member)
      Brady Interconnection, LLC (50%; Member)
     Brady Wind, LLC (100%; Sole Member)
      Brady Interconnection, LLC (50%; Managing Member)
 Seiling Wind Investments, LLC (100%; Sole Member)
   Seiling Wind Holdings, LLC (100%; Sole Member)
     Seiling Wind Portfolio, LLC (100%; Class A
     Member)
      Seiling Wind II, LLC (100%; Sole Member)
        Seiling Wind Interconnection Services, LLC (33%;
        Member)
      Seiling Wind, LLC (100%; Sole Member)
        Seiling Wind Interconnection Services, LLC (67%;
        Managing Member)
NextEra Energy Partners Constructors, LLC (100%; Sole
NextEra Energy Partners Solar Acquisitions, LLC (100%; Sole
Member)
 Adelanto CA II, LLC (100%; Sole Member)
   Adelanto Solar Funding, LLC (50.01%; Member)
     Adelanto Solar Holdings, LLC (100%; Sole Member)
      Adelanto Solar II, LLC (100%; Sole Member)
      Adelanto Solar, LLC (100%; Sole Member)
 McCoy CA II, LLC (100%; Sole Member)
   McCoy Solar Holdings, LLC (50.01%; Member)
     McCoy Solar Funding, LLC (100%; Sole Member)
      McCoy Solar, LLC (100%; Sole Member)
        NextEra Desert Center Blythe, LLC (50%; Member)
NextEra Energy Partners Ventures, LLC (100%; Sole Member)
 NEP DC Holdings, LLC (100%; Sole Member)
   Dos Caminos, LLC (50%; Member)
 NET Holdings Management, LLC (100%; Sole Member)
 NextEra Energy Partners Pipelines Holdings, LLC (100%; Sole
   NextEra Energy Partners Pipelines, LLC (100% Class A;
   Managing Member)
     Meade Pipeline Investment Holdings, LLC (100%; Sole
      Meade Pipeline Investment, LLC (100%; Sole Member)
        Meade Pipeline Co LLC (75%; Managing Member)
        Redwood Meade Pipeline, LLC (100%; Sole Member)
          Redwood Midstream, LLC (90%; Managing Member)
           Redwood Meade Midstream MPC, LLC (100%; Sole
           Member)
             Meade Pipeline Co LLC (15%; Member)
           River Road Interests LLC (100%; Sole Member)
             Meade Pipeline Co LLC (10%; Member)
        Redwood Midstream, LLC (10%; Member)
          Redwood Meade Midstream MPC, LLC (100%; Sole
           Meade Pipeline Co LLC (15%; Member)
          River Road Interests LLC (100%; Sole Member)
           Meade Pipeline Co LLC (10%; Member)
 South Texas Midstream Holdings, LLC (100%; Sole Member)
```

```
South Texas Midstream, LLC (100% Class A; Managing
        NET Midstream, LLC (100%; Sole Member)
          NET General Partners, LLC (100%; Sole Member)
           Eagle Ford Midstream, LP (0.1%; General Partner)
           LaSalle Pipeline, LP (0.1%; General Partner)
           Mission Natural Gas Company, LP (0.1%; General
           Partner)
           Mission Valley Pipeline Company, LP (0.1%; General
           Partner)
           Monument Pipeline, LP (0.1%; General Partner)
           NET Mexico Pipeline, LP (0.1%; General Partner)
             NET Mexico Pipeline Partners, LLC (90%; Member)
           Red Gate Pipeline, LP (0.1%; General Partner)
           South Shore Pipeline L.P. (0.1%; General Partner)
          NET Pipeline Holdings LLC (100%; Sole Member)
           Eagle Ford Midstream, LP (99.9%; Limited Partner)
           LaSalle Pipeline, LP (99.9%; Limited Partner)
           Mission Natural Gas Company, LP (99.9%; Limited
           Partner)
           Mission Valley Pipeline Company, LP (99.9%; Limited
           Partner)
           Monument Pipeline, LP (99.9%; Limited Partner)
           NET Mexico Pipeline, LP (99.9%; Limited Partner)
             NET Mexico Pipeline Partners, LLC (90%; Member)
           Red Gate Pipeline, LP (99.9%; Limited Partner)
           South Shore Pipeline L.P. (99.9%; Limited Partner)
   Palo Duro Wind Portfolio, LLC (100%; Sole Member)
     Palo Duro Wind Project Holdings, LLC (100%; Sole Member)
      Palo Duro Wind Energy, LLC (100%; Class A Member)
        Palo Duro Wind Interconnection Services, LLC (88%;
        Managing Member)
   Shafter Solar Portfolio, LLC (100%; Sole Member)
     Shafter Solar Holdings, LLC (100%; Sole Member)
      Shafter Solar, LLC (100%; Sole Member)
NextEra Energy Operating Partners, LP (0.582603849%; Limited
Partner)
 NextEra Energy US Partners Holdings, LLC (100%; Sole Member)
   Elk City Wind Holdings, LLC (100%; Sole Member)
   Genesis Purchaser Holdings, LLC (100%; Sole Member)
     Genesis Purchaser, LLC (100%; Sole Member)
      Genesis Solar Funding Holdings, LLC (100%; Sole Member)
        Genesis Solar Funding, LLC (100%; Sole Member)
          Genesis Solar Holdings, LLC (31.5131%; Class B Member)
           Elk City Wind, LLC (100%; Sole Member)
           Genesis Solar, LLC (100%; Sole Member)
             NextEra Desert Center Blythe, LLC (50%; Member)
           Golden Plains Class A Holdings, LLC (100%; Sole
             Golden Plains, LLC (100%; Class A Member)
               Baldwin Wind Energy, LLC (100%; Sole Member)
               Northern Colorado Wind Energy Center II, LLC
               (100%; Sole Member)
```

```
Member)
           Northern Colorado Wind Energy Center, LLC (100%;
           Sole Member)
             Northern Colorado Interconnect, LLC (87.1%;
             Managing Member)
           Wilmot Energy Center, LLC (100%; Sole Member)
        Pine Brooke Class A Holdings, LLC (40%; Class C
          Pine Brooke, LLC (100%; Class A Member)
           Blue Summit III Wind, LLC (100%; Sole Member)
             Blue Summit Interconnection, LLC (25%; Member)
           Harmony Florida Solar, LLC (100%; Sole Member)
           Ponderosa Wind, LLC (100%; Sole Member)
           Saint Solar, LLC (100%; Sole Member)
           Sanford Airport Solar, LLC (100%; Sole Member)
           Soldier Creek Wind, LLC (100%; Sole Member)
           Taylor Creek Solar, LLC (100%; Sole Member)
      Genesis Solar Holdings, LLC (100%; Class A Member)
        Elk City Wind, LLC (100%; Sole Member)
        Genesis Solar, LLC (100%; Sole Member)
          NextEra Desert Center Blythe, LLC (50%; Member)
        Golden Plains Class A Holdings, LLC (100%; Sole
        Member)
          Golden Plains, LLC (100%; Class A Member)
           Baldwin Wind Energy, LLC (100%; Sole Member)
           Northern Colorado Wind Energy Center II, LLC
            (100%; Sole Member)
             Northern Colorado Interconnect, LLC (12.9%;
             Member)
           Northern Colorado Wind Energy Center, LLC (100%;
           Sole Member)
             Northern Colorado Interconnect, LLC (87.1%;
             Managing Member)
           Wilmot Energy Center, LLC (100%; Sole Member)
        Pine Brooke Class A Holdings, LLC (40%; Class C
        Member)
          Pine Brooke, LLC (100%; Class A Member)
           Blue Summit III Wind, LLC (100%; Sole Member)
             Blue Summit Interconnection, LLC (25%; Member)
           Harmony Florida Solar, LLC (100%; Sole Member)
           Ponderosa Wind, LLC (100%; Sole Member)
           Saint Solar, LLC (100%; Sole Member)
           Sanford Airport Solar, LLC (100%; Sole Member)
           Soldier Creek Wind, LLC (100%; Sole Member)
           Taylor Creek Solar, LLC (100%; Sole Member)
Mountain Prairie Wind Holdings, LLC (100%; Sole Member)
 Mountain Prairie Wind, LLC (100%; Sole Member)
   Northern Colorado Wind Energy, LLC (100%; Sole Member)
NextEra Energy Partners Acquisitions, LLC (100%; Sole
Member)
 Baldwin Wind Holdings, LLC (100%; Sole Member)
   Baldwin Wind, LLC (100%; Sole Member)
 Bayhawk Wind Portfolio, LLC (100%; Sole Member)
   Bayhawk Wind Holdings, LLC (100%; Sole Member)
```

Northern Colorado Interconnect, LLC (12.9%;

```
Bayhawk Wind, LLC (100%; Class A Member)
     Cedar Bluff Wind, LLC (100%; Sole Member)
     Golden Hills Wind, LLC (100%; Sole Member)
      Golden Hills Interconnection, LLC (67.6%; Managing
      Member)
Golden Plains Funding, LLC (100%; Sole Member)
Golden West Wind Holdings, LLC (100%; Sole Member)
 Golden West Power Partners, LLC (100%; Class A Member)
Javelina Wind Funding, LLC (100%; Sole Member)
 Javelina Wind Energy Holdings, LLC (100%; Class A Member)
   Javelina Wind Energy, LLC (100%; Sole Member)
     Javelina Interconnection, LLC (55%; Managing Member)
Mammoth Plains Wind Project Holdings, LLC (100%; Sole
 Mammoth Plains Wind Project, LLC (100%; Class A Member)
Meadowlark Wind Holdings, LLC (100%; Sole Member)
 Meadowlark Wind, LLC (100%; Sole Member)
   FPL Energy Stateline Holdings, L.L.C. (100%; Sole
   Member)
NEP Renewables Holdings II, LLC (100%; Sole Member)
 NEP Renewables II, LLC (100% Class A; Managing Member)
   Ashtabula Wind II, LLC (100%; Sole Member)
   Ashtabula Wind III, LLC (100%; Sole Member)
   FPL Energy Vansycle L.L.C. (100%; Sole Member)
   Garden Wind, LLC (100%; Sole Member)
   Perrin Ranch Wind, LLC (100%; Sole Member)
   Rosmar Portfolio, LLC (100%; Sole Member)
     Rosmar Holdings, LLC (100% Class C; Member)
      Marshall Solar, LLC (100%; Sole Member)
      Roswell Solar, LLC (100%; Sole Member)
        Roswell Solar Holdings, LLC (100%; Sole Member)
   SSSS Holdings, LLC (100%; Sole Member)
     Silver State South Solar, LLC (49.99%; Managing
     Member)
      Silver State Solar Power South, LLC (100%; Sole
      Member)
   Tuscola Bay Wind, LLC (100%; Sole Member)
   White Oak Energy Holdings, LLC (100%; Sole Member)
     White Oak Energy LLC (100%; Sole Member)
NEP Renewables Holdings, LLC (100%; Sole Member)
 NEP Renewables, LLC (100% Class A; Managing Member)
   Breckinridge Wind Class A Holdings, LLC (100%; Sole
   Member)
     Breckinridge Wind Project, LLC (100%; Class A Member)
   Carousel Wind Holdings, LLC (100%; Sole Member)
     Carousel Wind Farm, LLC (100%; Class A Member)
   Monarch Wind Holdings, LLC (100%; Sole Member)
     Monarch Wind, LLC (100%; Class A Member)
      Javelina Wind Holdings II, LLC (100%; Sole Member)
        Javelina Wind Energy II, LLC (100%; Sole Member)
```

```
Javelina Interconnection, LLC (45%; Member)
        Rush Springs Wind Energy, LLC (100%; Sole Member)
    Mountain View Solar Holdings, LLC (100%; Sole Member)
      Mountain View Solar, LLC (100%; Sole Member)
     Pacific Plains Wind Class A Holdings, LLC (100%; Sole
     Member)
      Pacific Plains Wind, LLC (100%; Class A Member)
        Cottonwood Wind Project Holdings, LLC (100%; Sole
        Member)
          Cottonwood Wind Project, LLC (100%; Sole Member)
        Golden Hills North Wind, LLC (100%; Sole Member)
          Golden Hills Interconnection, LLC (32.4%; Member)
        NextEra Energy Bluff Point, LLC (100%; Sole Member)
     Palomino Wind Holdings, LLC (100%; Sole Member)
      Palomino Wind, LLC (100%; Class A Member)
        Kingman Wind Energy I, LLC (100%; Sole Member)
        Kingman Wind Energy II, LLC (100%; Sole Member)
        Prairie View Wind Holdings, LLC (100%; Sole Member)
          Ninnescah Wind Energy LLC (100%; Sole Member)
 NextEra Desert Sunlight Holdings, LLC (99.8%; Member)
   Desert Sunlight Investment Holdings, LLC (50%; Managing
     Desert Sunlight Holdings, LLC (100%; Sole Member)
      Desert Sunlight 250, LLC (100%; Sole Member)
      Desert Sunlight 300, LLC (100%; Sole Member)
 Nokota Wind Holdings, LLC (100%; Sole Member)
   Nokota Wind, LLC (100%; Class A Member)
     Brady Wind II, LLC (100%; Sole Member)
      Brady Interconnection, LLC (50%; Member)
     Brady Wind, LLC (100%; Sole Member)
      Brady Interconnection, LLC (50%; Managing Member)
 Seiling Wind Investments, LLC (100%; Sole Member)
   Seiling Wind Holdings, LLC (100%; Sole Member)
     Seiling Wind Portfolio, LLC (100%; Class A Member)
      Seiling Wind II, LLC (100%; Sole Member)
        Seiling Wind Interconnection Services, LLC (33%;
      Seiling Wind, LLC (100%; Sole Member)
        Seiling Wind Interconnection Services, LLC (67%;
        Managing Member)
NextEra Energy Partners Constructors, LLC (100%; Sole
Member)
NextEra Energy Partners Solar Acquisitions, LLC (100%; Sole
Member)
 Adelanto CA II, LLC (100%; Sole Member)
   Adelanto Solar Funding, LLC (50.01%; Member)
     Adelanto Solar Holdings, LLC (100%; Sole Member)
      Adelanto Solar II, LLC (100%; Sole Member)
      Adelanto Solar, LLC (100%; Sole Member)
 McCoy CA II, LLC (100%; Sole Member)
   McCoy Solar Holdings, LLC (50.01%; Member)
     McCoy Solar Funding, LLC (100%; Sole Member)
      McCoy Solar, LLC (100%; Sole Member)
```

```
NextEra Desert Center Blythe, LLC (50%; Member)
NextEra Energy Partners Ventures, LLC (100%; Sole Member)
 NEP DC Holdings, LLC (100%; Sole Member)
   Dos Caminos, LLC (50%; Member)
 NET Holdings Management, LLC (100%; Sole Member)
 NextEra Energy Partners Pipelines Holdings, LLC (100%; Sole
 Member)
   NextEra Energy Partners Pipelines, LLC (100% Class A;
   Managing Member)
     Meade Pipeline Investment Holdings, LLC (100%; Sole
      Meade Pipeline Investment, LLC (100%; Sole Member)
        Meade Pipeline Co LLC (75%; Managing Member)
        Redwood Meade Pipeline, LLC (100%; Sole Member)
          Redwood Midstream, LLC (90%; Managing Member)
           Redwood Meade Midstream MPC, LLC (100%; Sole
           Member)
             Meade Pipeline Co LLC (15%; Member)
           River Road Interests LLC (100%; Sole Member)
             Meade Pipeline Co LLC (10%; Member)
        Redwood Midstream, LLC (10%; Member)
          Redwood Meade Midstream MPC, LLC (100%; Sole
          Member)
           Meade Pipeline Co LLC (15%; Member)
          River Road Interests LLC (100%; Sole Member)
           Meade Pipeline Co LLC (10%; Member)
 South Texas Midstream Holdings, LLC (100%; Sole Member)
   South Texas Midstream, LLC (100% Class A; Managing
     NET Midstream, LLC (100%; Sole Member)
      NET General Partners, LLC (100%; Sole Member)
        Eagle Ford Midstream, LP (0.1%; General Partner)
        LaSalle Pipeline, LP (0.1%; General Partner)
        Mission Natural Gas Company, LP (0.1%; General
        Partner)
        Mission Valley Pipeline Company, LP (0.1%; General
        Partner)
        Monument Pipeline, LP (0.1%; General Partner)
        NET Mexico Pipeline, LP (0.1%; General Partner)
          NET Mexico Pipeline Partners, LLC (90%; Member)
        Red Gate Pipeline, LP (0.1%; General Partner)
        South Shore Pipeline L.P. (0.1%; General Partner)
      NET Pipeline Holdings LLC (100%; Sole Member)
        Eagle Ford Midstream, LP (99.9%; Limited Partner)
        LaSalle Pipeline, LP (99.9%; Limited Partner)
        Mission Natural Gas Company, LP (99.9%; Limited
        Partner)
        Mission Valley Pipeline Company, LP (99.9%; Limited
        Partner)
        Monument Pipeline, LP (99.9%; Limited Partner)
        NET Mexico Pipeline, LP (99.9%; Limited Partner)
          NET Mexico Pipeline Partners, LLC (90%; Member)
        Red Gate Pipeline, LP (99.9%; Limited Partner)
        South Shore Pipeline L.P. (99.9%; Limited Partner)
Palo Duro Wind Portfolio, LLC (100%; Sole Member)
 Palo Duro Wind Project Holdings, LLC (100%; Sole Member)
```

```
Palo Duro Wind Energy, LLC (100%; Class A Member)
        Palo Duro Wind Interconnection Services, LLC (88%;
        Managing Member)
   Shafter Solar Portfolio, LLC (100%; Sole Member)
     Shafter Solar Holdings, LLC (100%; Sole Member)
      Shafter Solar, LLC (100%; Sole Member)
NextEra Energy Operating Partners, LP (59.09933442%; Limited
Partner)
 NextEra Energy US Partners Holdings, LLC (100%; Sole Member)
   Elk City Wind Holdings, LLC (100%; Sole Member)
   Genesis Purchaser Holdings, LLC (100%; Sole Member)
     Genesis Purchaser, LLC (100%; Sole Member)
      Genesis Solar Funding Holdings, LLC (100%; Sole Member)
        Genesis Solar Funding, LLC (100%; Sole Member)
          Genesis Solar Holdings, LLC (31.5131%; Class B Member)
           Elk City Wind, LLC (100%; Sole Member)
           Genesis Solar, LLC (100%; Sole Member)
             NextEra Desert Center Blythe, LLC (50%; Member)
           Golden Plains Class A Holdings, LLC (100%; Sole
           Member)
             Golden Plains, LLC (100%; Class A Member)
               Baldwin Wind Energy, LLC (100%; Sole Member)
               Northern Colorado Wind Energy Center II, LLC
               (100%; Sole Member)
                Northern Colorado Interconnect, LLC (12.9%;
                Member)
               Northern Colorado Wind Energy Center, LLC (100%;
               Sole Member)
                Northern Colorado Interconnect, LLC (87.1%;
                Managing Member)
               Wilmot Energy Center, LLC (100%; Sole Member)
           Pine Brooke Class A Holdings, LLC (40%; Class C
           Member)
             Pine Brooke, LLC (100%; Class A Member)
               Blue Summit III Wind, LLC (100%; Sole Member)
                Blue Summit Interconnection, LLC (25%; Member)
               Harmony Florida Solar, LLC (100%; Sole Member)
               Ponderosa Wind, LLC (100%; Sole Member)
               Saint Solar, LLC (100%; Sole Member)
               Sanford Airport Solar, LLC (100%; Sole Member)
               Soldier Creek Wind, LLC (100%; Sole Member)
               Taylor Creek Solar, LLC (100%; Sole Member)
          Genesis Solar Holdings, LLC (100%; Class A Member)
           Elk City Wind, LLC (100%; Sole Member)
           Genesis Solar, LLC (100%; Sole Member)
             NextEra Desert Center Blythe, LLC (50%; Member)
           Golden Plains Class A Holdings, LLC (100%; Sole
           Member)
             Golden Plains, LLC (100%; Class A Member)
               Baldwin Wind Energy, LLC (100%; Sole Member)
               Northern Colorado Wind Energy Center II, LLC
               (100%; Sole Member)
```

```
Northern Colorado Interconnect, LLC (12.9%;
             Member)
           Northern Colorado Wind Energy Center, LLC (100%;
           Sole Member)
             Northern Colorado Interconnect, LLC (87.1%;
             Managing Member)
           Wilmot Energy Center, LLC (100%; Sole Member)
        Pine Brooke Class A Holdings, LLC (40%; Class C
          Pine Brooke, LLC (100%; Class A Member)
           Blue Summit III Wind, LLC (100%; Sole Member)
             Blue Summit Interconnection, LLC (25%; Member)
           Harmony Florida Solar, LLC (100%; Sole Member)
           Ponderosa Wind, LLC (100%; Sole Member)
           Saint Solar, LLC (100%; Sole Member)
           Sanford Airport Solar, LLC (100%; Sole Member)
           Soldier Creek Wind, LLC (100%; Sole Member)
           Taylor Creek Solar, LLC (100%; Sole Member)
Mountain Prairie Wind Holdings, LLC (100%; Sole Member)
 Mountain Prairie Wind, LLC (100%; Sole Member)
   Northern Colorado Wind Energy, LLC (100%; Sole Member)
NextEra Energy Partners Acquisitions, LLC (100%; Sole
 Baldwin Wind Holdings, LLC (100%; Sole Member)
   Baldwin Wind, LLC (100%; Sole Member)
 Bayhawk Wind Portfolio, LLC (100%; Sole Member)
   Bayhawk Wind Holdings, LLC (100%; Sole Member)
     Bayhawk Wind, LLC (100%; Class A Member)
      Cedar Bluff Wind, LLC (100%; Sole Member)
      Golden Hills Wind, LLC (100%; Sole Member)
        Golden Hills Interconnection, LLC (67.6%; Managing
        Member)
 Golden Plains Funding, LLC (100%; Sole Member)
 Golden West Wind Holdings, LLC (100%; Sole Member)
   Golden West Power Partners, LLC (100%; Class A Member)
 Javelina Wind Funding, LLC (100%; Sole Member)
   Javelina Wind Energy Holdings, LLC (100%; Class A Member)
     Javelina Wind Energy, LLC (100%; Sole Member)
      Javelina Interconnection, LLC (55%; Managing Member)
 Mammoth Plains Wind Project Holdings, LLC (100%; Sole
   Mammoth Plains Wind Project, LLC (100%; Class A Member)
 Meadowlark Wind Holdings, LLC (100%; Sole Member)
   Meadowlark Wind, LLC (100%; Sole Member)
     FPL Energy Stateline Holdings, L.L.C. (100%; Sole
     Member)
 NEP Renewables Holdings II, LLC (100%; Sole Member)
   NEP Renewables II, LLC (100% Class A; Managing Member)
     Ashtabula Wind II, LLC (100%; Sole Member)
     Ashtabula Wind III, LLC (100%; Sole Member)
     FPL Energy Vansycle L.L.C. (100%; Sole Member)
     Garden Wind, LLC (100%; Sole Member)
```

```
Perrin Ranch Wind, LLC (100%; Sole Member)
   Rosmar Portfolio, LLC (100%; Sole Member)
     Rosmar Holdings, LLC (100% Class C; Member)
      Marshall Solar, LLC (100%; Sole Member)
      Roswell Solar, LLC (100%; Sole Member)
        Roswell Solar Holdings, LLC (100%; Sole Member)
   SSSS Holdings, LLC (100%; Sole Member)
     Silver State South Solar, LLC (49.99%; Managing
     Member)
      Silver State Solar Power South, LLC (100%; Sole
      Member)
   Tuscola Bay Wind, LLC (100%; Sole Member)
   White Oak Energy Holdings, LLC (100%; Sole Member)
     White Oak Energy LLC (100%; Sole Member)
NEP Renewables Holdings, LLC (100%; Sole Member)
 NEP Renewables, LLC (100% Class A; Managing Member)
   Breckinridge Wind Class A Holdings, LLC (100%; Sole
     Breckinridge Wind Project, LLC (100%; Class A Member)
   Carousel Wind Holdings, LLC (100%; Sole Member)
     Carousel Wind Farm, LLC (100%; Class A Member)
   Monarch Wind Holdings, LLC (100%; Sole Member)
     Monarch Wind, LLC (100%; Class A Member)
      Javelina Wind Holdings II, LLC (100%; Sole Member)
        Javelina Wind Energy II, LLC (100%; Sole Member)
          Javelina Interconnection, LLC (45%; Member)
      Rush Springs Wind Energy, LLC (100%; Sole Member)
   Mountain View Solar Holdings, LLC (100%; Sole Member)
     Mountain View Solar, LLC (100%; Sole Member)
   Pacific Plains Wind Class A Holdings, LLC (100%; Sole
   Member)
     Pacific Plains Wind, LLC (100%; Class A Member)
      Cottonwood Wind Project Holdings, LLC (100%; Sole
      Member)
        Cottonwood Wind Project, LLC (100%; Sole Member)
      Golden Hills North Wind, LLC (100%; Sole Member)
        Golden Hills Interconnection, LLC (32.4%; Member)
      NextEra Energy Bluff Point, LLC (100%; Sole Member)
   Palomino Wind Holdings, LLC (100%; Sole Member)
     Palomino Wind, LLC (100%; Class A Member)
      Kingman Wind Energy I, LLC (100%; Sole Member)
      Kingman Wind Energy II, LLC (100%; Sole Member)
      Prairie View Wind Holdings, LLC (100%; Sole Member)
        Ninnescah Wind Energy LLC (100%; Sole Member)
NextEra Desert Sunlight Holdings, LLC (99.8%; Member)
 Desert Sunlight Investment Holdings, LLC (50%; Managing
   Desert Sunlight Holdings, LLC (100%; Sole Member)
     Desert Sunlight 250, LLC (100%; Sole Member)
     Desert Sunlight 300, LLC (100%; Sole Member)
Nokota Wind Holdings, LLC (100%; Sole Member)
 Nokota Wind, LLC (100%; Class A Member)
```

```
Brady Wind II, LLC (100%; Sole Member)
      Brady Interconnection, LLC (50%; Member)
     Brady Wind, LLC (100%; Sole Member)
      Brady Interconnection, LLC (50%; Managing Member)
 Seiling Wind Investments, LLC (100%; Sole Member)
   Seiling Wind Holdings, LLC (100%; Sole Member)
     Seiling Wind Portfolio, LLC (100%; Class A Member)
      Seiling Wind II, LLC (100%; Sole Member)
        Seiling Wind Interconnection Services, LLC (33%;
        Member)
      Seiling Wind, LLC (100%; Sole Member)
        Seiling Wind Interconnection Services, LLC (67%;
        Managing Member)
NextEra Energy Partners Constructors, LLC (100%; Sole
NextEra Energy Partners Solar Acquisitions, LLC (100%; Sole
Member)
 Adelanto CA II, LLC (100%; Sole Member)
   Adelanto Solar Funding, LLC (50.01%; Member)
     Adelanto Solar Holdings, LLC (100%; Sole Member)
      Adelanto Solar II, LLC (100%; Sole Member)
      Adelanto Solar, LLC (100%; Sole Member)
 McCoy CA II, LLC (100%; Sole Member)
   McCoy Solar Holdings, LLC (50.01%; Member)
     McCoy Solar Funding, LLC (100%; Sole Member)
      McCoy Solar, LLC (100%; Sole Member)
        NextEra Desert Center Blythe, LLC (50%; Member)
NextEra Energy Partners Ventures, LLC (100%; Sole Member)
 NEP DC Holdings, LLC (100%; Sole Member)
   Dos Caminos, LLC (50%; Member)
 NET Holdings Management, LLC (100%; Sole Member)
 NextEra Energy Partners Pipelines Holdings, LLC (100%; Sole
 Member)
   NextEra Energy Partners Pipelines, LLC (100% Class A;
   Managing Member)
     Meade Pipeline Investment Holdings, LLC (100%; Sole
     Member)
      Meade Pipeline Investment, LLC (100%; Sole Member)
        Meade Pipeline Co LLC (75%; Managing Member)
        Redwood Meade Pipeline, LLC (100%; Sole Member)
          Redwood Midstream, LLC (90%; Managing Member)
           Redwood Meade Midstream MPC, LLC (100%; Sole
           Member)
             Meade Pipeline Co LLC (15%; Member)
           River Road Interests LLC (100%; Sole Member)
             Meade Pipeline Co LLC (10%; Member)
        Redwood Midstream, LLC (10%; Member)
          Redwood Meade Midstream MPC, LLC (100%; Sole
           Meade Pipeline Co LLC (15%; Member)
          River Road Interests LLC (100%; Sole Member)
           Meade Pipeline Co LLC (10%; Member)
 South Texas Midstream Holdings, LLC (100%; Sole Member)
   South Texas Midstream, LLC (100% Class A; Managing
```

```
NET Midstream, LLC (100%; Sole Member)
          NET General Partners, LLC (100%; Sole Member)
           Eagle Ford Midstream, LP (0.1%; General Partner)
           LaSalle Pipeline, LP (0.1%; General Partner)
           Mission Natural Gas Company, LP (0.1%; General
           Partner)
           Mission Valley Pipeline Company, LP (0.1%; General
           Partner)
           Monument Pipeline, LP (0.1%; General Partner)
           NET Mexico Pipeline, LP (0.1%; General Partner)
             NET Mexico Pipeline Partners, LLC (90%; Member)
           Red Gate Pipeline, LP (0.1%; General Partner)
           South Shore Pipeline L.P. (0.1%; General Partner)
          NET Pipeline Holdings LLC (100%; Sole Member)
           Eagle Ford Midstream, LP (99.9%; Limited Partner)
           LaSalle Pipeline, LP (99.9%; Limited Partner)
           Mission Natural Gas Company, LP (99.9%; Limited
           Partner)
           Mission Valley Pipeline Company, LP (99.9%; Limited
           Partner)
           Monument Pipeline, LP (99.9%; Limited Partner)
           NET Mexico Pipeline, LP (99.9%; Limited Partner)
             NET Mexico Pipeline Partners, LLC (90%; Member)
           Red Gate Pipeline, LP (99.9%; Limited Partner)
           South Shore Pipeline L.P. (99.9%; Limited Partner)
   Palo Duro Wind Portfolio, LLC (100%; Sole Member)
     Palo Duro Wind Project Holdings, LLC (100%; Sole Member)
      Palo Duro Wind Energy, LLC (100%; Class A Member)
        Palo Duro Wind Interconnection Services, LLC (88%;
        Managing Member)
   Shafter Solar Portfolio, LLC (100%; Sole Member)
     Shafter Solar Holdings, LLC (100%; Sole Member)
      Shafter Solar, LLC (100%; Sole Member)
NextEra Energy Partners, LP (59.09933442%; Limited Partner)
 NextEra Energy Operating Partners GP, LLC (100%; Sole Member)
   NextEra Energy Operating Partners, LP (100%; General
   Partner)
     NextEra Energy US Partners Holdings, LLC (100%; Sole
     Member)
      Elk City Wind Holdings, LLC (100%; Sole Member)
      Genesis Purchaser Holdings, LLC (100%; Sole Member)
        Genesis Purchaser, LLC (100%; Sole Member)
          Genesis Solar Funding Holdings, LLC (100%; Sole
           Genesis Solar Funding, LLC (100%; Sole Member)
             Genesis Solar Holdings, LLC (31.5131%; Class B
             Member)
               Elk City Wind, LLC (100%; Sole Member)
               Genesis Solar, LLC (100%; Sole Member)
                NextEra Desert Center Blythe, LLC (50%; Member)
               Golden Plains Class A Holdings, LLC (100%; Sole
               Member)
                Golden Plains, LLC (100%; Class A Member)
                  Baldwin Wind Energy, LLC (100%; Sole Member)
```

```
Northern Colorado Wind Energy Center II, LLC
     (100%; Sole Member)
      Northern Colorado Interconnect, LLC (12.9%;
      Member)
     Northern Colorado Wind Energy Center, LLC
     (100%; Sole Member)
      Northern Colorado Interconnect, LLC (87.1%;
      Managing Member)
     Wilmot Energy Center, LLC (100%; Sole Member)
 Pine Brooke Class A Holdings, LLC (40%; Class C
 Member)
   Pine Brooke, LLC (100%; Class A Member)
     Blue Summit III Wind, LLC (100%; Sole Member)
      Blue Summit Interconnection, LLC (25%;
      Member)
     Harmony Florida Solar, LLC (100%; Sole
     Ponderosa Wind, LLC (100%; Sole Member)
     Saint Solar, LLC (100%; Sole Member)
     Sanford Airport Solar, LLC (100%; Sole
     Member)
     Soldier Creek Wind, LLC (100%; Sole Member)
     Taylor Creek Solar, LLC (100%; Sole Member)
Genesis Solar Holdings, LLC (100%; Class A Member)
 Elk City Wind, LLC (100%; Sole Member)
 Genesis Solar, LLC (100%; Sole Member)
   NextEra Desert Center Blythe, LLC (50%; Member)
 Golden Plains Class A Holdings, LLC (100%; Sole
 Member)
   Golden Plains, LLC (100%; Class A Member)
     Baldwin Wind Energy, LLC (100%; Sole Member)
     Northern Colorado Wind Energy Center II, LLC
     (100%; Sole Member)
      Northern Colorado Interconnect, LLC (12.9%;
      Member)
    Northern Colorado Wind Energy Center, LLC
     (100%; Sole Member)
      Northern Colorado Interconnect, LLC (87.1%;
      Managing Member)
     Wilmot Energy Center, LLC (100%; Sole Member)
 Pine Brooke Class A Holdings, LLC (40%; Class C
   Pine Brooke, LLC (100%; Class A Member)
     Blue Summit III Wind, LLC (100%; Sole Member)
      Blue Summit Interconnection, LLC (25%;
      Member)
     Harmony Florida Solar, LLC (100%; Sole
     Member)
     Ponderosa Wind, LLC (100%; Sole Member)
     Saint Solar, LLC (100%; Sole Member)
     Sanford Airport Solar, LLC (100%; Sole
     Member)
     Soldier Creek Wind, LLC (100%; Sole Member)
     Taylor Creek Solar, LLC (100%; Sole Member)
```

```
Mountain Prairie Wind Holdings, LLC (100%; Sole Member)
 Mountain Prairie Wind, LLC (100%; Sole Member)
   Northern Colorado Wind Energy, LLC (100%; Sole Member)
NextEra Energy Partners Acquisitions, LLC (100%; Sole
 Baldwin Wind Holdings, LLC (100%; Sole Member)
   Baldwin Wind, LLC (100%; Sole Member)
 Bayhawk Wind Portfolio, LLC (100%; Sole Member)
   Bayhawk Wind Holdings, LLC (100%; Sole Member)
     Bayhawk Wind, LLC (100%; Class A Member)
      Cedar Bluff Wind, LLC (100%; Sole Member)
      Golden Hills Wind, LLC (100%; Sole Member)
        Golden Hills Interconnection, LLC (67.6%;
        Managing Member)
 Golden Plains Funding, LLC (100%; Sole Member)
 Golden West Wind Holdings, LLC (100%; Sole Member)
   Golden West Power Partners, LLC (100%; Class A Member)
 Javelina Wind Funding, LLC (100%; Sole Member)
   Javelina Wind Energy Holdings, LLC (100%; Class A
     Javelina Wind Energy, LLC (100%; Sole Member)
      Javelina Interconnection, LLC (55%; Managing
      Member)
 Mammoth Plains Wind Project Holdings, LLC (100%; Sole
   Mammoth Plains Wind Project, LLC (100%; Class A
   Member)
 Meadowlark Wind Holdings, LLC (100%; Sole Member)
   Meadowlark Wind, LLC (100%; Sole Member)
     FPL Energy Stateline Holdings, L.L.C. (100%; Sole
     Member)
 NEP Renewables Holdings II, LLC (100%; Sole Member)
   NEP Renewables II, LLC (100% Class A; Managing Member)
     Ashtabula Wind II, LLC (100%; Sole Member)
     Ashtabula Wind III, LLC (100%; Sole Member)
     FPL Energy Vansycle L.L.C. (100%; Sole Member)
     Garden Wind, LLC (100%; Sole Member)
     Perrin Ranch Wind, LLC (100%; Sole Member)
     Rosmar Portfolio, LLC (100%; Sole Member)
      Rosmar Holdings, LLC (100% Class C; Member)
        Marshall Solar, LLC (100%; Sole Member)
        Roswell Solar, LLC (100%; Sole Member)
          Roswell Solar Holdings, LLC (100%; Sole Member)
     SSSS Holdings, LLC (100%; Sole Member)
       Silver State South Solar, LLC (49.99%; Managing
      Member)
        Silver State Solar Power South, LLC (100%; Sole
        Member)
     Tuscola Bay Wind, LLC (100%; Sole Member)
     White Oak Energy Holdings, LLC (100%; Sole Member)
      White Oak Energy LLC (100%; Sole Member)
 NEP Renewables Holdings, LLC (100%; Sole Member)
   NEP Renewables, LLC (100% Class A; Managing Member)
```

```
Breckinridge Wind Class A Holdings, LLC (100%; Sole
   Member)
     Breckinridge Wind Project, LLC (100%; Class A
     Member)
   Carousel Wind Holdings, LLC (100%; Sole Member)
     Carousel Wind Farm, LLC (100%; Class A Member)
   Monarch Wind Holdings, LLC (100%; Sole Member)
     Monarch Wind, LLC (100%; Class A Member)
      Javelina Wind Holdings II, LLC (100%; Sole
      Member)
        Javelina Wind Energy II, LLC (100%; Sole
        Member)
          Javelina Interconnection, LLC (45%; Member)
      Rush Springs Wind Energy, LLC (100%; Sole Member)
   Mountain View Solar Holdings, LLC (100%; Sole
   Member)
     Mountain View Solar, LLC (100%; Sole Member)
   Pacific Plains Wind Class A Holdings, LLC (100%;
   Sole Member)
     Pacific Plains Wind, LLC (100%; Class A Member)
      Cottonwood Wind Project Holdings, LLC (100%; Sole
      Member)
        Cottonwood Wind Project, LLC (100%; Sole
        Member)
      Golden Hills North Wind, LLC (100%; Sole Member)
        Golden Hills Interconnection, LLC (32.4%;
        Member)
      NextEra Energy Bluff Point, LLC (100%; Sole
      Member)
   Palomino Wind Holdings, LLC (100%; Sole Member)
     Palomino Wind, LLC (100%; Class A Member)
      Kingman Wind Energy I, LLC (100%; Sole Member)
      Kingman Wind Energy II, LLC (100%; Sole Member)
      Prairie View Wind Holdings, LLC (100%; Sole
      Member)
        Ninnescah Wind Energy LLC (100%; Sole Member)
NextEra Desert Sunlight Holdings, LLC (99.8%; Member)
 Desert Sunlight Investment Holdings, LLC (50%;
 Managing Member)
   Desert Sunlight Holdings, LLC (100%; Sole Member)
     Desert Sunlight 250, LLC (100%; Sole Member)
     Desert Sunlight 300, LLC (100%; Sole Member)
Nokota Wind Holdings, LLC (100%; Sole Member)
 Nokota Wind, LLC (100%; Class A Member)
   Brady Wind II, LLC (100%; Sole Member)
     Brady Interconnection, LLC (50%; Member)
   Brady Wind, LLC (100%; Sole Member)
     Brady Interconnection, LLC (50%; Managing Member)
Seiling Wind Investments, LLC (100%; Sole Member)
  Seiling Wind Holdings, LLC (100%; Sole Member)
   Seiling Wind Portfolio, LLC (100%; Class A Member)
```

```
Seiling Wind II, LLC (100%; Sole Member)
        Seiling Wind Interconnection Services, LLC (33%;
        Member)
       Seiling Wind, LLC (100%; Sole Member)
        Seiling Wind Interconnection Services, LLC (67%;
        Managing Member)
NextEra Energy Partners Constructors, LLC (100%; Sole
Member)
NextEra Energy Partners Solar Acquisitions, LLC (100%;
Sole Member)
 Adelanto CA II, LLC (100%; Sole Member)
   Adelanto Solar Funding, LLC (50.01%; Member)
     Adelanto Solar Holdings, LLC (100%; Sole Member)
       Adelanto Solar II, LLC (100%; Sole Member)
       Adelanto Solar, LLC (100%; Sole Member)
 McCoy CA II, LLC (100%; Sole Member)
   McCoy Solar Holdings, LLC (50.01%; Member)
     McCoy Solar Funding, LLC (100%; Sole Member)
      McCoy Solar, LLC (100%; Sole Member)
        NextEra Desert Center Blythe, LLC (50%; Member)
NextEra Energy Partners Ventures, LLC (100%; Sole Member)
 NEP DC Holdings, LLC (100%; Sole Member)
   Dos Caminos, LLC (50%; Member)
 NET Holdings Management, LLC (100%; Sole Member)
 NextEra Energy Partners Pipelines Holdings, LLC (100%;
 Sole Member)
   NextEra Energy Partners Pipelines, LLC (100% Class A;
   Managing Member)
     Meade Pipeline Investment Holdings, LLC (100%; Sole
     Member)
      Meade Pipeline Investment, LLC (100%; Sole Member)
        Meade Pipeline Co LLC (75%; Managing Member)
        Redwood Meade Pipeline, LLC (100%; Sole Member)
          Redwood Midstream, LLC (90%; Managing Member)
            Redwood Meade Midstream MPC, LLC (100%; Sole
            Member)
             Meade Pipeline Co LLC (15%; Member)
            River Road Interests LLC (100%; Sole Member)
             Meade Pipeline Co LLC (10%; Member)
        Redwood Midstream, LLC (10%; Member)
          Redwood Meade Midstream MPC, LLC (100%; Sole
          Member)
            Meade Pipeline Co LLC (15%; Member)
          River Road Interests LLC (100%; Sole Member)
            Meade Pipeline Co LLC (10%; Member)
  South Texas Midstream Holdings, LLC (100%; Sole Member)
   South Texas Midstream, LLC (100% Class A; Managing
     NET Midstream, LLC (100%; Sole Member)
      NET General Partners, LLC (100%; Sole Member)
        Eagle Ford Midstream, LP (0.1%; General Partner)
        LaSalle Pipeline, LP (0.1%; General Partner)
        Mission Natural Gas Company, LP (0.1%; General
        Partner)
        Mission Valley Pipeline Company, LP (0.1%;
        General Partner)
```

```
Monument Pipeline, LP (0.1%; General Partner)
             NET Mexico Pipeline, LP (0.1%; General Partner)
               NET Mexico Pipeline Partners, LLC (90%; Member)
             Red Gate Pipeline, LP (0.1%; General Partner)
             South Shore Pipeline L.P. (0.1%; General Partner)
           NET Pipeline Holdings LLC (100%; Sole Member)
             Eagle Ford Midstream, LP (99.9%; Limited Partner)
             LaSalle Pipeline, LP (99.9%; Limited Partner)
             Mission Natural Gas Company, LP (99.9%; Limited
             Mission Valley Pipeline Company, LP (99.9%;
             Limited Partner)
             Monument Pipeline, LP (99.9%; Limited Partner)
             NET Mexico Pipeline, LP (99.9%; Limited Partner)
               NET Mexico Pipeline Partners, LLC (90%; Member)
             Red Gate Pipeline, LP (99.9%; Limited Partner)
             South Shore Pipeline L.P. (99.9%; Limited
             Partner)
     Palo Duro Wind Portfolio, LLC (100%; Sole Member)
      Palo Duro Wind Project Holdings, LLC (100%; Sole
        Palo Duro Wind Energy, LLC (100%; Class A Member)
          Palo Duro Wind Interconnection Services, LLC (88%;
          Managing Member)
     Shafter Solar Portfolio, LLC (100%; Sole Member)
      Shafter Solar Holdings, LLC (100%; Sole Member)
        Shafter Solar, LLC (100%; Sole Member)
NextEra Energy Operating Partners, LP (Limited Partner)
 NextEra Energy US Partners Holdings, LLC (100%; Sole Member)
   Elk City Wind Holdings, LLC (100%; Sole Member)
   Genesis Purchaser Holdings, LLC (100%; Sole Member)
     Genesis Purchaser, LLC (100%; Sole Member)
      Genesis Solar Funding Holdings, LLC (100%; Sole Member)
        Genesis Solar Funding, LLC (100%; Sole Member)
          Genesis Solar Holdings, LLC (31.5131%; Class B
          Member)
           Elk City Wind, LLC (100%; Sole Member)
           Genesis Solar, LLC (100%; Sole Member)
             NextEra Desert Center Blythe, LLC (50%; Member)
           Golden Plains Class A Holdings, LLC (100%; Sole
           Member)
             Golden Plains, LLC (100%; Class A Member)
               Baldwin Wind Energy, LLC (100%; Sole Member)
               Northern Colorado Wind Energy Center II, LLC
               (100%; Sole Member)
                Northern Colorado Interconnect, LLC (12.9%;
               Northern Colorado Wind Energy Center, LLC
               (100%; Sole Member)
                Northern Colorado Interconnect, LLC (87.1%;
                 Managing Member)
               Wilmot Energy Center, LLC (100%; Sole Member)
           Pine Brooke Class A Holdings, LLC (40%; Class C
           Member)
```

```
Blue Summit III Wind, LLC (100%; Sole Member)
             Blue Summit Interconnection, LLC (25%;
             Member)
           Harmony Florida Solar, LLC (100%; Sole Member)
           Ponderosa Wind, LLC (100%; Sole Member)
           Saint Solar, LLC (100%; Sole Member)
           Sanford Airport Solar, LLC (100%; Sole Member)
           Soldier Creek Wind, LLC (100%; Sole Member)
           Taylor Creek Solar, LLC (100%; Sole Member)
      Genesis Solar Holdings, LLC (100%; Class A Member)
        Elk City Wind, LLC (100%; Sole Member)
        Genesis Solar, LLC (100%; Sole Member)
          NextEra Desert Center Blythe, LLC (50%; Member)
        Golden Plains Class A Holdings, LLC (100%; Sole
          Golden Plains, LLC (100%; Class A Member)
           Baldwin Wind Energy, LLC (100%; Sole Member)
           Northern Colorado Wind Energy Center II, LLC
            (100%; Sole Member)
             Northern Colorado Interconnect, LLC (12.9%;
             Member)
           Northern Colorado Wind Energy Center, LLC
            (100%; Sole Member)
             Northern Colorado Interconnect, LLC (87.1%;
             Managing Member)
           Wilmot Energy Center, LLC (100%; Sole Member)
        Pine Brooke Class A Holdings, LLC (40%; Class C
        Member)
          Pine Brooke, LLC (100%; Class A Member)
           Blue Summit III Wind, LLC (100%; Sole Member)
             Blue Summit Interconnection, LLC (25%;
             Member)
           Harmony Florida Solar, LLC (100%; Sole Member)
           Ponderosa Wind, LLC (100%; Sole Member)
           Saint Solar, LLC (100%; Sole Member)
           Sanford Airport Solar, LLC (100%; Sole Member)
           Soldier Creek Wind, LLC (100%; Sole Member)
           Taylor Creek Solar, LLC (100%; Sole Member)
Mountain Prairie Wind Holdings, LLC (100%; Sole Member)
 Mountain Prairie Wind, LLC (100%; Sole Member)
   Northern Colorado Wind Energy, LLC (100%; Sole Member)
NextEra Energy Partners Acquisitions, LLC (100%; Sole
Member)
 Baldwin Wind Holdings, LLC (100%; Sole Member)
   Baldwin Wind, LLC (100%; Sole Member)
 Bayhawk Wind Portfolio, LLC (100%; Sole Member)
   Bayhawk Wind Holdings, LLC (100%; Sole Member)
    Bayhawk Wind, LLC (100%; Class A Member)
      Cedar Bluff Wind, LLC (100%; Sole Member)
      Golden Hills Wind, LLC (100%; Sole Member)
        Golden Hills Interconnection, LLC (67.6%; Managing
        Member)
```

Pine Brooke, LLC (100%; Class A Member)

```
Golden Plains Funding, LLC (100%; Sole Member)
Golden West Wind Holdings, LLC (100%; Sole Member)
 Golden West Power Partners, LLC (100%; Class A Member)
Javelina Wind Funding, LLC (100%; Sole Member)
 Javelina Wind Energy Holdings, LLC (100%; Class A
 Member)
   Javelina Wind Energy, LLC (100%; Sole Member)
     Javelina Interconnection, LLC (55%; Managing Member)
Mammoth Plains Wind Project Holdings, LLC (100%; Sole
 Mammoth Plains Wind Project, LLC (100%; Class A Member)
Meadowlark Wind Holdings, LLC (100%; Sole Member)
 Meadowlark Wind, LLC (100%; Sole Member)
   FPL Energy Stateline Holdings, L.L.C. (100%; Sole
   Member)
NEP Renewables Holdings II, LLC (100%; Sole Member)
 NEP Renewables II, LLC (100% Class A; Managing Member)
   Ashtabula Wind II, LLC (100%; Sole Member)
   Ashtabula Wind III, LLC (100%; Sole Member)
   FPL Energy Vansycle L.L.C. (100%; Sole Member)
   Garden Wind, LLC (100%; Sole Member)
   Perrin Ranch Wind, LLC (100%; Sole Member)
   Rosmar Portfolio, LLC (100%; Sole Member)
     Rosmar Holdings, LLC (100% Class C; Member)
      Marshall Solar, LLC (100%; Sole Member)
      Roswell Solar, LLC (100%; Sole Member)
        Roswell Solar Holdings, LLC (100%; Sole Member)
   SSSS Holdings, LLC (100%; Sole Member)
     Silver State South Solar, LLC (49.99%; Managing
     Member)
      Silver State Solar Power South, LLC (100%; Sole
      Member)
   Tuscola Bay Wind, LLC (100%; Sole Member)
   White Oak Energy Holdings, LLC (100%; Sole Member)
     White Oak Energy LLC (100%; Sole Member)
NEP Renewables Holdings, LLC (100%; Sole Member)
 NEP Renewables, LLC (100% Class A; Managing Member)
   Breckinridge Wind Class A Holdings, LLC (100%; Sole
   Member)
     Breckinridge Wind Project, LLC (100%; Class A
   Carousel Wind Holdings, LLC (100%; Sole Member)
     Carousel Wind Farm, LLC (100%; Class A Member)
   Monarch Wind Holdings, LLC (100%; Sole Member)
     Monarch Wind, LLC (100%; Class A Member)
      Javelina Wind Holdings II, LLC (100%; Sole Member)
        Javelina Wind Energy II, LLC (100%; Sole Member)
          Javelina Interconnection, LLC (45%; Member)
      Rush Springs Wind Energy, LLC (100%; Sole Member)
   Mountain View Solar Holdings, LLC (100%; Sole Member)
     Mountain View Solar, LLC (100%; Sole Member)
```

```
Pacific Plains Wind Class A Holdings, LLC (100%; Sole
     Member)
      Pacific Plains Wind, LLC (100%; Class A Member)
        Cottonwood Wind Project Holdings, LLC (100%; Sole
        Member)
          Cottonwood Wind Project, LLC (100%; Sole Member)
        Golden Hills North Wind, LLC (100%; Sole Member)
          Golden Hills Interconnection, LLC (32.4%; Member)
        NextEra Energy Bluff Point, LLC (100%; Sole
        Member)
     Palomino Wind Holdings, LLC (100%; Sole Member)
      Palomino Wind, LLC (100%; Class A Member)
        Kingman Wind Energy I, LLC (100%; Sole Member)
        Kingman Wind Energy II, LLC (100%; Sole Member)
        Prairie View Wind Holdings, LLC (100%; Sole
        Member)
          Ninnescah Wind Energy LLC (100%; Sole Member)
 NextEra Desert Sunlight Holdings, LLC (99.8%; Member)
   Desert Sunlight Investment Holdings, LLC (50%; Managing
     Desert Sunlight Holdings, LLC (100%; Sole Member)
      Desert Sunlight 250, LLC (100%; Sole Member)
      Desert Sunlight 300, LLC (100%; Sole Member)
 Nokota Wind Holdings, LLC (100%; Sole Member)
   Nokota Wind, LLC (100%; Class A Member)
     Brady Wind II, LLC (100%; Sole Member)
      Brady Interconnection, LLC (50%; Member)
     Brady Wind, LLC (100%; Sole Member)
      Brady Interconnection, LLC (50%; Managing Member)
 Seiling Wind Investments, LLC (100%; Sole Member)
   Seiling Wind Holdings, LLC (100%; Sole Member)
     Seiling Wind Portfolio, LLC (100%; Class A Member)
      Seiling Wind II, LLC (100%; Sole Member)
        Seiling Wind Interconnection Services, LLC (33%;
        Member)
      Seiling Wind, LLC (100%; Sole Member)
        Seiling Wind Interconnection Services, LLC (67%;
        Managing Member)
NextEra Energy Partners Constructors, LLC (100%; Sole
Member)
NextEra Energy Partners Solar Acquisitions, LLC (100%; Sole
Member)
 Adelanto CA II, LLC (100%; Sole Member)
   Adelanto Solar Funding, LLC (50.01%; Member)
     Adelanto Solar Holdings, LLC (100%; Sole Member)
      Adelanto Solar II, LLC (100%; Sole Member)
      Adelanto Solar, LLC (100%; Sole Member)
 McCoy CA II, LLC (100%; Sole Member)
   McCoy Solar Holdings, LLC (50.01%; Member)
     McCoy Solar Funding, LLC (100%; Sole Member)
      McCoy Solar, LLC (100%; Sole Member)
        NextEra Desert Center Blythe, LLC (50%; Member)
NextEra Energy Partners Ventures, LLC (100%; Sole Member)
```

```
NEP DC Holdings, LLC (100%; Sole Member)
   Dos Caminos, LLC (50%; Member)
 NET Holdings Management, LLC (100%; Sole Member)
 NextEra Energy Partners Pipelines Holdings, LLC (100%;
 Sole Member)
   NextEra Energy Partners Pipelines, LLC (100% Class A;
   Managing Member)
    Meade Pipeline Investment Holdings, LLC (100%; Sole
      Meade Pipeline Investment, LLC (100%; Sole Member)
        Meade Pipeline Co LLC (75%; Managing Member)
        Redwood Meade Pipeline, LLC (100%; Sole Member)
          Redwood Midstream, LLC (90%; Managing Member)
           Redwood Meade Midstream MPC, LLC (100%; Sole
           Member)
             Meade Pipeline Co LLC (15%; Member)
           River Road Interests LLC (100%; Sole Member)
             Meade Pipeline Co LLC (10%; Member)
        Redwood Midstream, LLC (10%; Member)
          Redwood Meade Midstream MPC, LLC (100%; Sole
           Meade Pipeline Co LLC (15%; Member)
          River Road Interests LLC (100%; Sole Member)
           Meade Pipeline Co LLC (10%; Member)
 South Texas Midstream Holdings, LLC (100%; Sole Member)
   South Texas Midstream, LLC (100% Class A; Managing
    NET Midstream, LLC (100%; Sole Member)
      NET General Partners, LLC (100%; Sole Member)
        Eagle Ford Midstream, LP (0.1%; General Partner)
        LaSalle Pipeline, LP (0.1%; General Partner)
        Mission Natural Gas Company, LP (0.1%; General
        Partner)
        Mission Valley Pipeline Company, LP (0.1%; General
        Partner)
        Monument Pipeline, LP (0.1%; General Partner)
        NET Mexico Pipeline, LP (0.1%; General Partner)
          NET Mexico Pipeline Partners, LLC (90%; Member)
        Red Gate Pipeline, LP (0.1%; General Partner)
        South Shore Pipeline L.P. (0.1%; General Partner)
      NET Pipeline Holdings LLC (100%; Sole Member)
        Eagle Ford Midstream, LP (99.9%; Limited Partner)
        LaSalle Pipeline, LP (99.9%; Limited Partner)
        Mission Natural Gas Company, LP (99.9%; Limited
        Partner)
        Mission Valley Pipeline Company, LP (99.9%;
        Limited Partner)
        Monument Pipeline, LP (99.9%; Limited Partner)
        NET Mexico Pipeline, LP (99.9%; Limited Partner)
          NET Mexico Pipeline Partners, LLC (90%; Member)
        Red Gate Pipeline, LP (99.9%; Limited Partner)
        South Shore Pipeline L.P. (99.9%; Limited Partner)
Palo Duro Wind Portfolio, LLC (100%; Sole Member)
 Palo Duro Wind Project Holdings, LLC (100%; Sole Member)
   Palo Duro Wind Energy, LLC (100%; Class A Member)
```

```
Palo Duro Wind Interconnection Services, LLC (88%;
        Managing Member)
   Shafter Solar Portfolio, LLC (100%; Sole Member)
     Shafter Solar Holdings, LLC (100%; Sole Member)
       Shafter Solar, LLC (100%; Sole Member)
NextEra Energy Operating Partners, LP (Limited Partner)
 NextEra Energy US Partners Holdings, LLC (100%; Sole Member)
   Elk City Wind Holdings, LLC (100%; Sole Member)
   Genesis Purchaser Holdings, LLC (100%; Sole Member)
     Genesis Purchaser, LLC (100%; Sole Member)
      Genesis Solar Funding Holdings, LLC (100%; Sole Member)
        Genesis Solar Funding, LLC (100%; Sole Member)
          Genesis Solar Holdings, LLC (31.5131%; Class B
          Member)
           Elk City Wind, LLC (100%; Sole Member)
           Genesis Solar, LLC (100%; Sole Member)
             NextEra Desert Center Blythe, LLC (50%; Member)
           Golden Plains Class A Holdings, LLC (100%; Sole
             Golden Plains, LLC (100%; Class A Member)
               Baldwin Wind Energy, LLC (100%; Sole Member)
               Northern Colorado Wind Energy Center II, LLC
               (100%; Sole Member)
                 Northern Colorado Interconnect, LLC (12.9%;
                 Member)
               Northern Colorado Wind Energy Center, LLC
               (100%; Sole Member)
                Northern Colorado Interconnect, LLC (87.1%;
                 Managing Member)
               Wilmot Energy Center, LLC (100%; Sole Member)
           Pine Brooke Class A Holdings, LLC (40%; Class C
           Member)
             Pine Brooke, LLC (100%; Class A Member)
               Blue Summit III Wind, LLC (100%; Sole Member)
                 Blue Summit Interconnection, LLC (25%;
                 Member)
               Harmony Florida Solar, LLC (100%; Sole Member)
               Ponderosa Wind, LLC (100%; Sole Member)
               Saint Solar, LLC (100%; Sole Member)
               Sanford Airport Solar, LLC (100%; Sole Member)
               Soldier Creek Wind, LLC (100%; Sole Member)
               Taylor Creek Solar, LLC (100%; Sole Member)
          Genesis Solar Holdings, LLC (100%; Class A Member)
           Elk City Wind, LLC (100%; Sole Member)
           Genesis Solar, LLC (100%; Sole Member)
             NextEra Desert Center Blythe, LLC (50%; Member)
           Golden Plains Class A Holdings, LLC (100%; Sole
           Member)
             Golden Plains, LLC (100%; Class A Member)
               Baldwin Wind Energy, LLC (100%; Sole Member)
               Northern Colorado Wind Energy Center II, LLC
               (100%; Sole Member)
                 Northern Colorado Interconnect, LLC (12.9%;
                 Member)
```

```
Northern Colorado Wind Energy Center, LLC
            (100%; Sole Member)
             Northern Colorado Interconnect, LLC (87.1%;
             Managing Member)
           Wilmot Energy Center, LLC (100%; Sole Member)
        Pine Brooke Class A Holdings, LLC (40%; Class C
          Pine Brooke, LLC (100%; Class A Member)
           Blue Summit III Wind, LLC (100%; Sole Member)
             Blue Summit Interconnection, LLC (25%;
             Member)
           Harmony Florida Solar, LLC (100%; Sole Member)
           Ponderosa Wind, LLC (100%; Sole Member)
           Saint Solar, LLC (100%; Sole Member)
            Sanford Airport Solar, LLC (100%; Sole Member)
           Soldier Creek Wind, LLC (100%; Sole Member)
           Taylor Creek Solar, LLC (100%; Sole Member)
Mountain Prairie Wind Holdings, LLC (100%; Sole Member)
 Mountain Prairie Wind, LLC (100%; Sole Member)
   Northern Colorado Wind Energy, LLC (100%; Sole Member)
NextEra Energy Partners Acquisitions, LLC (100%; Sole
 Baldwin Wind Holdings, LLC (100%; Sole Member)
   Baldwin Wind, LLC (100%; Sole Member)
 Bayhawk Wind Portfolio, LLC (100%; Sole Member)
   Bayhawk Wind Holdings, LLC (100%; Sole Member)
     Bayhawk Wind, LLC (100%; Class A Member)
      Cedar Bluff Wind, LLC (100%; Sole Member)
      Golden Hills Wind, LLC (100%; Sole Member)
        Golden Hills Interconnection, LLC (67.6%; Managing
        Member)
 Golden Plains Funding, LLC (100%; Sole Member)
 Golden West Wind Holdings, LLC (100%; Sole Member)
   Golden West Power Partners, LLC (100%; Class A Member)
 Javelina Wind Funding, LLC (100%; Sole Member)
   Javelina Wind Energy Holdings, LLC (100%; Class A
   Member)
     Javelina Wind Energy, LLC (100%; Sole Member)
      Javelina Interconnection, LLC (55%; Managing Member)
 Mammoth Plains Wind Project Holdings, LLC (100%; Sole
   Mammoth Plains Wind Project, LLC (100%; Class A Member)
 Meadowlark Wind Holdings, LLC (100%; Sole Member)
   Meadowlark Wind, LLC (100%; Sole Member)
     FPL Energy Stateline Holdings, L.L.C. (100%; Sole
     Member)
 NEP Renewables Holdings II, LLC (100%; Sole Member)
   NEP Renewables II, LLC (100% Class A; Managing Member)
     Ashtabula Wind II, LLC (100%; Sole Member)
     Ashtabula Wind III, LLC (100%; Sole Member)
     FPL Energy Vansycle L.L.C. (100%; Sole Member)
     Garden Wind, LLC (100%; Sole Member)
```

```
Perrin Ranch Wind, LLC (100%; Sole Member)
   Rosmar Portfolio, LLC (100%; Sole Member)
     Rosmar Holdings, LLC (100% Class C; Member)
      Marshall Solar, LLC (100%; Sole Member)
      Roswell Solar, LLC (100%; Sole Member)
        Roswell Solar Holdings, LLC (100%; Sole Member)
   SSSS Holdings, LLC (100%; Sole Member)
     Silver State South Solar, LLC (49.99%; Managing
     Member)
       Silver State Solar Power South, LLC (100%; Sole
      Member)
   Tuscola Bay Wind, LLC (100%; Sole Member)
   White Oak Energy Holdings, LLC (100%; Sole Member)
     White Oak Energy LLC (100%; Sole Member)
NEP Renewables Holdings, LLC (100%; Sole Member)
 NEP Renewables, LLC (100% Class A; Managing Member)
   Breckinridge Wind Class A Holdings, LLC (100%; Sole
   Member)
     Breckinridge Wind Project, LLC (100%; Class A
     Member)
   Carousel Wind Holdings, LLC (100%; Sole Member)
     Carousel Wind Farm, LLC (100%; Class A Member)
   Monarch Wind Holdings, LLC (100%; Sole Member)
     Monarch Wind, LLC (100%; Class A Member)
      Javelina Wind Holdings II, LLC (100%; Sole Member)
        Javelina Wind Energy II, LLC (100%; Sole Member)
          Javelina Interconnection, LLC (45%; Member)
      Rush Springs Wind Energy, LLC (100%; Sole Member)
   Mountain View Solar Holdings, LLC (100%; Sole Member)
     Mountain View Solar, LLC (100%; Sole Member)
   Pacific Plains Wind Class A Holdings, LLC (100%; Sole
   Member)
     Pacific Plains Wind, LLC (100%; Class A Member)
      Cottonwood Wind Project Holdings, LLC (100%; Sole
      Member)
        Cottonwood Wind Project, LLC (100%; Sole Member)
      Golden Hills North Wind, LLC (100%; Sole Member)
        Golden Hills Interconnection, LLC (32.4%; Member)
      NextEra Energy Bluff Point, LLC (100%; Sole
      Member)
   Palomino Wind Holdings, LLC (100%; Sole Member)
     Palomino Wind, LLC (100%; Class A Member)
      Kingman Wind Energy I, LLC (100%; Sole Member)
      Kingman Wind Energy II, LLC (100%; Sole Member)
      Prairie View Wind Holdings, LLC (100%; Sole
      Member)
        Ninnescah Wind Energy LLC (100%; Sole Member)
NextEra Desert Sunlight Holdings, LLC (99.8%; Member)
 Desert Sunlight Investment Holdings, LLC (50%; Managing
   Desert Sunlight Holdings, LLC (100%; Sole Member)
     Desert Sunlight 250, LLC (100%; Sole Member)
     Desert Sunlight 300, LLC (100%; Sole Member)
```

```
Nokota Wind Holdings, LLC (100%; Sole Member)
   Nokota Wind, LLC (100%; Class A Member)
    Brady Wind II, LLC (100%; Sole Member)
      Brady Interconnection, LLC (50%; Member)
    Brady Wind, LLC (100%; Sole Member)
      Brady Interconnection, LLC (50%; Managing Member)
 Seiling Wind Investments, LLC (100%; Sole Member)
   Seiling Wind Holdings, LLC (100%; Sole Member)
     Seiling Wind Portfolio, LLC (100%; Class A Member)
      Seiling Wind II, LLC (100%; Sole Member)
        Seiling Wind Interconnection Services, LLC (33%;
        Member)
      Seiling Wind, LLC (100%; Sole Member)
        Seiling Wind Interconnection Services, LLC (67%;
        Managing Member)
NextEra Energy Partners Constructors, LLC (100%; Sole
NextEra Energy Partners Solar Acquisitions, LLC (100%; Sole
Member)
 Adelanto CA II, LLC (100%; Sole Member)
   Adelanto Solar Funding, LLC (50.01%; Member)
     Adelanto Solar Holdings, LLC (100%; Sole Member)
      Adelanto Solar II, LLC (100%; Sole Member)
      Adelanto Solar, LLC (100%; Sole Member)
 McCoy CA II, LLC (100%; Sole Member)
   McCoy Solar Holdings, LLC (50.01%; Member)
    McCoy Solar Funding, LLC (100%; Sole Member)
      McCoy Solar, LLC (100%; Sole Member)
        NextEra Desert Center Blythe, LLC (50%; Member)
NextEra Energy Partners Ventures, LLC (100%; Sole Member)
 NEP DC Holdings, LLC (100%; Sole Member)
   Dos Caminos, LLC (50%; Member)
 NET Holdings Management, LLC (100%; Sole Member)
 NextEra Energy Partners Pipelines Holdings, LLC (100%;
 Sole Member)
   NextEra Energy Partners Pipelines, LLC (100% Class A;
   Managing Member)
    Meade Pipeline Investment Holdings, LLC (100%; Sole
    Member)
      Meade Pipeline Investment, LLC (100%; Sole Member)
        Meade Pipeline Co LLC (75%; Managing Member)
        Redwood Meade Pipeline, LLC (100%; Sole Member)
          Redwood Midstream, LLC (90%; Managing Member)
           Redwood Meade Midstream MPC, LLC (100%; Sole
           Member)
             Meade Pipeline Co LLC (15%; Member)
           River Road Interests LLC (100%; Sole Member)
             Meade Pipeline Co LLC (10%; Member)
        Redwood Midstream, LLC (10%; Member)
          Redwood Meade Midstream MPC, LLC (100%; Sole
          Member)
           Meade Pipeline Co LLC (15%; Member)
          River Road Interests LLC (100%; Sole Member)
           Meade Pipeline Co LLC (10%; Member)
```

```
South Texas Midstream Holdings, LLC (100%; Sole Member)
          South Texas Midstream, LLC (100% Class A; Managing
           NET Midstream, LLC (100%; Sole Member)
             NET General Partners, LLC (100%; Sole Member)
               Eagle Ford Midstream, LP (0.1%; General Partner)
               LaSalle Pipeline, LP (0.1%; General Partner)
               Mission Natural Gas Company, LP (0.1%; General
               Partner)
               Mission Valley Pipeline Company, LP (0.1%; General
               Partner)
               Monument Pipeline, LP (0.1%; General Partner)
               NET Mexico Pipeline, LP (0.1%; General Partner)
                NET Mexico Pipeline Partners, LLC (90%; Member)
               Red Gate Pipeline, LP (0.1%; General Partner)
               South Shore Pipeline L.P. (0.1%; General Partner)
             NET Pipeline Holdings LLC (100%; Sole Member)
               Eagle Ford Midstream, LP (99.9%; Limited Partner)
               LaSalle Pipeline, LP (99.9%; Limited Partner)
               Mission Natural Gas Company, LP (99.9%; Limited
               Partner)
               Mission Valley Pipeline Company, LP (99.9%;
               Limited Partner)
               Monument Pipeline, LP (99.9%; Limited Partner)
               NET Mexico Pipeline, LP (99.9%; Limited Partner)
                NET Mexico Pipeline Partners, LLC (90%; Member)
               Red Gate Pipeline, LP (99.9%; Limited Partner)
               South Shore Pipeline L.P. (99.9%; Limited Partner)
      Palo Duro Wind Portfolio, LLC (100%; Sole Member)
        Palo Duro Wind Project Holdings, LLC (100%; Sole Member)
          Palo Duro Wind Energy, LLC (100%; Class A Member)
            Palo Duro Wind Interconnection Services, LLC (88%;
           Managing Member)
      Shafter Solar Portfolio, LLC (100%; Sole Member)
        Shafter Solar Holdings, LLC (100%; Sole Member)
          Shafter Solar, LLC (100%; Sole Member)
NextEra Energy NextBridge Holdings GP, LLC (100%; Sole Member)
 NextEra Energy NextBridge Holdings GP, ULC (100%; Shareholder)
   NextEra Energy Nextbridge Holdings, LP (0.0001%; General
   Partner)
     NextEra Energy NextBridge Holding, ULC (100%; Shareholder)
      NextBridge Infrastructure LP (50%; Limited Partner)
NextEra Energy Nextbridge Holdings, LP (99.9999%; Limited
Partner)
 NextEra Energy NextBridge Holding, ULC (100%; Shareholder)
   NextBridge Infrastructure LP (50%; Limited Partner)
NextEra Energy UCT Holding, Inc. (100%; Shareholder)
 Upper Canada Transmission, Inc. (50%; Shareholder)
   NextBridge Infrastructure LP (100%; General Partner)
Northpoint I Wind GP, Inc. (100%; Shareholder)
 Northpoint I Wind, LP (0.0001%; General Partner)
Northpoint I Wind LP, ULC (100%; Shareholder)
 Northpoint I Wind, LP (89.9999%; Limited Partner)
Northpoint II Wind GP, Inc. (100%; Shareholder)
 Northpoint II Wind, LP (0.0001%; General Partner)
```

```
Northpoint II Wind LP, ULC (100%; Shareholder)
     Northpoint II Wind, LP (89.9999%; Limited Partner)
   Parry Energy Storage GP, LLC (100%; Sole Member)
     Parry Energy Storage GP, ULC (100%; Shareholder)
      Parry Energy Storage, LP (0.0001%; General Partner)
   Parry Energy Storage LP, ULC (100%; Shareholder)
     Parry Energy Storage, LP (99.9999%; Limited Partner)
   Pubnico Point GP, Inc. (100%; Shareholder)
     Pubnico Point, LP (0.01%; General Partner)
   Red Deer Solar GP, Inc. (100%; Shareholder)
     Red Deer Solar, LP (0.0001%; General Partner)
   Red Deer Solar LP, ULC (100%; Shareholder)
     Red Deer Solar, LP (99.9999%; Limited Partner)
   Swift Wind GP, Inc. (100%; Shareholder)
     Swift Wind, LP (0.0001%; General Partner)
   Swift Wind LP, ULC (100%; Shareholder)
     Swift Wind, LP (99.9999%; Limited Partner)
   Thames Solar GP, Inc. (100%; Shareholder)
     Thames Solar, LP (0.0001%; General Partner)
   Thames Solar LP, ULC (100%; Shareholder)
     Thames Solar, LP (99.9999%; Limited Partner)
   Trout Lake I Solar GP, Inc. (100%; Shareholder)
     Trout Lake I Solar, LP (0.0001%; General Partner)
   Trout Lake I Solar LP, ULC (100%; Shareholder)
     Trout Lake I Solar, LP (89.9999%; Limited Partner)
   Trout Lake II Solar GP, Inc. (100%; Shareholder)
     Trout Lake II Solar, LP (0.0001%; General Partner)
   Trout Lake II Solar LP, ULC (100%; Shareholder)
     Trout Lake II Solar, LP (99.9999%; Limited Partner)
   Trout Lake III Solar GP, Inc. (100%; Shareholder)
     Trout Lake III Solar, LP (0.0001%; General Partner)
   Trout Lake III Solar LP, ULC (100%; Shareholder)
     Trout Lake III Solar, LP (99.9999%; Limited Partner)
   Zephyrus Wind GP, Inc. (100%; Shareholder)
     Zephyrus Wind, LP (0.0001%; General Partner)
   Zephyrus Wind LP, ULC (100%; Shareholder)
     Zephyrus Wind, LP (99.9999%; Limited Partner)
NextEra Energy Canada, LP (99.9999%; Limited Partner)
 Aquilo Holdings LP, ULC (100%; Shareholder)
   Aquilo LP, ULC (100%; Shareholder)
     Mount Copper, LP (99.99%; Limited Partner)
     Pubnico Point Wind Farm Inc. (100%; Shareholder)
     Pubnico Point, LP (99.99%; Limited Partner)
 Battersea Solar GP, Inc. (100%; Shareholder)
   Battersea Solar, LP (0.0001%; General Partner)
 Battersea Solar LP, ULC (100%; Shareholder)
   Battersea Solar, LP (89.9999%; Limited Partner)
 Buffalo Trail Solar GP, Inc. (100%; Shareholder)
   Buffalo Trail Solar, LP (0.0001%; General Partner)
 Buffalo Trail Solar LP, ULC (100%; Shareholder)
   Buffalo Trail Solar, LP (99.9999%; Limited Partner)
 Clarabelle I Solar GP, Inc. (100%; Shareholder)
   Clarabelle I Solar, LP (0.0001%; General Partner)
 Clarabelle I Solar LP, ULC (100%; Shareholder)
```

```
Clarabelle I Solar, LP (89.9999%; Limited Partner)
Clarabelle II Solar LP, ULC (100%; Shareholder)
 Clarabelle II Solar, LP (89.9999%; Limited Partner)
Clarabelle II Solar GP, Inc. (100%; Shareholder)
 Clarabelle II Solar, LP (0.0001%; General Partner)
Clarabelle III Solar GP, Inc. (100%; Shareholder)
 Clarabelle III Solar, LP (0.0001%; General Partner)
Clarabelle III Solar LP, ULC (100%; Shareholder)
 Clarabelle III Solar, LP (99.9999%; Limited Partner)
Cordukes Solar GP, Inc. (100%; Shareholder)
 Cordukes Solar, LP (0.0001%; General Partner)
Cordukes Solar LP, ULC (100%; Shareholder)
 Cordukes Solar, LP (89.9999%; Limited Partner)
Costigan Wind GP, Inc. (100%; Shareholder)
 Costigan Wind, LP (0.0001%; General Partner)
Costigan Wind LP, ULC (100%; Shareholder)
 Costigan Wind, LP (99.9999%; Limited Partner)
Elmira Energy Storage GP, LLC (100%; Sole Member)
 Elmira Energy Storage GP, ULC (100%; Shareholder)
   Elmira Energy Storage, LP (0.0001%; General Partner)
Elmira Energy Storage LP, ULC (100%; Shareholder)
 Elmira Energy Storage, LP (99.9999%; Limited Partner)
Elmsthorpe Wind GP, Inc. (100%; Shareholder)
 Elmsthorpe Wind, LP (0.0001%; General Partner)
Elmsthorpe Wind LP, ULC (100%; Shareholder)
 Elmsthorpe Wind, LP (99.9999%; Limited Partner)
Ghost Pine Energy Storage GP, Inc. (100%; Shareholder)
 Ghost Pine Energy Storage, LP (0.0001%; General Partner)
Ghost Pine Energy Storage LP, ULC (100%; Shareholder)
 Ghost Pine Energy Storage, LP (99.9999%; Limited Partner)
Glenridge Wind GP, Inc. (100%; Shareholder)
 Glenridge Wind, LP (0.0001%; General Partner)
Glenridge Wind LP, ULC (100%; Shareholder)
 Glenridge Wind, LP (99.9999%; Limited Partner)
Hardy Creek Wind GP, Inc. (100%; Shareholder)
 Hardy Creek Wind, LP (0.0001%; General Partner)
Hardy Creek Wind, ULC (100%; Shareholder)
 Hardy Creek Wind, LP (89.9999%; Limited Partner)
Heritage Wind GP, Inc. (100%; Shareholder)
 Heritage Wind, LP (0.0001%; General Partner)
Heritage Wind LP, ULC (100%; Shareholder)
 Heritage Wind, LP (99.9999%; Limited Partner)
High Hills Wind GP, Inc. (100%; Shareholder)
 High Hills Wind, LP (0.0001%; General Partner)
High Hills Wind LP, ULC (100%; Shareholder)
 High Hills Wind, LP (99.9999%; Limited Partner)
Kitscoty Wind GP, Inc. (100%; Shareholder)
 Kitscoty Wind, LP (0.0001%; General Partner)
Kitscoty Wind LP, ULC (100%; Shareholder)
 Kitscoty Wind, LP (99.9999%; Limited Partner)
Living Skies Solar 10 GP, Inc. (100%; Shareholder)
 Living Skies Solar 10, LP (0.0001%; General Partner)
Living Skies Solar 10 LP, ULC (100%; Shareholder)
 Living Skies Solar 10, LP (99.9999%; Limited Partner)
```

```
McAdam Wind GP, Inc. (100%; Shareholder)
 McAdam Wind, LP (0.0001%; General Partner)
McAdam Wind LP, ULC (100%; Shareholder)
 McAdam Wind, LP (99.9999%; Limited Partner)
Minudie Wind GP, Inc. (100%; Shareholder)
 Minudie Wind, LP (0.0001%; General Partner)
Minudie Wind LP, ULC (100%; Shareholder)
 Minudie Wind, LP (99.9999%; Limited Partner)
Mount Copper GP, Inc. (100%; Shareholder)
 Mount Copper, LP (0.01%; General Partner)
NextEra Energy Canada Storage GP, Inc. (100%; Shareholder)
 NextEra Energy Canada Storage, LP (0.0001%; General Partner)
NextEra Energy Canada Storage LP, ULC (100%; Shareholder)
 NextEra Energy Canada Storage, LP (99.9999%; Limited Partner)
NextEra Energy Canadian Holdings, ULC (100%; Shareholder)
 Bornish Wind BC Holdings, ULC (100%; Shareholder)
   Bornish Wind Funding GP, LLC (100%; Sole Member)
     Bornish Wind Funding GP, ULC (100%; Shareholder)
      Bornish Wind Funding, LP (0.0001%; General Partner)
        Bornish Wind GP, LLC (100%; Sole Member)
          Bornish Wind GP, ULC (100%; Shareholder)
           Bornish Wind, LP (0.01%; General Partner)
        Bornish Wind, LP (99.99%; Limited Partner)
   Bornish Wind Funding, LP (99.9999%; Limited Partner)
     Bornish Wind GP, LLC (100%; Sole Member)
      Bornish Wind GP, ULC (100%; Shareholder)
        Bornish Wind, LP (0.01%; General Partner)
     Bornish Wind, LP (99.99%; Limited Partner)
 CP II CAD Holdings LP GP, LLC (100%; Sole Member)
   CP II Holdings LP GP, ULC (100%; Shareholder)
     CP II Holdings, LP (0.0001%; General Partner)
      CP II Funding GP, LLC (100%; Sole Member)
        CP II Funding GP, ULC (100%; Shareholder)
          CP II Funding, LP (0.0001%; General Partner)
           Cedar Point II Limited Partnership (49.995%; Limited
           Partner)
      CP II Holdings LP, ULC (100%; Shareholder)
        CP II Funding, LP (99.9999%; Limited Partner)
          Cedar Point II Limited Partnership (49.995%; Limited
          Partner)
 CP II Holdings GP, Inc. (100%; Shareholder)
   Cedar Point II GP Inc. (50%; Shareholder)
     Cedar Point II Limited Partnership (0.01%; General Partner)
 CP II Holdings, LP (99.9999%; Limited Partner)
   CP II Funding GP, LLC (100%; Sole Member)
     CP II Funding GP, ULC (100%; Shareholder)
      CP II Funding, LP (0.0001%; General Partner)
        Cedar Point II Limited Partnership (49.995%; Limited
        Partner)
   CP II Holdings LP, ULC (100%; Shareholder)
     CP II Funding, LP (99.9999%; Limited Partner)
      Cedar Point II Limited Partnership (49.995%; Limited
 East Durham Wind BC Holdings, ULC (100%; Shareholder)
```

```
East Durham Wind Funding GP, LLC (100%; Sole Member)
   East Durham Wind Funding GP, ULC (100%; Shareholder)
     East Durham Wind Funding, LP (0.0001%; General Partner)
      East Durham Wind GP, LLC (100%; Sole Member)
        East Durham Wind GP, ULC (100%; Shareholder)
          East Durham Wind, LP (0.0001%; General Partner)
      East Durham Wind, LP (99.9999%; Limited Partner)
 East Durham Wind Funding, LP (99.9999%; Limited Partner)
   East Durham Wind GP, LLC (100%; Sole Member)
     East Durham Wind GP, ULC (100%; Shareholder)
      East Durham Wind, LP (0.0001%; General Partner)
   East Durham Wind, LP (99.9999%; Limited Partner)
Goshen Wind BC Holdings, ULC (100%; Shareholder)
 Goshen Wind Funding GP, LLC (100%; Sole Member)
   Goshen Wind Funding GP, ULC (100%; Shareholder)
     Goshen Wind Funding, LP (0.0001%; General Partner)
      Goshen Wind GP, LLC (100%; Sole Member)
        Goshen Wind GP, ULC (100%; Shareholder)
          Goshen Wind, LP (0.0001%; General Partner)
      Goshen Wind, LP (99.9999%; Limited Partner)
 Goshen Wind Funding, LP (99.9999%; Limited Partner)
   Goshen Wind GP, LLC (100%; Sole Member)
     Goshen Wind GP, ULC (100%; Shareholder)
      Goshen Wind, LP (0.0001%; General Partner)
   Goshen Wind, LP (99.9999%; Limited Partner)
Kerwood Wind BC Holdings, ULC (100%; Shareholder)
 Kerwood Wind Funding GP, LLC (100%; Sole Member)
   Kerwood Wind Funding GP, ULC (100%; Shareholder)
     Kerwood Wind Funding, LP (0.0001%; General Partner)
      Kerwood Wind GP, LLC (100%; Sole Member)
        Kerwood Wind GP, ULC (100%; Shareholder)
          Kerwood Wind, LP (0.0001%; General Partner)
      Kerwood Wind, LP (99.9999%; Limited Partner)
 Kerwood Wind Funding, LP (99.9999%; Limited Partner)
   Kerwood Wind GP, LLC (100%; Sole Member)
     Kerwood Wind GP, ULC (100%; Shareholder)
      Kerwood Wind, LP (0.0001%; General Partner)
   Kerwood Wind, LP (99.9999%; Limited Partner)
Mount Miller Holdings GP, LLC (100%; Sole Member)
 Mount Miller Holdings GP, ULC (100%; Shareholder)
   Mount Miller Holdings II, LP (0.0001%; General Partner)
     Mount Miller Holdco, LLC (100%; Sole Member)
      Mount Miller Holdco, ULC (100%; Shareholder)
        4263766 Canada Inc. (100%; Shareholder)
        Mount Miller GP, ULC (100%; Shareholder)
          Mount Miller Wind Energy Limited Partnership (0.01%;
          General Partner)
        Mount Miller GP, ULC (100%; Shareholder)
          Mount Miller Wind Energy Limited Partnership (0.01%;
          General Partner)
     Mount Miller Wind Energy Limited Partnership (99.99%;
     Limited Partner)
     Mount Miller Wind Energy Limited Partnership (Limited
     Partner)
```

```
Mount Miller Holdings II, LP (99.9999%; Limited Partner)
   Mount Miller Holdco, LLC (100%; Sole Member)
     Mount Miller Holdco, ULC (100%; Shareholder)
      4263766 Canada Inc. (100%; Shareholder)
      Mount Miller GP, ULC (100%; Shareholder)
        Mount Miller Wind Energy Limited Partnership (0.01%;
        General Partner)
      Mount Miller GP, ULC (100%; Shareholder)
        Mount Miller Wind Energy Limited Partnership (0.01%;
        General Partner)
   Mount Miller Wind Energy Limited Partnership (99.99%; Limited
   Mount Miller Wind Energy Limited Partnership (Limited Partner)
 NECD Holdings, LP (99.9999%; Limited Partner)
   NextEra Canada Development, LP (99.9999%; Limited Partner)
 NextEra Canada Constructors, LLC (100%; Sole Member)
   NextEra Canada Constructors GP, ULC (100%; Shareholder)
     NextEra Canada Constructors, LP (0.0001%; General Partner)
 NextEra Canada Constructors, LP (99.9999%; Limited Partner)
 NextEra Canada Development GP, LLC (100%; Sole Member)
   NextEra Canada Development GP, ULC (100%; Shareholder)
     NECD Holdings, LP (0.0001%; General Partner)
      NextEra Canada Development, LP (99.9999%; Limited Partner)
     NextEra Canada Development, LP (0.0001%; General Partner)
 NextEra Canadian IP, Inc. (100%; Shareholder)
 NextEra Energy Canada Equipment, ULC (100%; Shareholder)
   Fortuna GP, LLC (100%; Sole Member)
     Fortuna GP, ULC (100%; Shareholder)
      Ghost Pine Windfarm, LP (0.01%; General Partner)
   Ghost Pine Windfarm, LP (99.99%; Limited Partner)
 NextEra Energy Canadian Operating Services, Inc. (100%;
 Shareholder)
NextEra Energy Equity Partners, LP (100%; Limited Partner)
 NextEra Energy Operating Partners, LP (0.582603849%; Limited
   NextEra Energy US Partners Holdings, LLC (100%; Sole Member)
     Elk City Wind Holdings, LLC (100%; Sole Member)
     Genesis Purchaser Holdings, LLC (100%; Sole Member)
      Genesis Purchaser, LLC (100%; Sole Member)
        Genesis Solar Funding Holdings, LLC (100%; Sole Member)
          Genesis Solar Funding, LLC (100%; Sole Member)
           Genesis Solar Holdings, LLC (31.5131%; Class B Member)
             Elk City Wind, LLC (100%; Sole Member)
             Genesis Solar, LLC (100%; Sole Member)
               NextEra Desert Center Blythe, LLC (50%; Member)
             Golden Plains Class A Holdings, LLC (100%; Sole
               Golden Plains, LLC (100%; Class A Member)
                Baldwin Wind Energy, LLC (100%; Sole Member)
                Northern Colorado Wind Energy Center II, LLC
                 (100%; Sole Member)
                  Northern Colorado Interconnect, LLC (12.9%;
                  Member)
```

```
Sole Member)
             Northern Colorado Interconnect, LLC (87.1%;
             Managing Member)
           Wilmot Energy Center, LLC (100%; Sole Member)
        Pine Brooke Class A Holdings, LLC (40%; Class C Tax
        Equity Member)
          Pine Brooke, LLC (100%; Class A Member)
           Blue Summit III Wind, LLC (100%; Sole Member)
             Blue Summit Interconnection, LLC (25%; Member)
           Harmony Florida Solar, LLC (100%; Sole Member)
           Ponderosa Wind, LLC (100%; Sole Member)
            Saint Solar, LLC (100%; Sole Member)
            Sanford Airport Solar, LLC (100%; Sole Member)
            Soldier Creek Wind, LLC (100%; Sole Member)
           Taylor Creek Solar, LLC (100%; Sole Member)
      Genesis Solar Holdings, LLC (100%; Class A Member)
        Elk City Wind, LLC (100%; Sole Member)
        Genesis Solar, LLC (100%; Sole Member)
          NextEra Desert Center Blythe, LLC (50%; Member)
        Golden Plains Class A Holdings, LLC (100%; Sole
        Member)
          Golden Plains, LLC (100%; Class A Member)
           Baldwin Wind Energy, LLC (100%; Sole Member)
           Northern Colorado Wind Energy Center II, LLC
            (100%; Sole Member)
             Northern Colorado Interconnect, LLC (12.9%;
           Northern Colorado Wind Energy Center, LLC (100%;
            Sole Member)
             Northern Colorado Interconnect, LLC (87.1%;
             Managing Member)
           Wilmot Energy Center, LLC (100%; Sole Member)
        Pine Brooke Class A Holdings, LLC (40%; Class C
        Member)
          Pine Brooke, LLC (100%; Class A Member)
           Blue Summit III Wind, LLC (100%; Sole Member)
             Blue Summit Interconnection, LLC (25%; Member)
           Harmony Florida Solar, LLC (100%; Sole Member)
           Ponderosa Wind, LLC (100%; Sole Member)
            Saint Solar, LLC (100%; Sole Member)
           Sanford Airport Solar, LLC (100%; Sole Member)
            Soldier Creek Wind, LLC (100%; Sole Member)
           Taylor Creek Solar, LLC (100%; Sole Member)
Mountain Prairie Wind Holdings, LLC (100%; Sole Member)
 Mountain Prairie Wind, LLC (100%; Sole Member)
   Northern Colorado Wind Energy, LLC (100%; Sole Member)
NextEra Energy Partners Acquisitions, LLC (100%; Sole Member)
 Baldwin Wind Holdings, LLC (100%; Sole Member)
   Baldwin Wind, LLC (100%; Sole Member)
 Bayhawk Wind Portfolio, LLC (100%; Sole Member)
   Bayhawk Wind Holdings, LLC (100%; Sole Member)
     Bayhawk Wind, LLC (100%; Class A Member)
      Cedar Bluff Wind, LLC (100%; Sole Member)
```

Northern Colorado Wind Energy Center, LLC (100%;

```
Golden Hills Wind, LLC (100%; Sole Member)
      Golden Hills Interconnection, LLC (67.6%; Managing
Golden Plains Funding, LLC (100%; Sole Member)
Golden West Wind Holdings, LLC (100%; Sole Member)
 Golden West Power Partners, LLC (100%; Class A Member)
Javelina Wind Funding, LLC (100%; Sole Member)
 Javelina Wind Energy Holdings, LLC (100%; Class A Member)
   Javelina Wind Energy, LLC (100%; Sole Member)
     Javelina Interconnection, LLC (55%; Managing Member)
Mammoth Plains Wind Project Holdings, LLC (100%; Sole
 Mammoth Plains Wind Project, LLC (100%; Class A Member)
Meadowlark Wind Holdings, LLC (100%; Sole Member)
 Meadowlark Wind, LLC (100%; Sole Member)
   FPL Energy Stateline Holdings, L.L.C. (100%; Sole Member)
NEP Renewables Holdings II, LLC (100%; Sole Member)
 NEP Renewables II, LLC (100% Class A; Managing Member)
   Ashtabula Wind II, LLC (100%; Sole Member)
   Ashtabula Wind III, LLC (100%; Sole Member)
   FPL Energy Vansycle L.L.C. (100%; Sole Member)
   Garden Wind, LLC (100%; Sole Member)
   Perrin Ranch Wind, LLC (100%; Sole Member)
   Rosmar Portfolio, LLC (100%; Sole Member)
    Rosmar Holdings, LLC (100% Class C; Member)
      Marshall Solar, LLC (100%; Sole Member)
      Roswell Solar, LLC (100%; Sole Member)
        Roswell Solar Holdings, LLC (100%; Sole Member)
   SSSS Holdings, LLC (100%; Sole Member)
     Silver State South Solar, LLC (49.99%; Managing Member)
      Silver State Solar Power South, LLC (100%; Sole
      Member)
   Tuscola Bay Wind, LLC (100%; Sole Member)
   White Oak Energy Holdings, LLC (100%; Sole Member)
     White Oak Energy LLC (100%; Sole Member)
NEP Renewables Holdings, LLC (100%; Sole Member)
 NEP Renewables, LLC (100% Class A; Managing Member)
   Breckinridge Wind Class A Holdings, LLC (100%; Sole
     Breckinridge Wind Project, LLC (100%; Class A Member)
   Carousel Wind Holdings, LLC (100%; Sole Member)
     Carousel Wind Farm, LLC (100%; Class A Member)
   Monarch Wind Holdings, LLC (100%; Sole Member)
    Monarch Wind, LLC (100%; Class A Member)
      Javelina Wind Holdings II, LLC (100%; Sole Member)
        Javelina Wind Energy II, LLC (100%; Sole Member)
          Javelina Interconnection, LLC (45%; Member)
      Rush Springs Wind Energy, LLC (100%; Sole Member)
   Mountain View Solar Holdings, LLC (100%; Sole Member)
     Mountain View Solar, LLC (100%; Sole Member)
```

```
Pacific Plains Wind Class A Holdings, LLC (100%; Sole
     Member)
      Pacific Plains Wind, LLC (100%; Class A Member)
        Cottonwood Wind Project Holdings, LLC (100%; Sole
        Member)
          Cottonwood Wind Project, LLC (100%; Sole Member)
        Golden Hills North Wind, LLC (100%; Sole Member)
          Golden Hills Interconnection, LLC (32.4%; Member)
        NextEra Energy Bluff Point, LLC (100%; Sole Member)
     Palomino Wind Holdings, LLC (100%; Sole Member)
      Palomino Wind, LLC (100%; Class A Member)
        Kingman Wind Energy I, LLC (100%; Sole Member)
        Kingman Wind Energy II, LLC (100%; Sole Member)
        Prairie View Wind Holdings, LLC (100%; Sole Member)
          Ninnescah Wind Energy LLC (100%; Sole Member)
 NextEra Desert Sunlight Holdings, LLC (99.8%; Member)
   Desert Sunlight Investment Holdings, LLC (50%; Managing
   Member)
     Desert Sunlight Holdings, LLC (100%; Sole Member)
      Desert Sunlight 250, LLC (100%; Sole Member)
      Desert Sunlight 300, LLC (100%; Sole Member)
 Nokota Wind Holdings, LLC (100%; Sole Member)
   Nokota Wind, LLC (100%; Class A Member)
     Brady Wind II, LLC (100%; Sole Member)
      Brady Interconnection, LLC (50%; Member)
     Brady Wind, LLC (100%; Sole Member)
      Brady Interconnection, LLC (50%; Managing Member)
 Seiling Wind Investments, LLC (100%; Sole Member)
   Seiling Wind Holdings, LLC (100%; Sole Member)
     Seiling Wind Portfolio, LLC (100%; Class A Member)
      Seiling Wind II, LLC (100%; Sole Member)
        Seiling Wind Interconnection Services, LLC (33%;
        Member)
      Seiling Wind, LLC (100%; Sole Member)
        Seiling Wind Interconnection Services, LLC (67%;
        Managing Member)
NextEra Energy Partners Constructors, LLC (100%; Sole Member)
NextEra Energy Partners Solar Acquisitions, LLC (100%; Sole
 Adelanto CA II, LLC (100%; Sole Member)
   Adelanto Solar Funding, LLC (50.01%; Member)
     Adelanto Solar Holdings, LLC (100%; Sole Member)
      Adelanto Solar II, LLC (100%; Sole Member)
      Adelanto Solar, LLC (100%; Sole Member)
 McCoy CA II, LLC (100%; Sole Member)
   McCoy Solar Holdings, LLC (50.01%; Member)
     McCoy Solar Funding, LLC (100%; Sole Member)
      McCoy Solar, LLC (100%; Sole Member)
        NextEra Desert Center Blythe, LLC (50%; Member)
NextEra Energy Partners Ventures, LLC (100%; Sole Member)
 NEP DC Holdings, LLC (100%; Sole Member)
   Dos Caminos, LLC (50%; Member)
 NET Holdings Management, LLC (100%; Sole Member)
```

```
NextEra Energy Partners Pipelines Holdings, LLC (100%; Sole
 Member)
   NextEra Energy Partners Pipelines, LLC (100% Class A;
   Managing Member)
    Meade Pipeline Investment Holdings, LLC (100%; Sole
    Member)
      Meade Pipeline Investment, LLC (100%; Sole Member)
        Meade Pipeline Co LLC (75%; Managing Member)
        Redwood Meade Pipeline, LLC (100%; Sole Member)
          Redwood Midstream, LLC (90%; Managing Member)
           Redwood Meade Midstream MPC, LLC (100%; Sole
           Member)
             Meade Pipeline Co LLC (15%; Member)
           River Road Interests LLC (100%; Sole Member)
             Meade Pipeline Co LLC (10%; Member)
        Redwood Midstream, LLC (10%; Member)
          Redwood Meade Midstream MPC, LLC (100%; Sole Member)
           Meade Pipeline Co LLC (15%; Member)
          River Road Interests LLC (100%; Sole Member)
           Meade Pipeline Co LLC (10%; Member)
 South Texas Midstream Holdings, LLC (100%; Sole Member)
   South Texas Midstream, LLC (100% Class A; Managing Member)
    NET Midstream, LLC (100%; Sole Member)
      NET General Partners, LLC (100%; Sole Member)
        Eagle Ford Midstream, LP (0.1%; General Partner)
        LaSalle Pipeline, LP (0.1%; General Partner)
        Mission Natural Gas Company, LP (0.1%; General
        Partner)
        Mission Valley Pipeline Company, LP (0.1%; General
        Partner)
        Monument Pipeline, LP (0.1%; General Partner)
        NET Mexico Pipeline, LP (0.1%; General Partner)
         NET Mexico Pipeline Partners, LLC (90%; Member)
        Red Gate Pipeline, LP (0.1%; General Partner)
        South Shore Pipeline L.P. (0.1%; General Partner)
      NET Pipeline Holdings LLC (100%; Sole Member)
        Eagle Ford Midstream, LP (99.9%; Limited Partner)
        LaSalle Pipeline, LP (99.9%; Limited Partner)
        Mission Natural Gas Company, LP (99.9%; Limited
        Partner)
        Mission Valley Pipeline Company, LP (99.9%; Limited
        Partner)
        Monument Pipeline, LP (99.9%; Limited Partner)
        NET Mexico Pipeline, LP (99.9%; Limited Partner)
         NET Mexico Pipeline Partners, LLC (90%; Member)
        Red Gate Pipeline, LP (99.9%; Limited Partner)
        South Shore Pipeline L.P. (99.9%; Limited Partner)
Palo Duro Wind Portfolio, LLC (100%; Sole Member)
 Palo Duro Wind Project Holdings, LLC (100%; Sole Member)
   Palo Duro Wind Energy, LLC (100%; Class A Member)
     Palo Duro Wind Interconnection Services, LLC (88%;
     Managing Member)
Shafter Solar Portfolio, LLC (100%; Sole Member)
 Shafter Solar Holdings, LLC (100%; Sole Member)
```

```
Shafter Solar, LLC (100%; Sole Member)
NextEra Energy Operating Partners, LP (0.582603849%; Limited
Partner)
 NextEra Energy US Partners Holdings, LLC (100%; Sole Member)
   Elk City Wind Holdings, LLC (100%; Sole Member)
   Genesis Purchaser Holdings, LLC (100%; Sole Member)
     Genesis Purchaser, LLC (100%; Sole Member)
      Genesis Solar Funding Holdings, LLC (100%; Sole Member)
        Genesis Solar Funding, LLC (100%; Sole Member)
          Genesis Solar Holdings, LLC (31.5131%; Class B Member)
           Elk City Wind, LLC (100%; Sole Member)
           Genesis Solar, LLC (100%; Sole Member)
             NextEra Desert Center Blythe, LLC (50%; Member)
           Golden Plains Class A Holdings, LLC (100%; Sole
           Member)
             Golden Plains, LLC (100%; Class A Member)
               Baldwin Wind Energy, LLC (100%; Sole Member)
               Northern Colorado Wind Energy Center II, LLC
               (100%; Sole Member)
                Northern Colorado Interconnect, LLC (12.9%;
                 Member)
               Northern Colorado Wind Energy Center, LLC (100%;
               Sole Member)
                 Northern Colorado Interconnect, LLC (87.1%;
                 Managing Member)
               Wilmot Energy Center, LLC (100%; Sole Member)
           Pine Brooke Class A Holdings, LLC (40%; Class C
           Member)
             Pine Brooke, LLC (100%; Class A Member)
               Blue Summit III Wind, LLC (100%; Sole Member)
                 Blue Summit Interconnection, LLC (25%; Member)
               Harmony Florida Solar, LLC (100%; Sole Member)
               Ponderosa Wind, LLC (100%; Sole Member)
               Saint Solar, LLC (100%; Sole Member)
               Sanford Airport Solar, LLC (100%; Sole Member)
               Soldier Creek Wind, LLC (100%; Sole Member)
               Taylor Creek Solar, LLC (100%; Sole Member)
          Genesis Solar Holdings, LLC (100%; Class A Member)
           Elk City Wind, LLC (100%; Sole Member)
           Genesis Solar, LLC (100%; Sole Member)
             NextEra Desert Center Blythe, LLC (50%; Member)
           Golden Plains Class A Holdings, LLC (100%; Sole
           Member)
             Golden Plains, LLC (100%; Class A Member)
               Baldwin Wind Energy, LLC (100%; Sole Member)
               Northern Colorado Wind Energy Center II, LLC
               (100%; Sole Member)
                 Northern Colorado Interconnect, LLC (12.9%;
                 Member)
               Northern Colorado Wind Energy Center, LLC (100%;
               Sole Member)
                 Northern Colorado Interconnect, LLC (87.1%;
                 Managing Member)
```

```
Wilmot Energy Center, LLC (100%; Sole Member)
        Pine Brooke Class A Holdings, LLC (40%; Class C
        Member)
          Pine Brooke, LLC (100%; Class A Member)
           Blue Summit III Wind, LLC (100%; Sole Member)
             Blue Summit Interconnection, LLC (25%; Member)
           Harmony Florida Solar, LLC (100%; Sole Member)
           Ponderosa Wind, LLC (100%; Sole Member)
           Saint Solar, LLC (100%; Sole Member)
           Sanford Airport Solar, LLC (100%; Sole Member)
            Soldier Creek Wind, LLC (100%; Sole Member)
           Taylor Creek Solar, LLC (100%; Sole Member)
Mountain Prairie Wind Holdings, LLC (100%; Sole Member)
 Mountain Prairie Wind, LLC (100%; Sole Member)
   Northern Colorado Wind Energy, LLC (100%; Sole Member)
NextEra Energy Partners Acquisitions, LLC (100%; Sole Member)
 Baldwin Wind Holdings, LLC (100%; Sole Member)
   Baldwin Wind, LLC (100%; Sole Member)
 Bayhawk Wind Portfolio, LLC (100%; Sole Member)
   Bayhawk Wind Holdings, LLC (100%; Sole Member)
     Bayhawk Wind, LLC (100%; Class A Member)
      Cedar Bluff Wind, LLC (100%; Sole Member)
      Golden Hills Wind, LLC (100%; Sole Member)
        Golden Hills Interconnection, LLC (67.6%; Managing
        Member)
 Golden Plains Funding, LLC (100%; Sole Member)
 Golden West Wind Holdings, LLC (100%; Sole Member)
   Golden West Power Partners, LLC (100%; Class A Member)
 Javelina Wind Funding, LLC (100%; Sole Member)
   Javelina Wind Energy Holdings, LLC (100%; Class A Member)
     Javelina Wind Energy, LLC (100%; Sole Member)
      Javelina Interconnection, LLC (55%; Managing Member)
 Mammoth Plains Wind Project Holdings, LLC (100%; Sole
 Member)
   Mammoth Plains Wind Project, LLC (100%; Class A Member)
 Meadowlark Wind Holdings, LLC (100%; Sole Member)
   Meadowlark Wind, LLC (100%; Sole Member)
     FPL Energy Stateline Holdings, L.L.C. (100%; Sole Member)
 NEP Renewables Holdings II, LLC (100%; Sole Member)
   NEP Renewables II, LLC (100% Class A; Managing Member)
     Ashtabula Wind II, LLC (100%; Sole Member)
     Ashtabula Wind III, LLC (100%; Sole Member)
     FPL Energy Vansycle L.L.C. (100%; Sole Member)
     Garden Wind, LLC (100%; Sole Member)
     Perrin Ranch Wind, LLC (100%; Sole Member)
     Rosmar Portfolio, LLC (100%; Sole Member)
      Rosmar Holdings, LLC (100% Class C; Member)
        Marshall Solar, LLC (100%; Sole Member)
        Roswell Solar, LLC (100%; Sole Member)
          Roswell Solar Holdings, LLC (100%; Sole Member)
     SSSS Holdings, LLC (100%; Sole Member)
      Silver State South Solar, LLC (49.99%; Managing Member)
```

```
Silver State Solar Power South, LLC (100%; Sole
      Member)
   Tuscola Bay Wind, LLC (100%; Sole Member)
   White Oak Energy Holdings, LLC (100%; Sole Member)
     White Oak Energy LLC (100%; Sole Member)
NEP Renewables Holdings, LLC (100%; Sole Member)
 NEP Renewables, LLC (100% Class A; Managing Member)
   Breckinridge Wind Class A Holdings, LLC (100%; Sole
   Member)
     Breckinridge Wind Project, LLC (100%; Class A Member)
   Carousel Wind Holdings, LLC (100%; Sole Member)
     Carousel Wind Farm, LLC (100%; Class A Member)
   Monarch Wind Holdings, LLC (100%; Sole Member)
     Monarch Wind, LLC (100%; Class A Member)
      Javelina Wind Holdings II, LLC (100%; Sole Member)
        Javelina Wind Energy II, LLC (100%; Sole Member)
          Javelina Interconnection, LLC (45%; Member)
      Rush Springs Wind Energy, LLC (100%; Sole Member)
   Mountain View Solar Holdings, LLC (100%; Sole Member)
     Mountain View Solar, LLC (100%; Sole Member)
   Pacific Plains Wind Class A Holdings, LLC (100%; Sole
   Member)
     Pacific Plains Wind, LLC (100%; Class A Member)
      Cottonwood Wind Project Holdings, LLC (100%; Sole
      Member)
        Cottonwood Wind Project, LLC (100%; Sole Member)
      Golden Hills North Wind, LLC (100%; Sole Member)
        Golden Hills Interconnection, LLC (32.4%; Member)
      NextEra Energy Bluff Point, LLC (100%; Sole Member)
   Palomino Wind Holdings, LLC (100%; Sole Member)
     Palomino Wind, LLC (100%; Class A Member)
      Kingman Wind Energy I, LLC (100%; Sole Member)
      Kingman Wind Energy II, LLC (100%; Sole Member)
      Prairie View Wind Holdings, LLC (100%; Sole Member)
        Ninnescah Wind Energy LLC (100%; Sole Member)
NextEra Desert Sunlight Holdings, LLC (99.8%; Member)
 Desert Sunlight Investment Holdings, LLC (50%; Managing
   Desert Sunlight Holdings, LLC (100%; Sole Member)
     Desert Sunlight 250, LLC (100%; Sole Member)
     Desert Sunlight 300, LLC (100%; Sole Member)
Nokota Wind Holdings, LLC (100%; Sole Member)
 Nokota Wind, LLC (100%; Class A Member)
   Brady Wind II, LLC (100%; Sole Member)
     Brady Interconnection, LLC (50%; Member)
   Brady Wind, LLC (100%; Sole Member)
     Brady Interconnection, LLC (50%; Managing Member)
Seiling Wind Investments, LLC (100%; Sole Member)
 Seiling Wind Holdings, LLC (100%; Sole Member)
   Seiling Wind Portfolio, LLC (100%; Class A Member)
```

Seiling Wind II, LLC (100%; Sole Member)

```
Seiling Wind Interconnection Services, LLC (33%;
        Member)
      Seiling Wind, LLC (100%; Sole Member)
        Seiling Wind Interconnection Services, LLC (67%;
        Managing Member)
NextEra Energy Partners Constructors, LLC (100%; Sole Member)
NextEra Energy Partners Solar Acquisitions, LLC (100%; Sole
Member)
 Adelanto CA II, LLC (100%; Sole Member)
   Adelanto Solar Funding, LLC (50.01%; Member)
     Adelanto Solar Holdings, LLC (100%; Sole Member)
      Adelanto Solar II, LLC (100%; Sole Member)
      Adelanto Solar, LLC (100%; Sole Member)
 McCoy CA II, LLC (100%; Sole Member)
   McCoy Solar Holdings, LLC (50.01%; Member)
     McCoy Solar Funding, LLC (100%; Sole Member)
      McCoy Solar, LLC (100%; Sole Member)
        NextEra Desert Center Blythe, LLC (50%; Member)
NextEra Energy Partners Ventures, LLC (100%; Sole Member)
 NEP DC Holdings, LLC (100%; Sole Member)
   Dos Caminos, LLC (50%; Member)
 NET Holdings Management, LLC (100%; Sole Member)
 NextEra Energy Partners Pipelines Holdings, LLC (100%; Sole
 Member)
   NextEra Energy Partners Pipelines, LLC (100% Class A;
   Managing Member)
    Meade Pipeline Investment Holdings, LLC (100%; Sole
     Member)
      Meade Pipeline Investment, LLC (100%; Sole Member)
        Meade Pipeline Co LLC (75%; Managing Member)
        Redwood Meade Pipeline, LLC (100%; Sole Member)
          Redwood Midstream, LLC (90%; Managing Member)
           Redwood Meade Midstream MPC, LLC (100%; Sole
           Member)
             Meade Pipeline Co LLC (15%; Member)
           River Road Interests LLC (100%; Sole Member)
             Meade Pipeline Co LLC (10%; Member)
        Redwood Midstream, LLC (10%; Member)
          Redwood Meade Midstream MPC, LLC (100%; Sole Member)
           Meade Pipeline Co LLC (15%; Member)
          River Road Interests LLC (100%; Sole Member)
           Meade Pipeline Co LLC (10%; Member)
 South Texas Midstream Holdings, LLC (100%; Sole Member)
   South Texas Midstream, LLC (100% Class A; Managing Member)
    NET Midstream, LLC (100%; Sole Member)
      NET General Partners, LLC (100%; Sole Member)
        Eagle Ford Midstream, LP (0.1%; General Partner)
        LaSalle Pipeline, LP (0.1%; General Partner)
        Mission Natural Gas Company, LP (0.1%; General
        Partner)
        Mission Valley Pipeline Company, LP (0.1%; General
        Monument Pipeline, LP (0.1%; General Partner)
        NET Mexico Pipeline, LP (0.1%; General Partner)
          NET Mexico Pipeline Partners, LLC (90%; Member)
```

```
Red Gate Pipeline, LP (0.1%; General Partner)
            South Shore Pipeline L.P. (0.1%; General Partner)
          NET Pipeline Holdings LLC (100%; Sole Member)
           Eagle Ford Midstream, LP (99.9%; Limited Partner)
           LaSalle Pipeline, LP (99.9%; Limited Partner)
           Mission Natural Gas Company, LP (99.9%; Limited
           Partner)
           Mission Valley Pipeline Company, LP (99.9%; Limited
            Partner)
           Monument Pipeline, LP (99.9%; Limited Partner)
           NET Mexico Pipeline, LP (99.9%; Limited Partner)
             NET Mexico Pipeline Partners, LLC (90%; Member)
           Red Gate Pipeline, LP (99.9%; Limited Partner)
            South Shore Pipeline L.P. (99.9%; Limited Partner)
   Palo Duro Wind Portfolio, LLC (100%; Sole Member)
     Palo Duro Wind Project Holdings, LLC (100%; Sole Member)
      Palo Duro Wind Energy, LLC (100%; Class A Member)
        Palo Duro Wind Interconnection Services, LLC (88%;
        Managing Member)
   Shafter Solar Portfolio, LLC (100%; Sole Member)
     Shafter Solar Holdings, LLC (100%; Sole Member)
      Shafter Solar, LLC (100%; Sole Member)
NextEra Energy Operating Partners, LP (59.09933442%; Limited
Partner)
 NextEra Energy US Partners Holdings, LLC (100%; Sole Member)
   Elk City Wind Holdings, LLC (100%; Sole Member)
   Genesis Purchaser Holdings, LLC (100%; Sole Member)
     Genesis Purchaser, LLC (100%; Sole Member)
      Genesis Solar Funding Holdings, LLC (100%; Sole Member)
        Genesis Solar Funding, LLC (100%; Sole Member)
          Genesis Solar Holdings, LLC (31.5131%; Class B Member)
            Elk City Wind, LLC (100%; Sole Member)
           Genesis Solar, LLC (100%; Sole Member)
             NextEra Desert Center Blythe, LLC (50%; Member)
           Golden Plains Class A Holdings, LLC (100%; Sole
           Member)
             Golden Plains, LLC (100%; Class A Member)
               Baldwin Wind Energy, LLC (100%; Sole Member)
               Northern Colorado Wind Energy Center II, LLC
               (100%; Sole Member)
                 Northern Colorado Interconnect, LLC (12.9%;
                 Member)
               Northern Colorado Wind Energy Center, LLC (100%;
               Sole Member)
                 Northern Colorado Interconnect, LLC (87.1%;
                 Managing Member)
               Wilmot Energy Center, LLC (100%; Sole Member)
           Pine Brooke Class A Holdings, LLC (40%; Class C
           Member)
             Pine Brooke, LLC (100%; Class A Member)
               Blue Summit III Wind, LLC (100%; Sole Member)
                 Blue Summit Interconnection, LLC (25%; Member)
               Harmony Florida Solar, LLC (100%; Sole Member)
               Ponderosa Wind, LLC (100%; Sole Member)
```

```
Saint Solar, LLC (100%; Sole Member)
           Sanford Airport Solar, LLC (100%; Sole Member)
           Soldier Creek Wind, LLC (100%; Sole Member)
           Taylor Creek Solar, LLC (100%; Sole Member)
      Genesis Solar Holdings, LLC (100%; Class A Member)
        Elk City Wind, LLC (100%; Sole Member)
        Genesis Solar, LLC (100%; Sole Member)
          NextEra Desert Center Blythe, LLC (50%; Member)
        Golden Plains Class A Holdings, LLC (100%; Sole
        Member)
          Golden Plains, LLC (100%; Class A Member)
           Baldwin Wind Energy, LLC (100%; Sole Member)
           Northern Colorado Wind Energy Center II, LLC
            (100%; Sole Member)
             Northern Colorado Interconnect, LLC (12.9%;
             Member)
           Northern Colorado Wind Energy Center, LLC (100%;
           Sole Member)
             Northern Colorado Interconnect, LLC (87.1%;
             Managing Member)
           Wilmot Energy Center, LLC (100%; Sole Member)
        Pine Brooke Class A Holdings, LLC (40%; Class C
        Member)
          Pine Brooke, LLC (100%; Class A Member)
           Blue Summit III Wind, LLC (100%; Sole Member)
             Blue Summit Interconnection, LLC (25%; Member)
           Harmony Florida Solar, LLC (100%; Sole Member)
           Ponderosa Wind, LLC (100%; Sole Member)
           Saint Solar, LLC (100%; Sole Member)
           Sanford Airport Solar, LLC (100%; Sole Member)
           Soldier Creek Wind, LLC (100%; Sole Member)
           Taylor Creek Solar, LLC (100%; Sole Member)
Mountain Prairie Wind Holdings, LLC (100%; Sole Member)
 Mountain Prairie Wind, LLC (100%; Sole Member)
   Northern Colorado Wind Energy, LLC (100%; Sole Member)
NextEra Energy Partners Acquisitions, LLC (100%; Sole Member)
 Baldwin Wind Holdings, LLC (100%; Sole Member)
   Baldwin Wind, LLC (100%; Sole Member)
 Bayhawk Wind Portfolio, LLC (100%; Sole Member)
   Bayhawk Wind Holdings, LLC (100%; Sole Member)
     Bayhawk Wind, LLC (100%; Class A Member)
      Cedar Bluff Wind, LLC (100%; Sole Member)
      Golden Hills Wind, LLC (100%; Sole Member)
        Golden Hills Interconnection, LLC (67.6%; Managing
        Member)
 Golden Plains Funding, LLC (100%; Sole Member)
 Golden West Wind Holdings, LLC (100%; Sole Member)
   Golden West Power Partners, LLC (100%; Class A Member)
 Javelina Wind Funding, LLC (100%; Sole Member)
   Javelina Wind Energy Holdings, LLC (100%; Class A Member)
     Javelina Wind Energy, LLC (100%; Sole Member)
      Javelina Interconnection, LLC (55%; Managing Member)
```

```
Mammoth Plains Wind Project Holdings, LLC (100%; Sole
Member)
 Mammoth Plains Wind Project, LLC (100%; Class A Member)
Meadowlark Wind Holdings, LLC (100%; Sole Member)
 Meadowlark Wind, LLC (100%; Sole Member)
   FPL Energy Stateline Holdings, L.L.C. (100%; Sole Member)
NEP Renewables Holdings II, LLC (100%; Sole Member)
 NEP Renewables II, LLC (100% Class A; Managing Member)
   Ashtabula Wind II, LLC (100%; Sole Member)
   Ashtabula Wind III, LLC (100%; Sole Member)
   FPL Energy Vansycle L.L.C. (100%; Sole Member)
   Garden Wind, LLC (100%; Sole Member)
   Perrin Ranch Wind, LLC (100%; Sole Member)
   Rosmar Portfolio, LLC (100%; Sole Member)
     Rosmar Holdings, LLC (100% Class C; Member)
      Marshall Solar, LLC (100%; Sole Member)
      Roswell Solar, LLC (100%; Sole Member)
        Roswell Solar Holdings, LLC (100%; Sole Member)
   SSSS Holdings, LLC (100%; Sole Member)
     Silver State South Solar, LLC (49.99%; Managing Member)
      Silver State Solar Power South, LLC (100%; Sole
      Member)
   Tuscola Bay Wind, LLC (100%; Sole Member)
   White Oak Energy Holdings, LLC (100%; Sole Member)
     White Oak Energy LLC (100%; Sole Member)
NEP Renewables Holdings, LLC (100%; Sole Member)
 NEP Renewables, LLC (100% Class A; Managing Member)
   Breckinridge Wind Class A Holdings, LLC (100%; Sole
     Breckinridge Wind Project, LLC (100%; Class A Member)
   Carousel Wind Holdings, LLC (100%; Sole Member)
     Carousel Wind Farm, LLC (100%; Class A Member)
   Monarch Wind Holdings, LLC (100%; Sole Member)
     Monarch Wind, LLC (100%; Class A Member)
      Javelina Wind Holdings II, LLC (100%; Sole Member)
        Javelina Wind Energy II, LLC (100%; Sole Member)
          Javelina Interconnection, LLC (45%; Member)
      Rush Springs Wind Energy, LLC (100%; Sole Member)
   Mountain View Solar Holdings, LLC (100%; Sole Member)
     Mountain View Solar, LLC (100%; Sole Member)
   Pacific Plains Wind Class A Holdings, LLC (100%; Sole
   Member)
     Pacific Plains Wind, LLC (100%; Class A Member)
      Cottonwood Wind Project Holdings, LLC (100%; Sole
      Member)
        Cottonwood Wind Project, LLC (100%; Sole Member)
      Golden Hills North Wind, LLC (100%; Sole Member)
        Golden Hills Interconnection, LLC (32.4%; Member)
      NextEra Energy Bluff Point, LLC (100%; Sole Member)
   Palomino Wind Holdings, LLC (100%; Sole Member)
     Palomino Wind, LLC (100%; Class A Member)
```

```
Kingman Wind Energy I, LLC (100%; Sole Member)
        Kingman Wind Energy II, LLC (100%; Sole Member)
        Prairie View Wind Holdings, LLC (100%; Sole Member)
          Ninnescah Wind Energy LLC (100%; Sole Member)
 NextEra Desert Sunlight Holdings, LLC (99.8%; Member)
   Desert Sunlight Investment Holdings, LLC (50%; Managing
   Member)
    Desert Sunlight Holdings, LLC (100%; Sole Member)
      Desert Sunlight 250, LLC (100%; Sole Member)
      Desert Sunlight 300, LLC (100%; Sole Member)
 Nokota Wind Holdings, LLC (100%; Sole Member)
   Nokota Wind, LLC (100%; Class A Member)
     Brady Wind II, LLC (100%; Sole Member)
      Brady Interconnection, LLC (50%; Member)
     Brady Wind, LLC (100%; Sole Member)
      Brady Interconnection, LLC (50%; Managing Member)
 Seiling Wind Investments, LLC (100%; Sole Member)
   Seiling Wind Holdings, LLC (100%; Sole Member)
     Seiling Wind Portfolio, LLC (100%; Class A Member)
      Seiling Wind II, LLC (100%; Sole Member)
        Seiling Wind Interconnection Services, LLC (33%;
        Member)
      Seiling Wind, LLC (100%; Sole Member)
        Seiling Wind Interconnection Services, LLC (67%;
        Managing Member)
NextEra Energy Partners Constructors, LLC (100%; Sole Member)
NextEra Energy Partners Solar Acquisitions, LLC (100%; Sole
Member)
 Adelanto CA II, LLC (100%; Sole Member)
   Adelanto Solar Funding, LLC (50.01%; Member)
     Adelanto Solar Holdings, LLC (100%; Sole Member)
      Adelanto Solar II, LLC (100%; Sole Member)
      Adelanto Solar, LLC (100%; Sole Member)
 McCoy CA II, LLC (100%; Sole Member)
   McCoy Solar Holdings, LLC (50.01%; Member)
    McCoy Solar Funding, LLC (100%; Sole Member)
      McCoy Solar, LLC (100%; Sole Member)
        NextEra Desert Center Blythe, LLC (50%; Member)
NextEra Energy Partners Ventures, LLC (100%; Sole Member)
 NEP DC Holdings, LLC (100%; Sole Member)
   Dos Caminos, LLC (50%; Member)
 NET Holdings Management, LLC (100%; Sole Member)
 NextEra Energy Partners Pipelines Holdings, LLC (100%; Sole
 Member)
   NextEra Energy Partners Pipelines, LLC (100% Class A;
   Member)
    Meade Pipeline Investment Holdings, LLC (100%; Sole
     Member)
      Meade Pipeline Investment, LLC (100%; Sole Member)
        Meade Pipeline Co LLC (75%; Managing Member)
        Redwood Meade Pipeline, LLC (100%; Sole Member)
          Redwood Midstream, LLC (90%; Managing Member)
           Redwood Meade Midstream MPC, LLC (100%; Sole
           Member)
```

```
Meade Pipeline Co LLC (15%; Member)
               River Road Interests LLC (100%; Sole Member)
                Meade Pipeline Co LLC (10%; Member)
           Redwood Midstream, LLC (10%; Member)
             Redwood Meade Midstream MPC, LLC (100%; Sole Member)
               Meade Pipeline Co LLC (15%; Member)
             River Road Interests LLC (100%; Sole Member)
               Meade Pipeline Co LLC (10%; Member)
     South Texas Midstream Holdings, LLC (100%; Sole Member)
      South Texas Midstream, LLC (100% Class A; Managing Member)
        NET Midstream, LLC (100%; Sole Member)
          NET General Partners, LLC (100%; Sole Member)
            Eagle Ford Midstream, LP (0.1%; General Partner)
           LaSalle Pipeline, LP (0.1%; General Partner)
           Mission Natural Gas Company, LP (0.1%; General
           Partner)
           Mission Valley Pipeline Company, LP (0.1%; General
            Partner)
           Monument Pipeline, LP (0.1%; General Partner)
           NET Mexico Pipeline, LP (0.1%; General Partner)
             NET Mexico Pipeline Partners, LLC (90%; Member)
           Red Gate Pipeline, LP (0.1%; General Partner)
            South Shore Pipeline L.P. (0.1%; General Partner)
          NET Pipeline Holdings LLC (100%; Sole Member)
           Eagle Ford Midstream, LP (99.9%; Limited Partner)
           LaSalle Pipeline, LP (99.9%; Limited Partner)
           Mission Natural Gas Company, LP (99.9%; Limited
           Partner)
           Mission Valley Pipeline Company, LP (99.9%; Limited
           Partner)
           Monument Pipeline, LP (99.9%; Limited Partner)
           NET Mexico Pipeline, LP (99.9%; Limited Partner)
             NET Mexico Pipeline Partners, LLC (90%; Member)
           Red Gate Pipeline, LP (99.9%; Limited Partner)
            South Shore Pipeline L.P. (99.9%; Limited Partner)
   Palo Duro Wind Portfolio, LLC (100%; Sole Member)
     Palo Duro Wind Project Holdings, LLC (100%; Sole Member)
      Palo Duro Wind Energy, LLC (100%; Class A Member)
        Palo Duro Wind Interconnection Services, LLC (88%;
        Managing Member)
   Shafter Solar Portfolio, LLC (100%; Sole Member)
     Shafter Solar Holdings, LLC (100%; Sole Member)
      Shafter Solar, LLC (100%; Sole Member)
NextEra Energy Partners, LP (59.09933442%; Limited Partner)
 NextEra Energy Operating Partners GP, LLC (100%; Sole Member)
   NextEra Energy Operating Partners, LP (100%; General Partner)
     NextEra Energy US Partners Holdings, LLC (100%; Sole Member)
      Elk City Wind Holdings, LLC (100%; Sole Member)
      Genesis Purchaser Holdings, LLC (100%; Sole Member)
        Genesis Purchaser, LLC (100%; Sole Member)
          Genesis Solar Funding Holdings, LLC (100%; Sole Member)
           Genesis Solar Funding, LLC (100%; Sole Member)
             Genesis Solar Holdings, LLC (31.5131%; Class B
             Member)
```

```
Elk City Wind, LLC (100%; Sole Member)
 Genesis Solar, LLC (100%; Sole Member)
   NextEra Desert Center Blythe, LLC (50%; Member)
 Golden Plains Class A Holdings, LLC (100%; Sole
   Golden Plains, LLC (100%; Class A Member)
    Baldwin Wind Energy, LLC (100%; Sole Member)
    Northern Colorado Wind Energy Center II, LLC
     (100%; Sole Member)
      Northern Colorado Interconnect, LLC (12.9%;
    Northern Colorado Wind Energy Center, LLC
     (100%; Sole Member)
      Northern Colorado Interconnect, LLC (87.1%;
      Managing Member)
    Wilmot Energy Center, LLC (100%; Sole Member)
 Pine Brooke Class A Holdings, LLC (40%; Class C
 Member)
   Pine Brooke, LLC (100%; Class A Member)
    Blue Summit III Wind, LLC (100%; Sole Member)
      Blue Summit Interconnection, LLC (25%;
      Member)
    Harmony Florida Solar, LLC (100%; Sole Member)
    Ponderosa Wind, LLC (100%; Sole Member)
    Saint Solar, LLC (100%; Sole Member)
    Sanford Airport Solar, LLC (100%; Sole Member)
    Soldier Creek Wind, LLC (100%; Sole Member)
    Taylor Creek Solar, LLC (100%; Sole Member)
Genesis Solar Holdings, LLC (100%; Class A Member)
 Elk City Wind, LLC (100%; Sole Member)
 Genesis Solar, LLC (100%; Sole Member)
   NextEra Desert Center Blythe, LLC (50%; Member)
 Golden Plains Class A Holdings, LLC (100%; Sole
   Golden Plains, LLC (100%; Class A Member)
    Baldwin Wind Energy, LLC (100%; Sole Member)
    Northern Colorado Wind Energy Center II, LLC
     (100%; Sole Member)
      Northern Colorado Interconnect, LLC (12.9%;
      Member)
    Northern Colorado Wind Energy Center, LLC
     (100%; Sole Member)
      Northern Colorado Interconnect, LLC (87.1%;
      Managing Member)
    Wilmot Energy Center, LLC (100%; Sole Member)
 Pine Brooke Class A Holdings, LLC (40%; Class C
 Member)
   Pine Brooke, LLC (100%; Class A Member)
    Blue Summit III Wind, LLC (100%; Sole Member)
      Blue Summit Interconnection, LLC (25%;
      Member)
    Harmony Florida Solar, LLC (100%; Sole Member)
    Ponderosa Wind, LLC (100%; Sole Member)
```

```
Saint Solar, LLC (100%; Sole Member)
           Sanford Airport Solar, LLC (100%; Sole Member)
           Soldier Creek Wind, LLC (100%; Sole Member)
           Taylor Creek Solar, LLC (100%; Sole Member)
Mountain Prairie Wind Holdings, LLC (100%; Sole Member)
 Mountain Prairie Wind, LLC (100%; Sole Member)
   Northern Colorado Wind Energy, LLC (100%; Sole Member)
NextEra Energy Partners Acquisitions, LLC (100%; Sole
Member)
 Baldwin Wind Holdings, LLC (100%; Sole Member)
   Baldwin Wind, LLC (100%; Sole Member)
 Bayhawk Wind Portfolio, LLC (100%; Sole Member)
   Bayhawk Wind Holdings, LLC (100%; Sole Member)
    Bayhawk Wind, LLC (100%; Class A Member)
      Cedar Bluff Wind, LLC (100%; Sole Member)
      Golden Hills Wind, LLC (100%; Sole Member)
        Golden Hills Interconnection, LLC (67.6%; Managing
        Member)
 Golden Plains Funding, LLC (100%; Sole Member)
 Golden West Wind Holdings, LLC (100%; Sole Member)
   Golden West Power Partners, LLC (100%; Class A Member)
 Javelina Wind Funding, LLC (100%; Sole Member)
   Javelina Wind Energy Holdings, LLC (100%; Class A
   Member)
    Javelina Wind Energy, LLC (100%; Sole Member)
      Javelina Interconnection, LLC (55%; Managing Member)
 Mammoth Plains Wind Project Holdings, LLC (100%; Sole
 Member)
   Mammoth Plains Wind Project, LLC (100%; Class A Member)
 Meadowlark Wind Holdings, LLC (100%; Sole Member)
   Meadowlark Wind, LLC (100%; Sole Member)
     FPL Energy Stateline Holdings, L.L.C. (100%; Sole
    Member)
 NEP Renewables Holdings II, LLC (100%; Sole Member)
   NEP Renewables II, LLC (100% Class A; Managing Member)
     Ashtabula Wind II, LLC (100%; Sole Member)
    Ashtabula Wind III, LLC (100%; Sole Member)
    FPL Energy Vansycle L.L.C. (100%; Sole Member)
    Garden Wind, LLC (100%; Sole Member)
    Perrin Ranch Wind, LLC (100%; Sole Member)
    Rosmar Portfolio, LLC (100%; Sole Member)
      Rosmar Holdings, LLC (100% Class C; Member)
        Marshall Solar, LLC (100%; Sole Member)
        Roswell Solar, LLC (100%; Sole Member)
          Roswell Solar Holdings, LLC (100%; Sole Member)
     SSSS Holdings, LLC (100%; Sole Member)
      Silver State South Solar, LLC (49.99%; Managing
      Member)
        Silver State Solar Power South, LLC (100%; Sole
        Member)
     Tuscola Bay Wind, LLC (100%; Sole Member)
    White Oak Energy Holdings, LLC (100%; Sole Member)
      White Oak Energy LLC (100%; Sole Member)
```

```
NEP Renewables Holdings, LLC (100%; Sole Member)
 NEP Renewables, LLC (100% Class A; Managing Member)
   Breckinridge Wind Class A Holdings, LLC (100%; Sole
   Member)
     Breckinridge Wind Project, LLC (100%; Class A
     Member)
   Carousel Wind Holdings, LLC (100%; Sole Member)
     Carousel Wind Farm, LLC (100%; Class A Member)
   Monarch Wind Holdings, LLC (100%; Sole Member)
     Monarch Wind, LLC (100%; Class A Member)
      Javelina Wind Holdings II, LLC (100%; Sole Member)
        Javelina Wind Energy II, LLC (100%; Sole Member)
          Javelina Interconnection, LLC (45%; Member)
      Rush Springs Wind Energy, LLC (100%; Sole Member)
   Mountain View Solar Holdings, LLC (100%; Sole Member)
     Mountain View Solar, LLC (100%; Sole Member)
   Pacific Plains Wind Class A Holdings, LLC (100%; Sole
     Pacific Plains Wind, LLC (100%; Class A Member)
      Cottonwood Wind Project Holdings, LLC (100%; Sole
      Member)
        Cottonwood Wind Project, LLC (100%; Sole Member)
      Golden Hills North Wind, LLC (100%; Sole Member)
        Golden Hills Interconnection, LLC (32.4%; Member)
      NextEra Energy Bluff Point, LLC (100%; Sole
      Member)
   Palomino Wind Holdings, LLC (100%; Sole Member)
     Palomino Wind, LLC (100%; Class A Member)
      Kingman Wind Energy I, LLC (100%; Sole Member)
      Kingman Wind Energy II, LLC (100%; Sole Member)
      Prairie View Wind Holdings, LLC (100%; Sole
      Member)
        Ninnescah Wind Energy LLC (100%; Sole Member)
NextEra Desert Sunlight Holdings, LLC (99.8%; Member)
 Desert Sunlight Investment Holdings, LLC (50%; Managing
 Member)
   Desert Sunlight Holdings, LLC (100%; Sole Member)
     Desert Sunlight 250, LLC (100%; Sole Member)
     Desert Sunlight 300, LLC (100%; Sole Member)
Nokota Wind Holdings, LLC (100%; Sole Member)
 Nokota Wind, LLC (100%; Class A Member)
   Brady Wind II, LLC (100%; Sole Member)
     Brady Interconnection, LLC (50%; Member)
   Brady Wind, LLC (100%; Sole Member)
     Brady Interconnection, LLC (50%; Managing Member)
Seiling Wind Investments, LLC (100%; Sole Member)
  Seiling Wind Holdings, LLC (100%; Sole Member)
   Seiling Wind Portfolio, LLC (100%; Class A Member)
     Seiling Wind II, LLC (100%; Sole Member)
       Seiling Wind Interconnection Services, LLC (33%;
      Member)
     Seiling Wind, LLC (100%; Sole Member)
```

```
Seiling Wind Interconnection Services, LLC (67%;
        Managing Member)
NextEra Energy Partners Constructors, LLC (100%; Sole
NextEra Energy Partners Solar Acquisitions, LLC (100%; Sole
Member)
 Adelanto CA II, LLC (100%; Sole Member)
   Adelanto Solar Funding, LLC (50.01%; Member)
     Adelanto Solar Holdings, LLC (100%; Sole Member)
      Adelanto Solar II, LLC (100%; Sole Member)
      Adelanto Solar, LLC (100%; Sole Member)
 McCoy CA II, LLC (100%; Sole Member)
   McCoy Solar Holdings, LLC (50.01%; Member)
    McCoy Solar Funding, LLC (100%; Sole Member)
      McCoy Solar, LLC (100%; Sole Member)
        NextEra Desert Center Blythe, LLC (50%; Member)
NextEra Energy Partners Ventures, LLC (100%; Sole Member)
 NEP DC Holdings, LLC (100%; Sole Member)
   Dos Caminos, LLC (50%; Member)
 NET Holdings Management, LLC (100%; Sole Member)
 NextEra Energy Partners Pipelines Holdings, LLC (100%;
 Sole Member)
   NextEra Energy Partners Pipelines, LLC (100% Class A;
   Managing Member)
    Meade Pipeline Investment Holdings, LLC (100%; Sole
    Member)
      Meade Pipeline Investment, LLC (100%; Sole Member)
        Meade Pipeline Co LLC (75%; Managing Member)
        Redwood Meade Pipeline, LLC (100%; Sole Member)
          Redwood Midstream, LLC (90%; Managing Member)
           Redwood Meade Midstream MPC, LLC (100%; Sole
           Member)
             Meade Pipeline Co LLC (15%; Member)
           River Road Interests LLC (100%; Sole Member)
             Meade Pipeline Co LLC (10%; Member)
        Redwood Midstream, LLC (10%; Member)
          Redwood Meade Midstream MPC, LLC (100%; Sole
          Member)
           Meade Pipeline Co LLC (15%; Member)
          River Road Interests LLC (100%; Sole Member)
           Meade Pipeline Co LLC (10%; Member)
 South Texas Midstream Holdings, LLC (100%; Sole Member)
   South Texas Midstream, LLC (100% Class A; Managing
    NET Midstream, LLC (100%; Sole Member)
      NET General Partners, LLC (100%; Sole Member)
        Eagle Ford Midstream, LP (0.1%; General Partner)
        LaSalle Pipeline, LP (0.1%; General Partner)
        Mission Natural Gas Company, LP (0.1%; General
        Partner)
        Mission Valley Pipeline Company, LP (0.1%; General
        Partner)
        Monument Pipeline, LP (0.1%; General Partner)
        NET Mexico Pipeline, LP (0.1%; General Partner)
          NET Mexico Pipeline Partners, LLC (90%; Member)
        Red Gate Pipeline, LP (0.1%; General Partner)
```

```
South Shore Pipeline L.P. (0.1%; General Partner)
           NET Pipeline Holdings LLC (100%; Sole Member)
             Eagle Ford Midstream, LP (99.9%; Limited Partner)
             LaSalle Pipeline, LP (99.9%; Limited Partner)
             Mission Natural Gas Company, LP (99.9%; Limited
             Partner)
             Mission Valley Pipeline Company, LP (99.9%;
             Limited Partner)
             Monument Pipeline, LP (99.9%; Limited Partner)
             NET Mexico Pipeline, LP (99.9%; Limited Partner)
               NET Mexico Pipeline Partners, LLC (90%; Member)
             Red Gate Pipeline, LP (99.9%; Limited Partner)
             South Shore Pipeline L.P. (99.9%; Limited Partner)
     Palo Duro Wind Portfolio, LLC (100%; Sole Member)
      Palo Duro Wind Project Holdings, LLC (100%; Sole Member)
        Palo Duro Wind Energy, LLC (100%; Class A Member)
          Palo Duro Wind Interconnection Services, LLC (88%;
          Managing Member)
     Shafter Solar Portfolio, LLC (100%; Sole Member)
      Shafter Solar Holdings, LLC (100%; Sole Member)
        Shafter Solar, LLC (100%; Sole Member)
NextEra Energy Operating Partners, LP (Limited Partner)
 NextEra Energy US Partners Holdings, LLC (100%; Sole Member)
   Elk City Wind Holdings, LLC (100%; Sole Member)
   Genesis Purchaser Holdings, LLC (100%; Sole Member)
     Genesis Purchaser, LLC (100%; Sole Member)
      Genesis Solar Funding Holdings, LLC (100%; Sole Member)
        Genesis Solar Funding, LLC (100%; Sole Member)
          Genesis Solar Holdings, LLC (31.5131%; Class B Member)
           Elk City Wind, LLC (100%; Sole Member)
           Genesis Solar, LLC (100%; Sole Member)
             NextEra Desert Center Blythe, LLC (50%; Member)
           Golden Plains Class A Holdings, LLC (100%; Sole
           Member)
             Golden Plains, LLC (100%; Class A Member)
               Baldwin Wind Energy, LLC (100%; Sole Member)
               Northern Colorado Wind Energy Center II, LLC
               (100%; Sole Member)
                Northern Colorado Interconnect, LLC (12.9%;
                Member)
               Northern Colorado Wind Energy Center, LLC (100%;
               Sole Member)
                Northern Colorado Interconnect, LLC (87.1%;
                Managing Member)
               Wilmot Energy Center, LLC (100%; Sole Member)
           Pine Brooke Class A Holdings, LLC (40%; Class C
           Member)
             Pine Brooke, LLC (100%; Class A Member)
               Blue Summit III Wind, LLC (100%; Sole Member)
                Blue Summit Interconnection, LLC (25%; Member)
               Harmony Florida Solar, LLC (100%; Sole Member)
               Ponderosa Wind, LLC (100%; Sole Member)
               Saint Solar, LLC (100%; Sole Member)
```

```
Sanford Airport Solar, LLC (100%; Sole Member)
           Soldier Creek Wind, LLC (100%; Sole Member)
           Taylor Creek Solar, LLC (100%; Sole Member)
      Genesis Solar Holdings, LLC (100%; Class A Member)
        Elk City Wind, LLC (100%; Sole Member)
        Genesis Solar, LLC (100%; Sole Member)
          NextEra Desert Center Blythe, LLC (50%; Member)
        Golden Plains Class A Holdings, LLC (100%; Sole
        Member)
          Golden Plains, LLC (100%; Class A Member)
           Baldwin Wind Energy, LLC (100%; Sole Member)
           Northern Colorado Wind Energy Center II, LLC
            (100%; Sole Member)
             Northern Colorado Interconnect, LLC (12.9%;
           Northern Colorado Wind Energy Center, LLC (100%;
           Sole Member)
             Northern Colorado Interconnect, LLC (87.1%;
             Managing Member)
           Wilmot Energy Center, LLC (100%; Sole Member)
        Pine Brooke Class A Holdings, LLC (40%; Class C
        Member)
          Pine Brooke, LLC (100%; Class A Member)
           Blue Summit III Wind, LLC (100%; Sole Member)
             Blue Summit Interconnection, LLC (25%; Member)
           Harmony Florida Solar, LLC (100%; Sole Member)
           Ponderosa Wind, LLC (100%; Sole Member)
           Saint Solar, LLC (100%; Sole Member)
           Sanford Airport Solar, LLC (100%; Sole Member)
           Soldier Creek Wind, LLC (100%; Sole Member)
           Taylor Creek Solar, LLC (100%; Sole Member)
Mountain Prairie Wind Holdings, LLC (100%; Sole Member)
 Mountain Prairie Wind, LLC (100%; Sole Member)
   Northern Colorado Wind Energy, LLC (100%; Sole Member)
NextEra Energy Partners Acquisitions, LLC (100%; Sole
Member)
 Baldwin Wind Holdings, LLC (100%; Sole Member)
   Baldwin Wind, LLC (100%; Sole Member)
 Bayhawk Wind Portfolio, LLC (100%; Sole Member)
   Bayhawk Wind Holdings, LLC (100%; Sole Member)
     Bayhawk Wind, LLC (100%; Class A Member)
      Cedar Bluff Wind, LLC (100%; Sole Member)
      Golden Hills Wind, LLC (100%; Sole Member)
        Golden Hills Interconnection, LLC (67.6%; Managing
        Member)
 Golden Plains Funding, LLC (100%; Sole Member)
 Golden West Wind Holdings, LLC (100%; Sole Member)
   Golden West Power Partners, LLC (100%; Class A Member)
 Javelina Wind Funding, LLC (100%; Sole Member)
   Javelina Wind Energy Holdings, LLC (100%; Class A Member)
     Javelina Wind Energy, LLC (100%; Sole Member)
      Javelina Interconnection, LLC (55%; Managing Member)
```

```
Mammoth Plains Wind Project Holdings, LLC (100%; Sole
Member)
 Mammoth Plains Wind Project, LLC (100%; Class A Member)
Meadowlark Wind Holdings, LLC (100%; Sole Member)
 Meadowlark Wind, LLC (100%; Sole Member)
   FPL Energy Stateline Holdings, L.L.C. (100%; Sole
   Member)
NEP Renewables Holdings II, LLC (100%; Sole Member)
 NEP Renewables II, LLC (100% Class A; Managing Member)
   Ashtabula Wind II, LLC (100%; Sole Member)
   Ashtabula Wind III, LLC (100%; Sole Member)
   FPL Energy Vansycle L.L.C. (100%; Sole Member)
   Garden Wind, LLC (100%; Sole Member)
   Perrin Ranch Wind, LLC (100%; Sole Member)
   Rosmar Portfolio, LLC (100%; Sole Member)
    Rosmar Holdings, LLC (100% Class C; Member)
      Marshall Solar, LLC (100%; Sole Member)
      Roswell Solar, LLC (100%; Sole Member)
        Roswell Solar Holdings, LLC (100%; Sole Member)
   SSSS Holdings, LLC (100%; Sole Member)
     Silver State South Solar, LLC (49.99%; Managing
      Silver State Solar Power South, LLC (100%; Sole
      Member)
   Tuscola Bay Wind, LLC (100%; Sole Member)
   White Oak Energy Holdings, LLC (100%; Sole Member)
    White Oak Energy LLC (100%; Sole Member)
NEP Renewables Holdings, LLC (100%; Sole Member)
 NEP Renewables, LLC (100% Class A; Managing Member)
   Breckinridge Wind Class A Holdings, LLC (100%; Sole
     Breckinridge Wind Project, LLC (100%; Class A Member)
   Carousel Wind Holdings, LLC (100%; Sole Member)
     Carousel Wind Farm, LLC (100%; Class A Member)
   Monarch Wind Holdings, LLC (100%; Sole Member)
    Monarch Wind, LLC (100%; Class A Member)
      Javelina Wind Holdings II, LLC (100%; Sole Member)
        Javelina Wind Energy II, LLC (100%; Sole Member)
          Javelina Interconnection, LLC (45%; Member)
      Rush Springs Wind Energy, LLC (100%; Sole Member)
   Mountain View Solar Holdings, LLC (100%; Sole Member)
    Mountain View Solar, LLC (100%; Sole Member)
   Pacific Plains Wind Class A Holdings, LLC (100%; Sole
   Member)
    Pacific Plains Wind, LLC (100%; Class A Member)
      Cottonwood Wind Project Holdings, LLC (100%; Sole
      Member)
        Cottonwood Wind Project, LLC (100%; Sole Member)
      Golden Hills North Wind, LLC (100%; Sole Member)
        Golden Hills Interconnection, LLC (32.4%; Member)
      NextEra Energy Bluff Point, LLC (100%; Sole Member)
```

```
Palomino Wind Holdings, LLC (100%; Sole Member)
      Palomino Wind, LLC (100%; Class A Member)
        Kingman Wind Energy I, LLC (100%; Sole Member)
        Kingman Wind Energy II, LLC (100%; Sole Member)
        Prairie View Wind Holdings, LLC (100%; Sole Member)
          Ninnescah Wind Energy LLC (100%; Sole Member)
 NextEra Desert Sunlight Holdings, LLC (99.8%; Member)
   Desert Sunlight Investment Holdings, LLC (50%; Managing
   Member)
     Desert Sunlight Holdings, LLC (100%; Sole Member)
      Desert Sunlight 250, LLC (100%; Sole Member)
      Desert Sunlight 300, LLC (100%; Sole Member)
 Nokota Wind Holdings, LLC (100%; Sole Member)
   Nokota Wind, LLC (100%; Class A Member)
     Brady Wind II, LLC (100%; Sole Member)
      Brady Interconnection, LLC (50%; Member)
     Brady Wind, LLC (100%; Sole Member)
       Brady Interconnection, LLC (50%; Managing Member)
 Seiling Wind Investments, LLC (100%; Sole Member)
   Seiling Wind Holdings, LLC (100%; Sole Member)
     Seiling Wind Portfolio, LLC (100%; Class A Member)
      Seiling Wind II, LLC (100%; Sole Member)
        Seiling Wind Interconnection Services, LLC (33%;
        Member)
      Seiling Wind, LLC (100%; Sole Member)
        Seiling Wind Interconnection Services, LLC (67%;
        Managing Member)
NextEra Energy Partners Constructors, LLC (100%; Sole
Member)
NextEra Energy Partners Solar Acquisitions, LLC (100%; Sole
 Adelanto CA II, LLC (100%; Sole Member)
   Adelanto Solar Funding, LLC (50.01%; Member)
     Adelanto Solar Holdings, LLC (100%; Sole Member)
      Adelanto Solar II, LLC (100%; Sole Member)
      Adelanto Solar, LLC (100%; Sole Member)
 McCoy CA II, LLC (100%; Sole Member)
   McCoy Solar Holdings, LLC (50.01%; Member)
     McCoy Solar Funding, LLC (100%; Sole Member)
      McCoy Solar, LLC (100%; Sole Member)
        NextEra Desert Center Blythe, LLC (50%; Member)
NextEra Energy Partners Ventures, LLC (100%; Sole Member)
 NEP DC Holdings, LLC (100%; Sole Member)
   Dos Caminos, LLC (50%; Member)
 NET Holdings Management, LLC (100%; Sole Member)
 NextEra Energy Partners Pipelines Holdings, LLC (100%; Sole
   NextEra Energy Partners Pipelines, LLC (100% Class A;
   Managing Member)
     Meade Pipeline Investment Holdings, LLC (100%; Sole
      Meade Pipeline Investment, LLC (100%; Sole Member)
        Meade Pipeline Co LLC (75%; Managing Member)
        Redwood Meade Pipeline, LLC (100%; Sole Member)
```

```
Redwood Midstream, LLC (90%; Managing Member)
               Redwood Meade Midstream MPC, LLC (100%; Sole
               Member)
                Meade Pipeline Co LLC (15%; Member)
               River Road Interests LLC (100%; Sole Member)
                Meade Pipeline Co LLC (10%; Member)
           Redwood Midstream, LLC (10%; Member)
             Redwood Meade Midstream MPC, LLC (100%; Sole
             Member)
               Meade Pipeline Co LLC (15%; Member)
             River Road Interests LLC (100%; Sole Member)
               Meade Pipeline Co LLC (10%; Member)
     South Texas Midstream Holdings, LLC (100%; Sole Member)
      South Texas Midstream, LLC (100% Class A; Managing
        NET Midstream, LLC (100%; Sole Member)
          NET General Partners, LLC (100%; Sole Member)
           Eagle Ford Midstream, LP (0.1%; General Partner)
           LaSalle Pipeline, LP (0.1%; General Partner)
           Mission Natural Gas Company, LP (0.1%; General
           Partner)
           Mission Valley Pipeline Company, LP (0.1%; General
           Partner)
           Monument Pipeline, LP (0.1%; General Partner)
           NET Mexico Pipeline, LP (0.1%; General Partner)
             NET Mexico Pipeline Partners, LLC (90%; Member)
           Red Gate Pipeline, LP (0.1%; General Partner)
           South Shore Pipeline L.P. (0.1%; General Partner)
          NET Pipeline Holdings LLC (100%; Sole Member)
           Eagle Ford Midstream, LP (99.9%; Limited Partner)
           LaSalle Pipeline, LP (99.9%; Limited Partner)
           Mission Natural Gas Company, LP (99.9%; Limited
           Mission Valley Pipeline Company, LP (99.9%; Limited
           Partner)
           Monument Pipeline, LP (99.9%; Limited Partner)
           NET Mexico Pipeline, LP (99.9%; Limited Partner)
             NET Mexico Pipeline Partners, LLC (90%; Member)
           Red Gate Pipeline, LP (99.9%; Limited Partner)
           South Shore Pipeline L.P. (99.9%; Limited Partner)
   Palo Duro Wind Portfolio, LLC (100%; Sole Member)
     Palo Duro Wind Project Holdings, LLC (100%; Sole Member)
      Palo Duro Wind Energy, LLC (100%; Class A Member)
        Palo Duro Wind Interconnection Services, LLC (88%;
        Managing Member)
   Shafter Solar Portfolio, LLC (100%; Sole Member)
     Shafter Solar Holdings, LLC (100%; Sole Member)
      Shafter Solar, LLC (100%; Sole Member)
NextEra Energy Operating Partners, LP (Limited Partner)
 NextEra Energy US Partners Holdings, LLC (100%; Sole Member)
   Elk City Wind Holdings, LLC (100%; Sole Member)
   Genesis Purchaser Holdings, LLC (100%; Sole Member)
     Genesis Purchaser, LLC (100%; Sole Member)
      Genesis Solar Funding Holdings, LLC (100%; Sole Member)
        Genesis Solar Funding, LLC (100%; Sole Member)
```

```
Genesis Solar Holdings, LLC (31.5131%; Class B Member)
 Elk City Wind, LLC (100%; Sole Member)
 Genesis Solar, LLC (100%; Sole Member)
   NextEra Desert Center Blythe, LLC (50%; Member)
 Golden Plains Class A Holdings, LLC (100%; Sole
 Member)
   Golden Plains, LLC (100%; Class A Member)
     Baldwin Wind Energy, LLC (100%; Sole Member)
     Northern Colorado Wind Energy Center II, LLC
     (100%; Sole Member)
      Northern Colorado Interconnect, LLC (12.9%;
      Member)
     Northern Colorado Wind Energy Center, LLC (100%;
     Sole Member)
      Northern Colorado Interconnect, LLC (87.1%;
      Managing Member)
     Wilmot Energy Center, LLC (100%; Sole Member)
 Pine Brooke Class A Holdings, LLC (40%; Class C
 Member)
   Pine Brooke, LLC (100%; Class A Member)
     Blue Summit III Wind, LLC (100%; Sole Member)
      Blue Summit Interconnection, LLC (25%; Member)
     Harmony Florida Solar, LLC (100%; Sole Member)
     Ponderosa Wind, LLC (100%; Sole Member)
     Saint Solar, LLC (100%; Sole Member)
     Sanford Airport Solar, LLC (100%; Sole Member)
     Soldier Creek Wind, LLC (100%; Sole Member)
     Taylor Creek Solar, LLC (100%; Sole Member)
Genesis Solar Holdings, LLC (100%; Class A Member)
 Elk City Wind, LLC (100%; Sole Member)
 Genesis Solar, LLC (100%; Sole Member)
   NextEra Desert Center Blythe, LLC (50%; Member)
 Golden Plains Class A Holdings, LLC (100%; Sole
   Golden Plains, LLC (100%; Class A Member)
     Baldwin Wind Energy, LLC (100%; Sole Member)
     Northern Colorado Wind Energy Center II, LLC
     (100%; Sole Member)
      Northern Colorado Interconnect, LLC (12.9%;
     Northern Colorado Wind Energy Center, LLC (100%;
     Sole Member)
      Northern Colorado Interconnect, LLC (87.1%;
      Managing Member)
     Wilmot Energy Center, LLC (100%; Sole Member)
 Pine Brooke Class A Holdings, LLC (40%; Class C
 Member)
   Pine Brooke, LLC (100%; Class A Member)
     Blue Summit III Wind, LLC (100%; Sole Member)
      Blue Summit Interconnection, LLC (25%; Member)
     Harmony Florida Solar, LLC (100%; Sole Member)
     Ponderosa Wind, LLC (100%; Sole Member)
     Saint Solar, LLC (100%; Sole Member)
     Sanford Airport Solar, LLC (100%; Sole Member)
```

```
Soldier Creek Wind, LLC (100%; Sole Member)
           Taylor Creek Solar, LLC (100%; Sole Member)
Mountain Prairie Wind Holdings, LLC (100%; Sole Member)
 Mountain Prairie Wind, LLC (100%; Sole Member)
   Northern Colorado Wind Energy, LLC (100%; Sole Member)
NextEra Energy Partners Acquisitions, LLC (100%; Sole
Member)
 Baldwin Wind Holdings, LLC (100%; Sole Member)
   Baldwin Wind, LLC (100%; Sole Member)
 Bayhawk Wind Portfolio, LLC (100%; Sole Member)
   Bayhawk Wind Holdings, LLC (100%; Sole Member)
     Bayhawk Wind, LLC (100%; Class A Member)
      Cedar Bluff Wind, LLC (100%; Sole Member)
      Golden Hills Wind, LLC (100%; Sole Member)
        Golden Hills Interconnection, LLC (67.6%; Managing
        Member)
 Golden Plains Funding, LLC (100%; Sole Member)
 Golden West Wind Holdings, LLC (100%; Sole Member)
   Golden West Power Partners, LLC (100%; Class A Member)
 Javelina Wind Funding, LLC (100%; Sole Member)
   Javelina Wind Energy Holdings, LLC (100%; Class A Member)
     Javelina Wind Energy, LLC (100%; Sole Member)
      Javelina Interconnection, LLC (55%; Managing Member)
 Mammoth Plains Wind Project Holdings, LLC (100%; Sole
 Member)
   Mammoth Plains Wind Project, LLC (100%; Class A Member)
 Meadowlark Wind Holdings, LLC (100%; Sole Member)
   Meadowlark Wind, LLC (100%; Sole Member)
     FPL Energy Stateline Holdings, L.L.C. (100%; Sole
     Member)
 NEP Renewables Holdings II, LLC (100%; Sole Member)
   NEP Renewables II, LLC (100% Class A; Managing Member)
     Ashtabula Wind II, LLC (100%; Sole Member)
     Ashtabula Wind III, LLC (100%; Sole Member)
     FPL Energy Vansycle L.L.C. (100%; Sole Member)
     Garden Wind, LLC (100%; Sole Member)
     Perrin Ranch Wind, LLC (100%; Sole Member)
     Rosmar Portfolio, LLC (100%; Sole Member)
      Rosmar Holdings, LLC (100% Class C; Member)
        Marshall Solar, LLC (100%; Sole Member)
        Roswell Solar, LLC (100%; Sole Member)
          Roswell Solar Holdings, LLC (100%; Sole Member)
     SSSS Holdings, LLC (100%; Sole Member)
      Silver State South Solar, LLC (49.99%; Managing
      Member)
        Silver State Solar Power South, LLC (100%; Sole
        Member)
     Tuscola Bay Wind, LLC (100%; Sole Member)
     White Oak Energy Holdings, LLC (100%; Sole Member)
      White Oak Energy LLC (100%; Sole Member)
 NEP Renewables Holdings, LLC (100%; Sole Member)
```

```
NEP Renewables, LLC (100% Class A; Managing Member)
   Breckinridge Wind Class A Holdings, LLC (100%; Sole
     Breckinridge Wind Project, LLC (100%; Class A Member)
   Carousel Wind Holdings, LLC (100%; Sole Member)
     Carousel Wind Farm, LLC (100%; Class A Member)
   Monarch Wind Holdings, LLC (100%; Sole Member)
    Monarch Wind, LLC (100%; Class A Member)
      Javelina Wind Holdings II, LLC (100%; Sole Member)
        Javelina Wind Energy II, LLC (100%; Sole Member)
          Javelina Interconnection, LLC (45%; Member)
      Rush Springs Wind Energy, LLC (100%; Sole Member)
   Mountain View Solar Holdings, LLC (100%; Sole Member)
    Mountain View Solar, LLC (100%; Sole Member)
   Pacific Plains Wind Class A Holdings, LLC (100%; Sole
   Member)
    Pacific Plains Wind, LLC (100%; Class A Member)
      Cottonwood Wind Project Holdings, LLC (100%; Sole
      Member)
        Cottonwood Wind Project, LLC (100%; Sole Member)
      Golden Hills North Wind, LLC (100%; Sole Member)
        Golden Hills Interconnection, LLC (32.4%; Member)
      NextEra Energy Bluff Point, LLC (100%; Sole Member)
   Palomino Wind Holdings, LLC (100%; Sole Member)
     Palomino Wind, LLC (100%; Class A Member)
      Kingman Wind Energy I, LLC (100%; Sole Member)
      Kingman Wind Energy II, LLC (100%; Sole Member)
      Prairie View Wind Holdings, LLC (100%; Sole Member)
        Ninnescah Wind Energy LLC (100%; Sole Member)
NextEra Desert Sunlight Holdings, LLC (99.8%; Member)
 Desert Sunlight Investment Holdings, LLC (50%; Managing
 Member)
   Desert Sunlight Holdings, LLC (100%; Sole Member)
     Desert Sunlight 250, LLC (100%; Sole Member)
     Desert Sunlight 300, LLC (100%; Sole Member)
Nokota Wind Holdings, LLC (100%; Sole Member)
 Nokota Wind, LLC (100%; Class A Member)
   Brady Wind II, LLC (100%; Sole Member)
     Brady Interconnection, LLC (50%; Member)
   Brady Wind, LLC (100%; Sole Member)
     Brady Interconnection, LLC (50%; Managing Member)
Seiling Wind Investments, LLC (100%; Sole Member)
 Seiling Wind Holdings, LLC (100%; Sole Member)
   Seiling Wind Portfolio, LLC (100%; Class A Member)
     Seiling Wind II, LLC (100%; Sole Member)
      Seiling Wind Interconnection Services, LLC (33%;
      Member)
     Seiling Wind, LLC (100%; Sole Member)
      Seiling Wind Interconnection Services, LLC (67%;
      Managing Member)
```

```
NextEra Energy Partners Constructors, LLC (100%; Sole
Member)
NextEra Energy Partners Solar Acquisitions, LLC (100%; Sole
 Adelanto CA II, LLC (100%; Sole Member)
   Adelanto Solar Funding, LLC (50.01%; Member)
     Adelanto Solar Holdings, LLC (100%; Sole Member)
      Adelanto Solar II, LLC (100%; Sole Member)
      Adelanto Solar, LLC (100%; Sole Member)
 McCoy CA II, LLC (100%; Sole Member)
   McCoy Solar Holdings, LLC (50.01%; Member)
     McCoy Solar Funding, LLC (100%; Sole Member)
      McCoy Solar, LLC (100%; Sole Member)
        NextEra Desert Center Blythe, LLC (50%; Member)
NextEra Energy Partners Ventures, LLC (100%; Sole Member)
 NEP DC Holdings, LLC (100%; Sole Member)
   Dos Caminos, LLC (50%; Member)
 NET Holdings Management, LLC (100%; Sole Member)
 NextEra Energy Partners Pipelines Holdings, LLC (100%; Sole
 Member)
   NextEra Energy Partners Pipelines, LLC (100% Class A;
   Managing Member)
     Meade Pipeline Investment Holdings, LLC (100%; Sole
    Member)
      Meade Pipeline Investment, LLC (100%; Sole Member)
        Meade Pipeline Co LLC (75%; Managing Member)
        Redwood Meade Pipeline, LLC (100%; Sole Member)
          Redwood Midstream, LLC (90%; Managing Member)
           Redwood Meade Midstream MPC, LLC (100%; Sole
             Meade Pipeline Co LLC (15%; Member)
           River Road Interests LLC (100%; Sole Member)
             Meade Pipeline Co LLC (10%; Member)
        Redwood Midstream, LLC (10%; Member)
          Redwood Meade Midstream MPC, LLC (100%; Sole
          Member)
           Meade Pipeline Co LLC (15%; Member)
          River Road Interests LLC (100%; Sole Member)
           Meade Pipeline Co LLC (10%; Member)
 South Texas Midstream Holdings, LLC (100%; Sole Member)
   South Texas Midstream, LLC (100% Class A; Managing
     NET Midstream, LLC (100%; Sole Member)
      NET General Partners, LLC (100%; Sole Member)
        Eagle Ford Midstream, LP (0.1%; General Partner)
        LaSalle Pipeline, LP (0.1%; General Partner)
        Mission Natural Gas Company, LP (0.1%; General
        Mission Valley Pipeline Company, LP (0.1%; General
        Partner)
        Monument Pipeline, LP (0.1%; General Partner)
        NET Mexico Pipeline, LP (0.1%; General Partner)
          NET Mexico Pipeline Partners, LLC (90%; Member)
        Red Gate Pipeline, LP (0.1%; General Partner)
        South Shore Pipeline L.P. (0.1%; General Partner)
      NET Pipeline Holdings LLC (100%; Sole Member)
```

```
Eagle Ford Midstream, LP (99.9%; Limited Partner)
               LaSalle Pipeline, LP (99.9%; Limited Partner)
               Mission Natural Gas Company, LP (99.9%; Limited
               Partner)
               Mission Valley Pipeline Company, LP (99.9%; Limited
               Partner)
               Monument Pipeline, LP (99.9%; Limited Partner)
               NET Mexico Pipeline, LP (99.9%; Limited Partner)
                NET Mexico Pipeline Partners, LLC (90%; Member)
               Red Gate Pipeline, LP (99.9%; Limited Partner)
               South Shore Pipeline L.P. (99.9%; Limited Partner)
      Palo Duro Wind Portfolio, LLC (100%; Sole Member)
        Palo Duro Wind Project Holdings, LLC (100%; Sole Member)
          Palo Duro Wind Energy, LLC (100%; Class A Member)
           Palo Duro Wind Interconnection Services, LLC (88%;
           Managing Member)
      Shafter Solar Portfolio, LLC (100%; Sole Member)
        Shafter Solar Holdings, LLC (100%; Sole Member)
          Shafter Solar, LLC (100%; Sole Member)
NextEra Energy NextBridge Holdings GP, LLC (100%; Sole Member)
 NextEra Energy NextBridge Holdings GP, ULC (100%; Shareholder)
   NextEra Energy Nextbridge Holdings, LP (0.0001%; General
   Partner)
     NextEra Energy NextBridge Holding, ULC (100%; Shareholder)
      NextBridge Infrastructure LP (50%; Limited Partner)
NextEra Energy Nextbridge Holdings, LP (99.9999%; Limited Partner)
 NextEra Energy NextBridge Holding, ULC (100%; Shareholder)
   NextBridge Infrastructure LP (50%; Limited Partner)
NextEra Energy UCT Holding, Inc. (100%; Shareholder)
 Upper Canada Transmission, Inc. (50%; Shareholder)
   NextBridge Infrastructure LP (100%; General Partner)
Northpoint I Wind GP, Inc. (100%; Shareholder)
 Northpoint I Wind, LP (0.0001%; General Partner)
Northpoint I Wind LP, ULC (100%; Shareholder)
 Northpoint I Wind, LP (89.9999%; Limited Partner)
Northpoint II Wind GP, Inc. (100%; Shareholder)
 Northpoint II Wind, LP (0.0001%; General Partner)
Northpoint II Wind LP, ULC (100%; Shareholder)
 Northpoint II Wind, LP (89.9999%; Limited Partner)
Parry Energy Storage GP, LLC (100%; Sole Member)
 Parry Energy Storage GP, ULC (100%; Shareholder)
   Parry Energy Storage, LP (0.0001%; General Partner)
Parry Energy Storage LP, ULC (100%; Shareholder)
 Parry Energy Storage, LP (99.9999%; Limited Partner)
Pubnico Point GP, Inc. (100%; Shareholder)
 Pubnico Point, LP (0.01%; General Partner)
Red Deer Solar GP, Inc. (100%; Shareholder)
 Red Deer Solar, LP (0.0001%; General Partner)
Red Deer Solar LP, ULC (100%; Shareholder)
 Red Deer Solar, LP (99.9999%; Limited Partner)
Swift Wind GP, Inc. (100%; Shareholder)
 Swift Wind, LP (0.0001%; General Partner)
Swift Wind LP, ULC (100%; Shareholder)
```

```
Swift Wind, LP (99.9999%; Limited Partner)
        Thames Solar GP, Inc. (100%; Shareholder)
          Thames Solar, LP (0.0001%; General Partner)
        Thames Solar LP, ULC (100%; Shareholder)
          Thames Solar, LP (99.9999%; Limited Partner)
        Trout Lake I Solar GP, Inc. (100%; Shareholder)
          Trout Lake I Solar, LP (0.0001%; General Partner)
        Trout Lake I Solar LP, ULC (100%; Shareholder)
          Trout Lake I Solar, LP (89.9999%; Limited Partner)
        Trout Lake II Solar GP, Inc. (100%; Shareholder)
          Trout Lake II Solar, LP (0.0001%; General Partner)
        Trout Lake II Solar LP, ULC (100%; Shareholder)
          Trout Lake II Solar, LP (99.9999%; Limited Partner)
        Trout Lake III Solar GP, Inc. (100%; Shareholder)
          Trout Lake III Solar, LP (0.0001%; General Partner)
        Trout Lake III Solar LP, ULC (100%; Shareholder)
          Trout Lake III Solar, LP (99.9999%; Limited Partner)
        Zephyrus Wind GP, Inc. (100%; Shareholder)
          Zephyrus Wind, LP (0.0001%; General Partner)
        Zephyrus Wind LP, ULC (100%; Shareholder)
          Zephyrus Wind, LP (99.9999%; Limited Partner)
     NextEra Energy Spain Holdings B.V. (100%; Shareholder)
      700 Universal, S. de R.L. de C.V. (90%; Partner)
      700 Universe II, LLC (100%; Sole Member)
        700 Universal, S. de R.L. de C.V. (10%; Partner)
NextEra Energy Global Holdings Cooperatieve U.A. (99.9%; Member)
 NextEra Energy Global Holdings B.V. (100%; Shareholder)
   NextEra Energy Canada Holdings B.V. (100%; Shareholder)
    NextEra Energy Canada GP, LLC (100%; Sole Member)
      NextEra Energy Canada, LP (0.0001%; General Partner)
        Aquilo Holdings LP, ULC (100%; Shareholder)
          Aquilo LP, ULC (100%; Shareholder)
           Mount Copper, LP (99.99%; Limited Partner)
           Pubnico Point Wind Farm Inc. (100%; Shareholder)
           Pubnico Point, LP (99.99%; Limited Partner)
        Battersea Solar GP, Inc. (100%; Shareholder)
          Battersea Solar, LP (0.0001%; General Partner)
        Battersea Solar LP, ULC (100%; Shareholder)
          Battersea Solar, LP (89.9999%; Limited Partner)
        Buffalo Trail Solar GP, Inc. (100%; Shareholder)
          Buffalo Trail Solar, LP (0.0001%; General Partner)
        Buffalo Trail Solar LP, ULC (100%; Shareholder)
          Buffalo Trail Solar, LP (99.9999%; Limited Partner)
        Clarabelle I Solar GP, Inc. (100%; Shareholder)
          Clarabelle I Solar, LP (0.0001%; General Partner)
        Clarabelle I Solar LP, ULC (100%; Shareholder)
          Clarabelle I Solar, LP (89.9999%; Limited Partner)
        Clarabelle II Solar LP, ULC (100%; Shareholder)
          Clarabelle II Solar, LP (89.9999%; Limited Partner)
        Clarabelle II Solar GP, Inc. (100%; Shareholder)
          Clarabelle II Solar, LP (0.0001%; General Partner)
        Clarabelle III Solar GP, Inc. (100%; Shareholder)
          Clarabelle III Solar, LP (0.0001%; General Partner)
        Clarabelle III Solar LP, ULC (100%; Shareholder)
```

```
Clarabelle III Solar, LP (99.9999%; Limited Partner)
Cordukes Solar GP, Inc. (100%; Shareholder)
 Cordukes Solar, LP (0.0001%; General Partner)
Cordukes Solar LP, ULC (100%; Shareholder)
 Cordukes Solar, LP (89.9999%; Limited Partner)
Costigan Wind GP, Inc. (100%; Shareholder)
 Costigan Wind, LP (0.0001%; General Partner)
Costigan Wind LP, ULC (100%; Shareholder)
 Costigan Wind, LP (99.9999%; Limited Partner)
Elmira Energy Storage GP, LLC (100%; Sole Member)
 Elmira Energy Storage GP, ULC (100%; Shareholder)
   Elmira Energy Storage, LP (0.0001%; General Partner)
Elmira Energy Storage LP, ULC (100%; Shareholder)
 Elmira Energy Storage, LP (99.9999%; Limited Partner)
Elmsthorpe Wind GP, Inc. (100%; Shareholder)
 Elmsthorpe Wind, LP (0.0001%; General Partner)
Elmsthorpe Wind LP, ULC (100%; Shareholder)
 Elmsthorpe Wind, LP (99.9999%; Limited Partner)
Ghost Pine Energy Storage GP, Inc. (100%; Shareholder)
 Ghost Pine Energy Storage, LP (0.0001%; General Partner)
Ghost Pine Energy Storage LP, ULC (100%; Shareholder)
 Ghost Pine Energy Storage, LP (99.9999%; Limited Partner)
Glenridge Wind GP, Inc. (100%; Shareholder)
 Glenridge Wind, LP (0.0001%; General Partner)
Glenridge Wind LP, ULC (100%; Shareholder)
 Glenridge Wind, LP (99.9999%; Limited Partner)
Hardy Creek Wind GP, Inc. (100%; Shareholder)
 Hardy Creek Wind, LP (0.0001%; General Partner)
Hardy Creek Wind, ULC (100%; Shareholder)
 Hardy Creek Wind, LP (89.9999%; Limited Partner)
Heritage Wind GP, Inc. (100%; Shareholder)
 Heritage Wind, LP (0.0001%; General Partner)
Heritage Wind LP, ULC (100%; Shareholder)
 Heritage Wind, LP (99.9999%; Limited Partner)
High Hills Wind GP, Inc. (100%; Shareholder)
 High Hills Wind, LP (0.0001%; General Partner)
High Hills Wind LP, ULC (100%; Shareholder)
 High Hills Wind, LP (99.9999%; Limited Partner)
Kitscoty Wind GP, Inc. (100%; Shareholder)
 Kitscoty Wind, LP (0.0001%; General Partner)
Kitscoty Wind LP, ULC (100%; Shareholder)
 Kitscoty Wind, LP (99.9999%; Limited Partner)
Living Skies Solar 10 GP, Inc. (100%; Shareholder)
 Living Skies Solar 10, LP (0.0001%; General Partner)
Living Skies Solar 10 LP, ULC (100%; Shareholder)
 Living Skies Solar 10, LP (99.9999%; Limited Partner)
McAdam Wind GP, Inc. (100%; Shareholder)
 McAdam Wind, LP (0.0001%; General Partner)
McAdam Wind LP, ULC (100%; Shareholder)
 McAdam Wind, LP (99.9999%; Limited Partner)
Minudie Wind GP, Inc. (100%; Shareholder)
 Minudie Wind, LP (0.0001%; General Partner)
Minudie Wind LP, ULC (100%; Shareholder)
 Minudie Wind, LP (99.9999%; Limited Partner)
```

```
Mount Copper GP, Inc. (100%; Shareholder)
 Mount Copper, LP (0.01%; General Partner)
NextEra Energy Canada Storage GP, Inc. (100%; Shareholder)
 NextEra Energy Canada Storage, LP (0.0001%; General Partner)
NextEra Energy Canada Storage LP, ULC (100%; Shareholder)
 NextEra Energy Canada Storage, LP (99.9999%; Limited Partner)
NextEra Energy Canadian Holdings, ULC (100%; Shareholder)
 Bornish Wind BC Holdings, ULC (100%; Shareholder)
   Bornish Wind Funding GP, LLC (100%; Sole Member)
     Bornish Wind Funding GP, ULC (100%; Shareholder)
      Bornish Wind Funding, LP (0.0001%; General Partner)
        Bornish Wind GP, LLC (100%; Sole Member)
          Bornish Wind GP, ULC (100%; Shareholder)
           Bornish Wind, LP (0.01%; General Partner)
        Bornish Wind, LP (99.99%; Limited Partner)
   Bornish Wind Funding, LP (99.9999%; Limited Partner)
     Bornish Wind GP, LLC (100%; Sole Member)
      Bornish Wind GP, ULC (100%; Shareholder)
        Bornish Wind, LP (0.01%; General Partner)
     Bornish Wind, LP (99.99%; Limited Partner)
 CP II CAD Holdings LP GP, LLC (100%; Sole Member)
   CP II Holdings LP GP, ULC (100%; Shareholder)
     CP II Holdings, LP (0.0001%; General Partner)
      CP II Funding GP, LLC (100%; Sole Member)
        CP II Funding GP, ULC (100%; Shareholder)
          CP II Funding, LP (0.0001%; General Partner)
           Cedar Point II Limited Partnership (49.995%; Limited
           Partner)
      CP II Holdings LP, ULC (100%; Shareholder)
        CP II Funding, LP (99.9999%; Limited Partner)
          Cedar Point II Limited Partnership (49.995%; Limited
          Partner)
 CP II Holdings GP, Inc. (100%; Shareholder)
   Cedar Point II GP Inc. (50%; Shareholder)
     Cedar Point II Limited Partnership (0.01%; General Partner)
 CP II Holdings, LP (99.9999%; Limited Partner)
   CP II Funding GP, LLC (100%; Sole Member)
     CP II Funding GP, ULC (100%; Shareholder)
      CP II Funding, LP (0.0001%; General Partner)
        Cedar Point II Limited Partnership (49.995%; Limited
        Partner)
   CP II Holdings LP, ULC (100%; Shareholder)
     CP II Funding, LP (99.9999%; Limited Partner)
      Cedar Point II Limited Partnership (49.995%; Limited
 East Durham Wind BC Holdings, ULC (100%; Shareholder)
   East Durham Wind Funding GP, LLC (100%; Sole Member)
     East Durham Wind Funding GP, ULC (100%; Shareholder)
      East Durham Wind Funding, LP (0.0001%; General Partner)
        East Durham Wind GP, LLC (100%; Sole Member)
          East Durham Wind GP, ULC (100%; Shareholder)
           East Durham Wind, LP (0.0001%; General Partner)
        East Durham Wind, LP (99.9999%; Limited Partner)
   East Durham Wind Funding, LP (99.9999%; Limited Partner)
```

```
East Durham Wind GP, LLC (100%; Sole Member)
     East Durham Wind GP, ULC (100%; Shareholder)
      East Durham Wind, LP (0.0001%; General Partner)
   East Durham Wind, LP (99.9999%; Limited Partner)
Goshen Wind BC Holdings, ULC (100%; Shareholder)
 Goshen Wind Funding GP, LLC (100%; Sole Member)
   Goshen Wind Funding GP, ULC (100%; Shareholder)
     Goshen Wind Funding, LP (0.0001%; General Partner)
      Goshen Wind GP, LLC (100%; Sole Member)
        Goshen Wind GP, ULC (100%; Shareholder)
          Goshen Wind, LP (0.0001%; General Partner)
      Goshen Wind, LP (99.9999%; Limited Partner)
 Goshen Wind Funding, LP (99.9999%; Limited Partner)
   Goshen Wind GP, LLC (100%; Sole Member)
     Goshen Wind GP, ULC (100%; Shareholder)
      Goshen Wind, LP (0.0001%; General Partner)
   Goshen Wind, LP (99.9999%; Limited Partner)
Kerwood Wind BC Holdings, ULC (100%; Shareholder)
 Kerwood Wind Funding GP, LLC (100%; Sole Member)
   Kerwood Wind Funding GP, ULC (100%; Shareholder)
     Kerwood Wind Funding, LP (0.0001%; General Partner)
      Kerwood Wind GP, LLC (100%; Sole Member)
        Kerwood Wind GP, ULC (100%; Shareholder)
          Kerwood Wind, LP (0.0001%; General Partner)
      Kerwood Wind, LP (99.9999%; Limited Partner)
 Kerwood Wind Funding, LP (99.9999%; Limited Partner)
   Kerwood Wind GP, LLC (100%; Sole Member)
     Kerwood Wind GP, ULC (100%; Shareholder)
      Kerwood Wind, LP (0.0001%; General Partner)
   Kerwood Wind, LP (99.9999%; Limited Partner)
Mount Miller Holdings GP, LLC (100%; Sole Member)
 Mount Miller Holdings GP, ULC (100%; Shareholder)
   Mount Miller Holdings II, LP (0.0001%; General Partner)
     Mount Miller Holdco, LLC (100%; Sole Member)
      Mount Miller Holdco, ULC (100%; Shareholder)
        4263766 Canada Inc. (100%; Shareholder)
        Mount Miller GP, ULC (100%; Shareholder)
          Mount Miller Wind Energy Limited Partnership (0.01%;
          General Partner)
        Mount Miller GP, ULC (100%; Shareholder)
          Mount Miller Wind Energy Limited Partnership (0.01%;
          General Partner)
     Mount Miller Wind Energy Limited Partnership (99.99%;
     Limited Partner)
     Mount Miller Wind Energy Limited Partnership (Limited
     Partner)
Mount Miller Holdings II, LP (99.9999%; Limited Partner)
 Mount Miller Holdco, LLC (100%; Sole Member)
   Mount Miller Holdco, ULC (100%; Shareholder)
     4263766 Canada Inc. (100%; Shareholder)
     Mount Miller GP, ULC (100%; Shareholder)
      Mount Miller Wind Energy Limited Partnership (0.01%;
      General Partner)
     Mount Miller GP, ULC (100%; Shareholder)
```

```
Mount Miller Wind Energy Limited Partnership (0.01%;
        General Partner)
   Mount Miller Wind Energy Limited Partnership (99.99%; Limited
   Mount Miller Wind Energy Limited Partnership (Limited Partner)
 NECD Holdings, LP (99.9999%; Limited Partner)
   NextEra Canada Development, LP (99.9999%; Limited Partner)
 NextEra Canada Constructors, LLC (100%; Sole Member)
   NextEra Canada Constructors GP, ULC (100%; Shareholder)
     NextEra Canada Constructors, LP (0.0001%; General Partner)
 NextEra Canada Constructors, LP (99.9999%; Limited Partner)
 NextEra Canada Development GP, LLC (100%; Sole Member)
   NextEra Canada Development GP, ULC (100%; Shareholder)
     NECD Holdings, LP (0.0001%; General Partner)
      NextEra Canada Development, LP (99.9999%; Limited Partner)
     NextEra Canada Development, LP (0.0001%; General Partner)
 NextEra Canadian IP, Inc. (100%; Shareholder)
 NextEra Energy Canada Equipment, ULC (100%; Shareholder)
   Fortuna GP, LLC (100%; Sole Member)
     Fortuna GP, ULC (100%; Shareholder)
      Ghost Pine Windfarm, LP (0.01%; General Partner)
   Ghost Pine Windfarm, LP (99.99%; Limited Partner)
 NextEra Energy Canadian Operating Services, Inc. (100%;
 Shareholder)
NextEra Energy Equity Partners, LP (100%; Limited Partner)
 NextEra Energy Operating Partners, LP (0.582603849%; Limited
 Partner)
   NextEra Energy US Partners Holdings, LLC (100%; Sole Member)
     Elk City Wind Holdings, LLC (100%; Sole Member)
     Genesis Purchaser Holdings, LLC (100%; Sole Member)
      Genesis Purchaser, LLC (100%; Sole Member)
        Genesis Solar Funding Holdings, LLC (100%; Sole Member)
          Genesis Solar Funding, LLC (100%; Sole Member)
           Genesis Solar Holdings, LLC (31.5131%; Class B Member)
             Elk City Wind, LLC (100%; Sole Member)
             Genesis Solar, LLC (100%; Sole Member)
               NextEra Desert Center Blythe, LLC (50%; Member)
             Golden Plains Class A Holdings, LLC (100%; Sole
             Member)
               Golden Plains, LLC (100%; Class A Member)
                Baldwin Wind Energy, LLC (100%; Sole Member)
                Northern Colorado Wind Energy Center II, LLC
                 (100%; Sole Member)
                  Northern Colorado Interconnect, LLC (12.9%;
                  Member)
                Northern Colorado Wind Energy Center, LLC (100%;
                 Sole Member)
                  Northern Colorado Interconnect, LLC (87.1%;
                  Managing Member)
                Wilmot Energy Center, LLC (100%; Sole Member)
             Pine Brooke Class A Holdings, LLC (40%; Class C
             Member)
               Pine Brooke, LLC (100%; Class A Member)
                 Blue Summit III Wind, LLC (100%; Sole Member)
```

```
Blue Summit Interconnection, LLC (25%; Member)
           Harmony Florida Solar, LLC (100%; Sole Member)
           Ponderosa Wind, LLC (100%; Sole Member)
            Saint Solar, LLC (100%; Sole Member)
            Sanford Airport Solar, LLC (100%; Sole Member)
            Soldier Creek Wind, LLC (100%; Sole Member)
           Taylor Creek Solar, LLC (100%; Sole Member)
      Genesis Solar Holdings, LLC (100%; Class A
      Member)
        Elk City Wind, LLC (100%; Sole Member)
        Genesis Solar, LLC (100%; Sole Member)
          NextEra Desert Center Blythe, LLC (50%; Member)
        Golden Plains Class A Holdings, LLC (100%; Sole
          Golden Plains, LLC (100%; Class A Member)
           Baldwin Wind Energy, LLC (100%; Sole Member)
           Northern Colorado Wind Energy Center II, LLC
            (100%; Sole Member)
             Northern Colorado Interconnect, LLC (12.9%;
             Member)
           Northern Colorado Wind Energy Center, LLC (100%;
            Sole Member)
             Northern Colorado Interconnect, LLC (87.1%;
             Managing Member)
           Wilmot Energy Center, LLC (100%; Sole Member)
        Pine Brooke Class A Holdings, LLC (40%; Class C
        Member)
          Pine Brooke, LLC (100%; Class A Member)
           Blue Summit III Wind, LLC (100%; Sole Member)
             Blue Summit Interconnection, LLC (25%; Member)
           Harmony Florida Solar, LLC (100%; Sole Member)
           Ponderosa Wind, LLC (100%; Sole Member)
            Saint Solar, LLC (100%; Sole Member)
           Sanford Airport Solar, LLC (100%; Sole Member)
           Soldier Creek Wind, LLC (100%; Sole Member)
           Taylor Creek Solar, LLC (100%; Sole Member)
Mountain Prairie Wind Holdings, LLC (100%; Sole Member)
 Mountain Prairie Wind, LLC (100%; Sole Member)
   Northern Colorado Wind Energy, LLC (100%; Sole Member)
NextEra Energy Partners Acquisitions, LLC (100%; Sole Member)
 Baldwin Wind Holdings, LLC (100%; Sole Member)
   Baldwin Wind, LLC (100%; Sole Member)
 Bayhawk Wind Portfolio, LLC (100%; Sole Member)
   Bayhawk Wind Holdings, LLC (100%; Sole Member)
     Bayhawk Wind, LLC (100%; Class A Member)
      Cedar Bluff Wind, LLC (100%; Sole Member)
      Golden Hills Wind, LLC (100%; Sole Member)
        Golden Hills Interconnection, LLC (67.6%; Managing
        Member)
 Golden Plains Funding, LLC (100%; Sole Member)
 Golden West Wind Holdings, LLC (100%; Sole Member)
   Golden West Power Partners, LLC (100%; Class A Member)
 Javelina Wind Funding, LLC (100%; Sole Member)
```

```
Javelina Wind Energy Holdings, LLC (100%; Class A Member)
   Javelina Wind Energy, LLC (100%; Sole Member)
     Javelina Interconnection, LLC (55%; Managing Member)
Mammoth Plains Wind Project Holdings, LLC (100%; Sole
Member)
 Mammoth Plains Wind Project, LLC (100%; Class A Member)
Meadowlark Wind Holdings, LLC (100%; Sole Member)
 Meadowlark Wind, LLC (100%; Sole Member)
   FPL Energy Stateline Holdings, L.L.C. (100%; Sole Member)
NEP Renewables Holdings II, LLC (100%; Sole Member)
 NEP Renewables II, LLC (100% Class A; Managing Member)
   Ashtabula Wind II, LLC (100%; Sole Member)
   Ashtabula Wind III, LLC (100%; Sole Member)
   FPL Energy Vansycle L.L.C. (100%; Sole Member)
   Garden Wind, LLC (100%; Sole Member)
   Perrin Ranch Wind, LLC (100%; Sole Member)
   Rosmar Portfolio, LLC (100%; Sole Member)
     Rosmar Holdings, LLC (100% Class C; Member)
      Marshall Solar, LLC (100%; Sole Member)
      Roswell Solar, LLC (100%; Sole Member)
        Roswell Solar Holdings, LLC (100%; Sole Member)
   SSSS Holdings, LLC (100%; Sole Member)
     Silver State South Solar, LLC (49.99%; Managing Member)
      Silver State Solar Power South, LLC (100%; Sole
      Member)
   Tuscola Bay Wind, LLC (100%; Sole Member)
   White Oak Energy Holdings, LLC (100%; Sole Member)
     White Oak Energy LLC (100%; Sole Member)
NEP Renewables Holdings, LLC (100%; Sole Member)
 NEP Renewables, LLC (100% Class A; Managing Member)
   Breckinridge Wind Class A Holdings, LLC (100%; Sole
   Member)
     Breckinridge Wind Project, LLC (100%; Class A Member)
   Carousel Wind Holdings, LLC (100%; Sole Member)
     Carousel Wind Farm, LLC (100%; Class A Member)
   Monarch Wind Holdings, LLC (100%; Sole Member)
     Monarch Wind, LLC (100%; Class A Member)
      Javelina Wind Holdings II, LLC (100%; Sole Member)
        Javelina Wind Energy II, LLC (100%; Sole Member)
          Javelina Interconnection, LLC (45%; Member)
      Rush Springs Wind Energy, LLC (100%; Sole Member)
   Mountain View Solar Holdings, LLC (100%; Sole Member)
     Mountain View Solar, LLC (100%; Sole Member)
   Pacific Plains Wind Class A Holdings, LLC (100%; Sole
   Member)
     Pacific Plains Wind, LLC (100%; Class A Member)
      Cottonwood Wind Project Holdings, LLC (100%; Sole
      Member)
        Cottonwood Wind Project, LLC (100%; Sole Member)
      Golden Hills North Wind, LLC (100%; Sole Member)
```

```
Golden Hills Interconnection, LLC (32.4%; Member)
        NextEra Energy Bluff Point, LLC (100%; Sole Member)
     Palomino Wind Holdings, LLC (100%; Sole Member)
      Palomino Wind, LLC (100%; Class A Member)
        Kingman Wind Energy I, LLC (100%; Sole Member)
        Kingman Wind Energy II, LLC (100%; Sole Member)
        Prairie View Wind Holdings, LLC (100%; Sole Member)
          Ninnescah Wind Energy LLC (100%; Sole Member)
 NextEra Desert Sunlight Holdings, LLC (99.8%; Member)
   Desert Sunlight Investment Holdings, LLC (50%; Managing
   Member)
     Desert Sunlight Holdings, LLC (100%; Sole Member)
      Desert Sunlight 250, LLC (100%; Sole Member)
      Desert Sunlight 300, LLC (100%; Sole Member)
 Nokota Wind Holdings, LLC (100%; Sole Member)
   Nokota Wind, LLC (100%; Class A Member)
     Brady Wind II, LLC (100%; Sole Member)
      Brady Interconnection, LLC (50%; Member)
     Brady Wind, LLC (100%; Sole Member)
      Brady Interconnection, LLC (50%; Managing Member)
 Seiling Wind Investments, LLC (100%; Sole Member)
   Seiling Wind Holdings, LLC (100%; Sole Member)
     Seiling Wind Portfolio, LLC (100%; Class A Member)
      Seiling Wind II, LLC (100%; Sole Member)
        Seiling Wind Interconnection Services, LLC (33%;
        Member)
      Seiling Wind, LLC (100%; Sole Member)
        Seiling Wind Interconnection Services, LLC (67%;
        Managing Member)
NextEra Energy Partners Constructors, LLC (100%; Sole Member)
NextEra Energy Partners Solar Acquisitions, LLC (100%; Sole
Member)
 Adelanto CA II, LLC (100%; Sole Member)
   Adelanto Solar Funding, LLC (50.01%; Member)
     Adelanto Solar Holdings, LLC (100%; Sole Member)
      Adelanto Solar II, LLC (100%; Sole Member)
      Adelanto Solar, LLC (100%; Sole Member)
 McCoy CA II, LLC (100%; Sole Member)
   McCoy Solar Holdings, LLC (50.01%; Member)
    McCoy Solar Funding, LLC (100%; Sole Member)
      McCoy Solar, LLC (100%; Sole Member)
        NextEra Desert Center Blythe, LLC (50%; Member)
NextEra Energy Partners Ventures, LLC (100%; Sole Member)
 NEP DC Holdings, LLC (100%; Sole Member)
   Dos Caminos, LLC (50%; Member)
 NET Holdings Management, LLC (100%; Sole Member)
 NextEra Energy Partners Pipelines Holdings, LLC (100%; Sole
 Member)
   NextEra Energy Partners Pipelines, LLC (100% Class A;
   Managing Member)
    Meade Pipeline Investment Holdings, LLC (100%; Sole
     Member)
      Meade Pipeline Investment, LLC (100%; Sole Member)
        Meade Pipeline Co LLC (75%; Managing Member)
```

```
Redwood Meade Pipeline, LLC (100%; Sole Member)
             Redwood Midstream, LLC (90%; Managing Member)
               Redwood Meade Midstream MPC, LLC (100%; Sole
               Member)
                Meade Pipeline Co LLC (15%; Member)
               River Road Interests LLC (100%; Sole Member)
                Meade Pipeline Co LLC (10%; Member)
           Redwood Midstream, LLC (10%; Member)
             Redwood Meade Midstream MPC, LLC (100%; Sole Member)
               Meade Pipeline Co LLC (15%; Member)
             River Road Interests LLC (100%; Sole Member)
               Meade Pipeline Co LLC (10%; Member)
     South Texas Midstream Holdings, LLC (100%; Sole Member)
      South Texas Midstream, LLC (100% Class A; Managing Member)
        NET Midstream, LLC (100%; Sole Member)
          NET General Partners, LLC (100%; Sole Member)
           Eagle Ford Midstream, LP (0.1%; General Partner)
           LaSalle Pipeline, LP (0.1%; General Partner)
           Mission Natural Gas Company, LP (0.1%; General
           Partner)
           Mission Valley Pipeline Company, LP (0.1%; General
           Partner)
           Monument Pipeline, LP (0.1%; General Partner)
           NET Mexico Pipeline, LP (0.1%; General Partner)
             NET Mexico Pipeline Partners, LLC (90%; Member)
           Red Gate Pipeline, LP (0.1%; General Partner)
            South Shore Pipeline L.P. (0.1%; General Partner)
          NET Pipeline Holdings LLC (100%; Sole Member)
           Eagle Ford Midstream, LP (99.9%; Limited Partner)
           LaSalle Pipeline, LP (99.9%; Limited Partner)
           Mission Natural Gas Company, LP (99.9%; Limited
           Mission Valley Pipeline Company, LP (99.9%; Limited
           Partner)
           Monument Pipeline, LP (99.9%; Limited Partner)
           NET Mexico Pipeline, LP (99.9%; Limited Partner)
             NET Mexico Pipeline Partners, LLC (90%; Member)
           Red Gate Pipeline, LP (99.9%; Limited Partner)
            South Shore Pipeline L.P. (99.9%; Limited Partner)
   Palo Duro Wind Portfolio, LLC (100%; Sole Member)
     Palo Duro Wind Project Holdings, LLC (100%; Sole Member)
      Palo Duro Wind Energy, LLC (100%; Class A Member)
        Palo Duro Wind Interconnection Services, LLC (88%;
        Managing Member)
   Shafter Solar Portfolio, LLC (100%; Sole Member)
     Shafter Solar Holdings, LLC (100%; Sole Member)
      Shafter Solar, LLC (100%; Sole Member)
NextEra Energy Operating Partners, LP (0.582603849%; Limited
Partner)
 NextEra Energy US Partners Holdings, LLC (100%; Sole Member)
   Elk City Wind Holdings, LLC (100%; Sole Member)
   Genesis Purchaser Holdings, LLC (100%; Sole Member)
     Genesis Purchaser, LLC (100%; Sole Member)
      Genesis Solar Funding Holdings, LLC (100%; Sole Member)
```

```
Genesis Solar Funding, LLC (100%; Sole Member)
 Genesis Solar Holdings, LLC (31.5131%; Class B Member)
   Elk City Wind, LLC (100%; Sole Member)
   Genesis Solar, LLC (100%; Sole Member)
    NextEra Desert Center Blythe, LLC (50%; Member)
   Golden Plains Class A Holdings, LLC (100%; Sole
   Member)
    Golden Plains, LLC (100%; Class A Member)
      Baldwin Wind Energy, LLC (100%; Sole Member)
      Northern Colorado Wind Energy Center II, LLC
      (100%; Sole Member)
        Northern Colorado Interconnect, LLC (12.9%;
        Member)
      Northern Colorado Wind Energy Center, LLC (100%;
      Sole Member)
        Northern Colorado Interconnect, LLC (87.1%;
        Managing Member)
      Wilmot Energy Center, LLC (100%; Sole Member)
   Pine Brooke Class A Holdings, LLC (40%; Class C
   Member)
    Pine Brooke, LLC (100%; Class A Member)
      Blue Summit III Wind, LLC (100%; Sole Member)
        Blue Summit Interconnection, LLC (25%; Member)
      Harmony Florida Solar, LLC (100%; Sole Member)
      Ponderosa Wind, LLC (100%; Sole Member)
      Saint Solar, LLC (100%; Sole Member)
      Sanford Airport Solar, LLC (100%; Sole Member)
      Soldier Creek Wind, LLC (100%; Sole Member)
      Taylor Creek Solar, LLC (100%; Sole Member)
 Genesis Solar Holdings, LLC (100%; Class A Member)
   Elk City Wind, LLC (100%; Sole Member)
   Genesis Solar, LLC (100%; Sole Member)
    NextEra Desert Center Blythe, LLC (50%; Member)
   Golden Plains Class A Holdings, LLC (100%; Sole
   Member)
    Golden Plains, LLC (100%; Class A Member)
      Baldwin Wind Energy, LLC (100%; Sole Member)
      Northern Colorado Wind Energy Center II, LLC
      (100%; Sole Member)
        Northern Colorado Interconnect, LLC (12.9%;
        Member)
      Northern Colorado Wind Energy Center, LLC (100%;
      Sole Member)
        Northern Colorado Interconnect, LLC (87.1%;
        Managing Member)
      Wilmot Energy Center, LLC (100%; Sole Member)
   Pine Brooke Class A Holdings, LLC (40%; Class C
   Member)
     Pine Brooke, LLC (100%; Class A Member)
      Blue Summit III Wind, LLC (100%; Sole Member)
        Blue Summit Interconnection, LLC (25%; Member)
      Harmony Florida Solar, LLC (100%; Sole Member)
      Ponderosa Wind, LLC (100%; Sole Member)
      Saint Solar, LLC (100%; Sole Member)
```

```
Sanford Airport Solar, LLC (100%; Sole Member)
           Soldier Creek Wind, LLC (100%; Sole Member)
           Taylor Creek Solar, LLC (100%; Sole Member)
Mountain Prairie Wind Holdings, LLC (100%; Sole Member)
 Mountain Prairie Wind, LLC (100%; Sole Member)
   Northern Colorado Wind Energy, LLC (100%; Sole Member)
NextEra Energy Partners Acquisitions, LLC (100%; Sole Member)
 Baldwin Wind Holdings, LLC (100%; Sole Member)
   Baldwin Wind, LLC (100%; Sole Member)
 Bayhawk Wind Portfolio, LLC (100%; Sole Member)
   Bayhawk Wind Holdings, LLC (100%; Sole Member)
     Bayhawk Wind, LLC (100%; Class A Member)
      Cedar Bluff Wind, LLC (100%; Sole Member)
      Golden Hills Wind, LLC (100%; Sole Member)
        Golden Hills Interconnection, LLC (67.6%; Managing
        Member)
 Golden Plains Funding, LLC (100%; Sole Member)
 Golden West Wind Holdings, LLC (100%; Sole Member)
   Golden West Power Partners, LLC (100%; Class A Member)
 Javelina Wind Funding, LLC (100%; Sole Member)
   Javelina Wind Energy Holdings, LLC (100%; Class A Member)
     Javelina Wind Energy, LLC (100%; Sole Member)
      Javelina Interconnection, LLC (55%; Managing Member)
 Mammoth Plains Wind Project Holdings, LLC (100%; Sole
   Mammoth Plains Wind Project, LLC (100%; Class A Member)
 Meadowlark Wind Holdings, LLC (100%; Sole Member)
   Meadowlark Wind, LLC (100%; Sole Member)
     FPL Energy Stateline Holdings, L.L.C. (100%; Sole Member)
 NEP Renewables Holdings II, LLC (100%; Sole Member)
   NEP Renewables II, LLC (100% Class A; Managing Member)
     Ashtabula Wind II, LLC (100%; Sole Member)
     Ashtabula Wind III, LLC (100%; Sole Member)
     FPL Energy Vansycle L.L.C. (100%; Sole Member)
     Garden Wind, LLC (100%; Sole Member)
     Perrin Ranch Wind, LLC (100%; Sole Member)
     Rosmar Portfolio, LLC (100%; Sole Member)
      Rosmar Holdings, LLC (100% Class C; Member)
        Marshall Solar, LLC (100%; Sole Member)
        Roswell Solar, LLC (100%; Sole Member)
          Roswell Solar Holdings, LLC (100%; Sole Member)
     SSSS Holdings, LLC (100%; Sole Member)
      Silver State South Solar, LLC (49.99%; Managing Member)
        Silver State Solar Power South, LLC (100%; Sole
        Member)
     Tuscola Bay Wind, LLC (100%; Sole Member)
     White Oak Energy Holdings, LLC (100%; Sole Member)
      White Oak Energy LLC (100%; Sole Member)
 NEP Renewables Holdings, LLC (100%; Sole Member)
   NEP Renewables, LLC (100% Class A; Managing Member)
     Breckinridge Wind Class A Holdings, LLC (100%; Sole
     Member)
```

```
Breckinridge Wind Project, LLC (100%; Class A Member)
     Carousel Wind Holdings, LLC (100%; Sole Member)
      Carousel Wind Farm, LLC (100%; Class A Member)
    Monarch Wind Holdings, LLC (100%; Sole Member)
      Monarch Wind, LLC (100%; Class A Member)
        Javelina Wind Holdings II, LLC (100%; Sole Member)
          Javelina Wind Energy II, LLC (100%; Sole Member)
           Javelina Interconnection, LLC (45%; Member)
        Rush Springs Wind Energy, LLC (100%; Sole Member)
    Mountain View Solar Holdings, LLC (100%; Sole Member)
      Mountain View Solar, LLC (100%; Sole Member)
     Pacific Plains Wind Class A Holdings, LLC (100%; Sole
     Member)
      Pacific Plains Wind, LLC (100%; Class A Member)
        Cottonwood Wind Project Holdings, LLC (100%; Sole
        Member)
          Cottonwood Wind Project, LLC (100%; Sole Member)
        Golden Hills North Wind, LLC (100%; Sole Member)
          Golden Hills Interconnection, LLC (32.4%; Member)
        NextEra Energy Bluff Point, LLC (100%; Sole Member)
     Palomino Wind Holdings, LLC (100%; Sole Member)
      Palomino Wind, LLC (100%; Class A Member)
        Kingman Wind Energy I, LLC (100%; Sole Member)
        Kingman Wind Energy II, LLC (100%; Sole Member)
        Prairie View Wind Holdings, LLC (100%; Sole Member)
          Ninnescah Wind Energy LLC (100%; Sole Member)
 NextEra Desert Sunlight Holdings, LLC (99.8%; Member)
   Desert Sunlight Investment Holdings, LLC (50%; Managing
   Member)
     Desert Sunlight Holdings, LLC (100%; Sole Member)
      Desert Sunlight 250, LLC (100%; Sole Member)
      Desert Sunlight 300, LLC (100%; Sole Member)
 Nokota Wind Holdings, LLC (100%; Sole Member)
   Nokota Wind, LLC (100%; Class A Member)
     Brady Wind II, LLC (100%; Sole Member)
      Brady Interconnection, LLC (50%; Member)
     Brady Wind, LLC (100%; Sole Member)
      Brady Interconnection, LLC (50%; Managing Member)
 Seiling Wind Investments, LLC (100%; Sole Member)
   Seiling Wind Holdings, LLC (100%; Sole Member)
     Seiling Wind Portfolio, LLC (100%; Class A Member)
      Seiling Wind II, LLC (100%; Sole Member)
        Seiling Wind Interconnection Services, LLC (33%;
      Seiling Wind, LLC (100%; Sole Member)
        Seiling Wind Interconnection Services, LLC (67%;
        Managing Member)
NextEra Energy Partners Constructors, LLC (100%; Sole Member)
NextEra Energy Partners Solar Acquisitions, LLC (100%; Sole
Member)
 Adelanto CA II, LLC (100%; Sole Member)
```

```
Adelanto Solar Funding, LLC (50.01%; Member)
     Adelanto Solar Holdings, LLC (100%; Sole Member)
      Adelanto Solar II, LLC (100%; Sole Member)
      Adelanto Solar, LLC (100%; Sole Member)
 McCoy CA II, LLC (100%; Sole Member)
   McCoy Solar Holdings, LLC (50.01%; Member)
    McCoy Solar Funding, LLC (100%; Sole Member)
      McCoy Solar, LLC (100%; Sole Member)
        NextEra Desert Center Blythe, LLC (50%; Member)
NextEra Energy Partners Ventures, LLC (100%; Sole Member)
 NEP DC Holdings, LLC (100%; Sole Member)
   Dos Caminos, LLC (50%; Member)
 NET Holdings Management, LLC (100%; Sole Member)
 NextEra Energy Partners Pipelines Holdings, LLC (100%; Sole
 Member)
   NextEra Energy Partners Pipelines, LLC (100% Class A;
   Managing Member)
    Meade Pipeline Investment Holdings, LLC (100%; Sole
     Member)
      Meade Pipeline Investment, LLC (100%; Sole Member)
        Meade Pipeline Co LLC (75%; Managing Member)
        Redwood Meade Pipeline, LLC (100%; Sole Member)
          Redwood Midstream, LLC (90%; Managing Member)
           Redwood Meade Midstream MPC, LLC (100%; Sole
           Member)
             Meade Pipeline Co LLC (15%; Member)
           River Road Interests LLC (100%; Sole Member)
             Meade Pipeline Co LLC (10%; Member)
        Redwood Midstream, LLC (10%; Member)
          Redwood Meade Midstream MPC, LLC (100%; Sole Member)
           Meade Pipeline Co LLC (15%; Member)
          River Road Interests LLC (100%; Sole Member)
           Meade Pipeline Co LLC (10%; Member)
 South Texas Midstream Holdings, LLC (100%; Sole Member)
   South Texas Midstream, LLC (100% Class A; Managing Member)
    NET Midstream, LLC (100%; Sole Member)
      NET General Partners, LLC (100%; Sole Member)
        Eagle Ford Midstream, LP (0.1%; General Partner)
        LaSalle Pipeline, LP (0.1%; General Partner)
        Mission Natural Gas Company, LP (0.1%; General
        Partner)
        Mission Valley Pipeline Company, LP (0.1%; General
        Partner)
        Monument Pipeline, LP (0.1%; General Partner)
        NET Mexico Pipeline, LP (0.1%; General Partner)
          NET Mexico Pipeline Partners, LLC (90%; Member)
        Red Gate Pipeline, LP (0.1%; General Partner)
        South Shore Pipeline L.P. (0.1%; General Partner)
      NET Pipeline Holdings LLC (100%; Sole Member)
        Eagle Ford Midstream, LP (99.9%; Limited Partner)
        LaSalle Pipeline, LP (99.9%; Limited Partner)
        Mission Natural Gas Company, LP (99.9%; Limited
        Mission Valley Pipeline Company, LP (99.9%; Limited
        Partner)
```

```
Monument Pipeline, LP (99.9%; Limited Partner)
           NET Mexico Pipeline, LP (99.9%; Limited Partner)
             NET Mexico Pipeline Partners, LLC (90%; Member)
           Red Gate Pipeline, LP (99.9%; Limited Partner)
            South Shore Pipeline L.P. (99.9%; Limited Partner)
   Palo Duro Wind Portfolio, LLC (100%; Sole Member)
     Palo Duro Wind Project Holdings, LLC (100%; Sole Member)
      Palo Duro Wind Energy, LLC (100%; Class A Member)
        Palo Duro Wind Interconnection Services, LLC (88%;
        Managing Member)
   Shafter Solar Portfolio, LLC (100%; Sole Member)
     Shafter Solar Holdings, LLC (100%; Sole Member)
      Shafter Solar, LLC (100%; Sole Member)
NextEra Energy Operating Partners, LP (59.09933442%; Limited
Partner)
 NextEra Energy US Partners Holdings, LLC (100%; Sole Member)
   Elk City Wind Holdings, LLC (100%; Sole Member)
   Genesis Purchaser Holdings, LLC (100%; Sole Member)
     Genesis Purchaser, LLC (100%; Sole Member)
      Genesis Solar Funding Holdings, LLC (100%; Sole Member)
        Genesis Solar Funding, LLC (100%; Sole Member)
          Genesis Solar Holdings, LLC (31.5131%; Class B Member)
           Elk City Wind, LLC (100%; Sole Member)
           Genesis Solar, LLC (100%; Sole Member)
             NextEra Desert Center Blythe, LLC (50%; Member)
           Golden Plains Class A Holdings, LLC (100%; Sole
           Member)
             Golden Plains, LLC (100%; Class A Member)
               Baldwin Wind Energy, LLC (100%; Sole Member)
               Northern Colorado Wind Energy Center II, LLC
               (100%; Sole Member)
                 Northern Colorado Interconnect, LLC (12.9%;
               Northern Colorado Wind Energy Center, LLC (100%;
               Sole Member)
                 Northern Colorado Interconnect, LLC (87.1%;
                 Managing Member)
               Wilmot Energy Center, LLC (100%; Sole Member)
           Pine Brooke Class A Holdings, LLC (40%; Class C
           Member)
             Pine Brooke, LLC (100%; Class A Member)
               Blue Summit III Wind, LLC (100%; Sole Member)
                 Blue Summit Interconnection, LLC (25%; Member)
               Harmony Florida Solar, LLC (100%; Sole Member)
               Ponderosa Wind, LLC (100%; Sole Member)
               Saint Solar, LLC (100%; Sole Member)
               Sanford Airport Solar, LLC (100%; Sole Member)
               Soldier Creek Wind, LLC (100%; Sole Member)
               Taylor Creek Solar, LLC (100%; Sole Member)
          Genesis Solar Holdings, LLC (100%; Class A Member)
           Elk City Wind, LLC (100%; Sole Member)
           Genesis Solar, LLC (100%; Sole Member)
```

```
NextEra Desert Center Blythe, LLC (50%; Member)
        Golden Plains Class A Holdings, LLC (100%; Sole
        Member)
          Golden Plains, LLC (100%; Class A Member)
           Baldwin Wind Energy, LLC (100%; Sole Member)
           Northern Colorado Wind Energy Center II, LLC
            (100%; Sole Member)
             Northern Colorado Interconnect, LLC (12.9%;
           Northern Colorado Wind Energy Center, LLC (100%;
           Sole Member)
             Northern Colorado Interconnect, LLC (87.1%;
             Managing Member)
           Wilmot Energy Center, LLC (100%; Sole Member)
        Pine Brooke Class A Holdings, LLC (40%; Class C
        Member)
          Pine Brooke, LLC (100%; Class A Member)
           Blue Summit III Wind, LLC (100%; Sole Member)
             Blue Summit Interconnection, LLC (25%; Member)
           Harmony Florida Solar, LLC (100%; Sole Member)
           Ponderosa Wind, LLC (100%; Sole Member)
           Saint Solar, LLC (100%; Sole Member)
           Sanford Airport Solar, LLC (100%; Sole Member)
           Soldier Creek Wind, LLC (100%; Sole Member)
           Taylor Creek Solar, LLC (100%; Sole Member)
Mountain Prairie Wind Holdings, LLC (100%; Sole Member)
 Mountain Prairie Wind, LLC (100%; Sole Member)
   Northern Colorado Wind Energy, LLC (100%; Sole Member)
NextEra Energy Partners Acquisitions, LLC (100%; Sole Member)
 Baldwin Wind Holdings, LLC (100%; Sole Member)
   Baldwin Wind, LLC (100%; Sole Member)
 Bayhawk Wind Portfolio, LLC (100%; Sole Member)
   Bayhawk Wind Holdings, LLC (100%; Sole Member)
     Bayhawk Wind, LLC (100%; Class A Member)
      Cedar Bluff Wind, LLC (100%; Sole Member)
      Golden Hills Wind, LLC (100%; Sole Member)
        Golden Hills Interconnection, LLC (67.6%; Managing
        Member)
 Golden Plains Funding, LLC (100%; Sole Member)
 Golden West Wind Holdings, LLC (100%; Sole Member)
   Golden West Power Partners, LLC (100%; Class A Member)
 Javelina Wind Funding, LLC (100%; Sole Member)
   Javelina Wind Energy Holdings, LLC (100%; Class A Member)
     Javelina Wind Energy, LLC (100%; Sole Member)
      Javelina Interconnection, LLC (55%; Managing Member)
 Mammoth Plains Wind Project Holdings, LLC (100%; Sole
 Member)
   Mammoth Plains Wind Project, LLC (100%; Class A Member)
 Meadowlark Wind Holdings, LLC (100%; Sole Member)
   Meadowlark Wind, LLC (100%; Sole Member)
     FPL Energy Stateline Holdings, L.L.C. (100%; Sole Member)
 NEP Renewables Holdings II, LLC (100%; Sole Member)
```

```
NEP Renewables II, LLC (100% Class A; Managing Member)
   Ashtabula Wind II, LLC (100%; Sole Member)
   Ashtabula Wind III, LLC (100%; Sole Member)
   FPL Energy Vansycle L.L.C. (100%; Sole Member)
   Garden Wind, LLC (100%; Sole Member)
   Perrin Ranch Wind, LLC (100%; Sole Member)
   Rosmar Portfolio, LLC (100%; Sole Member)
     Rosmar Holdings, LLC (100% Class C; Member)
      Marshall Solar, LLC (100%; Sole Member)
      Roswell Solar, LLC (100%; Sole Member)
        Roswell Solar Holdings, LLC (100%; Sole Member)
   SSSS Holdings, LLC (100%; Sole Member)
     Silver State South Solar, LLC (49.99%; Managing Member)
      Silver State Solar Power South, LLC (100%; Sole
      Member)
   Tuscola Bay Wind, LLC (100%; Sole Member)
   White Oak Energy Holdings, LLC (100%; Sole Member)
     White Oak Energy LLC (100%; Sole Member)
NEP Renewables Holdings, LLC (100%; Sole Member)
 NEP Renewables, LLC (100% Class A; Managing Member)
   Breckinridge Wind Class A Holdings, LLC (100%; Sole
   Member)
     Breckinridge Wind Project, LLC (100%; Class A Member)
   Carousel Wind Holdings, LLC (100%; Sole Member)
     Carousel Wind Farm, LLC (100%; Class A Member)
   Monarch Wind Holdings, LLC (100%; Sole Member)
     Monarch Wind, LLC (100%; Class A Member)
      Javelina Wind Holdings II, LLC (100%; Sole Member)
        Javelina Wind Energy II, LLC (100%; Sole Member)
          Javelina Interconnection, LLC (45%; Member)
      Rush Springs Wind Energy, LLC (100%; Sole Member)
   Mountain View Solar Holdings, LLC (100%; Sole Member)
     Mountain View Solar, LLC (100%; Sole Member)
   Pacific Plains Wind Class A Holdings, LLC (100%; Sole
     Pacific Plains Wind, LLC (100%; Class A Member)
      Cottonwood Wind Project Holdings, LLC (100%; Sole
      Member)
        Cottonwood Wind Project, LLC (100%; Sole Member)
      Golden Hills North Wind, LLC (100%; Sole Member)
        Golden Hills Interconnection, LLC (32.4%; Member)
      NextEra Energy Bluff Point, LLC (100%; Sole Member)
   Palomino Wind Holdings, LLC (100%; Sole Member)
     Palomino Wind, LLC (100%; Class A Member)
      Kingman Wind Energy I, LLC (100%; Sole Member)
      Kingman Wind Energy II, LLC (100%; Sole Member)
      Prairie View Wind Holdings, LLC (100%; Sole Member)
        Ninnescah Wind Energy LLC (100%; Sole Member)
NextEra Desert Sunlight Holdings, LLC (99.8%; Member)
 Desert Sunlight Investment Holdings, LLC (50%; Managing
 Member)
   Desert Sunlight Holdings, LLC (100%; Sole Member)
```

```
Desert Sunlight 250, LLC (100%; Sole Member)
      Desert Sunlight 300, LLC (100%; Sole Member)
 Nokota Wind Holdings, LLC (100%; Sole Member)
   Nokota Wind, LLC (100%; Class A Member)
     Brady Wind II, LLC (100%; Sole Member)
      Brady Interconnection, LLC (50%; Member)
     Brady Wind, LLC (100%; Sole Member)
      Brady Interconnection, LLC (50%; Managing Member)
 Seiling Wind Investments, LLC (100%; Sole Member)
   Seiling Wind Holdings, LLC (100%; Sole Member)
     Seiling Wind Portfolio, LLC (100%; Class A Member)
      Seiling Wind II, LLC (100%; Sole Member)
        Seiling Wind Interconnection Services, LLC (33%;
        Member)
      Seiling Wind, LLC (100%; Sole Member)
        Seiling Wind Interconnection Services, LLC (67%;
        Managing Member)
NextEra Energy Partners Constructors, LLC (100%; Sole Member)
NextEra Energy Partners Solar Acquisitions, LLC (100%; Sole
 Adelanto CA II, LLC (100%; Sole Member)
   Adelanto Solar Funding, LLC (50.01%; Member)
     Adelanto Solar Holdings, LLC (100%; Sole Member)
      Adelanto Solar II, LLC (100%; Sole Member)
      Adelanto Solar, LLC (100%; Sole Member)
 McCoy CA II, LLC (100%; Sole Member)
   McCoy Solar Holdings, LLC (50.01%; Member)
     McCoy Solar Funding, LLC (100%; Sole Member)
      McCoy Solar, LLC (100%; Sole Member)
        NextEra Desert Center Blythe, LLC (50%; Member)
NextEra Energy Partners Ventures, LLC (100%; Sole Member)
 NEP DC Holdings, LLC (100%; Sole Member)
   Dos Caminos, LLC (50%; Member)
 NET Holdings Management, LLC (100%; Sole Member)
 NextEra Energy Partners Pipelines Holdings, LLC (100%; Sole
 Member)
   NextEra Energy Partners Pipelines, LLC (100% Class A;
   Managing Member)
     Meade Pipeline Investment Holdings, LLC (100%; Sole
     Member)
      Meade Pipeline Investment, LLC (100%; Sole Member)
        Meade Pipeline Co LLC (75%; Managing Member)
        Redwood Meade Pipeline, LLC (100%; Sole Member)
          Redwood Midstream, LLC (90%; Managing Member)
           Redwood Meade Midstream MPC, LLC (100%; Sole
           Member)
             Meade Pipeline Co LLC (15%; Member)
           River Road Interests LLC (100%; Sole Member)
             Meade Pipeline Co LLC (10%; Member)
        Redwood Midstream, LLC (10%; Member)
          Redwood Meade Midstream MPC, LLC (100%; Sole Member)
           Meade Pipeline Co LLC (15%; Member)
          River Road Interests LLC (100%; Sole Member)
           Meade Pipeline Co LLC (10%; Member)
```

```
South Texas Midstream Holdings, LLC (100%; Sole Member)
      South Texas Midstream, LLC (100% Class A; Managing Member)
        NET Midstream, LLC (100%; Sole Member)
          NET General Partners, LLC (100%; Sole Member)
            Eagle Ford Midstream, LP (0.1%; General Partner)
           LaSalle Pipeline, LP (0.1%; General Partner)
           Mission Natural Gas Company, LP (0.1%; General
           Mission Valley Pipeline Company, LP (0.1%; General
           Partner)
           Monument Pipeline, LP (0.1%; General Partner)
           NET Mexico Pipeline, LP (0.1%; General Partner)
             NET Mexico Pipeline Partners, LLC (90%; Member)
           Red Gate Pipeline, LP (0.1%; General Partner)
            South Shore Pipeline L.P. (0.1%; General Partner)
          NET Pipeline Holdings LLC (100%; Sole Member)
           Eagle Ford Midstream, LP (99.9%; Limited Partner)
           LaSalle Pipeline, LP (99.9%; Limited Partner)
           Mission Natural Gas Company, LP (99.9%; Limited
           Partner)
           Mission Valley Pipeline Company, LP (99.9%; Limited
           Partner)
           Monument Pipeline, LP (99.9%; Limited Partner)
           NET Mexico Pipeline, LP (99.9%; Limited Partner)
             NET Mexico Pipeline Partners, LLC (90%; Member)
           Red Gate Pipeline, LP (99.9%; Limited Partner)
            South Shore Pipeline L.P. (99.9%; Limited Partner)
   Palo Duro Wind Portfolio, LLC (100%; Sole Member)
     Palo Duro Wind Project Holdings, LLC (100%; Sole Member)
      Palo Duro Wind Energy, LLC (100%; Class A Member)
        Palo Duro Wind Interconnection Services, LLC (88%;
        Managing Member)
   Shafter Solar Portfolio, LLC (100%; Sole Member)
     Shafter Solar Holdings, LLC (100%; Sole Member)
      Shafter Solar, LLC (100%; Sole Member)
NextEra Energy Partners, LP (59.09933442%; Limited Partner)
 NextEra Energy Operating Partners GP, LLC (100%; Sole Member)
   NextEra Energy Operating Partners, LP (100%; General Partner)
     NextEra Energy US Partners Holdings, LLC (100%; Sole Member)
      Elk City Wind Holdings, LLC (100%; Sole Member)
      Genesis Purchaser Holdings, LLC (100%; Sole Member)
        Genesis Purchaser, LLC (100%; Sole Member)
          Genesis Solar Funding Holdings, LLC (100%; Sole Member)
           Genesis Solar Funding, LLC (100%; Sole Member)
             Genesis Solar Holdings, LLC (31.5131%; Class B
             Member)
               Elk City Wind, LLC (100%; Sole Member)
               Genesis Solar, LLC (100%; Sole Member)
                 NextEra Desert Center Blythe, LLC (50%; Member)
               Golden Plains Class A Holdings, LLC (100%; Sole
               Member)
                 Golden Plains, LLC (100%; Class A Member)
                  Baldwin Wind Energy, LLC (100%; Sole Member)
```

```
(100%; Sole Member)
             Northern Colorado Interconnect, LLC (12.9%;
             Member)
           Northern Colorado Wind Energy Center, LLC
            (100%; Sole Member)
             Northern Colorado Interconnect, LLC (87.1%;
             Managing Member)
           Wilmot Energy Center, LLC (100%; Sole Member)
        Pine Brooke Class A Holdings, LLC (40%; Class C
        Member)
          Pine Brooke, LLC (100%; Class A Member)
           Blue Summit III Wind, LLC (100%; Sole Member)
             Blue Summit Interconnection, LLC (25%;
             Member)
           Harmony Florida Solar, LLC (100%; Sole Member)
           Ponderosa Wind, LLC (100%; Sole Member)
           Saint Solar, LLC (100%; Sole Member)
           Sanford Airport Solar, LLC (100%; Sole Member)
           Soldier Creek Wind, LLC (100%; Sole Member)
           Taylor Creek Solar, LLC (100%; Sole Member)
      Genesis Solar Holdings, LLC (100%; Class A Member)
        Elk City Wind, LLC (100%; Sole Member)
        Genesis Solar, LLC (100%; Sole Member)
          NextEra Desert Center Blythe, LLC (50%; Member)
        Golden Plains Class A Holdings, LLC (100%; Sole
        Member)
          Golden Plains, LLC (100%; Class A Member)
           Baldwin Wind Energy, LLC (100%; Sole Member)
           Northern Colorado Wind Energy Center II, LLC
           (100%; Sole Member)
             Northern Colorado Interconnect, LLC (12.9%;
             Member)
           Northern Colorado Wind Energy Center, LLC
            (100%; Sole Member)
             Northern Colorado Interconnect, LLC (87.1%;
             Managing Member)
           Wilmot Energy Center, LLC (100%; Sole Member)
        Pine Brooke Class A Holdings, LLC (40%; Class C
        Member)
          Pine Brooke, LLC (100%; Class A Member)
           Blue Summit III Wind, LLC (100%; Sole Member)
             Blue Summit Interconnection, LLC (25%;
             Member)
           Harmony Florida Solar, LLC (100%; Sole Member)
           Ponderosa Wind, LLC (100%; Sole Member)
           Saint Solar, LLC (100%; Sole Member)
           Sanford Airport Solar, LLC (100%; Sole Member)
           Soldier Creek Wind, LLC (100%; Sole Member)
           Taylor Creek Solar, LLC (100%; Sole Member)
Mountain Prairie Wind Holdings, LLC (100%; Sole Member)
 Mountain Prairie Wind, LLC (100%; Sole Member)
   Northern Colorado Wind Energy, LLC (100%; Sole Member)
```

Northern Colorado Wind Energy Center II, LLC

```
NextEra Energy Partners Acquisitions, LLC (100%; Sole
Member)
 Baldwin Wind Holdings, LLC (100%; Sole Member)
   Baldwin Wind, LLC (100%; Sole Member)
 Bayhawk Wind Portfolio, LLC (100%; Sole Member)
   Bayhawk Wind Holdings, LLC (100%; Sole Member)
    Bayhawk Wind, LLC (100%; Class A Member)
      Cedar Bluff Wind, LLC (100%; Sole Member)
      Golden Hills Wind, LLC (100%; Sole Member)
        Golden Hills Interconnection, LLC (67.6%; Managing
        Member)
 Golden Plains Funding, LLC (100%; Sole Member)
 Golden West Wind Holdings, LLC (100%; Sole Member)
   Golden West Power Partners, LLC (100%; Class A Member)
 Javelina Wind Funding, LLC (100%; Sole Member)
   Javelina Wind Energy Holdings, LLC (100%; Class A
   Member)
    Javelina Wind Energy, LLC (100%; Sole Member)
      Javelina Interconnection, LLC (55%; Managing Member)
 Mammoth Plains Wind Project Holdings, LLC (100%; Sole
 Member)
   Mammoth Plains Wind Project, LLC (100%; Class A Member)
 Meadowlark Wind Holdings, LLC (100%; Sole Member)
   Meadowlark Wind, LLC (100%; Sole Member)
    FPL Energy Stateline Holdings, L.L.C. (100%; Sole
    Member)
 NEP Renewables Holdings II, LLC (100%; Sole Member)
   NEP Renewables II, LLC (100% Class A; Managing Member)
     Ashtabula Wind II, LLC (100%; Sole Member)
    Ashtabula Wind III, LLC (100%; Sole Member)
    FPL Energy Vansycle L.L.C. (100%; Sole Member)
     Garden Wind, LLC (100%; Sole Member)
    Perrin Ranch Wind, LLC (100%; Sole Member)
    Rosmar Portfolio, LLC (100%; Sole Member)
      Rosmar Holdings, LLC (100% Class C; Member)
        Marshall Solar, LLC (100%; Sole Member)
        Roswell Solar, LLC (100%; Sole Member)
          Roswell Solar Holdings, LLC (100%; Sole Member)
     SSSS Holdings, LLC (100%; Sole Member)
      Silver State South Solar, LLC (49.99%; Managing
      Member)
        Silver State Solar Power South, LLC (100%; Sole
        Member)
     Tuscola Bay Wind, LLC (100%; Sole Member)
    White Oak Energy Holdings, LLC (100%; Sole Member)
      White Oak Energy LLC (100%; Sole Member)
 NEP Renewables Holdings, LLC (100%; Sole Member)
   NEP Renewables, LLC (100% Class A; Managing Member)
     Breckinridge Wind Class A Holdings, LLC (100%; Sole
    Member)
      Breckinridge Wind Project, LLC (100%; Class A
     Carousel Wind Holdings, LLC (100%; Sole Member)
```

```
Monarch Wind Holdings, LLC (100%; Sole Member)
      Monarch Wind, LLC (100%; Class A Member)
        Javelina Wind Holdings II, LLC (100%; Sole Member)
          Javelina Wind Energy II, LLC (100%; Sole Member)
            Javelina Interconnection, LLC (45%; Member)
        Rush Springs Wind Energy, LLC (100%; Sole Member)
     Mountain View Solar Holdings, LLC (100%; Sole Member)
      Mountain View Solar, LLC (100%; Sole Member)
     Pacific Plains Wind Class A Holdings, LLC (100%; Sole
     Member)
      Pacific Plains Wind, LLC (100%; Class A Member)
        Cottonwood Wind Project Holdings, LLC (100%; Sole
          Cottonwood Wind Project, LLC (100%; Sole Member)
        Golden Hills North Wind, LLC (100%; Sole Member)
          Golden Hills Interconnection, LLC (32.4%; Member)
        NextEra Energy Bluff Point, LLC (100%; Sole
     Palomino Wind Holdings, LLC (100%; Sole Member)
      Palomino Wind, LLC (100%; Class A Member)
        Kingman Wind Energy I, LLC (100%; Sole Member)
        Kingman Wind Energy II, LLC (100%; Sole Member)
        Prairie View Wind Holdings, LLC (100%; Sole
        Member)
          Ninnescah Wind Energy LLC (100%; Sole Member)
 NextEra Desert Sunlight Holdings, LLC (99.8%; Member)
   Desert Sunlight Investment Holdings, LLC (50%; Managing
   Member)
     Desert Sunlight Holdings, LLC (100%; Sole Member)
      Desert Sunlight 250, LLC (100%; Sole Member)
      Desert Sunlight 300, LLC (100%; Sole Member)
 Nokota Wind Holdings, LLC (100%; Sole Member)
   Nokota Wind, LLC (100%; Class A Member)
     Brady Wind II, LLC (100%; Sole Member)
      Brady Interconnection, LLC (50%; Member)
     Brady Wind, LLC (100%; Sole Member)
      Brady Interconnection, LLC (50%; Managing Member)
 Seiling Wind Investments, LLC (100%; Sole Member)
   Seiling Wind Holdings, LLC (100%; Sole Member)
     Seiling Wind Portfolio, LLC (100%; Class A Member)
      Seiling Wind II, LLC (100%; Sole Member)
        Seiling Wind Interconnection Services, LLC (33%;
        Member)
      Seiling Wind, LLC (100%; Sole Member)
        Seiling Wind Interconnection Services, LLC (67%;
        Managing Member)
NextEra Energy Partners Constructors, LLC (100%; Sole
Member)
NextEra Energy Partners Solar Acquisitions, LLC (100%; Sole
Member)
 Adelanto CA II, LLC (100%; Sole Member)
   Adelanto Solar Funding, LLC (50.01%; Member)
```

Carousel Wind Farm, LLC (100%; Class A Member)

```
Adelanto Solar Holdings, LLC (100%; Sole Member)
      Adelanto Solar II, LLC (100%; Sole Member)
      Adelanto Solar, LLC (100%; Sole Member)
 McCoy CA II, LLC (100%; Sole Member)
   McCoy Solar Holdings, LLC (50.01%; Member)
    McCoy Solar Funding, LLC (100%; Sole Member)
      McCoy Solar, LLC (100%; Sole Member)
        NextEra Desert Center Blythe, LLC (50%; Member)
NextEra Energy Partners Ventures, LLC (100%; Sole Member)
 NEP DC Holdings, LLC (100%; Sole Member)
   Dos Caminos, LLC (50%; Member)
 NET Holdings Management, LLC (100%; Sole Member)
 NextEra Energy Partners Pipelines Holdings, LLC (100%;
 Sole Member)
   NextEra Energy Partners Pipelines, LLC (100% Class A;
   Managing Member)
    Meade Pipeline Investment Holdings, LLC (100%; Sole
    Member)
      Meade Pipeline Investment, LLC (100%; Sole Member)
        Meade Pipeline Co LLC (75%; Managing Member)
        Redwood Meade Pipeline, LLC (100%; Sole Member)
          Redwood Midstream, LLC (90%; Managing Member)
           Redwood Meade Midstream MPC, LLC (100%; Sole
           Member)
             Meade Pipeline Co LLC (15%; Member)
           River Road Interests LLC (100%; Sole Member)
             Meade Pipeline Co LLC (10%; Member)
        Redwood Midstream, LLC (10%; Member)
          Redwood Meade Midstream MPC, LLC (100%; Sole
           Meade Pipeline Co LLC (15%; Member)
          River Road Interests LLC (100%; Sole Member)
           Meade Pipeline Co LLC (10%; Member)
 South Texas Midstream Holdings, LLC (100%; Sole Member)
   South Texas Midstream, LLC (100% Class A; Managing
    NET Midstream, LLC (100%; Sole Member)
      NET General Partners, LLC (100%; Sole Member)
        Eagle Ford Midstream, LP (0.1%; General Partner)
        LaSalle Pipeline, LP (0.1%; General Partner)
        Mission Natural Gas Company, LP (0.1%; General
        Partner)
        Mission Valley Pipeline Company, LP (0.1%; General
        Partner)
        Monument Pipeline, LP (0.1%; General Partner)
        NET Mexico Pipeline, LP (0.1%; General Partner)
          NET Mexico Pipeline Partners, LLC (90%; Member)
        Red Gate Pipeline, LP (0.1%; General Partner)
        South Shore Pipeline L.P. (0.1%; General Partner)
      NET Pipeline Holdings LLC (100%; Sole Member)
        Eagle Ford Midstream, LP (99.9%; Limited Partner)
        LaSalle Pipeline, LP (99.9%; Limited Partner)
        Mission Natural Gas Company, LP (99.9%; Limited
        Partner)
        Mission Valley Pipeline Company, LP (99.9%;
        Limited Partner)
```

```
Monument Pipeline, LP (99.9%; Limited Partner)
             NET Mexico Pipeline, LP (99.9%; Limited Partner)
               NET Mexico Pipeline Partners, LLC (90%; Member)
             Red Gate Pipeline, LP (99.9%; Limited Partner)
             South Shore Pipeline L.P. (99.9%; Limited Partner)
     Palo Duro Wind Portfolio, LLC (100%; Sole Member)
      Palo Duro Wind Project Holdings, LLC (100%; Sole Member)
        Palo Duro Wind Energy, LLC (100%; Class A Member)
          Palo Duro Wind Interconnection Services, LLC (88%;
          Managing Member)
     Shafter Solar Portfolio, LLC (100%; Sole Member)
      Shafter Solar Holdings, LLC (100%; Sole Member)
        Shafter Solar, LLC (100%; Sole Member)
NextEra Energy Operating Partners, LP (Limited Partner)
 NextEra Energy US Partners Holdings, LLC (100%; Sole Member)
   Elk City Wind Holdings, LLC (100%; Sole Member)
   Genesis Purchaser Holdings, LLC (100%; Sole Member)
     Genesis Purchaser, LLC (100%; Sole Member)
      Genesis Solar Funding Holdings, LLC (100%; Sole Member)
        Genesis Solar Funding, LLC (100%; Sole Member)
          Genesis Solar Holdings, LLC (31.5131%; Class B Member)
           Elk City Wind, LLC (100%; Sole Member)
           Genesis Solar, LLC (100%; Sole Member)
             NextEra Desert Center Blythe, LLC (50%; Member)
           Golden Plains Class A Holdings, LLC (100%; Sole
             Golden Plains, LLC (100%; Class A Member)
               Baldwin Wind Energy, LLC (100%; Sole Member)
               Northern Colorado Wind Energy Center II, LLC
               (100%; Sole Member)
                Northern Colorado Interconnect, LLC (12.9%;
                Member)
               Northern Colorado Wind Energy Center, LLC (100%;
               Sole Member)
                Northern Colorado Interconnect, LLC (87.1%;
                Managing Member)
               Wilmot Energy Center, LLC (100%; Sole Member)
           Pine Brooke Class A Holdings, LLC (40%; Class C
             Pine Brooke, LLC (100%; Class A Member)
               Blue Summit III Wind, LLC (100%; Sole Member)
                Blue Summit Interconnection, LLC (25%; Member)
               Harmony Florida Solar, LLC (100%; Sole Member)
               Ponderosa Wind, LLC (100%; Sole Member)
               Saint Solar, LLC (100%; Sole Member)
               Sanford Airport Solar, LLC (100%; Sole Member)
               Soldier Creek Wind, LLC (100%; Sole Member)
               Taylor Creek Solar, LLC (100%; Sole Member)
          Genesis Solar Holdings, LLC (100%; Class A Member)
           Elk City Wind, LLC (100%; Sole Member)
           Genesis Solar, LLC (100%; Sole Member)
             NextEra Desert Center Blythe, LLC (50%; Member)
```

```
Golden Plains Class A Holdings, LLC (100%; Sole
        Member)
          Golden Plains, LLC (100%; Class A Member)
           Baldwin Wind Energy, LLC (100%; Sole Member)
           Northern Colorado Wind Energy Center II, LLC
            (100%; Sole Member)
             Northern Colorado Interconnect, LLC (12.9%;
           Northern Colorado Wind Energy Center, LLC (100%;
           Sole Member)
             Northern Colorado Interconnect, LLC (87.1%;
             Managing Member)
           Wilmot Energy Center, LLC (100%; Sole Member)
        Pine Brooke Class A Holdings, LLC (40%; Class C
          Pine Brooke, LLC (100%; Class A Member)
           Blue Summit III Wind, LLC (100%; Sole Member)
             Blue Summit Interconnection, LLC (25%; Member)
           Harmony Florida Solar, LLC (100%; Sole Member)
           Ponderosa Wind, LLC (100%; Sole Member)
           Saint Solar, LLC (100%; Sole Member)
           Sanford Airport Solar, LLC (100%; Sole Member)
           Soldier Creek Wind, LLC (100%; Sole Member)
           Taylor Creek Solar, LLC (100%; Sole Member)
Mountain Prairie Wind Holdings, LLC (100%; Sole Member)
 Mountain Prairie Wind, LLC (100%; Sole Member)
   Northern Colorado Wind Energy, LLC (100%; Sole Member)
NextEra Energy Partners Acquisitions, LLC (100%; Sole
 Baldwin Wind Holdings, LLC (100%; Sole Member)
   Baldwin Wind, LLC (100%; Sole Member)
 Bayhawk Wind Portfolio, LLC (100%; Sole Member)
   Bayhawk Wind Holdings, LLC (100%; Sole Member)
     Bayhawk Wind, LLC (100%; Class A Member)
      Cedar Bluff Wind, LLC (100%; Sole Member)
      Golden Hills Wind, LLC (100%; Sole Member)
        Golden Hills Interconnection, LLC (67.6%; Managing
        Member)
 Golden Plains Funding, LLC (100%; Sole Member)
 Golden West Wind Holdings, LLC (100%; Sole Member)
   Golden West Power Partners, LLC (100%; Class A Member)
 Javelina Wind Funding, LLC (100%; Sole Member)
   Javelina Wind Energy Holdings, LLC (100%; Class A Member)
     Javelina Wind Energy, LLC (100%; Sole Member)
      Javelina Interconnection, LLC (55%; Managing Member)
 Mammoth Plains Wind Project Holdings, LLC (100%; Sole
 Member)
   Mammoth Plains Wind Project, LLC (100%; Class A Member)
 Meadowlark Wind Holdings, LLC (100%; Sole Member)
   Meadowlark Wind, LLC (100%; Sole Member)
     FPL Energy Stateline Holdings, L.L.C. (100%; Sole
     Member)
 NEP Renewables Holdings II, LLC (100%; Sole Member)
```

```
NEP Renewables II, LLC (100% Class A; Managing Member)
   Ashtabula Wind II, LLC (100%; Sole Member)
   Ashtabula Wind III, LLC (100%; Sole Member)
   FPL Energy Vansycle L.L.C. (100%; Sole Member)
   Garden Wind, LLC (100%; Sole Member)
   Perrin Ranch Wind, LLC (100%; Sole Member)
   Rosmar Portfolio, LLC (100%; Sole Member)
    Rosmar Holdings, LLC (100% Class C; Member)
      Marshall Solar, LLC (100%; Sole Member)
      Roswell Solar, LLC (100%; Sole Member)
        Roswell Solar Holdings, LLC (100%; Sole Member)
   SSSS Holdings, LLC (100%; Sole Member)
     Silver State South Solar, LLC (49.99%; Managing
    Member)
      Silver State Solar Power South, LLC (100%; Sole
      Member)
   Tuscola Bay Wind, LLC (100%; Sole Member)
   White Oak Energy Holdings, LLC (100%; Sole Member)
     White Oak Energy LLC (100%; Sole Member)
NEP Renewables Holdings, LLC (100%; Sole Member)
 NEP Renewables, LLC (100% Class A; Managing Member)
   Breckinridge Wind Class A Holdings, LLC (100%; Sole
   Member)
    Breckinridge Wind Project, LLC (100%; Class A Member)
   Carousel Wind Holdings, LLC (100%; Sole Member)
     Carousel Wind Farm, LLC (100%; Class A Member)
   Monarch Wind Holdings, LLC (100%; Sole Member)
    Monarch Wind, LLC (100%; Class A Member)
      Javelina Wind Holdings II, LLC (100%; Sole Member)
        Javelina Wind Energy II, LLC (100%; Sole Member)
          Javelina Interconnection, LLC (45%; Member)
      Rush Springs Wind Energy, LLC (100%; Sole Member)
   Mountain View Solar Holdings, LLC (100%; Sole Member)
    Mountain View Solar, LLC (100%; Sole Member)
   Pacific Plains Wind Class A Holdings, LLC (100%; Sole
   Member)
    Pacific Plains Wind, LLC (100%; Class A Member)
      Cottonwood Wind Project Holdings, LLC (100%; Sole
      Member)
        Cottonwood Wind Project, LLC (100%; Sole Member)
      Golden Hills North Wind, LLC (100%; Sole Member)
        Golden Hills Interconnection, LLC (32.4%; Member)
      NextEra Energy Bluff Point, LLC (100%; Sole Member)
   Palomino Wind Holdings, LLC (100%; Sole Member)
     Palomino Wind, LLC (100%; Class A Member)
      Kingman Wind Energy I, LLC (100%; Sole Member)
      Kingman Wind Energy II, LLC (100%; Sole Member)
      Prairie View Wind Holdings, LLC (100%; Sole Member)
        Ninnescah Wind Energy LLC (100%; Sole Member)
NextEra Desert Sunlight Holdings, LLC (99.8%; Member)
 Desert Sunlight Investment Holdings, LLC (50%; Managing
 Member)
```

```
Desert Sunlight Holdings, LLC (100%; Sole Member)
      Desert Sunlight 250, LLC (100%; Sole Member)
      Desert Sunlight 300, LLC (100%; Sole Member)
 Nokota Wind Holdings, LLC (100%; Sole Member)
   Nokota Wind, LLC (100%; Class A Member)
     Brady Wind II, LLC (100%; Sole Member)
      Brady Interconnection, LLC (50%; Member)
     Brady Wind, LLC (100%; Sole Member)
      Brady Interconnection, LLC (50%; Managing Member)
 Seiling Wind Investments, LLC (100%; Sole Member)
   Seiling Wind Holdings, LLC (100%; Sole Member)
     Seiling Wind Portfolio, LLC (100%; Class A Member)
      Seiling Wind II, LLC (100%; Sole Member)
        Seiling Wind Interconnection Services, LLC (33%;
        Member)
      Seiling Wind, LLC (100%; Sole Member)
        Seiling Wind Interconnection Services, LLC (67%;
        Managing Member)
NextEra Energy Partners Constructors, LLC (100%; Sole
Member)
NextEra Energy Partners Solar Acquisitions, LLC (100%; Sole
 Adelanto CA II, LLC (100%; Sole Member)
   Adelanto Solar Funding, LLC (50.01%; Member)
     Adelanto Solar Holdings, LLC (100%; Sole Member)
      Adelanto Solar II, LLC (100%; Sole Member)
      Adelanto Solar, LLC (100%; Sole Member)
 McCoy CA II, LLC (100%; Sole Member)
   McCoy Solar Holdings, LLC (50.01%; Member)
     McCoy Solar Funding, LLC (100%; Sole Member)
      McCoy Solar, LLC (100%; Sole Member)
        NextEra Desert Center Blythe, LLC (50%; Member)
NextEra Energy Partners Ventures, LLC (100%; Sole Member)
 NEP DC Holdings, LLC (100%; Sole Member)
   Dos Caminos, LLC (50%; Member)
 NET Holdings Management, LLC (100%; Sole Member)
 NextEra Energy Partners Pipelines Holdings, LLC (100%; Sole
   NextEra Energy Partners Pipelines, LLC (100% Class A;
   Managing Member)
     Meade Pipeline Investment Holdings, LLC (100%; Sole
     Member)
      Meade Pipeline Investment, LLC (100%; Sole Member)
        Meade Pipeline Co LLC (75%; Managing Member)
        Redwood Meade Pipeline, LLC (100%; Sole Member)
          Redwood Midstream, LLC (90%; Managing Member)
           Redwood Meade Midstream MPC, LLC (100%; Sole
           Member)
             Meade Pipeline Co LLC (15%; Member)
           River Road Interests LLC (100%; Sole Member)
             Meade Pipeline Co LLC (10%; Member)
        Redwood Midstream, LLC (10%; Member)
          Redwood Meade Midstream MPC, LLC (100%; Sole
          Member)
```

```
Meade Pipeline Co LLC (15%; Member)
             River Road Interests LLC (100%; Sole Member)
               Meade Pipeline Co LLC (10%; Member)
     South Texas Midstream Holdings, LLC (100%; Sole Member)
      South Texas Midstream, LLC (100% Class A; Managing
        NET Midstream, LLC (100%; Sole Member)
          NET General Partners, LLC (100%; Sole Member)
           Eagle Ford Midstream, LP (0.1%; General Partner)
           LaSalle Pipeline, LP (0.1%; General Partner)
           Mission Natural Gas Company, LP (0.1%; General
           Partner)
           Mission Valley Pipeline Company, LP (0.1%; General
           Partner)
           Monument Pipeline, LP (0.1%; General Partner)
           NET Mexico Pipeline, LP (0.1%; General Partner)
             NET Mexico Pipeline Partners, LLC (90%; Member)
           Red Gate Pipeline, LP (0.1%; General Partner)
           South Shore Pipeline L.P. (0.1%; General Partner)
          NET Pipeline Holdings LLC (100%; Sole Member)
           Eagle Ford Midstream, LP (99.9%; Limited Partner)
           LaSalle Pipeline, LP (99.9%; Limited Partner)
           Mission Natural Gas Company, LP (99.9%; Limited
           Partner)
           Mission Valley Pipeline Company, LP (99.9%; Limited
           Partner)
           Monument Pipeline, LP (99.9%; Limited Partner)
           NET Mexico Pipeline, LP (99.9%; Limited Partner)
             NET Mexico Pipeline Partners, LLC (90%; Member)
           Red Gate Pipeline, LP (99.9%; Limited Partner)
           South Shore Pipeline L.P. (99.9%; Limited Partner)
   Palo Duro Wind Portfolio, LLC (100%; Sole Member)
     Palo Duro Wind Project Holdings, LLC (100%; Sole Member)
      Palo Duro Wind Energy, LLC (100%; Class A Member)
        Palo Duro Wind Interconnection Services, LLC (88%;
        Managing Member)
   Shafter Solar Portfolio, LLC (100%; Sole Member)
     Shafter Solar Holdings, LLC (100%; Sole Member)
      Shafter Solar, LLC (100%; Sole Member)
NextEra Energy Operating Partners, LP (Limited Partner)
 NextEra Energy US Partners Holdings, LLC (100%; Sole Member)
   Elk City Wind Holdings, LLC (100%; Sole Member)
   Genesis Purchaser Holdings, LLC (100%; Sole Member)
     Genesis Purchaser, LLC (100%; Sole Member)
      Genesis Solar Funding Holdings, LLC (100%; Sole Member)
        Genesis Solar Funding, LLC (100%; Sole Member)
          Genesis Solar Holdings, LLC (31.5131%; Class B Member)
           Elk City Wind, LLC (100%; Sole Member)
           Genesis Solar, LLC (100%; Sole Member)
             NextEra Desert Center Blythe, LLC (50%; Member)
           Golden Plains Class A Holdings, LLC (100%; Sole
           Member)
             Golden Plains, LLC (100%; Class A Member)
               Baldwin Wind Energy, LLC (100%; Sole Member)
```

```
Northern Colorado Wind Energy Center II, LLC
            (100%; Sole Member)
             Northern Colorado Interconnect, LLC (12.9%;
           Northern Colorado Wind Energy Center, LLC (100%;
           Sole Member)
             Northern Colorado Interconnect, LLC (87.1%;
             Managing Member)
           Wilmot Energy Center, LLC (100%; Sole Member)
        Pine Brooke Class A Holdings, LLC (40%; Class C
        Member)
          Pine Brooke, LLC (100%; Class A Member)
           Blue Summit III Wind, LLC (100%; Sole Member)
             Blue Summit Interconnection, LLC (25%; Member)
           Harmony Florida Solar, LLC (100%; Sole Member)
           Ponderosa Wind, LLC (100%; Sole Member)
           Saint Solar, LLC (100%; Sole Member)
           Sanford Airport Solar, LLC (100%; Sole Member)
           Soldier Creek Wind, LLC (100%; Sole Member)
           Taylor Creek Solar, LLC (100%; Sole Member)
      Genesis Solar Holdings, LLC (100%; Class A Member)
        Elk City Wind, LLC (100%; Sole Member)
        Genesis Solar, LLC (100%; Sole Member)
          NextEra Desert Center Blythe, LLC (50%; Member)
        Golden Plains Class A Holdings, LLC (100%; Sole
        Member)
          Golden Plains, LLC (100%; Class A Member)
           Baldwin Wind Energy, LLC (100%; Sole Member)
           Northern Colorado Wind Energy Center II, LLC
            (100%; Sole Member)
             Northern Colorado Interconnect, LLC (12.9%;
           Northern Colorado Wind Energy Center, LLC (100%;
           Sole Member)
             Northern Colorado Interconnect, LLC (87.1%;
             Managing Member)
           Wilmot Energy Center, LLC (100%; Sole Member)
        Pine Brooke Class A Holdings, LLC (40%; Class C
        Member)
          Pine Brooke, LLC (100%; Class A Member)
           Blue Summit III Wind, LLC (100%; Sole Member)
             Blue Summit Interconnection, LLC (25%; Member)
           Harmony Florida Solar, LLC (100%; Sole Member)
           Ponderosa Wind, LLC (100%; Sole Member)
           Saint Solar, LLC (100%; Sole Member)
           Sanford Airport Solar, LLC (100%; Sole Member)
           Soldier Creek Wind, LLC (100%; Sole Member)
           Taylor Creek Solar, LLC (100%; Sole Member)
Mountain Prairie Wind Holdings, LLC (100%; Sole Member)
 Mountain Prairie Wind, LLC (100%; Sole Member)
   Northern Colorado Wind Energy, LLC (100%; Sole Member)
NextEra Energy Partners Acquisitions, LLC (100%; Sole
Member)
 Baldwin Wind Holdings, LLC (100%; Sole Member)
```

```
Baldwin Wind, LLC (100%; Sole Member)
Bayhawk Wind Portfolio, LLC (100%; Sole Member)
 Bayhawk Wind Holdings, LLC (100%; Sole Member)
   Bayhawk Wind, LLC (100%; Class A Member)
     Cedar Bluff Wind, LLC (100%; Sole Member)
     Golden Hills Wind, LLC (100%; Sole Member)
      Golden Hills Interconnection, LLC (67.6%; Managing
      Member)
Golden Plains Funding, LLC (100%; Sole Member)
Golden West Wind Holdings, LLC (100%; Sole Member)
 Golden West Power Partners, LLC (100%; Class A Member)
Javelina Wind Funding, LLC (100%; Sole Member)
 Javelina Wind Energy Holdings, LLC (100%; Class A Member)
   Javelina Wind Energy, LLC (100%; Sole Member)
     Javelina Interconnection, LLC (55%; Managing Member)
Mammoth Plains Wind Project Holdings, LLC (100%; Sole
Member)
 Mammoth Plains Wind Project, LLC (100%; Class A Member)
Meadowlark Wind Holdings, LLC (100%; Sole Member)
 Meadowlark Wind, LLC (100%; Sole Member)
   FPL Energy Stateline Holdings, L.L.C. (100%; Sole
   Member)
NEP Renewables Holdings II, LLC (100%; Sole Member)
 NEP Renewables II, LLC (100% Class A; Managing Member)
   Ashtabula Wind II, LLC (100%; Sole Member)
   Ashtabula Wind III, LLC (100%; Sole Member)
   FPL Energy Vansycle L.L.C. (100%; Sole Member)
   Garden Wind, LLC (100%; Sole Member)
   Perrin Ranch Wind, LLC (100%; Sole Member)
   Rosmar Portfolio, LLC (100%; Sole Member)
     Rosmar Holdings, LLC (100% Class C; Member)
      Marshall Solar, LLC (100%; Sole Member)
      Roswell Solar, LLC (100%; Sole Member)
        Roswell Solar Holdings, LLC (100%; Sole Member)
   SSSS Holdings, LLC (100%; Sole Member)
     Silver State South Solar, LLC (49.99%; Managing
     Member)
      Silver State Solar Power South, LLC (100%; Sole
      Member)
   Tuscola Bay Wind, LLC (100%; Sole Member)
   White Oak Energy Holdings, LLC (100%; Sole Member)
     White Oak Energy LLC (100%; Sole Member)
NEP Renewables Holdings, LLC (100%; Sole Member)
 NEP Renewables, LLC (100% Class A; Managing Member)
   Breckinridge Wind Class A Holdings, LLC (100%; Sole
   Member)
     Breckinridge Wind Project, LLC (100%; Class A Member)
   Carousel Wind Holdings, LLC (100%; Sole Member)
     Carousel Wind Farm, LLC (100%; Class A Member)
   Monarch Wind Holdings, LLC (100%; Sole Member)
```

```
Monarch Wind, LLC (100%; Class A Member)
        Javelina Wind Holdings II, LLC (100%; Sole Member)
          Javelina Wind Energy II, LLC (100%; Sole Member)
           Javelina Interconnection, LLC (45%; Member)
        Rush Springs Wind Energy, LLC (100%; Sole Member)
     Mountain View Solar Holdings, LLC (100%; Sole Member)
      Mountain View Solar, LLC (100%; Sole Member)
     Pacific Plains Wind Class A Holdings, LLC (100%; Sole
     Member)
      Pacific Plains Wind, LLC (100%; Class A Member)
        Cottonwood Wind Project Holdings, LLC (100%; Sole
        Member)
          Cottonwood Wind Project, LLC (100%; Sole Member)
        Golden Hills North Wind, LLC (100%; Sole Member)
          Golden Hills Interconnection, LLC (32.4%; Member)
        NextEra Energy Bluff Point, LLC (100%; Sole Member)
     Palomino Wind Holdings, LLC (100%; Sole Member)
      Palomino Wind, LLC (100%; Class A Member)
        Kingman Wind Energy I, LLC (100%; Sole Member)
        Kingman Wind Energy II, LLC (100%; Sole Member)
        Prairie View Wind Holdings, LLC (100%; Sole Member)
          Ninnescah Wind Energy LLC (100%; Sole Member)
 NextEra Desert Sunlight Holdings, LLC (99.8%; Member)
   Desert Sunlight Investment Holdings, LLC (50%; Managing
   Member)
    Desert Sunlight Holdings, LLC (100%; Sole Member)
      Desert Sunlight 250, LLC (100%; Sole Member)
      Desert Sunlight 300, LLC (100%; Sole Member)
 Nokota Wind Holdings, LLC (100%; Sole Member)
   Nokota Wind, LLC (100%; Class A Member)
     Brady Wind II, LLC (100%; Sole Member)
      Brady Interconnection, LLC (50%; Member)
     Brady Wind, LLC (100%; Sole Member)
      Brady Interconnection, LLC (50%; Managing Member)
 Seiling Wind Investments, LLC (100%; Sole Member)
   Seiling Wind Holdings, LLC (100%; Sole Member)
     Seiling Wind Portfolio, LLC (100%; Class A Member)
      Seiling Wind II, LLC (100%; Sole Member)
        Seiling Wind Interconnection Services, LLC (33%;
        Member)
      Seiling Wind, LLC (100%; Sole Member)
        Seiling Wind Interconnection Services, LLC (67%;
        Managing Member)
NextEra Energy Partners Constructors, LLC (100%; Sole
NextEra Energy Partners Solar Acquisitions, LLC (100%; Sole
Member)
 Adelanto CA II, LLC (100%; Sole Member)
   Adelanto Solar Funding, LLC (50.01%; Member)
     Adelanto Solar Holdings, LLC (100%; Sole Member)
      Adelanto Solar II, LLC (100%; Sole Member)
      Adelanto Solar, LLC (100%; Sole Member)
 McCoy CA II, LLC (100%; Sole Member)
```

```
McCoy Solar Holdings, LLC (50.01%; Member)
     McCoy Solar Funding, LLC (100%; Sole Member)
      McCoy Solar, LLC (100%; Sole Member)
        NextEra Desert Center Blythe, LLC (50%; Member)
NextEra Energy Partners Ventures, LLC (100%; Sole Member)
 NEP DC Holdings, LLC (100%; Sole Member)
   Dos Caminos, LLC (50%; Member)
 NET Holdings Management, LLC (100%; Sole Member)
 NextEra Energy Partners Pipelines Holdings, LLC (100%; Sole
   NextEra Energy Partners Pipelines, LLC (100% Class A;
   Managing Member)
     Meade Pipeline Investment Holdings, LLC (100%; Sole
     Member)
      Meade Pipeline Investment, LLC (100%; Sole Member)
        Meade Pipeline Co LLC (75%; Managing Member)
        Redwood Meade Pipeline, LLC (100%; Sole Member)
          Redwood Midstream, LLC (90%; Managing Member)
           Redwood Meade Midstream MPC, LLC (100%; Sole
           Member)
             Meade Pipeline Co LLC (15%; Member)
           River Road Interests LLC (100%; Sole Member)
             Meade Pipeline Co LLC (10%; Member)
        Redwood Midstream, LLC (10%; Member)
          Redwood Meade Midstream MPC, LLC (100%; Sole
          Member)
           Meade Pipeline Co LLC (15%; Member)
          River Road Interests LLC (100%; Sole Member)
           Meade Pipeline Co LLC (10%; Member)
 South Texas Midstream Holdings, LLC (100%; Sole Member)
   South Texas Midstream, LLC (100% Class A; Managing
     NET Midstream, LLC (100%; Sole Member)
      NET General Partners, LLC (100%; Sole Member)
        Eagle Ford Midstream, LP (0.1%; General Partner)
        LaSalle Pipeline, LP (0.1%; General Partner)
        Mission Natural Gas Company, LP (0.1%; General
        Mission Valley Pipeline Company, LP (0.1%; General
        Monument Pipeline, LP (0.1%; General Partner)
        NET Mexico Pipeline, LP (0.1%; General Partner)
          NET Mexico Pipeline Partners, LLC (90%; Member)
        Red Gate Pipeline, LP (0.1%; General Partner)
        South Shore Pipeline L.P. (0.1%; General Partner)
      NET Pipeline Holdings LLC (100%; Sole Member)
        Eagle Ford Midstream, LP (99.9%; Limited Partner)
        LaSalle Pipeline, LP (99.9%; Limited Partner)
        Mission Natural Gas Company, LP (99.9%; Limited
        Partner)
        Mission Valley Pipeline Company, LP (99.9%; Limited
        Partner)
        Monument Pipeline, LP (99.9%; Limited Partner)
        NET Mexico Pipeline, LP (99.9%; Limited Partner)
          NET Mexico Pipeline Partners, LLC (90%; Member)
        Red Gate Pipeline, LP (99.9%; Limited Partner)
```

```
South Shore Pipeline L.P. (99.9%; Limited Partner)
      Palo Duro Wind Portfolio, LLC (100%; Sole Member)
        Palo Duro Wind Project Holdings, LLC (100%; Sole Member)
          Palo Duro Wind Energy, LLC (100%; Class A Member)
           Palo Duro Wind Interconnection Services, LLC (88%;
           Managing Member)
      Shafter Solar Portfolio, LLC (100%; Sole Member)
        Shafter Solar Holdings, LLC (100%; Sole Member)
          Shafter Solar, LLC (100%; Sole Member)
NextEra Energy NextBridge Holdings GP, LLC (100%; Sole Member)
 NextEra Energy NextBridge Holdings GP, ULC (100%; Shareholder)
   NextEra Energy Nextbridge Holdings, LP (0.0001%; General
   Partner)
     NextEra Energy NextBridge Holding, ULC (100%; Shareholder)
      NextBridge Infrastructure LP (50%; Limited Partner)
NextEra Energy Nextbridge Holdings, LP (99.9999%; Limited Partner)
 NextEra Energy NextBridge Holding, ULC (100%; Shareholder)
   NextBridge Infrastructure LP (50%; Limited Partner)
NextEra Energy UCT Holding, Inc. (100%; Shareholder)
 Upper Canada Transmission, Inc. (50%; Shareholder)
   NextBridge Infrastructure LP (100%; General Partner)
Northpoint I Wind GP, Inc. (100%; Shareholder)
 Northpoint I Wind, LP (0.0001%; General Partner)
Northpoint I Wind LP, ULC (100%; Shareholder)
 Northpoint I Wind, LP (89.9999%; Limited Partner)
Northpoint II Wind GP, Inc. (100%; Shareholder)
 Northpoint II Wind, LP (0.0001%; General Partner)
Northpoint II Wind LP, ULC (100%; Shareholder)
 Northpoint II Wind, LP (89.9999%; Limited Partner)
Parry Energy Storage GP, LLC (100%; Sole Member)
 Parry Energy Storage GP, ULC (100%; Shareholder)
   Parry Energy Storage, LP (0.0001%; General Partner)
Parry Energy Storage LP, ULC (100%; Shareholder)
 Parry Energy Storage, LP (99.9999%; Limited Partner)
Pubnico Point GP, Inc. (100%; Shareholder)
 Pubnico Point, LP (0.01%; General Partner)
Red Deer Solar GP, Inc. (100%; Shareholder)
 Red Deer Solar, LP (0.0001%; General Partner)
Red Deer Solar LP, ULC (100%; Shareholder)
 Red Deer Solar, LP (99.9999%; Limited Partner)
Swift Wind GP, Inc. (100%; Shareholder)
 Swift Wind, LP (0.0001%; General Partner)
Swift Wind LP, ULC (100%; Shareholder)
 Swift Wind, LP (99.9999%; Limited Partner)
Thames Solar GP, Inc. (100%; Shareholder)
 Thames Solar, LP (0.0001%; General Partner)
Thames Solar LP, ULC (100%; Shareholder)
 Thames Solar, LP (99.9999%; Limited Partner)
Trout Lake I Solar GP, Inc. (100%; Shareholder)
 Trout Lake I Solar, LP (0.0001%; General Partner)
Trout Lake I Solar LP, ULC (100%; Shareholder)
 Trout Lake I Solar, LP (89.9999%; Limited Partner)
Trout Lake II Solar GP, Inc. (100%; Shareholder)
```

```
Trout Lake II Solar, LP (0.0001%; General Partner)
   Trout Lake II Solar LP, ULC (100%; Shareholder)
     Trout Lake II Solar, LP (99.9999%; Limited Partner)
   Trout Lake III Solar GP, Inc. (100%; Shareholder)
     Trout Lake III Solar, LP (0.0001%; General Partner)
   Trout Lake III Solar LP, ULC (100%; Shareholder)
     Trout Lake III Solar, LP (99.9999%; Limited Partner)
   Zephyrus Wind GP, Inc. (100%; Shareholder)
     Zephyrus Wind, LP (0.0001%; General Partner)
   Zephyrus Wind LP, ULC (100%; Shareholder)
     Zephyrus Wind, LP (99.9999%; Limited Partner)
NextEra Energy Canada, LP (99.9999%; Limited Partner)
 Aquilo Holdings LP, ULC (100%; Shareholder)
   Aquilo LP, ULC (100%; Shareholder)
     Mount Copper, LP (99.99%; Limited Partner)
     Pubnico Point Wind Farm Inc. (100%; Shareholder)
     Pubnico Point, LP (99.99%; Limited Partner)
 Battersea Solar GP, Inc. (100%; Shareholder)
   Battersea Solar, LP (0.0001%; General Partner)
 Battersea Solar LP, ULC (100%; Shareholder)
   Battersea Solar, LP (89.9999%; Limited Partner)
 Buffalo Trail Solar GP, Inc. (100%; Shareholder)
   Buffalo Trail Solar, LP (0.0001%; General Partner)
 Buffalo Trail Solar LP, ULC (100%; Shareholder)
   Buffalo Trail Solar, LP (99.9999%; Limited Partner)
 Clarabelle I Solar GP, Inc. (100%; Shareholder)
   Clarabelle I Solar, LP (0.0001%; General Partner)
 Clarabelle I Solar LP, ULC (100%; Shareholder)
   Clarabelle I Solar, LP (89.9999%; Limited Partner)
 Clarabelle II Solar LP, ULC (100%; Shareholder)
   Clarabelle II Solar, LP (89.9999%; Limited Partner)
 Clarabelle II Solar GP, Inc. (100%; Shareholder)
   Clarabelle II Solar, LP (0.0001%; General Partner)
 Clarabelle III Solar GP, Inc. (100%; Shareholder)
   Clarabelle III Solar, LP (0.0001%; General Partner)
 Clarabelle III Solar LP, ULC (100%; Shareholder)
   Clarabelle III Solar, LP (99.9999%; Limited Partner)
 Cordukes Solar GP, Inc. (100%; Shareholder)
   Cordukes Solar, LP (0.0001%; General Partner)
 Cordukes Solar LP, ULC (100%; Shareholder)
   Cordukes Solar, LP (89.9999%; Limited Partner)
 Costigan Wind GP, Inc. (100%; Shareholder)
   Costigan Wind, LP (0.0001%; General Partner)
 Costigan Wind LP, ULC (100%; Shareholder)
   Costigan Wind, LP (99.9999%; Limited Partner)
 Elmira Energy Storage GP, LLC (100%; Sole Member)
   Elmira Energy Storage GP, ULC (100%; Shareholder)
     Elmira Energy Storage, LP (0.0001%; General Partner)
 Elmira Energy Storage LP, ULC (100%; Shareholder)
   Elmira Energy Storage, LP (99.9999%; Limited Partner)
 Elmsthorpe Wind GP, Inc. (100%; Shareholder)
   Elmsthorpe Wind, LP (0.0001%; General Partner)
 Elmsthorpe Wind LP, ULC (100%; Shareholder)
   Elmsthorpe Wind, LP (99.9999%; Limited Partner)
```

```
Ghost Pine Energy Storage GP, Inc. (100%; Shareholder)
 Ghost Pine Energy Storage, LP (0.0001%; General Partner)
Ghost Pine Energy Storage LP, ULC (100%; Shareholder)
 Ghost Pine Energy Storage, LP (99.9999%; Limited Partner)
Glenridge Wind GP, Inc. (100%; Shareholder)
 Glenridge Wind, LP (0.0001%; General Partner)
Glenridge Wind LP, ULC (100%; Shareholder)
 Glenridge Wind, LP (99.9999%; Limited Partner)
Hardy Creek Wind GP, Inc. (100%; Shareholder)
 Hardy Creek Wind, LP (0.0001%; General Partner)
Hardy Creek Wind, ULC (100%; Shareholder)
 Hardy Creek Wind, LP (89.9999%; Limited Partner)
Heritage Wind GP, Inc. (100%; Shareholder)
 Heritage Wind, LP (0.0001%; General Partner)
Heritage Wind LP, ULC (100%; Shareholder)
 Heritage Wind, LP (99.9999%; Limited Partner)
High Hills Wind GP, Inc. (100%; Shareholder)
 High Hills Wind, LP (0.0001%; General Partner)
High Hills Wind LP, ULC (100%; Shareholder)
 High Hills Wind, LP (99.9999%; Limited Partner)
Kitscoty Wind GP, Inc. (100%; Shareholder)
 Kitscoty Wind, LP (0.0001%; General Partner)
Kitscoty Wind LP, ULC (100%; Shareholder)
 Kitscoty Wind, LP (99.9999%; Limited Partner)
Living Skies Solar 10 GP, Inc. (100%; Shareholder)
 Living Skies Solar 10, LP (0.0001%; General Partner)
Living Skies Solar 10 LP, ULC (100%; Shareholder)
 Living Skies Solar 10, LP (99.9999%; Limited Partner)
McAdam Wind GP, Inc. (100%; Shareholder)
 McAdam Wind, LP (0.0001%; General Partner)
McAdam Wind LP, ULC (100%; Shareholder)
 McAdam Wind, LP (99.9999%; Limited Partner)
Minudie Wind GP, Inc. (100%; Shareholder)
 Minudie Wind, LP (0.0001%; General Partner)
Minudie Wind LP, ULC (100%; Shareholder)
 Minudie Wind, LP (99.9999%; Limited Partner)
Mount Copper GP, Inc. (100%; Shareholder)
 Mount Copper, LP (0.01%; General Partner)
NextEra Energy Canada Storage GP, Inc. (100%; Shareholder)
 NextEra Energy Canada Storage, LP (0.0001%; General Partner)
NextEra Energy Canada Storage LP, ULC (100%; Shareholder)
 NextEra Energy Canada Storage, LP (99.9999%; Limited Partner)
NextEra Energy Canadian Holdings, ULC (100%; Shareholder)
 Bornish Wind BC Holdings, ULC (100%; Shareholder)
   Bornish Wind Funding GP, LLC (100%; Sole Member)
     Bornish Wind Funding GP, ULC (100%; Shareholder)
      Bornish Wind Funding, LP (0.0001%; General Partner)
        Bornish Wind GP, LLC (100%; Sole Member)
          Bornish Wind GP, ULC (100%; Shareholder)
            Bornish Wind, LP (0.01%; General Partner)
        Bornish Wind, LP (99.99%; Limited Partner)
   Bornish Wind Funding, LP (99.9999%; Limited Partner)
     Bornish Wind GP, LLC (100%; Sole Member)
      Bornish Wind GP, ULC (100%; Shareholder)
```

```
Bornish Wind, LP (0.01%; General Partner)
   Bornish Wind, LP (99.99%; Limited Partner)
CP II CAD Holdings LP GP, LLC (100%; Sole Member)
 CP II Holdings LP GP, ULC (100%; Shareholder)
   CP II Holdings, LP (0.0001%; General Partner)
     CP II Funding GP, LLC (100%; Sole Member)
      CP II Funding GP, ULC (100%; Shareholder)
        CP II Funding, LP (0.0001%; General Partner)
          Cedar Point II Limited Partnership (49.995%; Limited
          Partner)
     CP II Holdings LP, ULC (100%; Shareholder)
      CP II Funding, LP (99.9999%; Limited Partner)
        Cedar Point II Limited Partnership (49.995%; Limited
        Partner)
CP II Holdings GP, Inc. (100%; Shareholder)
 Cedar Point II GP Inc. (50%; Shareholder)
   Cedar Point II Limited Partnership (0.01%; General Partner)
CP II Holdings, LP (99.9999%; Limited Partner)
 CP II Funding GP, LLC (100%; Sole Member)
   CP II Funding GP, ULC (100%; Shareholder)
     CP II Funding, LP (0.0001%; General Partner)
      Cedar Point II Limited Partnership (49.995%; Limited
      Partner)
 CP II Holdings LP, ULC (100%; Shareholder)
   CP II Funding, LP (99.9999%; Limited Partner)
     Cedar Point II Limited Partnership (49.995%; Limited Partner)
East Durham Wind BC Holdings, ULC (100%; Shareholder)
 East Durham Wind Funding GP, LLC (100%; Sole Member)
   East Durham Wind Funding GP, ULC (100%; Shareholder)
     East Durham Wind Funding, LP (0.0001%; General Partner)
      East Durham Wind GP, LLC (100%; Sole Member)
        East Durham Wind GP, ULC (100%; Shareholder)
          East Durham Wind, LP (0.0001%; General Partner)
      East Durham Wind, LP (99.9999%; Limited Partner)
 East Durham Wind Funding, LP (99.9999%; Limited Partner)
   East Durham Wind GP, LLC (100%; Sole Member)
     East Durham Wind GP, ULC (100%; Shareholder)
      East Durham Wind, LP (0.0001%; General Partner)
   East Durham Wind, LP (99.9999%; Limited Partner)
Goshen Wind BC Holdings, ULC (100%; Shareholder)
 Goshen Wind Funding GP, LLC (100%; Sole Member)
   Goshen Wind Funding GP, ULC (100%; Shareholder)
     Goshen Wind Funding, LP (0.0001%; General Partner)
      Goshen Wind GP, LLC (100%; Sole Member)
        Goshen Wind GP, ULC (100%; Shareholder)
          Goshen Wind, LP (0.0001%; General Partner)
      Goshen Wind, LP (99.9999%; Limited Partner)
 Goshen Wind Funding, LP (99.9999%; Limited Partner)
   Goshen Wind GP, LLC (100%; Sole Member)
     Goshen Wind GP, ULC (100%; Shareholder)
      Goshen Wind, LP (0.0001%; General Partner)
   Goshen Wind, LP (99.9999%; Limited Partner)
Kerwood Wind BC Holdings, ULC (100%; Shareholder)
 Kerwood Wind Funding GP, LLC (100%; Sole Member)
```

```
Kerwood Wind Funding GP, ULC (100%; Shareholder)
     Kerwood Wind Funding, LP (0.0001%; General Partner)
      Kerwood Wind GP, LLC (100%; Sole Member)
        Kerwood Wind GP, ULC (100%; Shareholder)
          Kerwood Wind, LP (0.0001%; General Partner)
      Kerwood Wind, LP (99.9999%; Limited Partner)
 Kerwood Wind Funding, LP (99.9999%; Limited Partner)
   Kerwood Wind GP, LLC (100%; Sole Member)
     Kerwood Wind GP, ULC (100%; Shareholder)
      Kerwood Wind, LP (0.0001%; General Partner)
   Kerwood Wind, LP (99.9999%; Limited Partner)
Mount Miller Holdings GP, LLC (100%; Sole Member)
 Mount Miller Holdings GP, ULC (100%; Shareholder)
   Mount Miller Holdings II, LP (0.0001%; General Partner)
     Mount Miller Holdco, LLC (100%; Sole Member)
      Mount Miller Holdco, ULC (100%; Shareholder)
        4263766 Canada Inc. (100%; Shareholder)
        Mount Miller GP, ULC (100%; Shareholder)
          Mount Miller Wind Energy Limited Partnership (0.01%;
          General Partner)
        Mount Miller GP, ULC (100%; Shareholder)
          Mount Miller Wind Energy Limited Partnership (0.01%;
          General Partner)
     Mount Miller Wind Energy Limited Partnership (99.99%; Limited
     Partner)
     Mount Miller Wind Energy Limited Partnership (Limited Partner)
Mount Miller Holdings II, LP (99.9999%; Limited Partner)
 Mount Miller Holdco, LLC (100%; Sole Member)
   Mount Miller Holdco, ULC (100%; Shareholder)
     4263766 Canada Inc. (100%; Shareholder)
     Mount Miller GP, ULC (100%; Shareholder)
      Mount Miller Wind Energy Limited Partnership (0.01%; General
      Partner)
     Mount Miller GP, ULC (100%; Shareholder)
      Mount Miller Wind Energy Limited Partnership (0.01%; General
 Mount Miller Wind Energy Limited Partnership (99.99%; Limited
 Partner)
 Mount Miller Wind Energy Limited Partnership (Limited Partner)
NECD Holdings, LP (99.9999%; Limited Partner)
 NextEra Canada Development, LP (99.9999%; Limited Partner)
NextEra Canada Constructors, LLC (100%; Sole Member)
 NextEra Canada Constructors GP, ULC (100%; Shareholder)
   NextEra Canada Constructors, LP (0.0001%; General Partner)
NextEra Canada Constructors, LP (99.9999%; Limited Partner)
NextEra Canada Development GP, LLC (100%; Sole Member)
 NextEra Canada Development GP, ULC (100%; Shareholder)
   NECD Holdings, LP (0.0001%; General Partner)
     NextEra Canada Development, LP (99.9999%; Limited Partner)
   NextEra Canada Development, LP (0.0001%; General Partner)
NextEra Canadian IP, Inc. (100%; Shareholder)
NextEra Energy Canada Equipment, ULC (100%; Shareholder)
 Fortuna GP, LLC (100%; Sole Member)
   Fortuna GP, ULC (100%; Shareholder)
     Ghost Pine Windfarm, LP (0.01%; General Partner)
```

```
Ghost Pine Windfarm, LP (99.99%; Limited Partner)
 NextEra Energy Canadian Operating Services, Inc. (100%;
 Shareholder)
NextEra Energy Equity Partners, LP (100%; Limited Partner)
 NextEra Energy Operating Partners, LP (0.582603849%; Limited
   NextEra Energy US Partners Holdings, LLC (100%; Sole Member)
     Elk City Wind Holdings, LLC (100%; Sole Member)
     Genesis Purchaser Holdings, LLC (100%; Sole Member)
      Genesis Purchaser, LLC (100%; Sole Member)
        Genesis Solar Funding Holdings, LLC (100%; Sole Member)
          Genesis Solar Funding, LLC (100%; Sole Member)
            Genesis Solar Holdings, LLC (31.5131%; Class B Member)
             Elk City Wind, LLC (100%; Sole Member)
             Genesis Solar, LLC (100%; Sole Member)
               NextEra Desert Center Blythe, LLC (50%; Member)
             Golden Plains Class A Holdings, LLC (100%; Sole Member)
               Golden Plains, LLC (100%; Class A Member)
                 Baldwin Wind Energy, LLC (100%; Sole Member)
                Northern Colorado Wind Energy Center II, LLC (100%;
                 Sole Member)
                  Northern Colorado Interconnect, LLC (12.9%;
                  Member)
                Northern Colorado Wind Energy Center, LLC (100%;
                 Sole Member)
                  Northern Colorado Interconnect, LLC (87.1%;
                  Managing Member)
                 Wilmot Energy Center, LLC (100%; Sole Member)
             Pine Brooke Class A Holdings, LLC (40%; Class C Member)
               Pine Brooke, LLC (100%; Class A Member)
                 Blue Summit III Wind, LLC (100%; Sole Member)
                  Blue Summit Interconnection, LLC (25%; Member)
                Harmony Florida Solar, LLC (100%; Sole Member)
                 Ponderosa Wind, LLC (100%; Sole Member)
                 Saint Solar, LLC (100%; Sole Member)
                 Sanford Airport Solar, LLC (100%; Sole Member)
                 Soldier Creek Wind, LLC (100%; Sole Member)
                 Taylor Creek Solar, LLC (100%; Sole Member)
            Genesis Solar Holdings, LLC (100%; Class A Member)
             Elk City Wind, LLC (100%; Sole Member)
             Genesis Solar, LLC (100%; Sole Member)
               NextEra Desert Center Blythe, LLC (50%; Member)
             Golden Plains Class A Holdings, LLC (100%; Sole Member)
               Golden Plains, LLC (100%; Class A Member)
                 Baldwin Wind Energy, LLC (100%; Sole Member)
                Northern Colorado Wind Energy Center II, LLC (100%;
                 Sole Member)
                  Northern Colorado Interconnect, LLC (12.9%;
                 Northern Colorado Wind Energy Center, LLC (100%;
                 Sole Member)
```

```
Northern Colorado Interconnect, LLC (87.1%;
             Managing Member)
           Wilmot Energy Center, LLC (100%; Sole Member)
        Pine Brooke Class A Holdings, LLC (40%; Class C Member)
          Pine Brooke, LLC (100%; Class A Member)
           Blue Summit III Wind, LLC (100%; Sole Member)
             Blue Summit Interconnection, LLC (25%; Member)
           Harmony Florida Solar, LLC (100%; Sole Member)
           Ponderosa Wind, LLC (100%; Sole Member)
           Saint Solar, LLC (100%; Sole Member)
           Sanford Airport Solar, LLC (100%; Sole Member)
           Soldier Creek Wind, LLC (100%; Sole Member)
           Taylor Creek Solar, LLC (100%; Sole Member)
Mountain Prairie Wind Holdings, LLC (100%; Sole Member)
 Mountain Prairie Wind, LLC (100%; Sole Member)
   Northern Colorado Wind Energy, LLC (100%; Sole Member)
NextEra Energy Partners Acquisitions, LLC (100%; Sole Member)
 Baldwin Wind Holdings, LLC (100%; Sole Member)
   Baldwin Wind, LLC (100%; Sole Member)
 Bayhawk Wind Portfolio, LLC (100%; Sole Member)
   Bayhawk Wind Holdings, LLC (100%; Sole Member)
     Bayhawk Wind, LLC (100%; Class A Member)
      Cedar Bluff Wind, LLC (100%; Sole Member)
      Golden Hills Wind, LLC (100%; Sole Member)
        Golden Hills Interconnection, LLC (67.6%; Managing
        Member)
 Golden Plains Funding, LLC (100%; Sole Member)
 Golden West Wind Holdings, LLC (100%; Sole Member)
   Golden West Power Partners, LLC (100%; Class A Member)
 Javelina Wind Funding, LLC (100%; Sole Member)
   Javelina Wind Energy Holdings, LLC (100%; Class A Member)
     Javelina Wind Energy, LLC (100%; Sole Member)
      Javelina Interconnection, LLC (55%; Managing Member)
 Mammoth Plains Wind Project Holdings, LLC (100%; Sole Member)
   Mammoth Plains Wind Project, LLC (100%; Class A Member)
 Meadowlark Wind Holdings, LLC (100%; Sole Member)
   Meadowlark Wind, LLC (100%; Sole Member)
    FPL Energy Stateline Holdings, L.L.C. (100%; Sole Member)
 NEP Renewables Holdings II, LLC (100%; Sole Member)
   NEP Renewables II, LLC (100% Class A; Managing Member)
     Ashtabula Wind II, LLC (100%; Sole Member)
     Ashtabula Wind III, LLC (100%; Sole Member)
     FPL Energy Vansycle L.L.C. (100%; Sole Member)
     Garden Wind, LLC (100%; Sole Member)
     Perrin Ranch Wind, LLC (100%; Sole Member)
     Rosmar Portfolio, LLC (100%; Sole Member)
      Rosmar Holdings, LLC (100% Class C; Member)
        Marshall Solar, LLC (100%; Sole Member)
        Roswell Solar, LLC (100%; Sole Member)
          Roswell Solar Holdings, LLC (100%; Sole Member)
     SSSS Holdings, LLC (100%; Sole Member)
```

```
Silver State South Solar, LLC (49.99%; Managing Member)
      Silver State Solar Power South, LLC (100%; Sole Member)
   Tuscola Bay Wind, LLC (100%; Sole Member)
   White Oak Energy Holdings, LLC (100%; Sole Member)
     White Oak Energy LLC (100%; Sole Member)
NEP Renewables Holdings, LLC (100%; Sole Member)
 NEP Renewables, LLC (100% Class A; Managing Member)
   Breckinridge Wind Class A Holdings, LLC (100%; Sole Member)
     Breckinridge Wind Project, LLC (100%; Class A Member)
   Carousel Wind Holdings, LLC (100%; Sole Member)
     Carousel Wind Farm, LLC (100%; Class A Member)
   Monarch Wind Holdings, LLC (100%; Sole Member)
     Monarch Wind, LLC (100%; Class A Member)
      Javelina Wind Holdings II, LLC (100%; Sole Member)
        Javelina Wind Energy II, LLC (100%; Sole Member)
          Javelina Interconnection, LLC (45%; Member)
      Rush Springs Wind Energy, LLC (100%; Sole Member)
   Mountain View Solar Holdings, LLC (100%; Sole Member)
     Mountain View Solar, LLC (100%; Sole Member)
   Pacific Plains Wind Class A Holdings, LLC (100%; Sole
   Member)
     Pacific Plains Wind, LLC (100%; Class A Member)
      Cottonwood Wind Project Holdings, LLC (100%; Sole
      Member)
        Cottonwood Wind Project, LLC (100%; Sole Member)
      Golden Hills North Wind, LLC (100%; Sole Member)
        Golden Hills Interconnection, LLC (32.4%; Member)
      NextEra Energy Bluff Point, LLC (100%; Sole Member)
   Palomino Wind Holdings, LLC (100%; Sole Member)
     Palomino Wind, LLC (100%; Class A Member)
      Kingman Wind Energy I, LLC (100%; Sole Member)
      Kingman Wind Energy II, LLC (100%; Sole Member)
      Prairie View Wind Holdings, LLC (100%; Sole Member)
        Ninnescah Wind Energy LLC (100%; Sole Member)
NextEra Desert Sunlight Holdings, LLC (99.8%; Member)
 Desert Sunlight Investment Holdings, LLC (50%; Managing
 Member)
   Desert Sunlight Holdings, LLC (100%; Sole Member)
     Desert Sunlight 250, LLC (100%; Sole Member)
     Desert Sunlight 300, LLC (100%; Sole Member)
Nokota Wind Holdings, LLC (100%; Sole Member)
 Nokota Wind, LLC (100%; Class A Member)
   Brady Wind II, LLC (100%; Sole Member)
     Brady Interconnection, LLC (50%; Member)
   Brady Wind, LLC (100%; Sole Member)
     Brady Interconnection, LLC (50%; Managing Member)
Seiling Wind Investments, LLC (100%; Sole Member)
 Seiling Wind Holdings, LLC (100%; Sole Member)
   Seiling Wind Portfolio, LLC (100%; Class A Member)
     Seiling Wind II, LLC (100%; Sole Member)
      Seiling Wind Interconnection Services, LLC (33%;
      Member)
```

```
Seiling Wind, LLC (100%; Sole Member)
        Seiling Wind Interconnection Services, LLC (67%;
        Managing Member)
NextEra Energy Partners Constructors, LLC (100%; Sole Member)
NextEra Energy Partners Solar Acquisitions, LLC (100%; Sole
Member)
 Adelanto CA II, LLC (100%; Sole Member)
   Adelanto Solar Funding, LLC (50.01%; Member)
     Adelanto Solar Holdings, LLC (100%; Sole Member)
      Adelanto Solar II, LLC (100%; Sole Member)
      Adelanto Solar, LLC (100%; Sole Member)
 McCoy CA II, LLC (100%; Sole Member)
   McCoy Solar Holdings, LLC (50.01%; Member)
     McCoy Solar Funding, LLC (100%; Sole Member)
      McCoy Solar, LLC (100%; Sole Member)
        NextEra Desert Center Blythe, LLC (50%; Member)
NextEra Energy Partners Ventures, LLC (100%; Sole Member)
 NEP DC Holdings, LLC (100%; Sole Member)
   Dos Caminos, LLC (50%; Member)
 NET Holdings Management, LLC (100%; Sole Member)
 NextEra Energy Partners Pipelines Holdings, LLC (100%; Sole
 Member)
   NextEra Energy Partners Pipelines, LLC (100% Class A;
   Managing Member)
    Meade Pipeline Investment Holdings, LLC (100%; Sole Member)
      Meade Pipeline Investment, LLC (100%; Sole Member)
        Meade Pipeline Co LLC (75%; Managing Member)
        Redwood Meade Pipeline, LLC (100%; Sole Member)
          Redwood Midstream, LLC (90%; Managing Member)
           Redwood Meade Midstream MPC, LLC (100%; Sole Member)
             Meade Pipeline Co LLC (15%; Member)
           River Road Interests LLC (100%; Sole Member)
             Meade Pipeline Co LLC (10%; Member)
        Redwood Midstream, LLC (10%; Member)
          Redwood Meade Midstream MPC, LLC (100%; Sole Member)
           Meade Pipeline Co LLC (15%; Member)
          River Road Interests LLC (100%; Sole Member)
           Meade Pipeline Co LLC (10%; Member)
 South Texas Midstream Holdings, LLC (100%; Sole Member)
   South Texas Midstream, LLC (100% Class A; Managing Member)
     NET Midstream, LLC (100%; Sole Member)
      NET General Partners, LLC (100%; Sole Member)
        Eagle Ford Midstream, LP (0.1%; General Partner)
        LaSalle Pipeline, LP (0.1%; General Partner)
        Mission Natural Gas Company, LP (0.1%; General Partner)
        Mission Valley Pipeline Company, LP (0.1%; General
        Partner)
        Monument Pipeline, LP (0.1%; General Partner)
        NET Mexico Pipeline, LP (0.1%; General Partner)
          NET Mexico Pipeline Partners, LLC (90%; Member)
        Red Gate Pipeline, LP (0.1%; General Partner)
        South Shore Pipeline L.P. (0.1%; General Partner)
      NET Pipeline Holdings LLC (100%; Sole Member)
        Eagle Ford Midstream, LP (99.9%; Limited Partner)
```

```
LaSalle Pipeline, LP (99.9%; Limited Partner)
           Mission Natural Gas Company, LP (99.9%; Limited
            Partner)
           Mission Valley Pipeline Company, LP (99.9%; Limited
           Partner)
           Monument Pipeline, LP (99.9%; Limited Partner)
           NET Mexico Pipeline, LP (99.9%; Limited Partner)
             NET Mexico Pipeline Partners, LLC (90%; Member)
           Red Gate Pipeline, LP (99.9%; Limited Partner)
           South Shore Pipeline L.P. (99.9%; Limited Partner)
   Palo Duro Wind Portfolio, LLC (100%; Sole Member)
     Palo Duro Wind Project Holdings, LLC (100%; Sole Member)
      Palo Duro Wind Energy, LLC (100%; Class A Member)
        Palo Duro Wind Interconnection Services, LLC (88%; Managing
        Member)
   Shafter Solar Portfolio, LLC (100%; Sole Member)
     Shafter Solar Holdings, LLC (100%; Sole Member)
      Shafter Solar, LLC (100%; Sole Member)
NextEra Energy Operating Partners, LP (0.582603849%; Limited
Partner)
 NextEra Energy US Partners Holdings, LLC (100%; Sole Member)
   Elk City Wind Holdings, LLC (100%; Sole Member)
   Genesis Purchaser Holdings, LLC (100%; Sole Member)
     Genesis Purchaser, LLC (100%; Sole Member)
      Genesis Solar Funding Holdings, LLC (100%; Sole Member)
        Genesis Solar Funding, LLC (100%; Sole Member)
          Genesis Solar Holdings, LLC (31.5131%; Class B Member)
           Elk City Wind, LLC (100%; Sole Member)
           Genesis Solar, LLC (100%; Sole Member)
             NextEra Desert Center Blythe, LLC (50%; Member)
           Golden Plains Class A Holdings, LLC (100%; Sole Member)
             Golden Plains, LLC (100%; Class A Member)
               Baldwin Wind Energy, LLC (100%; Sole Member)
               Northern Colorado Wind Energy Center II, LLC (100%;
               Sole Member)
                Northern Colorado Interconnect, LLC (12.9%;
                Member)
               Northern Colorado Wind Energy Center, LLC (100%;
               Sole Member)
                Northern Colorado Interconnect, LLC (87.1%;
                Managing Member)
               Wilmot Energy Center, LLC (100%; Sole Member)
           Pine Brooke Class A Holdings, LLC (40%; Class C Member)
             Pine Brooke, LLC (100%; Class A Member)
               Blue Summit III Wind, LLC (100%; Sole Member)
                 Blue Summit Interconnection, LLC (25%; Member)
               Harmony Florida Solar, LLC (100%; Sole Member)
               Ponderosa Wind, LLC (100%; Sole Member)
               Saint Solar, LLC (100%; Sole Member)
               Sanford Airport Solar, LLC (100%; Sole Member)
               Soldier Creek Wind, LLC (100%; Sole Member)
               Taylor Creek Solar, LLC (100%; Sole Member)
```

```
Genesis Solar Holdings, LLC (100%; Class A Member)
        Elk City Wind, LLC (100%; Sole Member)
        Genesis Solar, LLC (100%; Sole Member)
          NextEra Desert Center Blythe, LLC (50%; Member)
        Golden Plains Class A Holdings, LLC (100%; Sole Member)
          Golden Plains, LLC (100%; Class A Member)
           Baldwin Wind Energy, LLC (100%; Sole Member)
           Northern Colorado Wind Energy Center II, LLC (100%;
           Sole Member)
             Northern Colorado Interconnect, LLC (12.9%;
             Member)
           Northern Colorado Wind Energy Center, LLC (100%;
           Sole Member)
             Northern Colorado Interconnect, LLC (87.1%;
             Managing Member)
           Wilmot Energy Center, LLC (100%; Sole Member)
        Pine Brooke Class A Holdings, LLC (40%; Class C Member)
          Pine Brooke, LLC (100%; Class A Member)
           Blue Summit III Wind, LLC (100%; Sole Member)
             Blue Summit Interconnection, LLC (25%; Member)
           Harmony Florida Solar, LLC (100%; Sole Member)
           Ponderosa Wind, LLC (100%; Sole Member)
           Saint Solar, LLC (100%; Sole Member)
           Sanford Airport Solar, LLC (100%; Sole Member)
           Soldier Creek Wind, LLC (100%; Sole Member)
           Taylor Creek Solar, LLC (100%; Sole Member)
Mountain Prairie Wind Holdings, LLC (100%; Sole Member)
 Mountain Prairie Wind, LLC (100%; Sole Member)
   Northern Colorado Wind Energy, LLC (100%; Sole Member)
NextEra Energy Partners Acquisitions, LLC (100%; Sole Member)
 Baldwin Wind Holdings, LLC (100%; Sole Member)
   Baldwin Wind, LLC (100%; Sole Member)
 Bayhawk Wind Portfolio, LLC (100%; Sole Member)
   Bayhawk Wind Holdings, LLC (100%; Sole Member)
     Bayhawk Wind, LLC (100%; Class A Member)
      Cedar Bluff Wind, LLC (100%; Sole Member)
      Golden Hills Wind, LLC (100%; Sole Member)
        Golden Hills Interconnection, LLC (67.6%; Managing
        Member)
 Golden Plains Funding, LLC (100%; Sole Member)
 Golden West Wind Holdings, LLC (100%; Sole Member)
   Golden West Power Partners, LLC (100%; Class A Member)
 Javelina Wind Funding, LLC (100%; Sole Member)
   Javelina Wind Energy Holdings, LLC (100%; Class A Member)
     Javelina Wind Energy, LLC (100%; Sole Member)
      Javelina Interconnection, LLC (55%; Managing Member)
 Mammoth Plains Wind Project Holdings, LLC (100%; Sole Member)
   Mammoth Plains Wind Project, LLC (100%; Class A Member)
 Meadowlark Wind Holdings, LLC (100%; Sole Member)
   Meadowlark Wind, LLC (100%; Sole Member)
```

```
FPL Energy Stateline Holdings, L.L.C. (100%; Sole Member)
NEP Renewables Holdings II, LLC (100%; Sole Member)
 NEP Renewables II, LLC (100% Class A; Managing Member)
   Ashtabula Wind II, LLC (100%; Sole Member)
   Ashtabula Wind III, LLC (100%; Sole Member)
   FPL Energy Vansycle L.L.C. (100%; Sole Member)
   Garden Wind, LLC (100%; Sole Member)
   Perrin Ranch Wind, LLC (100%; Sole Member)
   Rosmar Portfolio, LLC (100%; Sole Member)
     Rosmar Holdings, LLC (100% Class C; Member)
      Marshall Solar, LLC (100%; Sole Member)
      Roswell Solar, LLC (100%; Sole Member)
        Roswell Solar Holdings, LLC (100%; Sole Member)
   SSSS Holdings, LLC (100%; Sole Member)
     Silver State South Solar, LLC (49.99%; Managing Member)
      Silver State Solar Power South, LLC (100%; Sole Member)
   Tuscola Bay Wind, LLC (100%; Sole Member)
   White Oak Energy Holdings, LLC (100%; Sole Member)
     White Oak Energy LLC (100%; Sole Member)
NEP Renewables Holdings, LLC (100%; Sole Member)
 NEP Renewables, LLC (100% Class A; Managing Member)
   Breckinridge Wind Class A Holdings, LLC (100%; Sole Member)
     Breckinridge Wind Project, LLC (100%; Class A Member)
   Carousel Wind Holdings, LLC (100%; Sole Member)
     Carousel Wind Farm, LLC (100%; Class A Member)
   Monarch Wind Holdings, LLC (100%; Sole Member)
     Monarch Wind, LLC (100%; Class A Member)
      Javelina Wind Holdings II, LLC (100%; Sole Member)
        Javelina Wind Energy II, LLC (100%; Sole Member)
          Javelina Interconnection, LLC (45%; Member)
      Rush Springs Wind Energy, LLC (100%; Sole Member)
   Mountain View Solar Holdings, LLC (100%; Sole Member)
     Mountain View Solar, LLC (100%; Sole Member)
   Pacific Plains Wind Class A Holdings, LLC (100%; Sole
   Member)
     Pacific Plains Wind, LLC (100%; Class A Member)
      Cottonwood Wind Project Holdings, LLC (100%; Sole
        Cottonwood Wind Project, LLC (100%; Sole Member)
      Golden Hills North Wind, LLC (100%; Sole Member)
        Golden Hills Interconnection, LLC (32.4%; Member)
      NextEra Energy Bluff Point, LLC (100%; Sole Member)
   Palomino Wind Holdings, LLC (100%; Sole Member)
     Palomino Wind, LLC (100%; Class A Member)
      Kingman Wind Energy I, LLC (100%; Sole Member)
      Kingman Wind Energy II, LLC (100%; Sole Member)
      Prairie View Wind Holdings, LLC (100%; Sole Member)
        Ninnescah Wind Energy LLC (100%; Sole Member)
NextEra Desert Sunlight Holdings, LLC (99.8%; Member)
 Desert Sunlight Investment Holdings, LLC (50%; Managing
   Desert Sunlight Holdings, LLC (100%; Sole Member)
```

```
Desert Sunlight 250, LLC (100%; Sole Member)
      Desert Sunlight 300, LLC (100%; Sole Member)
 Nokota Wind Holdings, LLC (100%; Sole Member)
   Nokota Wind, LLC (100%; Class A Member)
     Brady Wind II, LLC (100%; Sole Member)
      Brady Interconnection, LLC (50%; Member)
     Brady Wind, LLC (100%; Sole Member)
      Brady Interconnection, LLC (50%; Managing Member)
 Seiling Wind Investments, LLC (100%; Sole Member)
   Seiling Wind Holdings, LLC (100%; Sole Member)
     Seiling Wind Portfolio, LLC (100%; Class A Member)
      Seiling Wind II, LLC (100%; Sole Member)
        Seiling Wind Interconnection Services, LLC (33%;
        Member)
      Seiling Wind, LLC (100%; Sole Member)
        Seiling Wind Interconnection Services, LLC (67%;
        Managing Member)
NextEra Energy Partners Constructors, LLC (100%; Sole Member)
NextEra Energy Partners Solar Acquisitions, LLC (100%; Sole
 Adelanto CA II, LLC (100%; Sole Member)
   Adelanto Solar Funding, LLC (50.01%; Member)
     Adelanto Solar Holdings, LLC (100%; Sole Member)
      Adelanto Solar II, LLC (100%; Sole Member)
      Adelanto Solar, LLC (100%; Sole Member)
 McCoy CA II, LLC (100%; Sole Member)
   McCoy Solar Holdings, LLC (50.01%; Member)
     McCoy Solar Funding, LLC (100%; Sole Member)
      McCoy Solar, LLC (100%; Sole Member)
        NextEra Desert Center Blythe, LLC (50%; Member)
NextEra Energy Partners Ventures, LLC (100%; Sole Member)
 NEP DC Holdings, LLC (100%; Sole Member)
   Dos Caminos, LLC (50%; Member)
 NET Holdings Management, LLC (100%; Sole Member)
 NextEra Energy Partners Pipelines Holdings, LLC (100%; Sole
 Member)
   NextEra Energy Partners Pipelines, LLC (100% Class A;
   Managing Member)
     Meade Pipeline Investment Holdings, LLC (100%; Sole Member)
      Meade Pipeline Investment, LLC (100%; Sole Member)
        Meade Pipeline Co LLC (75%; Managing Member)
        Redwood Meade Pipeline, LLC (100%; Sole Member)
          Redwood Midstream, LLC (90%; Managing Member)
           Redwood Meade Midstream MPC, LLC (100%; Sole Member)
             Meade Pipeline Co LLC (15%; Member)
           River Road Interests LLC (100%; Sole Member)
             Meade Pipeline Co LLC (10%; Member)
        Redwood Midstream, LLC (10%; Member)
          Redwood Meade Midstream MPC, LLC (100%; Sole Member)
           Meade Pipeline Co LLC (15%; Member)
          River Road Interests LLC (100%; Sole Member)
           Meade Pipeline Co LLC (10%; Member)
 South Texas Midstream Holdings, LLC (100%; Sole Member)
   South Texas Midstream, LLC (100% Class A; Managing Member)
```

```
NET Midstream, LLC (100%; Sole Member)
          NET General Partners, LLC (100%; Sole Member)
           Eagle Ford Midstream, LP (0.1%; General Partner)
           LaSalle Pipeline, LP (0.1%; General Partner)
           Mission Natural Gas Company, LP (0.1%; General Partner)
           Mission Valley Pipeline Company, LP (0.1%; General
           Partner)
           Monument Pipeline, LP (0.1%; General Partner)
           NET Mexico Pipeline, LP (0.1%; General Partner)
             NET Mexico Pipeline Partners, LLC (90%; Member)
           Red Gate Pipeline, LP (0.1%; General Partner)
           South Shore Pipeline L.P. (0.1%; General Partner)
          NET Pipeline Holdings LLC (100%; Sole Member)
           Eagle Ford Midstream, LP (99.9%; Limited Partner)
           LaSalle Pipeline, LP (99.9%; Limited Partner)
           Mission Natural Gas Company, LP (99.9%; Limited
           Mission Valley Pipeline Company, LP (99.9%; Limited
           Partner)
           Monument Pipeline, LP (99.9%; Limited Partner)
           NET Mexico Pipeline, LP (99.9%; Limited Partner)
             NET Mexico Pipeline Partners, LLC (90%; Member)
           Red Gate Pipeline, LP (99.9%; Limited Partner)
           South Shore Pipeline L.P. (99.9%; Limited Partner)
   Palo Duro Wind Portfolio, LLC (100%; Sole Member)
     Palo Duro Wind Project Holdings, LLC (100%; Sole Member)
      Palo Duro Wind Energy, LLC (100%; Class A Member)
        Palo Duro Wind Interconnection Services, LLC (88%; Managing
        Member)
   Shafter Solar Portfolio, LLC (100%; Sole Member)
     Shafter Solar Holdings, LLC (100%; Sole Member)
      Shafter Solar, LLC (100%; Sole Member)
NextEra Energy Operating Partners, LP (59.09933442%; Limited
Partner)
 NextEra Energy US Partners Holdings, LLC (100%; Sole Member)
   Elk City Wind Holdings, LLC (100%; Sole Member)
   Genesis Purchaser Holdings, LLC (100%; Sole Member)
     Genesis Purchaser, LLC (100%; Sole Member)
      Genesis Solar Funding Holdings, LLC (100%; Sole Member)
        Genesis Solar Funding, LLC (100%; Sole Member)
          Genesis Solar Holdings, LLC (31.5131%; Class B Member)
           Elk City Wind, LLC (100%; Sole Member)
           Genesis Solar, LLC (100%; Sole Member)
             NextEra Desert Center Blythe, LLC (50%; Member)
           Golden Plains Class A Holdings, LLC (100%; Sole Member)
             Golden Plains, LLC (100%; Class A Member)
               Baldwin Wind Energy, LLC (100%; Sole Member)
               Northern Colorado Wind Energy Center II, LLC (100%;
               Sole Member)
                Northern Colorado Interconnect, LLC (12.9%;
                Member)
               Northern Colorado Wind Energy Center, LLC (100%;
               Sole Member)
```

```
Northern Colorado Interconnect, LLC (87.1%;
             Managing Member)
           Wilmot Energy Center, LLC (100%; Sole Member)
        Pine Brooke Class A Holdings, LLC (40%; Class C Member)
          Pine Brooke, LLC (100%; Class A Member)
           Blue Summit III Wind, LLC (100%; Sole Member)
             Blue Summit Interconnection, LLC (25%; Member)
           Harmony Florida Solar, LLC (100%; Sole Member)
           Ponderosa Wind, LLC (100%; Sole Member)
           Saint Solar, LLC (100%; Sole Member)
           Sanford Airport Solar, LLC (100%; Sole Member)
           Soldier Creek Wind, LLC (100%; Sole Member)
           Taylor Creek Solar, LLC (100%; Sole Member)
      Genesis Solar Holdings, LLC (100%; Class A Member)
        Elk City Wind, LLC (100%; Sole Member)
        Genesis Solar, LLC (100%; Sole Member)
          NextEra Desert Center Blythe, LLC (50%; Member)
        Golden Plains Class A Holdings, LLC (100%; Sole Member)
          Golden Plains, LLC (100%; Class A Member)
           Baldwin Wind Energy, LLC (100%; Sole Member)
           Northern Colorado Wind Energy Center II, LLC (100%;
           Sole Member)
             Northern Colorado Interconnect, LLC (12.9%;
             Member)
           Northern Colorado Wind Energy Center, LLC (100%;
           Sole Member)
             Northern Colorado Interconnect, LLC (87.1%;
             Managing Member)
           Wilmot Energy Center, LLC (100%; Sole Member)
        Pine Brooke Class A Holdings, LLC (40%; Class C Member)
          Pine Brooke, LLC (100%; Class A Member)
           Blue Summit III Wind, LLC (100%; Sole Member)
             Blue Summit Interconnection, LLC (25%; Member)
           Harmony Florida Solar, LLC (100%; Sole Member)
           Ponderosa Wind, LLC (100%; Sole Member)
           Saint Solar, LLC (100%; Sole Member)
           Sanford Airport Solar, LLC (100%; Sole Member)
           Soldier Creek Wind, LLC (100%; Sole Member)
           Taylor Creek Solar, LLC (100%; Sole Member)
Mountain Prairie Wind Holdings, LLC (100%; Sole Member)
 Mountain Prairie Wind, LLC (100%; Sole Member)
   Northern Colorado Wind Energy, LLC (100%; Sole Member)
NextEra Energy Partners Acquisitions, LLC (100%; Sole Member)
 Baldwin Wind Holdings, LLC (100%; Sole Member)
   Baldwin Wind, LLC (100%; Sole Member)
 Bayhawk Wind Portfolio, LLC (100%; Sole Member)
   Bayhawk Wind Holdings, LLC (100%; Sole Member)
     Bayhawk Wind, LLC (100%; Class A Member)
      Cedar Bluff Wind, LLC (100%; Sole Member)
      Golden Hills Wind, LLC (100%; Sole Member)
        Golden Hills Interconnection, LLC (67.6%; Managing
        Member)
```

```
Golden Plains Funding, LLC (100%; Sole Member)
Golden West Wind Holdings, LLC (100%; Sole Member)
 Golden West Power Partners, LLC (100%; Class A Member)
Javelina Wind Funding, LLC (100%; Sole Member)
 Javelina Wind Energy Holdings, LLC (100%; Class A Member)
   Javelina Wind Energy, LLC (100%; Sole Member)
     Javelina Interconnection, LLC (55%; Managing Member)
Mammoth Plains Wind Project Holdings, LLC (100%; Sole Member)
 Mammoth Plains Wind Project, LLC (100%; Class A Member)
Meadowlark Wind Holdings, LLC (100%; Sole Member)
 Meadowlark Wind, LLC (100%; Sole Member)
   FPL Energy Stateline Holdings, L.L.C. (100%; Sole Member)
NEP Renewables Holdings II, LLC (100%; Sole Member)
 NEP Renewables II, LLC (100% Class A; Managing Member)
   Ashtabula Wind II, LLC (100%; Sole Member)
   Ashtabula Wind III, LLC (100%; Sole Member)
   FPL Energy Vansycle L.L.C. (100%; Sole Member)
   Garden Wind, LLC (100%; Sole Member)
   Perrin Ranch Wind, LLC (100%; Sole Member)
   Rosmar Portfolio, LLC (100%; Sole Member)
     Rosmar Holdings, LLC (100% Class C; Member)
      Marshall Solar, LLC (100%; Sole Member)
      Roswell Solar, LLC (100%; Sole Member)
        Roswell Solar Holdings, LLC (100%; Sole Member)
   SSSS Holdings, LLC (100%; Sole Member)
     Silver State South Solar, LLC (49.99%; Managing Member)
      Silver State Solar Power South, LLC (100%; Sole Member)
   Tuscola Bay Wind, LLC (100%; Sole Member)
   White Oak Energy Holdings, LLC (100%; Sole Member)
     White Oak Energy LLC (100%; Sole Member)
NEP Renewables Holdings, LLC (100%; Sole Member)
 NEP Renewables, LLC (100% Class A; Managing Member)
   Breckinridge Wind Class A Holdings, LLC (100%; Sole Member)
     Breckinridge Wind Project, LLC (100%; Class A Member)
   Carousel Wind Holdings, LLC (100%; Sole Member)
     Carousel Wind Farm, LLC (100%; Class A Member)
   Monarch Wind Holdings, LLC (100%; Sole Member)
     Monarch Wind, LLC (100%; Class A Member)
      Javelina Wind Holdings II, LLC (100%; Sole Member)
        Javelina Wind Energy II, LLC (100%; Sole Member)
          Javelina Interconnection, LLC (45%; Member)
      Rush Springs Wind Energy, LLC (100%; Sole Member)
   Mountain View Solar Holdings, LLC (100%; Sole Member)
     Mountain View Solar, LLC (100%; Sole Member)
   Pacific Plains Wind Class A Holdings, LLC (100%; Sole
   Member)
     Pacific Plains Wind, LLC (100%; Class A Member)
      Cottonwood Wind Project Holdings, LLC (100%; Sole
      Member)
        Cottonwood Wind Project, LLC (100%; Sole Member)
```

```
Golden Hills North Wind, LLC (100%; Sole Member)
          Golden Hills Interconnection, LLC (32.4%; Member)
        NextEra Energy Bluff Point, LLC (100%; Sole Member)
     Palomino Wind Holdings, LLC (100%; Sole Member)
      Palomino Wind, LLC (100%; Class A Member)
        Kingman Wind Energy I, LLC (100%; Sole Member)
        Kingman Wind Energy II, LLC (100%; Sole Member)
        Prairie View Wind Holdings, LLC (100%; Sole Member)
          Ninnescah Wind Energy LLC (100%; Sole Member)
 NextEra Desert Sunlight Holdings, LLC (99.8%; Member)
   Desert Sunlight Investment Holdings, LLC (50%; Managing
   Member)
     Desert Sunlight Holdings, LLC (100%; Sole Member)
      Desert Sunlight 250, LLC (100%; Sole Member)
      Desert Sunlight 300, LLC (100%; Sole Member)
 Nokota Wind Holdings, LLC (100%; Sole Member)
   Nokota Wind, LLC (100%; Class A Member)
     Brady Wind II, LLC (100%; Sole Member)
      Brady Interconnection, LLC (50%; Member)
     Brady Wind, LLC (100%; Sole Member)
      Brady Interconnection, LLC (50%; Managing Member)
 Seiling Wind Investments, LLC (100%; Sole Member)
   Seiling Wind Holdings, LLC (100%; Sole Member)
     Seiling Wind Portfolio, LLC (100%; Class A Member)
      Seiling Wind II, LLC (100%; Sole Member)
        Seiling Wind Interconnection Services, LLC (33%;
        Member)
      Seiling Wind, LLC (100%; Sole Member)
        Seiling Wind Interconnection Services, LLC (67%;
        Managing Member)
NextEra Energy Partners Constructors, LLC (100%; Sole Member)
NextEra Energy Partners Solar Acquisitions, LLC (100%; Sole
Member)
 Adelanto CA II, LLC (100%; Sole Member)
   Adelanto Solar Funding, LLC (50.01%; Member)
     Adelanto Solar Holdings, LLC (100%; Sole Member)
      Adelanto Solar II, LLC (100%; Sole Member)
      Adelanto Solar, LLC (100%; Sole Member)
 McCoy CA II, LLC (100%; Sole Member)
   McCoy Solar Holdings, LLC (50.01%; Member)
     McCoy Solar Funding, LLC (100%; Sole Member)
      McCoy Solar, LLC (100%; Sole Member)
        NextEra Desert Center Blythe, LLC (50%; Member)
NextEra Energy Partners Ventures, LLC (100%; Sole Member)
 NEP DC Holdings, LLC (100%; Sole Member)
   Dos Caminos, LLC (50%; Member)
 NET Holdings Management, LLC (100%; Sole Member)
 NextEra Energy Partners Pipelines Holdings, LLC (100%; Sole
 Member)
   NextEra Energy Partners Pipelines, LLC (100% Class A;
   Managing Member)
    Meade Pipeline Investment Holdings, LLC (100%; Sole Member)
      Meade Pipeline Investment, LLC (100%; Sole Member)
        Meade Pipeline Co LLC (75%; Managing Member)
```

```
Redwood Meade Pipeline, LLC (100%; Sole Member)
             Redwood Midstream, LLC (90%; Managing Member)
               Redwood Meade Midstream MPC, LLC (100%; Sole Member)
                Meade Pipeline Co LLC (15%; Member)
               River Road Interests LLC (100%; Sole Member)
                 Meade Pipeline Co LLC (10%; Member)
           Redwood Midstream, LLC (10%; Member)
             Redwood Meade Midstream MPC, LLC (100%; Sole Member)
               Meade Pipeline Co LLC (15%; Member)
             River Road Interests LLC (100%; Sole Member)
               Meade Pipeline Co LLC (10%; Member)
     South Texas Midstream Holdings, LLC (100%; Sole Member)
      South Texas Midstream, LLC (100% Class A; Managing Member)
        NET Midstream, LLC (100%; Sole Member)
          NET General Partners, LLC (100%; Sole Member)
           Eagle Ford Midstream, LP (0.1%; General Partner)
           LaSalle Pipeline, LP (0.1%; General Partner)
           Mission Natural Gas Company, LP (0.1%; General Partner)
           Mission Valley Pipeline Company, LP (0.1%; General
           Partner)
           Monument Pipeline, LP (0.1%; General Partner)
           NET Mexico Pipeline, LP (0.1%; General Partner)
             NET Mexico Pipeline Partners, LLC (90%; Member)
           Red Gate Pipeline, LP (0.1%; General Partner)
            South Shore Pipeline L.P. (0.1%; General Partner)
          NET Pipeline Holdings LLC (100%; Sole Member)
           Eagle Ford Midstream, LP (99.9%; Limited Partner)
           LaSalle Pipeline, LP (99.9%; Limited Partner)
           Mission Natural Gas Company, LP (99.9%; Limited
           Partner)
           Mission Valley Pipeline Company, LP (99.9%; Limited
           Partner)
           Monument Pipeline, LP (99.9%; Limited Partner)
           NET Mexico Pipeline, LP (99.9%; Limited Partner)
             NET Mexico Pipeline Partners, LLC (90%; Member)
           Red Gate Pipeline, LP (99.9%; Limited Partner)
           South Shore Pipeline L.P. (99.9%; Limited Partner)
   Palo Duro Wind Portfolio, LLC (100%; Sole Member)
     Palo Duro Wind Project Holdings, LLC (100%; Sole Member)
      Palo Duro Wind Energy, LLC (100%; Class A Member)
        Palo Duro Wind Interconnection Services, LLC (88%; Managing
        Member)
   Shafter Solar Portfolio, LLC (100%; Sole Member)
     Shafter Solar Holdings, LLC (100%; Sole Member)
      Shafter Solar, LLC (100%; Sole Member)
NextEra Energy Partners, LP (59.09933442%; Limited Partner)
 NextEra Energy Operating Partners GP, LLC (100%; Sole Member)
   NextEra Energy Operating Partners, LP (100%; General Partner)
     NextEra Energy US Partners Holdings, LLC (100%; Sole Member)
      Elk City Wind Holdings, LLC (100%; Sole Member)
      Genesis Purchaser Holdings, LLC (100%; Sole Member)
        Genesis Purchaser, LLC (100%; Sole Member)
          Genesis Solar Funding Holdings, LLC (100%; Sole Member)
           Genesis Solar Funding, LLC (100%; Sole Member)
```

```
Genesis Solar Holdings, LLC (31.5131%; Class B Member)
 Elk City Wind, LLC (100%; Sole Member)
 Genesis Solar, LLC (100%; Sole Member)
   NextEra Desert Center Blythe, LLC (50%; Member)
 Golden Plains Class A Holdings, LLC (100%; Sole
 Member)
   Golden Plains, LLC (100%; Class A Member)
     Baldwin Wind Energy, LLC (100%; Sole Member)
     Northern Colorado Wind Energy Center II, LLC
     (100%; Sole Member)
      Northern Colorado Interconnect, LLC (12.9%;
      Member)
     Northern Colorado Wind Energy Center, LLC (100%;
     Sole Member)
      Northern Colorado Interconnect, LLC (87.1%;
      Managing Member)
     Wilmot Energy Center, LLC (100%; Sole Member)
 Pine Brooke Class A Holdings, LLC (40%; Class C
 Member)
   Pine Brooke, LLC (100%; Class A Member)
     Blue Summit III Wind, LLC (100%; Sole Member)
      Blue Summit Interconnection, LLC (25%; Member)
     Harmony Florida Solar, LLC (100%; Sole Member)
     Ponderosa Wind, LLC (100%; Sole Member)
     Saint Solar, LLC (100%; Sole Member)
     Sanford Airport Solar, LLC (100%; Sole Member)
     Soldier Creek Wind, LLC (100%; Sole Member)
     Taylor Creek Solar, LLC (100%; Sole Member)
Genesis Solar Holdings, LLC (100%; Class A Member)
 Elk City Wind, LLC (100%; Sole Member)
 Genesis Solar, LLC (100%; Sole Member)
   NextEra Desert Center Blythe, LLC (50%; Member)
 Golden Plains Class A Holdings, LLC (100%; Sole
   Golden Plains, LLC (100%; Class A Member)
     Baldwin Wind Energy, LLC (100%; Sole Member)
     Northern Colorado Wind Energy Center II, LLC
     (100%; Sole Member)
      Northern Colorado Interconnect, LLC (12.9%;
     Northern Colorado Wind Energy Center, LLC (100%;
     Sole Member)
      Northern Colorado Interconnect, LLC (87.1%;
      Managing Member)
     Wilmot Energy Center, LLC (100%; Sole Member)
 Pine Brooke Class A Holdings, LLC (40%; Class C
 Member)
   Pine Brooke, LLC (100%; Class A Member)
     Blue Summit III Wind, LLC (100%; Sole Member)
      Blue Summit Interconnection, LLC (25%; Member)
     Harmony Florida Solar, LLC (100%; Sole Member)
     Ponderosa Wind, LLC (100%; Sole Member)
     Saint Solar, LLC (100%; Sole Member)
     Sanford Airport Solar, LLC (100%; Sole Member)
```

```
Soldier Creek Wind, LLC (100%; Sole Member)
           Taylor Creek Solar, LLC (100%; Sole Member)
Mountain Prairie Wind Holdings, LLC (100%; Sole Member)
 Mountain Prairie Wind, LLC (100%; Sole Member)
   Northern Colorado Wind Energy, LLC (100%; Sole Member)
NextEra Energy Partners Acquisitions, LLC (100%; Sole
Member)
 Baldwin Wind Holdings, LLC (100%; Sole Member)
   Baldwin Wind, LLC (100%; Sole Member)
 Bayhawk Wind Portfolio, LLC (100%; Sole Member)
   Bayhawk Wind Holdings, LLC (100%; Sole Member)
     Bayhawk Wind, LLC (100%; Class A Member)
      Cedar Bluff Wind, LLC (100%; Sole Member)
      Golden Hills Wind, LLC (100%; Sole Member)
        Golden Hills Interconnection, LLC (67.6%; Managing
        Member)
 Golden Plains Funding, LLC (100%; Sole Member)
 Golden West Wind Holdings, LLC (100%; Sole Member)
   Golden West Power Partners, LLC (100%; Class A Member)
 Javelina Wind Funding, LLC (100%; Sole Member)
   Javelina Wind Energy Holdings, LLC (100%; Class A Member)
     Javelina Wind Energy, LLC (100%; Sole Member)
      Javelina Interconnection, LLC (55%; Managing Member)
 Mammoth Plains Wind Project Holdings, LLC (100%; Sole
 Member)
   Mammoth Plains Wind Project, LLC (100%; Class A Member)
 Meadowlark Wind Holdings, LLC (100%; Sole Member)
   Meadowlark Wind, LLC (100%; Sole Member)
     FPL Energy Stateline Holdings, L.L.C. (100%; Sole
     Member)
 NEP Renewables Holdings II, LLC (100%; Sole Member)
   NEP Renewables II, LLC (100% Class A; Managing Member)
     Ashtabula Wind II, LLC (100%; Sole Member)
     Ashtabula Wind III, LLC (100%; Sole Member)
     FPL Energy Vansycle L.L.C. (100%; Sole Member)
     Garden Wind, LLC (100%; Sole Member)
     Perrin Ranch Wind, LLC (100%; Sole Member)
     Rosmar Portfolio, LLC (100%; Sole Member)
      Rosmar Holdings, LLC (100% Class C; Member)
        Marshall Solar, LLC (100%; Sole Member)
        Roswell Solar, LLC (100%; Sole Member)
          Roswell Solar Holdings, LLC (100%; Sole Member)
     SSSS Holdings, LLC (100%; Sole Member)
       Silver State South Solar, LLC (49.99%; Managing
      Member)
        Silver State Solar Power South, LLC (100%; Sole
        Member)
     Tuscola Bay Wind, LLC (100%; Sole Member)
     White Oak Energy Holdings, LLC (100%; Sole Member)
      White Oak Energy LLC (100%; Sole Member)
 NEP Renewables Holdings, LLC (100%; Sole Member)
   NEP Renewables, LLC (100% Class A; Managing Member)
```

```
Breckinridge Wind Class A Holdings, LLC (100%; Sole
     Member)
      Breckinridge Wind Project, LLC (100%; Class A Tax
      Equity Member)
     Carousel Wind Holdings, LLC (100%; Sole Member)
      Carousel Wind Farm, LLC (100%; Class A Member)
    Monarch Wind Holdings, LLC (100%; Sole Member)
      Monarch Wind, LLC (100%; Class A Member)
        Javelina Wind Holdings II, LLC (100%; Sole Member)
          Javelina Wind Energy II, LLC (100%; Sole Member)
           Javelina Interconnection, LLC (45%; Member)
        Rush Springs Wind Energy, LLC (100%; Sole Member)
    Mountain View Solar Holdings, LLC (100%; Sole Member)
      Mountain View Solar, LLC (100%; Sole Member)
     Pacific Plains Wind Class A Holdings, LLC (100%; Sole
      Pacific Plains Wind, LLC (100%; Class A Member)
        Cottonwood Wind Project Holdings, LLC (100%; Sole
        Member)
          Cottonwood Wind Project, LLC (100%; Sole Member)
        Golden Hills North Wind, LLC (100%; Sole Member)
          Golden Hills Interconnection, LLC (32.4%; Member)
        NextEra Energy Bluff Point, LLC (100%; Sole Member)
     Palomino Wind Holdings, LLC (100%; Sole Member)
      Palomino Wind, LLC (100%; Class A Member)
        Kingman Wind Energy I, LLC (100%; Sole Member)
        Kingman Wind Energy II, LLC (100%; Sole Member)
        Prairie View Wind Holdings, LLC (100%; Sole Member)
          Ninnescah Wind Energy LLC (100%; Sole Member)
 NextEra Desert Sunlight Holdings, LLC (99.8%; Member)
   Desert Sunlight Investment Holdings, LLC (50%; Managing
   Member)
     Desert Sunlight Holdings, LLC (100%; Sole Member)
      Desert Sunlight 250, LLC (100%; Sole Member)
      Desert Sunlight 300, LLC (100%; Sole Member)
 Nokota Wind Holdings, LLC (100%; Sole Member)
   Nokota Wind, LLC (100%; Class A Member)
     Brady Wind II, LLC (100%; Sole Member)
      Brady Interconnection, LLC (50%; Member)
     Brady Wind, LLC (100%; Sole Member)
      Brady Interconnection, LLC (50%; Managing Member)
 Seiling Wind Investments, LLC (100%; Sole Member)
   Seiling Wind Holdings, LLC (100%; Sole Member)
     Seiling Wind Portfolio, LLC (100%; Class A Member)
      Seiling Wind II, LLC (100%; Sole Member)
        Seiling Wind Interconnection Services, LLC (33%;
        Member)
      Seiling Wind, LLC (100%; Sole Member)
        Seiling Wind Interconnection Services, LLC (67%;
        Managing Member)
NextEra Energy Partners Constructors, LLC (100%; Sole
Member)
```

```
NextEra Energy Partners Solar Acquisitions, LLC (100%; Sole
Member)
 Adelanto CA II, LLC (100%; Sole Member)
   Adelanto Solar Funding, LLC (50.01%; Member)
     Adelanto Solar Holdings, LLC (100%; Sole Member)
      Adelanto Solar II, LLC (100%; Sole Member)
      Adelanto Solar, LLC (100%; Sole Member)
 McCoy CA II, LLC (100%; Sole Member)
   McCoy Solar Holdings, LLC (50.01%; Member)
     McCoy Solar Funding, LLC (100%; Sole Member)
      McCoy Solar, LLC (100%; Sole Member)
        NextEra Desert Center Blythe, LLC (50%; Member)
NextEra Energy Partners Ventures, LLC (100%; Sole Member)
 NEP DC Holdings, LLC (100%; Sole Member)
   Dos Caminos, LLC (50%; Member)
 NET Holdings Management, LLC (100%; Sole Member)
 NextEra Energy Partners Pipelines Holdings, LLC (100%; Sole
 Member)
   NextEra Energy Partners Pipelines, LLC (100% Class A;
   Managing Member)
     Meade Pipeline Investment Holdings, LLC (100%; Sole
     Member)
      Meade Pipeline Investment, LLC (100%; Sole Member)
        Meade Pipeline Co LLC (75%; Managing Member)
        Redwood Meade Pipeline, LLC (100%; Sole Member)
          Redwood Midstream, LLC (90%; Managing Member)
           Redwood Meade Midstream MPC, LLC (100%; Sole
           Member)
             Meade Pipeline Co LLC (15%; Member)
           River Road Interests LLC (100%; Sole Member)
             Meade Pipeline Co LLC (10%; Member)
        Redwood Midstream, LLC (10%; Member)
          Redwood Meade Midstream MPC, LLC (100%; Sole
          Member)
           Meade Pipeline Co LLC (15%; Member)
          River Road Interests LLC (100%; Sole Member)
           Meade Pipeline Co LLC (10%; Member)
 South Texas Midstream Holdings, LLC (100%; Sole Member)
   South Texas Midstream, LLC (100% Class A; Managing
     NET Midstream, LLC (100%; Sole Member)
      NET General Partners, LLC (100%; Sole Member)
        Eagle Ford Midstream, LP (0.1%; General Partner)
        LaSalle Pipeline, LP (0.1%; General Partner)
        Mission Natural Gas Company, LP (0.1%; General
        Partner)
        Mission Valley Pipeline Company, LP (0.1%; General
        Partner)
        Monument Pipeline, LP (0.1%; General Partner)
        NET Mexico Pipeline, LP (0.1%; General Partner)
          NET Mexico Pipeline Partners, LLC (90%; Member)
        Red Gate Pipeline, LP (0.1%; General Partner)
        South Shore Pipeline L.P. (0.1%; General Partner)
      NET Pipeline Holdings LLC (100%; Sole Member)
        Eagle Ford Midstream, LP (99.9%; Limited Partner)
        LaSalle Pipeline, LP (99.9%; Limited Partner)
```

```
Mission Natural Gas Company, LP (99.9%; Limited
             Partner)
             Mission Valley Pipeline Company, LP (99.9%; Limited
             Partner)
             Monument Pipeline, LP (99.9%; Limited Partner)
             NET Mexico Pipeline, LP (99.9%; Limited Partner)
               NET Mexico Pipeline Partners, LLC (90%; Member)
             Red Gate Pipeline, LP (99.9%; Limited Partner)
             South Shore Pipeline L.P. (99.9%; Limited Partner)
     Palo Duro Wind Portfolio, LLC (100%; Sole Member)
      Palo Duro Wind Project Holdings, LLC (100%; Sole Member)
        Palo Duro Wind Energy, LLC (100%; Class A Member)
          Palo Duro Wind Interconnection Services, LLC (88%;
          Managing Member)
     Shafter Solar Portfolio, LLC (100%; Sole Member)
      Shafter Solar Holdings, LLC (100%; Sole Member)
        Shafter Solar, LLC (100%; Sole Member)
NextEra Energy Operating Partners, LP (Limited Partner)
 NextEra Energy US Partners Holdings, LLC (100%; Sole Member)
   Elk City Wind Holdings, LLC (100%; Sole Member)
   Genesis Purchaser Holdings, LLC (100%; Sole Member)
     Genesis Purchaser, LLC (100%; Sole Member)
      Genesis Solar Funding Holdings, LLC (100%; Sole Member)
        Genesis Solar Funding, LLC (100%; Sole Member)
          Genesis Solar Holdings, LLC (31.5131%; Class B Member)
           Elk City Wind, LLC (100%; Sole Member)
           Genesis Solar, LLC (100%; Sole Member)
             NextEra Desert Center Blythe, LLC (50%; Member)
           Golden Plains Class A Holdings, LLC (100%; Sole
             Golden Plains, LLC (100%; Class A Member)
               Baldwin Wind Energy, LLC (100%; Sole Member)
               Northern Colorado Wind Energy Center II, LLC
               (100%; Sole Member)
                 Northern Colorado Interconnect, LLC (12.9%;
               Northern Colorado Wind Energy Center, LLC (100%;
               Sole Member)
                 Northern Colorado Interconnect, LLC (87.1%;
                 Managing Member)
               Wilmot Energy Center, LLC (100%; Sole Member)
           Pine Brooke Class A Holdings, LLC (40%; Class C
           Member)
             Pine Brooke, LLC (100%; Class A Member)
               Blue Summit III Wind, LLC (100%; Sole Member)
                 Blue Summit Interconnection, LLC (25%; Member)
               Harmony Florida Solar, LLC (100%; Sole Member)
               Ponderosa Wind, LLC (100%; Sole Member)
               Saint Solar, LLC (100%; Sole Member)
               Sanford Airport Solar, LLC (100%; Sole Member)
               Soldier Creek Wind, LLC (100%; Sole Member)
               Taylor Creek Solar, LLC (100%; Sole Member)
          Genesis Solar Holdings, LLC (100%; Class A Member)
```

```
Elk City Wind, LLC (100%; Sole Member)
        Genesis Solar, LLC (100%; Sole Member)
          NextEra Desert Center Blythe, LLC (50%; Member)
        Golden Plains Class A Holdings, LLC (100%; Sole
          Golden Plains, LLC (100%; Class A Member)
           Baldwin Wind Energy, LLC (100%; Sole Member)
           Northern Colorado Wind Energy Center II, LLC
            (100%; Sole Member)
             Northern Colorado Interconnect, LLC (12.9%;
           Northern Colorado Wind Energy Center, LLC (100%;
           Sole Member)
             Northern Colorado Interconnect, LLC (87.1%;
             Managing Member)
           Wilmot Energy Center, LLC (100%; Sole Member)
        Pine Brooke Class A Holdings, LLC (40%; Class C
        Member)
          Pine Brooke, LLC (100%; Class A Member)
           Blue Summit III Wind, LLC (100%; Sole Member)
             Blue Summit Interconnection, LLC (25%; Member)
           Harmony Florida Solar, LLC (100%; Sole Member)
           Ponderosa Wind, LLC (100%; Sole Member)
            Saint Solar, LLC (100%; Sole Member)
           Sanford Airport Solar, LLC (100%; Sole Member)
           Soldier Creek Wind, LLC (100%; Sole Member)
           Taylor Creek Solar, LLC (100%; Sole Member)
Mountain Prairie Wind Holdings, LLC (100%; Sole Member)
 Mountain Prairie Wind, LLC (100%; Sole Member)
   Northern Colorado Wind Energy, LLC (100%; Sole Member)
NextEra Energy Partners Acquisitions, LLC (100%; Sole Member)
 Baldwin Wind Holdings, LLC (100%; Sole Member)
   Baldwin Wind, LLC (100%; Sole Member)
 Bayhawk Wind Portfolio, LLC (100%; Sole Member)
   Bayhawk Wind Holdings, LLC (100%; Sole Member)
     Bayhawk Wind, LLC (100%; Class A Member)
      Cedar Bluff Wind, LLC (100%; Sole Member)
      Golden Hills Wind, LLC (100%; Sole Member)
        Golden Hills Interconnection, LLC (67.6%; Managing
        Member)
 Golden Plains Funding, LLC (100%; Sole Member)
 Golden West Wind Holdings, LLC (100%; Sole Member)
   Golden West Power Partners, LLC (100%; Class A Member)
 Javelina Wind Funding, LLC (100%; Sole Member)
   Javelina Wind Energy Holdings, LLC (100%; Class A Member)
     Javelina Wind Energy, LLC (100%; Sole Member)
      Javelina Interconnection, LLC (55%; Managing Member)
 Mammoth Plains Wind Project Holdings, LLC (100%; Sole
 Member)
   Mammoth Plains Wind Project, LLC (100%; Class A Member)
 Meadowlark Wind Holdings, LLC (100%; Sole Member)
   Meadowlark Wind, LLC (100%; Sole Member)
```

```
FPL Energy Stateline Holdings, L.L.C. (100%; Sole Member)
NEP Renewables Holdings II, LLC (100%; Sole Member)
 NEP Renewables II, LLC (100% Class A; Managing Member)
   Ashtabula Wind II, LLC (100%; Sole Member)
   Ashtabula Wind III, LLC (100%; Sole Member)
   FPL Energy Vansycle L.L.C. (100%; Sole Member)
   Garden Wind, LLC (100%; Sole Member)
   Perrin Ranch Wind, LLC (100%; Sole Member)
   Rosmar Portfolio, LLC (100%; Sole Member)
     Rosmar Holdings, LLC (100% Class C; Member)
      Marshall Solar, LLC (100%; Sole Member)
      Roswell Solar, LLC (100%; Sole Member)
        Roswell Solar Holdings, LLC (100%; Sole Member)
   SSSS Holdings, LLC (100%; Sole Member)
     Silver State South Solar, LLC (49.99%; Managing Member)
      Silver State Solar Power South, LLC (100%; Sole
   Tuscola Bay Wind, LLC (100%; Sole Member)
   White Oak Energy Holdings, LLC (100%; Sole Member)
     White Oak Energy LLC (100%; Sole Member)
NEP Renewables Holdings, LLC (100%; Sole Member)
 NEP Renewables, LLC (100% Class A; Managing Member)
   Breckinridge Wind Class A Holdings, LLC (100%; Sole
     Breckinridge Wind Project, LLC (100%; Class A Member)
   Carousel Wind Holdings, LLC (100%; Sole Member)
     Carousel Wind Farm, LLC (100%; Class A Member)
   Monarch Wind Holdings, LLC (100%; Sole Member)
     Monarch Wind, LLC (100%; Class A Member)
      Javelina Wind Holdings II, LLC (100%; Sole Member)
        Javelina Wind Energy II, LLC (100%; Sole Member)
          Javelina Interconnection, LLC (45%; Member)
      Rush Springs Wind Energy, LLC (100%; Sole Member)
   Mountain View Solar Holdings, LLC (100%; Sole Member)
     Mountain View Solar, LLC (100%; Sole Member)
   Pacific Plains Wind Class A Holdings, LLC (100%; Sole
     Pacific Plains Wind, LLC (100%; Class A Member)
      Cottonwood Wind Project Holdings, LLC (100%; Sole
      Member)
        Cottonwood Wind Project, LLC (100%; Sole Member)
      Golden Hills North Wind, LLC (100%; Sole Member)
        Golden Hills Interconnection, LLC (32.4%; Member)
      NextEra Energy Bluff Point, LLC (100%; Sole Member)
   Palomino Wind Holdings, LLC (100%; Sole Member)
     Palomino Wind, LLC (100%; Class A Member)
      Kingman Wind Energy I, LLC (100%; Sole Member)
      Kingman Wind Energy II, LLC (100%; Sole Member)
      Prairie View Wind Holdings, LLC (100%; Sole Member)
        Ninnescah Wind Energy LLC (100%; Sole Member)
NextEra Desert Sunlight Holdings, LLC (99.8%; Member)
```

```
Desert Sunlight Investment Holdings, LLC (50%; Managing
   Member)
     Desert Sunlight Holdings, LLC (100%; Sole Member)
      Desert Sunlight 250, LLC (100%; Sole Member)
      Desert Sunlight 300, LLC (100%; Sole Member)
 Nokota Wind Holdings, LLC (100%; Sole Member)
   Nokota Wind, LLC (100%; Class A Member)
     Brady Wind II, LLC (100%; Sole Member)
      Brady Interconnection, LLC (50%; Member)
     Brady Wind, LLC (100%; Sole Member)
      Brady Interconnection, LLC (50%; Managing Member)
 Seiling Wind Investments, LLC (100%; Sole Member)
   Seiling Wind Holdings, LLC (100%; Sole Member)
     Seiling Wind Portfolio, LLC (100%; Class A Member)
      Seiling Wind II, LLC (100%; Sole Member)
        Seiling Wind Interconnection Services, LLC (33%;
        Member)
      Seiling Wind, LLC (100%; Sole Member)
        Seiling Wind Interconnection Services, LLC (67%;
        Managing Member)
NextEra Energy Partners Constructors, LLC (100%; Sole Member)
NextEra Energy Partners Solar Acquisitions, LLC (100%; Sole
Member)
 Adelanto CA II, LLC (100%; Sole Member)
   Adelanto Solar Funding, LLC (50.01%; Member)
     Adelanto Solar Holdings, LLC (100%; Sole Member)
      Adelanto Solar II, LLC (100%; Sole Member)
      Adelanto Solar, LLC (100%; Sole Member)
 McCoy CA II, LLC (100%; Sole Member)
   McCoy Solar Holdings, LLC (50.01%; Member)
     McCoy Solar Funding, LLC (100%; Sole Member)
      McCoy Solar, LLC (100%; Sole Member)
        NextEra Desert Center Blythe, LLC (50%; Member)
NextEra Energy Partners Ventures, LLC (100%; Sole Member)
 NEP DC Holdings, LLC (100%; Sole Member)
   Dos Caminos, LLC (50%; Member)
 NET Holdings Management, LLC (100%; Sole Member)
 NextEra Energy Partners Pipelines Holdings, LLC (100%; Sole
 Member)
   NextEra Energy Partners Pipelines, LLC (100% Class A;
   Managing Member)
     Meade Pipeline Investment Holdings, LLC (100%; Sole
     Member)
      Meade Pipeline Investment, LLC (100%; Sole Member)
        Meade Pipeline Co LLC (75%; Managing Member)
        Redwood Meade Pipeline, LLC (100%; Sole Member)
          Redwood Midstream, LLC (90%; Managing Member)
           Redwood Meade Midstream MPC, LLC (100%; Sole
           Member)
             Meade Pipeline Co LLC (15%; Member)
           River Road Interests LLC (100%; Sole Member)
             Meade Pipeline Co LLC (10%; Member)
        Redwood Midstream, LLC (10%; Member)
          Redwood Meade Midstream MPC, LLC (100%; Sole Member)
```

```
Meade Pipeline Co LLC (15%; Member)
             River Road Interests LLC (100%; Sole Member)
               Meade Pipeline Co LLC (10%; Member)
     South Texas Midstream Holdings, LLC (100%; Sole Member)
      South Texas Midstream, LLC (100% Class A; Managing Member)
        NET Midstream, LLC (100%; Sole Member)
          NET General Partners, LLC (100%; Sole Member)
           Eagle Ford Midstream, LP (0.1%; General Partner)
           LaSalle Pipeline, LP (0.1%; General Partner)
           Mission Natural Gas Company, LP (0.1%; General
           Partner)
           Mission Valley Pipeline Company, LP (0.1%; General
           Partner)
           Monument Pipeline, LP (0.1%; General Partner)
           NET Mexico Pipeline, LP (0.1%; General Partner)
             NET Mexico Pipeline Partners, LLC (90%; Member)
           Red Gate Pipeline, LP (0.1%; General Partner)
            South Shore Pipeline L.P. (0.1%; General Partner)
          NET Pipeline Holdings LLC (100%; Sole Member)
           Eagle Ford Midstream, LP (99.9%; Limited Partner)
           LaSalle Pipeline, LP (99.9%; Limited Partner)
           Mission Natural Gas Company, LP (99.9%; Limited
           Partner)
           Mission Valley Pipeline Company, LP (99.9%; Limited
            Partner)
           Monument Pipeline, LP (99.9%; Limited Partner)
           NET Mexico Pipeline, LP (99.9%; Limited Partner)
             NET Mexico Pipeline Partners, LLC (90%; Member)
           Red Gate Pipeline, LP (99.9%; Limited Partner)
            South Shore Pipeline L.P. (99.9%; Limited Partner)
   Palo Duro Wind Portfolio, LLC (100%; Sole Member)
     Palo Duro Wind Project Holdings, LLC (100%; Sole Member)
      Palo Duro Wind Energy, LLC (100%; Class A Member)
        Palo Duro Wind Interconnection Services, LLC (88%;
        Managing Member)
   Shafter Solar Portfolio, LLC (100%; Sole Member)
     Shafter Solar Holdings, LLC (100%; Sole Member)
      Shafter Solar, LLC (100%; Sole Member)
NextEra Energy Operating Partners, LP (Limited Partner)
 NextEra Energy US Partners Holdings, LLC (100%; Sole Member)
   Elk City Wind Holdings, LLC (100%; Sole Member)
   Genesis Purchaser Holdings, LLC (100%; Sole Member)
     Genesis Purchaser, LLC (100%; Sole Member)
      Genesis Solar Funding Holdings, LLC (100%; Sole Member)
        Genesis Solar Funding, LLC (100%; Sole Member)
          Genesis Solar Holdings, LLC (31.5131%; Class B Member)
           Elk City Wind, LLC (100%; Sole Member)
           Genesis Solar, LLC (100%; Sole Member)
             NextEra Desert Center Blythe, LLC (50%; Member)
           Golden Plains Class A Holdings, LLC (100%; Sole
           Member)
             Golden Plains, LLC (100%; Class A Member)
               Baldwin Wind Energy, LLC (100%; Sole Member)
```

```
(100%; Sole Member)
             Northern Colorado Interconnect, LLC (12.9%;
           Northern Colorado Wind Energy Center, LLC (100%;
           Sole Member)
             Northern Colorado Interconnect, LLC (87.1%;
             Managing Member)
           Wilmot Energy Center, LLC (100%; Sole Member)
        Pine Brooke Class A Holdings, LLC (40%; Class C
        Member)
          Pine Brooke, LLC (100%; Class A Member)
           Blue Summit III Wind, LLC (100%; Sole Member)
             Blue Summit Interconnection, LLC (25%; Member)
           Harmony Florida Solar, LLC (100%; Sole Member)
           Ponderosa Wind, LLC (100%; Sole Member)
            Saint Solar, LLC (100%; Sole Member)
            Sanford Airport Solar, LLC (100%; Sole Member)
           Soldier Creek Wind, LLC (100%; Sole Member)
           Taylor Creek Solar, LLC (100%; Sole Member)
      Genesis Solar Holdings, LLC (100%; Class A Member)
        Elk City Wind, LLC (100%; Sole Member)
        Genesis Solar, LLC (100%; Sole Member)
          NextEra Desert Center Blythe, LLC (50%; Member)
        Golden Plains Class A Holdings, LLC (100%; Sole
          Golden Plains, LLC (100%; Class A Member)
           Baldwin Wind Energy, LLC (100%; Sole Member)
           Northern Colorado Wind Energy Center II, LLC
            (100%; Sole Member)
             Northern Colorado Interconnect, LLC (12.9%;
             Member)
           Northern Colorado Wind Energy Center, LLC (100%;
           Sole Member)
             Northern Colorado Interconnect, LLC (87.1%;
             Managing Member)
           Wilmot Energy Center, LLC (100%; Sole Member)
        Pine Brooke Class A Holdings, LLC (40%; Class C
          Pine Brooke, LLC (100%; Class A Member)
           Blue Summit III Wind, LLC (100%; Sole Member)
             Blue Summit Interconnection, LLC (25%; Member)
           Harmony Florida Solar, LLC (100%; Sole Member)
           Ponderosa Wind, LLC (100%; Sole Member)
           Saint Solar, LLC (100%; Sole Member)
           Sanford Airport Solar, LLC (100%; Sole Member)
           Soldier Creek Wind, LLC (100%; Sole Member)
           Taylor Creek Solar, LLC (100%; Sole Member)
Mountain Prairie Wind Holdings, LLC (100%; Sole Member)
 Mountain Prairie Wind, LLC (100%; Sole Member)
   Northern Colorado Wind Energy, LLC (100%; Sole Member)
NextEra Energy Partners Acquisitions, LLC (100%; Sole Member)
 Baldwin Wind Holdings, LLC (100%; Sole Member)
   Baldwin Wind, LLC (100%; Sole Member)
 Bayhawk Wind Portfolio, LLC (100%; Sole Member)
```

Northern Colorado Wind Energy Center II, LLC

```
Bayhawk Wind Holdings, LLC (100%; Sole Member)
   Bayhawk Wind, LLC (100%; Class A Member)
     Cedar Bluff Wind, LLC (100%; Sole Member)
     Golden Hills Wind, LLC (100%; Sole Member)
      Golden Hills Interconnection, LLC (67.6%; Managing
      Member)
Golden Plains Funding, LLC (100%; Sole Member)
Golden West Wind Holdings, LLC (100%; Sole Member)
 Golden West Power Partners, LLC (100%; Class A Member)
Javelina Wind Funding, LLC (100%; Sole Member)
 Javelina Wind Energy Holdings, LLC (100%; Class A Member)
   Javelina Wind Energy, LLC (100%; Sole Member)
     Javelina Interconnection, LLC (55%; Managing Member)
Mammoth Plains Wind Project Holdings, LLC (100%; Sole
Member)
 Mammoth Plains Wind Project, LLC (100%; Class A Member)
Meadowlark Wind Holdings, LLC (100%; Sole Member)
 Meadowlark Wind, LLC (100%; Sole Member)
   FPL Energy Stateline Holdings, L.L.C. (100%; Sole Member)
NEP Renewables Holdings II, LLC (100%; Sole Member)
 NEP Renewables II, LLC (100% Class A; Managing Member)
   Ashtabula Wind II, LLC (100%; Sole Member)
   Ashtabula Wind III, LLC (100%; Sole Member)
   FPL Energy Vansycle L.L.C. (100%; Sole Member)
   Garden Wind, LLC (100%; Sole Member)
   Perrin Ranch Wind, LLC (100%; Sole Member)
   Rosmar Portfolio, LLC (100%; Sole Member)
     Rosmar Holdings, LLC (100% Class C; Member)
      Marshall Solar, LLC (100%; Sole Member)
      Roswell Solar, LLC (100%; Sole Member)
        Roswell Solar Holdings, LLC (100%; Sole Member)
   SSSS Holdings, LLC (100%; Sole Member)
     Silver State South Solar, LLC (49.99%; Managing Member)
      Silver State Solar Power South, LLC (100%; Sole
      Member)
   Tuscola Bay Wind, LLC (100%; Sole Member)
   White Oak Energy Holdings, LLC (100%; Sole Member)
     White Oak Energy LLC (100%; Sole Member)
NEP Renewables Holdings, LLC (100%; Sole Member)
 NEP Renewables, LLC (100% Class A; Managing Member)
   Breckinridge Wind Class A Holdings, LLC (100%; Sole
   Member)
     Breckinridge Wind Project, LLC (100%; Class A Member)
   Carousel Wind Holdings, LLC (100%; Sole Member)
     Carousel Wind Farm, LLC (100%; Class A Member)
   Monarch Wind Holdings, LLC (100%; Sole Member)
     Monarch Wind, LLC (100%; Class A Member)
      Javelina Wind Holdings II, LLC (100%; Sole Member)
        Javelina Wind Energy II, LLC (100%; Sole Member)
          Javelina Interconnection, LLC (45%; Member)
```

```
Rush Springs Wind Energy, LLC (100%; Sole Member)
    Mountain View Solar Holdings, LLC (100%; Sole Member)
      Mountain View Solar, LLC (100%; Sole Member)
     Pacific Plains Wind Class A Holdings, LLC (100%; Sole
      Pacific Plains Wind, LLC (100%; Class A Member)
        Cottonwood Wind Project Holdings, LLC (100%; Sole
          Cottonwood Wind Project, LLC (100%; Sole Member)
        Golden Hills North Wind, LLC (100%; Sole Member)
          Golden Hills Interconnection, LLC (32.4%; Member)
        NextEra Energy Bluff Point, LLC (100%; Sole Member)
     Palomino Wind Holdings, LLC (100%; Sole Member)
      Palomino Wind, LLC (100%; Class A Member)
        Kingman Wind Energy I, LLC (100%; Sole Member)
        Kingman Wind Energy II, LLC (100%; Sole Member)
        Prairie View Wind Holdings, LLC (100%; Sole Member)
         Ninnescah Wind Energy LLC (100%; Sole Member)
 NextEra Desert Sunlight Holdings, LLC (99.8%; Member)
   Desert Sunlight Investment Holdings, LLC (50%; Managing
   Member)
    Desert Sunlight Holdings, LLC (100%; Sole Member)
      Desert Sunlight 250, LLC (100%; Sole Member)
      Desert Sunlight 300, LLC (100%; Sole Member)
 Nokota Wind Holdings, LLC (100%; Sole Member)
   Nokota Wind, LLC (100%; Class A Member)
     Brady Wind II, LLC (100%; Sole Member)
      Brady Interconnection, LLC (50%; Member)
     Brady Wind, LLC (100%; Sole Member)
      Brady Interconnection, LLC (50%; Managing Member)
 Seiling Wind Investments, LLC (100%; Sole Member)
   Seiling Wind Holdings, LLC (100%; Sole Member)
     Seiling Wind Portfolio, LLC (100%; Class A Member)
      Seiling Wind II, LLC (100%; Sole Member)
        Seiling Wind Interconnection Services, LLC (33%;
        Member)
      Seiling Wind, LLC (100%; Sole Member)
        Seiling Wind Interconnection Services, LLC (67%;
        Managing Member)
NextEra Energy Partners Constructors, LLC (100%; Sole Member)
NextEra Energy Partners Solar Acquisitions, LLC (100%; Sole
Member)
 Adelanto CA II, LLC (100%; Sole Member)
   Adelanto Solar Funding, LLC (50.01%; Member)
    Adelanto Solar Holdings, LLC (100%; Sole Member)
      Adelanto Solar II, LLC (100%; Sole Member)
      Adelanto Solar, LLC (100%; Sole Member)
 McCoy CA II, LLC (100%; Sole Member)
   McCoy Solar Holdings, LLC (50.01%; Member)
    McCoy Solar Funding, LLC (100%; Sole Member)
      McCoy Solar, LLC (100%; Sole Member)
        NextEra Desert Center Blythe, LLC (50%; Member)
NextEra Energy Partners Ventures, LLC (100%; Sole Member)
```

```
NEP DC Holdings, LLC (100%; Sole Member)
   Dos Caminos, LLC (50%; Member)
 NET Holdings Management, LLC (100%; Sole Member)
 NextEra Energy Partners Pipelines Holdings, LLC (100%; Sole
   NextEra Energy Partners Pipelines, LLC (100% Class A;
   Managing Member)
    Meade Pipeline Investment Holdings, LLC (100%; Sole
      Meade Pipeline Investment, LLC (100%; Sole Member)
        Meade Pipeline Co LLC (75%; Managing Member)
        Redwood Meade Pipeline, LLC (100%; Sole Member)
          Redwood Midstream, LLC (90%; Managing Member)
           Redwood Meade Midstream MPC, LLC (100%; Sole
           Member)
             Meade Pipeline Co LLC (15%; Member)
           River Road Interests LLC (100%; Sole Member)
             Meade Pipeline Co LLC (10%; Member)
        Redwood Midstream, LLC (10%; Member)
          Redwood Meade Midstream MPC, LLC (100%; Sole Member)
           Meade Pipeline Co LLC (15%; Member)
          River Road Interests LLC (100%; Sole Member)
           Meade Pipeline Co LLC (10%; Member)
 South Texas Midstream Holdings, LLC (100%; Sole Member)
   South Texas Midstream, LLC (100% Class A; Managing Member)
    NET Midstream, LLC (100%; Sole Member)
      NET General Partners, LLC (100%; Sole Member)
        Eagle Ford Midstream, LP (0.1%; General Partner)
        LaSalle Pipeline, LP (0.1%; General Partner)
        Mission Natural Gas Company, LP (0.1%; General
        Partner)
        Mission Valley Pipeline Company, LP (0.1%; General
        Partner)
        Monument Pipeline, LP (0.1%; General Partner)
        NET Mexico Pipeline, LP (0.1%; General Partner)
         NET Mexico Pipeline Partners, LLC (90%; Member)
        Red Gate Pipeline, LP (0.1%; General Partner)
        South Shore Pipeline L.P. (0.1%; General Partner)
      NET Pipeline Holdings LLC (100%; Sole Member)
        Eagle Ford Midstream, LP (99.9%; Limited Partner)
        LaSalle Pipeline, LP (99.9%; Limited Partner)
        Mission Natural Gas Company, LP (99.9%; Limited
        Partner)
        Mission Valley Pipeline Company, LP (99.9%; Limited
        Partner)
        Monument Pipeline, LP (99.9%; Limited Partner)
        NET Mexico Pipeline, LP (99.9%; Limited Partner)
         NET Mexico Pipeline Partners, LLC (90%; Member)
        Red Gate Pipeline, LP (99.9%; Limited Partner)
        South Shore Pipeline L.P. (99.9%; Limited Partner)
Palo Duro Wind Portfolio, LLC (100%; Sole Member)
 Palo Duro Wind Project Holdings, LLC (100%; Sole Member)
   Palo Duro Wind Energy, LLC (100%; Class A Member)
```

```
Palo Duro Wind Interconnection Services, LLC (88%;
            Managing Member)
      Shafter Solar Portfolio, LLC (100%; Sole Member)
        Shafter Solar Holdings, LLC (100%; Sole Member)
          Shafter Solar, LLC (100%; Sole Member)
NextEra Energy NextBridge Holdings GP, LLC (100%; Sole Member)
 NextEra Energy NextBridge Holdings GP, ULC (100%; Shareholder)
   NextEra Energy Nextbridge Holdings, LP (0.0001%; General Partner)
     NextEra Energy NextBridge Holding, ULC (100%; Shareholder)
      NextBridge Infrastructure LP (50%; Limited Partner)
NextEra Energy Nextbridge Holdings, LP (99.9999%; Limited Partner)
 NextEra Energy NextBridge Holding, ULC (100%; Shareholder)
   NextBridge Infrastructure LP (50%; Limited Partner)
NextEra Energy UCT Holding, Inc. (100%; Shareholder)
 Upper Canada Transmission, Inc. (50%; Shareholder)
   NextBridge Infrastructure LP (100%; General Partner)
Northpoint I Wind GP, Inc. (100%; Shareholder)
 Northpoint I Wind, LP (0.0001%; General Partner)
Northpoint I Wind LP, ULC (100%; Shareholder)
 Northpoint I Wind, LP (89.9999%; Limited Partner)
Northpoint II Wind GP, Inc. (100%; Shareholder)
 Northpoint II Wind, LP (0.0001%; General Partner)
Northpoint II Wind LP, ULC (100%; Shareholder)
 Northpoint II Wind, LP (89.9999%; Limited Partner)
Parry Energy Storage GP, LLC (100%; Sole Member)
 Parry Energy Storage GP, ULC (100%; Shareholder)
   Parry Energy Storage, LP (0.0001%; General Partner)
Parry Energy Storage LP, ULC (100%; Shareholder)
 Parry Energy Storage, LP (99.9999%; Limited Partner)
Pubnico Point GP, Inc. (100%; Shareholder)
 Pubnico Point, LP (0.01%; General Partner)
Red Deer Solar GP, Inc. (100%; Shareholder)
 Red Deer Solar, LP (0.0001%; General Partner)
Red Deer Solar LP, ULC (100%; Shareholder)
 Red Deer Solar, LP (99.9999%; Limited Partner)
Swift Wind GP, Inc. (100%; Shareholder)
 Swift Wind, LP (0.0001%; General Partner)
Swift Wind LP, ULC (100%; Shareholder)
 Swift Wind, LP (99.9999%; Limited Partner)
Thames Solar GP, Inc. (100%; Shareholder)
  Thames Solar, LP (0.0001%; General Partner)
Thames Solar LP, ULC (100%; Shareholder)
 Thames Solar, LP (99.9999%; Limited Partner)
Trout Lake I Solar GP, Inc. (100%; Shareholder)
 Trout Lake I Solar, LP (0.0001%; General Partner)
Trout Lake I Solar LP, ULC (100%; Shareholder)
  Trout Lake I Solar, LP (89.9999%; Limited Partner)
Trout Lake II Solar GP, Inc. (100%; Shareholder)
 Trout Lake II Solar, LP (0.0001%; General Partner)
Trout Lake II Solar LP, ULC (100%; Shareholder)
 Trout Lake II Solar, LP (99.9999%; Limited Partner)
Trout Lake III Solar GP, Inc. (100%; Shareholder)
 Trout Lake III Solar, LP (0.0001%; General Partner)
Trout Lake III Solar LP, ULC (100%; Shareholder)
```

```
Trout Lake III Solar, LP (99.9999%; Limited Partner)
        Zephyrus Wind GP, Inc. (100%; Shareholder)
          Zephyrus Wind, LP (0.0001%; General Partner)
        Zephyrus Wind LP, ULC (100%; Shareholder)
          Zephyrus Wind, LP (99.9999%; Limited Partner)
     NextEra Energy Spain Holdings B.V. (100%; Shareholder)
      700 Universal, S. de R.L. de C.V. (90%; Partner)
      700 Universe II, LLC (100%; Sole Member)
        700 Universal, S. de R.L. de C.V. (10%; Partner)
Inventus Holdings, LLC (100%; Sole Member)
NEPM II Holdings, LLC (100%; Sole Member)
 700 NEMEX S. de R.L. de C.V. (1%; Partner)
 NEPM II, LLC (100%; Sole Member)
NextEra Energy Maine, LLC (100%; Sole Member)
NextEra Energy Marketing, LLC (100%; Sole Member)
 700 NEMEX S. de R.L. de C.V. (99%; Partner)
 EarthEra, LLC (100%; Sole Member)
 McElroy Green Marketing, LLC (100%; Sole Member)
 NEM Mitigation, LLC (100%; Sole Member)
   Jones Falls Wetland and Stream Mitigation, LLC (100%; Sole Member)
   Patuxent Wetland and Stream Mitigation, LLC (100%; Sole Member)
   Pee Dee Wetland and Stream Mitigation, LLC (100%; Sole Member)
 NextEra Texas Acquisition Holdco, LLC (100%; Sole Member)
   NextEra Retail of Texas GP, LLC (100%; Sole Member)
   NextEra Texas Acquisition LP, LLC (100%; Sole Member)
 South Texas Energy Supply Holdings II, LLC (100%; Sole Member)
 South Texas Energy Supply Holdings, LLC (100%; Sole Member)
 USA LNG Holdings, LLC (100%; Sole Member)
   Edge Gathering Virtual Pipelines 2 LLC (27.61%; Member)
 USA RNG Holdings, LLC (100%; Sole Member)
   Pine Bend RNG LLC (50%; Class B Member)
 USG Energy Gas Producer Holdings, LLC (100%; Sole Member)
   La Salle County Gas Producing, LLC (100%; Sole Member)
   NextEra Energy Gas Producing Holdings, LLC (100%; Sole Member)
     NextEra Energy Gas Producing, LLC (100%; Sole Member)
   NextEra Energy Gas Producing Wyoming, LLC (100%; Sole Member)
   NextEra Energy Pipeline Holdings, LLC (100%; Sole Member)
     FSC Pipeline Holdings, LLC (100%; Sole Member)
      Florida Southeast Connection, LLC (100%; Sole Member)
    NextEra Energy Pipeline Development and Acquisitions, LLC (100%; Sole
     NextEra Energy Pipeline Holdings (Lowman), Inc. (100%; Shareholder)
    NextEra Energy Pipeline Services, LLC (100%; Sole Member)
    NextEra Energy Sabal Trail Transmission Holdings, LLC (100%; Sole
     Member)
      US Southeastern Gas Infrastructure, LLC (100%; Sole Member)
        Sabal Trail Transmission, LLC (42.5%; Member)
     US Marcellus Gas Infrastructure, LLC (100%; Sole Member)
      Mountain Valley Pipeline, LLC (31.1182%; Member)
   NextEra Energy Producer Services, LLC (100%; Sole Member)
   Trinity Operating (USG), LLC (100%; Sole Member)
   USG Energy Gas Investment, LLC (100%; Sole Member)
   USG Midstream Holdings, LLC (100%; Sole Member)
     Caddeaux Gathering, LLC (100%; Sole Member)
```

```
Ponderosa Gathering, LLC (100%; Sole Member)
     USG Barnett Midstream I, LLC (100%; Sole Member)
     USG Midstream Bakken I, LLC (100%; Sole Member)
     USG Midstream Haynesville Sands I, LLC (100%; Sole Member)
     USG Midstream Mississippian Lime I, LLC (100%; Sole Member)
     USG West Relay, LLC (100%; Sole Member)
      West Relay Gathering Company, L.L.C. (50%; Member)
     USG Wheatland Pipeline, LLC (100%; Sole Member)
   USG Properties Austin Chalk Holdings, LLC (100%; Sole Member)
     USG Properties Austin Chalk I, LLC (100%; Sole Member)
     USG Properties Austin Chalk II, LLC (100%; Sole Member)
   USG Properties Bakken Holdings, LLC (100%; Sole Member)
     USG Properties Bakken I, LLC (100%; Sole Member)
     USG Properties Bakken II, LLC (100%; Sole Member)
   USG Properties Barnett Holdings, LLC (100%; Sole Member)
     USG Properties Barnett II, LLC (100%; Sole Member)
      BSGA Gas Producing, LLC (100%; Sole Member)
      NextEra US Gas Assets, LLC (100%; Sole Member)
        Boulevard Gas Associates, LLC (100%; Sole Member)
   USG Properties Eagle Ford Holdings, LLC (100%; Sole Member)
     USG Properties Eagle Ford III, LLC (100%; Sole Member)
     USG Properties Eagle Ford IV, LLC (100%; Sole Member)
   USG Properties Granite Wash Holdings, LLC (100%; Sole Member)
     USG Properties Granite Wash I, LLC (100%; Sole Member)
   USG Properties Haynesville Sands Holdings, LLC (100%; Sole Member)
     USG Properties Haynesville Sand I, LLC (100%; Sole Member)
   USG Properties Haynesville, LLC (100%; Sole Member)
   USG Properties Jackfork Holdings, LLC (100%; Sole Member)
     USG Properties Jackfork I, LLC (100%; Sole Member)
   USG Properties Marcellus Holdings, LLC (100%; Sole Member)
   USG Properties Mississippian Lime Holdings, LLC (100%; Sole Member)
     USG Properties Mississippian Lime I, LLC (100%; Sole Member)
      USG Surface Facilities Mississippian Lime I, LLC (100%; Sole Member)
     USG Properties Mississippian Lime II, LLC (100%; Sole Member)
   USG Properties Niobrara Holdings, LLC (100%; Sole Member)
   USG Properties Permian Basin Holdings, LLC (100%; Sole Member)
     USG Properties Permian Basin I, LLC (100%; Sole Member)
     USG Properties Permian Basin II, LLC (100%; Sole Member)
   USG Properties Wilcox Holdings, LLC (100%; Sole Member)
     USG Properties Wilcox I, LLC (100%; Sole Member)
   USG Properties Woodford Holdings, LLC (100%; Sole Member)
     USG Properties Woodford II, LLC (100%; Shareholder)
   USG Surface Facilities Holdings, LLC (100%; Sole Member)
     USG Surface Facilities I, LLC (100%; Sole Member)
     USG Surface Facilities II, LLC (100%; Sole Member)
   USG Technology Holdings, LLC (100%; Sole Member)
   WSGP Gas Producing, LLC (100%; Sole Member)
     USG Properties Woodford I, LLC (100%; Sole Member)
     WSGP Gas Producing (Arkoma), LLC (100%; Sole Member)
NextEra Energy Project Management, LLC (100%; Sole Member)
NextEra Maine Fossil, LLC (100%; Sole Member)
 FPL Energy Mason LLC (100%; Sole Member)
 NextEra Energy Maine Operating Services, LLC (100%; Sole Member)
 Wyman Cape Holdings, LLC (100%; Sole Member)
```

```
FPL Energy Cape, LLC (100%; Sole Member)
      FPL Energy Spruce Point LLC (100%; Sole Member)
      FPL Energy Wyman IV LLC (100%; Sole Member)
      FPL Energy Wyman LLC (100%; Sole Member)
   Square Lake Holdings, Inc. (100%; Shareholder)
 Palms Portfolio Holdings, LLC (100%; Sole Member)
   Palms Bridge Investments, LLC (100%; Sole Member)
   Palms Insurance Company, Limited (100%; Shareholder)
 Palms SC Insurance Company, LLC (100%; Sole Member)
 United HomeVu Holdings, LLC (100%; Sole Member)
   Home Warranty of the Midwest, Inc. (100%; Shareholder)
   United HomeVu Illinois, LLC (100%; Sole Member)
   United HomeVu Kansas, LLC (100%; Sole Member)
   United HomeVu Maryland, LLC (100%; Sole Member)
   United HomeVu Michigan, LLC (100%; Sole Member)
   United HomeVu Mississippi, LLC (Sole Member)
   United HomeVu Ohio, LLC (100%; Sole Member)
   United HomeVu Pennsylvania, LLC (100%; Sole Member)
   United HomeVu Tennessee, LLC (100%; Sole Member)
   United HomeVu Texas, LLC (100%; Sole Member)
NextEra Energy Foundation, Inc. (100%; Member)
```

Analysis of Diversification Activity New or Amended Contracts with Affiliated Companies

Gulf Power Company

For the Year Ended December 31, 2020

Provide a synopsis of each new or amended contract, agreement, or arrangement with affiliated companies for the purchase, lease, or sale of land, goods, or services (excluding tariffed items). The synopsis shall include, at a minimum, the terms, price, quantity, amount, and duration of the contracts.

| Name of Affiliated Company (a) | Synopsis of Contract (b) |
|--------------------------------------|--|
| Florida Power & Light Company | FPL, "seller", and Gulf Power Company, "buyer", entered into a base contract for the Sale and Purchase of Natural Gas effective May 20, 2020. Seller will invoice buyer for gas delivered and received in the preceding month and for any applicable charges. Unless otherwise specifically agreed, title to gas shall pass from seller to buyer at the delivery point. This contract may be terminated with a 30 day written notice but shall remain in effect until the expiration of the latest delivery point of any transaction. |
| Florida Power & Light Company | On July 30, 2020 Florida Power and Light Company ("FPL") and Gulf Power Company ("Gulf") entered into an Assignment and Assumption Agreement allowing for FPL ("Assignor") to convey to Gulf ("Assignee") all of the Assignor's rights, title, interest, obligations and responsibilities related to 42 solar photovoltaic power conversion units procured by Assignor under a Supply Agreement between FPL and TMEIC Corporation, executed in May, 2019. |
| Florida Power & Light Company | Concurrent with the Assignment and Assumption Agreement described above, on July 30, 2020 Florida Power and Light Company ("FPL") and Gulf Power Company ("Gulf") executed a Bill of Sale for the sale of 42 solar photovoltaic power conversion units. As consideration for the equipment FPL received \$7,893,711 which is the amount paid by FPL for the equipment plus applicable storage, testing, preventative and handling costs. |
| Florida Power & Light Company | On July 30, 2020 Florida Power & Light Company ("FPL") and Gulf Power Company ("Gulf") executed a Memorandum of Understanding ("MOU") that details the terms of the Assignment and Assumption Agreement and Bill of Sale described above, and provides Gulf the benefit of the indemnities negotiated by FPL under its Supply Agreement with TMEIC Corporation. If Gulf has any claims to cover costs, warranty, or indemnification with respect to any defaults by TMEIC under its Supply Agreement with FPL, Gulf may enforce the contract against TMEIC as FPL's assignee with respect to the 42 solar photovoltaic power conversion units. |
| Nextera Energy Inc. | In past years, every time a subsidiary was added to or deleted from the consolidated income tax return, such subsidiary generally became a party to, or was deleted from, the Tax Allocation Agreement of NextEra Energy, Inc. (NEE) and subsidiaries. Therefore, any corporate structure changes noted on pages 454A-1 through 454A-7 would also be reflected in NEE's tax arrangement. |
| Palms Insurance Company, Limited | Palms Insurance Company, Limited provides various lines of insurance coverage to Gulf. Palms provides insurance for Gulf employees' workers' compensation liability up to policy limit of \$5,000,000 per accident or per employee. Premium for the term December 1, 2020 to December 31, 2021 was \$538,012. |
| Palms Insurance Company, Limited | Palms insures the Gulf fleet vehicles for third-party auto liability up to \$3,000,000 per occurrence in excess of a \$25,000 per accident retention for accidents prior to March 1, 2016 and a \$100,000 per accident retention for accidents occurring on or after March 1, 2016 through January 1, 2020. Beginning January 1, 2020, limit of liability is \$5,000,000 any one occurrence, inclusive of defense costs and insured's self-retention is \$250,000 any one occurrence, inclusive of defense costs. Premium for the term January 1, 2020 to December 1, 2020 was \$122,854. |

Analysis of Diversification Activity New or Amended Contracts with Affiliated Companies

Gulf Power Company

For the Year Ended December 31, 2020

Provide a synopsis of each new or amended contract, agreement, or arrangement with affiliated companies for the purchase, lease, or sale of land, goods, or services (excluding tariffed items). The synopsis shall include, at a minimum, the terms, price, quantity, amount, and duration of the contracts.

| Name of Affiliated Company (a) | Synopsis of Contract (b) |
|--------------------------------------|---|
| Palms Insurance Company, Limited | Palms writes a Property All-Risk coverage, which includes "all risks" of direct physical loss or damage including boiler explosion, mechanical and electrical breakdown, flood, earth movement, wind (named storm) all as more fully defined herein the policy document. The coverage has a liability of \$100,000,000 per occurrence in excess of a \$25,000,000 deductible. Premium for the term June 1, 2020 to May 31, 2021 is \$1,182,553. |
| Palms Insurance Company, Limited | Palms writes a builder's risk line for various projects under construction. The stand alone builder's all risk coverage has a 50% or \$100,000,000 liability up to \$200,000,000 per occurrence in excess of policy deductibles and 50% of sublimits. The premium for the term June 1, 2020 to May 31, 2021 is \$0, as no projects were enrolled under this policy in 2020. |
| Palms Insurance Company, Limited | Excess Liability Insurance was issued by Associated Electric & Gas Insurance Services (AEGIS) effective December 1, 2020. Palms has a 50% quota share of the \$35,000,000 liability per occurrence and \$70,000,000 per aggregate excess of the liability layer. Premium for the term December 1, 2020 to November 30, 2021 is \$230,865. Additional Excess Liability Insurance was issued effective December 1, 2020. Palms has a limit of liability for each occurrence: \$60,000,000 excess of \$190,000,000 for Gulf. Premium for the term December 1, 2020 to November 30, 2021 is \$70,247. |
| | |

ANALYSIS OF DIVERSIFICATION ACTIVITY Individual Affiliated Transactions in Excess of \$500,000

GULF POWER COMPANY For the Year Ended December 31, 2020

Provide information regarding individual affiliated transactions in excess of \$500,000. Recurring monthly affiliated transactions which exceed \$500,000 per month should be reported annually in the aggregate. However, each land or property sales transaction even though similar sales recur, should be reported as a "non-recurring" item for the period in which it occurs.

| | Name of | Description of | |
|-------------|--|--|----------------------|
| Line No. | Affiliate (a) | Transaction (b) | Dollar Amount (c) |
| NO. | (a) | (0) | (c) |
| 1 | 700 Universe, LLC | Information Management Services Transferred from Affiliate | 17,039,357 |
| 2 | Florida Power & Light Company | Finance Support to Affiliate for Utilities International Implementation Project | 1,563,512 |
| 3 | Florida Power & Light Company | Purchase of Asset/Inventory | 8,645,537 |
| 4 | Florida Power & Light Company | Human Resources Support Provided to Affiliate - Post Retirement Benefits | 1,776,644 |
| 5 | Florida Power & Light Company | Corporate Services Charge to Affiliate | 16,020,806 |
| 6 | Florida Power & Light Company | Reimburse Affiliate for Insurance Premiums | 545,998 |
| 7 | Florida Power & Light Company | Storm Support Provided to Affiliate | 7,535,142 |
| 8 | Florida Power & Light Company | Power Delivery Support Provided to Affiliate | 10,434,766 |
| 9 | Florida Power & Light Company | Natural Gas Purchases | 46,394,920 |
| 10 | NextEra Energy, Inc. | Compensation, Deferred Comp, Incentives, Stock Awards, RSA Amortization, Pension & Other Employee Benefits Plans | 2,150,479 |
| 11 | NextEra Energy, Inc. | Equity Contribution from Parent | 850,000,000 |
| 12 | NextEra Energy, Inc. | Federal Tax Payments | 5,869,099 |
| 13 | NextEra Energy, Inc. | Federal Tax Distributions | 14,938,361 |
| 14 | NextEra Energy, Inc. | State Tax Payments | 2,039,074 |
| 15 | NextEra Energy, Inc. | State Tax Distributions | 14,085,440 |
| 16 | NextEra Energy Resources, LLC | Storm Support Provided to Affiliate | 655,064 |
| 17 | Palms Insurance Company, Limited | Hurricane Cost Reimbursement | 24,800,000 |
| 18 | Palms Insurance Company, Limited | All Risk Insurance Premium | 1,182,553 |
| 19 | | | |
| 20 | | | |
| 21 | | | |
| 22 | | | |
| 23 | | | |
| 24 | | | |
| 25 | | | |
| 26 | | | |
| 27 | | | |
| 28 | | | |
| 29 30 | General Comments: Items exclude payments of cash collected on behalf of Affiliates. | | |
| 31 | . , | | |

ANALYSIS OF DIVERSIFICATION ACTIVITY Summary of Affiliated Transfers and Cost Allocations

GULF POWER COMPANY For the Year Ended December 31, 2020

Grouped by affiliate, list each contract, agreement, or other business transaction exceeding a cumulative amount of \$300 in any one year, entered into between the Respondent and an affiliated business or financial organization, firm, or partnership identifying parties, amounts, dates, and product, asset, or service involved. (a) Enter name of affiliate.

- (b) Give description of type of service, or name the product involved.
 (c) Enter contract or agreement effective dates.
 (d) Enter the letter "p" if the service or product is purchased by the Respondent: "s" if the service or
- [a] Either the tear. If the service of product is product is product is sold by the Respondent.

 (e) Enter utility account number in which charges are recorded.

 (f) Enter total amount paid, received, or accrued during the year for each type of service or product listed in column (c). Do not net amounts when services are both received and provided.

| Name of | Type of Service and/or | Relevant Contract or Agreement and | "P" or | Total Cha Account | rge for Year Dollar |
|-------------------------------|--|---------------------------------------|--------|----------------------|------------------------|
| Affiliate | Name of Product | Effective Date | "S" | Number | Amount |
| (a) | (b) | (c) | (d) | (e) | (f) |
| 700 Universe, LLC | Transfer of Information Technology Capital Support | port | | | 1,058,118 |
| 700 Universe, LLC | Transfer of Project Costs | | S | 146 | 236,598 |
| Cool Springs Solar, LLC | Affiliate Project Support | | S | 146 | 186,200 |
| Florida Power & Light Company | Capital Support Received by Gulf | | Р | 107 | 6,112,130 |
| Florida Power & Light Company | Corporate Real Estate Capital Support | | Р | 107 | 830 |
| Florida Power & Light Company | Corporate Services Charge | | Р | 107 | 363,739 |
| Florida Power & Light Company | Customer Service Capital Support | | Р | 107 | 405,309 |
| Florida Power & Light Company | Information Technology Capital Support | | Р | 107 | 8,041,833 |
| Florida Power & Light Company | Power Delivery Capital Support | | Р | 107 | 916,070 |
| Florida Power & Light Company | Power Generation Capital Support | | Р | 107 | 994,345 |
| Florida Power & Light Company | Storm Support | | Р | 107 | 13,945 |
| Florida Power & Light Company | Transfer of Project Costs | | Р | 107 | 316,413 |
| Florida Power & Light Company | Corporate Finance Support | | Р | 107 | 56,000 |
| Florida Power & Light Company | Information Technology Services | | Р | 107 | 752,791 |
| Florida Power & Light Company | Power Delivery Support | | Р | 107 | 42,772 |
| Florida Power & Light Company | Reimburse Affiliate for Insurance Premiums | | Р | 165 | 73,435 |
| Florida Power & Light Company | Power Generation Support | | Р | 182.3 | 76,753 |
| Florida Power & Light Company | Solar Development Support | | Р | 183 | 594,020 |
| Florida Power & Light Company | Power Delivery Support | | Р | 186 | 438 |
| Florida Power & Light Company | Project Development Support | | Р | 186 | 32,779 |
| Florida Power & Light Company | Regulatory Affairs Support | | Р | 186 | 31,145 |
| Florida Power & Light Company | Storm Support | | Р | 186 | 2,963,002 |
| Florida Power & Light Company | Human Resources Services | | Р | 228 | 1,469,126 |
| Florida Power & Light Company | Corporate Finance Support | | Р | 234 | 10,369 |
| Florida Power & Light Company | Customer Service Capital Support | | Р | 234 | 130,223 |
| Florida Power & Light Company | Human Resources Services | | Р | 234 | 183,741 |
| Florida Power & Light Company | Integrated Supply Chain Services | | Р | 234 | 412,467 |
| Florida Power & Light Company | Reimbursement of Employee Expenses | | Р | 234 | 46,161 |
| Florida Power & Light Company | Compensation, Deferred Comp, Incentives, Stock Awards, RSA Amortization, Pension & Other Employee Benefit Plans | | Р | 234 | 134,160 |
| Florida Power & Light Company | Transfer of Employee Incentives | | Р | 234 | 27,128 |
| Florida Power & Light Company | Corporate Real Estate Services | | Р | 234 | 4,908 |
| Florida Power & Light Company | Corporate Finance Support | | Р | 408.1 | 101,834 |
| Florida Power & Light Company | Energy Marketing & Trading Services | | Р | 408.1 | 5,968 |
| Florida Power & Light Company | Executive Support | | Р | 408.1 | 21,429 |
| , | | | | | |

GULF POWER COMPANY For the Year Ended December 31, 2020

| | Type of Service | Relevant Contract | | | |
|-------------------------------|-------------------------------------|------------------------------------|---------------|-------------------|------------------|
| Name of Affiliate | and/or Name of Product | or Agreement and Effective Date | "P" or "S" | Account Number | Dollar Amount |
| (a) | (b) | (c) | (d) | (e) | (f) |
| Florida Power & Light Company | General Counsel Services | | Р | 408.1 | 23,025 |
| Florida Power & Light Company | Human Resources Services | | Р | 408.1 | 6,054 |
| Florida Power & Light Company | Information Technology Services | | Р | 408.1 | 90,405 |
| Florida Power & Light Company | Internal Audit Services | | Р | 408.1 | 7,859 |
| Florida Power & Light Company | Integrated Supply Chain Services | | Р | 408.1 | 6,245 |
| Florida Power & Light Company | Customer Service Support | | Р | 416 | 3,500 |
| Florida Power & Light Company | General Counsel Services | | Р | 426.1 | 31,962 |
| Florida Power & Light Company | Integration Activities | | Р | 426.5 | 70,471 |
| Florida Power & Light Company | Marketing & Communication Services | | Р | 426.5 | 54,773 |
| Florida Power & Light Company | Power Generation Support | | Р | 506 | 387,487 |
| Florida Power & Light Company | Power Generation Support | | Р | 511 | 6,000 |
| Florida Power & Light Company | Power Generation Support | | Р | 512 | 12,182 |
| Florida Power & Light Company | Power Generation Support | | Р | 512 | 6,000 |
| Florida Power & Light Company | Power Generation Support | | Р | 513 | 26,073 |
| Florida Power & Light Company | Power Generation Support | | Р | 514 | 412,066 |
| Florida Power & Light Company | Power Generation Support | | Р | 546 | 961 |
| Florida Power & Light Company | Power Generation Support | | Р | 549 | 73,978 |
| Florida Power & Light Company | Power Generation Support | | Р | 553 | 76,521 |
| Florida Power & Light Company | Power Generation Support | | Р | 554 | 6,802 |
| Florida Power & Light Company | Power Delivery Support | | Р | 556 | 221,540 |
| Florida Power & Light Company | Power Delivery Support | | Р | 560 | 27,586 |
| Florida Power & Light Company | Power Delivery Support | | Р | 561 | 10,380 |
| Florida Power & Light Company | Power Delivery Support | | Р | 568 | 12,660 |
| Florida Power & Light Company | Power Delivery Support | | Р | 569 | 441 |
| Florida Power & Light Company | Information Technology Services | | Р | 580 | 17,090 |
| Florida Power & Light Company | Power Delivery Support | | Р | 580 | 6,655 |
| Florida Power & Light Company | Information Technology Services | | Р | 580 | 46,093 |
| Florida Power & Light Company | Power Delivery Support | | Р | 583 | 2,002 |
| Florida Power & Light Company | Power Delivery Support | | Р | 588 | 109,976 |
| Florida Power & Light Company | Power Delivery Support | | Р | 593 | 10,680 |
| Florida Power & Light Company | Power Delivery Support | | Р | 594 | 4,672 |
| Florida Power & Light Company | Power Delivery Support | | Р | 596 | 4,672 |
| Florida Power & Light Company | Customer Service Support | | Р | 903 | 629,381 |
| Florida Power & Light Company | Information Technology Services | | Р | 903 | 1,149,653 |
| Florida Power & Light Company | Customer Service Support | | Р | 904 | 1,473,506 |
| Florida Power & Light Company | Customer Service Support | | Р | 905 | 1,499,624 |
| Florida Power & Light Company | Customer Service Support | | Р | 907 | 15,970 |
| Florida Power & Light Company | Customer Service Support | | Р | 908 | 84,366 |
| Florida Power & Light Company | Corporate Finance Support | | Р | 921 | 200,171 |
| Florida Power & Light Company | Corporate Real Estate Services | | Р | 921 | 639 |
| Florida Power & Light Company | Energy Marketing & Trading Services | | Р | 921 | 1,178 |
| | | | | | |

| | Type of Service | Relevant Contract | | 1 | 1 |
|-------------------------------|-------------------------------------|------------------------------------|---------------|-------------------|------------------|
| Name of Affiliate | and/or Name of Product | or Agreement and Effective Date | "P" or "S" | Account Number | Dollar Amount |
| (a) | (b) | (c) | (d) | (e) | (f) |
| Florida Power & Light Company | Environmental Services | | Р | 921 | 5,639 |
| Florida Power & Light Company | Executive Support | | Р | 921 | 31,095 |
| Florida Power & Light Company | General Counsel Services | | Р | 921 | 2,906 |
| Florida Power & Light Company | Human Resources Services | | Р | 921 | 55,842 |
| Florida Power & Light Company | Information Technology Services | | Р | 921 | 559,310 |
| Florida Power & Light Company | Internal Audit Services | | Р | 921 | 1,275 |
| Florida Power & Light Company | Marketing & Communication Services | | Р | 921 | 2,550 |
| Florida Power & Light Company | Corporate Finance Support | | Р | 923 | 2,144,648 |
| Florida Power & Light Company | Corporate Real Estate Services | | Р | 923 | 382,537 |
| Florida Power & Light Company | Corporate Security Support | | Р | 923 | 579 |
| Florida Power & Light Company | Energy Marketing & Trading Services | | Р | 923 | 119,967 |
| Florida Power & Light Company | Environmental Services | | Р | 923 | 905 |
| Florida Power & Light Company | Executive Support | | Р | 923 | 564,324 |
| Florida Power & Light Company | General Counsel Services | | Р | 923 | 502,370 |
| Florida Power & Light Company | Human Resources Services | | Р | 923 | 1,233,932 |
| Florida Power & Light Company | Information Technology Services | | Р | 923 | 2,688,862 |
| Florida Power & Light Company | Internal Audit Services | | Р | 923 | 191,359 |
| Florida Power & Light Company | Power Delivery Support | | Р | 923 | 2,835 |
| Florida Power & Light Company | Integrated Supply Chain Services | | Р | 923 | 98,647 |
| Florida Power & Light Company | Corporate Finance Support | | Р | 923 | 24,000 |
| Florida Power & Light Company | Information Technology Services | | Р | 923 | 1,462,290 |
| Florida Power & Light Company | Corporate Finance Support | | Р | 925 | 474,049 |
| Florida Power & Light Company | Energy Marketing & Trading Services | | Р | 925 | 620 |
| Florida Power & Light Company | Executive Support | | Р | 925 | 2,915 |
| Florida Power & Light Company | General Counsel Services | | Р | 925 | 2,496 |
| Florida Power & Light Company | Human Resources Services | | Р | 925 | 693 |
| Florida Power & Light Company | Information Technology Services | | Р | 925 | 8,574 |
| Florida Power & Light Company | Internal Audit Services | | Р | 925 | 860 |
| Florida Power & Light Company | Integrated Supply Chain Services | | Р | 925 | 510 |
| Florida Power & Light Company | Corporate Finance Support | | Р | 926 | 86,263 |
| Florida Power & Light Company | Energy Marketing & Trading Services | | Р | 926 | 4,829 |
| Florida Power & Light Company | Executive Support | | Р | 926 | 22,649 |
| Florida Power & Light Company | General Counsel Services | | Р | 926 | 19,396 |
| Florida Power & Light Company | Human Resources Services | | Р | 926 | 3,297 |
| Florida Power & Light Company | Information Technology Services | | Р | 926 | 61,929 |
| Florida Power & Light Company | Internal Audit Services | | Р | 926 | 6,798 |
| Florida Power & Light Company | Marketing & Communication Services | | P | 926 | 1,730 |
| Florida Power & Light Company | Integrated Supply Chain Services | | P | 926 | 3,971 |
| Florida Power & Light Company | Corporate Finance Support | | P | 928 | 1,000 |
| Florida Power & Light Company | Information Technology Services | | P | 930.2 | (37,417) |
| | | | | 550.E | (01,411) |

| | Type of Service | Relevant Contract | "D" | | |
|--|--|------------------------------------|---------------|-------------------|------------------|
| Name of Affiliate | and/or Name of Product | or Agreement and Effective Date | "P" or "S" | Account Number | Dollar Amount |
| (a) | (b) Internal Audit Services | (c) | (d) P | (e) 930.2 | (f) 8,270 |
| Florida Power & Light Company | Marketing & Communication Services | | P | 930.2 | 477 |
| Florida Power & Light Company | | | P | | |
| Florida Power & Light Company | Space & Furniture Charges | | | 931 | 78,507 |
| Florida Power & Light Company | Corporate Real Estate Services | | P | 935 | 304 |
| Florida Power & Light Company | Human Resources Services | | S | 146 | 216,364 |
| Florida Power & Light Company | Information Technology Services | | S | 146 | 19,207 |
| Florida Power & Light Company | Integrated Supply Chain Services | | S | 146 | 419,865 |
| Florida Power & Light Company | Power Delivery Support | | S | 146 | 25,532 |
| Florida Power & Light Company | Power Generation Support | | S | 146 | 7,393 |
| Florida Power & Light Company | Project Development Support | | S | 146 | 370,062 |
| Florida Power & Light Company | Storm Support | | S | 146 | 945,784 |
| Florida Power & Light Company | Reimbursement of Employee Expenses | | S | 146 | 15,490 |
| Florida Power & Light Company | Sale of Asset/Inventory | | S | 146 | 79,931 |
| Florida Power & Light Company | Reimburse Affiliate for Insurance Premiums | | S | 146 | 705 |
| Florida Power & Light Company | Corporate Real Estate Services | | S | 146 | 73,325 |
| FPL Energy Services, Inc. | Storm Support | | Р | 186 | 113,991 |
| FPL Energy Services, Inc. | Sales Program Support | | Р | 416 | 3,309 |
| NextCity Networks, LLC | Capital Support Received by Gulf | | Р | 107 | 20,500 |
| NextEra Energy Capital Holdings, LLC | Transfer of Expenses to Affiliate | | s | 146 | 696,834 |
| NextEra Energy Project Management, LLC | General Counsel Services | | Р | 923 | 5,863 |
| NextEra Energy Resources, LLC | Capital Support Received by Gulf | | Р | 107 | 1,514,442 |
| NextEra Energy Resources, LLC | Information Technology Capital Support | | Р | 107 | 828,666 |
| NextEra Energy Resources, LLC | Power Generation Capital Support | | Р | 107 | 58,524 |
| NextEra Energy Resources, LLC | Storm Support | | Р | 107 | 3,473 |
| NextEra Energy Resources, LLC | Human Resources Services | | Р | 146 | 11,821 |
| NextEra Energy Resources, LLC | Human Resources Services | | Р | 182.3 | 29,820 |
| NextEra Energy Resources, LLC | Power Generation Support | | Р | 182.3 | 3,560 |
| NextEra Energy Resources, LLC | Engineering & Construction Services | | Р | 186 | 714 |
| NextEra Energy Resources, LLC | Project Development Support | | Р | 186 | 36,875 |
| NextEra Energy Resources, LLC | Storm Support | | Р | 186 | 371,717 |
| NextEra Energy Resources, LLC | Integrated Supply Chain Services | | Р | 234 | 22,740 |
| NextEra Energy Resources, LLC | Reimburse Affiliate for Aviation Services | | Р | 234 | 13,583 |
| NextEra Energy Resources, LLC | Transfer of Project Costs | | Р | 234 | 59,000 |
| NextEra Energy Resources, LLC | Power Generation Support | | Р | 506 | 48,412 |
| NextEra Energy Resources, LLC | Power Generation Support | | P | 549 | 3,582 |
| NextEra Energy Resources, LLC | Power Delivery Support | | Р | 588 | 6,078 |
| NextEra Energy Resources, LLC | Information Technology Services | | Р | 903 | 33,882 |
| | - | | P | | |
| NextEra Energy Resources, LLC | Corporate Finance Support | | | 921 | 689 |

| | Type of Service | Relevant Contract | | | |
|---|--|----------------------------|------------|---------------|---------------|
| Name of | and/or | or Agreement and | "P" or | Account | Dollar |
| Affiliate (a) | Name of Product (b) | Effective Date (c) | "S" (d) | Number (e) | Amount (f) |
| NextEra Energy Resources, LLC | General Counsel Services | ζ=/ | P | 921 | 899 |
| NextEra Energy Resources, LLC | Human Resources Services | | Р | 921 | 18,452 |
| NextEra Energy Resources, LLC | Corporate Finance Support | | Р | 923 | 449,834 |
| NextEra Energy Resources, LLC | General Counsel Services | | Р | 923 | 55,576 |
| NextEra Energy Resources, LLC | Human Resources Services | | Р | 923 | 44,841 |
| NextEra Energy Resources, LLC | Information Technology Services | | Р | 923 | 109,999 |
| NextEra Energy Resources, LLC | Integrated Supply Chain Services | | Р | 923 | 3,635 |
| NextEra Energy Resources, LLC | General Counsel Services | | Р | 930.2 | 500 |
| NextEra Energy Transmission, LLC | Corporate Finance Support | | Р | 923 | 2,671 |
| NextEra Energy, Inc. | Storm Support | | Р | 186 | 9,197 |
| NextEra Energy, Inc. | State Tax Distribution | | Р | 234 | 30,025 |
| NextEra Energy, Inc. | Compensation, Deferred Comp, Incentives, Stock Awards, RSA Amortization, Pension & Other Employee Benefit Plans | | s | 146 | 500,143 |
| Palms Insurance Company, Limited | Fleet Vehicle Liability Insurance Premium | | Р | 234 | 320,738 |
| Palms Insurance Company, Limited | Employee Workers' Compensation Insurance Premium | | Р | 234 | 484,509 |
| Palms Insurance Company, Limited | Excess Commercial Property Insurance Premium | | Р | 234 | 27,222 |
| Pivotal Holdings, Inc. d/b/a Florida City Gas | Corporate Accounting Support | | S | 146 | 10,012 |
| Pivotal Holdings, Inc. d/b/a Florida City Gas | General Counsel Services | | s | 146 | 5,007 |
| Silver State Solar Power South, LLC | Sale of Asset/Inventory | | S | 146 | 556 |
| Skeleton Creek Wind, LLC | Power Delivery Support | | S | 146 | 8,667 |
| | | | | | |
| Footnotes and General Comments: | | | | | |
| · · | account 146 (Accounts Receivable from Associated Companies). | <u> </u> | | | |
| In Gulf records, activity is netted at the GAAP accou is not separately identifiable. | nt level before the balances are translated to FERC accounts, therefore the FEI | RC account offset to accou | unt 146 | | |
| General Comments: | | | | | |
| Items exclude payments of cash collected on behalf | , Affiliates. | | | | |

Analysis of Diversification Activity Assets or Rights Purchased from or Sold to Affiliates

Gulf Power Company For the Period Ended December 31, 2020

Provide a summary of affiliated transactions involving asset transfers or the right to use assets.

| Name of Affiliate | Description of Asset or Right | Cost/Orig. Cost | Accumulated Depreciation | Net Book Value | Fair Market Value (See Note 1) | Purchase or Sales Price | Title Passed Yes/No |
|--------------------------------------|--|--------------------|--------------------------|-------------------|--------------------------------------|-------------------------------|---------------------------|
| Purchases/Transfers from Affiliates: | Decompanie of August of August | 0001 | Boprodution | Value | (CCC NO.C 1) | THEC | 103/140 |
| Florida Power & Light Company | CABLE,ALUM 600V 1/0 3C TPLX HM/HD POLY | 10,774 | | 10,774 | N/A | 10,774 | Yes |
| Florida Power & Light Company | BAG:SEALABLE/LEAKPROOF | 2,750 | | 2,750 | N/A | 2,750 | Yes |
| Florida Power & Light Company | PEDESTAL, TELEPHONE, W/3 CARD SHELF | 10,487 | | 10,487 | N/A | 10,487 | Yes |
| Florida Power & Light Company | WWW-HDW,MTG FOR HRZTL KRENZ VENT FANS | 556 | | 556 | N/A | 556 | Yes |
| Florida Power & Light Company | ARR:ELCT,96KV,76KV MCOV,GRAY POLYMER | 21,364 | | 21,364 | N/A | 21,364 | Yes |
| Florida Power & Light Company | CABLE, A 600V 2#1/0 1#2 SERVICE DROP | 29,160 | | 29,160 | N/A | 29,160 | Yes |
| Florida Power & Light Company | PVU-L840GR 4.2 | 7,740,170 | | 7,740,170 | N/A | 7,740,170 | Yes |
| Florida Power & Light Company | PREVENTIVE MAINTENANCE | 129,990 | | 129,990 | N/A | 129,990 | Yes |
| Florida Power & Light Company | STORAGE & HANDELING | 23,551 | | 23,551 | N/A | 23,551 | Yes |
| Florida Power & Light Company | BX:JNCT,FBRGL,3-WAY,PRI,83" X 49" X 40"DP | 2,984 | | 2,984 | N/A | 2,984 | Yes |
| Florida Power & Light Company | BSH,HV,800A,230KV,264" CREEP | 34,606 | | 34,606 | N/A | 34,606 | Yes |
| Florida Power & Light Company | BSH,N,XV,HV,YV,23KV1200A,17" AB01,03,04 | 10,482 | | 10,482 | N/A | 10,482 | Yes |
| Florida Power & Light Company | WIRE,TIE,#2,125' SPOOL,SD.ALUM | 570 | | 570 | N/A | 570 | Yes |
| Florida Power & Light Company | CLAMP, ALUMINUM DEADEND #4-#3/0 | 4,746 | | 4,746 | N/A | 4,746 | Yes |
| Florida Power & Light Company | CLAMP, ALUMINUM DEADEND 343.6-568.3 ACAR | 2,336 | | 2,336 | N/A | 2,336 | Yes |
| Florida Power & Light Company | CLMP,AL MIDSPN,2-4/0 AL MAIN & 6-1/0 TAP | 1,387 | | 1,387 | N/A | 1,387 | Yes |
| Florida Power & Light Company | CON,4 SVC TO SEC MULTITAP BOX W/INSL | 2,064 | | 2,064 | N/A | 2,064 | Yes |
| Florida Power & Light Company | WIRE,TIE,#4,200' SPL,SOL,SDB,CU | 174 | | 174 | N/A | 174 | Yes |
| Florida Power & Light Company | CLMP,PG,GRDG,GALV,#4 CU TO 3/4-1GUY | 458 | | 458 | N/A | 458 | Yes |
| Florida Power & Light Company | INS,DEADEND SUSP,50K,75" | 1,124 | | 1,124 | N/A | 1,124 | Yes |
| Florida Power & Light Company | INS,LPOST,SIL.138KV,2.5X80",180"LK,900#C | 3,046 | | 3,046 | N/A | 3,046 | Yes |
| Florida Power & Light Company | INS,LPOST,POLY,138/230KV,96",700#UT,JMPR | 4,283 | | 4,283 | N/A | 4,283 | Yes |
| Florida Power & Light Company | BKT,OHGW,STDOFF,GALV,35D,3'7"OFFSET | 252 | | 252 | N/A | 252 | Yes |
| Florida Power & Light Company | NUT,LOCK,PALNUT,GALV,1"D | 107 | | 107 | N/A | 107 | Yes |
| Florida Power & Light Company | CABLE, COPPER, 25 KV, 2/C, 1000 KCMIL | 207,714 | | 207,714 | N/A | 207,714 | Yes |
| Florida Power & Light Company | CABLE, A 600V 2#1/0 1#2 SERVICE DROP | 16,200 | | 16,200 | N/A | 16,200 | Yes |
| Florida Power & Light Company | BAG,POLY,88"W X 88"H, 1 ROLL = 20 EA | 2,446 | | 2,446 | N/A | 2,446 | Yes |
| Florida Power & Light Company | BAG,POLY, 58"W X 72"H, 1 ROLL = 50 EA | 3,162 | | 3,162 | N/A | 3,162 | Yes |
| Florida Power & Light Company | POLY BAG, 32"W X 48"H, 1 ROLL = 100 EA | 3,636 | | 3,636 | N/A | 3,636 | Yes |
| Florida Power & Light Company | LNK,FUSIBLE,KS,25A,FIT ALL | 2,760 | | 2,760 | N/A | 2,760 | Yes |
| Florida Power & Light Company | | 2,710 | | 2,710 | N/A | 2,710 | Yes |
| Florida Power & Light Company | LNK,FUSIBLE,KS,30A,FIT ALL | 421 | | 421 | N/A | 421 | Yes |
| Florida Power & Light Company | LNK,FUSIBLE,KS,40A,FIT ALL | 4,185 | | 4,185 | N/A | 4,185 | Yes |
| Florida Power & Light Company | LNK,FUSIBLE,KS,50A,FIT ALL | 39 | | 39 | N/A | 39 | Yes |
| Florida Power & Light Company | LNK,FUSIBLE,KS,65A,FIT ALL | 3,600 | | 3,600 | N/A | 3,600 | Yes |
| Tionda Fower & Light Company | WIRE,TIE,#4,250' SPOOL,SOFT DRAWN,ALUM Page 458-1 | 3,000 | | 3,000 | IN/A | 3,000 | |

Analysis of Diversification Activity Assets or Rights Purchased from or Sold to Affiliates

Gulf Power Company For the Period Ended December 31, 2020

Provide a summary of affiliated transactions involving asset transfers or the right to use assets.

| Name of Affiliate | Description of Asset or Right | Cost/Orig. Cost | Accumulated Depreciation | Net Book Value | Fair Market Value (See Note 1) | Purchase or Sales Price | Title Passed Yes/No |
|-------------------------------|---|--------------------|--------------------------|-------------------|--------------------------------------|-------------------------------|---------------------------|
| Florida Power & Light Company | COM,POLE SETTING FOAM | 799 | Depreciation | 799 | N/A | 799 | Yes |
| Florida Power & Light Company | WIRE/CABLE,BARELEC,OVERHEAD,1/0 AAAC | 18,643 | | 18,643 | N/A | 18,643 | Yes |
| lorida Power & Light Company | WIRE/CABLE,BARELEC,1/0 AAAC,COIL | 20,700 | | 20,700 | N/A | 20,700 | Yes |
| lorida Power & Light Company | BRACKET, PIPE MOUNTING 1-1/4" - 2-1/2" | 2,640 | | 2,640 | N/A | 2,640 | Yes |
| lorida Power & Light Company | LNK,FUSIBLE,KS,100A,FIT ALL | 7,050 | | 7,050 | N/A | 7,050 | Yes |
| lorida Power & Light Company | WASHER,SQ,2-1/4" X 3/16",WITH 13/16 HOL | 782 | | 782 | N/A | 782 | Yes |
| lorida Power & Light Company | CRTG,LG,YELLOW,USE W/ WEDGE FIRING TOOL | 980 | | 980 | N/A | 980 | Yes |
| lorida Power & Light Company | SPL,CND,SERVICE ENTRANCE,4T1/0 | 740 | | 740 | N/A | 740 | Yes |
| lorida Power & Light Company | SPL,CND,SERVICE ENTRANCE,2T1/0S | 780 | | 780 | N/A | 780 | Yes |
| lorida Power & Light Company | SPL,CND,URD SERVICE ENTRANCE,4T2-1S | 870 | | 870 | N/A | 870 | Yes |
| lorida Power & Light Company | WIRE,TIE,#6,315' SPL,SOL,SDB,CU | 18,361 | | 18,361 | N/A | 18,361 | Yes |
| Florida Power & Light Company | CLAMP, ALUMINUM DEADEND 343.6-568.3 ACAR | 2,803 | | 2,803 | N/A | 2,803 | Yes |
| lorida Power & Light Company | WIRE,TIE,#4,250' SPOOL,SOFT DRAWN,ALUM | 4,800 | | 4,800 | N/A | 4,800 | Yes |
| lorida Power & Light Company | WIRE/CABLE,BARELEC,1/0 AAAC,COIL | 23,460 | | 23,460 | N/A | 23,460 | Yes |
| lorida Power & Light Company | WIRE/CABLE,BARELEC,OH DIST,#2,AAAC | 2,400 | | 2,400 | N/A | 2,400 | Yes |
| lorida Power & Light Company | INSULATOR,45KV,POLYMER F-NECK LINE POST | 5,650 | | 5,650 | N/A | 5,650 | Yes |
| lorida Power & Light Company | WIRE/CABLE,BARELEC,SOL HD,4 AWG,CU | 4,320 | | 4,320 | N/A | 4,320 | Yes |
| lorida Power & Light Company | WIRE/CABLE,BARELEC,1/0 AAAC,COIL | 29,325 | | 29,325 | N/A | 29,325 | Yes |
| lorida Power & Light Company | WIRE/CABLE,BARELEC,OVERHEAD,1/0 AAAC | 1,482 | | 1,482 | N/A | 1,482 | Yes |
| lorida Power & Light Company | CTO:FUSE,OPEN D-O | 7,263 | | 7,263 | N/A | 7,263 | Yes |
| lorida Power & Light Company | CTO:FUSE,OPEN D-O,HD,27KV,100A,SS,POLY | 4,669 | | 4,669 | N/A | 4,669 | Yes |
| lorida Power & Light Company | BLT,1-1/4" X 30"L,9"THD,A325,2 NUTS,FW,LW | 1,169 | | 1,169 | N/A | 1,169 | Yes |
| lorida Power & Light Company | BSH,HV,115KV800A PB15,16,17,18,21,24 | 24,211 | | 24,211 | N/A | 24,211 | Yes |
| | | | | | - | 8,468,191 | |
| | | | | | I | 0,400,191 | |
| | | | | | | | |
| | | | | | | | |
| | | | | | | | |
| | | | | | | | |
| | | | | | | | |
| | | | | | | | |
| | | | | | | | |
| | | | | | | | |
| | | | | | | | |
| | | | | | | | |
| | | | | | | | |
| | | | | | | | |
| | | | | | | | |
| | | | | | | | |

Analysis of Diversification Activity Assets or Rights Purchased from or Sold to Affiliates

Gulf Power Company For the Period Ended December 31, 2020

| Name of Affiliate Description of Asset or Right Cost/Orig. Cost Depreciation Net Book Value (See Note 1) or Sales Passe Yes/N Sales to Affiliates Florida Power & Light Company Florida Power & Light Company PLUG; 600 AMP INSULATING PLUG; SIZE: 15 CLEANER, H&; SANITIZER; CONTAINER: 8 OZ Accumulated Depreciation Net Book Value (See Note 1) or Sales Passe Yes/N Florida Power & Light Company N/A 65,906 N/A 65,906 Yes Florida Power & Light Company CLEANER, H&; SANITIZER; CONTAINER: 8 OZ 4,419 4,419 Yes | Provide a summary of affiliated transactions involving asset transfers or the right to use assets. | | | | | | | | | |
|---|--|--|------------------|-------------|-------|-------|----------|---------------------------|--|--|
| Florida Power & Light Company WWW-PROCESSOR, COMM,ORION LX.RACK MOUN 65,906 N/A 65,906 Yes Florida Power & Light Company PLUG; 600 AMP INSULATING PLUG; SIZE: 15 244 244 N/A 244 Yes Florida Power & Light Company CLEANER, H&; SANITIZER; CONTAINER: 8 OZ 4,419 4,419 N/A 4,419 Yes Silver State Solar Power South, LLC ROLLS - 2-f/2 " GRAY INSULATION TAPE 556 556 461 556 Yes | Name of Affiliate | Description of Asset or Right | | | | Value | or Sales | Title Passed Yes/No | | |
| Florida Power & Light Company WWW-PROCESSOR, COMM,ORION LX.RACK MOUN 65,906 N/A 65,906 Yes Florida Power & Light Company PLUG; 600 AMP INSULATING PLUG; SIZE: 15 244 244 N/A 244 Yes Florida Power & Light Company CLEANER, H&; SANITIZER; CONTAINER: 8 OZ 4,419 4,419 N/A 4,419 Yes Silver State Solar Power South, LLC ROLLS - 2-f/2 " GRAY INSULATION TAPE 556 556 461 556 Yes | Sales to Affiliates | · | | | | | | | | |
| Florida Power & Light Company PLUG; 600 AMP INSULATING PLUG; SIZE: 15 Plorida Power & Light Company CLEANER, H&; SANITIZER; CONTAINER: 8 OZ Silver State Solar Power South, LLC ROLLS - 2-f/2 " GRAY INSULATION TAPE 103,900 103,900 103,900 103,900 104 105 105 105 105 105 105 1 | | | | | | N/A | | | | |
| Florida Power & Light Company CLEANER, H&; SANITIZER; CONTAINER: 8 OZ 4,419 Silver State Solar Power South, LLC ROLLS - 2-f/2 " GRAY INSULATION TAPE 244 Yes 4,419 4,419 Yes Yes | | | | | | | | Yes | | |
| Silver State Solar Power South, LLC ROLLS - 2-f/2 " GRAY INSULATION TAPE 556 461 556 Yes | | PLUG; 600 AMP INSULATING PLUG; SIZE: 15 | 244 | | 244 | | 244 | Yes | | |
| ROLLS - 2-1/2 GRAT INSULATION TAPE | Florida Power & Light Company | CLEANER, H&; SANITIZER; CONTAINER: 8 OZ | 4,419 | | 4,419 | N/A | 4,419 | Yes | | |
| 71,125 | Silver State Solar Power South, LLC | ROLLS - 2-f/2 " GRAY INSULATION TAPE | 556 | | 556 | 461 | 556 | Yes | | |
| | | | | | | | 71,125 | | | |
| | | | | | | | | | | |
| | | | | | | | | | | |
| | | | | | | | | | | |
| | | | | | | | | | | |
| | | | | | | | | | | |
| | | | | | | | | | | |
| | | | | | | | | | | |
| | | | | | | | | | | |
| | | | | | | | | | | |
| | | | | | | | | | | |
| | | | | | | | | | | |
| | | | | | | | | | | |
| | | | | | | | | | | |
| | | | | | | | | | | |
| | | | | | | | | | | |
| | | | | | | | | | | |
| | | | | | | | | | | |
| | | | | | | | | | | |
| | | | | | | | | | | |
| | | | | | | | | | | |
| | | | | | | | | | | |
| | | | | | | | | | | |
| | | | | | | | | | | |
| | | | | | | | | | | |
| Note 1: Sales and Purchases between Gulf and regulated affiliates are transacted at cost, therefore the Fair Market Value is not applicable. | Note 1: Sales and Purchases between Gulf and regul | ated affiliates are transacted at cost, therefore the Fair Mar | ket Value is not | applicable. | | | | | | |
| | | | | | | | | | | |
| Page 458-3 | | Page 458-3 | | | | | | | | |

| | | | | | Transfer |
|-----------------|-------------------------------|-------------------------------|--|--|---------------|
| | | | | | Permanent or |
| <u>Employee</u> | Company Transferred from | Company Transferred to | Old Job Assignment | New Job Assignment | Temporary and |
| | | | | | Duration |
| 14268 | Florida Power & Light Company | Gulf Power Company | Manager of Restoration Processes | Operations Leader - Dsbn | Permanent |
| 15590 | Florida Power & Light Company | Gulf Power Company | Business Analyst II | Sr Business Analyst | Permanent |
| 73962 | Florida Power & Light Company | Gulf Power Company | Accountant I | Sr Accountant | Permanent |
| 79204 | Florida Power & Light Company | Gulf Power Company | Engineer II - T/S | Engineer I - T/S | Permanent |
| 13612 | Florida Power & Light Company | Gulf Power Company | Environmental Services Director | Environmental Services Director | Permanent |
| 73470 | Florida Power & Light Company | Gulf Power Company | Sr Engineer - T/S | Sr Engineer - T/S | Permanent |
| 10082403 | Florida Power & Light Company | Gulf Power Company | Assoc Engineer - Dsbn | Engineer II - Dsbn | Permanent |
| 43745 | Florida Power & Light Company | Gulf Power Company | Sr Load Forecasting Analyst | Sr Regulatory Affairs Analyst | Permanent |
| 14298 | Florida Power & Light Company | Gulf Power Company | Assoc Tech Specialist - Rotation | Assoc Technical Specialist - Dsbn | Permanent |
| 19025 | Florida Power & Light Company | Gulf Power Company | Systems Analyst III | Customer Experience Journey Architect | Permanent |
| 76341 | Florida Power & Light Company | Gulf Power Company | Sr Proj Controls & Scheduling Specialist | Sr Proj Controls & Scheduling Specialist | Permanent |
| 78121 | Florida Power & Light Company | Gulf Power Company | Director Corporate Accounting | Director Accounting | Permanent |
| 72955 | Florida Power & Light Company | Gulf Power Company | IT Technology Leader | IT Technology Leader | Permanent |
| 10084979 | Gulf Power Company | Florida Power & Light Company | Sr Engineer | Sr Engineer - T/S | Permanent |
| 10085067 | Gulf Power Company | Florida Power & Light Company | Associate Accountant | Associate Accountant | Permanent |
| 10087852 | Gulf Power Company | Florida Power & Light Company | Associate Accountant | Rotational Assignment - FPL | Permanent |
| 10084956 | Gulf Power Company | Florida Power & Light Company | Engineer II - Dsbn | Engineer II - T/S | Permanent |
| 15590 | Gulf Power Company | Florida Power & Light Company | Sr Business Analyst | Sr Business Analyst | Permanent |
| 10084435 | Gulf Power Company | Florida Power & Light Company | Sr Engineer | Sr Engineer - T/S | Permanent |
| 10084015 | Gulf Power Company | Florida Power & Light Company | Operations Leader - PD | Area Manager - T/S | Permanent |
| 10084623 | Gulf Power Company | Florida Power & Light Company | Senior Product Manager | Sr Customer Advisor | Permanent |
| 44200 | Gulf Power Company | Florida Power & Light Company | HR Director-Gulf | Director Labor Relations and Safety | Permanent |
| 10085088 | Gulf Power Company | Florida Power & Light Company | Engineer II | Engineer I -Dsbn | Permanent |
| 10084460 | Gulf Power Company | Florida Power & Light Company | Manager - Load Forecasting | Manager - Load Forecasting | Permanent |

Analysis of Diversification Activity Non-Tariffed Services and Products Provided by the Utility

Gulf Power Company

For the Year Ended December 31, 2020

Provide the following information regarding all non-tariffed services and products provided by the utility.

| 415.00 | |
|---------|--------------------------------------|
| 1 41100 | Regulated |
| 421.00 | Regulated |
| | Regulated |
| | Regulated |
| | Regulated |
| | Regulated |
| 456.00 | Regulated |
| | |
| | |
| | |
| | |
| | |
| | |
| | |
| | 451.00 454.40 456.00 456.00 |

Analysis of Diversification Activity Nonutility Property (Account 121)

Gulf Power Company For the Year Ended December 31, 2020

- 1. Give a brief description and state the location of non-utility property included in Account 121.
- 2. Designate with a double asterisk any property which is leased to another company. State name of lessee and whether lessee is an associated company.
- 3. Furnish particulars (details) concerning sales, purchases, or transfers of Nonutility Property during the year.
- 4. List separately all property previously devoted to public service and give date of transfer to Account 121, Nonutility Property.
- 5. Minor Items (5% of the Balance at the End of the Year), for Account 121 or \$100,000, whichever is less may be grouped by (1) previously devoted to public service, or (2) Other Nonutility Property.

| 1 : | Description and Leasting | Balance of Beginning | Purchases, Sales, | Balance at End |
|------|---|----------------------|-------------------|----------------|
| Line | Description and Location | of Year | Transfers, etc. | of Year |
| No. | (a) | (b) | (c) | (d) |
| | Previously Devoted to Public Service: | 220 244 | 0 | 220.244 |
| | 39 parcels of minor items previously | 338,344 | 0 | 338,344 |
| | devoted to Public Service | 770.042 | (770.042) | 0 |
| | Wright Street Facility - Land & Structure | 779,043 | (779,043) | 0 |
| 3 | | | | |
| 4 | Other Non-Utility Property Never Devoted to Public: | 404.000 | | 404.000 |
| | Blackwater Substation Site | 181,083 | 0 | 181,083 |
| 6 | Operation Center Additional Land | 11,122,074 | 111.010 | 11,122,074 |
| | Surge Protection Equipment | 5,259,474 | 141,813 | 5,401,287 |
| 8 | | 40.000 | | 40.000 |
| | 3 parcels of minor items never | 19,699 | 0 | 19,699 |
| 10 | devoted to Public Service | | | |
| 11 | | | | |
| 12 | | | | |
| 13 | | | | |
| 14 | | | | |
| 15 | | | | |
| 16 | | | | |
| 17 | | | | |
| 18 | | | | |
| 19 | | | | |
| 20 | | | | |
| 21 | | | | |
| 22 | | | | |
| 23 | | | | |
| 24 | | | | |
| 25 | | | | |
| 26 | | | | |
| 27 | | | | |
| 28 | | | | |
| 29 | | | | |
| 30 | | | | |
| 31 | | | | |
| 32 | | | | |
| 33 | | | | |
| 34 | | | | |
| 35 | | | | |
| 36 | | | | |
| 37 | | | | |
| 38 | | | | |
| 39 | | | | |
| 40 | | | | |
| 41 | | | | |
| 42 | | | | |
| 43 | | | | |
| 44 | | | | |
| 45 | | | | |
| 46 | TOTAL | 17,699,717 | (637,230) | 17,062,487 |

Number of Electric Department Employees

Gulf Power Company For the Year Ended December 31, 2020

| 1. | The data on number of employees should be reported for the payroll period ending nearest to October 31, or any payroll period |
|----|---|
| | ending 60 days before or after October 31. |

- 2. If the respondent's payroll for the reporting period includes any special construction personnel, include such employees on line 3, and show the number of such special construction employees in a footnote.
- 3. The number of employees assignable to the electric department from joint functions of combination utilities may be determined by estimate, on the basis of employee equivalents. Show the estimated number of equivalent employees attributed to the electric department from joint functions.

| 1. Payroll Period Ended (Date) | 12/31/2020 |
|---|------------|
| 2. Total Regular Full-Time Employees | 793 |
| 3. Total Part-Time and Temporary Employees | 1 |
| 4. Total Employees | 794 |
| Details | |
| | |
| Note: The above numbers do not include temporary employees to remain consistent with the company's 10-K filing. | |
| | |
| | |
| | |
| | |
| | |
| | |
| | |
| | |
| | |

Particulars Concerning Certain Income Deductions and Interest Charges Accounts

Gulf Power Company
For the Year Ended December 31, 2020

Report the information specified below, in the order given, for the respective income deduction and interest charges accounts. Provide a subheading for each account and a total for the account. Additional columns may be added if deemed appropriate with respect to any account.

- (a) Miscellaneous Amortization (Account 425) -- Describe the nature of items included in this account, the contra account charged, the total of amortization charges for the year, and the period of amortization.
- (b) Miscellaneous Income Deductions -- Report the nature, payee, and amount of other income deductions for the year as required by Accounts 426.1, Donations; 426.2, Life Insurance; 426.3, Penalties; 426.4, Expenditures for Certain Civic, Political and related Activities; and 426.5, Other Deductions, of the Uniform System of Accounts. Amounts of less than 5% of each account total for the year (or \$1,000, whichever is greater) may be grouped by classes within the above accounts.
- (c) Interest on Debt to Associated Companies (Account 430) -- For each associated company to which interest on debt was incurred during the year, indicate the amount and interest rate respectively for (a) advances on notes, (b) advances on open account, (c) notes payable, (d) accounts payable, and (e) other debt, and total interest. Explain the nature of other debt on which interest was incurred during the year.
- (d) Other Interest Expense (Account 431) -- Report particulars (details) including the amount and interest rate for other interest charges incurred during the year.

| Item | Amount |
|--|---------|
| (a) Miscellaneous Amortization - Account 425: | |
| Plant Scherer Acquisition Adjustment - Plant Scherer Common Facilities | 255,312 |
| Contra Account 114 Amortized over a period of 34 years | 233,312 |
| Conductive and 11 11 minoralized over a period of 51 years | |
| (b) Miscellaneous Income Deductions - Account 426: | |
| | (50.05 |
| Donations - Account 426.1 | 670,256 |
| Life Insurance - Account 426.2 | _ |
| | |
| Penalties - Account 426.3 | - |
| | |
| Expenditures for Certain Civic, Political and Related Activities - Account 426.4 | |
| Salary and Expenses of Gulf Employees in Connection with Civic & Legislative Matters | 209,258 |
| | , |
| Executive and Employee Performance Incentives | 22,127 |
| | 1.155 |
| Lobbying Expenses | 1,175 |
| Professional Services | 105 |
| | |
| Total Account 426.4 | 232,665 |
| 01. P. 1. 1 | |
| Other Deductions - Account 426.5 | |
| Integration Activities | 72,878 |
| | , |
| Marketing and Communications | 759,810 |
| | |
| Environmental Protection Agency Fine | 8,000 |
| Miscellaneous | 81 |
| | |
| Total Account 426.5 | 840,769 |
| | |
| | |
| | |

Particulars Concerning Certain Income Deductions and Interest Charges Accounts

Gulf Power Company
For the Year Ended December 31, 2020

Report the information specified below, in the order given, for the respective income deduction and interest charges accounts. Provide a subheading for each account and a total for the account. Additional columns may be added if deemed appropriate with respect to any account.

- (a) Miscellaneous Amortization (Account 425) -- Describe the nature of items included in this account, the contra account charged, the total of amortization charges for the year, and the period of amortization.
- (b) Miscellaneous Income Deductions -- Report the nature, payee, and amount of other income deductions for the year as required by Accounts 426.1, Donations; 426.2, Life Insurance; 426.3, Penalties; 426.4, Expenditures for Certain Civic, Political and related Activities; and 426.5, Other Deductions, of the Uniform System of Accounts. Amounts of less than 5% of each account total for the year (or \$1,000, whichever is greater) may be grouped by classes within the above accounts.
- (c) Interest on Debt to Associated Companies (Account 430) -- For each associated company to which interest on debt was incurred during the year, indicate the amount and interest rate respectively for (a) advances on notes, (b) advances on open account, (c) notes payable, (d) accounts payable, and (e) other debt, and total interest. Explain the nature of other debt on which interest was incurred during the year.
- (d) Other Interest Expense (Account 431) -- Report particulars (details) including the amount and interest rate for other interest charges incurred during the year.

| Item | Amount |
|---|-----------|
| (c) Interest on Debt to Associated Companies - Account 430: | - |
| (d) Other Interest Expense - Account 431: | |
| Commercial Paper (Various Rates) | 2,116,291 |
| Credit Line Commitment Fees (Various Rates) | 581,820 |
| Variable Term Loan (Various Rates) | 2,692,432 |
| Customer Deposits* | 792,356 |
| Fuel Over/Under Recovered (Various Rates) | 56,753 |
| Purchased Power Capacity Clause Cost Recovery Over/Under Recovered (Various Rates) | 399 |
| Environmental Over/Under Recovered (Various Rates) | (24,769) |
| Conservation Over/Under Recovered (Various Rates) | 26,695 |
| Miscellaneous (Various Rates) | (6,662) |
| Total Account 431 | 6,235,314 |
| *Non-residential customers with cash deposits who have had 23 months or more of continuous service and have maintained a prompt payment record during the last 12 months are entitled to receive interest at the simple rate of 3% per annum. All other customers with cash deposits receive interest at the simple rate of 2% per annum. | |

| FLOR | RIDA PUBLIC SERVICE COMMISSION | EXPLANATION: | | Type of Data Shown: |
|---|---|--------------|---|--|
| COMPANY: FLORIDA POWER & LIGHT COMPANY AND SUBSIDIARIES (CONSOLIDATED) | | | and all subsequent Quarterly Reports. The company shall file all Quarterly and Annual Reports as they become available during the proceeding. | Projected Test Year Ended// Prior Year Ended// X Historical Test Year Ended 12/31/20 |
| DOC | KET NO.: 20210015-EI | | | Witness: Keith Ferguson |
| 1 2 3 4 5 6 6 7 8 9 10 11 12 13 14 15 16 17 18 19 20 21 22 23 24 25 26 27 28 29 30 31 32 33 34 35 | NEXTERA ENERGY, INC.'S 2020 ANNUAL REPORT TO SHATHEREFORE, IT ADDRESSES FPL AND GULF AS SEPARAT NEXTERA ENERGY, INC. DOES NOT PUBLISH QUARTERLY | E ENTITIES. | TACHED. GULF AND FPL HAD NOT BEEN CONSOLIDATED DURING 2020. AREHOLDERS. | |

Supporting Schedules: Recap Schedules:



ANNUAL REPORT 2020





Energy, Inc.'s other operations.



UNITED STATES SECURITIES AND EXCHANGE COMMISSION Washington, D.C. 20549 FORM 10-K

OR

| ☐ TRANSITION REP | PORT PURSUANT TO SECTION 13 OR 15(For the transition period from | | HANGE ACT OF 1934 |
|--|--|---|--|
| Commission File Number | Exact name of registrants as charters, address of principal ex registrants' telephone | ecutive offices and | IRS Employer Identification Number |
| 1-8841 | NEXTERA ENERO | GY, INC. | 59-2449419 |
| 2-27612 | FLORIDA POWER & LIG | HT COMPANY | 59-0247775 |
| State or other jurisdiction of incorpo | • | a 33408 | |
| Securities registered pursuant to Securities | ction 12(b) of the Act: | | |
| Registrants | Title of each class | Trading Symbol(s) | Name of each exchange on which registered |
| NextEra Energy, Inc. | Common Stock, \$0.01 Par Value | NEE | New York Stock Exchange |
| | 4.872% Corporate Units | NEE.PRO | New York Stock Exchange |
| | 5.279% Corporate Units | NEE.PRP | New York Stock Exchange |
| | 6.219% Corporate Units | NEE.PRQ | New York Stock Exchange |
| Florida Power & Light Company | None | | |
| Indicate by check mark if the registrants | s are well-known seasoned issuers, as defined in F | Rule 405 of the Securities Act of 193 | 3. |
| NextEra Energy, Inc. Yes | ☑ No □ | Florida Power & Light Company | Yes ☑ No □ |
| Indicate by check mark if the registrants | s are not required to file reports pursuant to Section | n 13 or Section 15(d) of the Securities | es Exchange Act of 1934. |
| NextEra Energy, Inc. Yes | □ No ☑ | Florida Power & Light Company | Yes □ No ☑ |
| | gistrants (1) have filed all reports required to be filen subject to such filing requirements for the past 9 | | curities Exchange Act of 1934 during the |
| NextEra Energy, Inc. Yes | ☑ No □ | Florida Power & Light Company | Yes ☑ No □ |
| Indicate by check mark whether the reg S-T during the preceding 12 months. | gistrants have submitted electronically every Intera | active Data File required to be subm | nitted pursuant to Rule 405 of Regulation |
| NextEra Energy, Inc. Yes | ☑ No □ | Florida Power & Light Company | Yes ☑ No □ |
| Indicate by check mark whether the reggrowth company. | gistrants are a large accelerated filer, an accelerate | ed filer, a non-accelerated filer, a sn | naller reporting company, or an emerging |
| | Accelerated Filer ☑ Accelerated Filer ☐ Non-Accel Accelerated Filer ☐ Accelerated Filer ☐ Non-Acce | | |
| 0 0 0 1 37 | te by check mark if the registrants have elected no I pursuant to Section 13(a) of the Securities Excha | · | od for complying with any new or revised |
| | registrant has filed a report on and attestation to it of the Sarbanes-Oxley Act (15 U.S.C. 7262(b) | | |
| Indicate by check mark whether the reg | istrants are shell companies (as defined in Rule 12 | 2b-2 of the Securities Exchange Act | of 1934). Yes □ No ☑ |
| Aggregate market value of the voting a price on the Composite Tape on June 3 | and non-voting common equity of NextEra Energy 0, 2020) was \$117,405,158,883. | , Inc. held by non-affiliates at June | a 30, 2020 (based on the closing market |
| There was no voting or non-voting com- | mon equity of Florida Power & Light Company held | d by non-affiliates at June 30, 2020. | |
| | nc. common stock, \$0.01 par value, outstanding at | | |
| Number of shares of Florida Power & I record, by NextEra Energy, Inc.: 1,000 | Light Company common stock, without par value, | outstanding at January 31, 2021, a | Ill of which were held, beneficially and of |
| | DOCUMENTS INCORPORAT | ED BY REFERENCE | |
| Portions of NextEra Energy, Inc.'s Proxy | y Statement for the 2021 Annual Meeting of Sharel | nolders are incorporated by reference | ce in Part III hereof. |

Florida Power & Light Company meets the conditions set forth in General Instruction I.(1)(a) and (b) of Form 10-K and is therefore filing this Form with the reduced disclosure format.

This combined Form 10-K represents separate filings by NextEra Energy, Inc. and Florida Power & Light Company. Information contained herein relating to an individual registrant is filed by that registrant on its own behalf. Florida Power & Light Company makes no representations as to the information relating to NextEra

DEFINITIONS

Acronyms and defined terms used in the text include the following:

| Term | Meaning |
|-------------------------------------|--|
| AFUDC - equity | equity component of allowance for funds used during construction |
| Bcf | billion cubic feet |
| CAISO | California Independent System Operator |
| capacity clause | capacity cost recovery clause, as established by the FPSC |
| DOE | U.S. Department of Energy |
| environmental clause | environmental cost recovery clause |
| EPA | U.S. Environmental Protection Agency |
| ERCOT | Electric Reliability Council of Texas |
| FERC | U.S. Federal Energy Regulatory Commission |
| Florida Southeast Connection | Florida Southeast Connection, LLC, a wholly owned NextEra Energy Resources subsidiary |
| FPL | the legal entity, Florida Power & Light Company, and prior to the merger of FPL and Gulf Power, an operating segment of NEE |
| | |
| FPL segment | post-merger, FPL, excluding Gulf Power, and an operating segment of NEE and FPL |
| FPSC fuel eleves | Florida Public Service Commission |
| fuel clause | fuel and purchased power cost recovery clause, as established by the FPSC |
| GAAP | generally accepted accounting principles in the U.S. |
| GHG | greenhouse gas(es) |
| Gulf Power | prior to January 1, 2021, the legal entity, Gulf Power Company, and an operating segment of NEE; thereafter, an operating division of FPL and operating segment of FPL and NEE |
| ISO | independent system operator |
| ISO-NE | ISO New England Inc. |
| ITC | investment tax credit |
| kW | kilowatt |
| kWh | kilowatt-hour(s) |
| Management's Discussion | Item 7. Management's Discussion and Analysis of Financial Condition and Results of Operations |
| MISO | Midcontinent Independent System Operator |
| MMBtu | One million British thermal units |
| mortgage | mortgage and deed of trust dated as of January 1, 1944, from FPL to Deutsche Bank Trust Company Americas, as supplemented and amended |
| MW | megawatt(s) |
| MWh | megawatt-hour(s) |
| NEE | NextEra Energy, Inc. |
| NEECH | NextEra Energy Capital Holdings, Inc. |
| NEER | an operating segment comprised of NextEra Energy Resources and NEET |
| NEET | NextEra Energy Transmission, LLC |
| NEP | NextEra Energy Partners, LP |
| NEP OpCo | NextEra Energy Operating Partners, LP |
| NERC | North American Electric Reliability Corporation |
| net capacity | net ownership interest in pipeline(s) capacity |
| net generating capacity | net ownership interest in plant(s) capacity |
| net generation | net ownership interest in plant(s) generation |
| Note | Note to consolidated financial statements |
| NextEra Energy Resources | NextEra Energy Resources, LLC |
| NRC | U.S. Nuclear Regulatory Commission |
| NYISO | New York Independent System Operator |
| O&M expenses | other operations and maintenance expenses in the consolidated statements of income |
| OEB | Ontario Energy Board |
| OTC | over-the-counter |
| OTTI | other than temporary impairment |
| PJM | PJM Interconnection, LLC |
| PMI Doint Booch | NextEra Energy Marketing, LLC |
| Point Beach | Point Beach Nuclear Power Plant |
| PTC | production tax credit Public Littlity Commission of Toyon |
| PUCT | Public Utility Commission of Texas |
| | photovoltaic The American Recovery and Reinvestment Act of 2009, as amended |
| Recovery Act | The American Recovery and Reinvestment Act of 2009, as amended |
| regulatory ROE | return on common equity as determined for regulatory purposes |
| RPS | renewable portfolio standards |
| RTO Sabal Trail | regional transmission organization |
| Sabal Trail | Sabal Trail Transmission, LLC, an entity in which a NextEra Energy Resources subsidiary has a 42.5% ownership interest |
| Seabrook SEC | Seabrook Station |
| | U.S. Securities and Exchange Commission |
| storm protection plan tax reform | storm protection plan cost recovery clause, as established by the FPSC |
| | Tax Cuts and Jobs Act |
| U.S. | United States of America |

NEE, FPL, NEECH, NextEra Energy Resources and NEET each has subsidiaries and affiliates with names that may include NextEra Energy, FPL, NextEra Energy Resources, NextEra Energy Transmission, NextEra, FPL Group, FPL Energy, FPLE, NEP and similar references. For convenience and simplicity, in this report the terms NEE, FPL, NEECH, NextEra Energy Resources, NEET and NEER are sometimes used as abbreviated references to specific subsidiaries, affiliates or groups of subsidiaries or affiliates. The precise meaning depends on the context.

TABLE OF CONTENTS

| | | Page No. |
|-------------|---|----------------|
| Definitions | | 2 |
| Forward-Lo | oking Statements | 3 |
| | | |
| | PART I | |
| Item 1. | Business | 4 |
| Item 1A. | Risk Factors | 20 |
| Item 1B. | Unresolved Staff Comments | 31 |
| Item 2. | Properties | 32 |
| Item 3. | Legal Proceedings | 32 |
| Item 4. | Mine Safety Disclosures | 32 |
| | | |
| | PART II | |
| Item 5. | Market for Registrants' Common Equity, Related Stockholder Matters and Issuer Purchases of Equity Securities | 33 |
| Item 6. | Selected Financial Data | 33 |
| Item 7. | | 34 |
| Item 7. | Management's Discussion and Analysis of Financial Condition and Results of Operations Quantitative and Qualitative Disclosures About Market Risk | 54 |
| | | 5 4 |
| Item 8. | Financial Statements and Supplementary Data Changes in and Disagreements With Association and Financial Disagreements. | 114 |
| | Changes in and Disagreements With Accountants on Accounting and Financial Disclosure Controls and Procedures | 114 |
| Item 9A. | Other Information | 114 |
| Item 9B. | Other Information | 114 |
| | PART III | |
| Item 10. | Directors, Executive Officers and Corporate Governance | 115 |
| Item 11. | Executive Compensation | 115 |
| Item 12. | Security Ownership of Certain Beneficial Owners and Management and Related Stockholder Matters | 115 |
| Item 13. | Certain Relationships and Related Transactions, and Director Independence | 115 |
| Item 14. | Principal Accounting Fees and Services | 116 |
| | | |
| | PART IV | |
| Item 15. | Exhibits, Financial Statement Schedules | 117 |
| Item 16. | Form 10-K Summary | 124 |
| Signatures | | 125 |

FORWARD-LOOKING STATEMENTS

This report includes forward-looking statements within the meaning of the Private Securities Litigation Reform Act of 1995. Any statements that express, or involve discussions as to, expectations, beliefs, plans, objectives, assumptions, strategies, future events or performance (often, but not always, through the use of words or phrases such as may result, are expected to, will continue, is anticipated, believe, will, could, should, would, estimated, may, plan, potential, future, projection, goals, target, outlook, predict and intend or words of similar meaning) are not statements of historical facts and may be forward looking. Forward-looking statements involve estimates, assumptions and uncertainties. Accordingly, any such statements are qualified in their entirety by reference to, and are accompanied by, important factors included in Part I, Item 1A. Risk Factors (in addition to any assumptions and other factors referred to specifically in connection with such forward-looking statements) that could have a significant impact on NEE's and/or FPL's operations and financial results, and could cause NEE's and/or FPL's actual results to differ materially from those contained or implied in forward-looking statements made by or on behalf of NEE and/or FPL in this combined Form 10-K, in presentations, on their respective websites, in response to questions or otherwise.

Any forward-looking statement speaks only as of the date on which such statement is made, and NEE and FPL undertake no obligation to update any forward-looking statement to reflect events or circumstances, including, but not limited to, unanticipated events, after the date on which such statement is made, unless otherwise required by law. New factors emerge from time to time and it is not possible for management to predict all of such factors, nor can it assess the impact of each such factor on the business or the extent to which any factor, or combination of factors, may cause actual results to differ materially from those contained or implied in any forward-looking statement.

Item 1. Business

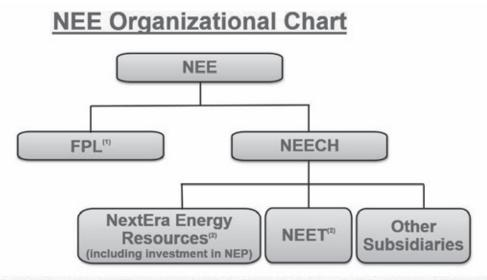
OVERVIEW

NEE is one of the largest electric power and energy infrastructure companies in North America and a leader in the renewable energy industry. NEE has two principal businesses, FPL, including Gulf Power, and NEER. FPL is the largest electric utility in the state of Florida and one of the largest electric utilities in the U.S. FPL's strategic focus is centered on investing in generation, transmission and distribution facilities to deliver on its value proposition of low customer bills, high reliability, outstanding customer service and clean energy solutions for the benefit of its more than 5.6 million customers. NEER is the world's largest generator of renewable energy from the wind and sun, as well as a world leader in battery storage. NEER's strategic focus is centered on the development, construction and operation of long-term contracted assets throughout the U.S. and Canada, primarily consisting of clean energy solutions such as renewable generation facilities and battery storage projects, and electric transmission facilities.

In January 2019, NEE acquired Gulf Power, a rate-regulated electric utility engaged in the generation, transmission, distribution and sale of electric energy in northwest Florida. On January 1, 2021, FPL and Gulf Power merged, with FPL as the surviving entity. However, FPL will continue to be regulated as two separate ratemaking entities in the former service areas of FPL and Gulf Power until the FPSC approves consolidation of the FPL and Gulf Power rates and tariffs. FPL has notified the FPSC of its intent to submit such a request as part of its upcoming base rate proceeding to be initiated in March 2021 (see FPL - FPL Regulation - FPL Electric Rate Regulation - Base Rates - FPL 2021 Base Rate Proceeding). FPL and Gulf Power will continue to be separate operating segments of NEE as well as FPL, through 2021. For purposes of discussion herein, prior to the merger, the use of the term "FPL" represents FPL the legal entity, which excludes Gulf Power, and "Gulf Power" represents Gulf Power Company the legal entity; post-merger "FPL" represents the legal entity, including Gulf Power, "FPL segment" represents FPL, excluding Gulf Power, and "Gulf Power" represents an operating division of FPL.

As described in more detail in the following sections, NEE seeks to create value in its two principal businesses by meeting its customers' needs more economically and more reliably than its competitors. NEE's strategy has resulted in profitable growth over sustained periods at both FPL and NEER. Management seeks to grow each business in a manner consistent with the varying opportunities available to it; however, management believes that the diversification and balance represented by FPL and NEER is a valuable characteristic of the enterprise and recognizes that each business contributes to NEE's financial strength in different ways. FPL and NEER share a common platform with the objective of lowering costs and creating efficiencies for their businesses. NEE and its subsidiaries, with employees totaling approximately 14,900 as of December 31, 2020, continue to develop and implement enterprise-wide initiatives focused on improving productivity, process effectiveness and quality.

NEE's segments for financial reporting purposes are the FPL segment, Gulf Power and NEER. NEECH, a wholly owned subsidiary of NEE, owns and provides funding for NEE's operating subsidiaries, other than FPL and its subsidiaries. NEP, an affiliate of NextEra Energy Resources, acquires, manages and owns contracted clean energy projects with stable, long-term cash flows. See NEER section below for further discussion of NEP. The following diagram depicts NEE's simplified ownership structure:

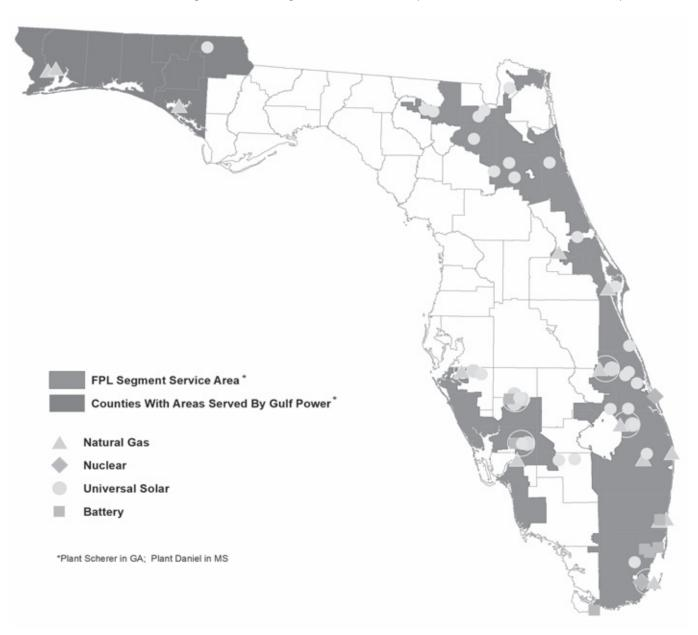


(1) On January 1, 2021, FPL and Gulf Power merged, with FPL as the surviving entity. For financial reporting purposes, the FPL segment and Gulf Power will continue to be reported as separate segments in 2021.
(2) Comprises the NEER segment.

FPL

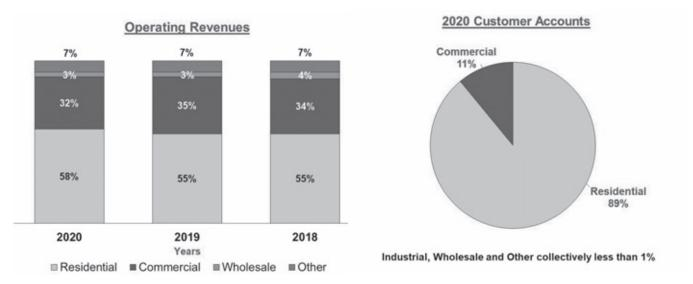
FPL is a rate-regulated electric utility engaged primarily in the generation, transmission, distribution and sale of electric energy in Florida. FPL is the largest electric utility in the state of Florida and one of the largest electric utilities in the U.S. At December 31, 2020, FPL had approximately 28,400 MW of net generating capacity, approximately 76,200 circuit miles of transmission and distribution lines and 673 substations. FPL provides service to its electric customers through integrated transmission and distribution systems that link its generation facilities to its customers. In 2018, FPL acquired a retail gas business (see Note 6 - Other).

On January 1, 2021, FPL and Gulf Power merged, with FPL as the surviving entity. However, FPL will continue to be regulated as two separate ratemaking entities in the former service areas of FPL and Gulf Power until the FPSC approves consolidation of the FPL and Gulf Power rates and tariffs. FPL and Gulf Power will continue to be separate operating segments of NEE as well as FPL, through 2021. See FPL - FPL Regulation - FPL Electric Rate Regulation - Base Rates - FPL 2021 Base Rate Proceeding and Gulf Power below. Following the merger, FPL now serves more than 11 million people through more than 5.6 million customer accounts. The following map shows FPL's service areas and plant locations, which cover most of the east and lower west coasts of Florida and are in eight counties throughout northwest Florida (see FPL Sources of Generation below).



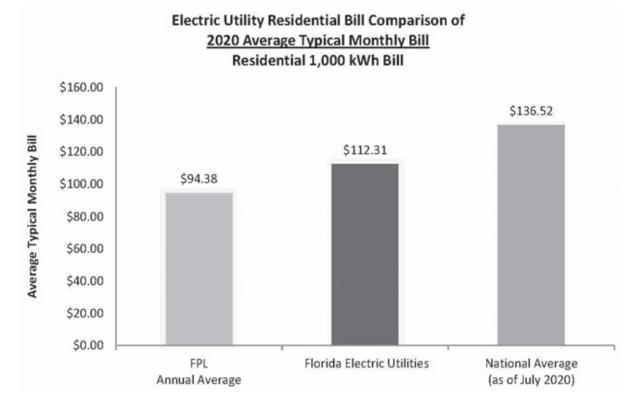
CUSTOMERS AND REVENUE

FPL's primary source of operating revenues is from its retail customer base; it also serves a limited number of wholesale customers within Florida. The percentage of FPL's operating revenues and customer accounts by customer class were as follows:



For both retail and wholesale customers, the prices (or rates) that FPL may charge are approved by regulatory bodies, by the FPSC in the case of retail customers and by the FERC in the case of wholesale customers. In general, under U.S. and Florida law, regulated rates are intended to cover the cost of providing service, including a reasonable rate of return on invested capital. Since the regulatory bodies have authority to determine the relevant cost of providing service and the appropriate rate of return on capital employed, there can be no guarantee that FPL will be able to earn any particular rate of return or recover all of its costs through regulated rates. See FPL Regulation below.

FPL seeks to maintain attractive rates for its customers. Since rates are largely cost-based, maintaining low rates requires a strategy focused on developing and maintaining a low-cost position, including the implementation of ideas generated from cost savings initiatives. A common benchmark used in the electric power industry for comparing rates across companies is the price of 1,000 kWh of consumption per month for a residential customer. FPL's 2020 average bill for 1,000 kWh of monthly residential usage was well below both the average of reporting electric utilities within Florida and the July 2020 national average (the latest date for which this data is available) as indicated below:



FRANCHISE AGREEMENTS AND COMPETITION

FPL's service to its electric retail customers is provided primarily under franchise agreements negotiated with municipalities or counties. During the term of a franchise agreement, which is typically 30 years, the municipality or county agrees not to form its own utility, and FPL has the right to offer electric service to residents. At December 31, 2020, FPL held 192 franchise agreements with various municipalities and counties in Florida with varying expiration dates through 2050. These franchise agreements covered approximately 88% of FPL's retail customer base in Florida. At December 31, 2020, FPL also provided service to customers in 11 other municipalities and to 23 unincorporated areas within its service area without franchise agreements pursuant to the general obligation to serve as a public utility. FPL relies upon Florida law for access to public rights of way.

Because any customer may elect to provide his/her own electric services, FPL effectively must compete for an individual customer's business. As a practical matter, few customers provide their own service at the present time since FPL's cost of service is lower than the cost of self-generation for the vast majority of customers. Changing technology, economic conditions and other factors could alter the favorable relative cost position that FPL currently enjoys; however, FPL seeks as a matter of strategy to ensure that it delivers superior value, in the form of low customer bills, high reliability, outstanding customer service and clean energy solutions.

In addition to self-generation by residential, commercial and industrial customers, FPL also faces competition from other suppliers of electrical energy to wholesale customers and from alternative energy sources. In each of 2020, 2019 and 2018, operating revenues from wholesale and industrial electric customers combined represented approximately five percent of FPL's total operating revenues.

For the building of new steam and solar generating capacity of 75 MW or greater, the FPSC requires investor-owned electric utilities, including FPL, to issue a request for proposal (RFP) except when the FPSC determines that an exception from the RFP process is in the public interest. The RFP process allows independent power producers and others to bid to supply the new generating capacity. If a bidder has the most cost-effective alternative, meets other criteria such as financial viability and demonstrates adequate expertise and experience in building and/or operating generating capacity of the type proposed, the investor-owned electric utility would seek to negotiate a purchased power agreement with the selected bidder and request that the FPSC approve the terms of the purchased power agreement and, if appropriate, provide the required authorization for the construction of the bidder's generating capacity.

FPL SOURCES OF GENERATION

At December 31, 2020, FPL's resources for serving load consisted of approximately 28,528 MW, of which 28,414 MW were from FPL-owned facilities and 114 MW were available through purchased power agreements. FPL owned and operated 30 units that used fossil fuels, primarily natural gas, with generating capacity of 22,008 MW and had a joint ownership interest in Scherer Unit No. 4, a coal unit located in Georgia which it does not operate, with net generating capacity of 634 MW. During 2020, FPL announced plans to retire Scherer Unit No. 4 in early 2022 (see Note 7 - Jointly-Owned Electric Plants). In addition, FPL owned, or had undivided interests in, and operated 4 nuclear units with net generating capacity totaling 3,502 MW (see Nuclear Operations below) and owned and operated 32 solar generation facilities with generating capacity totaling 2,270 MW. FPL customer usage and operating revenues are typically higher during the summer months, largely due to the prevalent use of air conditioning in its service area. Occasionally, unusually cold temperatures during the winter months result in significant increases in electricity usage for short periods of time.

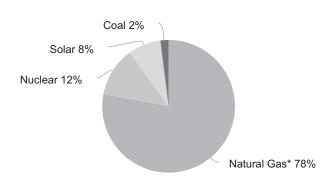
FPL is in the process of modernizing two generating units at its Lauderdale facility to a high-efficiency, clean-burning natural gas unit (Dania Beach Clean Energy Center). The Dania Beach Clean Energy Center is expected to provide approximately 1,200 MW of generating capacity and to be in service in 2022. FPL is also in the process of completing the construction of the final nine of twenty planned 74.5 MW solar power plants dedicated to its SolarTogether program, a voluntary community solar program approved by the FPSC that gives certain FPL electric customers an opportunity to participate directly in the expansion of solar energy and receive credits on their related monthly customer bill. The final nine plants are expected to be placed in service by mid-2021.

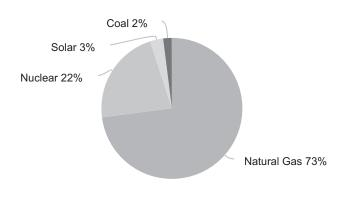
Fuel Sources

FPL relies upon a mix of fuel sources for its generation facilities, the ability of some of its generation facilities to operate on both natural gas and oil, and on purchased power to maintain the flexibility to achieve a more economical fuel mix in order to respond to market and industry developments.

2020 Net Generating Capacity by Fuel Type MW

2020 Net Generation by Fuel Type MWh





<u>Significant Fuel and Transportation Contracts.</u> At December 31, 2020, FPL had the following significant fuel and transportation contracts in place:

- firm transportation contracts with seven different transportation suppliers for natural gas pipeline capacity for an aggregate maximum quantity of 3,169,000 MMBtu/day with expiration dates ranging from 2021 to 2042 (see Note 15 -Contracts);
- several contracts for the supply of uranium and the conversion, enrichment and fabrication of nuclear fuel with expiration dates ranging from March 2021 through 2032; and
- short- and medium-term natural gas supply contracts to provide a portion of FPL's anticipated needs for natural gas. The remainder of FPL's natural gas requirements is purchased in the spot market.

Nuclear Operations

At December 31, 2020, FPL owned, or had undivided interests in, and operated the four nuclear units in Florida discussed below. FPL's nuclear units are periodically removed from service to accommodate planned refueling and maintenance outages, including inspections, repairs and certain other modifications. Scheduled nuclear refueling outages require the unit to be removed from service for variable lengths of time.

| Facility | FPL's Ownership (MW) | Beginning of Next Scheduled Refueling Outage | Operating License Expiration Date |
|-------------------------|----------------------|---|-----------------------------------|
| St. Lucie Unit No. 1 | 981 | April 2021 | 2036 |
| St. Lucie Unit No. 2 | 840 ^(a) | August 2021 | 2043 |
| Turkey Point Unit No. 3 | 837 | October 2021 | 2052 |
| Turkey Point Unit No. 4 | 844 | March 2022 | 2053 |

⁽a) Excludes 147 MW operated by FPL but owned by non-affiliates.

NRC regulations require FPL to submit a plan for decontamination and decommissioning five years before the projected end of plant operation. FPL's current plans, under the existing operating licenses, provide for St. Lucie Unit No. 1 to be shut down in 2036 with decommissioning activities to be integrated with the dismantlement of St. Lucie Unit No. 2 commencing in 2043. Current plans provide for the dismantlement of Turkey Point Units Nos. 3 and 4 with decommissioning activities commencing in 2052 and 2053, respectively.

^{*}approximately 71% has dual fuel capability

FPL's nuclear facilities use both on-site storage pools and dry storage casks to store spent nuclear fuel generated by these facilities, which are expected to provide sufficient storage of spent nuclear fuel that is generated at these facilities through license expiration.

FPL ENERGY MARKETING AND TRADING

FPL's Energy Marketing & Trading division (EMT) buys and sells wholesale energy commodities, such as natural gas, oil and electricity. EMT procures natural gas and oil for FPL's use in power generation and sells excess natural gas, oil and electricity. EMT also uses derivative instruments (primarily swaps, options and forwards) to manage the physical and financial risks inherent in the purchase and sale of fuel and electricity. Substantially all of the results of EMT's activities are passed through to customers in the fuel or capacity clauses. See Management's Discussion - Energy Marketing and Trading and Market Risk Sensitivity and Note 3.

FPL REGULATION

FPL's operations are subject to regulation by a number of federal, state and other organizations, including, but not limited to, the following:

- the FPSC, which has jurisdiction over retail rates, service area, issuances of securities, planning, siting and construction of facilities, among other things;
- the FERC, which oversees the acquisition and disposition of generation, transmission and other facilities, transmission of
 electricity and natural gas in interstate commerce, proposals to build and operate interstate natural gas pipelines and
 storage facilities, and wholesale purchases and sales of electric energy, among other things;
- the NERC, which, through its regional entities, establishes and enforces mandatory reliability standards, subject to approval
 by the FERC, to ensure the reliability of the U.S. electric transmission and generation system and to prevent major system
 blackouts:
- the NRC, which has jurisdiction over the operation of nuclear power plants through the issuance of operating licenses, rules, regulations and orders; and
- the EPA, which has the responsibility to maintain and enforce national standards under a variety of environmental laws, in some cases delegating authority to state agencies. The EPA also works with industries and all levels of government, including federal and state governments, in a wide variety of voluntary pollution prevention programs and energy conservation efforts.

FPL Electric Rate Regulation

The FPSC sets rates at a level that is intended to allow the utility the opportunity to collect from retail customers total revenues (revenue requirements) equal to its cost of providing service, including a reasonable rate of return on invested capital. To accomplish this, the FPSC uses various ratemaking mechanisms, including, among other things, base rates and cost recovery clauses. Although FPL and Gulf Power merged effective January 1, 2021, FPL will continue to be regulated as two separate rate making entities until the FPSC approves consolidation of the FPL and Gulf Power rates and tariffs (see FPL 2021 Base Rate Proceeding below).

<u>Base Rates.</u> In general, the basic costs of providing electric service, other than fuel and certain other costs, are recovered through base rates, which are designed to recover the costs of constructing, operating and maintaining the utility system. These basic costs include O&M expenses, depreciation and taxes, as well as a return on investment in assets used and useful in providing electric service (rate base). At the time base rates are established, the allowed rate of return on rate base approximates the FPSC's determination of the utility's estimated weighted-average cost of capital, which includes its costs for outstanding debt and an allowed return on common equity. The FPSC monitors the utility's actual regulatory ROE through a surveillance report that is filed monthly with the FPSC. The FPSC does not provide assurance that any regulatory ROE will be achieved. Base rates are determined in rate proceedings or through negotiated settlements of those proceedings. Proceedings can occur at the initiative of the utility or upon action by the FPSC. Existing base rates remain in effect until new base rates are approved by the FPSC.

FPL Base Rates Effective January 2017 - In December 2016, the FPSC issued a final order approving a stipulation and settlement between FPL and several intervenors in FPL's base rate proceeding (2016 rate agreement). Key elements of the 2016 rate agreement, which became effective in January 2017, include, among other things, the following:

- New retail base rates and charges were established resulting in the following increases in annualized retail base revenues:
 - \$400 million beginning January 1, 2017;
 - \$211 million beginning January 1, 2018; and
 - \$200 million beginning April 1, 2019 for a new approximately 1,720 MW natural gas-fired combined-cycle unit in Okeechobee County, Florida (Okeechobee Clean Energy Center) that achieved commercial operation on March 31, 2019.

- In addition, FPL received base rate increases in 2018 through 2020 associated with the addition of approximately 1,200 MW of new solar generating capacity that became operational during that timeframe.
- FPL's allowed regulatory ROE is 10.55%, with a range of 9.60% to 11.60%. If FPL's earned regulatory ROE falls below 9.60%, FPL may seek retail base rate relief. If the earned regulatory ROE rises above 11.60%, any party with standing, other than FPL, may seek a review of FPL's retail base rates.
- Subject to certain conditions, FPL may amortize, over the term of the 2016 rate agreement, up to \$1.0 billion of depreciation reserve surplus plus the reserve amount that remained under FPL's previous rate agreement (approximately \$250 million), provided that in any year of the 2016 rate agreement FPL must amortize at least enough reserve to maintain a 9.60% earned regulatory ROE but may not amortize any reserve that would result in an earned regulatory ROE in excess of 11.60%.
- Future storm restoration costs would be recoverable on an interim basis beginning 60 days from the filing of a cost recovery petition, but capped at an amount that could produce a surcharge of no more than \$4 for every 1,000 kWh of usage on residential bills during the first 12 months of cost recovery. Any additional costs would be eligible for recovery in subsequent years. If storm restoration costs exceed \$800 million in any given calendar year, FPL may request an increase to the \$4 surcharge to recover amounts above \$400 million. See Note 1 Storm Funds, Storm Reserves and Storm Cost Recovery.

FPL 2021 Base Rate Proceeding - On January 11, 2021, FPL filed a formal notification with the FPSC indicating its intent to initiate a base rate proceeding by submitting a four-year rate plan that would begin in January 2022 replacing the 2016 rate agreement. As Gulf Power legally merged with FPL on January 1, 2021, the notification indicates that the plan will include the total revenue requirements of the combined utility system, reflecting the legal and operational consolidation of Gulf Power into FPL. The notification also states that, based on preliminary estimates, FPL expects to request a general base annual revenue requirement increase of approximately \$1.1 billion effective January 2022 and a subsequent annual increase of approximately \$615 million effective January 2023. The plan is also expected to request authority for a Solar Base Rate Adjustment (SoBRA) mechanism to recover, subject to FPSC review, the revenue requirements of up to 900 MW of solar projects in 2024 and up to 900 MW in 2025. If the full amount of new solar capacity allowed under the proposed SoBRA mechanism were constructed, FPL's preliminary estimate is that it would result in base rate adjustments of approximately \$140 million in 2024 and \$140 million in 2025. The proposed SoBRA mechanism adjustments would be offset, in part, by a reduction in FPL's fuel costs. Under the filing, FPL does not expect to request further adjustments to general base annual revenue requirements to be effective before January 2026. In addition, FPL expects to propose an allowed regulatory ROE midpoint of 11.50%, which includes a 50 basis point incentive for superior performance. FPL expects to file its formal request to initiate a base rate proceeding in March 2021.

<u>Cost Recovery Clauses</u>. Cost recovery clauses are designed to permit full recovery of certain costs and provide a return on certain assets allowed to be recovered through various clauses. Cost recovery clause costs are recovered through levelized monthly charges per kWh or kW, depending on the customer's rate class. These cost recovery clause charges are calculated annually based on estimated costs and estimated customer usage for the following year, plus or minus true-up adjustments to reflect the estimated over or under recovery of costs for the current and prior periods. An adjustment to the levelized charges may be approved during the course of a year to reflect revised estimates. FPL recovers costs from customers through the following clauses:

- Fuel primarily fuel costs, the most significant of the cost recovery clauses in terms of operating revenues (see Note 1 -Rate Regulation);
- Storm Protection Plan costs associated with an FPSC-approved transmission and distribution storm protection plan, which includes costs for hardening of overhead transmission and distribution lines, undergrounding of certain distribution lines and vegetation management;
- Capacity primarily certain costs associated with the acquisition of several electric generation facilities (see Note 1 -Rate Regulation);
- · Energy Conservation costs associated with implementing energy conservation programs; and
- Environmental certain costs of complying with federal, state and local environmental regulations enacted after April 1993 and costs associated with three of FPL's solar facilities placed in service prior to 2016.

The FPSC has the authority to disallow recovery of costs that it considers excessive or imprudently incurred. These costs may include, among others, fuel and O&M expenses, the cost of replacing power lost when fossil and nuclear units are unavailable, storm restoration costs and costs associated with the construction or acquisition of new facilities.

FERC

The Federal Power Act grants the FERC exclusive ratemaking jurisdiction over wholesale sales of electricity and the transmission of electricity and natural gas in interstate commerce. Pursuant to the Federal Power Act, electric utilities must maintain tariffs and rate schedules on file with the FERC which govern the rates, terms and conditions for the provision of FERC-jurisdictional wholesale power and transmission services. The Federal Power Act also gives the FERC authority to certify and oversee an electric reliability organization with authority to establish and independently enforce mandatory reliability standards applicable to all users, owners and operators of the bulk-power system. See NERC below. Electric utilities are subject to accounting, record-keeping and reporting requirements administered by the FERC. The FERC also places certain limitations on transactions between electric utilities and their affiliates.

NERC

The NERC has been certified by the FERC as an electric reliability organization. The NERC's mandate is to ensure the reliability and security of the North American bulk-power system through the establishment and enforcement of reliability standards approved by FERC. The NERC's regional entities also enforce reliability standards approved by the FERC. FPL is subject to these reliability standards and incurs costs to ensure compliance with continually heightened requirements, and can incur significant penalties for failing to comply with them.

FPL Environmental Regulation

FPL is subject to environmental laws and regulations as described in the NEE Environmental Matters section below. FPL expects to seek recovery through FPL's and Gulf Power's respective environmental clauses for compliance costs associated with any new environmental laws and regulations.

FPL HUMAN CAPITAL

FPL had approximately 9,100 employees at December 31, 2020, with approximately 31% of these employees represented by the International Brotherhood of Electrical Workers (IBEW), substantially all of which are under a collective bargaining agreement with FPL that expires January 31, 2022.

GULF POWER

Gulf Power, a part of FPL's rate-regulated electric utility system beginning January 1, 2021, is engaged in the generation, transmission, distribution and sale of electric energy in northwest Florida, and is subject to similar regulations described in FPL - FPL Regulation above. Gulf Power operates under a separate base rate settlement agreement, which took effect July 1, 2017, that provides for an allowed regulatory ROE of 10.25%, with a range of 9.25% to 11.25%. As of December 31, 2020, Gulf Power served approximately 474,000 customers in eight counties throughout northwest Florida and had approximately 2,400 MW of primarily fossil-fueled electric net generating capacity and 9,500 miles of transmission and distribution lines located primarily in Florida. See FPL - FPL Regulation - FPL Electric Rate Regulation - Base Rates - FPL 2021 Base Rate Proceeding.

On January 1, 2019, NEE completed the acquisition of all of the outstanding common shares of Gulf Power under a stock purchase agreement with The Southern Company dated May 20, 2018, as amended, for approximately \$4.44 billion in cash consideration and the assumption of approximately \$1.3 billion of Gulf Power debt. On January 1, 2021, Gulf Power merged with FPL, with FPL as the surviving entity. FPL and Gulf Power will continue to be separate operating segments of NEE as well as FPL, through 2021. See Note 6 - Gulf Power Company and - Merger of FPL and Gulf Power for further discussion.

NEER

NEER, comprised of NEE's competitive energy and rate-regulated transmission businesses, is a diversified clean energy business with a strategy that emphasizes the development, construction and operation of long-term contracted assets with a focus on renewable projects. NEE reports NextEra Energy Resources and NEET, a rate-regulated transmission business, on a combined basis for segment reporting purposes, and the combined segment is referred to as NEER. The NEER segment currently owns, develops, constructs, manages and operates electric generation facilities in wholesale energy markets in the U.S. and Canada. NEER, with approximately 23,900 MW of total net generating capacity at December 31, 2020, is one of the largest wholesale generators of electric power in the U.S., including approximately 23,370 MW of net generating capacity across 38 states and 520 MW of net generating capacity in 4 Canadian provinces. At December 31, 2020, NEER operates facilities, in which it has ownership interests, with a total generating capacity of 27,300 MW. NEER produces the majority of its electricity from clean and renewable sources as described more fully below. In addition, NEER develops and constructs battery storage projects, which when combined with its renewable projects, serve to enhance its ability to meet customer needs for a nearly firm generation source. NEER is the world's largest generator of renewable energy from the wind and sun based on 2020 MWh produced on a net generation basis, as well as a world leader in battery storage. NEER also owns and operates rate-regulated transmission facilities, primarily in Texas and California, and transmission lines that connect its electric generation facilities to the electric grid, which are comprised of approximately 215 substations and 1,910 circuit miles of transmission lines at December 31, 2020.

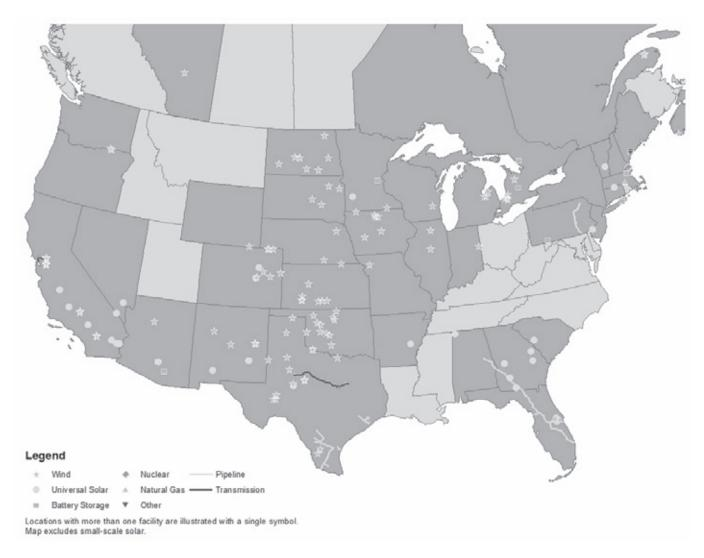
NEER also engages in energy-related commodity marketing and trading activities, including entering into financial and physical contracts. These contracts primarily include power and fuel commodities and their related products for the purpose of providing full energy and capacity requirements services, primarily to distribution utilities in certain markets, and offering customized power and fuel and related risk management services to wholesale customers, as well as to hedge the production from NEER's generation assets that is not sold under long-term power supply agreements. In addition, NEER participates in natural gas, natural gas liquids and oil production through operating and non-operating ownership interests, and in pipeline infrastructure construction, management and operations, through either wholly owned subsidiaries or noncontrolling or joint venture interests, hereafter referred to as the gas infrastructure business. NEER also hedges the expected output from its gas infrastructure production assets to protect against price movements.

NEP - NEP acquires, manages and owns contracted clean energy projects with stable long-term cash flows through a limited partner interest in NEP OpCo. NEP's projects include energy projects contributed by or acquired from NextEra Energy Resources, as well as ownership interests in contracted natural gas pipelines acquired from third parties. NextEra Energy Resources' indirect limited partnership interest in NEP OpCo based on the number of outstanding NEP OpCo common units was approximately 57.2% at December 31, 2020. NextEra Energy Resources accounts for its ownership interest in NEP as an equity method investment with its earnings/losses from NEP as equity in earnings (losses) of equity method investees and accounts for its asset sales to NEP as third-party sales in its consolidated financial statements. See Note 1 - Basis of Presentation. At December 31, 2020, NEP owned, or had an ownership interest in, a portfolio of 38 wind and solar projects with generating capacity totaling approximately 5,730 MW and in contracted natural gas pipelines, all located in the U.S. as further discussed in Generation and Other Operations. NextEra Energy Resources operates all of the energy projects in NEP's portfolio and its ownership interest in the portfolio's generating capacity was approximately 3,379 MW at December 31, 2020.

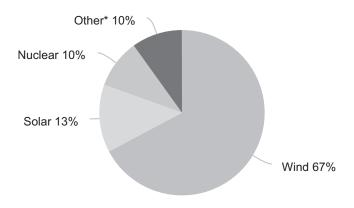
GENERATION AND OTHER OPERATIONS

NEER sells products associated with its generation facilities (energy, capacity, renewable energy credits (RECs) and ancillary services) in competitive markets in regions where those facilities are located. Customer transactions may be supplied from NEER generation facilities or from purchases in the wholesale markets, or from a combination thereof. See Markets and Competition below.

At December 31, 2020, NEER managed or participated in the management of essentially all of the following generation projects, natural gas pipelines and transmission facilities that it wholly owned or in which it had an ownership interest.



2020 Net Generating Capacity by Fuel Type MW



*Primarily natural gas

Generation Assets.

NEER's portfolio of generation assets primarily consist of generation facilities with long-term power sales agreements for substantially all of their capacity and/or energy output. Information related to contracted generation assets at December 31, 2020 was as follows:

- represented approximately 21,983 MW of total net generating capacity;
- weighted-average remaining contract term of the power sales agreements and the remaining life of the PTCs associated with repowered wind facilities of approximately 16 years, based on forecasted contributions to earnings and forecasted amounts of electricity produced by the repowered wind facilities; and
- contracts for the supply of uranium and the conversion, enrichment and fabrication of nuclear fuel have expiration dates ranging from March 2021 through 2033 (see Note 15 Contracts).

NEER's merchant generation assets primarily consist of generation facilities that do not have long-term power sales agreements to sell their capacity and/or energy output and therefore require active marketing and hedging. Merchant generation assets at December 31, 2020 represented approximately 1,913 MW of total net generating capacity, including 1,102 MW from nuclear generation and 805 MW from other peak generation facilities, and are primarily located in the Northeast region of the U.S. NEER utilizes swaps, options, futures and forwards to lock in pricing and manage the commodity price risk inherent in power sales and fuel purchases.

Other Operations.

Gas Infrastructure Business - At December 31, 2020, NextEra Energy Resources had ownership interests in natural gas pipelines, the most significant of which are discussed below, and in oil and gas shale formations located primarily in the Midwest and South regions of the U.S.

| | Miles of Pipeline | Pipeline Location/Route | Ownership | Total Net Capacity (per day) | Actual/Expected In-Service Dates |
|---|-------------------------|--|-----------|------------------------------------|--|
| Operational: | | | | | |
| Texas Pipelines ^(a) | 542 | South Texas | 53.8% | ^{b)} 2.19 Bcf | 1950s - 2015 |
| Sabal Trail ^(c) | 517 | Southwestern Alabama to Central Florida | 42.5% | 0.43 Bcf | June 2017 - May 2020 |
| Florida Southeast Connection(c) | 169 | Central Florida to South Florida | 100% | 0.64 Bcf | June 2017 |
| Central Penn Line ^(d) | 185 | Northeastern Pennsylvania to Southeastern Pennsylvania | 22.3% | 0.29 Bcf - 0.40 Bcf | October 2018 - Mid-2022 |
| Under Construction: | | | | | |
| Mountain Valley Pipeline ^(e) | 303 | Northwestern West Virginia to Southern Virginia | 31.5% | 0.63 Bcf | 2022 |

⁽a) A NEP portfolio of seven natural gas pipelines, of which a third party owns a 10% interest in a 120-mile pipeline with a daily capacity of approximately 2.3 Bcf. Approximately 1.71 Bcf per day of net capacity is contracted with firm ship-or-pay contracts that have expiration dates ranging from 2021 to 2035.

Rate-Regulated Transmission - At December 31, 2020, certain entities within the NEER segment had ownership interests in rate-regulated transmission facilities, the most significant of which are discussed below, which facilities are located primarily in ERCOT, CAISO and Independent Electricity System Operator (IESO) jurisdictions.

| | Miles | Substations | Kilovolt | Location | Rate Regulator | Ownership | Actual/Expected In-Service Dates |
|---------------------------|-------|-------------|-----------------------|---------------------|-------------------|-----------|--|
| Operational: | | | | | | | |
| Lone Star | 330 | 6 | 345 | Central Texas | PUCT | 100% | 2013 |
| Trans Bay Cable | 53 | 2 | 200 DC ^(a) | Northern California | FERC | 100% | 2010 |
| Under Construction: | | | | | | | |
| NextBridge Infrastructure | 280 | - | 230 | Ontario, Canada | OEB | 50% | First Quarter of 2022 |

⁽a) Direct current

In September 2020, a wholly owned subsidiary of NEET entered into agreements to acquire GridLiance Holdco, LP and GridLiance GP, LLC, which owns and operates three FERC-regulated transmission utilities with approximately 700 miles of high-voltage transmission lines across six states. The acquisition is expected to close in the first half of 2021, and is subject to, among other things, certain regulatory approvals. See Note 6 - GridLiance.

Customer Supply and Proprietary Power and Gas Trading - NEER provides commodities-related products to customers, engages in energy-related commodity marketing and trading activities and includes the operations of a retail electricity provider. Through NextEra Energy Resources subsidiary PMI, NEER:

- manages risk associated with fluctuating commodity prices and optimizes the value of NEER's power generation and gas infrastructure production assets through the use of swaps, options, futures and forwards;
- sells output from NEER's plants that is not sold under long-term contracts and procures fossil fuel for use by NEER's generation fleet;
- · provides full energy and capacity requirements to customers; and
- markets and trades energy-related commodity products and provides a wide range of electricity and fuel commodity products as well as marketing and trading services to customers.

⁽b) Ownership percentage based on NextEra Energy Resources limited partnership interest in NEP OpCo common units.

⁽c) See Note 15 - Contracts for a discussion of transportation contracts with FPL.

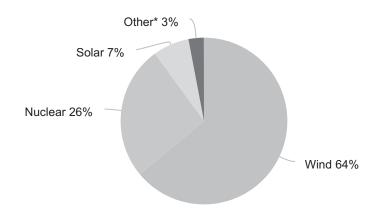
⁽d) NEP has an indirect equity method investment in the Central Penn Line (CPL) which represents an approximately 39% aggregate ownership interest in the CPL.

⁽e) Completion of construction of the natural gas pipeline is subject to certain conditions, including applicable regulatory approvals and the resolution of legal challenges. Also, see Note 4 - Nonrecurring Fair Value Measurements for a discussion of an impairment charge and Note 15 - Contracts for a discussion of a transportation contract with a NextEra Energy Resources subsidiary.

NEER Generation Assets Fuel/Technology Mix

NextEra Energy Resources utilized the following mix of fuel sources for generation facilities in which it has an ownership interest:

2020 Net Generation by Fuel Type MWh



*Primarily natural gas

Wind Facilities

- located in 20 states in the U.S. and 4 provinces in Canada;
- operated a total generating capacity of 18,551 MW at December 31, 2020;
- ownership interests in a total net generating capacity of 16,073 MW at December 31, 2020;
 - all MW are from contracted wind assets located primarily throughout Texas and the Midwest and West regions of the U.S. and Canada;
 - added approximately 2,299 MW of new generating capacity and repowered wind generating capacity totaling 1,412 MW in the U.S. in 2020 and sold assets to NEP (see Note 1 - Disposal of Businesses/Assets and - Sale of Noncontrolling Ownership Interests).

Solar Facilities

- · located in 27 states in the U.S.;
- operated PV and solar thermal facilities with a total generating capacity of 3,629 MW at December 31, 2020;
- ownership interests in PV and solar thermal facilities with a total net generating capacity of 3,160 MW at December 31, 2020;
 - essentially all MW are from contracted solar facilities located primarily throughout the West and South regions of the U.S.;
 - added approximately 625 MW of generating capacity in the U.S. in 2020 (see Note 1 Disposal of Businesses/ Assets and - Sale of Noncontrolling Ownership Interests for asset sales, including sales to NEP).

Nuclear Facilities

At December 31, 2020, NextEra Energy Resources owned, or had undivided interests in, and operated the three nuclear units discussed below. NEER's nuclear units are periodically removed from service to accommodate planned refueling and maintenance outages, including inspections, repairs and certain other modifications. Scheduled nuclear refueling outages require the unit to be removed from service for variable lengths of time.

| Facility | Location | Ownership (MW) | Portfolio Category | Next Scheduled Refueling Outage | Operating License Expiration Date |
|------------------------|---------------|----------------------|---------------------------|---------------------------------|-----------------------------------|
| Seabrook | New Hampshire | 1,102 ^(a) | Merchant | October 2021 | 2050 |
| Point Beach Unit No. 1 | Wisconsin | 595 | Contracted ^(b) | March 2022 | 2030 ^(c) |
| Point Beach Unit No. 2 | Wisconsin | 595 | Contracted ^(b) | October 2021 | 2033 ^(c) |

⁽a) Excludes 147 MW operated by NEER but owned by non-affiliates.

⁽b) NEER sells all of the output of Point Beach Units Nos. 1 and 2 under long-term contracts through their current operating license expiration dates.

c) In 2020, NEER filed an application with the NRC to renew both Point Beach operating licenses for an additional 20 years. License renewal is pending.

NEER is responsible for all nuclear unit operations and the ultimate decommissioning of the nuclear units, the cost of which is shared on a pro-rata basis by the joint owners for the jointly-owned units. NRC regulations require plant owners to submit a plan for decontamination and decommissioning five years before the projected end of plant operation. NEER's nuclear facilities use both on-site storage pools and dry storage casks to store spent nuclear fuel generated by these facilities, which are expected to provide sufficient storage of spent nuclear fuel that is generated at these facilities through current license expiration.

NEER also owns an approximately 70% interest in Duane Arnold Energy Center (Duane Arnold), a nuclear facility located in Iowa that ceased operations in August 2020. NEER submitted a site-specific cost estimate and plan for decontamination and decommissioning to the NRC. All spent nuclear fuel housed onsite is expected to be in long-term dry storage within three years of plant shutdown and until the DOE is able to take possession. NEER estimates that the cost of decommissioning Duane Arnold is fully funded and expects completion by approximately 2080.

Policy Incentives for Renewable Energy Projects

U.S. federal, state and local governments have established various incentives to support the development of renewable energy projects. These incentives include accelerated tax depreciation, PTCs, ITCs, cash grants, tax abatements and RPS programs. Pursuant to the U.S. federal Modified Accelerated Cost Recovery System, wind and solar projects are fully depreciated for tax purposes over a five-year period even though the useful life of such projects is generally much longer than five years.

Owners of utility-scale wind facilities are eligible to claim an income tax credit (the PTC, or an ITC in lieu of the PTC) upon initially achieving commercial operation. The PTC is determined based on the amount of electricity produced by the wind facility during the first ten years of commercial operation. This incentive was created under the Energy Policy Act of 1992 and has been extended several times. Alternatively, an ITC equal to 30% of the cost of a wind facility may be claimed in lieu of the PTC. Owners of solar facilities are eligible to claim a 30% ITC for new solar facilities. Previously, owners of solar facilities could have elected to receive an equivalent cash payment from the U.S. Department of Treasury for the value of the 30% ITC (convertible ITC) for qualifying solar facilities where construction began before the end of 2011 and the facilities were placed in service before 2017. In order to qualify for the PTC (or an ITC in lieu of the PTC) for wind or ITC for solar, construction of a facility must begin before a specified date and the taxpayer must maintain a continuous program of construction or continuous efforts to advance the project to completion. The Internal Revenue Service (IRS) issued guidance stating that the safe harbor for continuous efforts and continuous construction requirements will generally be satisfied if the facility is placed in service no more than four years after the year in which construction of the facility began (extended to five years for a facility that began construction in 2016 or 2017). The IRS also confirmed that retrofitted wind facilities may re-qualify for PTCs or ITCs pursuant to the 5% safe harbor for the begin construction requirement, as long as the cost basis of the new investment is at least 80% of the facility's total fair value. Tax credits for qualifying wind and solar projects are subject to the following schedule.

| | | | | Year constru | ction of projec | t begins ^(a) | | | |
|--------------------------|-------|------|------|--------------|-----------------|-------------------------|------|------|-----------------|
| | 2016 | 2017 | 2018 | 2019 | 2020 | 2021 | 2022 | 2023 | 2024 and beyond |
| PTC ^(b) | 100 % | 80 % | 60 % | 40 % | 60 % | 60 % | - | - | - |
| Wind ITC ^(c) | 30 % | 24 % | 18 % | 12 % | 18 % | 18 % | - | - | - |
| Solar ITC ^(d) | 30 % | 30 % | 30 % | 30 % | 26 % | 26 % | 26 % | 22 % | 10 % |

- (a) A project must be placed in service no more than four years after the year in which construction of the project began (extended to five years for a facility that began construction in 2016 or 2017) to qualify for the PTC or ITC.
- (b) Percentage of the full PTC available for wind projects that begin construction during the applicable year.
- (c) Percentage of eligible project costs that can be claimed as ITC by wind projects that begin construction during the applicable year.
- (d) Percentage of eligible project costs that can be claimed as ITC by solar projects that begin construction during the applicable year. ITC is limited to 10% for solar projects not placed in service before January 1, 2026.

Other countries, including Canada, provide for incentives like feed-in-tariffs for renewable energy projects. The feed-in-tariffs promote renewable energy investments by offering long-term contracts to renewable energy producers, typically based on the cost of generation of each technology.

MARKETS AND COMPETITION

Electricity markets in the U.S. and Canada are regional and diverse in character. All are extensively regulated, and competition in these markets is shaped and constrained by regulation. The nature of the products offered varies based on the specifics of regulation in each region. Generally, in addition to the natural constraints on pricing freedom presented by competition, NEER may also face specific constraints in the form of price caps, or maximum allowed prices, for certain products. NEER's ability to sell the output of its generation facilities may also be constrained by available transmission capacity, which can vary from time to time and can have a significant impact on pricing.

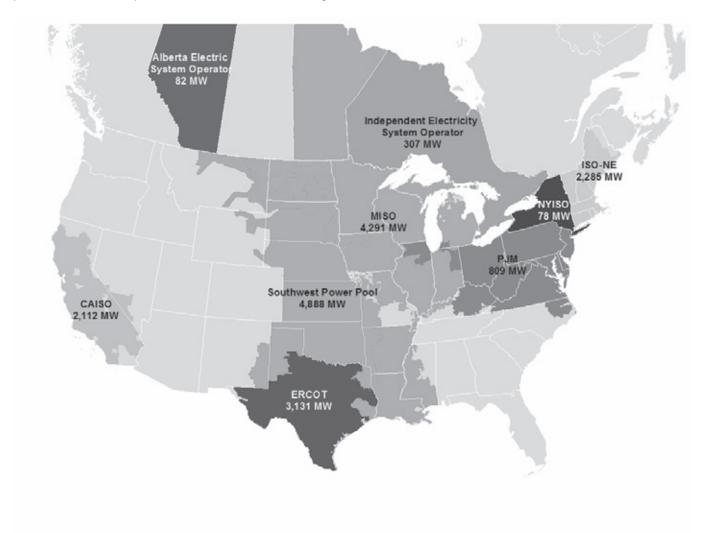
The degree and nature of competition is different in wholesale markets than in retail markets. During 2020, 2019 and 2018, approximately 85% of NEER's revenue was derived from wholesale electricity markets.

Wholesale power generation is a capital-intensive, commodity-driven business with numerous industry participants. NEER primarily competes on the basis of price, but believes the green attributes of NEER's generation assets, its creditworthiness and

its ability to offer and manage reliable customized risk solutions to wholesale customers are competitive advantages. Wholesale power generation is a regional business that is highly fragmented relative to many other commodity industries and diverse in terms of industry structure. As such, there is a wide variation in terms of the capabilities, resources, nature and identity of the companies NEER competes with depending on the market. In wholesale markets, customers' needs are met through a variety of means, including long-term bilateral contracts, standardized bilateral products such as full requirements service and customized supply and risk management services.

In general, U.S. and Canadian electricity markets encompass three classes of services: energy, capacity and ancillary services. Energy services relate to the physical delivery of power; capacity services relate to the availability of MW capacity of a power generation asset; and ancillary services are other services that relate to power generation assets, such as load regulation and spinning and non-spinning reserves. The exact nature of these classes of services is defined in part by regional tariffs. Not all regions have a capacity services class, and the specific definitions of ancillary services vary from region to region.

RTOs and ISOs exist throughout much of North America to coordinate generation and transmission across wide geographic areas and to run markets. NEER operates in all RTO and ISO jurisdictions. At December 31, 2020, NEER also had generation facilities with ownership interests in a total net generating capacity of approximately 5,913 MW that fall within reliability regions that are not under the jurisdiction of an established RTO or ISO, including 3,641 MW within the Western Electricity Coordinating Council and 1,303 MW within the SERC Reliability Corporation. Although each RTO and ISO may have differing objectives and structures, some benefits of these entities include regional planning, managing transmission congestion, developing larger wholesale markets for energy and capacity, maintaining reliability and facilitating competition among wholesale electricity providers. NEER has operations that fall within the following RTOs and ISOs:



NEER competes in different regions to differing degrees, but in general it seeks to enter into long-term bilateral contracts for the full output of its generation facilities. At December 31, 2020, approximately 92% of NEER's net generating capacity was committed under long-term contracts. Where long-term contracts are not in effect, NEER sells the output of its facilities into daily spot markets. In such cases, NEER will frequently enter into shorter term bilateral contracts, typically of less than three years duration, to hedge the price risk associated with selling into a daily spot market. Such bilateral contracts, which may be hedges

either for physical delivery or for financial (pricing) offset, serve to protect a portion of the revenue that NEER expects to derive from the associated generation facility. Contracts that serve the economic purpose of hedging some portion of the expected revenue of a generation facility but are not recorded as hedges under GAAP are referred to as "non-qualifying hedges" for adjusted earnings purposes. See Management's Discussion - Overview - Adjusted Earnings.

Certain facilities within the NEER wind and solar generation portfolio produce RECs and other environmental attributes which are typically sold along with the energy from the plants under long-term contracts, or may be sold separately from wind and solar generation not sold under long-term contracts. The purchasing party is solely entitled to the reporting rights and ownership of the environmental attributes.

While the majority of NEER's revenue is derived from the output of its generation facilities, NEER is also an active competitor in several regions in the wholesale full requirements business and in providing structured and customized power and fuel products and services to a variety of customers. In the full requirements service, typically, the supplier agrees to meet the customer's needs for a full range of products for every hour of the day, at a fixed price, for a predetermined period of time, thereby assuming the risk of fluctuations in the customer's volume requirements.

Expanded competition in a frequently changing regulatory environment presents both opportunities and risks for NEER. Opportunities exist for the selective acquisition of generation assets and for the construction and operation of efficient facilities that can sell power in competitive markets. NEER seeks to reduce its market risk by having a diversified portfolio by fuel type and location, as well as by contracting for the future sale of a significant amount of the electricity output of its facilities.

NEER REGULATION

The energy markets in which NEER operates are subject to domestic and foreign regulation, as the case may be, including local, state and federal regulation, and other specific rules.

At December 31, 2020, essentially all of NEER's operating independent power projects located in the U.S. have received exempt wholesale generator status as defined under the Public Utility Holding Company Act of 2005. Exempt wholesale generators own or operate a facility exclusively to sell electricity to wholesale customers. They are barred from selling electricity directly to retail customers. While projects with exempt wholesale generator status are exempt from various restrictions, each project must still comply with other federal, state and local laws, including, but not limited to, those regarding siting, construction, operation, licensing, pollution abatement and other environmental laws.

Additionally, most of the NEER facilities located in the U.S. are subject to FERC regulations and market rules and the NERC's mandatory reliability standards, all of its facilities are subject to environmental laws and the EPA's environmental regulations, and its nuclear facilities are also subject to the jurisdiction of the NRC. See FPL - FPL Regulation for additional discussion of FERC, NERC, NRC and EPA regulations. Rates of NEER's rate-regulated transmission businesses are set by regulatory bodies as noted in Generation and Other Operations - Generation Assets and Other Operations - Other Operations - Rate-Regulated Transmission. With the exception of facilities located in ERCOT, the FERC has jurisdiction over various aspects of NEER's business in the U.S., including the oversight and investigation of competitive wholesale energy markets, regulation of the transmission and sale of natural gas, and oversight of environmental matters related to natural gas projects and major electricity policy initiatives. The PUCT has jurisdiction, including the regulation of rates and services, oversight of competitive markets, and enforcement of statutes and rules, over NEER facilities located in ERCOT.

Certain entities within the NEER segment and their affiliates are also subject to federal and provincial or regional regulations in Canada related to energy operations, energy markets and environmental standards. In Canada, activities related to owning and operating wind and solar projects and participating in wholesale and retail energy markets are regulated at the provincial level. In Ontario, for example, electricity generation facilities must be licensed by the OEB and may also be required to complete registrations and maintain market participant status with the IESO, in which case they must agree to be bound by and comply with the provisions of the market rules for the Ontario electricity market as well as the mandatory reliability standards of the NERC.

In addition, NEER is subject to environmental laws and regulations as described in the NEE Environmental Matters section below. In order to better anticipate potential regulatory changes, NEER continues to actively evaluate and participate in regional market redesigns of existing operating rules for the integration of renewable energy resources and for the purchase and sale of energy commodities.

NEER HUMAN CAPITAL

NEER had approximately 4,900 employees at December 31, 2020. NEER has collective bargaining agreements with the IBEW, the Utility Workers Union of America and the Security Police and Fire Professionals of America, which collectively represent approximately 13% of NEER's employees. The collective bargaining agreements have approximately two- to five-year terms and expire between June 2021 and September 2022.

NEE ENVIRONMENTAL MATTERS

NEE and its subsidiaries, including FPL, are subject to environmental laws and regulations, including extensive federal, state and local environmental statutes, rules and regulations relating to, among others, air quality, water quality and usage, waste management, wildlife protection and historical resources, for the siting, construction and ongoing operations of their facilities. The U.S. government and certain states and regions, as well as the Government of Canada and its provinces, have taken and continue to take certain actions, such as proposing and finalizing regulations or setting targets or goals, regarding the regulation and reduction of GHG emissions and the increase of renewable energy generation. The environmental laws in the U.S., including, among others, the Endangered Species Act, the Migratory Bird Treaty Act, and the Bald and Golden Eagle Protection Act, provide for the protection of numerous species, including endangered species and/or their habitats, migratory birds and eagles. The environmental laws in Canada, including, among others, the Species at Risk Act, provide for the recovery of wildlife species that are endangered or threatened and the management of species of special concern. Complying with these environmental laws and regulations could result in, among other things, changes in the design and operation of existing facilities and changes or delays in the location, design, construction and operation of new facilities. Failure to comply could result in fines, penalties, criminal sanctions or injunctions. NEE's rate-regulated subsidiaries expect to seek recovery for compliance costs associated with any new environmental laws and regulations, which recovery for FPL, including Gulf Power, would be through their respective environmental clause.

WEBSITE ACCESS TO SEC FILINGS

NEE and FPL make their SEC filings, including the annual report on Form 10-K, quarterly reports on Form 10-Q, current reports on Form 8-K, and any amendments to those reports, available free of charge on NEE's internet website, www.nexteraenergy.com, as soon as reasonably practicable after those documents are electronically filed with or furnished to the SEC. The information and materials available on NEE's website (or any of its subsidiaries' or affiliates' websites) are not incorporated by reference into this combined Form 10-K.

INFORMATION ABOUT OUR EXECUTIVE OFFICERS(a)

| Name | Age | Position | Effective Date |
|--------------------|-----|---|---|
| Miguel Arechabala | 59 | Executive Vice President, Power Generation Division of NEE Executive Vice President, Power Generation Division of FPL | January 1, 2014 |
| Deborah H. Caplan | 58 | Executive Vice President, Human Resources and Corporate Services of NEE Executive Vice President, Human Resources and Corporate Services of FPL | April 15, 2013 |
| Paul I. Cutler | 61 | Treasurer of NEE Treasurer of FPL Assistant Secretary of NEE | February 19, 2003 February 18, 2003 December 10, 1997 |
| John W. Ketchum | 50 | President and Chief Executive Officer of NextEra Energy Resources | March 1, 2019 |
| Rebecca J. Kujawa | 45 | Executive Vice President, Finance and Chief Financial Officer of NEE Executive Vice President, Finance and Chief Financial Officer of FPL | March 1, 2019 |
| James M. May | 44 | Vice President, Controller and Chief Accounting Officer of NEE | March 1, 2019 |
| Donald A. Moul | 55 | Executive Vice President, Nuclear Division and Chief Nuclear Officer of NEE Vice President and Chief Nuclear Officer of FPL | January 1, 2020 May 17, 2019 |
| Ronald R. Reagan | 52 | Executive Vice President, Engineering, Construction and Integrated Supply Chain of NEE Vice President, Engineering and Construction of FPL | January 1, 2020 March 1, 2019 |
| James L. Robo | 58 | Chairman, President and Chief Executive Officer of NEE Chairman of FPL | December 13, 2013 May 2, 2012 |
| Charles E. Sieving | 48 | Executive Vice President & General Counsel of NEE Executive Vice President of FPL | December 1, 2008 January 1, 2009 |
| Eric E. Silagy | 55 | President and Chief Executive Officer of FPL | May 30, 2014 |

⁽a) Information is as of February 12, 2021. Executive officers are elected annually by, and serve at the pleasure of, their respective boards of directors. Except as noted below, each officer has held his/her present position for five years or more and his/her employment history is continuous. Mr. Ketchum served as Executive Vice President, Finance and Chief Financial Officer of NEE and FPL from March 2016 to February 2019 and NEE's Senior Vice President, Finance from February 2015 to March 2016. Ms. Kujawa served as Vice President, Business Management of NextEra Energy Resources from March 2012 to February 2019. Mr. Moul served as Controller of NextEra Energy Resources from April 2015 to February 2019. Mr. Moul served as Vice President and Chief Nuclear Officer of NEE from May 2019 to December 2019. He previously held various roles at several subsidiaries of FirstEnergy Corp., which are energy suppliers involved in the generation, transmission and distribution of electricity. Mr. Moul was Executive on Special Assignment of FirstEnergy Solutions Corp. from March 2019 to May 2019, President and Chief Nuclear Officer of FirstEnergy Generation Companies from March 2018 to March 2019, President of FirstEnergy Generation LLC from April 2017 to March 2018 and Senior Vice President, Fossil Operations and Environmental of FirstEnergy Solutions from August 2015 to April 2017. Mr. Reagan served as Vice President, Engineering and Construction of NEE from November 2018 to December 2019 and Vice President, Integrated Supply Chain of NEE from October 2012 to November 2018.

Risks Relating to NEE's and FPL's Business

The business, financial condition, results of operations and prospects of NEE and FPL are subject to a variety of risks, many of which are beyond the control of NEE and FPL. These risks, as well as additional risks and uncertainties either not presently known or that are currently believed to not be material to the business, may materially adversely affect the business, financial condition, results of operations and prospects of NEE and FPL and may cause actual results of NEE and FPL to differ substantially from those that NEE or FPL currently expects or seeks. In that event, the market price for the securities of NEE or FPL could decline. Accordingly, the risks described below should be carefully considered together with the other information set forth in this report and in future reports that NEE and FPL file with the SEC.

Regulatory, Legislative and Legal Risks

NEE's and FPL's business, financial condition, results of operations and prospects may be materially adversely affected by the extensive regulation of their business.

The operations of NEE and FPL are subject to complex and comprehensive federal, state and other regulation. This extensive regulatory framework, portions of which are more specifically identified in the following risk factors, regulates, among other things and to varying degrees, NEE's and FPL's industry, businesses, rates and cost structures, operation and licensing of nuclear power facilities, construction and operation of electricity generation, transmission and distribution facilities and natural gas and oil production, natural gas, oil and other fuel transportation, processing and storage facilities, acquisition, disposal, depreciation and amortization of facilities and other assets, decommissioning costs and funding, service reliability, wholesale and retail competition, and commodities trading and derivatives transactions. In their business planning and in the management of their operations, NEE and FPL must address the effects of regulation on their business and any inability or failure to do so adequately could have a material adverse effect on their business, financial condition, results of operations and prospects.

NEE's and FPL's business, financial condition, results of operations and prospects could be materially adversely affected if they are unable to recover in a timely manner any significant amount of costs, a return on certain assets or a reasonable return on invested capital through base rates, cost recovery clauses, other regulatory mechanisms or otherwise.

FPL operates as an electric utility and is subject to the jurisdiction of the FPSC over a wide range of business activities, including, among other items, the retail rates charged to its customers through base rates and cost recovery clauses, the terms and conditions of its services, procurement of electricity for its customers and fuel for its plant operations, issuances of securities, and aspects of the siting, construction and operation of its generation plants and transmission and distribution systems for the sale of electric energy. The FPSC has the authority to disallow recovery by FPL of costs that it considers excessive or imprudently incurred and to determine the level of return that FPL is permitted to earn on invested capital. The regulatory process, which may be adversely affected by the political, regulatory and economic environment in Florida and elsewhere, limits or could otherwise adversely impact FPL's earnings. The regulatory process also does not provide any assurance as to achievement of authorized or other earnings levels, or that FPL will be permitted to earn an acceptable return on capital investments it wishes to make. NEE's and FPL's business, financial condition, results of operations and prospects could be materially adversely affected if any material amount of costs, a return on certain assets or a reasonable return on invested capital cannot be recovered through base rates, cost recovery clauses, other regulatory mechanisms or otherwise. Certain other subsidiaries of NEE are utilities subject to the jurisdiction of their regulators and are subject to similar risks.

Regulatory decisions that are important to NEE and FPL may be materially adversely affected by political, regulatory and economic factors.

The local and national political, regulatory and economic environment has had, and may in the future have, an adverse effect on FPSC decisions with negative consequences for FPL. These decisions may require, for example, FPL to cancel or delay planned development activities, to reduce or delay other planned capital expenditures or to pay for investments or otherwise incur costs that it may not be able to recover through rates, each of which could have a material adverse effect on the business, financial condition, results of operations and prospects of NEE and FPL. Certain other subsidiaries of NEE are subject to similar risks.

FPL's use of derivative instruments could be subject to prudence challenges and, if found imprudent, could result in disallowances of cost recovery for such use by the FPSC.

The FPSC engages in an annual prudence review of FPL's use of derivative instruments in its risk management fuel procurement program and should it find any such use to be imprudent, the FPSC could deny cost recovery for such use by FPL. Such an outcome could have a material adverse effect on FPL's business, financial condition, results of operations and prospects.

Any reductions or modifications to, or the elimination of, governmental incentives or policies that support utility scale renewable energy, including, but not limited to, tax laws, policies and incentives, RPS or feed-in-tariffs, or the

imposition of additional taxes or other assessments on renewable energy, could result in, among other items, the lack of a satisfactory market for the development and/or financing of new renewable energy projects, NEER abandoning the development of renewable energy projects, a loss of NEER's investments in renewable energy projects and reduced project returns, any of which could have a material adverse effect on NEE's business, financial condition, results of operations and prospects.

NEER depends heavily on government policies that support utility scale renewable energy and enhance the economic feasibility of developing and operating wind and solar energy projects in regions in which NEER operates or plans to develop and operate renewable energy facilities. The federal government, a majority of state governments in the U.S. and portions of Canada provide incentives, such as tax incentives, RPS or feed-in-tariffs, that support or are designed to support the sale of energy from utility scale renewable energy facilities, such as wind and solar energy facilities. As a result of budgetary constraints, political factors or otherwise, governments from time to time may review their laws and policies that support renewable energy and consider actions that would make the laws and policies less conducive to the development and operation of renewable energy facilities. Any reductions or modifications to, or the elimination of, governmental incentives or policies that support renewable energy or the imposition of additional taxes or other assessments on renewable energy, could result in, among other items, the lack of a satisfactory market for the development and/or financing of new renewable energy projects, NEER abandoning the development of renewable energy projects, a loss of NEER's investments in the projects and reduced project returns, any of which could have a material adverse effect on NEE's business, financial condition, results of operations and prospects.

NEE's and FPL's business, financial condition, results of operations and prospects could be materially adversely affected as a result of new or revised laws, regulations, interpretations or ballot or regulatory initiatives.

NEE's and FPL's business is influenced by various legislative and regulatory initiatives, including, but not limited to, new or revised laws, including international trade laws, regulations, interpretations or ballot or regulatory initiatives regarding deregulation or restructuring of the energy industry, regulation of the commodities trading and derivatives markets, and regulation of environmental matters, such as regulation of air emissions, regulation of water consumption and water discharges, and regulation of gas and oil infrastructure operations, as well as associated environmental permitting. Changes in the nature of the regulation of NEE's and FPL's business could have a material adverse effect on NEE's and FPL's business, financial condition, results of operations and prospects. NEE and FPL are unable to predict future legislative or regulatory changes, initiatives or interpretations, although any such changes, initiatives or interpretations may increase costs and competitive pressures on NEE and FPL, which could have a material adverse effect on NEE's and FPL's business, financial condition, results of operations and prospects.

FPL has limited competition in the Florida market for retail electricity customers. Any changes in Florida law or regulation which introduce competition in the Florida retail electricity market, such as government incentives that facilitate the installation of solar generation facilities on residential or other rooftops at below cost or that are otherwise subsidized by non-participants, or would permit third-party sales of electricity, could have a material adverse effect on FPL's business, financial condition, results of operations and prospects. There can be no assurance that FPL will be able to respond adequately to such regulatory changes, which could have a material adverse effect on FPL's business, financial condition, results of operations and prospects.

NEER is subject to FERC rules related to transmission that are designed to facilitate competition in the wholesale market on practically a nationwide basis by providing greater certainty, flexibility and more choices to wholesale power customers. NEE cannot predict the impact of changing FERC rules or the effect of changes in levels of wholesale supply and demand, which are typically driven by factors beyond NEE's control. There can be no assurance that NEER will be able to respond adequately or sufficiently quickly to such rules and developments, or to any changes that reverse or restrict the competitive restructuring of the energy industry in those jurisdictions in which such restructuring has occurred. Any of these events could have a material adverse effect on NEE's business, financial condition, results of operations and prospects.

NEE's and FPL's OTC financial derivatives are subject to rules implementing certain provisions of the Dodd-Frank Wall Street Reform and Consumer Protection Act and similar international regulations. NEE and FPL cannot predict the impact any proposed or not fully implemented final rules will have on their ability to hedge their commodity and interest rate risks or on OTC derivatives markets as a whole, but such rules and regulations could have a material adverse effect on NEE's and FPL's risk exposure, as well as reduce market liquidity and further increase the cost of hedging activities.

NEE and FPL are subject to numerous environmental laws, regulations and other standards that may result in capital expenditures, increased operating costs and various liabilities, and may require NEE and FPL to limit or eliminate certain operations.

NEE and FPL are subject to domestic environmental laws, regulations and other standards, including, but not limited to, extensive federal, state and local environmental statutes, rules and regulations relating to air quality, water quality and usage, soil quality, climate change, emissions of greenhouse gases, including, but not limited to, carbon dioxide, waste management, hazardous wastes, marine, avian and other wildlife mortality and habitat protection, historical artifact preservation, natural resources, health (including, but not limited to, electric and magnetic fields from power lines and substations), safety and RPS, that could, among other things, prevent or delay the development of power generation, power or natural gas transmission, or other infrastructure projects, restrict or enjoin the output of some existing facilities, limit the availability and use of some fuels

required for the production of electricity, require additional pollution control equipment, and otherwise increase costs, increase capital expenditures and limit or eliminate certain operations. Certain subsidiaries of NEE are also subject to foreign environmental laws, regulations and other standards and, as such, are subject to similar risks.

There are significant capital, operating and other costs associated with compliance with these environmental statutes, rules and regulations, and those costs could be even more significant in the future as a result of new requirements and stricter or more expansive application of existing environmental laws and regulations.

Violations of current or future laws, rules, regulations or other standards could expose NEE and FPL to regulatory and legal proceedings, disputes with, and legal challenges by, governmental entities and third parties, and potentially significant civil fines, criminal penalties and other sanctions, such as restrictions on how NEER develops, sites and operates wind facilities. Proceedings could include, without limitation, litigation regarding property damage, personal injury, common law nuisance and enforcement by citizens or governmental authorities of environmental requirements. For example, NEER's wind facilities operate without take permits under the Bald and Golden Eagle Protection Act (BGEPA) and the federal government could seek to prosecute NEER or its wind facility subsidiaries for the accidental eagle collisions with wind turbines or other structures that occur or may occur at those facilities for criminal violations of BGEPA if the federal government ultimately disagrees with NEER's position that BGEPA's criminal liability provisions relate only to hunting and other intentional activities, and do not apply to accidental collisions with wind turbines or other structures, such as airplanes and buildings.

NEE's and FPL's business could be negatively affected by federal or state laws or regulations mandating new or additional limits on the production of greenhouse gas emissions.

Federal or state laws or regulations may be adopted that would impose new or additional limits on the emissions of greenhouse gases, including, but not limited to, carbon dioxide and methane, from electric generation units using fossil fuels like coal and natural gas. The potential effects of greenhouse gas emission limits on NEE's and FPL's electric generation units are subject to significant uncertainties based on, among other things, the timing of the implementation of any new requirements, the required levels of emission reductions, the nature of any market-based or tax-based mechanisms adopted to facilitate reductions, the relative availability of greenhouse gas emission reduction offsets, the development of cost-effective, commercial-scale carbon capture and storage technology and supporting regulations and liability mitigation measures, and the range of available compliance alternatives.

While NEE's and FPL's electric generation portfolio emits greenhouse gases at a lower rate of emissions than most of the U.S. electric generation sector, the results of operations of NEE and FPL could be materially adversely affected to the extent that new federal or state laws or regulations impose any new greenhouse gas emission limits. Any future limits on greenhouse gas emissions could:

- create substantial additional costs in the form of taxes or emissions allowances:
- make some of NEE's and FPL's electric generation units uneconomical to operate in the long term;
- require significant capital investment in carbon capture and storage technology, fuel switching, or the replacement of highemitting generation facilities with lower-emitting generation facilities; or
- affect the availability or cost of fossil fuels.

There can be no assurance that NEE or FPL would be able to completely recover any such costs or investments, which could have a material adverse effect on their business, financial condition, results of operations and prospects.

Extensive federal regulation of the operations and businesses of NEE and FPL exposes NEE and FPL to significant and increasing compliance costs and may also expose them to substantial monetary penalties and other sanctions for compliance failures.

NEE's and FPL's operations and businesses are subject to extensive federal regulation, which generally imposes significant and increasing compliance costs on their operations and businesses. Additionally, any actual or alleged compliance failures could result in significant costs and other potentially adverse effects of regulatory investigations, proceedings, settlements, decisions and claims, including, among other items, potentially significant monetary penalties. As an example, under the Energy Policy Act of 2005, NEE and FPL, as owners and operators of bulk-power transmission systems and/or electric generation facilities, are subject to mandatory reliability standards. Compliance with these mandatory reliability standards may subject NEE and FPL to higher operating costs and may result in increased capital expenditures. If FPL or NEE is found not to be in compliance with these standards, they may incur substantial monetary penalties and other sanctions. Both the costs of regulatory compliance and the costs that may be imposed as a result of any actual or alleged compliance failures could have a material adverse effect on NEE's and FPL's business, financial condition, results of operations and prospects.

Changes in tax laws, guidance or policies, including but not limited to changes in corporate income tax rates, as well as judgments and estimates used in the determination of tax-related asset and liability amounts, could materially adversely affect NEE's and FPL's business, financial condition, results of operations and prospects.

NEE's and FPL's provision for income taxes and reporting of tax-related assets and liabilities require significant judgments and the use of estimates. Amounts of tax-related assets and liabilities involve judgments and estimates of the timing and probability of recognition of income, deductions and tax credits, including, but not limited to, estimates for potential adverse outcomes regarding tax positions that have been taken and the ability to utilize tax benefit carryforwards, such as net operating loss and tax credit carryforwards. Actual income taxes could vary significantly from estimated amounts due to the future impacts of, among other things, changes in tax laws, guidance or policies, including changes in corporate income tax rates, the financial condition and results of operations of NEE and FPL, and the resolution of audit issues raised by taxing authorities. These factors, including the ultimate resolution of income tax matters, may result in material adjustments to tax-related assets and liabilities, which could materially adversely affect NEE's and FPL's business, financial condition, results of operations and prospects.

NEE's and FPL's business, financial condition, results of operations and prospects may be materially adversely affected due to adverse results of litigation.

NEE's and FPL's business, financial condition, results of operations and prospects may be materially affected by adverse results of litigation. Unfavorable resolution of legal or administrative proceedings in which NEE or FPL is involved or other future legal or administrative proceedings may have a material adverse effect on the business, financial condition, results of operations and prospects of NEE and FPL.

Development and Operational Risks

NEE's and FPL's business, financial condition, results of operations and prospects could suffer if NEE and FPL do not proceed with projects under development or are unable to complete the construction of, or capital improvements to, electric generation, transmission and distribution facilities, gas infrastructure facilities or other facilities on schedule or within budget.

NEE's and FPL's ability to proceed with projects under development and to complete construction of, and capital improvement projects for, their electric generation, transmission and distribution facilities, gas infrastructure facilities and other facilities on schedule and within budget may be adversely affected by escalating costs for materials and labor and regulatory compliance, inability to obtain or renew necessary licenses, rights-of-way, permits or other approvals on acceptable terms or on schedule, disputes involving contractors, labor organizations, land owners, governmental entities, environmental groups, Native American and aboriginal groups, lessors, joint venture partners and other third parties, negative publicity, transmission interconnection issues and other factors. If any development project or construction or capital improvement project is not completed, is delayed or is subject to cost overruns, certain associated costs may not be approved for recovery or otherwise be recoverable through regulatory mechanisms that may be available, and NEE and FPL could become obligated to make delay or termination payments or become obligated for other damages under contracts, could experience the loss of tax credits or tax incentives, or delayed or diminished returns, and could be required to write off all or a portion of their investment in the project. Any of these events could have a material adverse effect on NEE's and FPL's business, financial condition, results of operations and prospects.

NEE and FPL face risks related to project siting, financing, construction, permitting, governmental approvals and the negotiation of project development agreements that may impede their development and operating activities.

NEE and FPL own, develop, construct, manage and operate electric-generation and transmission facilities and natural gas transmission facilities. A key component of NEE's and FPL's growth is their ability to construct and operate generation and transmission facilities to meet customer needs. As part of these operations, NEE and FPL must periodically apply for licenses and permits from various local, state, federal and other regulatory authorities and abide by their respective conditions. Should NEE or FPL be unsuccessful in obtaining necessary licenses or permits on acceptable terms or resolving third-party challenges to such licenses or permits, should there be a delay in obtaining or renewing necessary licenses or permits or should regulatory authorities initiate any associated investigations or enforcement actions or impose related penalties or disallowances on NEE or FPL, NEE's and FPL's business, financial condition, results of operations and prospects could be materially adversely affected. Any failure to negotiate successful project development agreements for new facilities with third parties could have similar results.

The operation and maintenance of NEE's and FPL's electric generation, transmission and distribution facilities, gas infrastructure facilities, retail gas distribution system in Florida and other facilities are subject to many operational risks, the consequences of which could have a material adverse effect on NEE's and FPL's business, financial condition, results of operations and prospects.

NEE's and FPL's electric generation, transmission and distribution facilities, gas infrastructure facilities, retail gas distribution system in Florida and other facilities are subject to many operational risks. Operational risks could result in, among other things, lost revenues due to prolonged outages, increased expenses due to monetary penalties or fines for compliance failures or legal claims, liability to third parties for property and personal injury damage or loss of life, a failure to perform under applicable power sales agreements or other agreements and associated loss of revenues from terminated agreements or liability for liquidated damages under continuing agreements, and replacement equipment costs or an obligation to purchase or generate replacement power at higher prices.

Uncertainties and risks inherent in operating and maintaining NEE's and FPL's facilities include, but are not limited to:

- risks associated with facility start-up operations, such as whether the facility will achieve projected operating performance on schedule and otherwise as planned;
- failures in the availability, acquisition or transportation of fuel or other necessary supplies;
- the impact of unusual or adverse weather conditions and natural disasters, including, but not limited to, hurricanes, tornadoes, icing events, floods, earthquakes and droughts;
- performance below expected or contracted levels of output or efficiency;
- breakdown or failure, including, but not limited to, explosions, fires, leaks or other major events, of equipment, transmission or distribution systems or pipelines;
- availability of replacement equipment;
- risks of property damage, human injury or loss of life from energized equipment, hazardous substances or explosions, fires, leaks or other events, especially where facilities are located near populated areas;
- potential environmental impacts of gas infrastructure operations;
- availability of adequate water resources and ability to satisfy water intake and discharge requirements;
- · inability to identify, manage properly or mitigate equipment defects in NEE's and FPL's facilities;
- use of new or unproven technology;
- risks associated with dependence on a specific type of fuel or fuel source, such as commodity price risk, availability of
 adequate fuel supply and transportation, and lack of available alternative fuel sources;
- increased competition due to, among other factors, new facilities, excess supply, shifting demand and regulatory changes;
 and
- insufficient insurance, warranties or performance guarantees to cover any or all lost revenues or increased expenses from the foregoing.

NEE's and FPL's business, financial condition, results of operations and prospects may be negatively affected by a lack of growth or slower growth in the number of customers or in customer usage.

Growth in customer accounts and growth of customer usage each directly influence the demand for electricity and the need for additional power generation and power delivery facilities, as well as the need for energy-related commodities such as natural gas. Customer growth and customer usage are affected by a number of factors outside the control of NEE and FPL, such as mandated energy efficiency measures, demand side management requirements, and economic and demographic conditions, such as population changes, job and income growth, housing starts, new business formation and the overall level of economic activity. A lack of growth, or a decline, in the number of customers or in customer demand for electricity or natural gas and other fuels may cause NEE and FPL to fail to fully realize the anticipated benefits from significant investments and expenditures and could have a material adverse effect on NEE's and FPL's growth, business, financial condition, results of operations and prospects.

NEE's and FPL's business, financial condition, results of operations and prospects can be materially adversely affected by weather conditions, including, but not limited to, the impact of severe weather.

Weather conditions directly influence the demand for electricity and natural gas and other fuels and affect the price of energy and energy-related commodities. In addition, severe weather and natural disasters, such as hurricanes, floods, tornadoes, icing events and earthquakes, can be destructive and cause power outages and property damage, reduce revenue, affect the availability of fuel and water, and require NEE and FPL to incur additional costs, for example, to restore service and repair damaged facilities, to obtain replacement power and to access available financing sources. Furthermore, NEE's and FPL's physical plants could be placed at greater risk of damage should changes in the global climate produce unusual variations in temperature and weather patterns, resulting in more intense, frequent and extreme weather events, abnormal levels of precipitation and, particularly relevant to FPL, a change in sea level. FPL operates in the east and lower west coasts of Florida and in northwest Florida, areas that historically have been prone to severe weather events, such as hurricanes. A disruption or failure of electric generation, transmission or distribution systems or natural gas production, transmission, storage or distribution systems in the event of a hurricane, tornado or other severe weather event, or otherwise, could prevent NEE and FPL from operating their business in the normal course and could result in any of the adverse consequences described above. Any of the foregoing could have a material adverse effect on NEE's and FPL's business, financial condition, results of operations and prospects.

At FPL and other businesses of NEE where cost recovery is available, recovery of costs to restore service and repair damaged facilities is or may be subject to regulatory approval, and any determination by the regulator not to permit timely and full recovery of the costs incurred could have a material adverse effect on NEE's and FPL's business, financial condition, results of operations and prospects.

Changes in weather can also affect the production of electricity at power generation facilities, including, but not limited to, NEER's wind and solar facilities. For example, the level of wind resource affects the revenue produced by wind generation facilities. Because the levels of wind and solar resources are variable and difficult to predict, NEER's results of operations for individual wind and solar facilities specifically, and NEE's results of operations generally, may vary significantly from period to

period, depending on the level of available resources. To the extent that resources are not available at planned levels, the financial results from these facilities may be less than expected.

Threats of terrorism and catastrophic events that could result from terrorism, cyberattacks, or individuals and/or groups attempting to disrupt NEE's and FPL's business, or the businesses of third parties, may materially adversely affect NEE's and FPL's business, financial condition, results of operations and prospects.

NEE and FPL are subject to the potentially adverse operating and financial effects of terrorist acts and threats, as well as cyberattacks and other disruptive activities of individuals or groups. There have been cyberattacks within the energy industry on energy infrastructure such as substations, gas pipelines and related assets in the past and there may be such attacks in the future. NEE's and FPL's generation, transmission and distribution facilities, fuel storage facilities, information technology systems and other infrastructure facilities and systems could be direct targets of, or otherwise be materially adversely affected by, such activities.

Terrorist acts, cyberattacks or other similar events affecting NEE's and FPL's systems and facilities, or those of third parties on which NEE and FPL rely, could harm NEE's and FPL's business, for example, by limiting their ability to generate, purchase or transmit power, natural gas or other energy-related commodities, by limiting their ability to bill customers and collect and process payments, and by delaying their development and construction of new generation, distribution or transmission facilities or capital improvements to existing facilities. These events, and governmental actions in response, could result in a material decrease in revenues, significant additional costs (for example, to repair assets, implement additional security requirements or maintain or acquire insurance), significant fines and penalties, and reputational damage, could materially adversely affect NEE's and FPL's operations (for example, by contributing to disruption of supplies and markets for natural gas, oil and other fuels), and could impair NEE's and FPL's ability to raise capital (for example, by contributing to financial instability and lower economic activity). In addition, the implementation of security guidelines and measures has resulted in and is expected to continue to result in increased costs. Such events or actions may materially adversely affect NEE's and FPL's business, financial condition, results of operations and prospects.

The ability of NEE and FPL to obtain insurance and the terms of any available insurance coverage could be materially adversely affected by international, national, state or local events and company-specific events, as well as the financial condition of insurers. NEE's and FPL's insurance coverage does not provide protection against all significant losses.

Insurance coverage may not continue to be available or may not be available at rates or on terms similar to those presently available to NEE and FPL. The ability of NEE and FPL to obtain insurance and the terms of any available insurance coverage could be materially adversely affected by international, national, state or local events and company-specific events, as well as the financial condition of insurers. If insurance coverage is not available or obtainable on acceptable terms, NEE or FPL may be required to pay costs associated with adverse future events. NEE and FPL generally are not fully insured against all significant losses. For example, FPL is not fully insured against hurricane-related losses, but could instead seek recovery of such uninsured losses from customers subject to approval by the FPSC, to the extent losses exceed restricted funds set aside to cover the cost of storm damage. A loss for which NEE or FPL is not fully insured could have a material adverse effect on NEE's and FPL's business, financial condition, results of operations and prospects.

NEE invests in gas and oil producing and transmission assets through NEER's gas infrastructure business. The gas infrastructure business is exposed to fluctuating market prices of natural gas, natural gas liquids, oil and other energy commodities. A prolonged period of low gas and oil prices could impact NEER's gas infrastructure business and cause NEER to delay or cancel certain gas infrastructure projects and could result in certain projects becoming impaired, which could materially adversely affect NEE's results of operations.

Natural gas and oil prices are affected by supply and demand, both globally and regionally. Factors that influence supply and demand include operational issues, natural disasters, weather, political instability, conflicts, new discoveries, technological advances, economic conditions and actions by major oil-producing countries. There can be significant volatility in market prices for gas and oil, and price fluctuations could have a material effect on the financial performance of gas and oil producing and transmission assets. For example, in a low gas and oil price environment, NEER would generate less revenue from its gas infrastructure investments in gas and oil producing properties, and as a result certain investments might become less profitable or incur losses. Prolonged periods of low oil and gas prices could also result in the delay or cancellation of oil and gas production and transmission projects, could cause projects to experience lower returns, and could result in certain projects becoming impaired, which could materially adversely affect NEE's results of operations.

If supply costs necessary to provide NEER's full energy and capacity requirement services are not favorable, operating costs could increase and materially adversely affect NEE's business, financial condition, results of operations and prospects.

NEER provides full energy and capacity requirements services primarily to distribution utilities, which include load-following services and various ancillary services, to satisfy all or a portion of such utilities' power supply obligations to their customers. The supply costs for these transactions may be affected by a number of factors, including, but not limited to, events that may occur after such utilities have committed to supply power, such as weather conditions, fluctuating prices for energy and ancillary

services, and the ability of the distribution utilities' customers to elect to receive service from competing suppliers. NEER may not be able to recover all of its increased supply costs, which could have a material adverse effect on NEE's business, financial condition, results of operations and prospects.

Due to the potential for significant volatility in market prices for fuel, electricity and renewable and other energy commodities, NEER's inability or failure to manage properly or hedge effectively the commodity risks within its portfolios could materially adversely affect NEE's business, financial condition, results of operations and prospects.

There can be significant volatility in market prices for fuel, electricity and renewable and other energy commodities. NEE's inability or failure to manage properly or hedge effectively its assets or positions against changes in commodity prices, volumes, interest rates, counterparty credit risk or other risk measures, based on factors that are either within, or wholly or partially outside of, NEE's control, may materially adversely affect NEE's business, financial condition, results of operations and prospects.

Reductions in the liquidity of energy markets may restrict the ability of NEE to manage its operational risks, which, in turn, could negatively affect NEE's results of operations.

NEE is an active participant in energy markets. The liquidity of regional energy markets is an important factor in NEE's ability to manage risks in these operations. Market liquidity is driven in part by the number of active market participants. Liquidity in the energy markets can be adversely affected by price volatility, restrictions on the availability of credit and other factors, and any reduction in the liquidity of energy markets could have a material adverse effect on NEE's business, financial condition, results of operations and prospects.

NEE's and FPL's hedging and trading procedures and associated risk management tools may not protect against significant losses.

NEE and FPL have hedging and trading procedures and associated risk management tools, such as separate but complementary financial, credit, operational, compliance and legal reporting systems, internal controls, management review processes and other mechanisms. NEE and FPL are unable to assure that such procedures and tools will be effective against all potential risks, including, without limitation, employee misconduct. If such procedures and tools are not effective, this could have a material adverse effect on NEE's business, financial condition, results of operations and prospects.

If price movements significantly or persistently deviate from historical behavior, NEE's and FPL's risk management tools associated with their hedging and trading procedures may not protect against significant losses.

NEE's and FPL's risk management tools and metrics associated with their hedging and trading procedures, such as daily value at risk, earnings at risk, stop loss limits and liquidity guidelines, are based on historical price movements. Due to the inherent uncertainty involved in price movements and potential deviation from historical pricing behavior, NEE and FPL are unable to assure that their risk management tools and metrics will be effective to protect against material adverse effects on their business, financial condition, results of operations and prospects.

If power transmission or natural gas, nuclear fuel or other commodity transportation facilities are unavailable or disrupted, the ability for subsidiaries of NEE, including FPL, to sell and deliver power or natural gas may be limited.

Subsidiaries of NEE, including FPL, depend upon power transmission and natural gas, nuclear fuel and other commodity transportation facilities, many of which they do not own. Occurrences affecting the operation of these facilities that may or may not be beyond the control of subsidiaries of NEE, including FPL, (such as severe weather or a generation or transmission facility outage, pipeline rupture, or sudden and significant increase or decrease in wind generation) may limit or halt their ability to sell and deliver power and natural gas, or to purchase necessary fuels and other commodities, which could materially adversely impact NEE's and FPL's business, financial condition, results of operations and prospects.

NEE and FPL are subject to credit and performance risk from customers, hedging counterparties and vendors.

NEE and FPL are exposed to risks associated with the creditworthiness and performance of their customers, hedging counterparties and vendors under contracts for the supply of equipment, materials, fuel and other goods and services required for their business operations and for the construction and operation of, and for capital improvements to, their facilities. Adverse conditions in the energy industry or the general economy, as well as circumstances of individual customers, hedging counterparties and vendors, may adversely affect the ability of some customers, hedging counterparties and vendors to perform as required under their contracts with NEE and FPL.

If any hedging, vending or other counterparty fails to fulfill its contractual obligations, NEE and FPL may need to make arrangements with other counterparties or vendors, which could result in material financial losses, higher costs, untimely completion of power generation facilities and other projects, and/or a disruption of their operations. If a defaulting counterparty is in poor financial condition, NEE and FPL may not be able to recover damages for any contract breach.

NEE and FPL could recognize financial losses or a reduction in operating cash flows if a counterparty fails to perform or make payments in accordance with the terms of derivative contracts or if NEE or FPL is required to post margin cash collateral under derivative contracts.

NEE and FPL use derivative instruments, such as swaps, options, futures and forwards, some of which are traded in the OTC markets or on exchanges, to manage their commodity and financial market risks, and for NEE to engage in trading and marketing activities. Any failures by their counterparties to perform or make payments in accordance with the terms of those transactions could have a material adverse effect on NEE's or FPL's business, financial condition, results of operations and prospects. Similarly, any requirement for FPL or NEE to post margin cash collateral under its derivative contracts could have a material adverse effect on its business, financial condition, results of operations and prospects. These risks may be increased during periods of adverse market or economic conditions affecting the industry in which NEE and FPL participate.

NEE and FPL are highly dependent on sensitive and complex information technology systems, and any failure or breach of those systems could have a material adverse effect on their business, financial condition, results of operations and prospects.

NEE and FPL operate in a highly regulated industry that requires the continuous functioning of sophisticated information technology systems and network infrastructure. Despite NEE's and FPL's implementation of security measures, all of their technology systems are vulnerable to disability, failures or unauthorized access due to such activities. If NEE's or FPL's information technology systems were to fail or be breached, sensitive confidential and other data could be compromised and NEE and FPL could be unable to fulfill critical business functions.

NEE's and FPL's business is highly dependent on their ability to process and monitor, on a daily basis, a very large number of transactions, many of which are highly complex and cross numerous and diverse markets. Due to the size, scope, complexity and geographical reach of NEE's and FPL's business, the development and maintenance of information technology systems to keep track of and process information is critical and challenging. NEE's and FPL's operating systems and facilities may fail to operate properly or become disabled as a result of events that are either within, or wholly or partially outside of, their control, such as operator error, severe weather, terrorist activities or cyber incidents. Any such failure or disabling event could materially adversely affect NEE's and FPL's ability to process transactions and provide services, and their business, financial condition, results of operations and prospects.

NEE and FPL add, modify and replace information systems on a regular basis. Modifying existing information systems or implementing new or replacement information systems is costly and involves risks, including, but not limited to, integrating the modified, new or replacement system with existing systems and processes, implementing associated changes in accounting procedures and controls, and ensuring that data conversion is accurate and consistent. Any disruptions or deficiencies in existing information systems, or disruptions, delays or deficiencies in the modification or implementation of new information systems, could result in increased costs, the inability to track or collect revenues and the diversion of management's and employees' attention and resources, and could negatively impact the effectiveness of the companies' control environment, and/or the companies' ability to timely file required regulatory reports.

NEE and FPL also face the risks of operational failure or capacity constraints of third parties, including, but not limited to, those who provide power transmission and natural gas transportation services.

NEE's and FPL's retail businesses are subject to the risk that sensitive customer data may be compromised, which could result in a material adverse impact to their reputation and/or have a material adverse effect on the business, financial condition, results of operations and prospects of NEE and FPL.

NEE's and FPL's retail businesses require access to sensitive customer data in the ordinary course of business. NEE's and FPL's retail businesses may also need to provide sensitive customer data to vendors and service providers who require access to this information in order to provide services, such as call center services, to the retail businesses. If a significant breach occurred, the reputation of NEE and FPL could be materially adversely affected, customer confidence could be diminished, or customer information could be subject to identity theft. NEE and FPL would be subject to costs associated with the breach and/or NEE and FPL could be subject to fines and legal claims, any of which may have a material adverse effect on the business, financial condition, results of operations and prospects of NEE and FPL.

NEE and FPL could recognize financial losses as a result of volatility in the market values of derivative instruments and limited liquidity in OTC markets.

NEE and FPL execute transactions in derivative instruments on either recognized exchanges or via the OTC markets, depending on management's assessment of the most favorable credit and market execution factors. Transactions executed in OTC markets have the potential for greater volatility and less liquidity than transactions on recognized exchanges. As a result, NEE and FPL may not be able to execute desired OTC transactions due to such heightened volatility and limited liquidity.

In the absence of actively quoted market prices and pricing information from external sources, the valuation of derivative instruments involves management's judgment and use of estimates. As a result, changes in the underlying assumptions or use of

alternative valuation methods could affect the reported fair value of these derivative instruments and have a material adverse effect on NEE's and FPL's business, financial condition, results of operations and prospects.

NEE and FPL may be materially adversely affected by negative publicity.

From time to time, political and public sentiment may result in a significant amount of adverse press coverage and other adverse public statements affecting NEE and FPL. Adverse press coverage and other adverse statements, whether or not driven by political or public sentiment, may also result in investigations by regulators, legislators and law enforcement officials or in legal claims. Responding to these investigations and lawsuits, regardless of the ultimate outcome of the proceeding, can divert the time and effort of senior management from NEE's and FPL's business.

Addressing any adverse publicity, governmental scrutiny or enforcement or other legal proceedings is time consuming and expensive and, regardless of the factual basis for the assertions being made, can have a negative impact on the reputation of NEE and FPL, on the morale and performance of their employees and on their relationships with regulators. It may also have a negative impact on their ability to take timely advantage of various business and market opportunities. The direct and indirect effects of negative publicity, and the demands of responding to and addressing it, may have a material adverse effect on NEE's and FPL's business, financial condition, results of operations and prospects.

NEE's and FPL's business, financial condition, results of operations and prospects may be adversely affected if FPL is unable to maintain, negotiate or renegotiate franchise agreements on acceptable terms with municipalities and counties in Florida.

FPL may negotiate franchise agreements with municipalities and counties in Florida to provide electric services within such municipalities and counties, and electricity sales generated pursuant to these agreements represent a very substantial portion of FPL's revenues. If FPL is unable to maintain, negotiate or renegotiate such franchise agreements on acceptable terms, it could contribute to lower earnings and FPL may not fully realize the anticipated benefits from significant investments and expenditures, which could adversely affect NEE's and FPL's business, financial condition, results of operations and prospects.

NEE's and FPL's business, financial condition, results of operations and prospects could be materially adversely affected by work strikes or stoppages and increasing personnel costs.

Employee strikes or work stoppages could disrupt operations and lead to a loss of revenue and customers. Personnel costs may also increase due to inflationary or competitive pressures on payroll and benefits costs and revised terms of collective bargaining agreements with union employees. These consequences could have a material adverse effect on NEE's and FPL's business, financial condition, results of operations and prospects.

NEE's ability to successfully identify, complete and integrate acquisitions is subject to significant risks, including, but not limited to, the effect of increased competition for acquisitions resulting from the consolidation of the energy industry.

NEE is likely to encounter significant competition for acquisition opportunities that may become available as a result of the consolidation of the energy industry in general. In addition, NEE may be unable to identify attractive acquisition opportunities at favorable prices and to complete and integrate them successfully and in a timely manner.

Nuclear Generation Risks

The operation and maintenance of NEE's and FPL's nuclear generation facilities involve environmental, health and financial risks that could result in fines or the closure of the facilities and in increased costs and capital expenditures.

NEE's and FPL's nuclear generation facilities are subject to environmental, health and financial risks, including, but not limited to, those relating to site storage of spent nuclear fuel, the disposition of spent nuclear fuel, leakage and emissions of tritium and other radioactive elements in the event of a nuclear accident or otherwise, the threat of a terrorist attack or cyber incident and other potential liabilities arising out of the ownership or operation of the facilities. NEE and FPL maintain decommissioning funds and external insurance coverage which are intended to reduce the financial exposure to some of these risks; however, the cost of decommissioning nuclear generation facilities could exceed the amount available in NEE's and FPL's decommissioning funds, and the exposure to liability and property damages could exceed the amount of insurance coverage. If NEE or FPL is unable to recover the additional costs incurred through insurance or, in the case of FPL, through regulatory mechanisms, their business, financial condition, results of operations and prospects could be materially adversely affected.

In the event of an incident at any nuclear generation facility in the U.S. or at certain nuclear generation facilities in Europe, NEE and FPL could be assessed significant retrospective assessments and/or retrospective insurance premiums as a result of their participation in a secondary financial protection system and nuclear insurance mutual companies.

Liability for accidents at nuclear power plants is governed by the Price-Anderson Act, which limits the liability of nuclear reactor owners to the amount of insurance available from both private sources and an industry retrospective payment plan. In accordance with this Act, NEE maintains the maximum amount of private liability insurance obtainable, and participates in a secondary financial protection system, which provides liability insurance coverage for an incident at any nuclear reactor in the U.S. Under the secondary financial protection system, NEE is subject to retrospective assessments and/or retrospective insurance premiums, plus any applicable taxes, for an incident at any nuclear reactor in the U.S. or at certain nuclear generation facilities in Europe, regardless of fault or proximity to the incident. Such assessments, if levied, could materially adversely affect NEE's and FPL's business, financial condition, results of operations and prospects.

NRC orders or new regulations related to increased security measures and any future safety requirements promulgated by the NRC could require NEE and FPL to incur substantial operating and capital expenditures at their nuclear generation facilities and/or result in reduced revenues.

The NRC has broad authority to impose licensing and safety-related requirements for the operation and maintenance of nuclear generation facilities, the addition of capacity at existing nuclear generation facilities and the construction of new nuclear generation facilities, and these requirements are subject to change. In the event of non-compliance, the NRC has the authority to impose fines and/or shut down a nuclear generation facility, depending upon the NRC's assessment of the severity of the situation, until compliance is achieved. Any of the foregoing events could require NEE and FPL to incur increased costs and capital expenditures, and could reduce revenues.

Any serious nuclear incident occurring at a NEE or FPL plant could result in substantial remediation costs and other expenses. A major incident at a nuclear facility anywhere in the world could cause the NRC to limit or prohibit the operation or licensing of any domestic nuclear generation facility. An incident at a nuclear facility anywhere in the world also could cause the NRC to impose additional conditions or other requirements on the industry, or on certain types of nuclear generation units, which could increase costs, reduce revenues and result in additional capital expenditures.

The inability to operate any of NEE's or FPL's nuclear generation units through the end of their respective operating licenses could have a material adverse effect on NEE's and FPL's business, financial condition, results of operations and prospects.

If any of NEE's or FPL's nuclear generation facilities are not operated for any reason through the life of their respective operating licenses, NEE or FPL may be required to increase depreciation rates, incur impairment charges and accelerate future decommissioning expenditures, any of which could materially adversely affect their business, financial condition, results of operations and prospects.

NEE's and FPL's nuclear units are periodically removed from service to accommodate planned refueling and maintenance outages, and for other purposes. If planned outages last longer than anticipated or if there are unplanned outages, NEE's and FPL's results of operations and financial condition could be materially adversely affected.

NEE's and FPL's nuclear units are periodically removed from service to accommodate planned refueling and maintenance outages, including, but not limited to, inspections, repairs and certain other modifications as well as to replace equipment. In the event that a scheduled outage lasts longer than anticipated or in the event of an unplanned outage due to, for example, equipment failure, such outages could materially adversely affect NEE's or FPL's business, financial condition, results of operations and prospects.

Liquidity, Capital Requirements and Common Stock Risks

Disruptions, uncertainty or volatility in the credit and capital markets, among other factors, may negatively affect NEE's and FPL's ability to fund their liquidity and capital needs and to meet their growth objectives, and can also materially adversely affect the results of operations and financial condition of NEE and FPL.

NEE and FPL rely on access to capital and credit markets as significant sources of liquidity for capital requirements and other operations requirements that are not satisfied by operating cash flows. Disruptions, uncertainty or volatility in those capital and credit markets could increase NEE's and FPL's cost of capital and affect their ability to fund their liquidity and capital needs and to meet their growth objectives. If NEE or FPL is unable to access regularly the capital and credit markets on terms that are reasonable, it may have to delay raising capital, issue shorter-term securities and incur an unfavorable cost of capital, which, in turn, could adversely affect its ability to grow its business, could contribute to lower earnings and reduced financial flexibility, and could have a material adverse effect on its business, financial condition, results of operations and prospects.

Although NEE's competitive energy and certain other subsidiaries have used non-recourse or limited-recourse, project-specific or other financing in the past, market conditions and other factors could adversely affect the future availability of such financing. The inability of NEE's subsidiaries, including, without limitation, NEECH and its subsidiaries, to access the capital and credit markets to provide project-specific or other financing for electric generation or other facilities or acquisitions on favorable terms, whether because of disruptions or volatility in those markets or otherwise, could necessitate additional capital raising or borrowings by NEE and/or NEECH in the future.

The inability of subsidiaries that have existing project-specific or other financing arrangements to meet the requirements of various agreements relating to those financings, as well as actions by third parties or lenders, could give rise to a project-specific financing default which, if not cured or waived, might result in the specific project, and potentially in some limited instances its parent companies, being required to repay the associated debt or other borrowings earlier than otherwise anticipated, and if such repayment were not made, the lenders or security holders would generally have rights to foreclose against the project assets and related collateral. Such an occurrence also could result in NEE expending additional funds or incurring additional obligations over the shorter term to ensure continuing compliance with project-specific financing arrangements based upon the expectation of improvement in the project's performance or financial returns over the longer term. Any of these actions could materially adversely affect NEE's business, financial condition, results of operations and prospects, as well as the availability or terms of future financings for NEE or its subsidiaries.

NEE's, NEECH's and FPL's inability to maintain their current credit ratings may materially adversely affect NEE's and FPL's liquidity and results of operations, limit the ability of NEE and FPL to grow their business, and increase interest costs.

The inability of NEE, NEECH and FPL to maintain their current credit ratings could materially adversely affect their ability to raise capital or obtain credit on favorable terms, which, in turn, could impact NEE's and FPL's ability to grow their business and service indebtedness and repay borrowings, and would likely increase their interest costs. In addition, certain agreements and guarantee arrangements would require posting of additional collateral in the event of a ratings downgrade. Some of the factors that can affect credit ratings are cash flows, liquidity, the amount of debt as a component of total capitalization, NEE's overall business mix and political, legislative and regulatory actions. There can be no assurance that one or more of the ratings of NEE, NEECH and FPL will not be lowered or withdrawn entirely by a rating agency.

NEE's and FPL's liquidity may be impaired if their credit providers are unable to fund their credit commitments to the companies or to maintain their current credit ratings.

The inability of NEE's, NEECH's and FPL's credit providers to fund their credit commitments or to maintain their current credit ratings could require NEE, NEECH or FPL, among other things, to renegotiate requirements in agreements, find an alternative credit provider with acceptable credit ratings to meet funding requirements, or post cash collateral and could have a material adverse effect on NEE's and FPL's liquidity.

Poor market performance and other economic factors could affect NEE's defined benefit pension plan's funded status, which may materially adversely affect NEE's and FPL's business, financial condition, liquidity and results of operations and prospects.

NEE sponsors a qualified noncontributory defined benefit pension plan for substantially all employees of NEE and its subsidiaries. A decline in the market value of the assets held in the defined benefit pension plan due to poor investment performance or other factors may increase the funding requirements for this obligation.

NEE's defined benefit pension plan is sensitive to changes in interest rates, since as interest rates decrease, the funding liabilities increase, potentially increasing benefits costs and funding requirements. Any increase in benefits costs or funding requirements may have a material adverse effect on NEE's and FPL's business, financial condition, liquidity, results of operations and prospects.

Poor market performance and other economic factors could adversely affect the asset values of NEE's and FPL's nuclear decommissioning funds, which may materially adversely affect NEE's and FPL's liquidity, financial condition and results of operations.

NEE and FPL are required to maintain decommissioning funds to satisfy their future obligations to decommission their nuclear power plants. A decline in the market value of the assets held in the decommissioning funds due to poor investment performance or other factors may increase the funding requirements for these obligations. Any increase in funding requirements may have a material adverse effect on NEE's and FPL's liquidity, financial condition and results of operations.

Certain of NEE's investments are subject to changes in market value and other risks, which may materially adversely affect NEE's liquidity, financial condition and results of operations.

NEE holds certain investments where changes in the fair value affect NEE's financial results. In some cases there may be no observable market values for these investments, requiring fair value estimates to be based on other valuation techniques. This type of analysis requires significant judgment and the actual values realized in a sale of these investments could differ materially from those estimated. A sale of an investment below previously estimated value, or other decline in the fair value of an investment, could result in losses or the write-off of such investment, and may have a material adverse effect on NEE's liquidity, financial condition and results of operations.

NEE may be unable to meet its ongoing and future financial obligations and to pay dividends on its common stock if its subsidiaries are unable to pay upstream dividends or repay funds to NEE.

NEE is a holding company and, as such, has no material operations of its own. Substantially all of NEE's consolidated assets are held by its subsidiaries. NEE's ability to meet its financial obligations, including, but not limited to, its guarantees, and to pay dividends on its common stock is primarily dependent on its subsidiaries' net income and cash flows, which are subject to the risks of their respective businesses, and their ability to pay upstream dividends or to repay funds to NEE.

NEE's subsidiaries are separate legal entities and have no independent obligation to provide NEE with funds for its payment obligations. The subsidiaries have financial obligations, including, but not limited to, payment of debt service, which they must satisfy before they can provide NEE with funds. In addition, in the event of a subsidiary's liquidation or reorganization, NEE's right to participate in a distribution of assets is subject to the prior claims of the subsidiary's creditors.

The dividend-paying ability of some of the subsidiaries is limited by contractual restrictions which are contained in outstanding financing agreements and which may be included in future financing agreements. The future enactment of laws or regulations also may prohibit or restrict the ability of NEE's subsidiaries to pay upstream dividends or to repay funds.

NEE may be unable to meet its ongoing and future financial obligations and to pay dividends on its common stock if NEE is required to perform under guarantees of obligations of its subsidiaries.

NEE guarantees many of the obligations of its consolidated subsidiaries, other than FPL, through guarantee agreements with NEECH. These guarantees may require NEE to provide substantial funds to its subsidiaries or their creditors or counterparties at a time when NEE is in need of liquidity to meet its own financial obligations. Funding such guarantees may materially adversely affect NEE's ability to meet its financial obligations or to pay dividends.

NEP may not be able to access sources of capital on commercially reasonable terms, which would have a material adverse effect on its ability to consummate future acquisitions and on the value of NEE's limited partner interest in NEP OpCo.

Through an indirect wholly owned subsidiary, NEE owns a limited partner interest in NEP OpCo. NEP's inability to access capital on commercially reasonable terms and effectively consummate future acquisitions could have a material adverse effect on NEP's ability to grow its cash distributions to its common unitholders, including NEE, and on the value of NEE's limited partnership interest in NEP OpCo. In addition, NEP's issuance of additional common units, securities convertible into NEP common units or other securities in connection with acquisitions could cause significant common unitholder dilution and reduce cash distributions to its common unitholders, including NEE, if the acquisitions are not sufficiently accretive.

Disruptions, uncertainty or volatility in the credit and capital markets may exert downward pressure on the market price of NEE's common stock.

The market price and trading volume of NEE's common stock are subject to fluctuations as a result of, among other factors, general credit and capital market conditions and changes in market sentiment regarding the operations, business and financing strategies of NEE and its subsidiaries. As a result, disruptions, uncertainty or volatility in the credit and capital markets may, for example, have a material adverse effect on the market price of NEE's common stock.

Widespread public health crises and epidemics or pandemics, including the novel coronavirus (COVID-19), may have material adverse impacts on NEE's and FPL's business, financial condition, liquidity and results of operations.

NEE and FPL are subject to the impacts of widespread public health crises, epidemics and pandemics, including, but not limited to, impacts on the global, national or local economy, capital and credit markets, NEE's and FPL's workforce, customers and suppliers. There is no assurance that NEE's and FPL's businesses will be able to operate without material adverse impacts depending on the nature of the public health crisis, epidemic or pandemic. Actions taken in response to such crises by federal, state and local government or regulatory agencies may have a material adverse impact on NEE's and FPL's business, financial condition, liquidity and results of operations.

The ultimate severity, duration and impact of public health crises, epidemics and pandemics cannot be predicted. Additionally, there is no assurance that vaccines or other treatments will be widely available or effective, or that the public will be willing to participate, in an effort to contain the spread of disease.

NEE and FPL are closely monitoring the global outbreak of COVID-19. At this time, NEE and FPL are unable to determine the ultimate severity or duration of the outbreak or its effects on, among other things, the global, national or local economy, the capital and credit markets, or NEE's and FPL's workforce, customers and suppliers. To date, COVID-19 has not had a material adverse impact on NEE's and FPL's business, financial condition, liquidity and results of operations.

Item 1B. Unresolved Staff Comments

None

Item 2. Properties

See Item 1. Business - FPL and Item 1. Business - NEER for a description of principal properties.

Character of Ownership

Substantially all of FPL's properties are subject to the lien of FPL's mortgage, which secures most debt securities issued by FPL. The majority of FPL's real property is held in fee and is free from other encumbrances, subject to minor exceptions which are not of a nature as to substantially impair the usefulness to FPL of such properties. Some of FPL's electric lines are located on parcels of land which are not owned in fee by FPL but are covered by necessary consents of governmental authorities or rights obtained from owners of private property. Subsidiaries within the NEER segment have ownership interests in entities that own generation facilities, pipeline facilities and transmission assets and a number of those facilities and assets are encumbered by liens securing various financings. Additionally, the majority of NEER's generation facilities, pipeline facilities and transmission lines are located on land under easement or leased from owners of private property. See Note 7 - FPL and - NEER.

Item 3. Legal Proceedings

None. With regard to environmental proceedings to which a governmental authority is a party, NEE's and FPL's policy is to disclose any such proceeding if it is reasonably expected to result in monetary sanctions of greater than or equal to \$1 million.

Item 4. Mine Safety Disclosures

Not applicable

PART II

Item 5. Market for Registrants' Common Equity, Related Stockholder Matters and Issuer Purchases of Equity Securities

Common Stock Data. All of FPL's common stock is owned by NEE. NEE's common stock is traded on the New York Stock Exchange under the symbol "NEE." As of January 31, 2021, there were 16,080 holders of record of NEE's common stock. The amount and timing of dividends payable on NEE's common stock are within the sole discretion of NEE's Board of Directors. The Board of Directors reviews the dividend rate at least annually (generally in February) to determine its appropriateness in light of NEE's financial position and results of operations, legislative and regulatory developments affecting the electric utility industry in general and FPL in particular, competitive conditions, change in business mix and any other factors the Board of Directors deems relevant. In February 2021, NEE announced that it would increase its quarterly dividend on its common stock from \$0.35 per share to \$0.385 per share.

Issuer Purchases of Equity Securities. Information regarding purchases made by NEE of its common stock during the three months ended December 31, 2020 is as follows:

| Period | Total Number of Shares Purchased ^(a) | Pri | verage ice Paid er Share | Total Number of Shares Purchased as Part of a Publicly Announced Program | Maximum Number of Shares that May Yet be Purchased Under the Program ^(b) |
|--------------------|--|-----|--------------------------------|--|--|
| 10/1/20 - 10/31/20 | _ | | _ | _ | 180,000,000 |
| 11/1/20 - 11/30/20 | 1,456 | \$ | 77.19 | _ | 180,000,000 |
| 12/1/20 - 12/31/20 | 1,420 | \$ | 74.43 | | 180,000,000 |
| Total | 2,876 | \$ | 75.83 | | |

⁽a) Includes: (1) in November 2020, shares of common stock withheld from employees to pay certain withholding taxes upon the vesting of stock awards granted to such employees under the NextEra Energy, Inc. Amended and Restated 2011 Long Term Incentive Plan; and (2) in December 2020, shares of common stock purchased as a reinvestment of dividends by the trustee of a grantor trust in connection with NEE's obligation under a February 2006 grant under the NextEra Energy, Inc. Amended and Restated Long-Term Incentive Plan (former LTIP) to an executive officer of deferred retirement share awards.

Item 6. Selected Financial Data

Omitted/Not Applicable

⁽b) In May 2017, NEE's Board of Directors authorized repurchases of up to 45 million shares of common stock (180 million shares after giving effect to the four-for-one stock split of NEE common stock effective October 26, 2020 (2020 stock split)) over an unspecified period.

Item 7. Management's Discussion and Analysis of Financial Condition and Results of Operations

OVERVIEW

NEE's operating performance is driven primarily by the operations of its two principal businesses, FPL, which serves more than 5.6 million customer accounts in Florida and is one of the largest electric utilities in the U.S., and NEER, which together with affiliated entities is the world's largest generator of renewable energy from the wind and sun based on 2020 MWh produced on a net generation basis. The table below presents net income (loss) attributable to NEE and earnings (loss) per share attributable to NEE, assuming dilution, by reportable segment, FPL and NEER, as well as Gulf Power, acquired by NEE in January 2019 (see Note 6 - Gulf Power Company), and Corporate and Other, which is primarily comprised of the operating results of other business activities, as well as other income and expense items, including interest expense, and eliminating entries. Prior years' share-based data included in Management's Discussion has been retrospectively adjusted to reflect the 2020 stock split. See Note 14 - Earnings Per Share. The following discussion should be read in conjunction with the Notes to Consolidated Financial Statements contained herein and all comparisons are with the corresponding items in the prior year.

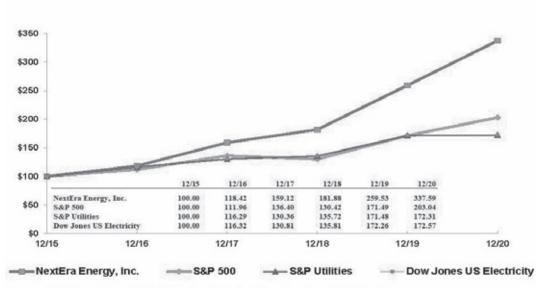
| | Net Income (Loss) Attributable to NEE Years Ended December 31. | | | | | Earnings (Loss) Per Share Attributable to NEE, Assuming Dilution Years Ended December 31. | | | | | | |
|---------------------------|---|-------|----|-----------|----|---|----|--------|----|-----------|----|--------|
| | | 2020 | | 2019 | | 2018 | | | | 2019 2018 | | |
| | | | (n | nillions) | | | | | | | | |
| FPL | \$ | 2,650 | \$ | 2,334 | \$ | 2,171 | \$ | 1.35 | \$ | 1.20 | \$ | 1.14 |
| Gulf Power ^(a) | | 238 | | 180 | | _ | | 0.12 | | 0.09 | | _ |
| NEER ^{(b)(c)} | | 531 | | 1,807 | | 4,704 | | 0.27 | | 0.93 | | 2.46 |
| Corporate and Other | | (500) | | (552) | | (237) | | (0.26) | | (0.28) | | (0.13) |
| NEE ^(c) | \$ | 2,919 | \$ | 3,769 | \$ | 6,638 | \$ | 1.48 | \$ | 1.94 | \$ | 3.47 |

⁽a) Gulf Power was acquired by NEE in January 2019. See Note 6 - Gulf Power Company.

For the five years ended December 31, 2020, NEE delivered a total shareholder return of approximately 237.6%, above the S&P 500's 103.0% return, the S&P 500 Utilities' 72.3% return and the Dow Jones U.S. Electricity's 72.6% return. The historical stock performance of NEE's common stock shown in the performance graph below is not necessarily indicative of future stock price performance.

COMPARISON OF 5 YEAR CUMULATIVE TOTAL RETURN*

Among NextEra Energy, Inc., the S&P 500 Index, the S&P Utilities Index and the Dow Jones US Electricity Index



*\$100 invested on 12/31/15 in stock or index, including reinvestment of dividends. Fiscal year ending December 31.

Copyright© 2021 Standard & Poor's, a division of S&P Global. All rights reserved. Copyright© 2021 S&P Dow Jones Indices LLC, a division of S&P Global. All rights reserved.

⁽b) NEER's results reflect an allocation of interest expense from NEECH based on a deemed capital structure of 70% debt and differential membership interests sold by NextEra Energy Resources' subsidiaries.

⁽c) NEP was deconsolidated from NEER in January 2018. See Note 1 - Basis of Presentation.

Adjusted Earnings

NEE prepares its financial statements under GAAP. However, management uses earnings adjusted for certain items (adjusted earnings), a non-GAAP financial measure, internally for financial planning, analysis of performance, reporting of results to the Board of Directors and as an input in determining performance-based compensation under NEE's employee incentive compensation plans. NEE also uses adjusted earnings when communicating its financial results and earnings outlook to analysts and investors. NEE's management believes that adjusted earnings provide a more meaningful representation of NEE's fundamental earnings power. Although these amounts are properly included in the determination of net income under GAAP, management believes that the amount and/or nature of such items make period to period comparisons of operations difficult and potentially confusing. Adjusted earnings do not represent a substitute for net income, as prepared under GAAP.

The following table provides details of the after-tax adjustments to net income considered in computing NEE's adjusted earnings discussed above.

| | Years Ended December 31, | | | | | 31, |
|---|--------------------------|---------|----|-------|----|-------|
| | | 2020 | | 2019 | | 2018 |
| | (millions) | | | | | |
| Net losses associated with non-qualifying hedge activity ^(a) | \$ | (650) | \$ | (404) | \$ | (186) |
| Tax reform-related, including the impact of tax rate change on differential membership interests ^(b) | \$ | (87) | \$ | (89) | \$ | 436 |
| NEP investment gains, net ^(c) | \$ | (94) | \$ | 96 | \$ | 2,863 |
| Gain on disposal of a business - NEER ^(d) | \$ | 274 | \$ | _ | \$ | _ |
| Change in unrealized gains (losses) on NEER's nuclear decommissioning funds and OTTI, net(e) | \$ | 131 | \$ | 176 | \$ | (125) |
| Acquisition-related ^(f) | \$ | _ | \$ | (70) | \$ | (14) |
| Operating results of solar projects in Spain - NEER | \$ | 1 | \$ | (2) | \$ | (9) |
| Impairment charge related to investment in Mountain Valley Pipeline - NEER ^(g) | \$ | (1,208) | \$ | _ | \$ | _ |

⁽a) For 2020, 2019 and 2018, approximately \$439 million of losses, \$63 million of losses, and \$41 million of gains, respectively, are included in NEER's net income; the balance is included in Corporate and Other. The change in non-qualifying hedge activity is primarily attributable to changes in forward power and natural gas prices, interest rates and foreign currency exchange rates, as well as the reversal of previously recognized unrealized mark-to-market gains or losses as the underlying transactions were realized.

NEE segregates into two categories unrealized mark-to-market gains and losses and timing impacts related to derivative transactions. The first category, referred to as non-qualifying hedges, represents certain energy derivative, interest rate derivative and foreign currency transactions entered into as economic hedges, which do not meet the requirements for hedge accounting, or for which hedge accounting treatment is not elected or has been discontinued. Changes in the fair value of those transactions are marked to market and reported in the consolidated statements of income, resulting in earnings volatility because the economic offset to certain of the positions are generally not marked to market. As a consequence, NEE's net income reflects only the movement in one part of economically-linked transactions. For example, a gain (loss) in the non-qualifying hedge category for certain energy derivatives is offset by decreases (increases) in the fair value of related physical asset positions in the portfolio or contracts, which are not marked to market under GAAP. For this reason, NEE's management views results expressed excluding the impact of the non-qualifying hedges as a meaningful measure of current period performance. The second category, referred to as trading activities, which is included in adjusted earnings, represents the net unrealized effect of actively traded positions entered into to take advantage of expected market price movements and all other commodity hedging activities. At FPL, substantially all changes in the fair value of energy derivative transactions are deferred as a regulatory asset or liability until the contracts are settled, and, upon settlement, any gains or losses are passed through the fuel clause. See Note 3.

2020 Summary

Net income attributable to NEE for 2020 was lower than 2019 by \$850 million, or \$0.46 per share, assuming dilution, due to lower results at NEER, partly offset by higher results at FPL, Gulf Power and Corporate and Other.

FPL's increase in net income in 2020 was primarily driven by continued investments in plant in service and other property.

⁽b) For 2020 and 2019, the balances relate to NEER. For 2018, approximately \$421 million of favorable tax reform-related impacts, including the impact of tax rate change on differential membership interests, relates to NEER and the balance relates to Corporate and Other.

⁽c) For 2020 and 2019, the balances relate to NEER. For 2018, approximately \$2,885 million relates to NEER and the balance relates to Corporate and Other. See Note 1 - Basis of Presentation and - Disposal of Businesses/Assets.

⁽d) See Note 1 - Disposal of Businesses/Assets for a discussion of the sale of two solar generation facilities in Spain (Spain projects).

⁽e) For 2020, 2019 and 2018, approximately \$131 million of gains, \$176 million of gains and \$127 million of losses, respectively, are included in NEER's net income; the balance for 2018 is included in Corporate and Other.

⁽f) For 2019, approximately \$44 million, \$20 million and \$6 million of costs are included in Corporate and Other's, Gulf Power's and NEER's net income, respectively. For 2018, \$9 million of costs are included in Corporate and Other's net income; the balance is included in NEER.

⁽g) See Note 4 - Nonrecurring Fair Value Measurements for a discussion of the impairment charge related to the investment in Mountain Valley Pipeline.

NEER's results decreased in 2020 primarily driven by an impairment charge related to its investment in Mountain Valley Pipeline, unfavorable non-qualifying hedge activity, the absence of NEP investment gains recorded upon the sale of ownership interests to NEP in June 2019 and unfavorable changes in the fair value of equity securities in NEER's nuclear decommissioning funds compared to 2019, partly offset by the gain recognized on the sale of the Spain projects and higher earnings on new investments and existing generation assets. In 2020, NEER added approximately 2,299 MW of new wind generating capacity, 1,412 MW of wind repowering generating capacity and 625 MW of solar generating capacity in the U.S. and increased its backlog of contracted renewable development projects.

Gulf Power's increase in net income in 2020 is primarily related to lower operating expenses - net.

Corporate and Other's results in 2020 increased primarily due to lower net losses associated with non-qualifying hedge activity.

NEE and its subsidiaries require funds to support and grow their businesses. These funds are primarily provided by cash flows from operations, borrowings or issuances of short- and long-term debt, proceeds from differential membership investors, sales of assets to NEP or third parties and, from time to time, issuances of equity securities. See Liquidity and Capital Resources - Liquidity.

RESULTS OF OPERATIONS

Net income attributable to NEE for 2020 was \$2.92 billion compared to \$3.77 billion in 2019. In 2020, net income attributable to NEE decreased primarily due to lower results at NEER, partly offset by higher results at FPL, Gulf Power and Corporate and Other. The comparison of the results of operations for the years ended December 31, 2019 and 2018 are included in Management's Discussion in NEE's and FPL's Annual Report on Form 10-K for the year ended December 31, 2019.

In 2019, subsidiaries of NextEra Energy Resources sold ownership interests in three wind generation facilities and three solar generation facilities with a total net generating capacity of approximately 611 MW to a NEP subsidiary. In February 2020, a subsidiary of NextEra Energy Resources sold its ownership interest in two solar generation facilities located in Spain with a total generating capacity of 99.8 MW. In December 2020, a subsidiary of NextEra Energy Resources sold a 90% noncontrolling ownership interest in a portfolio of three wind generation facilities and four solar generation facilities representing a total net generating capacity of 900 MW. In addition, a subsidiary of NextEra Energy Resources sold its 100% ownership interest in a 100 MW solar generation facility and a 30 MW battery storage facility under construction with an expected in service date in early 2021 to a NEP subsidiary. See Note 1 - Disposal of Businesses/Assets and – Sale of Noncontrolling Ownership Interest.

In July 2019, a wholly owned subsidiary of NEET acquired the outstanding membership interests of an entity that indirectly owns Trans Bay Cable, LLC (Trans Bay), which owns and operates a 53-mile, high-voltage direct current underwater transmission cable system in California. See Note 6 - Trans Bay Cable, LLC. In September 2020, a wholly owned subsidiary of NEET entered into agreements to acquire GridLiance, which owns and operates three FERC-regulated transmission utilities across six states, five in the Midwest and Nevada. See Note 6 - GridLiance.

NEE's effective income tax rates for the years ended December 31, 2020 and 2019 were approximately 2% and 12%, respectively. The rates for both years reflect the impact of PTCs and ITCs and, in 2020, also reflect the impact of lower pretax income and the gain on sale of the Spain solar projects which was not taxable for federal nor state income tax purposes. See Note 5.

On January 1, 2021, FPL and Gulf Power merged, with FPL as the surviving entity. However, FPL will continue to be regulated as two separate ratemaking entities in the former service areas of FPL and Gulf Power until the FPSC approves consolidation of the FPL and Gulf Power rates and tariffs. FPL and Gulf Power will continue to be separate operating segments of NEE as well as FPL, through 2021. See Note 6 - Merger of FPL and Gulf Power.

NEE and FPL are closely monitoring the global outbreak of COVID-19 and are taking steps intended to mitigate the potential risks to NEE and FPL posed by COVID-19. See Note 15 - Coronavirus Pandemic.

FPL: Results of Operations

FPL obtains its operating revenues primarily from the sale of electricity to retail customers at rates established by the FPSC through base rates and cost recovery clause mechanisms. FPL's net income for 2020 and 2019 was \$2,650 million and \$2,334 million, respectively, representing an increase of \$316 million. The increase was primarily driven by higher earnings from investments in plant in service and other property. Such investments grew FPL's average retail rate base by approximately \$3.9 billion in 2020 and reflect, among other things, solar generation additions and ongoing transmission and distribution additions.

FPL's service area was impacted by Hurricane Dorian in 2019 and by Hurricane Isaias and Tropical Storm Eta in 2020. FPL determined that it would not seek recovery of the Hurricane Dorian, Hurricane Isaias and Tropical Storm Eta storm restoration costs through a storm surcharge from customers and instead recorded costs as storm restoration costs in NEE's and FPL's consolidated statements of income. FPL used available reserve amortization to offset all such storm restoration costs that were expensed for Hurricane Dorian, Hurricane Isaias and Tropical Storm Eta. See Note 1 - Storm Funds, Storm Reserves and Storm Cost Recovery.

The use of reserve amortization is permitted by the 2016 rate agreement. See Item 1. Business - FPL - FPL Regulation - FPL Electric Rate Regulation - Base Rates - FPL Base Rates Effective January 2017 for additional information on the 2016 rate agreement. In order to earn a targeted regulatory ROE, subject to limitations associated with the 2016 rate agreement, reserve amortization is calculated using a trailing thirteen-month average of retail rate base and capital structure in conjunction with the trailing twelve months regulatory retail base net operating income, which primarily includes the retail base portion of base and other revenues, net of O&M, depreciation and amortization, interest and tax expenses. In general, the net impact of these income statement line items must be adjusted, in part, by reserve amortization to earn the targeted regulatory ROE. In certain periods, reserve amortization is reversed so as not to exceed the targeted regulatory ROE. The drivers of FPL's net income not reflected in the reserve amortization calculation typically include wholesale and transmission service revenues and expenses, cost recovery clause revenues and expenses, AFUDC - equity and revenue and costs not recoverable from retail customers. In 2020 and 2019, FPL recorded the reversal of reserve amortization of approximately \$1 million and \$357 million, respectively. FPL's regulatory ROE for both 2020 and 2019 was approximately 11.60%.

During 2020, FPL's operating revenues decreased \$530 million primarily related to lower fuel cost recovery revenues of \$637 million and \$66 million in lower storm-related revenues, partly offset by \$244 million in higher retail base revenues.

Retail Base

FPL's retail base revenues for 2020 and 2019 reflect the 2016 rate agreement. In December 2016, the FPSC issued a final order approving the 2016 rate agreement which became effective January 2017 and will remain in effect until new base rates are approved by the FPSC. The 2016 rate agreement establishes FPL's allowed regulatory ROE at 10.55%, with a range of 9.60% to 11.60%, and allowed for retail rate base increases in 2017, 2018, and upon commencement of commercial operations at the Okeechobee Clean Energy Center and certain solar projects. In January 2021, FPL filed a formal notification with the FPSC indicating its intent to initiate a base rate proceeding. See Item 1. Business - FPL - FPL Regulation - FPL Electric Rate Regulation - Base Rates for additional information on the 2016 rate agreement and details of FPL's formal notification.

The increase in retail base revenues in 2020 primarily reflects additional revenues of approximately \$64 million related to retail base rate adjustments associated with the addition of new solar generation and the Okeechobee Clean Energy Center which achieved commercial operation at the end of the first quarter of 2019. In 2020, retail base revenues were also impacted by an increase of 1.5% in the average number of customer accounts. Although the weather in 2020 was favorable when compared to 2019, usage per retail customer remained flat. See Note 1 - Rate Regulation.

Cost Recovery Clauses

Revenues from fuel and other cost recovery clauses and pass-through costs, such as franchise fees, revenue taxes and storm-related surcharges, are largely a pass-through of costs. Such revenues also include a return on investment allowed to be recovered through the cost recovery clauses on certain assets, primarily related to certain solar and environmental projects and the unamortized balance of the regulatory asset associated with FPL's acquisition of certain generation facilities. See Item 1. Business - FPL - FPL Regulation - FPL Electric Rate Regulation - Cost Recovery Clauses. Underrecovery or overrecovery of cost recovery clause and other pass-through costs (deferred clause and franchise expenses and revenues) can significantly affect NEE's and FPL's operating cash flows. The 2020 net underrecovery impacting NEE's and FPL's operating cash flows was approximately \$110 million.

Fuel cost recovery revenues decreased in 2020 primarily as a result of lower fuel and energy prices, including the flow back of lower expected fuel costs to retail customers. Storm-related revenues decreased in 2020 primarily as a result of the conclusion of the storm-recovery bond surcharge in the third quarter of 2019.

In 2020 and 2019, cost recovery clauses contributed approximately \$111 million and \$117 million, respectively, to FPL's net income.

Other Items Impacting FPL's Consolidated Statements of Income

Fuel, Purchase Power and Interchange Expense

Fuel, purchased power and interchange expense decreased \$640 million in 2020 primarily related to lower fuel and energy prices.

Depreciation and Amortization Expense

The major components of FPL's depreciation and amortization expense are as follows:

| | Y | ber 31, | |
|--|----|----------|-------|
| | | 2020 | 2019 |
| | | | |
| Reserve reversal recorded under the 2016 rate agreement | \$ | 1 \$ | 357 |
| Other depreciation and amortization recovered under base rates (excluding reserve amortization) and other | | 2,017 | 1,876 |
| Depreciation and amortization primarily recovered under cost recovery clauses and securitized storm-recovery cost amortization | | 228 | 291 |
| Total | \$ | 2,246 \$ | 2,524 |

Depreciation expense decreased \$278 million during 2020 primarily reflecting a lower reversal of reserve amortization in 2020 compared to 2019 and lower storm-recovery cost amortization primarily as a result of the final payment of the storm-recovery bonds in the third quarter of 2019. The decreases in depreciation and amortization expense during 2020 were partly offset by increased depreciation related to higher plant in service balances. Reserve amortization, or reversal of such amortization, reflects adjustments to accrued asset removal costs provided under the 2016 rate agreement in order to achieve the targeted regulatory ROE. Reserve amortization is recorded as a reduction to (or when reversed as an increase to) accrued asset removal costs which is reflected in noncurrent regulatory liabilities on the consolidated balance sheets. At December 31, 2020, approximately \$894 million remains in accrued asset removal costs related to reserve amortization.

Income Taxes

During 2020, income taxes increased \$169 million, primarily related to the absence of a 2019 income tax adjustment recorded pursuant to the FPSC's order in connection with its review of impacts associated with tax reform, as well as higher income before income taxes in 2020. See Note 5.

NEER: Results of Operations

NEER owns, develops, constructs, manages and operates electric generation facilities in wholesale energy markets primarily in the U.S., as well as in Canada. NEER also provides full energy and capacity requirements services, engages in power and fuel marketing and trading activities, owns and operates rate-regulated transmission facilities and transmission lines and invests in natural gas, natural gas liquids and oil production and pipeline infrastructure assets. NEER's net income less net loss attributable to noncontrolling interests for 2020 and 2019 was \$531 million and \$1,807 million, respectively, resulting in a decrease in 2020 of \$1,276 million. The primary drivers, on an after-tax basis, of the change are in the following table.

| | | se (Decrease) Prior Period |
|---|------------|-------------------------------|
| | Year Ended | December 31, 2020 |
| | (| (millions) |
| New investments ^(a) | \$ | 143 |
| Existing generation assets ^(a) | | 65 |
| Gas infrastructure ^(a) | | (6) |
| Customer supply and proprietary power and gas trading ^(b) | | 3 |
| NEET ^(b) | | 47 |
| Asset sales/abandonment | | 37 |
| Interest and other general and administrative expenses ^(c) | | (34) |
| Other, including other investment income and income taxes | | 8 |
| Change in non-qualifying hedge activity ^(d) | | (376) |
| Change in unrealized gains/losses on equity securities held in nuclear decommissioning funds and OTTI, net(d) | | (45) |
| NEP investment gains, net ^(d) | | (190) |
| Disposal of a business ^(d) | | 274 |
| Acquisition-related ^(d) | | 6 |
| Impairment charge related to investment in Mountain Valley Pipeline ^(d) | | (1,208) |
| Decrease in net income less net loss attributable to noncontrolling interests | \$ | (1,276) |

⁽a) Reflects after-tax project contributions, including the net effect of deferred income taxes and other benefits associated with PTCs and ITCs for wind and solar projects, as applicable (see Note 1 - Income Taxes and - Sales of Differential Membership Interests and Note 5), but excludes allocation of interest expense or corporate general and administrative expenses. Results from projects and pipelines are included in new investments during the first twelve months of operation or ownership. Project results are included in existing assets and pipeline results are included in gas infrastructure beginning with the thirteenth month of operation or ownership.

⁽b) Excludes allocation of interest expense and corporate general and administrative expenses.

⁽c) Includes differential membership interest costs. Excludes unrealized mark-to-market gains and losses related to interest rate derivative contracts, which are included in change in non-qualifying hedge activity.

⁽d) See Overview - Adjusted Earnings for additional information.

The discussion below describes changes in certain line items set forth in NEE's consolidated statements of income as they relate to NEER.

Operating Revenues

Operating revenues for 2020 decreased \$593 million primarily due to:

- the impact of non-qualifying commodity hedges (approximately \$244 million of losses during 2020 compared to \$342 million of gains for 2019), and
- lower revenues from existing generation assets of \$260 million primarily related to lower nuclear revenues, due primarily to
 the closure of Duane Arnold in August 2020 and a refueling outage at the Seabrook nuclear facility, as well as the sale of the
 Spain projects,

partly offset by,

- revenues from new investments of \$145 million, and
- higher revenues of \$129 million from NEET primarily related to the acquisition of Trans Bay in 2019.

Operating Expenses - net

Operating expenses - net for 2020 increased \$88 million primarily due to increases of \$156 million in O&M expenses primarily associated with new investments and acquisitions, partly offset by lower fuel costs of \$89 million.

Gains on Disposal of Businesses/Assets - net

In 2020, gains on disposal of businesses/assets - net primarily related to the sale of the Spain projects in the first quarter of 2020; in 2019, the amount was primarily related to the sale of ownership interests in wind and solar projects to NEP. See Note 1 - Disposal of Businesses/Assets.

Interest Expense

NEER's interest expense for 2020 decreased \$214 million primarily reflecting lower losses of approximately \$99 million related to changes in the fair value of interest rate derivative instruments as compared to 2019, as well as lower interest rates in 2020, partly offset by higher average debt balances.

Equity in Earnings (Losses) of Equity Method Investees

NEER recognized \$1.4 billion of equity in losses of equity method investees in 2020 compared to \$67 million of equity in earnings of equity method investees for the prior year period. The change for 2020 primarily reflects an impairment charge related to the investment in Mountain Valley Pipeline of approximately \$1.5 billion. See Note 4 - Nonrecurring Fair Value Measurements.

Tax Credits, Benefits and Expenses

PTCs from wind projects and ITCs from solar and certain wind projects are reflected in NEER's earnings. A portion of the PTCs and ITCs have been allocated to investors in connection with sales of differential membership interests. PTCs are recognized as wind energy is generated and sold based on a per kWh rate prescribed in applicable federal and state statutes. Reflected in income taxes in NEE's consolidated statements of income are PTCs totaling approximately \$150 million and \$75 million and ITCs totaling approximately \$133 million and \$199 million in 2020 and 2019, respectively. See Note 1 - Income Taxes for a discussion of PTCs and ITCs and Note 5.

Gulf Power: Results of Operations

Gulf Power's net income increased \$58 million in 2020. During 2020, operating revenues decreased \$89 million primarily related to lower fuel revenues. Operating expenses - net decreased \$135 million in 2020 primarily related to decreases in fuel, purchased power and interchange expense and O&M expenses, as well as the absence of 2019 acquisition-related costs, partly offset by higher depreciation and amortization as a result of increased investments in plant in service and other property.

In September 2020, Gulf Power's service area was impacted by Hurricane Sally and Gulf Power recorded estimated recoverable storm restoration costs of approximately \$206 million. See Note 1 - Storm Funds, Storm Reserves and Storm Cost Recovery.

Corporate and Other: Results of Operations

Corporate and Other is primarily comprised of the operating results of other business activities, as well as corporate interest income and expenses. Corporate and Other allocates a portion of NEECH's corporate interest expense to NEER. Interest expense is allocated based on a deemed capital structure of 70% debt and differential membership interests sold by NextEra Energy Resources' subsidiaries.

Corporate and Other's results increased \$52 million during 2020 primarily due to lower net losses of approximately \$130 million associated with non-qualifying hedge activity as a result of changes in the fair value of interest rate derivative instruments and the absence of acquisition and integration costs incurred in 2019, partly offset by higher corporate interest and operating expenses.

LIQUIDITY AND CAPITAL RESOURCES

NEE and its subsidiaries require funds to support and grow their businesses. These funds are used for, among other things, working capital, capital expenditures (see Note 15 - Commitments), investments in or acquisitions of assets and businesses (see Note 6), payment of maturing debt and related derivative obligations (see Note 13 and Note 3) and, from time to time, redemption or repurchase of outstanding debt or equity securities. It is anticipated that these requirements will be satisfied through a combination of cash flows from operations, short- and long-term borrowings, the issuance of short- and long-term debt and, from time to time, equity securities, proceeds from differential membership investors and sales of assets to NEP or third parties, consistent with NEE's and FPL's objective of maintaining, on a long-term basis, a capital structure that will support a strong investment grade credit rating. NEE, FPL and NEECH rely on access to credit and capital markets as significant sources of liquidity for capital requirements and other operations that are not satisfied by operating cash flows. The inability of NEE, FPL and NEECH to maintain their current credit ratings could affect their ability to raise short- and long-term capital, their cost of capital and the execution of their respective financing strategies, and could require the posting of additional collateral under certain agreements.

In October 2015, NEE authorized a program to purchase, from time to time, up to \$150 million of common units representing limited partner interests in NEP. Under the program, purchases may be made in amounts, at prices and at such times as NEE or its subsidiaries deem appropriate, all subject to market conditions and other considerations. The purchases may be made in the open market or in privately negotiated transactions. Any purchases will be made in such quantities, at such prices, in such manner and on such terms and conditions as determined by NEE or its subsidiaries in their discretion, based on factors such as market and business conditions, applicable legal requirements and other factors. The common unit purchase program does not require NEE to acquire any specific number of common units and may be modified or terminated by NEE at any time. The purpose of the program is not to cause NEP's common units to be delisted from the New York Stock Exchange or to cause the common units to be deregistered with the SEC. As of December 31, 2020, NEE had purchased approximately \$36 million of NEP common units under this program. At December 31, 2020, NEE owned a noncontrolling general partner interest in NEP and beneficially owned approximately 58.0% of NEP's voting power.

Cash Flows

NEE's sources and uses of cash for 2020, 2019 and 2018 were as follows:

| 500 (2000) 2019 2018 20 | | Years Ended December 31, | | | | |
|--|--|--------------------------|------------|----------|--|--|
| Sources of cash: Cash flows from operating activities \$ 7,983 \$ 8,155 \$ 6,593 Issuances of long-term debt, including premiums and discounts 12,404 13,905 4,391 Proceeds from differential membership investors 3,522 1,604 1,841 Sale of independent power and other investments of NEER 1,012 1,316 1,693 Issuances of common stock/equity units - net — 1,494 718 Net increase in commercial paper and other short-term debt ^(a) — - 6,272 Non-operating distributions from equity method investees — - 6,272 Non-operating distributions from equity method investees 501 99 — Proceeds from sale of noncontrolling interests 501 99 — Other sources - net 83 121 47 Total sources of cash: 25,055 26,694 22,192 Uses of cash: Capital expenditures, acquisitions, independent power and other investments and nuclear fuel purchases (14,610) (17,462) (13,004) Retirements of long-term debt (6,103) (5,492) (31,002) </th <th></th> <th>2020</th> <th>2019</th> <th>2018</th> | | 2020 | 2019 | 2018 | | |
| Cash flows from operating activities \$ 7,983 8,155 \$ 6,593 Issuances of long-term debt, including premiums and discounts 12,404 13,905 4,391 Proceeds from differential membership investors 3,522 1,604 1,841 Sale of independent power and other investments of NEER 1,012 1,316 1,693 Issuances of common stock/equity units - net — 1,494 718 Net increase in commercial paper and other short-term debt ^(a) — — 6,272 Non-operating distributions from equity method investees — — — 6,272 Non-operating distributions from equity method investees — — — 6,272 Non-operating distributions from equity method investees — — — 6,272 Non-operating distributions from equity method investees 501 99 — — Other sources - net 83 121 47 Total sources of cash (5,694) (2,192 (2,192 Uses of Cash: (6,103) (5,492) (3,102) Retirements of long-term | | | (millions) | | | |
| Issuances of long-term debt, including premiums and discounts 12,404 13,905 4,391 Proceeds from differential membership investors 3,522 1,604 1,841 Sale of independent power and other investments of NEER 1,012 1,316 1,693 Issuances of common stock/equity units - net — 1,494 718 Net increase in commercial paper and other short-term debt ^(a) — — 6,272 Non-operating distributions from equity method investees — — 637 Proceeds from sale of noncontrolling interests 501 99 — Other sources - net 83 121 47 Total sources of cash 25,505 26,694 22,192 Uses of cash: — (14,610) (17,462) (13,004) Retirements of long-term debt (6,103) (5,492) (3,102) Net decrease in commercial paper and other short-term debt ^(a) (907) (4,799) — Payments to related parties under a cash sweep and credit support agreement – net (92) (54) (21 Issuances of common stock/equity units – net | Sources of cash: | | | | | |
| Proceeds from differential membership investors 3,522 1,604 1,841 Sale of independent power and other investments of NEER 1,012 1,316 1,693 Issuances of common stock/equity units - net — 1,494 718 Net increase in commercial paper and other short-term debt ^(a) — — 6,272 Non-operating distributions from equity method investees — — 637 Proceeds from sale of noncontrolling interests 501 99 — Other sources - net 83 121 47 Total sources of cash 25,505 26,694 22,192 Uses of cash: — — (4,610) (17,462) (13,004) Retirements of long-term debt (6,103) (5,492) (3,102) Net decrease in commercial paper and other short-term debt ^(a) (907) (4,799) — Payments to related parties under a cash sweep and credit support agreement – net (2) (54) (21 Issuances of common stock/equity units – net (92) — — Dividends (2,743) (2,408) | Cash flows from operating activities | \$ 7,983 | \$ 8,155 | \$ 6,593 | | |
| Sale of independent power and other investments of NEER 1,012 1,316 1,693 Issuances of common stock/equity units - net — 1,494 718 Net increase in commercial paper and other short-term debt ^(a) — — 6,272 Non-operating distributions from equity method investees — — 637 Proceeds from sale of noncontrolling interests 501 99 — Other sources - net 83 121 47 Total sources of cash 25,505 26,694 22,192 Uses of cash: — — — (17,462) (13,004) Retirements of long-term debt (6,103) (5,492) (3,102) Net decrease in commercial paper and other short-term debt ^(a) (907) (4,799) — Payments to related parties under a cash sweep and credit support agreement – net (92) — — Issuances of common stock/equity units - net (92) — — Dividends (2,743) (2,408) (2,101) Other uses - net (590) (628) (687) <tr< td=""><td>Issuances of long-term debt, including premiums and discounts</td><td>12,404</td><td>13,905</td><td>4,391</td></tr<> | Issuances of long-term debt, including premiums and discounts | 12,404 | 13,905 | 4,391 | | |
| Issuances of common stock/equity units - net — 1,494 718 Net increase in commercial paper and other short-term debt ^(a) — 6,272 Non-operating distributions from equity method investees — 637 Proceeds from sale of noncontrolling interests 501 99 — Other sources - net 83 121 47 Total sources of cash 25,505 26,694 22,192 Uses of cash: — — — (17,462) (13,004) Retirements of long-term debt (6,103) (5,492) (3,102) Net decrease in commercial paper and other short-term debt ^(a) (907) (4,799) — Payments to related parties under a cash sweep and credit support agreement – net (2) (54) (21) Issuances of common stock/equity units - net (92) — — Dividends (2,743) (2,408) (2,101) Other uses - net (590) (628) (687) Total uses of cash (25,047) (30,843) (18,915) Effects of currency translation on cash, cash e | Proceeds from differential membership investors | 3,522 | 1,604 | 1,841 | | |
| Net increase in commercial paper and other short-term debt ^(a) — 6,272 Non-operating distributions from equity method investees — 637 Proceeds from sale of noncontrolling interests 501 99 — Other sources - net 83 121 47 Total sources of cash 25,505 26,694 22,192 Uses of cash: — — (14,610) (17,462) (13,004) Retirements of long-term debt (6,103) (5,492) (3,102) Net decrease in commercial paper and other short-term debt ^(a) (907) (4,799) — Payments to related parties under a cash sweep and credit support agreement – net (2) (54) (21) Issuances of common stock/equity units - net (92) — — Dividends (2,743) (2,408) (2,101) Other uses - net (590) (628) (687) Total uses of cash (20) 4 (7) | Sale of independent power and other investments of NEER | 1,012 | 1,316 | 1,693 | | |
| Non-operating distributions from equity method investees — — 637 Proceeds from sale of noncontrolling interests 501 99 — Other sources - net 83 121 47 Total sources of cash 25,505 26,694 22,192 Uses of cash: Uses of cash: (14,610) (17,462) (13,004) Retirements of long-term debt (6,103) (5,492) (3,102) Net decrease in commercial paper and other short-term debt ^(a) (907) (4,799) — Payments to related parties under a cash sweep and credit support agreement – net (2) (54) (21) Issuances of common stock/equity units – net (92) — — Dividends (2,743) (2,408) (2,101) Other uses – net (590) (628) (687) Total uses of cash (25,047) (30,843) (18,915) Effects of currency translation on cash, cash equivalents and restricted cash (20) 4 (7) | Issuances of common stock/equity units - net | _ | 1,494 | 718 | | |
| Proceeds from sale of noncontrolling interests 501 99 — Other sources - net 83 121 47 Total sources of cash 25,505 26,694 22,192 Uses of cash: Uses of cash: Capital expenditures, acquisitions, independent power and other investments and nuclear fuel purchases (14,610) (17,462) (13,004) Retirements of long-term debt (6,103) (5,492) (3,102) Net decrease in commercial paper and other short-term debt ^(a) (907) (4,799) — Payments to related parties under a cash sweep and credit support agreement – net (2) (54) (21) Issuances of common stock/equity units – net (92) — — Dividends (2,743) (2,408) (2,101) Other uses – net (590) (628) (687) Total uses of cash (25,047) (30,843) (18,915) Effects of currency translation on cash, cash equivalents and restricted cash (20) 4 (7) | Net increase in commercial paper and other short-term debt ^(a) | _ | _ | 6,272 | | |
| Other sources - net 83 121 47 Total sources of cash 25,505 26,694 22,192 Uses of cash: Uses of cash: Capital expenditures, acquisitions, independent power and other investments and nuclear fuel purchases (14,610) (17,462) (13,004) Retirements of long-term debt (6,103) (5,492) (3,102) Net decrease in commercial paper and other short-term debt ^(a) (907) (4,799) - Payments to related parties under a cash sweep and credit support agreement - net (2) (54) (21) Issuances of common stock/equity units - net (92) - - - Dividends (2,743) (2,408) (2,101) Other uses - net (590) (628) (687) Total uses of cash (25,047) (30,843) (18,915) Effects of currency translation on cash, cash equivalents and restricted cash (20) 4 (7) | Non-operating distributions from equity method investees | _ | _ | 637 | | |
| Total sources of cash 25,505 26,694 22,192 Uses of cash: Capital expenditures, acquisitions, independent power and other investments and nuclear fuel purchases (14,610) (17,462) (13,004) Retirements of long-term debt (6,103) (5,492) (3,102) Net decrease in commercial paper and other short-term debt ^(a) (907) (4,799) - Payments to related parties under a cash sweep and credit support agreement – net (2) (54) (21) Issuances of common stock/equity units - net (92) - - Dividends (2,743) (2,408) (2,101) Other uses - net (590) (628) (687) Total uses of cash (25,047) (30,843) (18,915) Effects of currency translation on cash, cash equivalents and restricted cash (20) 4 (7) | Proceeds from sale of noncontrolling interests | 501 | 99 | _ | | |
| Uses of cash: Capital expenditures, acquisitions, independent power and other investments and nuclear fuel purchases (14,610) (17,462) (13,004) Retirements of long-term debt (6,103) (5,492) (3,102) Net decrease in commercial paper and other short-term debt ^(a) (907) (4,799) — Payments to related parties under a cash sweep and credit support agreement – net (2) (54) (21) Issuances of common stock/equity units - net (92) — — Dividends (2,743) (2,408) (2,101) Other uses - net (590) (628) (687) Total uses of cash (25,047) (30,843) (18,915) Effects of currency translation on cash, cash equivalents and restricted cash (20) 4 (7) | Other sources - net | 83 | 121 | 47 | | |
| Capital expenditures, acquisitions, independent power and other investments and nuclear fuel purchases (14,610) (17,462) (13,004) Retirements of long-term debt (6,103) (5,492) (3,102) Net decrease in commercial paper and other short-term debt ^(a) (907) (4,799) — Payments to related parties under a cash sweep and credit support agreement — net (2) (54) (21) Issuances of common stock/equity units - net (92) — — Dividends (2,743) (2,408) (2,101) Other uses - net (590) (628) (687) Total uses of cash (25,047) (30,843) (18,915) Effects of currency translation on cash, cash equivalents and restricted cash | Total sources of cash | 25,505 | 26,694 | 22,192 | | |
| Retirements of long-term debt (6,103) (5,492) (3,102) Net decrease in commercial paper and other short-term debt ^(a) (907) (4,799) — Payments to related parties under a cash sweep and credit support agreement – net (2) (54) (21) Issuances of common stock/equity units – net (92) — — Dividends (2,743) (2,408) (2,101) Other uses – net (590) (628) (687) Total uses of cash (25,047) (30,843) (18,915) Effects of currency translation on cash, cash equivalents and restricted cash (20) 4 (7) | Uses of cash: | | | | | |
| Net decrease in commercial paper and other short-term debt ^(a) (907) (4,799) — Payments to related parties under a cash sweep and credit support agreement – net (2) (54) (21) Issuances of common stock/equity units - net (92) — — Dividends (2,743) (2,408) (2,101) Other uses - net (590) (628) (687) Total uses of cash (25,047) (30,843) (18,915) Effects of currency translation on cash, cash equivalents and restricted cash (20) 4 (7) | Capital expenditures, acquisitions, independent power and other investments and nuclear fuel purchases | (14,610 |) (17,462) | (13,004) | | |
| Payments to related parties under a cash sweep and credit support agreement – net (2) (54) (21) Issuances of common stock/equity units - net (92) — — Dividends (2,743) (2,408) (2,101) Other uses - net (590) (628) (687) Total uses of cash (25,047) (30,843) (18,915) Effects of currency translation on cash, cash equivalents and restricted cash (20) 4 (7) | Retirements of long-term debt | (6,103 | (5,492) | (3,102) | | |
| Issuances of common stock/equity units - net (92) — — Dividends (2,743) (2,408) (2,101) Other uses - net (590) (628) (687) Total uses of cash (25,047) (30,843) (18,915) Effects of currency translation on cash, cash equivalents and restricted cash (20) 4 (7) | Net decrease in commercial paper and other short-term debt ^(a) | (907 | (4,799) | _ | | |
| Dividends (2,743) (2,408) (2,101) Other uses - net (590) (628) (687) Total uses of cash (25,047) (30,843) (18,915) Effects of currency translation on cash, cash equivalents and restricted cash (20) 4 (7) | Payments to related parties under a cash sweep and credit support agreement – net | (2 |) (54) | (21) | | |
| Other uses - net (590) (628) (687) Total uses of cash (25,047) (30,843) (18,915) Effects of currency translation on cash, cash equivalents and restricted cash (20) 4 (7) | Issuances of common stock/equity units - net | (92 |) — | _ | | |
| Total uses of cash (25,047) (30,843) (18,915) Effects of currency translation on cash, cash equivalents and restricted cash (20) 4 (7) | Dividends | (2,743 |) (2,408) | (2,101) | | |
| Effects of currency translation on cash, cash equivalents and restricted cash (20) 4 (7) | Other uses - net | (590 | (628) | (687) | | |
| | Total uses of cash | (25,047 | (30,843) | (18,915) | | |
| Net increase (decrease) in cash, cash equivalents and restricted cash \$ 438 | Effects of currency translation on cash, cash equivalents and restricted cash | (20 |) 4 | (7) | | |
| | Net increase (decrease) in cash, cash equivalents and restricted cash | \$ 438 | \$ (4,145) | \$ 3,270 | | |

⁽a) 2019 and 2018 amounts primarily relate to the acquisition of Gulf Power. See Note 6 - Gulf Power Company.

NEE's primary capital requirements are for expanding and enhancing FPL's and Gulf Power's electric system and generation facilities to continue to provide reliable service to meet customer electricity demands and for funding NEER's investments in independent power and other projects. See Note 15 - Commitments for estimated capital expenditures in 2021 through 2025. The following table provides a summary of capital investments for 2020, 2019 and 2018.

| | Years Ended December 31, | | | | |
|--|--------------------------|--------|------------|-----------|--|
| | | 2020 | 2019 | 2018 | |
| | | | (millions) | | |
| FPL: | | | | | |
| Generation: | | | | | |
| New | \$ | 1,464 | \$ 1,242 | \$ 976 | |
| Existing | | 1,063 | 1,215 | 1,142 | |
| Transmission and distribution | | 3,150 | 2,893 | 2,456 | |
| Nuclear fuel | | 203 | 195 | 123 | |
| General and other | | 651 | 550 | 334 | |
| Other, primarily change in accrued property additions and exclusion of AFUDC - equity | | 149 | (340) | 104 | |
| Total | | 6,680 | 5,755 | 5,135 | |
| Gulf Power | | 1,012 | 729 | _ | |
| NEER: | | | | | |
| Wind | | 3,359 | 1,974 | 4,093 | |
| Solar | | 1,920 | 1,741 | 698 | |
| Battery storage | | 168 | 29 | 37 | |
| Nuclear, including nuclear fuel | | 125 | 179 | 233 | |
| Natural gas pipelines | | 269 | 687 | 873 | |
| Other gas infrastructure | | 572 | 969 | 893 | |
| Other (2019 primarily related to acquisitions, see Note 6) | | 480 | 926 | 362 | |
| Total | | 6,893 | 6,505 | 7,189 | |
| Corporate and Other (2019 primarily related to acquisitions, see Note 6) | | 25 | 4,473 | 680 | |
| Total capital expenditures, independent power and other investments and nuclear fuel purchases | \$ | 14,610 | \$ 17,462 | \$ 13,004 | |
| | | | | | |

Liquidity

At December 31, 2020, NEE's total net available liquidity was approximately \$10.9 billion. The table below provides the components of FPL's, Gulf Power's and NEECH's net available liquidity at December 31, 2020.

| | | Gulf | | | | | |
|--|--------------------|----------------------|----------|-----------|-------------|------------|-------------|
| | FPL ^(a) | Power ^(a) | NEECH | Total | FPL | Gulf Power | NEECH |
| | | (mil | lions) | | | | |
| Syndicated revolving credit facilities ^(b) | \$ 2,913 | \$ 900 | \$ 5,282 | \$ 9,095 | 2021 - 2025 | 2025 | 2021 - 2025 |
| Issued letters of credit | (3) | | (484) | (487) | | | |
| | 2,910 | 900 | 4,798 | 8,608 | | | |
| D'' (c) | 222 | 100 | 0.400 | 0.400 | 2024 2022 | 0004 | 0004 0000 |
| Bilateral revolving credit facilities ^(c) | 680 | 100 | 2,400 | 3,180 | 2021 - 2022 | 2021 | 2021 - 2023 |
| Borrowings | | | | | | | |
| | 680 | 100 | 2,400 | 3,180 | | | |
| Letter of credit facilities ^(d) | _ | _ | 950 | 950 | | | 2022 - 2023 |
| Issued letters of credit | _ | _ | (885) | (885) | | | |
| | | | 65 | 65 | | | |
| Subtotal | 3,590 | 1,000 | 7,263 | 11,853 | | | |
| Cash and cash equivalents | 20 | 5 | 1,077 | 1,102 | | | |
| Commercial paper and other short-term borrowings outstanding | (1,526) | (225) | (258) | (2,009) | | | |
| Net available liquidity | \$ 2,084 | \$ 780 | \$ 8,082 | \$ 10,946 | , | | |

(a) See Note 6 - Merger of FPL and Gulf Power regarding FPL's assumption of Gulf Power's revolving credit facilities and debt on January 1, 2021.

(b) Provide for the funding of loans up to the amount of the credit facility and the issuance of letters of credit up to \$2,525 million (\$575 million for FPL, \$75 million for Gulf Power and \$1,875 million for NEECH). The entire amount of the credit facilities is available for general corporate purposes and to provide additional liquidity in the event of a loss to the companies' or their subsidiaries' operating facilities (including, in the case of FPL, a transmission and distribution property loss). FPL's syndicated revolving credit facilities are also available to support the purchase of \$948 million of pollution control, solid waste disposal and industrial development revenue bonds (tax exempt bonds) in the event they are tendered by individual bondholders and not remarketed prior to maturity, as well as, the repayment of approximately \$556 million of floating rate notes in the event an individual noteholder requires repayment prior to maturity. Gulf Power's syndicated revolving credit facilities are also available to support the purchase of approximately \$426 million of its tax exempt bonds in the event they are tendered by individual bondholders and not remarketed prior to maturity. Approximately \$2,314 million of FPL's and \$4,062 million of NEECH's syndicated revolving credit facilities expire in 2025.

(c) Approximately \$300 million of NEECH's bilateral revolving credit facilities is available for costs incurred in connection with the development, construction and operations of wind and solar power generation facilities.

(d) Only available for the issuance of letters of credit.

At December 31, 2020, 73 banks participate in FPL's, Gulf Power's and NEECH's revolving credit facilities, with no one bank providing more than 7% of the combined revolving credit facilities. European banks provide approximately 24% of the combined revolving credit facilities. Pursuant to a 1998 guarantee agreement, NEE guarantees the payment of NEECH's debt obligations under its revolving credit facilities. In order for FPL, Gulf Power or NEECH to borrow or to have letters of credit issued under the terms of their respective revolving credit facilities and, also for NEECH, its letter of credit facilities, FPL, in the case of FPL, Gulf Power in the case of Gulf Power, and NEE, in the case of NEECH, are required, among other things, to maintain a ratio of funded debt to total capitalization that does not exceed a stated ratio. The FPL, Gulf Power and NEECH revolving credit facilities also contain default and related acceleration provisions relating to, among other things, failure of FPL, Gulf Power and NEE, as the case may be, to maintain the respective ratio of funded debt to total capitalization at or below the specified ratio. At December 31, 2020, each of NEE, Gulf Power and FPL was in compliance with its required ratio.

Capital Support

Guarantees, Letters of Credit, Surety Bonds and Indemnifications (Guarantee Arrangements)

Certain subsidiaries of NEE issue guarantees and obtain letters of credit and surety bonds, as well as provide indemnities, to facilitate commercial transactions with third parties and financings. Substantially all of the guarantee arrangements are on behalf of NEE's consolidated subsidiaries, as discussed in more detail below. NEE is not required to recognize liabilities associated with guarantee arrangements issued on behalf of its consolidated subsidiaries unless it becomes probable that they will be required to perform. At December 31, 2020, NEE believes that there is no material exposure related to these guarantee arrangements.

NEE subsidiaries issue guarantees related to equity contribution agreements associated with the development, construction and financing of certain power generation facilities, engineering, procurement and construction agreements and equity contributions associated with natural gas pipeline projects under development and construction and a related natural gas transportation agreement. Commitments associated with these activities are included in the contracts table in Note 15.

In addition, at December 31, 2020, NEE subsidiaries had approximately \$4.3 billion in guarantees related to obligations under purchased power agreements, nuclear-related activities, payment obligations related to PTCs, as well as other types of contractual obligations (see Note 6 - GridLiance and Note 15 - Commitments).

In some instances, subsidiaries of NEE elect to issue guarantees instead of posting other forms of collateral required under certain financing arrangements, as well as for other project-level cash management activities. At December 31, 2020, these guarantees totaled approximately \$390 million and support, among other things, cash management activities, including those related to debt service and O&M service agreements, as well as other specific project financing requirements.

Subsidiaries of NEE also issue guarantees to support customer supply and proprietary power and gas trading activities, including the buying and selling of wholesale and retail energy commodities. At December 31, 2020, the estimated mark-to-market exposure (the total amount that these subsidiaries of NEE could be required to fund based on energy commodity market prices at December 31, 2020) plus contract settlement net payables, net of collateral posted for obligations under these guarantees totaled approximately \$616 million.

At December 31, 2020, subsidiaries of NEE also had approximately \$1.8 billion of standby letters of credit and approximately \$621 million of surety bonds to support certain of the commercial activities discussed above. FPL's and NEECH's credit facilities are available to support the amount of the standby letters of credit.

In addition, as part of contract negotiations in the normal course of business, certain subsidiaries of NEE have agreed and in the future may agree to make payments to compensate or indemnify other parties, including those associated with asset divestitures, for possible unfavorable financial consequences resulting from specified events. The specified events may include, but are not limited to, an adverse judgment in a lawsuit, or the imposition of additional taxes due to a change in tax law or interpretations of the tax law, or the triggering of cash grant recapture provisions under the Recovery Act. NEE is unable to estimate the maximum potential amount of future payments under some of these contracts because events that would obligate them to make payments have not yet occurred or, if any such event has occurred, they have not been notified of its occurrence.

NEECH, a 100% owned subsidiary of NEE, provides funding for, and holds ownership interests in, NEE's operating subsidiaries other than FPL. NEE has fully and unconditionally guaranteed certain payment obligations of NEECH, including most of its debt and all of its debentures registered pursuant to the Securities Act of 1933 and commercial paper issuances, as well as most of its payment guarantees and indemnifications, and NEECH has guaranteed certain debt and other obligations of subsidiaries within the NEER segment. Certain guarantee arrangements described above contain requirements for NEECH and FPL to maintain a specified credit rating. For a discussion of credit rating downgrade triggers, see Credit Ratings below.

NEE fully and unconditionally guarantees NEECH debentures pursuant to a guarantee agreement, dated as of June 1, 1999 (1999 guarantee) and NEECH junior subordinated debentures pursuant to an indenture, dated as of September 1, 2006 (2006 guarantee). The 1999 guarantee is an unsecured obligation of NEE and ranks equally and ratably with all other unsecured and unsubordinated indebtedness of NEE. The 2006 guarantee is unsecured and subordinate and junior in right of payment to NEE senior indebtedness (as defined therein). No payment on those junior subordinated debentures may be made under the 2006 guarantee until all NEE senior indebtedness has been paid in full in certain circumstances. NEE's and NEECH's ability to meet their financial obligations are primarily dependent on their subsidiaries' net income, cash flows and their ability to pay upstream dividends or to repay funds to NEE and NEECH. The dividend-paying ability of some of the subsidiaries is limited by contractual restrictions which are contained in outstanding financing agreements.

| | Year Ended December 31, 2020 | | | | | | |
|---|---|--------------------------------------|------------|----|----------------------------------|--|--|
| | lssuer/ Guarantor Combined ^(a) | NEECH Consolidated ^(b) | | Co | NEE nsolidated ^(b) | | |
| | | | (millions) | | | | |
| Operating revenues | \$ (1) | \$ | 5,093 | \$ | 17,997 | | |
| Operating income (loss) | \$ (269) | \$ | 1,221 | \$ | 5,116 | | |
| Net income (loss) | \$ (500) | \$ | (551) | \$ | 2,369 | | |
| Net income (loss) attributable to NEE/NEECH | \$ (500) | \$ | _ | \$ | 2,919 | | |

| | December 31, 2020 | | | | | | | |
|------------------------------|-------------------|--|----|---|------------------------------------|---------|--|--|
| | Gu | ssuer/ arantor nbined ^(a) | Co | NEECH onsolidated ^(b) (millions) | NEE Consolidated ^(b) | | | |
| | | | | , | | | | |
| Total current assets | \$ | 620 | \$ | 4,571 | \$ | 7,382 | | |
| Total noncurrent assets | \$ | 2,069 | \$ | 52,565 | \$ | 120,302 | | |
| Total current liabilities | \$ | 4,317 | \$ | 9,991 | \$ | 15,558 | | |
| Total noncurrent liabilities | \$ | 22,854 | \$ | 31,439 | \$ | 67,197 | | |
| Noncontrolling interests | \$ | _ | \$ | 8,416 | \$ | 8,416 | | |

⁽a) Excludes intercompany transactions, and investments in, and equity in earnings of, subsidiaries.

Shelf Registration

In July 2018, NEE, NEECH and FPL filed a shelf registration statement with the SEC for an unspecified amount of securities, which became effective upon filing. The amount of securities issuable by the companies is established from time to time by their respective boards of directors. Securities that may be issued under the registration statement include, depending on the registrant, senior debt securities, subordinated debt securities, junior subordinated debentures, first mortgage bonds, common stock, preferred stock, stock purchase contracts, stock purchase units, warrants and guarantees related to certain of those securities.

⁽b) Information has been prepared on the same basis of accounting as NEE's consolidated financial statements.

Credit Ratings

NEE's liquidity, ability to access credit and capital markets, cost of borrowings and collateral posting requirements under certain agreements is dependent on its and its subsidiaries credit ratings. At February 12, 2021, Moody's Investors Service, Inc. (Moody's), S&P Global Ratings (S&P) and Fitch Ratings, Inc. (Fitch) had assigned the following credit ratings to NEE, FPL and NEECH:

| | Moody's ^(a) | S&P ^(a) | Fitch ^(a) |
|---|------------------------|--------------------|----------------------|
| NEE:(b) | | | |
| Corporate credit rating | Baa1 | A- | A- |
| FPL: ^(b) | | | |
| Corporate credit rating | A1 | Α | Α |
| First mortgage bonds | Aa2 | A+ | AA- |
| Senior unsecured notes | A1 | Α | A+ |
| Pollution control, solid waste disposal and industrial development revenue bonds ^(c) | VMIG-1/P-1 | A-1 | F1 |
| Commercial paper | P-1 | A-1 | F1 |
| NEECH:(b) | | | |
| Corporate credit rating | Baa1 | A- | A- |
| Debentures | Baa1 | BBB+ | A- |
| Junior subordinated debentures | Baa2 | BBB | BBB |
| Commercial paper | P-2 | A-2 | F2 |

⁽a) A security rating is not a recommendation to buy, sell or hold securities and should be evaluated independently of any other rating. The rating is subject to revision or withdrawal at any time by the assigning rating organization.

(b) The outlook indicated by each of Moody's, S&P and Fitch is stable.

NEE and its subsidiaries have no credit rating downgrade triggers that would accelerate the maturity dates of outstanding debt. A change in ratings is not an event of default under applicable debt instruments, and while there are conditions to drawing on the credit facilities noted above, the maintenance of a specific minimum credit rating is not a condition to drawing on these credit facilities.

Commitment fees and interest rates on loans under these credit facilities' agreements are tied to credit ratings. A ratings downgrade also could reduce the accessibility and increase the cost of commercial paper and other short-term debt issuances and borrowings and additional or replacement credit facilities. In addition, a ratings downgrade could result in, among other things, the requirement that NEE subsidiaries post collateral under certain agreements and guarantee arrangements, including, but not limited to, those related to fuel procurement, power sales and purchases, nuclear decommissioning funding, debt-related reserves and trading activities. FPL's, Gulf Power's and NEECH's credit facilities are available to support these potential requirements.

Covenants

NEE's charter does not limit the dividends that may be paid on its common stock. As a practical matter, the ability of NEE to pay dividends on its common stock is dependent upon, among other things, dividends paid to it by its subsidiaries. For example, FPL pays dividends to NEE in a manner consistent with FPL's long-term targeted capital structure. However, the mortgage securing FPL's first mortgage bonds contains provisions which, under certain conditions, restrict the payment of dividends to NEE and the issuance of additional first mortgage bonds. Additionally, in some circumstances, the mortgage restricts the amount of retained earnings that FPL can use to pay cash dividends on its common stock. The restricted amount may change based on factors set out in the mortgage. Other than this restriction on the payment of common stock dividends, the mortgage does not restrict FPL's use of retained earnings. At December 31, 2020, no retained earnings were restricted by these provisions of the mortgage and, in light of FPL's current financial condition and level of earnings, management does not expect that planned financing activities or dividends would be affected by these limitations.

FPL may issue first mortgage bonds under its mortgage subject to its meeting an adjusted net earnings test set forth in the mortgage, which generally requires adjusted net earnings to be at least twice the annual interest requirements on, or at least 10% of the aggregate principal amount of, FPL's first mortgage bonds including those to be issued and any other non-junior FPL indebtedness. At December 31, 2020, coverage for the 12 months ended December 31, 2020 would have been approximately 8.2 times the annual interest requirements and approximately 3.6 times the aggregate principal requirements. New first mortgage bonds are also limited to an amount equal to the sum of 60% of unfunded property additions after adjustments to offset property retirements, the amount of retired first mortgage bonds or qualified lien bonds and the amount of cash on deposit with the mortgage trustee. At December 31, 2020, FPL could have issued in excess of \$25 billion of additional first mortgage bonds based on the unfunded property additions and retired first mortgage bonds. At December 31, 2020, no cash was deposited with the mortgage trustee for these purposes.

⁽c) Short-term ratings are presented as all bonds outstanding are currently paying a short-term interest rate. At FPL's election, a portion or all of the bonds may be adjusted to a long-term interest rate.

In September 2006, NEE and NEECH executed a Replacement Capital Covenant (as amended, September 2006 RCC) in connection with NEECH's offering of \$350 million principal amount of Series B Enhanced Junior Subordinated Debentures due 2066 (Series B junior subordinated debentures). The September 2006 RCC is for the benefit of persons that buy, hold or sell a specified series of long-term indebtedness (covered debt) of NEECH (other than the Series B junior subordinated debentures) or, in certain cases, of NEE. NEECH's 3.625% Debentures, Series due June 15, 2023 have been designated as the covered debt under the September 2006 RCC. The September 2006 RCC provides that NEECH may redeem, and NEE or NEECH may purchase, any Series B junior subordinated debentures on or before October 1, 2036, only to the extent that the redemption or purchase price does not exceed a specified amount of proceeds from the sale of qualifying securities, subject to certain limitations described in the September 2006 RCC. Qualifying securities are securities that have equity-like characteristics that are the same as, or more equity-like than, the Series B junior subordinated debentures at the time of redemption or purchase, which are sold within 365 days prior to the date of the redemption or repurchase of the Series B junior subordinated debentures.

In June 2007, NEE and NEECH executed a Replacement Capital Covenant (as amended, June 2007 RCC) in connection with NEECH's offering of \$400 million principal amount of its Series C Junior Subordinated Debentures due 2067 (Series C junior subordinated debentures). The June 2007 RCC is for the benefit of persons that buy, hold or sell a specified series of covered debt of NEECH (other than the Series C junior subordinated debentures) or, in certain cases, of NEE. NEECH's 3.625% Debentures, Series due June 15, 2023 have been designated as the covered debt under the June 2007 RCC. The June 2007 RCC provides that NEECH may redeem or purchase, or satisfy, discharge or defease (collectively, defease), and NEE and any majority-owned subsidiary of NEE or NEECH may purchase, any Series C junior subordinated debentures on or before June 15, 2037, only to the extent that the principal amount defeased or the applicable redemption or purchase price does not exceed a specified amount raised from the issuance, during the 365 days prior to the date of that redemption, purchase or defeasance, of qualifying securities that have equity-like characteristics that are the same as, or more equity-like than, the applicable characteristics of the Series C junior subordinated debentures at the time of redemption, purchase or defeasance, subject to certain limitations described in the June 2007 RCC.

New Accounting Rules and Interpretations

Reference Rate Reform - In March 2020, the FASB issued an accounting standards update which provides certain options to apply GAAP guidance on contract modifications and hedge accounting as companies transition from the London Inter-Bank Offered Rate and other interbank offered rates to alternative reference rates. See Note 1 - Reference Rate Reform.

CRITICAL ACCOUNTING POLICIES AND ESTIMATES

NEE's significant accounting policies are described in Note 1 to the consolidated financial statements, which were prepared under GAAP. Critical accounting policies are those that NEE believes are both most important to the portrayal of its financial condition and results of operations, and require complex, subjective judgments, often as a result of the need to make estimates and assumptions about the effect of matters that are inherently uncertain. Judgments and uncertainties affecting the application of those policies may result in materially different amounts being reported under different conditions or using different assumptions.

NEE considers the following policies to be the most critical in understanding the judgments that are involved in preparing its consolidated financial statements:

Accounting for Derivatives and Hedging Activities

NEE uses derivative instruments (primarily swaps, options, futures and forwards) to manage the physical and financial risks inherent in the purchase and sale of fuel and electricity, as well as interest rate and foreign currency exchange rate risk associated primarily with outstanding and expected future debt issuances and borrowings. In addition, NEE, through NEER, uses derivatives to optimize the value of its power generation and gas infrastructure assets and engages in power and fuel marketing and trading activities to take advantage of expected future favorable price movements.

Nature of Accounting Estimates

Accounting pronouncements require the use of fair value accounting if certain conditions are met, which may require significant judgment to measure the fair value of assets and liabilities. This applies not only to traditional financial derivative instruments, but to any contract having the accounting characteristics of a derivative. As a result, significant judgment must be used in applying derivatives accounting guidance to contracts. In the event changes in interpretation occur, it is possible that contracts that currently are excluded from derivatives accounting rules would have to be recorded on the balance sheet at fair value, with changes in the fair value recorded in the statement of income.

Assumptions and Accounting Approach

Derivative instruments, when required to be marked to market, are recorded on the balance sheet at fair value using a combination of market and income approaches. Fair values for some of the longer-term contracts where liquid markets are not available are derived through the use of industry-standard valuation techniques, such as internally developed models which

estimate the fair value of a contract by calculating the present value of the difference between the contract price and the forward prices. Forward prices represent the price at which a buyer or seller could contract today to purchase or sell a commodity at a future date. The near-term forward market for electricity is generally liquid and therefore the prices in the early years of the forward curves reflect observable market quotes. However, in the later years, the market is much less liquid and forward price curves must be developed using factors including the forward prices for the commodities used as fuel to generate electricity, the expected system heat rate (which measures the efficiency of power plants in converting fuel to electricity) in the region where the purchase or sale takes place, and a fundamental forecast of expected spot prices based on modeled supply and demand in the region. NEE estimates the fair value of interest rate and foreign currency derivatives using an income approach based on a discounted cash flows valuation technique utilizing the net amount of estimated future cash inflows and outflows related to the derivative agreements. The assumptions in these models are critical since any changes therein could have a significant impact on the fair value of the derivative.

At FPL, substantially all changes in the fair value of energy derivative transactions are deferred as a regulatory asset or liability until the contracts are settled, and, upon settlement, any gains or losses are passed through the fuel clause. See Note 3.

In NEE's non-rate regulated operations, predominantly NextEra Energy Resources, essentially all changes in the derivatives' fair value for power purchases and sales, fuel sales and trading activities are recognized on a net basis in operating revenues; fuel purchases used in the production of electricity are recognized in fuel, purchased power and interchange expense; and the equity method investees' related activity is recognized in equity in earnings of equity method investees in NEE's consolidated statements of income.

For interest rate and foreign currency derivative instruments, all changes in the derivatives' fair value are recognized in interest expense and the equity method investees' related activity is recognized in equity in earnings of equity method investees in NEE's consolidated statements of income. NEE estimates the fair value of these derivatives using an income approach based on a discounted cash flows valuation technique utilizing observable inputs.

Certain derivative transactions at NEER are entered into as economic hedges but the transactions do not meet the requirements for hedge accounting, hedge accounting treatment is not elected or hedge accounting has been discontinued. Changes in the fair value of those transactions are marked to market and reported in the consolidated statements of income, resulting in earnings volatility. These changes in fair value are reflected in the non-qualifying hedge category in computing adjusted earnings and could be significant to NEER's results because the economic offset to the positions are not marked to market. As a consequence, NEE's net income reflects only the movement in one part of economically-linked transactions. For example, a gain (loss) in the non-qualifying hedge category for certain energy derivatives is offset by decreases (increases) in the fair value of related physical asset positions in the portfolio or contracts, which are not marked to market under GAAP. For this reason, NEE's management views results expressed excluding the unrealized mark-to-market impact of the non-qualifying hedges as a meaningful measure of current period performance. For additional information regarding derivative instruments, see Note 3, Overview and Energy Marketing and Trading and Market Risk Sensitivity.

Accounting for Pension Benefits

NEE sponsors a qualified noncontributory defined benefit pension plan for substantially all employees of NEE and its subsidiaries. Management believes that, based on actuarial assumptions and the well-funded status of the pension plan, NEE will not be required to make any cash contributions to the qualified pension plan in the near future. The qualified pension plan has a fully funded trust dedicated to providing benefits under the plan. NEE allocates net periodic income associated with the pension plan to its subsidiaries annually using specific criteria.

Nature of Accounting Estimates

For the pension plan, the benefit obligation is the actuarial present value, as of the December 31 measurement date, of all benefits attributed by the pension benefit formula to employee service rendered to that date. The amount of benefit to be paid depends on a number of future events incorporated into the pension benefit formula, including an estimate of the average remaining life of employees/survivors as well as the average years of service rendered. The projected benefit obligation is measured based on assumptions concerning future interest rates and future employee compensation levels. NEE derives pension income from actuarial calculations based on the plan's provisions and various management assumptions including discount rate, rate of increase in compensation levels and expected long-term rate of return on plan assets.

Assumptions and Accounting Approach

Accounting guidance requires recognition of the funded status of the pension plan in the balance sheet, with changes in the funded status recognized in other comprehensive income within shareholders' equity in the year in which the changes occur. Since NEE is the plan sponsor, and its subsidiaries do not have separate rights to the plan assets or direct obligations to their employees, this accounting guidance is reflected at NEE and not allocated to the subsidiaries. The portion of previously unrecognized actuarial gains and losses and prior service costs or credits that are estimated to be allocable to FPL as net periodic (income) cost in future periods and that otherwise would be recorded in accumulated other comprehensive income are classified as regulatory assets and liabilities at NEE in accordance with regulatory treatment.

Net periodic pension income is calculated using a number of actuarial assumptions. Those assumptions for the years ended December 31, 2020, 2019 and 2018 include:

| | 2020 | 2019 | 2018 |
|--|--------|--------|--------|
| Discount rate | 3.22 % | 4.26 % | 3.59 % |
| Salary increase | 4.40 % | 4.40 % | 4.10 % |
| Expected long-term rate of return, net of investment management fees | 7.35 % | 7.35 % | 7.35 % |
| Weighted-average interest crediting rate | 3.83 % | 3.88 % | 3.94 % |

In developing these assumptions, NEE evaluated input, including other qualitative and quantitative factors, from its actuaries and consultants, as well as information available in the marketplace. In addition, for the expected long-term rate of return on pension plan assets, NEE considered different models, capital market return assumptions and historical returns for a portfolio with an equity/bond asset mix similar to its pension fund, as well as its pension fund's historical compounded returns. NEE believes that 7.35% is a reasonable long-term rate of return, net of investment management fees, on its pension plan assets. NEE will continue to evaluate all of its actuarial assumptions, including its expected rate of return, at least annually, and will adjust them as appropriate.

NEE utilizes in its determination of pension income a market-related valuation of plan assets. This market-related valuation reduces year-to-year volatility and recognizes investment gains or losses over a five-year period following the year in which they occur. Investment gains or losses for this purpose are the difference between the expected return calculated using the market-related value of plan assets and the actual return realized on those plan assets. Since the market-related value of plan assets recognizes gains or losses over a five-year period, the future value of plan assets will be affected as previously deferred gains or losses are recognized. Such gains and losses together with other differences between actual results and the estimates used in the actuarial valuations are deferred and recognized in determining pension income only to the extent they exceed 10% of the greater of projected benefit obligations or the market-related value of plan assets.

The following table illustrates the effect on net periodic pension income of changing the critical actuarial assumptions discussed above, while holding all other assumptions constant:

| | | Increase (Decrease) in 2020 Net Periodic Pension Income | | | | | |
|-----------------------------------|-------------------------|--|------|------|--|--|--|
| | Change in Assumption | NEE | | FPL | | | |
| | | (milli | ons) | | | | |
| Expected long-term rate of return | (0.5)% | \$ (22) | \$ | (13) | | | |
| Discount rate | 0.5% | \$ 13 | \$ | 8 | | | |
| Salary increase | 0.5% | \$ (4) | \$ | (3) | | | |
| | | | | | | | |

NEE also utilizes actuarial assumptions about mortality to help estimate obligations of the pension plan. NEE has adopted the latest revised mortality tables and mortality improvement scales released by the Society of Actuaries, which did not have a material impact on the pension plan's obligation.

See Note 12.

Carrying Value of Long-Lived Assets

NEE evaluates long-lived assets for impairment when events or changes in circumstances indicate that the carrying amount may not be recoverable.

Nature of Accounting Estimates

The amount of future net cash flows, the timing of the cash flows and the determination of an appropriate interest rate all involve estimates and judgments about future events. In particular, the aggregate amount of cash flows determines whether an impairment exists, and the timing of the cash flows is critical in determining fair value. Because each assessment is based on the facts and circumstances associated with each long-lived asset, the effects of changes in assumptions cannot be generalized.

Assumptions and Accounting Approach

An impairment loss is required to be recognized if the carrying value of the asset exceeds the undiscounted future net cash flows associated with that asset. The impairment loss to be recognized is the amount by which the carrying value of the long-lived asset exceeds the asset's fair value. In most instances, the fair value is determined by discounting estimated future cash flows using an appropriate interest rate.

Carrying Value of Equity Method Investments

NEE evaluates its equity method investments for impairment when events or changes in circumstances indicate that the fair value of the investment is less than the carrying value and the investment may be other-than-temporarily impaired.

Nature of Accounting Estimates

Indicators of a potential impairment include, but are not limited to, a series of operating losses of an investee, the absence of an ability to recover the carrying amount of the investment, the inability of the investee to sustain an earnings capacity and a current fair value of an investment that may be less than its carrying value. If indicators of impairment exist, an estimate of the investment's fair value will be calculated. Approaches for estimating fair value include, among others, an income approach using a probability-weighted discounted cash flows model and a market approach using an earnings before interest, taxes, depreciation and amortization (EBITDA) multiple model. The probability assigned to each scenario as well as the cash flows and EBITDA multiple identified are critical in determining fair value.

Assumptions and Accounting Approach

An impairment loss is required to be recognized if the impairment is deemed to be other than temporary. Assessment of whether an investment is other-than-temporarily impaired involves, among other factors, consideration of the length of time that the fair value is below the carrying value, current expected performance relative to the expected performance when the investment was initially made, performance relative to peers, industry performance relative to the economy, credit rating, regulatory actions and legal and permitting challenges. If management is unable to reasonably assert that an impairment is temporary or believes that there will not be full recovery of the carrying value of its investment, then the impairment is considered to be other than temporary. Investments that are other-than-temporarily impaired are written down to their estimated fair value and cannot subsequently be written back up for increases in estimated fair value. Impairment losses are recorded in equity in earnings (losses) of equity method investees in NEE's consolidated statements of income. See Note 4 - Nonrecurring Fair Value Measurements.

Decommissioning and Dismantlement

NEE accounts for asset retirement obligations and conditional asset retirement obligations (collectively, AROs) under accounting guidance that requires a liability for the fair value of an ARO to be recognized in the period in which it is incurred if it can be reasonably estimated, with the offsetting associated asset retirement costs capitalized as part of the carrying amount of the long-lived assets. NEE's AROs relate primarily to decommissioning obligations of FPL's and NEER's nuclear units and to obligations for the dismantlement of certain of NEER's wind and solar facilities.

Nature of Accounting Estimates

The calculation of the future cost of retiring long-lived assets, including nuclear decommissioning and plant dismantlement costs, involves estimating the amount and timing of future expenditures and making judgments concerning whether or not such costs are considered a legal obligation. Estimating the amount and timing of future expenditures includes, among other things, making projections of when assets will be retired and ultimately decommissioned and how costs will escalate with inflation. In addition, NEE also makes interest rate and rate of return projections on its investments in determining recommended funding requirements for nuclear decommissioning costs. Periodically, NEE is required to update these estimates and projections which can affect the annual expense amounts recognized, the liabilities recorded and the annual funding requirements for nuclear decommissioning costs. For example, an increase of 0.25% in the assumed escalation rates for nuclear decommissioning costs would increase NEE's AROs at December 31, 2020 by approximately \$128 million.

Assumptions and Accounting Approach

FPL - For ratemaking purposes, FPL accrues and funds for nuclear plant decommissioning costs over the expected service life of each unit based on studies that are approved by the FPSC. The most recent studies, filed in 2020, reflect, among other things, the expiration dates of the operating licenses for FPL's nuclear units at the time of the studies. FPL's portion of the future cost of decommissioning its four nuclear units, including spent fuel storage above what is expected to be refunded by the DOE under a spent fuel settlement agreement, is estimated to be approximately \$7.0 billion, or \$2.5 billion expressed in 2020 dollars.

FPL accrues the cost of dismantling its fossil and solar plants over the expected service life of each unit based on studies filed with the FPSC. Unlike nuclear decommissioning, dismantlement costs are not funded. The most recent studies became effective January 1, 2017. At December 31, 2020, FPL's portion of the ultimate cost to dismantle its fossil and solar units is approximately \$1.2 billion, or \$541 million expressed in 2020 dollars. The majority of the dismantlement costs are not reported as AROs. FPL accrues for interim removal costs over the life of the related assets based on depreciation studies approved by the FPSC. Any differences between the amount of the ARO and the amount recorded for ratemaking purposes are reported as a regulatory liability in accordance with regulatory accounting.

The components of FPL's decommissioning of nuclear plants, dismantlement of plants and other accrued asset removal costs are as follows:

| | | Nuclear Decommissioning December 31, | | | Fossil/Solar Dismantlement December 31, | | | | Interim Removal Costs and Other December 31, | | | | Total | | | | | |
|--|-------------------|--------------------------------------|------|-------|---|---------|------|------|--|-----|------|-----|--------------|-------|------|-------|--|------|
| | | | | | | | | | | | | | December 31, | | | 31, | | |
| | | 2020 | 2019 | | 2019 | | 2020 | | 2019 | | 2020 | | 2019 | | 2020 | | | 2019 |
| | | | | | | (millio | | ons) | | | | | | | | | | |
| AROs ^(a) | \$ | 1,604 | \$ | 2,076 | \$ | 194 | \$ | 186 | \$ | 6 | \$ | 6 | \$ | 1,804 | \$ | 2,268 | | |
| Less capitalized ARO asset net of accumulated depreciation | | _ | | 225 | | 26 | | 48 | | 1 | | 1 | | 27 | | 274 | | |
| Accrued asset removal costs ^(b) | | 408 | | 368 | | 145 | | 144 | | 462 | | 645 | | 1,015 | | 1,157 | | |
| Asset retirement obligation regulatory expense difference ^(b) | | 3,690 | | 2,904 | | (102) | | (72) | | (5) | | (4) | | 3,583 | | 2,828 | | |
| Accrued decommissioning, dismantlement and othe accrued asset removal costs ^(c) | er _ \$ | 5,702 | \$ | 5,123 | \$ | 211 | \$ | 210 | \$ | 462 | \$ | 646 | \$ | 6,375 | \$ | 5,979 | | |

⁽a) See Note 11 - Asset Retirement Obligations.

NEER - NEER records liabilities for the present value of its expected nuclear plant decommissioning costs which are determined using various internal and external data and applying a probability percentage to a variety of scenarios regarding the life of the plant and timing of decommissioning. The liabilities are being accreted using the interest method through the date decommissioning activities are expected to be complete. At December 31, 2020 and 2019, the AROs for decommissioning of NEER's nuclear plants approximated \$637 million and \$623 million, respectively. NEER's portion of the ultimate cost of decommissioning its nuclear plants, including costs associated with spent fuel storage above what is expected to be refunded by the DOE under a spent fuel settlement agreement, is estimated to be approximately \$9.5 billion, or \$2.1 billion expressed in 2020 dollars.

See Note 1 - Asset Retirement Obligations and - Decommissioning of Nuclear Plants, Dismantlement of Plants and Other Accrued Asset Removal Costs and Note 11.

Regulatory Accounting

Certain of NEE's businesses are subject to rate regulation which results in the recording of regulatory assets and liabilities. See Note 1 - Rate Regulation for details regarding NEE's regulatory assets and liabilities.

Nature of Accounting Estimates

Regulatory assets and liabilities represent probable future revenues that will be recovered from or refunded to customers through the ratemaking process. Regulatory assets and liabilities are included in rate base or otherwise earn (pay) a return on investment during the recovery period.

Assumptions and Accounting Approach

Accounting guidance allows regulators to create assets and impose liabilities that would not be recorded by non-rate regulated entities. If NEE's rate-regulated entities, primarily FPL, were no longer subject to cost-based rate regulation, the existing regulatory assets and liabilities would be written off unless regulators specify an alternative means of recovery or refund. In addition, the regulators, including the FPSC for FPL, have the authority to disallow recovery of costs that they consider excessive or imprudently incurred. Such costs may include, among others, fuel and O&M expenses, the cost of replacing power lost when fossil and nuclear units are unavailable, storm restoration costs and costs associated with the construction or acquisition of new facilities. The continued applicability of regulatory accounting is assessed at each reporting period.

ENERGY MARKETING AND TRADING AND MARKET RISK SENSITIVITY

NEE and FPL are exposed to risks associated with adverse changes in commodity prices, interest rates and equity prices. Financial instruments and positions affecting the financial statements of NEE and FPL described below are held primarily for purposes other than trading. Market risk is measured as the potential loss in fair value resulting from hypothetical reasonably possible changes in commodity prices, interest rates or equity prices over the next year. Management has established risk management policies to monitor and manage such market risks, as well as credit risks.

⁽b) Included in noncurrent regulatory liabilities on NEE's and FPL's consolidated balance sheets. See Note 1 - Rate Regulation.

⁽c) Represents total amount accrued for ratemaking purposes.

Commodity Price Risk

NEE and FPL use derivative instruments (primarily swaps, options, futures and forwards) to manage the physical and financial risks inherent in the purchase and sale of fuel and electricity. In addition, NEE, through NEER, uses derivatives to optimize the value of its power generation and gas infrastructure assets and engages in power and fuel marketing and trading activities to take advantage of expected future favorable price movements. See Critical Accounting Policies and Estimates - Accounting for Derivatives and Hedging Activities and Note 3.

During 2019 and 2020, the changes in the fair value of NEE's consolidated subsidiaries' energy contract derivative instruments were as follows:

| | | | | Hed | ges | on Owned As | sets | |
|--|---------|-------|--------------------|-------|---------------------------------|-------------|--|-----------|
| | Trading | | Non- Qualifying | | FPL Cost Recovery Clauses | | Gulf Power Cost Recovery Clauses | NEE Total |
| | | | | | | (millions) | | |
| Fair value of contracts outstanding at December 31, 2018 | \$ | 593 | \$ | 794 | \$ | (41) | \$ — | \$ 1,346 |
| Reclassification to realized at settlement of contracts | | (215) | | (154) | | 30 | 7 | (332) |
| Value of contracts acquired | | 28 | | 9 | | _ | (6) | 31 |
| Net option premium purchases (issuances) | | 43 | | 5 | | _ | _ | 48 |
| Changes in fair value excluding reclassification to realized | | 202 | | 555 | | 1 | (2) | 756 |
| Fair value of contracts outstanding at December 31, 2019 | | 651 | | 1,209 | | (10) | (1) | 1,849 |
| Reclassification to realized at settlement of contracts | | (329) | | (253) | | 11 | 1 | (570) |
| Value of contracts acquired | | 91 | | (36) | | _ | _ | 55 |
| Net option premium purchases (issuances) | | 10 | | 4 | | _ | _ | 14 |
| Changes in fair value excluding reclassification to realized | | 283 | | 72 | | (1) | | 354 |
| Fair value of contracts outstanding at December 31, 2020 | | 706 | | 996 | | _ | _ | 1,702 |
| Net margin cash collateral paid (received) | | | | | | | | (48) |
| Total mark-to-market energy contract net assets (liabilities) at December 31, 2020 | \$ | 706 | \$ | 996 | \$ | | \$ | \$ 1,654 |

NEE's total mark-to-market energy contract net assets (liabilities) at December 31, 2020 shown above are included on the consolidated balance sheets as follows:

| | | December 31, 2020 |
|---|----|----------------------|
| | | (millions) |
| Current derivative assets | \$ | 567 |
| Noncurrent derivative assets | | 1,587 |
| Current derivative liabilities | | (240) |
| Noncurrent derivative liabilities | _ | (260) |
| NEE's total mark-to-market energy contract net assets | \$ | 1,654 |

The sources of fair value estimates and maturity of energy contract derivative instruments at December 31, 2020 were as follows:

| | | | | Matu | rity | | |
|--|----------|--------|--------|---------|--------|------------|----------|
| | 2021 | 2022 | 2023 | 2024 | 2025 | Thereafter | Total |
| | | | | (millio | ns) | | |
| Trading: | | | | | | | |
| Quoted prices in active markets for identical assets | \$ (195) | \$ 10 | \$ 29 | \$ 42 | \$ — | \$ — | \$ (114) |
| Significant other observable inputs | 11 | 18 | (7) | (27) | 18 | (68) | (55) |
| Significant unobservable inputs | 202 | 62 | 67 | 62 | 62 | 420 | 875 |
| Total | 18 | 90 | 89 | 77 | 80 | 352 | 706 |
| Owned Assets - Non-Qualifying: | | | | | | | |
| Quoted prices in active markets for identical assets | 10 | 3 | 10 | 6 | _ | _ | 29 |
| Significant other observable inputs | 64 | 79 | 66 | 33 | 41 | 184 | 467 |
| Significant unobservable inputs | 44 | 45 | 36 | 37 | 37 | 301 | 500 |
| Total | 118 | 127 | 112 | 76 | 78 | 485 | 996 |
| Owned Assets - FPL Cost Recovery Clauses: | | | | | | | |
| Quoted prices in active markets for identical assets | _ | _ | _ | _ | _ | _ | _ |
| Significant other observable inputs | 1 | _ | _ | _ | _ | _ | 1 |
| Significant unobservable inputs | | (1) | | | | | (1) |
| Total | 1 | (1) |) — | _ | | _ | |
| Total sources of fair value | \$ 137 | \$ 216 | \$ 201 | \$ 153 | \$ 158 | \$ 837 | \$1,702 |

With respect to commodities, NEE's Exposure Management Committee (EMC), which is comprised of certain members of senior management, and NEE's chief executive officer are responsible for the overall approval of market risk management policies and the delegation of approval and authorization levels. The EMC and NEE's chief executive officer receive periodic updates on market positions and related exposures, credit exposures and overall risk management activities.

NEE uses a value-at-risk (VaR) model to measure commodity price market risk in its trading and mark-to-market portfolios. The VaR is the estimated loss of market value based on a one-day holding period at a 95% confidence level using historical simulation methodology. The VaR figures are as follows:

| | | | Т | rading | | | an | d F | łedge | fying H s in FP y Claus | L Čo | st | | | | Total | |
|--|----|----|----|--------|---------|---|------|-----|-------|-------------------------------|------|-----|----|----|----|-------|----------|
| | F | PL | N | IEER | NEE | | FPL | | NE | ER | N | IEE | F | PL | N | IEER | IEE |
| | | | | | | | | | (mill | ions) | | | | | | | |
| December 31, 2019 | \$ | _ | \$ | 2 | \$ 2 | (| \$ - | - | \$ | 25 | \$ | 25 | \$ | _ | \$ | 26 | \$ 26 |
| December 31, 2020 | \$ | _ | \$ | 3 | \$ 3 | , | \$ | 1 | \$ | 77 | \$ | 78 | \$ | 1 | \$ | 84 | \$ 85 |
| Average for the year ended December 31, 2020 | \$ | _ | \$ | 3 | \$ 3 | , | \$ | 1 | \$ | 51 | \$ | 51 | \$ | 1 | \$ | 52 | \$ 52 |

⁽a) Non-qualifying hedges are employed to reduce the market risk exposure to physical assets or contracts which are not marked to market. The VaR figures for the non-qualifying hedges and hedges in FPL cost recovery clauses category do not represent the economic exposure to commodity price movements.

Interest Rate Risk

NEE's and FPL's financial results are exposed to risk resulting from changes in interest rates as a result of their respective outstanding and expected future issuances of debt, investments in special use funds and other investments. NEE and FPL manage their respective interest rate exposure by monitoring current interest rates, entering into interest rate contracts and using a combination of fixed rate and variable rate debt. Interest rate contracts are used to mitigate and adjust interest rate exposure when deemed appropriate based upon market conditions or when required by financing agreements.

The following are estimates of the fair value of NEE's and FPL's financial instruments that are exposed to interest rate risk:

| Carrying | | | | | | | |
|------------|--------------------------|--|---------------------------------------|---|--|--|--|
| Amount | • | | Estimated air Value ^(a) | Carrying Amount | | | Estimated Fair Value ^(a) |
| | | | (millio | ns) | | | |
| | | | | | | | |
| | | | | | | | |
| 5 2, | 134 | \$ | 2,134 | \$ | 2,099 | \$ | 2,099 |
| \$ | 247 | \$ | 247 | \$ | 181 | \$ | 181 |
| 46, | 082 | \$ | 51,525 | \$ | 39,667 | \$ | 42,928 |
| 5 (| 961) | \$ | (961) | \$ | (716) | \$ | (716) |
| | | | | | | | |
| 1 , | 617 | \$ | 1,617 | \$ | 1,574 | \$ | 1,574 |
| 15, | 676 | \$ | 19,470 | \$ | 14,161 | \$ | 16,448 |
| | 6 2, 6 46, 6 (6 1, | 2,134 247 3 46,082 6 (961) 5 1,617 | 2,134 \$ 247 \$ 46,082 \$ (961) \$ | (millio 6 2,134 \$ 2,134 6 247 \$ 247 6 46,082 \$ 51,525 6 (961) \$ (961) 6 1,617 \$ 1,617 | (millions) 6 2,134 \$ 2,134 \$ 6 247 \$ 247 \$ 6 46,082 \$ 51,525 \$ 6 (961) \$ (961) \$ 6 1,617 \$ 1,617 \$ | (millions) 6 2,134 \$ 2,134 \$ 2,099 6 247 \$ 247 \$ 181 6 46,082 \$ 51,525 \$ 39,667 6 (961) \$ (961) \$ (716) 6 1,617 \$ 1,617 \$ 1,574 | (millions) 6 2,134 \$ 2,134 \$ 2,099 \$ 6 247 \$ 247 \$ 181 \$ 6 46,082 \$ 51,525 \$ 39,667 \$ 6 (961) \$ (961) \$ (716) \$ 6 1,617 \$ 1,617 \$ 1,574 \$ |

⁽a) See Notes 3 and 4.

The special use funds of NEE and FPL consist of restricted funds set aside to cover the cost of storm damage for FPL and for the decommissioning of NEE's and FPL's nuclear power plants. See Note 1 - Storm Funds, Storm Reserves and Storm Cost Recovery. A portion of these funds is invested in fixed income debt securities primarily carried at estimated fair value. At FPL, changes in fair value, including any credit losses, result in a corresponding adjustment to the related regulatory asset or liability accounts based on current regulatory treatment. The changes in fair value for NEE's non-rate regulated operations result in a corresponding adjustment to other comprehensive income, except for credit losses and unrealized losses on available for sale securities intended or required to be sold prior to recovery of the amortized cost basis, which are reported in current period earnings. Because the funds set aside by FPL for storm damage could be needed at any time, the related investments are generally more liquid and, therefore, are less sensitive to changes in interest rates. The nuclear decommissioning funds, in contrast, are generally invested in longer-term securities.

At December 31, 2020, NEE had interest rate contracts with a net notional amount of approximately \$10.5 billion related to expected future and outstanding debt issuances and borrowings. The net notional amount consists of approximately \$10.9 billion to manage exposure to the variability of cash flows associated with expected future and outstanding debt issuances at NEECH and NEER. This is offset by approximately \$400 million that effectively convert fixed-rate debt to variable-rate debt instruments at NEECH. See Note 3.

Based upon a hypothetical 10% decrease in interest rates, which is a reasonable near-term market change, the fair value of NEE's net liabilities would increase by approximately \$1,278 million (\$541 million for FPL) at December 31, 2020.

Equity Price Risk

NEE and FPL are exposed to risk resulting from changes in prices for equity securities. For example, NEE's nuclear decommissioning reserve funds include marketable equity securities carried at their market value of approximately \$4,726 million and \$3,963 million (\$3,012 million and \$2,491 million for FPL) at December 31, 2020 and 2019, respectively. NEE's and FPL's investment strategy for equity securities in their nuclear decommissioning reserve funds emphasizes marketable securities which are broadly diversified. At December 31, 2020, a hypothetical 10% decrease in the prices quoted on stock exchanges, which is a reasonable near-term market change, would result in a \$434 million (\$277 million for FPL) reduction in fair value. For FPL, a corresponding adjustment would be made to the related regulatory asset or liability accounts based on current regulatory treatment, and for NEE's non-rate regulated operations, a corresponding amount would be recorded in change in unrealized gains (losses) on equity securities held in NEER's nuclear decommissioning funds - net in NEE's consolidated statements of income.

Credit Risk

NEE and its subsidiaries, including FPL, are also exposed to credit risk through their energy marketing and trading operations. Credit risk is the risk that a financial loss will be incurred if a counterparty to a transaction does not fulfill its financial obligation. NEE manages counterparty credit risk for its subsidiaries with energy marketing and trading operations through established policies, including counterparty credit limits, and in some cases credit enhancements, such as cash prepayments, letters of credit, cash and other collateral and guarantees.

Credit risk is also managed through the use of master netting agreements. NEE's credit department monitors current and forward credit exposure to counterparties and their affiliates, both on an individual and an aggregate basis. For all derivative and contractual transactions, NEE's energy marketing and trading operations, which include FPL's energy marketing and trading

division, are exposed to losses in the event of nonperformance by counterparties to these transactions. Some relevant considerations when assessing NEE's energy marketing and trading operations' credit risk exposure include the following:

- · Operations are primarily concentrated in the energy industry.
- Trade receivables and other financial instruments are predominately with energy, utility and financial services related companies, as well as municipalities, cooperatives and other trading companies in the U.S.
- Overall credit risk is managed through established credit policies and is overseen by the EMC.
- Prospective and existing customers are reviewed for creditworthiness based upon established standards, with customers not meeting minimum standards providing various credit enhancements or secured payment terms, such as letters of credit or the posting of margin cash collateral.
- Master netting agreements are used to offset cash and noncash gains and losses arising from derivative instruments with the same counterparty. NEE's policy is to have master netting agreements in place with significant counterparties.

Based on NEE's policies and risk exposures related to credit, NEE and FPL do not anticipate a material adverse effect on their financial statements as a result of counterparty nonperformance. At December 31, 2020, approximately 83% of NEE's and 100% of FPL's energy marketing and trading counterparty credit risk exposure is associated with companies that have investment grade credit ratings.

Item 7A. Quantitative and Qualitative Disclosures About Market Risk

See Management's Discussion - Energy Marketing and Trading and Market Risk Sensitivity.

Item 8. Financial Statements and Supplementary Data

MANAGEMENT'S REPORT ON INTERNAL CONTROL OVER FINANCIAL REPORTING

NextEra Energy, Inc.'s (NEE) and Florida Power & Light Company's (FPL) management are responsible for establishing and maintaining adequate internal control over financial reporting as defined in the Securities Exchange Act of 1934 Rules 13a-15(f) and 15d-15(f). The consolidated financial statements, which in part are based on informed judgments and estimates made by management, have been prepared in conformity with generally accepted accounting principles applied on a consistent basis.

To aid in carrying out this responsibility, we, along with all other members of management, maintain a system of internal accounting control which is established after weighing the cost of such controls against the benefits derived. In the opinion of management, the overall system of internal accounting control provides reasonable assurance that the assets of NEE and FPL and their subsidiaries are safeguarded and that transactions are executed in accordance with management's authorization and are properly recorded for the preparation of financial statements. In addition, management believes the overall system of internal accounting control provides reasonable assurance that material errors or irregularities would be prevented or detected on a timely basis by employees in the normal course of their duties. Any system of internal accounting control, no matter how well designed, has inherent limitations, including the possibility that controls can be circumvented or overridden and misstatements due to error or fraud may occur and not be detected. Also, because of changes in conditions, internal control effectiveness may vary over time. Accordingly, even an effective system of internal control will provide only reasonable assurance with respect to financial statement preparation and reporting.

The system of internal accounting control is supported by written policies and guidelines, the selection and training of qualified employees, an organizational structure that provides an appropriate division of responsibility and a program of internal auditing. NEE's written policies include a Code of Business Conduct & Ethics that states management's policy on conflicts of interest and ethical conduct. Compliance with the Code of Business Conduct & Ethics is confirmed annually by key personnel.

The Board of Directors pursues its oversight responsibility for financial reporting and accounting through its Audit Committee. This Committee, which is comprised entirely of independent directors, meets regularly with management, the internal auditors and the independent auditors to make inquiries as to the manner in which the responsibilities of each are being discharged. The independent auditors and the internal audit staff have free access to the Committee without management's presence to discuss auditing, internal accounting control and financial reporting matters.

Management assessed the effectiveness of NEE's and FPL's internal control over financial reporting as of December 31, 2020, using the criteria set forth by the Committee of Sponsoring Organizations of the Treadway Commission in the *Internal Control - Integrated Framework* (2013). Based on this assessment, management believes that NEE's and FPL's internal control over financial reporting was effective as of December 31, 2020.

NEE's and FPL's independent registered public accounting firm, Deloitte & Touche LLP, is engaged to express an opinion on NEE's and FPL's consolidated financial statements and an opinion on NEE's and FPL's internal control over financial reporting. Their reports are based on procedures believed by them to provide a reasonable basis to support such opinions. These reports appear on the following pages.

JAMES L. ROBO

James L. Robo

Chairman, President and Chief Executive Officer of NEE and Chairman of FPL

JAMES M. MAY

James M. May

Vice President, Controller and Chief Accounting Officer of NFF

ERIC E. SILAGY

Eric E. Silagy

President and Chief Executive Officer of FPL

REBECCA J. KUJAWA

Rebecca J. Kujawa

Executive Vice President, Finance and Chief Financial Officer of NEE and FPL

KEITH FERGUSON

Keith Ferguson Controller of FPL

REPORT OF INDEPENDENT REGISTERED PUBLIC ACCOUNTING FIRM

To the shareholders and the Board of Directors of NextEra Energy, Inc. and Florida Power & Light Company

Opinion on Internal Control over Financial Reporting

We have audited the internal control over financial reporting of NextEra Energy, Inc. and subsidiaries (NEE) and Florida Power & Light Company and subsidiaries (FPL) as of December 31, 2020, based on criteria established in *Internal Control — Integrated Framework (2013)* issued by the Committee of Sponsoring Organizations of the Treadway Commission (COSO). In our opinion, NEE and FPL maintained, in all material respects, effective internal control over financial reporting as of December 31, 2020, based on criteria established in *Internal Control - Integrated Framework (2013)* issued by COSO.

We have also audited, in accordance with the standards of the Public Company Accounting Oversight Board (United States) (PCAOB), the consolidated financial statements as of and for the year ended December 31, 2020 of NEE and FPL and our report dated February 12, 2021, expressed unqualified opinions on those financial statements.

Basis for Opinion

NEE's and FPL's management are responsible for maintaining effective internal control over financial reporting and for their assessments of the effectiveness of internal control over financial reporting, included in the accompanying Management's Report on Internal Control Over Financial Reporting. Our responsibility is to express opinions on NEE's and FPL's internal control over financial reporting based on our audits. We are a public accounting firm registered with the PCAOB and are required to be independent with respect to NEE and FPL in accordance with the U.S. federal securities laws and the applicable rules and regulations of the Securities and Exchange Commission and the PCAOB.

We conducted our audits in accordance with the standards of the PCAOB. Those standards require that we plan and perform the audits to obtain reasonable assurance about whether effective internal control over financial reporting was maintained in all material respects. Our audits included obtaining an understanding of internal control over financial reporting, assessing the risk that a material weakness exists, testing and evaluating the design and operating effectiveness of internal control based on the assessed risk, and performing such other procedures as we considered necessary in the circumstances. We believe that our audits provide a reasonable basis for our opinions.

Definition and Limitations of Internal Control over Financial Reporting

A company's internal control over financial reporting is a process designed to provide reasonable assurance regarding the reliability of financial reporting and the preparation of financial statements for external purposes in accordance with generally accepted accounting principles. A company's internal control over financial reporting includes those policies and procedures that (1) pertain to the maintenance of records that, in reasonable detail, accurately and fairly reflect the transactions and dispositions of the assets of the company; (2) provide reasonable assurance that transactions are recorded as necessary to permit preparation of financial statements in accordance with generally accepted accounting principles, and that receipts and expenditures of the company are being made only in accordance with authorizations of management and directors of the company; and (3) provide reasonable assurance regarding prevention or timely detection of unauthorized acquisition, use, or disposition of the company's assets that could have a material effect on the financial statements.

Because of its inherent limitations, internal control over financial reporting may not prevent or detect misstatements. Also, projections of any evaluation of effectiveness to future periods are subject to the risk that controls may become inadequate because of changes in conditions, or that the degree of compliance with the policies or procedures may deteriorate.

DELOITTE & TOUCHE LLP

Boca Raton, Florida February 12, 2021

REPORT OF INDEPENDENT REGISTERED PUBLIC ACCOUNTING FIRM

To the shareholders and the Board of Directors of NextEra Energy, Inc. and Florida Power & Light Company

Opinion on the Financial Statements

We have audited the accompanying consolidated balance sheets of NextEra Energy, Inc. and subsidiaries (NEE) and the related separate consolidated balance sheets of Florida Power & Light Company and subsidiaries (FPL) as of December 31, 2020 and 2019, and NEE's and FPL's related consolidated statements of income and of cash flows, NEE's consolidated statements of comprehensive income and of equity, and FPL's consolidated statements of common shareholder's equity, for each of the three years in the period ended December 31, 2020, and the related notes (collectively referred to as the "financial statements"). In our opinion, the financial statements present fairly, in all material respects, the consolidated financial position of NEE and the consolidated financial position of FPL as of December 31, 2020 and 2019, and the results of their operations and their cash flows for each of the three years in the period ended December 31, 2020, in conformity with accounting principles generally accepted in the United States of America.

We have also audited, in accordance with the standards of the Public Company Accounting Oversight Board (United States) (PCAOB), NEE's and FPL's internal control over financial reporting as of December 31, 2020, based on criteria established in *Internal Control – Integrated Framework (2013)* issued by the Committee of Sponsoring Organizations of the Treadway Commission and our report dated February 12, 2021, expressed unqualified opinions on NEE's and FPL's internal control over financial reporting.

Basis for Opinion

These financial statements are the responsibility of NEE's and FPL's management. Our responsibility is to express opinions on NEE's and FPL's financial statements based on our audits. We are a public accounting firm registered with the PCAOB and are required to be independent with respect to NEE and FPL in accordance with the U.S. federal securities laws and the applicable rules and regulations of the Securities and Exchange Commission and the PCAOB.

We conducted our audits in accordance with the standards of the PCAOB. Those standards require that we plan and perform the audits to obtain reasonable assurance about whether the financial statements are free of material misstatement, whether due to error or fraud. Our audits included performing procedures to assess the risks of material misstatement of the financial statements, whether due to error or fraud, and performing procedures that respond to those risks. Such procedures included examining, on a test basis, evidence regarding the amounts and disclosures in the financial statements. Our audits also included evaluating the accounting principles used and significant estimates made by management, as well as evaluating the overall presentation of the financial statements. We believe that our audits provide a reasonable basis for our opinions.

Critical Audit Matters

The critical audit matters communicated below are matters arising from the current-period audit of the financial statements of NEE and FPL that were communicated or required to be communicated to the audit committee and that (1) relate to accounts or disclosures that are material to the financial statements and (2) involved our especially challenging, subjective, or complex judgments. The communication of critical audit matters does not alter in any way our opinion on the financial statements, taken as a whole, and we are not, by communicating the critical audit matters below, providing separate opinions on the critical audit matters or on the accounts or disclosures to which they relate.

NEE - Operating Revenue - Unrealized Gains - Refer to Note 3 to the financial statements

Critical Audit Matter Description

NEE enters into complex energy derivatives and transacts in certain markets that are thinly traded, which may result in subjective estimates of fair value that include unobservable inputs. Changes in the derivatives' fair value for power purchases and sales, fuel sales and trading activities are primarily recognized on a net basis in operating revenues. For the year ended December 31, 2020, unrealized gains associated with Level 3 transactions of \$317 million are included in operating revenues in the consolidated statement of income of NEE.

Given management uses complex proprietary models and unobservable inputs to estimate the fair value of Level 3 derivative assets and liabilities, performing audit procedures to evaluate the appropriateness of these models and inputs required a high degree of auditor judgment and an increased extent of effort, including the need to involve our firm specialists who possess significant quantitative and modeling expertise.

How the Critical Audit Matter Was Addressed in the Audit

Our audit procedures related to operating revenue - unrealized gains included the following, among others:

- We tested the effectiveness of controls, including those relating to commodity valuation models, and market data validation.
- We selected a sample of transactions, obtained an understanding of the business rationale of transactions, and read the underlying contractual agreements.
- We used personnel in our firm who specialize in energy transacting to assist in auditing NEE's energy transactions, including testing certain inputs in management's fair value models.
- We used personnel in our firm who specialize in the valuation of energy products to independently value Level 3 transactions to provide us with a benchmark for comparison to NEE's valuations.
- We evaluated NEE's disclosures related to the proprietary models and unobservable inputs to estimate the fair value of Level 3 derivative assets and liabilities, including the balances recorded and significant assumptions.

NEE - Equity Method Investment Impairment - Refer to Note 4 to the financial statements

Critical Audit Matter Description

NEE tests its equity method investments for impairment whenever events or changes in circumstances indicate that the investment may be impaired.

During the preparation of NEE's December 31, 2020 financial statements, it was determined that NextEra Energy Resources, LLC's (NextEra Energy Resources') investment in Mountain Valley Pipeline, LLC (MVP) accounted for under the equity method of accounting was other-than-temporarily impaired. The impairment is the result of continued legal and regulatory challenges that have resulted in substantial delays in achieving commercial operation and increased costs to complete construction. More specifically at the end of 2020 and into early 2021, developments in the current legal, regulatory and political environment have caused NextEra Energy Resources to consider the investment impaired and the impairment to be other than temporary. Accordingly, NextEra Energy Resources performed a fair value analysis based on the market approach to determine the amount of the impairment. The current challenges to complete construction and the resulting economic outlook for the pipeline were considered in determining the magnitude of the other-than-temporary impairment. Based on the fair value analysis, the equity method investment with a carrying amount of approximately \$1.9 billion was written down to its estimated fair value of approximately \$400 million as of December 31, 2020, resulting in an impairment charge of \$1.5 billion (or \$1.2 billion after-tax), which is recorded in equity in earnings (losses) of equity method investees in NEE's consolidated statements of income for the year ended December 31, 2020.

The fair value estimate was based on a probability-weighted earnings before interest, taxes, depreciation and amortization (EBITDA) multiple valuation technique using a market participant view of the potential different outcomes for the investment. As part of the valuation, NextEra Energy Resources used observable inputs where available, including the EBITDA multiples of recent pipeline transactions. Significant unobservable inputs (Level 3), including the probabilities assigned to the different potential outcomes, the forecasts of operating revenues and costs, and the projected capital expenditures to complete the project, were also used in the estimation of fair value.

We identified the impairment of MVP as a critical audit matter because of the significant estimates and assumptions management made related to the Level 3 inputs in the estimation of fair value. The audit procedures to evaluate the reasonableness of management's estimates and assumptions related to the probabilities assigned to the potential different outcomes, the forecasts of operating revenues and costs, and the projected capital expenditures to complete the project required a high degree of auditor judgment and an increased extent of effort, including the need to involve our fair value specialists.

How the Critical Audit Matter Was Addressed in the Audit

Our audit procedures related to the Level 3 inputs included in the following, among others:

- We tested the effectiveness of controls over the accounting for the assessment of the MVP investment for impairment, including those over the development of the fair value estimate.
- We evaluated the reasonableness of the probabilities related to the legal outcomes and environmental challenges by making inquiries with legal counsel regarding the likely outcomes of future court rulings, and with operational and executive management regarding the viability of the development options considered. We compared the results of these legal and management inquiries to communications among management, to the NEE Board of Directors, and among the MVP members. We also read external information included in press releases and earnings releases of the MVP members and others who are or were pursuing the construction of interstate pipelines during 2020 and industry news reports.

- We evaluated the reasonableness of the key assumptions used to develop the potential different outcomes, the forecasts of operating revenues and costs and the projected capital expenditures to complete the project by comparing key assumptions to:
 - Information included in NEE's and the MVP members' press releases
 - Industry news reports
 - Key assumptions used in other valuation models used by the Company
 - Historical capital expenditures
- With the assistance of fair value specialists, we evaluated the reasonableness of the valuation methodology used to develop the fair value estimate by:
 - Comparing management's valuation methodology to generally accepted valuation practice
 - Testing the mathematical accuracy of the fair value estimate

FPL - Impact of Rate Regulation on the Financial Statements - Refer to Note 1 to the financial statements

Critical Audit Matter Description

FPL is subject to rate regulation by the Florida Public Service Commission (the "FPSC"), which has jurisdiction with respect to the rates of electric distribution companies. Management has determined it meets the requirements under accounting principles generally accepted in the United States of America to prepare its financial statements applying the specialized rules to account for the effects of cost-based rate regulation. Accounting for the economics of rate regulation impacts multiple financial statement line items and disclosures, such as property, plant, and equipment; regulatory assets and liabilities; operating revenues; operation and maintenance expense; and depreciation expense.

Rates are determined and approved in regulatory proceedings based on an analysis of FPL's costs to provide utility service and a return on, and recovery of, FPL's investment in the assets required to deliver utility service. Accounting guidance for FPL's regulated operations provides that rate-regulated entities report assets and liabilities consistent with the recovery of those incurred costs in rates, if it is probable that such rates will be charged and collected. The FPSC has the authority to disallow recovery of costs that it considers excessive or imprudently incurred. Future FPSC decisions will impact the accounting for regulated operations, including decisions about the amount of allowable costs and any refunds that may be required. As a result of this cost-based regulation, FPL follows the accounting guidance that allows regulators to create assets and impose liabilities, based on the probability of future cash flows, that would not be recorded by non-rate regulated entities. Regulatory assets and liabilities represent probable future revenues that will be recovered from or refunded to customers through the ratemaking process.

We identified the impact of rate regulation as a critical audit matter due to the requirement to have auditors with deep knowledge of and significant experience with accounting for rate regulation and the rate setting process due to its inherent complexities.

How the Critical Audit Matter Was Addressed in the Audit

Our audit procedures related to the impact of rate regulation included the following, among others:

- We tested the effectiveness of management's controls over the evaluation of the likelihood of (1) the recovery in future rates of costs incurred as property, plant, and equipment and deferred as regulatory assets, and (2) a refund or a future reduction in rates that should be reported as regulatory liabilities. We also tested the effectiveness of management's controls over the initial recognition of amounts as property, plant, and equipment and regulatory assets or liabilities; the depreciation and amortization of such amounts in accordance with FPSC orders; and the monitoring and evaluation of regulatory developments that may affect the likelihood of recovering costs recognized as property, plant and equipment and regulatory assets in future rates or of a refund or future reduction in rates that should be recognized as a regulatory liability.
- We evaluated FPL's disclosures related to the impacts of rate regulation, including the balances recorded and regulatory developments.
- We assessed the likelihood of (1) recovery of recorded regulatory assets and (2) obligations requiring future reductions
 in rates by reading relevant regulatory orders issued by the FPSC to FPL or considering precedents established by the
 FPSC's treatment of similar costs under similar circumstances. We also evaluated the regulatory orders approved by
 the FPSC and compared them to management's recorded regulatory asset and liability balances for completeness.

DELOITTE & TOUCHE LLP

Boca Raton, Florida February 12, 2021

We have served as NEE's and FPL's auditor since 1950.

NEXTERA ENERGY, INC. CONSOLIDATED STATEMENTS OF INCOME (millions, except per share amounts)

| | Years E | nded Decen | nber 31, |
|---|-----------|------------|-----------|
| | 2020 | 2019 | 2018 |
| OPERATING REVENUES | \$ 17,997 | \$ 19,204 | \$ 16,727 |
| OPERATING EXPENSES | | | |
| Fuel, purchased power and interchange | 3,539 | 4,363 | 3,732 |
| Other operations and maintenance | 3,751 | 3,640 | 3,330 |
| Storm restoration costs | 183 | 234 | 3 |
| Depreciation and amortization | 4,052 | 4,216 | 3,911 |
| Taxes other than income taxes and other - net | 1,709 | 1,804 | 1,551 |
| Total operating expenses - net | 13,234 | 14,257 | 12,527 |
| GAINS ON DISPOSAL OF BUSINESSES/ASSETS - NET | 353 | 406 | 80 |
| OPERATING INCOME | 5,116 | 5,353 | 4,280 |
| OTHER INCOME (DEDUCTIONS) | | | |
| Interest expense | (1,950) | (2,249) | (1,498) |
| Equity in earnings (losses) of equity method investees | (1,351) | 66 | 358 |
| Allowance for equity funds used during construction | 93 | 67 | 96 |
| Interest income | 38 | 54 | 51 |
| Gain on NEP deconsolidation | | _ | 3,927 |
| Gains on disposal of investments and other property - net | 50 | 55 | 111 |
| Change in unrealized gains (losses) on equity securities held in NEER's nuclear decommissioning funds - net | 163 | 238 | (189) |
| Other net periodic benefit income | 200 | 185 | 168 |
| Other - net | 54 | 67 | 48 |
| Total other income (deductions) - net | (2,703) | (1,517) | 3,072 |
| INCOME BEFORE INCOME TAXES | 2,413 | 3,836 | 7,352 |
| INCOME TAXES | 44 | 448 | 1,576 |
| NET INCOME | 2,369 | 3,388 | 5,776 |
| NET LOSS ATTRIBUTABLE TO NONCONTROLLING INTERESTS | 550 | 381 | 862 |
| NET INCOME ATTRIBUTABLE TO NEE | \$ 2,919 | \$ 3,769 | \$ 6,638 |
| Earnings per share attributable to NEE: | | | |
| Basic | \$ 1.49 | \$ 1.95 | \$ 3.51 |
| Assuming dilution | \$ 1.48 | \$ 1.94 | \$ 3.47 |

NEXTERA ENERGY, INC. CONSOLIDATED STATEMENTS OF COMPREHENSIVE INCOME (millions)

| | Years I | Ende | ed Decem | ber 3 | 31, |
|--|-------------|------|----------|-------|-------|
| | 2020 | | 2019 | | 2018 |
| NET INCOME | \$ 2,369 | \$ | 3,388 | \$ | 5,776 |
| OTHER COMPREHENSIVE INCOME (LOSS), NET OF TAX | | | | | |
| Reclassification of unrealized losses on cash flow hedges from accumulated other comprehensive income (loss) to net income (net of \$4 tax benefit, \$8 and \$8 tax expense, respectively) | 12 | | 29 | | 26 |
| Net unrealized gains (losses) on available for sale securities: | | | | | |
| Net unrealized gains (losses) on securities still held (net of \$4 and \$8 tax expense and \$5 tax benefit, respectively) | 12 | | 20 | | (12) |
| Reclassification from accumulated other comprehensive income (loss) to net income (net of \$1 tax expense, \$1 and less than \$1 tax benefit, respectively) | (3) | | (2) | | 1 |
| Defined benefit pension and other benefits plans: | | | | | |
| Net unrealized gain (loss) and unrecognized prior service benefit (cost) (net of \$11 tax expense, \$14 and \$5 tax benefit, respectively) | 37 | | (46) | | (14) |
| Reclassification from accumulated other comprehensive income (loss) to net income (net of \$1, \$1 and \$1 tax benefit, respectively) | 2 | | (3) | | (3) |
| Net unrealized gains (losses) on foreign currency translation | 13 | | 22 | | (31) |
| Other comprehensive income related to equity method investees (net of less than \$1, \$0 and \$1 tax expense, respectively) | 1 | | 1 | | 4 |
| Total other comprehensive income (loss), net of tax | 74 | | 21 | | (29) |
| IMPACT OF NEP DECONSOLIDATION (NET OF \$15 TAX EXPENSE) | _ | | _ | | 58 |
| IMPACT OF DISPOSAL OF A BUSINESS (NET OF \$19 TAX BENEFIT) | 10 | | | | |
| COMPREHENSIVE INCOME | 2,453 | | 3,409 | | 5,805 |
| COMPREHENSIVE LOSS ATTRIBUTABLE TO NONCONTROLLING INTERESTS | 543 | | 380 | | 862 |
| COMPREHENSIVE INCOME ATTRIBUTABLE TO NEE | \$ 2,996 | \$ | 3,789 | \$ | 6,667 |

NEXTERA ENERGY, INC. CONSOLIDATED BALANCE SHEETS

(millions, except par value)

| | Decem | nber 3 | 31, |
|---|---------------|--------|---------|
| | 2020 | | 2019 |
| ASSETS | | | |
| Current assets: | | | |
| Cash and cash equivalents | \$ 1,105 | \$ | 600 |
| Customer receivables, net of allowances of \$67 and \$19, respectively | 2,263 | | 2,282 |
| Other receivables | 711 | | 525 |
| Materials, supplies and fossil fuel inventory | 1,552 | | 1,328 |
| Regulatory assets | 377 | | 335 |
| Derivatives | 570 | | 762 |
| Other | 804 | | 1,576 |
| Total current assets | 7,382 | | 7,408 |
| Other assets: | | | |
| Property, plant and equipment - net (\$18,084 and \$11,893 related to VIEs, respectively) | 91,803 | | 82,010 |
| Special use funds | 7,779 | | 6,954 |
| Investment in equity method investees | 5,728 | | 7,453 |
| Prepaid benefit costs | 1,707 | | 1,437 |
| Regulatory assets | 3,712 | | 3,287 |
| Derivatives | 1,647 | | 1,624 |
| Goodwill | 4,254 | | 4,204 |
| Other | 3,672 | | 3,314 |
| Total other assets | 120,302 | | 110,283 |
| TOTAL ASSETS | \$ 127,684 | \$ | 117,691 |
| LIABILITIES, REDEEMABLE NONCONTROLLING INTERESTS AND EQUITY | | | |
| Current liabilities: | | | |
| Commercial paper | \$ 1,551 | \$ | 2,516 |
| Other short-term debt | 458 | | 400 |
| Current portion of long-term debt (\$27 and \$27 related to VIEs, respectively) | 4,138 | | 2,124 |
| Accounts payable (\$1,433 and \$468 related to VIEs, respectively) | 4,615 | | 3,631 |
| Customer deposits | 474 | | 499 |
| Accrued interest and taxes | 519 | | 558 |
| Derivatives | 311 | | 344 |
| Accrued construction-related expenditures | 991 | | 1,152 |
| Regulatory liabilities | 245 | | 320 |
| Other | 2,256 | | 2,309 |
| Total current liabilities | 15,558 | | 13,853 |
| Other liabilities and deferred credits: | | | |
| Long-term debt (\$493 and \$498 related to VIEs, respectively) | 41,944 | | 37,543 |
| Asset retirement obligations | 3,057 | | 3,457 |
| Deferred income taxes | 8,020 | | 8,361 |
| Regulatory liabilities | 10,735 | | 9,936 |
| Derivatives | 1,199 | | 863 |
| Other | 2,242 | | 1,831 |
| Total other liabilities and deferred credits | 67,197 | | 61,991 |
| TOTAL LIABILITIES | 82,755 | | 75,844 |
| COMMITMENTS AND CONTINGENCIES | | | |
| REDEEMABLE NONCONTROLLING INTERESTS | | | 487 |
| EQUITY | | | |
| Common stock (\$0.01 par value, authorized shares - 3,200; outstanding shares - 1,960 and 1,956, respectively) | 20 | | 20 |
| Additional paid-in capital | 11,222 | | 11,955 |
| Retained earnings | 25,363 | | 25,199 |
| | (92) | _ | (169 |
| Accumulated other comprehensive loss | 00 540 | | 37,005 |
| Total common shareholders' equity | 36,513 | | |
| Total common shareholders' equity Noncontrolling interests (\$8,413 and \$4,350 related to VIEs, respectively) | 8,416 | _ | 4,355 |
| Total common shareholders' equity | | | 4,355 |

NEXTERA ENERGY, INC. CONSOLIDATED STATEMENTS OF CASH FLOWS (millions)

| | | er 31, | | |
|---|--------------|----------|--------|--|
| CASH ELONIS EDOM ODEDATINO ACTIVITIES | 2020 | 2019 | 2018 | |
| CASH FLOWS FROM OPERATING ACTIVITIES | £ 2.200 | r 2.000 | ¢ 5.7 | |
| Net income | \$ 2,369 | \$ 3,388 | \$ 5,7 | |
| Adjustments to reconcile net income to net cash provided by (used in) operating activities: | 4.052 | 4 246 | 2.0 | |
| Depreciation and amortization | 4,052 | 4,216 | 3,9 | |
| Nuclear fuel and other amortization | 263 | 262 | 2 | |
| Unrealized losses (gains) on marked to market derivative contracts – net | 533 | (108) | | |
| Foreign currency transaction losses | 45 | 17 | | |
| Deferred income taxes | (78) | 258 | 1,4 | |
| Cost recovery clauses and franchise fees | (121) | 155 | (2 | |
| Equity in losses (earnings) of equity method investees | 1,351 | (66) | (3 | |
| Distributions of earnings from equity method investees | 456 | 438 | 3 | |
| Gains on disposal of businesses, assets and investments – net | (403) | (461) | (1 | |
| Gain on NEP deconsolidation | _ | _ | (3,9 | |
| Recoverable storm-related costs | (69) | (180) | | |
| Other - net | 189 | (141) | 1 | |
| Changes in operating assets and liabilities: | | | | |
| Current assets | (364) | 123 | (6 | |
| Noncurrent assets | (234) | (93) | (2 | |
| Current liabilities | (6) | 116 | 1 | |
| Noncurrent liabilities | _ | 231 | | |
| Net cash provided by operating activities | 7,983 | 8,155 | 6,5 | |
| CASH FLOWS FROM INVESTING ACTIVITIES | | | | |
| Capital expenditures of FPL | (6,477) | (5,560) | (5,0 | |
| Acquisition and capital expenditures of Gulf Power | (1,012) | (5,165) | (-,- | |
| Independent power and other investments of NEER | (6,851) | (6,385) | (7,0 | |
| Nuclear fuel purchases | (245) | (315) | (2 | |
| Other capital expenditures, acquisitions and other investments | (25) | (37) | (6 | |
| Sale of independent power and other investments of NEER | 1,012 | 1,316 | 1,6 | |
| Proceeds from sale or maturity of securities in special use funds and other investments | 3,916 | 4,008 | 3,4 | |
| Purchases of securities in special use funds and other investments | (4,100) | (4,160) | (3,7 | |
| | (4,100) | (4,100) | (3,7 | |
| Distributions from equity method investees Other - net | 83 | 121 | 0 | |
| | | | | |
| Net cash used in investing activities | (13,699) | (16,177) | (10,9 | |
| CASH FLOWS FROM FINANCING ACTIVITIES | 40.404 | 40.005 | 4.0 | |
| Issuances of long-term debt, including premiums and discounts | 12,404 | 13,905 | 4,3 | |
| Retirements of long-term debt | (6,103) | (5,492) | (3,1 | |
| Proceeds from differential membership investors | 3,522 | 1,604 | 1,8 | |
| Net change in commercial paper | (965) | (234) | 1,0 | |
| Proceeds from other short-term debt | 2,158 | 200 | 5,6 | |
| Repayments of other short-term debt | (2,100) | (4,765) | (4 | |
| Payments to related parties under a cash sweep and credit support agreement – net | (2) | | (| |
| Issuances of common stock/equity units - net | (92) | 1,494 | 7 | |
| Proceeds from sale of noncontrolling interests | 501 | 99 | | |
| Dividends on common stock | (2,743) | (2,408) | (2,1 | |
| Other - net | (406) | (476) | (3 | |
| Net cash provided by financing activities | 6,174 | 3,873 | 7,6 | |
| Effects of currency translation on cash, cash equivalents and restricted cash | (20) | 4 | | |
| Net increase (decrease) in cash, cash equivalents and restricted cash | 438 | (4,145) | 3,2 | |
| Cash, cash equivalents and restricted cash at beginning of year | 1,108 | 5,253 | 1,9 | |
| Cash, cash equivalents and restricted cash at end of year | \$ 1,546 | \$ 1,108 | \$ 5,2 | |
| SUPPLEMENTAL DISCLOSURES OF CASH FLOW INFORMATION | | , , , , | | |
| Cash paid for interest (net of amount capitalized) | \$ 1,432 | \$ 1,799 | \$ 1,2 | |
| Cash paid for income taxes - net | \$ 235 | \$ 184 | \$ 2 | |
| SUPPLEMENTAL SCHEDULE OF NONCASH INVESTING AND FINANCING ACTIVITIES | — 200 | 104 | | |
| Accrued property additions | \$ 4,445 | \$ 3,573 | \$ 2,1 | |
| Increase in property, plant and equipment related to an acquisition | \$ 4,443 | \$ 3,373 | \$ 2,1 | |
| Decrease in joint venture investments related to an acquisition | \$ 145 | | \$ | |
| Decrease in joint venture investments related to all acquisition | φ 145 | \$ — | Ψ | |

NEXTERA ENERGY, INC. CONSOLIDATED STATEMENTS OF EQUITY (millions)

| | Comn | non Stock | | Accumulated | | Total | | | |
|--|--------|------------------------|----------------------------------|---|----------------------|-----------------------------------|----------------------------------|-----------------|--|
| | Shares | Aggregate Par Value | Additional Paid-In Capital | Other Comprehensive Income (Loss) | Retained Earnings | Common Shareholders' Equity | Non- controlling Interests | Total Equity | Redeemable Non- controlling Interests |
| Balances, December 31, 2017 | 1,883 | \$ 19 | \$ 9,086 | \$ 111 | \$ 19,020 | \$ 28,236 | \$ 1,295 | \$29,531 | \$ — |
| Net income (loss) | _ | _ | _ | _ | 6,638 | 6,638 | (862) | | |
| Issuances of common stock - net | 24 | _ | 700 | _ | _ | 700 | _ | | _ |
| Share-based payment activity | 4 | _ | 121 | _ | _ | 121 | _ | | _ |
| Dividends on common stock ^(a) | _ | _ | _ | _ | (2,101) | (2,101) | _ | | _ |
| Other comprehensive loss | _ | _ | _ | (29) | _ | (29) | _ | | _ |
| Impact of NEP deconsolidation(b) | _ | _ | _ | 58 | _ | 58 | (2,700) | | _ |
| Sales of differential membership interests to NEP | _ | _ | _ | _ | _ | _ | (941) | | _ |
| Adoption of accounting standards update | _ | _ | 590 | (328) | 280 | 542 | 5,303 | | _ |
| Other differential membership interest activity | _ | _ | (21) | _ | _ | (21) | 1,243 | | 477 |
| Other | 1 | _ | _ | _ | _ | _ | (69) | | (9) |
| Balances, December 31, 2018 | 1,912 | 19 | 10,476 | (188) | 23,837 | 34,144 | 3,269 | \$37,413 | 468 |
| Net income (loss) | _ | _ | _ | _ | 3,769 | 3,769 | (371) | | (9) |
| Issuances of common stock/equity units - net | 40 | _ | 1,470 | _ | _ | 1,470 | _ | | _ |
| Share-based payment activity | 4 | _ | 164 | _ | _ | 164 | _ | | _ |
| Dividends on common stock ^(a) | _ | _ | _ | _ | (2,408) | (2,408) | _ | | _ |
| Other comprehensive income | _ | _ | _ | 20 | _ | 20 | 1 | | _ |
| Premium on equity units | _ | _ | (120) | _ | _ | (120) | _ | | _ |
| Other differential membership interests activity | _ | _ | (20) | _ | _ | (20) | 1,270 | | 29 |
| Other | | 1 | (15) | (1) | 1 | (14) | 186 | | (1) |
| Balances, December 31, 2019 | 1,956 | 20 | 11,955 | (169) | 25,199 | 37,005 | 4,355 | \$41,360 | 487 |
| Net income (loss) | _ | _ | _ | _ | 2,919 | 2,919 | (546) | | (4) |
| Issuances of common stock/equity units - net | _ | _ | (92) | _ | _ | (92) | _ | | _ |
| Share-based payment activity | 4 | _ | 153 | _ | _ | 153 | _ | | _ |
| Dividends on common stock ^(a) | _ | _ | _ | _ | (2,743) | (2,743) | _ | | _ |
| Other comprehensive income | _ | _ | _ | 67 | _ | 67 | 7 | | _ |
| Impact of disposal of a business | _ | _ | _ | 10 | _ | 10 | _ | | _ |
| Adoption of accounting standards update ^(c) | _ | _ | _ | _ | (11) | (11) | _ | | _ |
| Premium on equity units | _ | _ | (587) | _ | _ | (587) | _ | | _ |
| Other differential membership interests activity | _ | _ | (36) | _ | _ | (36) | 3,809 | | (483) |
| Sale of noncontrolling interests | _ | _ | (169) | _ | _ | (169) | 689 | | _ |
| Other | _ | _ | (2) | _ | (1) | (3) | 102 | | _ |
| Balances, December 31, 2020 | 1,960 | \$ 20 | \$ 11,222 | \$ (92) | \$ 25,363 | \$ 36,513 | \$ 8,416 | \$ 44,929 | <u> </u> |

⁽a) Dividends per share were \$1.40, \$1.25 and \$1.11 for the years ended December 31, 2020, 2019 and 2018, respectively.

⁽b) See Note 1 - Basis of Presentation.

⁽c) See Note 1 - Measurement of Credit Losses on Financial Instruments.

FLORIDA POWER & LIGHT COMPANY CONSOLIDATED STATEMENTS OF INCOME (millions)

Years Ended December 31, 2020 2019 2018 **OPERATING REVENUES** \$ 11,662 \$ 12,192 \$ 11,862 OPERATING EXPENSES (INCOME) 2,616 3,256 3,250 Fuel, purchased power and interchange 1,464 1,519 1,514 Other operations and maintenance 234 Storm restoration costs 183 3 Depreciation and amortization 2,246 2,524 2,633 1,353 Taxes other than income taxes and other - net 1,357 1,308 Total operating expenses - net 7,862 8,890 8,708 **OPERATING INCOME** 3,800 3,302 3,154 OTHER INCOME (DEDUCTIONS) (600)(594)(541)Interest expense 61 90 Allowance for equity funds used during construction 62 Other - net 5 7 (1)Total other deductions - net (540)(527)(4444)INCOME BEFORE INCOME TAXES 2,775 2,710 3,260 **INCOME TAXES** 610 441 539 NET INCOME^(a) \$ 2,171 2,650 \$ 2,334 \$

⁽a) FPL's comprehensive income is the same as reported net income.

FLORIDA POWER & LIGHT COMPANY CONSOLIDATED BALANCE SHEETS (millions, except share amount)

| | D | December 31, | | | |
|---|-------|--------------|----|--------|--|
| | 2020 | | | 2019 | |
| ASSETS | | | | | |
| Current assets: | | | | | |
| Cash and cash equivalents | \$ | 20 | \$ | 77 | |
| Customer receivables, net of allowances of \$29 and \$3, respectively | | 991 | | 1,024 | |
| Other receivables | | 362 | | 333 | |
| Materials, supplies and fossil fuel inventory | | 777 | | 722 | |
| Regulatory assets | | 235 | | 227 | |
| Other | | 129 | | 136 | |
| Total current assets | 2 | 514 | | 2,519 | |
| Other assets: | | | | | |
| Electric utility plant and other property - net | 48, | 933 | | 45,074 | |
| Special use funds | 5, | 347 | | 4,771 | |
| Prepaid benefit costs | 1, | 554 | | 1,477 | |
| Regulatory assets | 2 | 396 | | 2,549 | |
| Goodwill | | 301 | | 300 | |
| Other | | 565 | | 498 | |
| Total other assets | 59. | 096 | | 54,669 | |
| TOTAL ASSETS | | 610 | \$ | 57,188 | |
| LIABILITIES AND EQUITY | | | | | |
| Current liabilities: | | | | | |
| Commercial paper | \$ 1. | 526 | \$ | 1,482 | |
| Current portion of long-term debt | • | 54 | • | 30 | |
| Accounts payable | | 730 | | 768 | |
| Customer deposits | | 430 | | 459 | |
| Accrued interest and taxes | | 279 | | 266 | |
| Accrued construction-related expenditures | | 385 | | 426 | |
| Regulatory liabilities | | 206 | | 284 | |
| Other | | 614 | | 510 | |
| Total current liabilities | | 224 | | 4,225 | |
| Other liabilities and deferred credits: | | ZZ4 | | 4,225 | |
| | 15 | 622 | | 14,131 | |
| Long-term debt Asset retirement obligations | | 783 | | 2,268 | |
| Deferred income taxes | | 790 | | 5,415 | |
| Regulatory liabilities | | 052 | | 9,296 | |
| Other | 10, | 399 | | | |
| | | | | 455 | |
| Total other liabilities and deferred credits TOTAL LIABILITIES | | 646 | | 31,565 | |
| | 31 | 870 | | 35,790 | |
| COMMITMENTS AND CONTINGENCIES | | | | | |
| EQUITY Common steek (no particulus 1 000 phores outhorized issued and outstanding) | 4 | 272 | | 4.070 | |
| Common stock (no par value, 1,000 shares authorized, issued and outstanding) | | 373 | | 1,373 | |
| Additional paid-in capital | | 753 | | 10,851 | |
| Retained earnings | | 614 | | 9,174 | |
| TOTAL EQUITY | | 740 | _ | 21,398 | |
| TOTAL LIABILITIES AND EQUITY | \$ 61 | 610 | \$ | 57,188 | |

FLORIDA POWER & LIGHT COMPANY CONSOLIDATED STATEMENTS OF CASH FLOWS (millions)

| Deferred income taxes 513 44 180 Cost recovery clauses and franchise fees (112) 177 (225) Other - net 54 6 (45) Changes in operating assets and liabilities: State of Changes in operating assets and liabilities: 99 (48) 97 Current assets (99) (48) 97 Noncurrent assets (94) (67) (64) Current liabilities 90 32 (509) Noncurrent liabilities (31) 4 40 Net cash provided by operating activities 5,381 5,181 4,422 CASH FLOWS FROM INVESTING ACTIVITIES 8 5,181 4,422 CASH FLOWS FROM INVESTING ACTIVITIES (6,477) (5,560) (5,012) Nuclear fuel purchases (203) (195) (123) Proceeds from sale or maturity of securities in special use funds 2,484 2,729 2,232 Purchases of securities in special use funds (2,565) (2,854) (2,402) Other - net 64 10 239 </th <th></th> <th></th> <th>Yea</th> <th>rs End</th> <th></th> | | | Yea | rs End | | | |
|--|---|----|---------|--------|---------|----------|---------|
| Net income | | | 2020 | | 2019 | \$ \$ \$ | 2018 |
| Adjustments to reconcile net income to net cash provided by (used in) operating activities: Depreciation and amortization 164 175 144 180 Deferred income taxes 1513 144 180 Cost recovery clauses and franchise fees (112) 177 (225) Other - net 54 6 6 (45) Changes in operating assets and liabilities: Current assets (199) (48) 97 Noncurrent assets (99) (48) 97 Noncurrent assets (99) (48) 97 Noncurrent iabilities 90 32 (509) Noncurrent liabilities 90 32 (509) Noncurrent liabilities (31) 4 40 Au 40 Net cash provided by operating activities Capital expenditures (203) (155) Ruchages in operating activities (203) (155) Ruchages from sale or maturity of securities in special use funds (2,565) (2,854) (2,402) Purchases of securities in special use funds (2,565) (2,854) (2,402) Other - net (6,697) (5,870) (5,086) CASH FLOWS FROM INVESTING ACTIVITIES Issuances of long-term debt, including premiums and discounts Reteirements of long-term debt, including premiums and discounts Repurents of long-term debt, including premiums and discounts Repurents of long-term debt (1,427) (95) (1,587) Net cash provided by financing activities (2,210) (2,200) (5,000) Other - net (2,210) (2,200) (5,000) Other - net (3,21) (4,4) (31) Net cash provided by financing activities (3,21) (4,22) (2,20) (5,000) Other - net (4,21) (4,4) (31) Net cash provided by financing activities (3,21) (4,22) (5,000) Other - net (4,21) (4,31) (4,31) Net cash provided by financing activities (3,21) (4,31) (3,21) Repayments of other short-term debt (3,21) (4,22) (5,000) Other - net (4,21) (4,31) (4,31) Net cash provided by financing activities (3,21) (4,31) (4,31) Net cash provided by financing activities (3,21) (4,31) (4,31) Net cash provided by financing activities (3,22) (4,32) (4,32) Cash, cash equivalents and restricted cash at end of year (3,22) (4,32) (4,32) Cash, cash equivalents and restricted cash at end of year (3,22) (4,32) (4,32) Cash, cash equivalents and restricted cash at end of year | CASH FLOWS FROM OPERATING ACTIVITIES | | | | | | |
| Sectivities: Depreciation and amortization 2,246 2,524 2,633 Nuclear fuel and other amortization 164 175 144 Deferred income taxes 513 44 180 Cost recovery clauses and franchise fees (112) 177 (225) Other - net 54 6 (45) Changes in operating assets and liabilities: (112) (176) Changes in operating assets and liabilities: (199) (48) 97 Noncurrent assets (99) (48) 97 Noncurrent assets (99) (48) 97 Noncurrent liabilities (90) (67) (54) Current liabilities (90) (31) 4 (40) Noncurrent liabilities (31) 4 (40) Noncurrent liabilities (31) 4 (40) Noncurrent liabilities (31) 4 (40) Not cash provided by operating activities (5,581) (5,581) (5,581) Net cash provided by operating activities (6,477) (5,560) (5,012) Nuclear fuel purchases (203) (195) (123) Proceeds from sale or maturity of securities in special use funds (2,484 2,729 2,232 Purchases of securities in special use funds (2,565) (2,854 (2,402) Other - net (4,2) (4,2) (5,586) CASH FLOWS FROM FINANCING ACTIVITIES Issuances of long-term debt, including premiums and discounts (2,565) (2,894) (3,104) Net cash used in investing activities (2,695) (3,586) CASH FLOWS FROM FINANCING ACTIVITIES Issuances of long-term debt (1,427) (95) (1,581) Net change in commercial paper (44) (26) (31) Net cash provided by financing activities (2,210) (2,200) (500) Other - net (42) (44) (31) Net cash provided by financing activities (3,20) (3,20) (3,20) Other - net (4,2) (44) (31) Net cash provided by financing activities (3,20) (3,20) (3,20) Other - net (4,2) (44) (3,20) (3,2 | Net income | \$ | 2,650 | \$ | 2,334 | \$ | 2,171 |
| Nuclear fuel and other amortization 164 175 144 Deferred income taxes 513 44 180 Cost recovery clauses and franchise fees (112) 177 (255) Other - net 54 6 (45) Changes in operating assets and liabilities: (99) (48) 97 Noncurrent assets (99) (48) 97 Noncurrent liabilities (99) (48) 97 Nuclear fuel purchases (99) (5,560) (5,012) Nuclear fuel purchases (6,477) (6,570) (5,012) Nuclear fuel purchases (6,477) (6,570) (5,012) Nuclear fuel purchases (6,477) (6,570) (5,012) Nuclear fuel purchases | . , , , , , , , , , , , , , , , , , , , | | | | | | |
| Deferred income taxes | Depreciation and amortization | | 2,246 | | 2,524 | | 2,633 |
| Cost recovery clauses and franchise fees (112) 177 (225) Other - net 54 6 (45) Changes in operating assets and liabilities: (99) (48) 97 Noncurrent assets (99) (48) 97 Noncurrent liabilities 90 32 (509) Noncurrent liabilities 90 32 (509) Noncurrent liabilities 90 32 (509) Noncurrent liabilities 5,381 5,181 4,422 CASH FLOWS FROM INVESTING ACTIVITIES 5,381 5,181 4,422 CASH FLOWS FROM INVESTING ACTIVITIES (6,477) (5,560) (5,012) Nuclear fuel purchases (203) (195) (123) Proceeds from sale or maturity of securities in special use funds (2,565) (2,884) (2,729 2,232 Purchases of securities in special use funds (6,697) (5,870) (5,666) CASH FLOWS FROM Investing activities (6,697) (5,870) (5,666) CASH FLOWS FROM Investing activities (1,427) (95) | | | | | | | 144 |
| Other - net 54 6 (45) Changes in operating assets and liabilities: Current assets (99) (48) 97 Noncurrent assets (94) (67) (64) Current liabilities 90 32 (509) Noncurrent liabilities (31) 4 40 Net cash provided by operating activities 5,381 5,181 4,222 CASH FLOWS FROM INVESTING ACTIVITIES (6,477) (5,560) (5,012) Nuclear fuel purchases (6,477) (5,560) (5,012) Nuclear fuel purchases of securities in special use funds 2,484 2,729 2,232 Proceeds from sale or maturity of securities in special use funds (2,484) 2,729 2,232 Proceeds from sale or maturity of securities in special use funds (2,565) (2,854) (2,402) Other - net 64 10 233 Net cash used in investing activities (6,697) (5,870) (5,066) CASH FLOWS FROM FINANCING ACTIVITIES 1,242 2,493 1,742 Issuances of | Deferred income taxes | | 513 | | 44 | | 180 |
| Changes in operating assets and liabilities: (99) (48) 97 Noncurrent assets (94) (67) (64) Noncurrent liabilities 90 32 (509) Noncurrent liabilities (31) 4 40 Net cash provided by operating activities 5,381 5,181 4,422 CASH FLOWS FROM INVESTING ACTIVITIES Capital expenditures (6,477) (5,560) (5,012) Nuclear fuel purchases (203) (195) (123) Proceeds from sale or maturity of securities in special use funds 2,484 2,729 2,232 Purchases of securities in special use funds (2,565) (2,854) (2,402) Other - net 6 4 10 239 Net cash used in investing activities (6,697) (5,870) (5,066) CASH FLOWS FROM FINANCING ACTIVITIES 15 1,820 1,742 Issuances of long-term debt, including premiums and discounts 2,952 2,493 1,742 Retirements of long-term debt (1,427) (95) (1,591) Net cana | Cost recovery clauses and franchise fees | | (112) | | 177 | | (225) |
| Current assets | Other - net | | 54 | | 6 | | (45) |
| Noncurrent liabilities 90 32 (509) Noncurrent liabilities 90 32 (509) Noncurrent liabilities 91 32 (509) Noncurrent liabilities 5,381 5,181 4,422 Net cash provided by operating activities 5,381 5,181 4,422 CASH FLOWS FROM INVESTING ACTIVITIES Capital expenditures (6,477 (5,560 (5,012) Nuclear fuel purchases (203 (195 (2,012) Nuclear fuel purchases (2,484 2,729 2,232 Purchases of securities in special use funds (2,565 (2,854 (2,402) Other - net 64 10 239 Net cash used in investing activities (6,697 (5,570 (5,560) Other - net 64 10 239 Net cash used in investing activities (6,697 (5,570 (5,666) CASH FLOWS FROM FINANCING ACTIVITIES Issuances of long-term debt, including premiums and discounts 2,952 2,493 1,742 Retirements of long-term debt (1,427 (95) (1,591) Net change in commercial paper 44 226 (431) Net cash used in investing activities 1,900 250 (1,591) Capital contributions from NEE 1,900 250 (1,591) Capital contributions from NEE 1,900 250 (5,000) Other - net (42) (44) (31) Net cash provided by financing activities 1,217 630 724 Net increase (decrease) in cash, cash equivalents and restricted cash (99) (59) (500) Cash, cash equivalents and restricted cash at beginning of year 195 254 174 Cash, cash equivalents and restricted cash at end of year 195 254 174 Cash, cash equivalents and restricted cash at end of year 195 254 174 Cash, cash equivalents and restricted cash at end of year 195 254 174 Cash, cash equivalents and restricted cash at end of year 195 254 174 Cash, cash equivalents and restricted cash at end of year 195 254 174 Cash, cash equivalents and restricted cash at end of year 195 254 174 Cash, cash equivalents and restricted cash at end of year 195 254 174 Cash, cash equivalents and restricte | Changes in operating assets and liabilities: | | | | | | |
| Current liabilities 90 32 (509) Noncurrent liabilities (31) 4 40 Net cash provided by operating activities 5,31 5,181 4,422 CASH FLOWS FROM INVESTING ACTIVITIES Capital expenditures (6,477) (5,560) (5,012) Nuclear fuel purchases (203) (195) (123) Proceeds from sale or maturity of securities in special use funds 2,484 2,729 2,232 Purchases of securities in special use funds (2,565) (2,864) (2,402) Other - net 64 10 239 Net cash used in investing activities (6,697) (5,870) (5,066) CASH FLOWS FROM FINANCING ACTIVITIES Issuances of long-term debt (6,697) (5,870) (5,066) CASH FLOWS FROM FINANCING ACTIVITIES Issuances of long-term debt (1,427) (95) (1,591) Retirements of long-term debt (1,427) (95) (1,591) Net cash provided by financing activities 1,900 250 1,785 Dividends to NEE 1,2 | Current assets | | (99) | | (48) | | 97 |
| Noncurrent liabilities (31) 4 40 Net cash provided by operating activities 5,381 5,181 4,422 CASH FLOWS FROM INVESTING ACTIVITIES Copital expenditures (6,477) (5,560) (5,012) Nuclear fuel purchases (203) (195) (123) Proceeds from sale or maturity of securities in special use funds 2,484 2,729 2,232 Purchases of securities in special use funds (2,655) (2,854) (2,402) Other - net (6,697) (5,870) (5,060) CASH FLOWS FROM FINANCING ACTIVITIES Copical securities in cluding premiums and discounts 2,952 2,493 1,742 Retirements of long-term debt (1,427) (95) (1,591) Net change in commercial paper 44 226 (431) Repayments of other short-term debt - - - (250) Capital contributions from NEE 1,900 250 1,785 Dividends to NEE (2,210) (2,200) (500) Other - net (42) (44) (31) <t< td=""><td>Noncurrent assets</td><td></td><td>(94)</td><td></td><td>(67)</td><td></td><td>(64)</td></t<> | Noncurrent assets | | (94) | | (67) | | (64) |
| Net cash provided by operating activities 5,381 5,181 4,422 CASH FLOWS FROM INVESTING ACTIVITIES (6,477) (5,560) (5,012) Nuclear fuel purchases (203) (195) (123) Proceeds from sale or maturity of securities in special use funds 2,484 2,729 2,232 Purchases of securities in special use funds (2,565) (2,854) (2,402) Other - net 64 10 239 Net cash used in investing activities (6,697) (5,870) (5,066) CASH FLOWS FROM FINANCING ACTIVITIES 18suances of long-term debt, including premiums and discounts 2,952 2,493 1,742 Retirements of long-term debt (1,427) (95) (1,591) Net change in commercial paper 44 226 (431) Repayments of other short-term debt ———————————————————————————————————— | Current liabilities | | 90 | | 32 | | (509) |
| CASH FLOWS FROM INVESTING ACTIVITIES Capital expenditures (6,477) (5,560) (5,012) Nuclear fuel purchases (203) (195) (123) Proceeds from sale or maturity of securities in special use funds (2,484 2,729 2,232 Purchases of securities in special use funds (2,565) (2,854) (2,402) Other - net 64 10 239 Net cash used in investing activities (6,697) (5,870) (5,066) CASH FLOWS FROM FINANCING ACTIVITIES Issuances of long-term debt, including premiums and discounts 2,952 2,493 1,742 Retirements of long-term debt including premiums and discounts 2,952 2,493 1,742 Retirements of long-term debt including premiums and discounts 2,952 2,493 1,742 Retirements of long-term debt including premiums and discounts 2,952 2,493 1,742 Retirements of long-term debt including premiums and discounts 1,1427 (95) (1,591) Net change in commercial paper 4 226 (431) Repayments of other short-term debt 1,900 | Noncurrent liabilities | | (31) | | 4 | | 40 |
| Capital expenditures (6,477) (5,560) (5,012) Nuclear fuel purchases (203) (195) (123) Proceeds from sale or maturity of securities in special use funds 2,484 2,729 2,232 Purchases of securities in special use funds (2,565) (2,854) (2,402) Other - net 64 10 239 Net cash used in investing activities (6,697) (5,870) (5,066) CASH FLOWS FROM FINANCING ACTIVITIES Issuances of long-term debt, including premiums and discounts 2,952 2,493 1,742 Retirements of long-term debt ong-term debt (1,427) (95) (1,591) Net change in commercial paper 44 226 (431) Net change in commercial paper 44 226 (431) Repayments of other short-term debt - - - (250) Capital contributions from NEE 1,900 250 1,785 Dividends to NEE (2,210) (2,200) (500) Other - net (42) (44) (31) Net increase (dec | Net cash provided by operating activities | | 5,381 | | 5,181 | | 4,422 |
| Nuclear fuel purchases (203) (195) (123) Proceeds from sale or maturity of securities in special use funds 2,484 2,729 2,232 Purchases of securities in special use funds (2,565) (2,854) (2,402) Other - net 64 10 239 Net cash used in investing activities (6,697) (5,870) (5,066) CASH FLOWS FROM FINANCING ACTIVITIES 18 18 18 18 18 18 18 18 18 18 18 19 | CASH FLOWS FROM INVESTING ACTIVITIES | | | | | | |
| Proceeds from sale or maturity of securities in special use funds 2,484 2,729 2,232 Purchases of securities in special use funds (2,565) (2,854) (2,402) Other - net 64 10 239 Net cash used in investing activities (6,697) (5,870) (5,066) CASH FLOWS FROM FINANCING ACTIVITIES Issuances of long-term debt, including premiums and discounts 2,952 2,493 1,742 Retirements of long-term debt (1,427) (95) (1,591) Net change in commercial paper 44 226 (431) Repayments of other short-term debt — — — (250) Capital contributions from NEE 1,900 250 1,785 Dividends to NEE (2,210) (2,200) (500) Other - net (42) (44) (31) Net cash provided by financing activities 1,217 630 724 Net increase (decrease) in cash, cash equivalents and restricted cash (99) (59) 80 Cash, cash equivalents and restricted cash at beginning of year 195 254 <td>Capital expenditures</td> <td></td> <td>(6,477)</td> <td></td> <td>(5,560)</td> <td></td> <td>(5,012)</td> | Capital expenditures | | (6,477) | | (5,560) | | (5,012) |
| Purchases of securities in special use funds (2,565) (2,854) (2,402) Other - net 64 10 239 Net cash used in investing activities (6,697) (5,870) (5,066) CASH FLOWS FROM FINANCING ACTIVITIES Susuances of long-term debt, including premiums and discounts 2,952 2,493 1,742 Retirements of long-term debt (1,427) (95) (1,591) Net change in commercial paper 44 226 (431) Repayments of other short-term debt — — — (250) Capital contributions from NEE 1,900 250 1,785 Dividends to NEE (2,210) (2,200) (500) Other - net (42) (44) (31) Net cash provided by financing activities 1,217 630 724 Net increase (decrease) in cash, cash equivalents and restricted cash (99) (59) 80 Cash, cash equivalents and restricted cash at beginning of year 195 254 174 Cash, cash equivalents and restricted cash at end of year \$ 96 195 <td< td=""><td>Nuclear fuel purchases</td><td></td><td>(203)</td><td></td><td>(195)</td><td></td><td>(123)</td></td<> | Nuclear fuel purchases | | (203) | | (195) | | (123) |
| Other - net 64 10 239 Net cash used in investing activities (6,697) (5,870) (5,066) CASH FLOWS FROM FINANCING ACTIVITIES Issuances of long-term debt, including premiums and discounts 2,952 2,493 1,742 Retirements of long-term debt (1,427) (95) (1,591) Net change in commercial paper 44 226 (431) Repayments of other short-term debt — — — (250) Capital contributions from NEE 1,900 250 1,785 Dividends to NEE (2,210) (2,200) (5,000) Other - net (42) (44) (31) Net cash provided by financing activities 1,217 630 724 Net increase (decrease) in cash, cash equivalents and restricted cash (99) (59) 80 Cash, cash equivalents and restricted cash at beginning of year 195 254 174 Cash, cash equivalents and restricted cash at end of year \$ 96 195 254 SUPPLEMENTAL DISCLOSURES OF CASH FLOW INFORMATION Cash, paid for income | Proceeds from sale or maturity of securities in special use funds | | 2,484 | | 2,729 | | 2,232 |
| Net cash used in investing activities (6,697) (5,870) (5,066) CASH FLOWS FROM FINANCING ACTIVITIES Issuances of long-term debt, including premiums and discounts 2,952 2,493 1,742 Retirements of long-term debt (1,427) (95) (1,591) Net change in commercial paper 44 226 (431) Repayments of other short-term debt — — — (250) Capital contributions from NEE 1,900 250 1,785 Dividends to NEE (2,210) (2,200) (500) Other - net (42) (44) (31) Net cash provided by financing activities 1,217 630 724 Net increase (decrease) in cash, cash equivalents and restricted cash (99) (59) 80 Cash, cash equivalents and restricted cash at beginning of year 195 254 174 Cash, cash equivalents and restricted cash at end of year \$ 96 195 254 SUPPLEMENTAL DISCLOSURES OF CASH FLOW INFORMATION Cash paid for interest (net of amount capitalized) \$ 580 561 520 | Purchases of securities in special use funds | | (2,565) | | (2,854) | | (2,402) |
| CASH FLOWS FROM FINANCING ACTIVITIES Issuances of long-term debt, including premiums and discounts 2,952 2,493 1,742 Retirements of long-term debt (1,427) (95) (1,591) Net change in commercial paper 44 226 (431) Repayments of other short-term debt - (250) Capital contributions from NEE 1,900 250 1,785 Dividends to NEE (2,210) (2,200) (500) Other - net (42) (44) (31) Net cash provided by financing activities 1,217 630 724 Net increase (decrease) in cash, cash equivalents and restricted cash (99) (59) 80 Cash, cash equivalents and restricted cash at beginning of year 195 254 174 Cash, cash equivalents and restricted cash at end of year \$96 195 254 SUPPLEMENTAL DISCLOSURES OF CASH FLOW INFORMATION Cash paid for interest (net of amount capitalized) \$580 561 520 Cash paid for income taxes - net \$126 544 415 SUPPLEMENTAL SCHEDULE OF NONCASH INVESTING AND FINANCING ACTIVITIES Accrued property additions \$592 680 \$549 | Other - net | | 64 | | 10 | | 239 |
| Issuances of long-term debt, including premiums and discounts 2,952 2,493 1,742 Retirements of long-term debt (1,427) (95) (1,591) Net change in commercial paper 44 226 (431) Repayments of other short-term debt — — — (250) Capital contributions from NEE 1,900 250 1,785 Dividends to NEE (2,210) (2,200) (500) Other - net (42) (44) (31) Net cash provided by financing activities 1,217 630 724 Net increase (decrease) in cash, cash equivalents and restricted cash (99) (59) 80 Cash, cash equivalents and restricted cash at beginning of year 195 254 174 Cash, cash equivalents and restricted cash at end of year \$ 96 195 254 SUPPLEMENTAL DISCLOSURES OF CASH FLOW INFORMATION Cash paid for interest (net of amount capitalized) \$ 580 \$ 561 \$ 520 Cash paid for income taxes - net \$ 126 544 \$ 415 SUPPLEMENTAL SCHEDULE OF NONCASH INVESTING AND FINANCING ACTIVITIES< | Net cash used in investing activities | | (6,697) | | (5,870) | | (5,066) |
| Retirements of long-term debt (1,427) (95) (1,591) Net change in commercial paper 44 226 (431) Repayments of other short-term debt — — — (250) Capital contributions from NEE 1,900 250 1,785 Dividends to NEE (2,210) (2,200) (500) Other - net (42) (44) (31) Net cash provided by financing activities 1,217 630 724 Net increase (decrease) in cash, cash equivalents and restricted cash (99) (59) 80 Cash, cash equivalents and restricted cash at beginning of year 195 254 174 Cash, cash equivalents and restricted cash at end of year 96 195 254 SUPPLEMENTAL DISCLOSURES OF CASH FLOW INFORMATION 350 561 520 Cash paid for interest (net of amount capitalized) \$580 561 520 Cash paid for income taxes - net \$126 544 415 SUPPLEMENTAL SCHEDULE OF NONCASH INVESTING AND FINANCING ACTIVITIES 592 680 549 | CASH FLOWS FROM FINANCING ACTIVITIES | | | | | | |
| Net change in commercial paper 44 226 (431) Repayments of other short-term debt — — — (250) Capital contributions from NEE 1,900 250 1,785 Dividends to NEE (2,210) (2,200) (500) Other - net (42) (44) (31) Net cash provided by financing activities 1,217 630 724 Net increase (decrease) in cash, cash equivalents and restricted cash (99) (59) 80 Cash, cash equivalents and restricted cash at beginning of year 195 254 174 Cash, cash equivalents and restricted cash at end of year \$ 96 195 \$ 254 SUPPLEMENTAL DISCLOSURES OF CASH FLOW INFORMATION Cash paid for interest (net of amount capitalized) \$ 580 561 520 Cash paid for income taxes - net \$ 126 544 415 SUPPLEMENTAL SCHEDULE OF NONCASH INVESTING AND FINANCING ACTIVITIES 592 680 549 | Issuances of long-term debt, including premiums and discounts | | 2,952 | | 2,493 | | 1,742 |
| Net change in commercial paper 44 226 (431) Repayments of other short-term debt — — — (250) Capital contributions from NEE 1,900 250 1,785 Dividends to NEE (2,210) (2,200) (500) Other - net (42) (44) (31) Net cash provided by financing activities 1,217 630 724 Net increase (decrease) in cash, cash equivalents and restricted cash (99) (59) 80 Cash, cash equivalents and restricted cash at beginning of year 195 254 174 Cash, cash equivalents and restricted cash at end of year \$ 96 195 \$ 254 SUPPLEMENTAL DISCLOSURES OF CASH FLOW INFORMATION Cash paid for interest (net of amount capitalized) \$ 580 561 520 Cash paid for income taxes - net \$ 126 544 415 SUPPLEMENTAL SCHEDULE OF NONCASH INVESTING AND FINANCING ACTIVITIES 592 680 549 | Retirements of long-term debt | | (1,427) | | (95) | | (1,591) |
| Repayments of other short-term debt — — (250) Capital contributions from NEE 1,900 250 1,785 Dividends to NEE (2,210) (2,200) (500) Other - net (42) (44) (31) Net cash provided by financing activities 1,217 630 724 Net increase (decrease) in cash, cash equivalents and restricted cash (99) (59) 80 Cash, cash equivalents and restricted cash at beginning of year 195 254 174 Cash, cash equivalents and restricted cash at end of year \$ 96 195 254 SUPPLEMENTAL DISCLOSURES OF CASH FLOW INFORMATION 580 561 520 Cash paid for interest (net of amount capitalized) \$ 580 561 520 Cash paid for income taxes - net \$ 126 544 415 SUPPLEMENTAL SCHEDULE OF NONCASH INVESTING AND FINANCING ACTIVITIES 592 680 549 | | | | | 226 | | (431) |
| Capital contributions from NEE 1,900 250 1,785 Dividends to NEE (2,210) (2,200) (500) Other - net (42) (44) (31) Net cash provided by financing activities 1,217 630 724 Net increase (decrease) in cash, cash equivalents and restricted cash (99) (59) 80 Cash, cash equivalents and restricted cash at beginning of year 195 254 174 Cash, cash equivalents and restricted cash at end of year \$ 96 195 \$ 254 SUPPLEMENTAL DISCLOSURES OF CASH FLOW INFORMATION Total paid for interest (net of amount capitalized) \$ 580 561 \$ 520 Cash paid for income taxes - net \$ 126 544 \$ 415 SUPPLEMENTAL SCHEDULE OF NONCASH INVESTING AND FINANCING ACTIVITIES \$ 592 680 \$ 549 Accrued property additions \$ 592 680 \$ 549 | Repayments of other short-term debt | | _ | | _ | | (250) |
| Dividends to NEE | | | 1,900 | | 250 | | |
| Other - net (42) (44) (31) Net cash provided by financing activities 1,217 630 724 Net increase (decrease) in cash, cash equivalents and restricted cash (99) (59) 80 Cash, cash equivalents and restricted cash at beginning of year 195 254 174 Cash, cash equivalents and restricted cash at end of year \$ 96 195 \$ 254 SUPPLEMENTAL DISCLOSURES OF CASH FLOW INFORMATION Cash paid for interest (net of amount capitalized) \$ 580 561 520 Cash paid for income taxes - net \$ 126 544 415 SUPPLEMENTAL SCHEDULE OF NONCASH INVESTING AND FINANCING ACTIVITIES 680 549 Accrued property additions \$ 592 680 549 | · | | (2,210) | | (2,200) | | (500) |
| Net cash provided by financing activities 1,217 630 724 Net increase (decrease) in cash, cash equivalents and restricted cash Cash, cash equivalents and restricted cash at beginning of year Cash, cash equivalents and restricted cash at end of year SUPPLEMENTAL DISCLOSURES OF CASH FLOW INFORMATION Cash paid for interest (net of amount capitalized) Cash paid for income taxes - net SUPPLEMENTAL SCHEDULE OF NONCASH INVESTING AND FINANCING ACTIVITIES Accrued property additions 1,217 630 724 195 254 174 254 175 254 175 254 195 \$ 561 \$ 520 268 549 \$ 561 \$ 520 275 540 \$ 549 | Other - net | | | | , , , | | ` ′ |
| Net increase (decrease) in cash, cash equivalents and restricted cash Cash, cash equivalents and restricted cash at beginning of year Cash, cash equivalents and restricted cash at end of year SUPPLEMENTAL DISCLOSURES OF CASH FLOW INFORMATION Cash paid for interest (net of amount capitalized) Cash paid for income taxes - net SUPPLEMENTAL SCHEDULE OF NONCASH INVESTING AND FINANCING ACTIVITIES Accrued property additions (59) (59) 80 50 50 \$ \$ \$ \$ \$ \$ \$ \$ \$ \$ \$ \$ \$ | Net cash provided by financing activities | | , , | | () | | |
| Cash, cash equivalents and restricted cash at beginning of year Cash, cash equivalents and restricted cash at end of year SUPPLEMENTAL DISCLOSURES OF CASH FLOW INFORMATION Cash paid for interest (net of amount capitalized) Cash paid for income taxes - net SUPPLEMENTAL SCHEDULE OF NONCASH INVESTING AND FINANCING ACTIVITIES Accrued property additions 195 254 174 174 175 \$ 580 \$ 561 \$ 520 \$ 415 | . , , | | (99) | | (59) | | 80 |
| Cash, cash equivalents and restricted cash at end of year SUPPLEMENTAL DISCLOSURES OF CASH FLOW INFORMATION Cash paid for interest (net of amount capitalized) Cash paid for income taxes - net SUPPLEMENTAL SCHEDULE OF NONCASH INVESTING AND FINANCING ACTIVITIES Accrued property additions \$ 96 \$ 195 \$ 254 \$ 254 | , | | , , | | 254 | | 174 |
| SUPPLEMENTAL DISCLOSURES OF CASH FLOW INFORMATION Cash paid for interest (net of amount capitalized) \$ 580 \$ 561 \$ 520 Cash paid for income taxes - net \$ 126 \$ 544 \$ 415 SUPPLEMENTAL SCHEDULE OF NONCASH INVESTING AND FINANCING ACTIVITIES Accrued property additions \$ 592 \$ 680 \$ 549 | | \$ | 96 | \$ | 195 | \$ | 254 |
| Cash paid for income taxes - net \$ 126 \$ 544 \$ 415 SUPPLEMENTAL SCHEDULE OF NONCASH INVESTING AND FINANCING ACTIVITIES Accrued property additions \$ 592 \$ 680 \$ 549 | • | | | | | | |
| Cash paid for income taxes - net \$ 126 \$ 544 \$ 415 SUPPLEMENTAL SCHEDULE OF NONCASH INVESTING AND FINANCING ACTIVITIES Accrued property additions \$ 592 \$ 680 \$ 549 | Cash paid for interest (net of amount capitalized) | \$ | 580 | \$ | 561 | \$ | 520 |
| SUPPLEMENTAL SCHEDULE OF NONCASH INVESTING AND FINANCING ACTIVITIES Accrued property additions \$ 592 \$ 680 \$ 549 | , , | | | \$ | | , | |
| | SUPPLEMENTAL SCHEDULE OF NONCASH INVESTING AND FINANCING | • | | • | 311 | * | |
| NEE's noncash contribution of a consolidated subsidiary - net \$ — \$ 526 | Accrued property additions | \$ | 592 | \$ | 680 | \$ | 549 |
| | NEE's noncash contribution of a consolidated subsidiary - net | \$ | _ | \$ | _ | \$ | 526 |

FLORIDA POWER & LIGHT COMPANY CONSOLIDATED STATEMENTS OF COMMON SHAREHOLDER'S EQUITY (millions)

| | Common Stock | Additional Paid-In Capital | Retained Earnings | SI | Common hareholder's Equity |
|---|---------------------|-------------------------------|----------------------|----|----------------------------------|
| Balances, December 31, 2017 | \$ 1,373 | \$ 8,291 | \$ 7,376 | \$ | 17,040 |
| Net income | _ | _ | 2,171 | | |
| Capital contributions from NEE | _ | 1,785 | _ | | |
| Dividends to NEE | _ | _ | (500) | | |
| NEE's contribution of a consolidated subsidiary | _ | 526 | _ | | |
| Other | | (1) | (7) | | |
| Balances, December 31, 2018 | 1,373 | 10,601 | 9,040 | \$ | 21,014 |
| Net income | _ | _ | 2,334 | | |
| Capital contributions from NEE | _ | 250 | _ | | |
| Dividends to NEE | _ | | (2,200) | | |
| Balances, December 31, 2019 | 1,373 | 10,851 | 9,174 | \$ | 21,398 |
| Net income | _ | _ | 2,650 | | |
| Capital contributions from NEE | _ | 1,900 | _ | | |
| Dividends to NEE | _ | _ | (2,210) | | |
| Other | _ | 2 | _ | | |
| Balances, December 31, 2020 | \$ 1,373 | \$ 12,753 | \$ 9,614 | \$ | 23,740 |

NEXTERA ENERGY, INC. AND FLORIDA POWER & LIGHT COMPANY NOTES TO CONSOLIDATED FINANCIAL STATEMENTS Years Ended December 31, 2020, 2019 and 2018

1. Summary of Significant Accounting and Reporting Policies

Basis of Presentation - The operations of NextEra Energy, Inc. (NEE) are conducted primarily through Florida Power & Light Company (FPL), a wholly owned subsidiary, and NextEra Energy Resources, LLC (NextEra Energy Resources) and NextEra Energy Transmission, LLC (NEET) (collectively, NEER), wholly owned indirect subsidiaries that are combined for segment reporting purposes. On January 1, 2021, FPL and Gulf Power Company (Gulf Power) merged, with FPL as the surviving entity. However, FPL will continue to be regulated as two separate ratemaking entities in the former service areas of FPL and Gulf Power until the FPSC approves consolidation of the FPL and Gulf Power rates and tariffs (see Rate Regulation - FPL 2021 Base Rate Proceeding below). FPL and Gulf Power will continue to be separate operating segments of NEE as well as FPL, through 2021. FPL's principal business is a rate-regulated electric utility which supplies electric service to more than 5.6 million customer accounts throughout most of the east and lower west coasts of Florida and eight counties throughout northwest Florida. NEER invests in independent power projects through both controlled and consolidated entities and noncontrolling ownership interests in joint ventures. NEER participates in natural gas, natural gas liquids and oil production primarily through operating and non-operating ownership interests and in pipeline infrastructure through either wholly owned subsidiaries or noncontrolling or joint venture interests. NEER also invests in rate-regulated transmission facilities and transmission lines that connect its electric generation facilities to the electric grid through controlled and consolidated entities.

The consolidated financial statements of NEE and FPL include the accounts of their respective controlled subsidiaries. They also include NEE's and FPL's share of the undivided interest in certain assets, liabilities, revenues and expenses. Amounts representing NEE's interest in entities it does not control, but over which it exercises significant influence, are included in investment in equity method investees; the earnings/losses of these entities is included in equity in earnings (losses) of equity method investees. Intercompany balances and transactions have been eliminated in consolidation. Prior years' share and share-based data have been retrospectively adjusted to reflect the four-for-one stock split of NEE common stock effective October 26, 2020 (2020 stock split). See Note 14 - Earnings Per Share. Certain amounts included in prior years' consolidated financial statements have been reclassified to conform to the current year's presentation. The preparation of financial statements requires the use of estimates and assumptions that affect the reported amounts of assets, liabilities, revenues and expenses and the disclosure of contingent assets and liabilities. Actual results could differ from those estimates.

NEP was formed in 2014 to acquire, manage and own contracted clean energy projects with stable long-term cash flows through a limited partner interest in NextEra Energy Operating Partners, LP (NEP OpCo). NEP owns or has an ownership interest in a portfolio of wind and solar projects and long-term contracted natural gas pipelines. NEP was deconsolidated from NEE for financial reporting purposes in January 2018 as a result of changes made to NEP's governance structure. Subsequent to deconsolidation, NEE owns a noncontrolling interest in NEP and began reflecting its ownership interest in NEP as an equity method investment with its earnings/losses from NEP as equity in earnings (losses) of equity method investees and accounting for NextEra Energy Resources' asset sales to NEP as third-party sales in its consolidated financial statements. NEER continues to operate the projects owned by NEP and provide services to NEP under various related party operations and maintenance, administrative and management services agreements.

In connection with the deconsolidation, NEE recorded an initial investment in NEP of approximately \$4.4 billion based on the fair value of NEP OpCo and NEP common units that were held by subsidiaries of NEE on the deconsolidation date, which investment is included in the investment in equity method investees on NEE's consolidated balance sheets. See Note 8. The fair value was based on the market price of NEP common units as of January 1, 2018, which resulted in NEE recording a gain of approximately \$3.9 billion (\$3.0 billion after tax) for the year ended December 31, 2018.

Operating Revenues - FPL and NEER generate substantially all of NEE's operating revenues, which primarily include revenues from contracts with customers as further discussed in Note 2, as well as, at NEER, derivative and lease transactions. FPL's operating revenues include amounts resulting from base rates, cost recovery clauses (see Rate Regulation below), franchise fees, gross receipts taxes and surcharges related to storms (see Storm Funds, Storm Reserves and Storm Cost Recovery below). Franchise fees and gross receipts taxes are imposed on FPL; however, the Florida Public Service Commission (FPSC) allows FPL to include in the amounts charged to customers the amount of the gross receipts tax for all customers and the franchise fee for those customers located in the jurisdiction that imposes the amount. Accordingly, franchise fees and gross receipts taxes are reported gross in operating revenues and taxes other than income taxes and other in NEE's and FPL's consolidated statements of income and were approximately \$725 million, \$763 million and \$738 million in 2020, 2019 and 2018, respectively. FPL also collects municipal utility taxes which are reported gross in customer receivables and accounts payable on NEE's and FPL's consolidated balance sheets. Certain NEER commodity contracts for the purchase and sale of power that meet the definition of a derivative are recorded at fair value with subsequent changes in fair value recognized as revenue. See Energy Trading below and Note 3.

Rate Regulation - FPL, the most significant of NEE's rate-regulated subsidiaries, is subject to rate regulation by the FPSC and the Federal Energy Regulatory Commission (FERC). Its rates are designed to recover the cost of providing service to its customers including a reasonable rate of return on invested capital. As a result of this cost-based regulation, FPL follows the accounting guidance that allows regulators to create assets and impose liabilities that would not be recorded by non-rate regulated entities. Regulatory assets and liabilities represent probable future revenues that will be recovered from or refunded to customers through the ratemaking process.

NEE's and FPL's regulatory assets and liabilities are as follows:

| | NEE | | | | FPL | | | | | |
|---|--------------|--------|----|-------|-------|--------------|----|-------|--|--|
| | December 31, | | | | | December 31, | | | | |
| | 2020 | | | 2019 | | 2020 | | 2019 | | |
| | | | | (mill | ions) | | | | | |
| Regulatory assets: | | | | | | | | | | |
| Current: | | | | | | | | | | |
| Early retirement of generation facilities | \$ | 36 | \$ | 31 | \$ | 32 | \$ | 27 | | |
| Acquisition of purchased power agreements | | 161 | | 165 | | 161 | | 165 | | |
| Other | | 180 | | 139 | | 42 | | 35 | | |
| Total | \$ | 377 | \$ | 335 | \$ | 235 | \$ | 227 | | |
| Noncurrent: | | | | | | | | | | |
| Early retirement of generation facilities | \$ | 1,438 | \$ | 1,004 | \$ | 932 | \$ | 956 | | |
| Acquisition of purchased power agreements | | 473 | | 634 | | 473 | | 634 | | |
| Other | | 1,801 | | 1,649 | | 991 | | 959 | | |
| Total | \$ | 3,712 | \$ | 3,287 | \$ | 2,396 | \$ | 2,549 | | |
| Regulatory liabilities: | | | | | | | | | | |
| Current: | | | | | | | | | | |
| Deferred clause revenues | \$ | 215 | \$ | 309 | \$ | 197 | \$ | 284 | | |
| Other | | 30 | | 11 | | 9 | | _ | | |
| Total | \$ | 245 | \$ | 320 | \$ | 206 | \$ | 284 | | |
| Noncurrent: | | | | | | | | | | |
| Asset retirement obligation regulatory expense difference | \$ | 3,583 | \$ | 2,826 | \$ | 3,583 | \$ | 2,828 | | |
| Accrued asset removal costs | | 1,206 | | 1,346 | | 1,015 | | 1,157 | | |
| Deferred taxes | | 4,698 | | 4,862 | | 4,237 | | 4,397 | | |
| Other | | 1,248 | | 902 | | 1,217 | | 914 | | |
| Total | \$ | 10,735 | \$ | 9,936 | \$ | 10,052 | \$ | 9,296 | | |

Cost recovery clauses, which are designed to permit full recovery of certain costs and provide a return on certain assets allowed to be recovered through various clauses, include substantially all fuel, purchased power and interchange expense, certain costs associated with the acquisition and retirement of several electric generation facilities, certain construction-related costs for certain of FPL's solar generation facilities, and conservation and certain environmental-related costs. Revenues from cost recovery clauses are recorded when billed; FPL achieves matching of costs and related revenues by deferring the net underrecovery or overrecovery. Any underrecovered costs or overrecovered revenues are collected from or returned to customers in subsequent periods.

At December 31, 2020 and 2019, FPL had regulatory assets, net of amortization, of approximately \$634 million and \$799 million, respectively, (included in current and noncurrent regulatory assets on NEE's and FPL's consolidated balance sheets) related to acquisitions during 2015, 2017 and 2018 associated with three coal-fired electric generation facilities located in Florida with which FPL had long-term purchased power agreements. The majority of these regulatory assets are being amortized over approximately nine years. All three facilities have been retired.

In 2018, FPL early retired three of its generation facilities. As a result of the retirements, FPL reclassified the net book value of these units (approximately \$883 million) from plant in service and other property to current and noncurrent regulatory assets. Recovery of \$736 million of these regulatory assets has been deferred until FPL's base rates are next reset in a general base rate proceeding. The remainder of these regulatory assets are being amortized over 15 years. At December 31, 2020 and 2019, the regulatory assets, net of amortization, totaled approximately \$859 million and \$851 million, respectively, and are included in current and noncurrent regulatory assets on NEE's and FPL's consolidated balance sheets.

In October 2020, as a result of significant damage from the impacts of Hurricane Sally (see Storm Funds, Storm Reserves and Storm Cost Recovery below), Gulf Power accelerated the planned mid-2021 retirement of all coal-fired generation capability at Plant Crist. In November 2020, Gulf Power filed a petition with the FPSC to establish a regulatory asset for the underrecovered investment in Plant Crist and to defer the recovery of the regulatory asset until base rates are reset in the next general base rate proceeding. An FPSC decision is expected in March 2021. At December 31, 2020, the remaining net book value of the coal generating assets totaling approximately \$462 million is reclassified to a noncurrent regulatory asset on NEE's consolidated balance sheet.

If FPL were no longer subject to cost-based rate regulation, the existing regulatory assets and liabilities would be written off unless regulators specify an alternative means of recovery or refund. In addition, the FPSC has the authority to disallow recovery of costs that it considers excessive or imprudently incurred. The continued applicability of regulatory accounting is assessed at each reporting period. Other regulatory assets and liabilities are discussed within various subsections in Note 1 below.

FPL Base Rates Effective January 2017 - In December 2016, the FPSC issued a final order approving a stipulation and settlement between FPL and several intervenors in FPL's base rate proceeding (2016 rate agreement). Key elements of the 2016 rate agreement, which became effective in January 2017, include, among other things, the following:

- New retail base rates and charges were established resulting in the following increases in annualized retail base revenues:
 - \$400 million beginning January 1, 2017;
 - \$211 million beginning January 1, 2018; and
 - \$200 million beginning April 1, 2019 for a new approximately 1,720 megawatts (MW) natural gas-fired combined-cycle unit in Okeechobee County, Florida that achieved commercial operation on March 31, 2019.
- In addition, FPL received base rate increases in 2018 through 2020 associated with the addition of approximately 1,200 MW of new solar generating capacity that became operational during that timeframe.
- FPL's allowed regulatory return on common equity (ROE) is 10.55%, with a range of 9.60% to 11.60%. If FPL's earned regulatory ROE falls below 9.60%, FPL may seek retail base rate relief. If the earned regulatory ROE rises above 11.60%, any party with standing, other than FPL, may seek a review of FPL's retail base rates.
- Subject to certain conditions, FPL may amortize, over the term of the 2016 rate agreement, up to \$1.0 billion of depreciation
 reserve surplus plus the reserve amount that remained under FPL's previous rate agreement (approximately \$250 million),
 provided that in any year of the 2016 rate agreement FPL must amortize at least enough reserve to maintain a 9.60%
 earned regulatory ROE but may not amortize any reserve that would result in an earned regulatory ROE in excess of
 11.60%.
- Future storm restoration costs would be recoverable on an interim basis beginning 60 days from the filing of a cost recovery
 petition, but capped at an amount that could produce a surcharge of no more than \$4 for every 1,000 kilowatt-hour (kWh) of
 usage on residential bills during the first 12 months of cost recovery. Any additional costs would be eligible for recovery in
 subsequent years. If storm restoration costs exceed \$800 million in any given calendar year, FPL may request an increase
 to the \$4 surcharge to recover amounts above \$400 million. See Storm Funds, Storm Reserves and Storm Cost Recovery
 below.

FPL 2021 Base Rate Proceeding - On January 11, 2021, FPL filed a formal notification with the FPSC indicating its intent to initiate a base rate proceeding by submitting a four-year rate plan that would begin in January 2022 replacing the 2016 rate agreement. As Gulf Power legally merged with FPL on January 1, 2021, the notification indicates that the plan will include the total revenue requirements of the combined utility system, reflecting the legal and operational consolidation of Gulf Power into FPL. The notification also states that, based on preliminary estimates, FPL expects to request a general base annual revenue requirement increase of approximately \$1.1 billion effective January 2022 and a subsequent annual increase of approximately \$615 million effective January 2023. The plan is also expected to request authority for a Solar Base Rate Adjustment (SoBRA) mechanism to recover, subject to FPSC review, the revenue requirements of up to 900 MW of solar projects in 2024 and up to 900 MW in 2025. If the full amount of new solar capacity allowed under the proposed SoBRA mechanism were constructed, FPL's preliminary estimate is that it would result in base rate adjustments of approximately \$140 million in 2024 and \$140 million in 2025. The proposed SoBRA mechanism adjustments would be offset, in part, by a reduction in FPL's fuel costs. Under the filling, FPL does not expect to request further adjustments to general base annual revenue requirements to be effective before January 2026. In addition, FPL expects to propose an allowed regulatory ROE midpoint of 11.50%, which includes a 50 basis point incentive for superior performance. FPL expects to file its formal request to initiate a base rate proceeding in March 2021.

Electric Plant, Depreciation and Amortization - The cost of additions to units of property of FPL and NEER is added to electric plant in service and other property. In accordance with regulatory accounting, the cost of FPL's units of utility property retired, less estimated net salvage value, is charged to accumulated depreciation. Maintenance and repairs of property as well as replacements and renewals of items determined to be less than units of utility property are charged to other operations and maintenance (O&M) expenses. The American Recovery and Reinvestment Act of 2009, as amended (Recovery Act), provided for an option to elect a cash grant (convertible investment tax credits (ITCs)) for certain renewable energy property (renewable property). Convertible ITCs are recorded as a reduction in property, plant and equipment on NEE's and FPL's consolidated balance sheets and are amortized as a reduction to depreciation and amortization expense over the estimated life of the related

property. At December 31, 2020 and 2019, convertible ITCs, net of amortization, were approximately \$791 million (\$122 million at FPL) and \$824 million (\$128 million at FPL). At December 31, 2020 and 2019, approximately \$10 million and \$10 million, respectively, of such convertible ITCs are included primarily in other receivables on NEE's consolidated balance sheets.

Depreciation of FPL's electric property is provided on a straight-line basis, primarily over its average remaining useful life. FPL includes in depreciation expense a provision for fossil and solar plant dismantlement, interim asset removal costs, accretion related to asset retirement obligations (see Decommissioning of Nuclear Plants, Dismantlement of Plants and Other Accrued Asset Removal Costs below), storm recovery amortization and amortization of pre-construction costs associated with planned nuclear units recovered through a cost recovery clause. For substantially all of FPL's property, depreciation studies are typically performed and filed with the FPSC every four years. As part of FPL's 2016 rate agreement, the FPSC approved new depreciation rates which became effective January 1, 2017 and which will remain in effect until FPL's base rates are next reset in a general base rate proceeding. Reserve amortization is recorded as a reduction to (or when reversed as an increase to) accrued asset removal costs which is reflected in noncurrent regulatory liabilities on NEE's and FPL's consolidated balance sheets. FPL used available reserve amortization to offset all of the storm restoration costs that were expensed for Hurricane Dorian, Hurricane Isaias and Tropical Storm Eta. See Storm Funds, Storm Reserves and Storm Cost Recovery below. FPL files a twelve-month forecast with the FPSC each year which contains a regulatory ROE intended to be earned based on the best information FPL has at that time assuming normal weather. This forecast establishes a fixed targeted regulatory ROE. In order to earn the targeted regulatory ROE in each reporting period under the 2016 rate agreement, reserve amortization is calculated using a trailing thirteen-month average of retail rate base and capital structure in conjunction with the trailing twelve months regulatory retail base net operating income, which primarily includes the retail base portion of base and other revenues, net of O&M, depreciation and amortization, interest and tax expenses. In general, the net impact of these income statement line items is adjusted, in part, by reserve amortization or its reversal to earn the targeted regulatory ROE.

NEER's electric plant in service and other property less salvage value, if any, are depreciated primarily using the straight-line method over their estimated useful lives. NEER reviews the estimated useful lives of its fixed assets on an ongoing basis. NEER's oil and gas production assets are accounted for under the successful efforts method. Depletion expenses for the acquisition of reserve rights and development costs are recognized using the unit of production method.

Nuclear Fuel - FPL and NEER have several contracts for the supply of uranium and the conversion, enrichment and fabrication of nuclear fuel. See Note 15 - Contracts. FPL's and NEER's nuclear fuel costs are charged to fuel expense on a unit of production method.

Construction Activity - Allowance for funds used during construction (AFUDC) is a noncash item which represents the allowed cost of capital, including an ROE, used to finance construction projects. FPL records the portion of AFUDC attributable to borrowed funds as a reduction of interest expense and the remainder as other income. FPSC rules limit the recording of AFUDC to projects that have an estimated cost in excess of 0.5% of a utility's plant in service balance and require more than one year to complete. FPSC rules allow construction projects below the 0.5% threshold as a component of rate base.

FPL's construction work in progress includes construction materials, progress payments on major equipment contracts, engineering costs, AFUDC and other costs directly associated with the construction of various projects. Upon completion of the projects, these costs are transferred to electric utility plant in service and other property. Capitalized costs associated with construction activities are charged to O&M expenses when recoverability is no longer probable.

NEER capitalizes project development costs once it is probable that such costs will be realized through the ultimate construction of the related asset or sale of development rights. At December 31, 2020 and 2019, NEER's capitalized development costs totaled approximately \$571 million and \$651 million, respectively, which are included in noncurrent other assets on NEE's consolidated balance sheets. These costs include land rights and other third-party costs directly associated with the development of a new project. Upon commencement of construction, these costs either are transferred to construction work in progress or remain in other assets, depending upon the nature of the cost. Capitalized development costs are charged to O&M expenses when it is probable that these costs will not be realized.

NEER's construction work in progress includes construction materials, progress payments on major equipment contracts, third-party engineering costs, capitalized interest and other costs directly associated with the construction and development of various projects. Interest expense allocated from NextEra Energy Capital Holdings, Inc. (NEECH) to NEER is based on a deemed capital structure of 70% debt and differential membership interests sold by NextEra Energy Resources' subsidiaries. Upon commencement of project operation, costs associated with construction work in progress are transferred to electric plant in service and other property. In 2019, NEER determined it was no longer moving forward with the construction of a 220 MW wind facility due to unresolved permitting issues. NEE recorded charges of approximately \$72 million (\$54 million after tax), which are included in taxes other than income taxes and other - net in NEE's consolidated statements of income for the year ended December 31, 2019, primarily related to the write-off of capitalized construction costs.

Asset Retirement Obligations - NEE and FPL each account for asset retirement obligations and conditional asset retirement obligations (collectively, AROs) under accounting guidance that requires a liability for the fair value of an ARO to be recognized in

the period in which it is incurred if it can be reasonably estimated, with the offsetting associated asset retirement costs capitalized as part of the carrying amount of the long-lived assets. NEE's AROs relate primarily to decommissioning obligations of FPL's and NEER's nuclear units and to obligations for the dismantlement of certain of NEER's wind and solar facilities. See Decommissioning of Nuclear Plants, Dismantlement of Plants and Other Accrued Asset Removal Costs below and Note 11.

For NEE's rate-regulated operations, including FPL, the asset retirement cost is subsequently allocated to a regulatory liability or regulatory asset using a systematic and rational method over the asset's estimated useful life. Changes in the ARO resulting from the passage of time are recognized as an increase in the carrying amount of the ARO and a decrease in the regulatory liability or regulatory asset. Changes resulting from revisions to the timing or amount of the original estimate of cash flows are recognized as an increase or a decrease in the ARO and asset retirement cost, or regulatory liability when asset retirement cost is depleted.

For NEE's non-rate regulated operations, the asset retirement cost is subsequently allocated to expense using a systematic and rational method over the asset's estimated useful life. Changes in the ARO resulting from the passage of time are recognized as an increase in the carrying amount of the liability and as accretion expense, which is included in depreciation and amortization expense in NEE's consolidated statements of income. Changes resulting from revisions to the timing or amount of the original estimate of cash flows are recognized as an increase or a decrease in the asset retirement cost, or income when asset retirement cost is depleted.

Decommissioning of Nuclear Plants, Dismantlement of Plants and Other Accrued Asset Removal Costs - For ratemaking purposes, FPL accrues for the cost of end of life retirement and disposal of its nuclear, fossil and solar plants over the expected service life of each unit based on nuclear decommissioning and fossil and solar dismantlement studies periodically filed with the FPSC. In addition, FPL accrues for interim removal costs over the life of the related assets based on depreciation studies approved by the FPSC. As approved by the FPSC, FPL previously suspended its annual decommissioning accrual. Any differences between expense recognized for financial reporting purposes and the amount recovered through rates are reported as a regulatory liability in accordance with regulatory accounting. See Rate Regulation, Electric Plant, Depreciation and Amortization, and Asset Retirement Obligations above and Note 11.

Nuclear decommissioning studies are performed at least every five years and are submitted to the FPSC for approval. FPL filed updated nuclear decommissioning studies with the FPSC in December 2020. These studies reflect, among other things, the expiration dates of the operating licenses for FPL's nuclear units at the time of the studies. The 2020 studies provide for the dismantlement of Turkey Point Units Nos. 3 and 4 following the end of plant operation with decommissioning activities commencing in 2052 and 2053, respectively, and provide for St. Lucie Unit No. 1 to be mothballed beginning in 2036 with decommissioning activities to be integrated with the dismantlement of St. Lucie Unit No. 2 in 2043. These studies also assume that FPL will be storing spent fuel on site pending removal to a United States (U.S.) government facility. FPL's portion of the ultimate costs of decommissioning its four nuclear units, including costs associated with spent fuel storage above what is expected to be refunded by the U.S. Department of Energy (DOE) under a spent fuel settlement agreement, is estimated to be approximately \$7.0 billion, or \$2.5 billion expressed in 2020 dollars.

Restricted funds for the payment of future expenditures to decommission FPL's nuclear units are included in nuclear decommissioning reserve funds, which are included in special use funds on NEE's and FPL's consolidated balance sheets. Marketable securities held in the decommissioning funds are primarily carried at fair value. See Note 4. Fund earnings, consisting of dividends, interest and realized gains and losses, net of taxes, are reinvested in the funds. Fund earnings, as well as any changes in unrealized gains and losses and estimated credit losses on debt securities, are not recognized in income and are reflected as a corresponding offset in the related regulatory asset or liability accounts. FPL does not currently make contributions to the decommissioning funds, other than the reinvestment of fund earnings. During 2020, 2019 and 2018 fund earnings on decommissioning funds were approximately \$132 million, \$125 million and \$94 million, respectively. The tax effects of amounts not yet recognized for tax purposes are included in deferred income taxes.

Fossil and solar plant dismantlement studies are typically performed at least every four years and are submitted to the FPSC for approval. As part of the 2016 rate agreement, the FPSC approved an annual expense of \$26 million based on FPL's 2016 fossil and solar dismantlement studies, which became effective January 1, 2017, and is recorded in depreciation and amortization expense in NEE's and FPL's consolidated statements of income, and which will remain in effect until FPL's base rates are next reset in a general base rate proceeding. At December 31, 2020, FPL's portion of the ultimate cost to dismantle its fossil and solar units is approximately \$1.2 billion, or \$541 million expressed in 2020 dollars.

NEER's AROs primarily include nuclear decommissioning liabilities for Seabrook Station (Seabrook), Duane Arnold Energy Center (Duane Arnold) and Point Beach Nuclear Power Plant (Point Beach) and dismantlement liabilities for its wind and solar facilities. The liabilities are being accreted using the interest method through the date decommissioning or dismantlement activities are expected to be complete. See Note 11. At December 31, 2020 and 2019, NEER's ARO was approximately \$1,232 million and \$1,097 million, respectively, and was primarily determined using various internal and external data and applying a probability percentage to a variety of scenarios regarding the life of the plant and timing of decommissioning or dismantlement. NEER's portion of the ultimate cost of decommissioning its nuclear plants, including costs associated with spent fuel storage

above what is expected to be refunded by the DOE under a spent fuel settlement agreement, is estimated to be approximately \$9.5 billion, or \$2.1 billion expressed in 2020 dollars. The ultimate cost to dismantle NEER's wind and solar facilities is estimated to be approximately \$2.4 billion.

Seabrook files a comprehensive nuclear decommissioning study with the New Hampshire Nuclear Decommissioning Financing Committee (NDFC) every four years; the most recent study was filed in 2019. Seabrook's decommissioning funding plan is also subject to annual review by the NDFC. Currently, there are no ongoing decommissioning funding requirements for Seabrook, Duane Arnold and Point Beach, however, the U.S. Nuclear Regulatory Commission (NRC), and in the case of Seabrook, the NDFC, has the authority to require additional funding in the future. NEER's portion of Seabrook's, Duane Arnold's and Point Beach's restricted funds for the payment of future expenditures to decommission these plants is included in nuclear decommissioning reserve funds, which are included in special use funds on NEE's consolidated balance sheets. Marketable securities held in the decommissioning funds are primarily carried at fair value. See Note 4. Market adjustments for debt securities result in a corresponding adjustment to other comprehensive income (OCI), except for estimated credit losses and unrealized losses on debt securities intended or required to be sold prior to recovery of the amortized cost basis, which are recognized in other - net in NEE's consolidated statements of income. Market adjustments for equity securities are recorded in change in unrealized gains (losses) on equity securities held in NEER's nuclear decommissioning funds - net in NEE's consolidated statements of income. Fund earnings, consisting of dividends, interest and realized gains and losses are recognized in income and are reinvested in the funds. The tax effects of amounts not yet recognized for tax purposes are included in deferred income taxes.

Major Maintenance Costs - FPL expenses costs associated with planned fossil maintenance as incurred. FPL recognizes costs associated with planned major nuclear maintenance in accordance with regulatory treatment. FPL defers nuclear maintenance costs for each nuclear unit's planned outage to a regulatory asset as the costs are incurred and amortizes the costs to O&M expense over the period from the end of the current outage to the end of the next planned outage.

NEER uses the deferral method to account for certain planned major maintenance costs. NEER's major maintenance costs for its nuclear generation units and combustion turbines are capitalized (included in noncurrent other assets on NEE's consolidated balance sheets) and amortized to O&M expenses using the straight-line method over the period from the end of the last outage to the beginning of the next planned outage.

Cash Equivalents - Cash equivalents consist of short-term, highly liquid investments with original maturities of three months or less.

Restricted Cash - At December 31, 2020 and 2019, NEE had approximately \$441 million (\$76 million for FPL) and \$508 million (\$118 million for FPL), respectively, of restricted cash, of which approximately \$374 million (\$58 million for FPL) and \$411 million (\$54 million for FPL), respectively, is included in current other assets and the remaining balance is included in noncurrent other assets on NEE's and FPL's consolidated balance sheets. Restricted cash is primarily related to debt service payments, bond proceeds held for construction at FPL and margin cash collateral requirements. In addition, where offsetting positions exist, restricted cash related to margin cash collateral of \$183 million is netted against derivative assets and \$136 million is netted against derivative liabilities at December 31, 2020 and \$139 million is netted against derivative assets and \$66 million is netted against derivative liabilities at December 31, 2019. See Note 3.

Measurement of Credit Losses on Financial Instruments - Effective January 1, 2020, NEE and FPL adopted an accounting standards update that provides for a new methodology, the current expected credit loss (CECL) model, to account for credit losses for certain financial assets measured at amortized cost. On January 1, 2020, NEE recorded a reduction to retained earnings of approximately \$11 million representing the cumulative effect of adopting the new standards update, which primarily related to the impact of applying the CECL model to NEER's receivables. The impact of adopting the new standards update was not material to FPL. See also Note 4 - Special Use Funds.

Allowance for Doubtful Accounts - FPL maintains an accumulated provision for uncollectible customer accounts receivable that is estimated using a percentage, derived from historical revenue and write-off trends, of the previous four months of revenue, and includes estimates of credit and other losses based on both current events and forecasts. NEER regularly reviews collectibility of its receivables and establishes a provision for losses estimated as a percentage of accounts receivable based on the historical bad debt write-off trends for its retail electricity provider operations, as well as includes estimates for credit and other losses based on both current events and forecasts. When necessary, NEER uses the specific identification method for all other receivables.

Inventory - FPL values materials, supplies and fossil fuel inventory using a weighted-average cost method. NEER's materials, supplies and fossil fuel inventories, which include emissions allowances and renewable energy credits, are carried at the lower of weighted-average cost and net realizable value, unless evidence indicates that the weighted-average cost will be recovered with a normal profit upon sale in the ordinary course of business.

Energy Trading - NEE provides full energy and capacity requirements services primarily to distribution utilities, which include load-following services and various ancillary services, in certain markets and engages in power and fuel marketing and trading activities to optimize the value of electricity and fuel contracts, generation facilities and gas infrastructure assets, as well as to take advantage of projected favorable commodity price movements. Trading contracts that meet the definition of a derivative are accounted for at fair value and realized gains and losses from all trading contracts, including those where physical delivery is required, are recorded net for all periods presented. See Note 3.

Storm Funds, Storm Reserves and Storm Cost Recovery - The storm and property insurance reserve funds (storm funds) provide coverage toward FPL's storm damage costs. Marketable securities held in the storm funds are carried at fair value. See Note 4. Fund earnings, consisting of dividends, interest and realized gains and losses, net of taxes, are reinvested in the funds. Fund earnings, as well as any changes in unrealized gains and losses, are not recognized in income and are reflected as a corresponding adjustment to the storm and property insurance reserves (storm reserves). The tax effects of amounts not yet recognized for tax purposes are included in deferred income taxes. The storm funds are included in special use funds and the storm reserves in noncurrent regulatory liabilities, or in the case of a deficit, in regulatory assets on NEE's and FPL's consolidated balance sheets.

FPL's service area was impacted by Hurricane Dorian in 2019 and by Hurricane Isaias and Tropical Storm Eta in 2020, which resulted in incremental storm restoration costs of approximately \$239 million and a total of approximately \$200 million, respectively. FPL determined that it would not seek recovery of such costs through a storm surcharge from customers and instead recorded such costs as storm restoration costs in NEE's and FPL's consolidated statements of income. FPL used available reserve amortization to offset all such storm restoration costs that were expensed for Hurricane Dorian, Hurricane Isaias and Tropical Storm Eta.

In September 2020, Hurricane Sally made landfall near the Florida panhandle causing damage to much of Gulf Power's service area and approximately 285,000 customers experienced electrical outages. Gulf Power experienced damage to its transmission and distribution systems, as well as certain power generation equipment (see Rate Regulation above). Storm restoration costs eligible for recovery totaled approximately \$206 million. As provided under the terms of Gulf Power's current base rate settlement agreement, in November 2020, Gulf Power filed a petition with the FPSC for interim recovery of the recoverable storm restoration costs through a surcharge. An FPSC decision is expected in March 2021. The accrued storm restoration costs eligible for recovery have been deferred and are recorded as a regulatory asset, primarily noncurrent, on NEE's consolidated balance sheet as of December 31, 2020.

Impairment of Long-Lived Assets - NEE evaluates long-lived assets for impairment when events or changes in circumstances indicate that the carrying amount may not be recoverable. The impairment loss to be recognized is the amount by which the carrying value of the long-lived asset exceeds the asset's fair value. In most instances, the fair value is determined by discounting estimated future cash flows using an appropriate interest rate.

Impairment of Equity Method Investments - NEE evaluates its equity method investments for impairment when events or changes in circumstances indicate that the fair value of the investment is less than the carrying value and the investment may be other-than-temporarily impaired. An impairment loss is required to be recognized if the impairment is deemed to be other than temporary. Investments that are other-than-temporarily impaired are written down to their estimated fair value and cannot subsequently be written back up for increases in estimated fair value. Impairment losses are recorded in equity in earnings (losses) of equity method investees in NEE's consolidated statements of income. See Note 4 - Nonrecurring Fair Value Measurements.

Goodwill and Other Intangible Assets - NEE's goodwill and other intangible assets are as follows:

| | Weighted- Average | | December 31, | | | |
|---|----------------------|------|--------------|------|-------|--|
| | Useful Lives | 2020 | | 2019 | | |
| | (years) | | (milli | ons) | | |
| Goodwill (by reporting unit): | | | | | | |
| FPL segment: | | | | | | |
| Florida City Gas | | \$ | 292 | \$ | 291 | |
| Other | | | 9 | | 9 | |
| NEER segment: | | | | | | |
| Rate-regulated transmission (see Note 6 - Trans Bay Cable, LLC) | | | 614 | | 610 | |
| Gas infrastructure | | | 487 | | 487 | |
| Customer supply and trading | | | 93 | | 93 | |
| Generation assets | | | 60 | | 28 | |
| Corporate and Other: | | | | | | |
| Gulf Power (see Note 6 - Gulf Power Company) | | | 2,688 | | 2,686 | |
| Other | | | 11 | | | |
| Total goodwill | | \$ | 4,254 | \$ | 4,204 | |
| Other intangible assets not subject to amortization, primarily land easements | | \$ | 135 | \$ | 135 | |
| Other intangible assets subject to amortization: | | | | | | |
| Purchased power agreements | 14 | \$ | 453 | \$ | 401 | |
| Other, primarily transportation contracts and customer lists | 17 | | 166 | | 72 | |
| Total | | | 619 | | 473 | |
| Accumulated amortization | | | (61) | | (56) | |
| Total other intangible assets subject to amortization - net | | \$ | 558 | \$ | 417 | |

NEE's, including FPL's, goodwill relates to various acquisitions which were accounted for using the purchase method of accounting. Other intangible assets are primarily included in noncurrent other assets on NEE's consolidated balance sheets. NEE's other intangible assets subject to amortization are amortized, primarily on a straight-line basis, over their estimated useful lives. Amortization expense was approximately \$27 million, \$18 million and \$19 million for the years ended December 31, 2020, 2019 and 2018, respectively, and is expected to be approximately \$32 million, \$17 million, \$16 million, \$18 million and \$17 million for 2021, 2022, 2023, 2024 and 2025, respectively.

Goodwill and other intangible assets not subject to amortization are assessed for impairment at least annually by applying a fair value-based analysis. Other intangible assets subject to amortization are periodically reviewed when impairment indicators are present to assess recoverability from future operations using undiscounted future cash flows.

Pension Plan - NEE records the service cost component of net periodic benefit income to O&M expense and the non-service cost component to other net periodic benefit income in NEE's consolidated statements of income. NEE allocates net periodic pension income to its subsidiaries based on the pensionable earnings of the subsidiaries' employees. Accounting guidance requires recognition of the funded status of the pension plan in the balance sheet, with changes in the funded status recognized in other comprehensive income within shareholders' equity in the year in which the changes occur. Since NEE is the plan sponsor, and its subsidiaries do not have separate rights to the plan assets or direct obligations to their employees, this accounting guidance is reflected at NEE and not allocated to the subsidiaries. The portion of previously unrecognized actuarial gains and losses and prior service costs or credits that are estimated to be allocable to FPL as net periodic (income) cost in future periods and that otherwise would be recorded in accumulated other comprehensive income (AOCI) are classified as regulatory assets and liabilities at NEE in accordance with regulatory treatment.

Stock-Based Compensation - NEE accounts for stock-based payment transactions based on grant-date fair value. Compensation costs for awards with graded vesting are recognized on a straight-line basis over the requisite service period for the entire award. Forfeitures of stock-based awards are recognized as they occur. See Note 14 - Stock-Based Compensation.

Retirement of Long-Term Debt - For NEE's rate-regulated subsidiaries, including FPL, gains and losses that result from differences in reacquisition cost and the net book value of long-term debt which is retired are deferred as a regulatory asset or liability and amortized to interest expense ratably over the remaining life of the original issue, which is consistent with their treatment in the ratemaking process. NEE's non-rate regulated subsidiaries recognize such differences in interest expense at the time of retirement.

Reference Rate Reform - In March 2020, the Financial Accounting Standards Board (FASB) issued an accounting standards update which provides certain options to apply GAAP guidance on contract modifications and hedge accounting as companies transition from the London Inter-Bank Offered Rate (LIBOR) and other interbank offered rates to alternative reference rates that are yet to be determined or finalized. NEE's and FPL's contracts that reference LIBOR or other interbank offered rates mainly relate to debt and derivative instruments. The standards update was effective upon issuance but can be applied prospectively through December 31, 2022. NEE and FPL are currently evaluating whether to apply the options provided by the standards update with regard to their contracts that reference LIBOR or other interbank offered rates as an interest rate benchmark.

Income Taxes - Deferred income taxes are recognized on all significant temporary differences between the financial statement and tax bases of assets and liabilities, and are presented as noncurrent on NEE's and FPL's consolidated balance sheets. In connection with the tax sharing agreement between NEE and certain of its subsidiaries, the income tax provision at each applicable subsidiary reflects the use of the "separate return method," except that tax benefits that could not be used on a separate return basis, but are used on the consolidated tax return, are recorded by the applicable subsidiary that generated the tax benefits. Any remaining consolidated income tax benefits or expenses are recorded at the corporate level. Included in other regulatory assets and other regulatory liabilities on NEE's and FPL's consolidated balance sheets is the revenue equivalent of the difference in deferred income taxes computed under accounting rules, as compared to regulatory accounting rules. The net regulatory liability totaled \$3,949 million (\$3,567 million for FPL) and \$4,141 million (\$3,745 million for FPL) at December 31, 2020 and 2019, respectively, and is being amortized in accordance with the regulatory treatment over the estimated lives of the assets or liabilities for which the deferred tax amount was initially recognized.

Production tax credits (PTCs) are recognized as wind energy is generated and sold based on a per kWh rate prescribed in applicable federal and state statutes and are recorded as a reduction of current income taxes payable, unless limited by tax law in which instance they are recorded as deferred tax assets. NEER recognizes ITCs as a reduction to income tax expense when the related energy property is placed into service. FPL recognizes ITCs as a reduction to income tax expense over the depreciable life of the related energy property. At December 31, 2020 and 2019, FPL's accumulated deferred ITCs were approximately \$729 million and \$412 million, respectively, and are included in noncurrent regulatory liabilities on NEE's and FPL's consolidated balance sheets. NEE and FPL record a deferred income tax benefit created by the convertible ITCs on the difference between the financial statement and tax bases of renewable property. For NEER, this deferred income tax benefit is recorded in income tax expense in the year that the renewable property is placed in service. For FPL, this deferred income tax benefit is offset by a regulatory liability, which is amortized as a reduction of depreciation expense over the approximate lives of the related renewable property in accordance with the regulatory treatment. At December 31, 2020 and 2019, the net deferred income tax benefits associated with FPL's convertible ITCs were approximately \$38 million and \$40 million, respectively, and are included in noncurrent regulatory assets and noncurrent regulatory liabilities on NEE's and FPL's consolidated balance sheets.

A valuation allowance is recorded to reduce the carrying amounts of deferred tax assets when it is more likely than not that such assets will not be realized. NEE recognizes interest income (expense) related to unrecognized tax benefits (liabilities) in interest income and interest expense, respectively, net of the amount deferred at FPL. At FPL, the offset to accrued interest receivable (payable) on income taxes is classified as a regulatory liability (regulatory asset) which will be amortized to income (expense) over a five-year period upon settlement in accordance with regulatory treatment. All tax positions taken by NEE in its income tax returns that are recognized in the financial statements must satisfy a more-likely-than-not threshold. NEE and its subsidiaries file income tax returns in the U.S. federal jurisdiction and various states, the most significant of which is Florida, and certain foreign jurisdictions. Federal tax liabilities, with the exception of certain refund claims, are effectively settled for all years prior to 2017. State and foreign tax liabilities, which have varied statutes of limitations regarding additional assessments, are generally effectively settled for years prior to 2016. At December 31, 2020, NEE had unrecognized tax benefits of approximately \$129 million that, if recognized, could impact the annual effective income tax rate. The amounts of unrecognized tax benefits and related interest accruals may change within the next 12 months; however, NEE and FPL do not expect these changes to have a significant impact on NEE's or FPL's financial statements. See Note 5.

Sales of Differential Membership Interests - Certain subsidiaries of NextEra Energy Resources sold Class B membership interests in entities that have ownership interests in wind and solar facilities, with generating capacity totaling approximately 10,913 MW and 1,377 MW, respectively, at December 31, 2020, to third-party investors. NEE retains a controlling interest in the entities and therefore presents the Class B member interests as noncontrolling interests. Noncontrolling interests represents the portion of net assets in consolidated entities that are not owned by NEE and are reported as a component of equity in NEE's consolidated balance sheet. The third-party investors are allocated earnings, tax attributes and cash flows in accordance with the respective limited liability company agreements. Those economics are allocated primarily to the third-party investors until they receive a targeted return (the flip date) and thereafter to NEE. NEE has the right to call the third-party interests at specified amounts if and when the flip date occurs. NEE has determined the allocation of economics between the controlling party and third-party investor should not follow the respective ownership percentages for each wind and solar project but rather the hypothetical liquidation of book value (HLBV) method based on the governing provisions in each respective limited liability company agreement. Under the HLBV method, the amounts of income and loss attributable to the noncontrolling interest reflects changes in the amount the owners would hypothetically receive at each balance sheet date under the respective liquidation provisions, assuming the net assets of these entities were liquidated at the recorded amounts, after taking into account any capital transactions, such as contributions and distributions, between the entities and the owners. At the point in time that the

third-party investor, in hypothetical liquidation, would achieve its targeted return, NEE attributes the additional hypothetical proceeds to the Class B membership interests based on the call price. A loss attributable to noncontrolling interest on NEE's consolidated statements of income represents earnings attributable to NEE. Additionally, net (income) loss attributable to noncontrolling interests in NEE's consolidated statement of income for the year ended December 31, 2018 includes a benefit to NEE of approximately \$497 million (\$373 million after tax) related to a reduction of differential membership interests as a result of a change in the federal corporate income tax rate effective January 1, 2018.

Redeemable Noncontrolling Interests - Certain subsidiaries of NextEra Energy Resources sold Class B membership interests in entities that have ownership interests in wind facilities to third-party investors. As specified in the respective limited liability company agreements, if, subject to certain contingencies, certain events occur, including, among others, those that would delay construction or cancel any of the underlying projects, an investor has the option to require NEER to return all or part of its investment. As these potential redemptions were outside of NEER's control, these balances were classified as redeemable noncontrolling interests on NEE's consolidated balance sheet as of December 31, 2019. During 2020, certain contingencies were resolved resulting in \$423 million of the December 31, 2019 balance being reclassified to noncontrolling interests.

Variable Interest Entities (VIEs) - An entity is considered to be a VIE when its total equity investment at risk is not sufficient to permit the entity to finance its activities without additional subordinated financial support, or its equity investors, as a group, lack the characteristics of having a controlling financial interest. A reporting company is required to consolidate a VIE as its primary beneficiary when it has both the power to direct the activities of the VIE that most significantly impact the VIE's economic performance, and the obligation to absorb losses or the right to receive benefits from the VIE that could potentially be significant to the VIE. NEE and FPL evaluate whether an entity is a VIE whenever reconsideration events as defined by the accounting guidance occur. See Note 9.

Leases - NEE and FPL determine if an arrangement is a lease at inception. NEE and FPL recognize a right-of-use (ROU) asset and a lease liability for operating and finance leases by recognizing and measuring leases at the commencement date based on the present value of lease payments over the lease term. For sales-type leases, the book value of the leased asset is removed from the balance sheet and a net investment in sales-type lease is recognized based on fixed payments under the contract and the residual value of the asset being leased. NEE and FPL have elected not to apply the recognition requirements to short-term leases and not to separate nonlease components from associated lease components for all classes of underlying assets except for purchased power agreements. ROU assets are included primarily in noncurrent other assets, lease liabilities are included in current and noncurrent other liabilities and net investments in sales-type leases are included in current and noncurrent other assets on NEE's and FPL's consolidated balance sheets. Operating lease expense is included in fuel, purchased power and interchange or O&M expenses, interest and amortization expenses associated with finance leases is included in interest expense and depreciation and amortization expense, respectively, and interest income associated with sales-type leases is included in operating revenues in NEE's and FPL's consolidated statements of income. See Note 10.

Disposal of Businesses/Assets - In February 2020, a subsidiary of NextEra Energy Resources completed the sale of its ownership interest in two solar generation facilities located in Spain with a total generating capacity of 99.8 MW, which resulted in net cash proceeds of approximately €111 million (approximately \$121 million). In connection with the sale, a gain of approximately \$270 million (pretax and after tax) was recorded in NEE's consolidated statements of income for the year ended December 31, 2020 and is included in gains on disposal of businesses/assets - net. The carrying amounts of the major classes of assets related to the facilities that were classified as held for sale, which are included in current other assets on NEE's consolidated balance sheets, were approximately \$440 million at December 31, 2019 and primarily represent property, plant and equipment. Liabilities associated with assets held for sale, which are included in current other liabilities on NEE's consolidated balance sheets, were approximately \$647 million at December 31, 2019 and primarily represent long-term debt and interest rate derivatives.

In 2019, subsidiaries of NextEra Energy Resources completed the sale of ownership interests in three wind generation facilities and three solar generation facilities, including noncontrolling interests in two of the solar facilities, located in the Midwest and West regions of the U.S. with a total net ownership interest in plant capacity (net generating capacity) of 611 MW to a NEP subsidiary for cash proceeds of approximately \$1.0 billion, plus working capital of \$12 million. A NEER affiliate will continue to operate the facilities included in the sale. In connection with the sale, a gain of approximately \$341 million (\$259 million after tax) was recorded in NEE's consolidated statements of income for the year ended December 31, 2019, which is included in gains on disposal of businesses/assets - net, and noncontrolling interests of approximately \$118 million were recorded on NEE's consolidated balance sheet.

In 2018, subsidiaries of NextEra Energy Resources completed the sale of its ownership interests in ten wind generation facilities and one solar generation facility located in the Midwest, South and West regions of the U.S. with a total net generating capacity of 1,388 MW to a subsidiary of NEP for net cash proceeds of approximately \$1.3 billion, after transaction costs and working capital adjustments and NEP's assumption of approximately \$941 million in existing noncontrolling interests related to differential membership investors. In connection with the sale and the related consolidating state income tax effects, a gain of approximately \$36 million (\$32 million after tax) was recorded in NEE's consolidated statements of income for the year ended December 31, 2018 and is included in gains on disposal of businesses/assets - net.

Sale of Noncontrolling Ownership Interests - In December 2020, a subsidiary of NextEra Energy Resources sold a 90% noncontrolling ownership interest, comprised of a 50% ownership interest to a third party and a 40% ownership interest to a NEP subsidiary, in a portfolio of three wind generation facilities and four solar generation facilities in geographically diverse locations throughout the U.S. representing a total net generating capacity of 900 MW. In addition, in December 2020, a subsidiary of NextEra Energy Resources also sold its 100% ownership interest in a 100 MW solar generation facility and a 30 MW battery storage facility (solar-plus-storage facility) under construction in Arizona with an expected in service date in early 2021 to a NEP subsidiary. Total cash proceeds for these two separate transactions totaled approximately \$656 million, subject to working capital and other adjustments. NEER will continue to consolidate the projects for accounting purposes, see Note 9 - NEER. A NEER affiliate will continue to operate the facilities included in the sale. In connection with the 90% sale, noncontrolling interests of approximately \$689 million and a reduction to additional paid-in capital of approximately \$188 million (\$165 million after tax) were recorded on NEE's consolidated balance sheet at December 31, 2020. In connection with the solar-plus-storage facility transaction, approximately \$155 million of cash received was recorded as a contract liability, which is included in current other liabilities on NEE's consolidated balance sheet. If the solar-plus-storage facility achieves commercial operation by June 2021, the contract liability will be reversed and the sale recognized for accounting purposes. Otherwise, NextEra Energy Resources is required to repurchase the facility for approximately \$155 million.

2. Revenue from Contracts with Customers

Revenue is recognized when control of the promised goods or services is transferred to customers at an amount that reflects the consideration to which the entity expects to be entitled in exchange for those goods and services. The promised goods or services in the majority of NEE's contracts with customers is, at FPL, for the delivery of electricity based on tariff rates approved by the FPSC and, at NEER, for the delivery of energy commodities and the availability of electric capacity and electric transmission.

FPL and NEER generate substantially all of NEE's operating revenues, which primarily include revenues from contracts with customers, as well as derivative and lease transactions at NEER. For the vast majority of contracts with customers, NEE believes that the obligation to deliver energy, capacity or transmission is satisfied over time as the customer simultaneously receives and consumes benefits as NEE performs. In 2020, 2019 and 2018, NEE's revenue from contracts with customers was approximately \$17.0 billion (\$11.6 billion at FPL), \$17.5 billion (\$12.1 billion at FPL) and \$15.4 billion (\$11.8 billion at FPL), respectively. NEE's and FPL's receivables are primarily associated with revenues earned from contracts with customers, as well as derivative and lease transactions at NEER, and consist of both billed and unbilled amounts, which are recorded in customer receivables and other receivables on NEE's and FPL's consolidated balance sheets. Receivables represent unconditional rights to consideration and reflect the differences in timing of revenue recognition and cash collections. For substantially all of NEE's and FPL's receivables, regardless of the type of revenue transaction from which the receivable originated, customer and counterparty credit risk is managed in the same manner and the terms and conditions of payment are similar.

FPL - FPL's revenues are derived primarily from tariff-based sales that result from providing electricity to retail customers in Florida with no defined contractual term. Electricity sales to retail customers account for approximately 90% of FPL's 2020 operating revenues, the majority of which are to residential customers. FPL's retail customers receive a bill monthly based on the amount of monthly kWh usage with payment due monthly. For these types of sales, FPL recognizes revenue as electricity is delivered and billed to customers, as well as an estimate for electricity delivered and not yet billed. The billed and unbilled amounts represent the value of electricity delivered to the customer. At December 31, 2020 and 2019, FPL's unbilled revenues amounted to approximately \$392 million and \$389 million, respectively, and are included in customer receivables on NEE's and FPL's consolidated balance sheets. Certain contracts with customers contain a fixed price which primarily relate to certain power purchase agreements with maturity dates through 2041. As of December 31, 2020, FPL expects to record approximately \$415 million of revenues related to the fixed capacity price components of such contracts over the remaining terms of the related contracts as the capacity is provided. These contracts also contain a variable price component for energy usage which FPL recognizes as revenue as the energy is delivered based on rates stipulated in the respective contracts.

NEER - NEER's revenue from contracts with customers is derived primarily from the sale of energy commodities, electric capacity and electric transmission. For these types of sales, NEER recognizes revenue as energy commodities are delivered and as electric capacity and electric transmission are made available, consistent with the amounts billed to customers based on rates stipulated in the respective contracts as well as an accrual for amounts earned but not yet billed. The amounts billed and accrued represent the value of energy or transmission delivered and/or the capacity of energy or transmission available to the customer. Revenues yet to be earned under these contracts, which have maturity dates ranging from 2021 to 2053, will vary based on the volume of energy or transmission delivered and/or available. NEER's customers typically receive bills monthly with payment due within 30 days. Certain contracts with customers contain a fixed price which primarily relate to electric capacity sales associated with independent system operator annual auctions through 2024 and certain power purchase agreements with maturity dates through 2034. As of December 31, 2020, NEER expects to record approximately \$825 million of revenues related to the fixed price components of such contracts over the remaining terms of the related contracts as the capacity is provided.

3. Derivative Instruments

NEE and FPL use derivative instruments (primarily swaps, options, futures and forwards) to manage the physical and financial risks inherent in the purchase and sale of fuel and electricity, as well as interest rate and foreign currency exchange rate risk associated primarily with outstanding and expected future debt issuances and borrowings, and to optimize the value of NEER's power generation and gas infrastructure assets. NEE and FPL do not utilize hedge accounting for their cash flow and fair value hedges.

With respect to commodities related to NEE's competitive energy business, NEER employs risk management procedures to conduct its activities related to optimizing the value of its power generation and gas infrastructure assets, providing full energy and capacity requirements services primarily to distribution utilities, and engaging in power and fuel marketing and trading activities to take advantage of expected future favorable price movements and changes in the expected volatility of prices in the energy markets. These risk management activities involve the use of derivative instruments executed within prescribed limits to manage the risk associated with fluctuating commodity prices. Transactions in derivative instruments are executed on recognized exchanges or via the over-the-counter (OTC) markets, depending on the most favorable credit terms and market execution factors. For NEER's power generation and gas infrastructure assets, derivative instruments are used to hedge all or a portion of the expected output of these assets. These hedges are designed to reduce the effect of adverse changes in the wholesale forward commodity markets associated with NEER's power generation and gas infrastructure assets. With regard to full energy and capacity requirements services, NEER is required to vary the quantity of energy and related services based on the load demands of the customers served. For this type of transaction, derivative instruments are used to hedge the anticipated electricity quantities required to serve these customers and reduce the effect of unfavorable changes in the forward energy markets. Additionally, NEER takes positions in energy markets based on differences between actual forward market levels and management's view of fundamental market conditions, including supply/demand imbalances, changes in traditional flows of energy, changes in short- and long-term weather patterns and anticipated regulatory and legislative outcomes. NEER uses derivative instruments to realize value from these market dislocations, subject to strict risk management limits around market, operational and credit exposure.

Derivative instruments, when required to be marked to market, are recorded on NEE's and FPL's consolidated balance sheets as either an asset or liability measured at fair value. At FPL, substantially all changes in the derivatives' fair value are deferred as a regulatory asset or liability until the contracts are settled, and, upon settlement, any gains or losses are passed through the fuel and purchased power cost recovery clause (fuel clause). For NEE's non-rate regulated operations, predominantly NEER, essentially all changes in the derivatives' fair value for power purchases and sales, fuel sales and trading activities are recognized on a net basis in operating revenues; fuel purchases used in the production of electricity are recognized in fuel, purchased power and interchange expense; and the equity method investees' related activity is recognized in equity in earnings of equity method investees in NEE's consolidated statements of income. Settlement gains and losses are included within the line items in the consolidated statements of income. For commodity derivatives, NEE believes that, where offsetting positions exist at the same location for the same time, the transactions are considered to have been netted and therefore physical delivery has been deemed not to have occurred for financial reporting purposes. Settlements related to derivative instruments are primarily recognized in net cash provided by operating activities in NEE's and FPL's consolidated statements of cash flows.

For interest rate and foreign currency derivative instruments, all changes in the derivatives' fair value, as well as the transaction gain or loss on foreign denominated debt, are recognized in interest expense and the equity method investees' related activity is recognized in equity in earnings (losses) of equity method investees in NEE's consolidated statements of income. In addition, for the years ended December 31, 2020, 2019 and 2018, NEE reclassified from AOCI approximately \$26 million (\$6 million after tax), of which \$23 million was reclassified to gains on disposal of businesses/assets - net (see Note 1 - Disposal of Businesses/Assets) with the balance to interest expense, and \$11 million (\$8 million after tax) and \$3 million (\$2 million after tax) to interest expense, respectively, because it became probable that related future transactions being hedged would not occur. At December 31, 2020, NEE's AOCI included amounts related to discontinued interest rate cash flow hedges with expiration dates through March 2035 and foreign currency cash flow hedges with expiration dates through September 2030. Approximately \$7 million of net losses included in AOCI at December 31, 2020 are expected to be reclassified into earnings within the next 12 months as the principal and/or interest payments are made. Such amounts assume no change in scheduled principal payments.

Fair Value Measurement of Derivative Instruments - The fair value of assets and liabilities are determined using either unadjusted quoted prices in active markets (Level 1) or pricing inputs that are observable (Level 2) whenever that information is available and using unobservable inputs (Level 3) to estimate fair value only when relevant observable inputs are not available. NEE and FPL use several different valuation techniques to measure the fair value of assets and liabilities, relying primarily on the market approach of using prices and other market information for identical and/or comparable assets and liabilities for those assets and liabilities that are measured at fair value on a recurring basis. NEE's and FPL's assessment of the significance of any particular input to the fair value measurement requires judgment and may affect placement within the fair value hierarchy levels. Non-performance risk, including the consideration of a credit valuation adjustment, is also considered in the determination of fair value for all assets and liabilities measured at fair value.

NEE and FPL measure the fair value of commodity contracts using a combination of market and income approaches utilizing prices observed on commodities exchanges and in the OTC markets, or through the use of industry-standard valuation techniques, such as option modeling or discounted cash flows techniques, incorporating both observable and unobservable valuation inputs. The resulting measurements are the best estimate of fair value as represented by the transfer of the asset or liability through an orderly transaction in the marketplace at the measurement date.

Most exchange-traded derivative assets and liabilities are valued directly using unadjusted quoted prices. For exchange-traded derivative assets and liabilities where the principal market is deemed to be inactive based on average daily volumes and open interest, the measurement is established using settlement prices from the exchanges, and therefore considered to be valued using other observable inputs.

NEE, through its subsidiaries, including FPL, also enters into OTC commodity contract derivatives. The majority of these contracts are transacted at liquid trading points, and the prices for these contracts are verified using quoted prices in active markets from exchanges, brokers or pricing services for similar contracts.

NEE, through NEER, also enters into full requirements contracts, which, in most cases, meet the definition of derivatives and are measured at fair value. These contracts typically have one or more inputs that are not observable and are significant to the valuation of the contract. In addition, certain exchange and non-exchange traded derivative options at NEE have one or more significant inputs that are not observable, and are valued using industry-standard option models.

In all cases where NEE and FPL use significant unobservable inputs for the valuation of a commodity contract, consideration is given to the assumptions that market participants would use in valuing the asset or liability. The primary input to the valuation models for commodity contracts is the forward commodity curve for the respective instruments. Other inputs include, but are not limited to, assumptions about market liquidity, volatility, correlation and contract duration as more fully described below in Significant Unobservable Inputs Used in Recurring Fair Value Measurements. In instances where the reference markets are deemed to be inactive or do not have transactions for a similar contract, the derivative assets and liabilities may be valued using significant other observable inputs and potentially significant unobservable inputs. In such instances, the valuation for these contracts is established using techniques including extrapolation from or interpolation between actively traded contracts, or estimated basis adjustments from liquid trading points. NEE and FPL regularly evaluate and validate the inputs used to determine fair value by a number of methods, consisting of various market price verification procedures, including the use of pricing services and multiple broker quotes to support the market price of the various commodities. In all cases where there are assumptions and models used to generate inputs for valuing derivative assets and liabilities, the review and verification of the assumptions, models and changes to the models are undertaken by individuals that are independent of those responsible for estimating fair value.

NEE uses interest rate contracts and foreign currency contracts to mitigate and adjust interest rate and foreign currency exchange exposure related primarily to certain outstanding and expected future debt issuances and borrowings when deemed appropriate based on market conditions or when required by financing agreements. NEE estimates the fair value of these derivatives using an income approach based on a discounted cash flows valuation technique utilizing the net amount of estimated future cash inflows and outflows related to the agreements.

The tables below present NEE's and FPL's gross derivative positions at December 31, 2020 and December 31, 2019, as required by disclosure rules. However, the majority of the underlying contracts are subject to master netting agreements and generally would not be contractually settled on a gross basis. Therefore, the tables below also present the derivative positions on a net basis, which reflect the offsetting of positions of certain transactions within the portfolio, the contractual ability to settle contracts under master netting arrangements and the netting of margin cash collateral, as well as the location of the net derivative position on the consolidated balance sheets.

| December 31, 2020 | | | | | | | | | |
|----------------------------|--|---|--|---|---|---|---|---|--|
| evel 1 | | Level 2 | | Level 3 | | Netting ^(a) | | Total | |
| | | | (r | nillions) | | | | | |
| | | | | | | | | | |
| | | | | | | | | | |
| \$ 919 | \$ | 1,881 | \$ | 1,679 | \$ | (2,325) | \$ | 2,154 | |
| \$ _ | \$ | 81 | \$ | _ | \$ | (41) | | 40 | |
| \$ _ | \$ | 57 | \$ | _ | \$ | (34) | | 23 | |
| | | | | | | | \$ | 2,217 | |
| \$ _ | \$ | 1 | \$ | 2 | \$ | _ | \$ | 3 | |
| | | | | | | | | | |
| | | | | | | | | | |
| \$ 1,004 | \$ | 1,468 | \$ | 305 | \$ | (2,277) | \$ | 500 | |
| \$ _ | \$ | 1,042 | \$ | _ | \$ | (41) | | 1,001 | |
| \$ _ | \$ | 43 | \$ | _ | \$ | (34) | | 9 | |
| | | | | | | | \$ | 1,510 | |
| \$ _ | \$ | _ | \$ | 3 | \$ | _ | \$ | 3 | |
| | | | | | | | | | |
| | | | | | | | \$ | 570 | |
| | | | | | | | | 1,647 | |
| | | | | | | | \$ | 2,217 | |
| | | | | | | | \$ | 311 | |
| | | | | | | | | 1,199 | |
| | | | | | | | \$ | 1,510 | |
| | | | | | | | | | |
| | | | | | | | \$ | 3 | |
| | | | | | | | \$ | 2 | |
| | | | | | | | | 1 | |
| | | | | | | | \$ | 3 | |
| \$ \$ \$ \$ \$ | \$ — \$ — \$ — \$ 1,004 \$ — \$ — | \$ 919 \$ \$ — \$ \$ — \$ \$ — \$ \$ — \$ | \$ 919 \$ 1,881 \$ — \$ 81 \$ — \$ 57 \$ — \$ 1 | Level 1 Level 2 \$ 919 \$ 1,881 \$ \$ - \$ 81 \$ \$ - \$ 57 \$ \$ - \$ 1,004 \$ 1,468 \$ \$ - \$ 1,042 \$ \$ - \$ 43 \$ | Level 1 Level 2 Level 3 \$ 919 \$ 1,881 \$ 1,679 \$ - \$ 81 \$ - \$ - \$ 57 \$ - \$ - \$ 1 \$ 2 \$ 1,004 \$ 1,468 \$ 305 \$ - \$ 1,042 \$ - \$ - \$ 43 \$ - | \$ 919 \$ 1,881 \$ 1,679 \$ \$ - \$ 81 \$ - \$ \$ \$ 57 \$ - \$ \$ \$ \$ \$ \$ \$ \$ \$ \$ \$ \$ \$ \$ \$ \$ \$ | Level 1 Level 2 Level 3 Netting ^(a) \$ 919 1,881 1,679 (2,325) \$ \$ 81 \$ (41) \$ \$ 57 \$ (34) \$ \$ 1 2 \$ 1,004 \$ 1,468 \$ 305 \$ (2,277) \$ \$ 1,042 \$ (41) \$ \$ 43 \$ (34) | Level 1 Level 2 Level 3 Netting(a) \$ 919 \$ 1,881 \$ 1,679 \$ (2,325) \$ \$ \$ - \$ 81 \$ - \$ (41) \$ - \$ (34) \$ - \$ 1 \$ 2 \$ - \$ \$ \$ 1,004 \$ 1,468 \$ 305 \$ (2,277) \$ \$ (41) \$ - \$ 1,042 \$ - \$ (41) \$ \$ \$ - \$ 3 \$ - \$ (34) \$ \$ \$ - \$ 3 \$ - \$ \$ \$ \$ | |

⁽a) Includes the effect of the contractual ability to settle contracts under master netting arrangements and the netting of margin cash collateral payments and receipts. NEE and FPL also have contract settlement receivable and payable balances that are subject to the master netting arrangements but are not offset within the consolidated balance sheets and are recorded in customer receivables - net and accounts payable, respectively.

⁽b) Reflects the netting of approximately \$184 million in margin cash collateral received from counterparties.

⁽c) Reflects the netting of approximately \$136 million in margin cash collateral paid to counterparties.

Docombor 31, 2010

| | | December 31, 2019 | | | | | | | | | |
|--|----|-------------------|----|---------|------|---------|------------------------|---------|----|-------|--|
| | L | evel 1 | | Level 2 | | Level 3 | Netting ^(a) | | | Total | |
| | | | | (mill | ions |) | | | | | |
| Assets: | | | | | | | | | | | |
| NEE: | | | | | | | | | | | |
| Commodity contracts | \$ | 1,229 | \$ | 2,082 | \$ | 1,739 | \$ | (2,700) | \$ | 2,350 | |
| Interest rate contracts | \$ | _ | \$ | 24 | \$ | 2 | \$ | (17) | | 9 | |
| Foreign currency contracts | \$ | _ | \$ | 26 | \$ | _ | \$ | 1 | | 27 | |
| Total derivative assets | | | | | | | | | \$ | 2,386 | |
| FPL - commodity contracts | \$ | _ | \$ | 3 | \$ | 1 | \$ | (1) | \$ | 3 | |
| Liabilities: | | | | | | | | | | | |
| NEE: | | | | | | | | | | | |
| Commodity contracts | \$ | 1,365 | \$ | 1,446 | \$ | 390 | \$ | (2,625) | \$ | 576 | |
| Interest rate contracts | \$ | _ | \$ | 598 | \$ | 144 | \$ | (17) | | 725 | |
| Foreign currency contracts | \$ | _ | \$ | 38 | \$ | _ | \$ | 1 | | 39 | |
| Total derivative liabilities | | | | | | | | | \$ | 1,340 | |
| FPL - commodity contracts | \$ | _ | \$ | 5 | \$ | 9 | \$ | (1) | \$ | 13 | |
| Net fair value by NEE balance sheet line item: | | | | | | | | | | | |
| Current derivative assets ^(b) | | | | | | | | | \$ | 762 | |
| Noncurrent derivative assets ^(c) | | | | | | | | | | 1,624 | |
| Total derivative assets | | | | | | | | | \$ | 2,386 | |
| Current derivative liabilities ^(d) | | | | | | | | | \$ | 344 | |
| Current other liabilities ^(e) | | | | | | | | | | 133 | |
| Noncurrent derivative liabilities | | | | | | | | | | 863 | |
| Total derivative liabilities | | | | | | | | | \$ | 1,340 | |
| Net fair value by FPL balance sheet line item: | | | | | | | | | | | |
| Current other assets | | | | | | | | | \$ | 3 | |
| Current other liabilities | | | | | | | | | \$ | 12 | |
| Noncurrent other liabilities | | | | | | | | | | 1 | |
| Total derivative liabilities | | | | | | | | | \$ | 13 | |

⁽a) Includes the effect of the contractual ability to settle contracts under master netting arrangements and the netting of margin cash collateral payments and receipts. NEE and FPL also have contract settlement receivable and payable balances that are subject to the master netting arrangements but are not offset within the consolidated balance sheets and are recorded in customer receivables - net and accounts payable, respectively.

At December 31, 2020 and 2019, NEE had approximately \$6 million and \$10 million (none at FPL), respectively, in margin cash collateral received from counterparties that was not offset against derivative assets in the above presentation. These amounts are included in current other liabilities on NEE's consolidated balance sheets. Additionally, at December 31, 2020 and 2019, NEE had approximately \$315 million and \$360 million (none at FPL), respectively, in margin cash collateral paid to counterparties that was not offset against derivative assets or liabilities in the above presentation. These amounts are included in current other assets on NEE's consolidated balance sheets.

Significant Unobservable Inputs Used in Recurring Fair Value Measurements - The valuation of certain commodity contracts requires the use of significant unobservable inputs. All forward price, implied volatility, implied correlation and interest rate inputs used in the valuation of such contracts are directly based on third-party market data, such as broker quotes and exchange settlements, when that data is available. If third-party market data is not available, then industry standard methodologies are used to develop inputs that maximize the use of relevant observable inputs and minimize the use of unobservable inputs. Observable inputs, including some forward prices, implied volatilities and interest rates used for determining fair value are updated daily to reflect the best available market information. Unobservable inputs which are related to observable inputs, such as illiquid portions of forward price or volatility curves, are updated daily as well, using industry standard techniques such as interpolation and extrapolation, combining observable forward inputs supplemented by historical market and other relevant data. Other unobservable inputs, such as implied correlations, block-to-hourly price shaping, customer migration rates from full

⁽b) Reflects the netting of approximately \$2 million in margin cash collateral received from counterparties.

⁽c) Reflects the netting of approximately \$139 million in margin cash collateral received from counterparties.

⁽d) Reflects the netting of approximately \$66 million in margin cash collateral paid to counterparties.

⁽e) See Note 1 - Disposal of Businesses/Assets.

requirements contracts and some implied volatility curves, are modeled using proprietary models based on historical data and industry standard techniques.

The significant unobservable inputs used in the valuation of NEE's commodity contracts categorized as Level 3 of the fair value hierarchy at December 31, 2020 are as follows:

| Transaction Type | Fair Value at Valuation Significant December 31, 2020 Technique(s) Unobservable Inputs | | R | ange | Weighted- average ^(a) | | | |
|---|---|-------|---------------|----------------------|--|-------|--------|---------|
| | A | ssets | s Liabilities | | | | | |
| | | (mill | lions) | | | | | |
| Forward contracts - power | \$ | 792 | \$ (1) | Discounted cash flow | Forward price (per MWh) | \$— | — \$13 | 37 \$29 |
| Forward contracts - gas | | 305 | 25 | Discounted cash flow | Forward price (per MMBtu) | \$1 | - \$8 | 3 \$3 |
| Forward contracts - congestion | | 27 | 7 | Discounted cash flow | Forward price (various) | \$(6) | — \$3 | 0 \$— |
| Options - power | | 35 | 10 | Option models | Implied correlations | 40% | — 84 | % 55% |
| | | | | | Implied volatilities | 5% | — 357 | 7% 84% |
| Options - primarily gas | | 128 | 131 | Option models | Implied correlations | 40% | — 96 | % 55% |
| | | | | | Implied volatilities | 16% | — 310 | 36% |
| Full requirements and unit contingent contracts | | 363 | 121 | Discounted cash flow | Forward price (per MWh) | \$5 | — \$33 | 30 \$46 |
| | | | | | Customer migration rate ^(b) | —% | — 122 | 2% 2% |
| Forward contracts - other | | 29 | 12 | | | | | |
| Total | \$ | 1,679 | \$ 305 | | | | | |

a) Unobservable inputs were weighted by volume.

The sensitivity of NEE's fair value measurements to increases (decreases) in the significant unobservable inputs is as follows:

| Significant Unobservable Input | Position | Impact on Fair Value Measurement |
|--------------------------------|---------------------------|----------------------------------|
| Forward price | Purchase power/gas | Increase (decrease) |
| | Sell power/gas | Decrease (increase) |
| Implied correlations | Purchase option | Decrease (increase) |
| | Sell option | Increase (decrease) |
| Implied volatilities | Purchase option | Increase (decrease) |
| | Sell option | Decrease (increase) |
| Customer migration rate | Sell power ^(a) | Decrease (increase) |

⁽a) Assumes the contract is in a gain position.

⁽b) Applies only to full requirements contracts.

The reconciliation of changes in the fair value of derivatives that are based on significant unobservable inputs is as follows:

| | Years Ended December 31, | | | | | | | | | | | |
|---|--------------------------|----|-----|---------|-------|-------|------|------|-------|----|------|--|
| | 2020 | | | 2019 | | | | 2018 | | | | |
| | NEE FPL | | NEE | NEE FPL | | | NE | EE | FPL | | | |
| | | | | | (mill | ions) | | | | | | |
| Fair value of net derivatives based on significant unobservable inputs at December 31 of prior year | \$ 1,207 | \$ | (8) | \$ | 647 | \$ | (36) | \$ | 566 | \$ | _ | |
| Realized and unrealized gains (losses): | | | | | | | | | | | | |
| Included in earnings ^(a) | 547 | | _ | | 923 | | _ | | 35 | | (1) | |
| Included in other comprehensive income (loss) ^(b) | 1 | | _ | | 5 | | _ | | 7 | | _ | |
| Included in regulatory assets and liabilities | 2 | | 2 | | 1 | | 1 | | (18) | | (18) | |
| Purchases | 191 | | _ | | 141 | | _ | | 152 | | (16) | |
| Sales ^(c) | 114 | | _ | | _ | | _ | | _ | | _ | |
| Settlements | (562) | | 6 | (| 356) | | 25 | | 28 | | (2) | |
| Issuances | (123) | | _ | | (87) | | _ | | (115) | | _ | |
| Impact of adoption of revenue standard | _ | | _ | | _ | | _ | | (30) | | _ | |
| Transfers in ^(d) | 18 | | (1) | | (5) | | _ | | _ | | _ | |
| Transfers out ^(d) | (21) | | _ | | (62) | | 2 | | 22 | | 1 | |
| Fair value of net derivatives based on significant unobservable inputs at December 31 | \$ 1,374 | \$ | (1) | \$ 1, | 207 | \$ | (8) | \$ | 647 | \$ | (36) | |
| Gains (losses) included in earnings attributable to the change in unrealized gains (losses) relating to derivatives held at the reporting date ^(e) | \$ 317 | \$ | | \$ | 611 | \$ | | \$ | 100 | \$ | (1) | |

⁽a) For the years ended December 31, 2020, 2019 and 2018, realized and unrealized gains of approximately \$569 million, \$956 million and \$48 million are included in the consolidated statements of income in operating revenues and the balance is included in interest expense.

Income Statement Impact of Derivative Instruments - Gains (losses) related to NEE's derivatives are recorded in NEE's consolidated statements of income as follows:

| | | Years Ended December 31, | | | | | | |
|---|----|--------------------------|------------|-------|-----|--|--|--|
| | 2 | 020 | 2019 | 2018 | | | | |
| | | | (millions) | | | | | |
| Commodity contracts: ^(a) | | | | | | | | |
| Operating revenues | \$ | 352 | \$ 762 | \$ 37 | 77 | | | |
| Fuel, purchased power and interchange | | _ | _ | | (2) | | | |
| Foreign currency contracts - interest expense | | 8 | (7) | | 19 | | | |
| Interest rate contracts - interest expense | | (421) | (699) | (28 | 80) | | | |
| Losses reclassified from AOCI: | | | | | | | | |
| Interest rate contracts ^(b) | | (35) | (32) | (3 | 30) | | | |
| Foreign currency contracts - interest expense | | (3) | (4) | | (4) | | | |
| Total | \$ | (99) | \$ 20 | \$ 8 | 80 | | | |

⁽a) For the years ended December 31, 2020, 2019 and 2018, FPL recorded gains (losses) of approximately \$6 million, \$9 million and \$(31) million, respectively, related to commodity contracts as regulatory liabilities (assets) on its consolidated balance sheets.

Notional Volumes of Derivative Instruments - The following table represents net notional volumes associated with derivative instruments that are required to be reported at fair value in NEE's and FPL's consolidated financial statements. The table includes significant volumes of transactions that have minimal exposure to commodity price changes because they are variably priced agreements. These volumes are only an indication of the commodity exposure that is managed through the use of derivatives. They do not represent net physical asset positions or non-derivative positions and the related hedges, nor do they represent NEE's and FPL's net economic exposure, but only the net notional derivative positions that fully or partially hedge the related asset positions. NEE and FPL had derivative commodity contracts for the following net notional volumes:

⁽b) Included in net unrealized gains (losses) on foreign currency translation in the consolidated statements of comprehensive income.

⁽c) See Note 1 - Disposal of Businesses/Assets.

⁽d) Transfers into Level 3 were a result of decreased observability of market data. Transfers from Level 3 to Level 2 were a result of increased observability of market data.

⁽e) For the years ended December 31, 2020, 2019 and 2018, unrealized gains of approximately \$317 million, \$638 million and \$112 million are included in the consolidated statements of income in operating revenues and the balance is included in interest expense.

⁽b) For the year ended December 31, 2020, approximately \$23 million was reclassified to gains on disposal of businesses/assets - net (see Note 1 - Disposal of Businesses/Assets); remaining balances were reclassified to interest expense on NEE's consolidated statements of income.

| | December 31 | December 31, 2019 | | | | | | |
|----------------|----------------------------|-------------------------|------------------------------|--------------------------|--|--|--|--|
| Commodity Type | NEE | FPL | NEE | FPL | | | | |
| | | (milli | ons) | | | | | |
| Power | (90) MWh ^(a) | _ | (81) MWh ^(a) | 1 MWh ^(a) | | | | |
| Natural gas | (607) MMBtu ^(b) | 87 MMBtu ^(b) | (1,723) MMBtu ^(b) | 161 MMBtu ^(b) | | | | |
| Oil | (6) barrels | _ | (13) barrels | _ | | | | |

⁽a) Megawatt-hours

At December 31, 2020 and 2019, NEE had interest rate contracts with a net notional amount of approximately \$10.5 billion and \$8.9 billion, respectively, and foreign currency contracts with a net notional amount of approximately \$1.0 billion and \$1.0 billion, respectively.

Credit-Risk-Related Contingent Features - Certain derivative instruments contain credit-risk-related contingent features including, among other things, the requirement to maintain an investment grade credit rating from specified credit rating agencies and certain financial ratios, as well as credit-related cross-default and material adverse change triggers. At December 31, 2020 and 2019, the aggregate fair value of NEE's derivative instruments with credit-risk-related contingent features that were in a liability position was approximately \$1.9 billion (\$3 million for FPL) and \$1.7 billion (\$12 million for FPL), respectively.

If the credit-risk-related contingent features underlying these derivative agreements were triggered, certain subsidiaries of NEE, including FPL, could be required to post collateral or settle contracts according to contractual terms which generally allow netting of contracts in offsetting positions. Certain derivative contracts contain multiple types of credit-related triggers. To the extent these contracts contain a credit ratings downgrade trigger, the maximum exposure is included in the following credit ratings collateral posting requirements. If FPL's and NEECH's credit ratings were downgraded to BBB/Baa2 (a three level downgrade for FPL and a one level downgrade for NEECH from the current lowest applicable rating), applicable NEE subsidiaries would be required to post collateral such that the total posted collateral would be approximately \$80 million (none at FPL) and \$215 million (none at FPL) at December 31, 2020 and 2019, respectively. If FPL's and NEECH's credit ratings were downgraded to below investment grade, applicable NEE subsidiaries would be required to post additional collateral such that the total posted collateral would be approximately \$1.2 billion (\$75 million at FPL) and \$1.2 billion (\$35 million at FPL) at December 31, 2020 and 2019, respectively. Some derivative contracts do not contain credit ratings downgrade triggers, but do contain provisions that require certain financial measures be maintained and/or have credit-related cross-default triggers. In the event these provisions were triggered, applicable NEE subsidiaries could be required to post additional collateral of up to approximately \$80 million (\$75 million at FPL) and \$590 million (\$75 million at FPL) at December 31, 2020 and 2019, respectively.

Collateral related to derivatives may be posted in the form of cash or credit support in the normal course of business. At December 31, 2020 and 2019, applicable NEE subsidiaries have posted approximately \$2 million (none at FPL) and \$2 million (none at FPL), respectively, in cash and \$66 million (none at FPL) and \$88 million (none at FPL), respectively, in the form of letters of credit each of which could be applied toward the collateral requirements described above. FPL and NEECH have capacity under their credit facilities generally in excess of the collateral requirements described above that would be available to support, among other things, derivative activities. Under the terms of the credit facilities, maintenance of a specific credit rating is not a condition to drawing on these credit facilities, although there are other conditions to drawing on these credit facilities.

Additionally, some contracts contain certain adequate assurance provisions whereby a counterparty may demand additional collateral based on subjective events and/or conditions. Due to the subjective nature of these provisions, NEE and FPL are unable to determine an exact value for these items and they are not included in any of the quantitative disclosures above.

4. Non-Derivative Fair Value Measurements

Non-derivative fair value measurements consist of NEE's and FPL's cash equivalents and restricted cash equivalents, special use funds and other investments. The fair value of these financial assets is determined by using the valuation techniques and inputs as described in Note 3 – Fair Value Measurements of Derivative Instruments as well as below.

Cash Equivalents and Restricted Cash Equivalents - NEE and FPL hold investments in money market funds. The fair value of these funds is estimated using a market approach based on current observable market prices.

Special Use Funds and Other Investments - NEE and FPL hold primarily debt and equity securities directly, as well as indirectly through commingled funds. Substantially all directly held equity securities are valued at their quoted market prices. For directly held debt securities, multiple prices and price types are obtained from pricing vendors whenever possible, which enables cross-provider validations. A primary price source is identified based on asset type, class or issue of each security. Commingled funds, which are similar to mutual funds, are maintained by banks or investment companies and hold certain investments in accordance with a stated set of objectives. The fair value of commingled funds is primarily derived from the quoted prices in active markets of the underlying securities. Because the fund shares are offered to a limited group of investors, they are not considered to be traded in an active market.

⁽b) One million British thermal units

Recurring Non-Derivative Fair Value Measurements - NEE's and FPL's financial assets and other fair value measurements made on a recurring basis by fair value hierarchy level are as follows:

| | December 31, 2020 | | | | | | | | | |
|--|-------------------|---------|----|----------------------|----|---------|----|-------|--|--|
| | | Level 1 | | Level 2 | | Level 3 | | Total | | |
| | | | | (million | s) | | | | | |
| Assets: | | | | | | | | | | |
| Cash equivalents and restricted cash equivalents:(a) | | | | | | | | | | |
| NEE - equity securities | \$ | 742 | \$ | _ | \$ | _ | \$ | 742 | | |
| FPL - equity securities | \$ | 78 | \$ | _ | \$ | _ | \$ | 78 | | |
| Special use funds: ^(b) | | | | | | | | | | |
| NEE: | | | | | | | | | | |
| Equity securities | \$ | 2,237 | \$ | 2,489 ^(c) | \$ | _ | \$ | 4,726 | | |
| U.S. Government and municipal bonds | \$ | 590 | \$ | 127 | \$ | _ | \$ | 717 | | |
| Corporate debt securities | \$ | 1 | \$ | 870 | \$ | _ | \$ | 871 | | |
| Mortgage-backed securities | \$ | _ | \$ | 422 | \$ | _ | \$ | 422 | | |
| Other debt securities | \$ | _ | \$ | 124 | \$ | _ | \$ | 124 | | |
| FPL: | | | | | | | | | | |
| Equity securities | \$ | 752 | \$ | 2,260 ^(c) | \$ | _ | \$ | 3,012 | | |
| U.S. Government and municipal bonds | \$ | 449 | \$ | 87 | \$ | _ | \$ | 536 | | |
| Corporate debt securities | \$ | _ | \$ | 627 | \$ | _ | \$ | 627 | | |
| Mortgage-backed securities | \$ | _ | \$ | 335 | \$ | _ | \$ | 335 | | |
| Other debt securities | \$ | _ | \$ | 119 | \$ | _ | \$ | 119 | | |
| Other investments: ^(d) | | | | | | | | | | |
| NEE: | | | | | | | | | | |
| Equity securities | \$ | 62 | \$ | _ | \$ | _ | \$ | 62 | | |
| Debt securities | \$ | 91 | \$ | 127 | \$ | _ | \$ | 218 | | |
| | | | | | | | | | | |

⁽a) Includes restricted cash equivalents of approximately \$111 million (\$56 million for FPL) in current other assets and \$42 million (\$17 million for FPL) in noncurrent other assets on the consolidated balance sheets.

⁽d) Included in noncurrent other assets on NEE's consolidated balance sheet.

| | December 31, 2019 | | | | | | | | | |
|--|-------------------|---------|----|---------|----------|---------|----|-------|--|--|
| | | Level 1 | | Level 2 | | Level 3 | | Total | | |
| | | | | (mi | illions) | | | | | |
| Assets: | | | | | | | | | | |
| Cash equivalents and restricted cash equivalents:(a) | | | | | | | | | | |
| NEE - equity securities | \$ | 363 | \$ | _ | \$ | _ | \$ | 363 | | |
| FPL - equity securities | \$ | 156 | \$ | _ | \$ | _ | \$ | 156 | | |
| Special use funds:(b) | | | | | | | | | | |
| NEE: | | | | | | | | | | |
| Equity securities | \$ | 1,875 | \$ | 2,088 | (c) \$ | _ | \$ | 3,963 | | |
| U.S. Government and municipal bonds | \$ | 567 | \$ | 150 | \$ | _ | \$ | 717 | | |
| Corporate debt securities | \$ | _ | \$ | 748 | \$ | _ | \$ | 748 | | |
| Mortgage-backed securities | \$ | _ | \$ | 517 | \$ | _ | \$ | 517 | | |
| Other debt securities | \$ | _ | \$ | 117 | \$ | _ | \$ | 117 | | |
| FPL: | | | | | | | | | | |
| Equity securities | \$ | 596 | \$ | 1,895 | (c) \$ | _ | \$ | 2,491 | | |
| U.S. Government and municipal bonds | \$ | 429 | \$ | 106 | \$ | _ | \$ | 535 | | |
| Corporate debt securities | \$ | _ | \$ | 533 | \$ | _ | \$ | 533 | | |
| Mortgage-backed securities | \$ | _ | \$ | 395 | \$ | _ | \$ | 395 | | |
| Other debt securities | \$ | _ | \$ | 111 | \$ | _ | \$ | 111 | | |
| Other investments: ^(d) | | | | | | | | | | |
| NEE: | | | | | | | | | | |
| Equity securities | \$ | 34 | \$ | 12 | \$ | _ | \$ | 46 | | |
| Debt securities | \$ | 82 | \$ | 69 | \$ | _ | \$ | 151 | | |
| | | | | | | | | | | |

⁽a) Includes restricted cash equivalents of approximately \$60 million (\$54 million for FPL) in current other assets and \$64 million (\$64 million for FPL) in noncurrent other assets on the consolidated balance sheets.

⁽b) Excludes investments accounted for under the equity method and loans not measured at fair value on a recurring basis. See Fair Value of Financial Instruments Recorded at Other than Fair Value below.

⁽c) Primarily invested in commingled funds whose underlying securities would be Level 1 if those securities were held directly by NEE or FPL.

⁽b) Excludes investments accounted for under the equity method and loans not measured at fair value on a recurring basis. See Fair Value of Financial Instruments Recorded at Other than Fair Value below.

⁽c) Primarily invested in commingled funds whose underlying securities would be Level 1 if those securities were held directly by NEE or FPL.

⁽d) Included in noncurrent other assets on NEE's consolidated balance sheet.

Fair Value of Financial Instruments Recorded at Other than Fair Value - The carrying amounts of commercial paper and other short-term debt approximate their fair values. The carrying amounts and estimated fair values of other financial instruments recorded at other than fair value are as follows:

| | December 31, 2020 | | | | | December 31, 2019 | | | | | | | | |
|---|-----------------------|-------------------------|--------|-------|-----|--------------------|-----|-------------------------|--------|--------|--|--|--|--|
| | Carrying Amount | Estimated Fair Value | | | | Carrying Amount | | Estimated Fair Value | | | | | | |
| | | | (r | nilli | ons |) | | | | | | | | |
| NEE: | | | | | | | | | | | | | | |
| Special use funds ^(a) | \$ 919 | \$ | 920 | | \$ | 892 | | \$ | 891 | | | | | |
| Other investments ^(b) | \$ 29 | \$ | 29 | | \$ | 30 | | \$ | 30 | | | | | |
| Long-term debt, including current portion | \$ 46,082 | \$ | 51,525 | (c) | \$ | 39,667 | (d) | \$ | 42,928 | (c)(d) | | | | |
| FPL: | | | | | | | | | | | | | | |
| Special use funds ^(a) | \$ 718 | \$ | 719 | | \$ | 706 | | \$ | 705 | | | | | |
| Long-term debt, including current portion | \$ 15,676 | \$ | 19,470 | (c) | \$ | 14,161 | | \$ | 16,448 | (c) | | | | |

⁽a) Primarily represents investments accounted for under the equity method and loans not measured at fair value on a recurring basis (Level 2).

Special Use Funds - The special use funds noted above and those carried at fair value (see Recurring Non-Derivative Fair Value Measurements above) consist of NEE's nuclear decommissioning fund assets of approximately \$7,703 million and \$6,880 million at December 31, 2020 and 2019, respectively, (\$5,271 million and \$4,697 million, respectively, for FPL) and FPL's storm fund assets of \$76 million and \$74 million at December 31, 2020 and 2019, respectively. The investments held in the special use funds consist of equity and available for sale debt securities which are primarily carried at estimated fair value. The amortized cost of debt securities is approximately \$2,009 million and \$2,030 million at December 31, 2020 and 2019, respectively (\$1,521 million and \$1,523 million, respectively, for FPL). Debt securities included in the nuclear decommissioning funds have a weighted-average maturity at December 31, 2020 of approximately eight years at NEE and nine years at FPL. FPL's storm fund primarily consists of debt securities with a weighted-average maturity at December 31, 2020 of approximately one year. The cost of securities sold is determined using the specific identification method.

Effective January 1, 2020, NEE and FPL adopted an accounting standards update that provides a modified version of the other-than-temporary impairment model for debt securities. The new available for sale debt security impairment model no longer allows consideration of the length of time during which the fair value has been less than its amortized cost basis when determining whether a credit loss exists. Credit losses are required to be presented as an allowance rather than as a write-down on securities not intended to be sold or required to be sold. NEE and FPL adopted this model prospectively. See Note 1 - Measurement of Credit Losses on Financial Instruments.

For FPL's special use funds, changes in fair value of debt and equity securities, including any estimated credit losses of debt securities, result in a corresponding adjustment to the related regulatory asset or liability accounts, consistent with regulatory treatment. For NEE's non-rate regulated operations, changes in fair value of debt securities result in a corresponding adjustment to OCI, except for estimated credit losses and unrealized losses on debt securities intended or required to be sold prior to recovery of the amortized cost basis, which are recognized in other - net in NEE's consolidated statements of income. Changes in fair value of equity securities are recorded in change in unrealized gains (losses) on equity securities held in NEER's nuclear decommissioning funds - net in NEE's consolidated statements of income.

Unrealized gains (losses) recognized on equity securities held at December 31, 2020 and 2019 are as follows:

| | | NE | | FPL | | | | | | |
|---------------------------|----|------------------|----------|--------|-------------|------|----------|------|--|--|
| | Ye | ars Ended | nber 31, | | Years Ended | Dece | mber 31, | | | |
| | 2 | 2020 2019 | | | | 2020 | | 2019 | | |
| | | | | (milli | ons) | | | | | |
| Unrealized gains (losses) | \$ | 627 | \$ | 780 | \$ | 444 | \$ | 510 | | |

⁽b) Included in noncurrent other assets on NEE's consolidated balance sheets.

⁽c) At December 31, 2020 and 2019, substantially all is Level 2 for NEE and all is Level 2 for FPL.

⁽d) Excludes debt totaling approximately \$463 million classified as held for sale, which is included in current other liabilities on NEE's consolidated balance sheet at December 31, 2019, for which the carrying amount approximates fair value. See Note 1 - Disposal of Businesses/Assets.

Realized gains and losses and proceeds from the sale or maturity of available for sale debt securities are as follows:

| | NEE | | | | | | FPL | | | | | | | |
|--|-----|--------------------------|----|-------|----|-------|--------------------------|-------|----|-------|----|-------|--|--|
| | | Years Ended December 31, | | | | | Years Ended December 31, | | | | | | | |
| | | 2020 | | 2019 | | 2018 | | 2020 | | 2019 | | 2018 | | |
| | | | | | | (mill | ions |) | | | | | | |
| Realized gains | \$ | 110 | \$ | 68 | \$ | 51 | \$ | 83 | \$ | 44 | \$ | 31 | | |
| Realized losses | \$ | 70 | \$ | 48 | \$ | 75 | \$ | 56 | \$ | 29 | \$ | 49 | | |
| Proceeds from sale or maturity of securities | \$ | 2,541 | \$ | 3,005 | \$ | 2,551 | \$ | 2,162 | \$ | 2,539 | \$ | 2,100 | | |

The unrealized gains and unrealized losses on available for sale debt securities and the fair value of available for sale debt securities in an unrealized loss position are as follows:

| | NEE | | | | | FPL | | | | | | |
|----------------------------------|--------------|------|----|--------|------|-------|-----|------|--|--|--|--|
| | December 31, | | | | | Decem | ber | 31, | | | | |
| | | 2020 | | 2019 | | 2020 | | 2019 | | | | |
| | | | | (milli | ons) | | | | | | | |
| Unrealized gains | \$ | 134 | \$ | 75 | \$ | 104 | \$ | 58 | | | | |
| Unrealized losses ^(a) | \$ | 9 | \$ | 7 | \$ | 9 | \$ | 7 | | | | |
| Fair value | \$ | 201 | \$ | 314 | \$ | 150 | \$ | 240 | | | | |

⁽a) Unrealized losses on available for sale debt securities in an unrealized loss position for greater than twelve months at December 31, 2020 and 2019 were not material to NEE or FPL.

Regulations issued by the FERC and the NRC provide general risk management guidelines to protect nuclear decommissioning funds and to allow such funds to earn a reasonable return. The FERC regulations prohibit, among other investments, investments in any securities of NEE or its subsidiaries, affiliates or associates, excluding investments tied to market indices or mutual funds. Similar restrictions applicable to the decommissioning funds for NEER's nuclear plants are included in the NRC operating licenses for those facilities or in NRC regulations applicable to NRC licensees not in cost-of-service environments. With respect to the decommissioning fund for Seabrook, decommissioning fund contributions and withdrawals are also regulated by the NDFC pursuant to New Hampshire law.

The nuclear decommissioning reserve funds are managed by investment managers who must comply with the guidelines of NEE and FPL and the rules of the applicable regulatory authorities. The funds' assets are invested giving consideration to taxes, liquidity, risk, diversification and other prudent investment objectives.

Nonrecurring Fair Value Measurements - NEE tests its equity method investments for impairment whenever events or changes in circumstances indicate that the investment may be impaired. During the preparation of NEE's December 31, 2020 financial statements, it was determined that NextEra Energy Resources' investment in Mountain Valley Pipeline accounted for under the equity method of accounting was other-than-temporarily impaired. The impairment is the result of continued legal and regulatory challenges that have resulted in substantial delays in achieving commercial operation and increased costs to complete construction. More specifically at the end of 2020 and into early 2021, developments in the current legal, regulatory and political environment have caused NextEra Energy Resources to consider the investment impaired and the impairment to be other than temporary. The challenges include legal challenges to the various permits needed to complete construction and the regulatory approvals received, regulatory challenges related to alternative construction plans and the extended construction period, and the current political and environmental challenges with the construction of an interstate pipeline. Accordingly, NextEra Energy Resources performed a fair value analysis based on the market approach to determine the amount of the impairment. The current challenges to complete construction and the resulting economic outlook for the pipeline were considered in determining the magnitude of the other-than-temporary impairment. Based on the fair value analysis, the equity method investment with a carrying amount of approximately \$1.9 billion was written down to its estimated fair value of approximately \$400 million as of December 31, 2020, resulting in an impairment charge of \$1.5 billion (or \$1.2 billion after tax), which is recorded in equity in earnings (losses) of equity method investees in NEE's consolidated statements of income for the year ended December 31, 2020.

The fair value estimate was based on a probability-weighted earnings before interest, taxes, depreciation and amortization (EBITDA) multiple valuation technique using a market participant view of the potential different outcomes for the investment. As part of the valuation, NextEra Energy Resources used observable inputs where available, including the EBITDA multiples of recent pipeline transactions. Significant unobservable inputs (Level 3), including the probabilities assigned to the different potential outcomes, the forecasts of operating revenues and costs, and the projected capital expenditures to complete the project, were also used in the estimation of fair value. An increase in the revenue forecasts, a decrease in the projected operating or capital expenditures or an increase in the probability assigned to the full pipeline being completed would result in an

increased fair market value. Changes in the opposite direction of those unobservable inputs would result in a decreased fair market value.

5. Income Taxes

The components of income taxes are as follows:

| | NEE | | | | | | FPL | | | | | | | |
|--------------------|-----|-------|------|------------|---------|-------|--------------------------|-----|----|------|----|------|--|--|
| | | Years | End | ded Decemb | er 3 | 1, | Years Ended December 31, | | | | | | | |
| | 20 |)20 | 2019 | | 2018 | | 2020 | | | 2019 | | 2018 | | |
| | | | | | (millio | | llions) | | | | | | | |
| Federal: | | | | | | | | | | | | | | |
| Current | \$ | 105 | \$ | 167 | \$ | 30 | \$ | 53 | \$ | 348 | \$ | 251 | | |
| Deferred | | (148) | | 115 | | 1,153 | | 388 | | (29) | | 134 | | |
| Total federal | | (43) | | 282 | | 1,183 | | 441 | | 319 | | 385 | | |
| State: | | | | | | | | | | | | | | |
| Current | | 18 | | 23 | | 63 | | 44 | | 49 | | 91 | | |
| Deferred | | 69 | | 143 | | 330 | | 125 | | 73 | | 63 | | |
| Total state | | 87 | | 166 | | 393 | | 169 | | 122 | | 154 | | |
| Total income taxes | \$ | 44 | \$ | 448 | \$ | 1,576 | \$ | 610 | \$ | 441 | \$ | 539 | | |

A reconciliation between the effective income tax rates and the applicable statutory rate is as follows:

| _ | | NEE | | FPL | | | | | | | |
|---|---------|---------------|--------|---------|---------------|--------|--|--|--|--|--|
| _ | Years E | nded December | 31, | Years E | nded December | 31, | | | | | |
| _ | 2020 | 2019 | 2018 | 2020 | 2019 | 2018 | | | | | |
| Statutory federal income tax rate | 21.0 % | 21.0 % | 21.0 % | 21.0 % | 21.0 % | 21.0 % | | | | | |
| Increases (reductions) resulting from: | | | | | | | | | | | |
| State income taxes - net of federal income tax benefit ^(a) | 2.8 | 3.4 | 4.2 | 4.1 | 3.5 | 4.5 | | | | | |
| Taxes attributable to noncontrolling interests | 4.8 | 2.1 | 2.5 | _ | _ | _ | | | | | |
| PTCs and ITCs - NEER | (11.8) | (7.2) | (3.0) | _ | _ | _ | | | | | |
| Amortization of deferred regulatory credit ^(b) | (7.2) | (6.2) | (1.8) | (5.0) | (8.1) | (5.0) | | | | | |
| Foreign operations ^(c) | (2.4) | _ | (0.8) | _ | _ | _ | | | | | |
| Other - net | (5.4) | (1.4) | (0.7) | (1.4) | (0.5) | (0.6) | | | | | |
| Effective income tax rate | 1.8 % | 11.7 % | 21.4 % | 18.7 % | 15.9 % | 19.9 % | | | | | |
| _ | | | | | | | | | | | |

⁽a) 2019 reflects a valuation allowance of approximately \$48 million related to deferred state tax credits.

⁽b) 2019 reflects an adjustment of approximately \$83 million recorded by FPL to reduce income tax expense for the cumulative amortization of excess deferred income taxes from January 1, 2018 as a result of the FPSC's order in connection with its review of impacts associated with tax reform. One of the provisions of the order requires FPL to amortize approximately \$870 million of its excess deferred income taxes over a period not to exceed ten years.

⁽c) The 2020 gain on sale of the Spain solar projects was not taxable for federal and state income tax purposes (see Note 1 - Disposal of Businesses/Assets).

The income tax effects of temporary differences giving rise to consolidated deferred income tax liabilities and assets are as follows:

| | NI | ΞE | | FPL | | | | | |
|--|--------------|-------|--------|-------|-------|-------|-------|--|--|
| | Decem | ber 3 | 1, | | Decem | ber 3 | 1, | | |
| | 2020 | | 2019 | | 2020 | | 2019 | | |
| | | | (mill | ions) | | | _ | | |
| Deferred tax liabilities: | | | | | | | | | |
| Property-related | \$ 10,065 | \$ | 10,133 | \$ | 6,791 | \$ | 6,394 | | |
| Pension | 437 | | 417 | | 394 | | 374 | | |
| Investments in partnerships and joint ventures | 2,238 | | 2,019 | | 3 | | _ | | |
| Other | 1,730 | | 1,618 | | 672 | | 685 | | |
| Total deferred tax liabilities | 14,470 | | 14,187 | | 7,860 | | 7,453 | | |
| Deferred tax assets and valuation allowance: | | | | | | | | | |
| Decommissioning reserves | 290 | | 317 | | 290 | | 286 | | |
| Net operating loss carryforwards | 299 | | 380 | | 2 | | 2 | | |
| Tax credit carryforwards | 3,859 | | 3,406 | | _ | | | | |
| ARO and accrued asset removal costs | 347 | | 368 | | 226 | | 273 | | |
| Regulatory liabilities | 1,380 | | 1,335 | | 1,259 | | 1,219 | | |
| Other | 755 | | 515 | | 293 | | 258 | | |
| Valuation allowance ^(a) | (289) | | (285) | | | | | | |
| Net deferred tax assets | 6,641 | | 6,036 | | 2,070 | | 2,038 | | |
| Net deferred income taxes | \$ 7,829 | \$ | 8,151 | \$ | 5,790 | \$ | 5,415 | | |
| | | | | | | | | | |

⁽a) Reflects valuation allowances related to deferred state tax credits and state operating loss carryforwards, and, in 2019, also reflects valuation allowances related to the solar projects in Spain that completely offset the related deferred taxes.

Deferred tax assets and liabilities are included on the consolidated balance sheets as follows:

| | NEE | | | | | FF | ٦L | |
|--|--------------|---------|----|---------|------|---------|-------|---------|
| | December 31, | | | | | Decem | ber 3 | 31, |
| | | 2020 | | 2019 | | 2020 | | 2019 |
| | | | | (milli | ons) | | | |
| Noncurrent other assets | \$ | 191 | \$ | 210 | \$ | _ | \$ | _ |
| Deferred income taxes - noncurrent liabilities | | (8,020) | | (8,361) | | (5,790) | | (5,415) |
| Net deferred income taxes | \$ | (7,829) | \$ | (8,151) | \$ | (5,790) | \$ | (5,415) |

The components of NEE's deferred tax assets relating to net operating loss carryforwards and tax credit carryforwards at December 31, 2020 are as follows:

| | | mount illions) | Expiration Dates |
|-----------------------------------|----|--------------------|---------------------|
| Net operating loss carryforwards: | (| , | |
| Federal | \$ | 2 | 2033-2037 |
| State | | 280 | 2021-2040 |
| Foreign | | 17 | 2021-2040 |
| Net operating loss carryforwards | \$ | 299 | |
| Tax credit carryforwards: | | | |
| Federal | \$ | 3,508 | 2029-2040 |
| State | | 348 ^(a) | 2021-2045 |
| Foreign | | 3 | 2034-2040 |
| Tax credit carryforwards | \$ | 3,859 | |

⁽a) Includes \$191 million of ITC carryforwards with an indefinite expiration period.

6. Acquisitions

Gulf Power Company - On January 1, 2019, NEE acquired the outstanding common shares of Gulf Power, a rate-regulated electric utility under the jurisdiction of the FPSC. Gulf Power serves approximately 470,000 customers in eight counties throughout northwest Florida, has approximately 9,500 miles of transmission and distribution lines and owns approximately 2,300 MW of net generating capacity. The purchase price included approximately \$4.44 billion in cash consideration and the assumption of approximately \$1.3 billion of Gulf Power debt. The cash purchase price was funded through \$4.5 billion of borrowings by NEECH in December 2018 under certain short-term bi-lateral term loan agreements; the proceeds of which borrowings were restricted and included in noncurrent other assets on NEE's consolidated balance sheet at December 31, 2018. Such borrowings were repaid in April 2019.

Under the acquisition method, the purchase price was allocated to the assets acquired and liabilities assumed on January 1, 2019 based on their fair value. The approval by the FPSC of Gulf Power's rates, which is intended to allow Gulf Power to collect from retail customers total revenues equal to Gulf Power's costs of providing service, including a reasonable rate of return on invested capital, is considered a fundamental input in measuring the fair value of Gulf Power's assets and liabilities and, as such, NEE concluded that the carrying values of all assets and liabilities recoverable through rates are representative of their fair values. As a result, NEE acquired assets of approximately \$5.2 billion, primarily relating to property, plant and equipment of \$4.0 billion and regulatory assets of \$494 million, and assumed liabilities of approximately \$3.4 billion, including \$1.3 billion of long-term debt, \$635 million of regulatory liabilities and \$562 million of deferred income taxes. The excess of the purchase price over the fair value of assets acquired and liabilities assumed resulted in approximately \$2.7 billion of goodwill which has been recognized on NEE's consolidated balance sheet. Goodwill associated with the Gulf Power acquisition is reflected within Corporate and Other and, for impairment testing, is included in the Gulf Power reporting unit. The goodwill arising from the transaction represents expected benefits from continued expansion of NEE's regulated businesses and the indefinite life of Gulf Power's service area franchise.

Merger of FPL and Gulf Power - On January 1, 2021, FPL and Gulf Power merged, with FPL as the surviving entity. However, FPL will continue to be regulated as two separate ratemaking entities in the former service areas of FPL and Gulf Power until the FPSC approves consolidation of the FPL and Gulf Power rates and tariffs (see Note 1 - Rate Regulation - FPL 2021 Base Rate Proceeding). FPL and Gulf Power will continue to be separate operating segments of NEE as well as FPL, through 2021. See Note 16. As a result of the merger, FPL acquired assets of approximately \$6.7 billion, primarily relating to property, plant and equipment, net of approximately \$4.9 billion and regulatory assets of \$1.2 billion, and assumed liabilities of approximately \$3.9 billion, including \$1.8 billion of debt, primarily long-term debt (see Note 13), \$729 million of deferred income taxes and \$566 million of regulatory liabilities. Additionally, goodwill of approximately \$2.7 billion and purchase accounting adjustments associated with the 2019 Gulf Power acquisition by NEE were transferred to FPL from Corporate and Other. Also in connection with the merger, FPL assumed Gulf Power's obligations under its revolving credit facilities. The assets acquired and liabilities assumed by FPL were at carrying amounts as the merger was between entities under common control.

Trans Bay Cable, LLC - On July 16, 2019, a wholly owned subsidiary of NEET acquired the membership interests of Trans Bay Cable, LLC (Trans Bay), which owns and operates a 53-mile, high-voltage direct current underwater transmission cable system in California extending from Pittsburg to San Francisco, with utility rates set by the FERC and revenues paid by the California Independent System Operator. The purchase price included approximately \$670 million in cash consideration and the assumption of debt of approximately \$422 million.

Under the acquisition method, the purchase price was allocated to the assets acquired and liabilities assumed based on their fair value. The approval by the FERC of Trans Bay's rates, which is intended to allow Trans Bay to collect total revenues equal to Trans Bay's costs for the development, financing, construction, operation and maintenance of Trans Bay, including a reasonable rate of return on invested capital, is considered a fundamental input in measuring the fair value of Trans Bay's assets and liabilities and, as such, NEE concluded that the carrying values of all assets and liabilities recoverable through rates are representative of their fair values. As a result, NEE acquired assets of approximately \$703 million, primarily relating to property, plant and equipment, and assumed liabilities of approximately \$643 million, primarily relating to long-term debt. The excess of the purchase price over the fair value of assets acquired and liabilities assumed resulted in approximately \$610 million of goodwill which has been recognized on NEE's consolidated balance sheet at December 31, 2020, of which approximately \$572 million is expected to be deductible for tax purposes. Goodwill associated with the Trans Bay acquisition is reflected within NEER and, for impairment testing, is included in the rate-regulated transmission reporting unit. The goodwill arising from the transaction represents expected benefits from continued expansion of NEE's regulated businesses.

GridLiance - On September 29, 2020, a wholly owned subsidiary of NEET entered into agreements to acquire GridLiance Holdco, LP and GridLiance GP, LLC (GridLiance) for approximately \$660 million, including the assumption of approximately \$160 million of debt, excluding post-closing adjustments. The agreements are subject to earn-out provisions for additional payments upon completion of certain development projects. GridLiance owns and operates three FERC-regulated transmission utilities with approximately 700 miles of high-voltage transmission lines across six states, five in the Midwest and Nevada. The acquisition is expected to close in the first half of 2021, and is subject to, among other things, approval of the FERC and utility

commissions of certain states in which GridLiance operates. NEECH guarantees the payment obligations under the acquisition agreements.

Other - In July 2018, NEE acquired the outstanding common shares of the entity that owns Florida City Gas (FCG), which serves approximately 110,000 residential and commercial natural gas customers in Florida's Miami-Dade, Brevard, St. Lucie and Indian River counties with 3,700 miles of natural gas pipeline, for approximately \$530 million in cash subject to certain adjustments. Upon closing, NEE transferred FCG to FPL.

In December 2018, NEE acquired a 100% interest in an entity that indirectly owns Oleander Power Project, an approximately 791 MW natural gas-fired, simple-cycle combustion turbine electric generation facility located near Cocoa, Florida, and a 100% interest in an entity that owns a 65% interest in Stanton Energy Center Unit A, an approximately 660 MW combined-cycle electric generation facility located near Orlando, Florida for approximately \$200 million in cash, subject to certain adjustments.

7. Property, Plant and Equipment

Property, plant and equipment consists of the following at December 31:

| | | NI | ΞΕ | | | FI | ٦L | |
|--|------|----------|----|----------|-------|----------|----|----------|
| | 2020 | | | 2019 | | 2020 | | 2019 |
| | | | | (mill | ions) |) | | |
| Electric plant in service and other property | \$ | 105,860 | \$ | 96,093 | \$ | 57,749 | \$ | 54,523 |
| Nuclear fuel | | 1,604 | | 1,755 | | 1,143 | | 1,153 |
| Construction work in progress | | 10,639 | | 9,330 | | 4,338 | | 3,351 |
| Property, plant and equipment, gross | | 118,103 | | 107,178 | | 63,230 | | 59,027 |
| Accumulated depreciation and amortization | | (26,300) | | (25,168) | | (14,297) | | (13,953) |
| Property, plant and equipment - net | \$ | 91,803 | \$ | 82,010 | \$ | 48,933 | \$ | 45,074 |

FPL - At December 31, 2020, FPL's gross investment in electric plant in service and other property for the electric generation, transmission, distribution and general facilities of FPL represented approximately 47%, 12%, 35% and 6%, respectively; the respective amounts at December 31, 2019 were 46%, 12%, 35% and 7%. Substantially all of FPL's properties are subject to the lien of FPL's mortgage, which secures most debt securities issued by FPL. The weighted annual composite depreciation and amortization rate for FPL's electric plant in service, including capitalized software, but excluding the effects of decommissioning, dismantlement and the depreciation adjustments discussed in the following sentence, was approximately 3.7%, 3.9% and 3.8% for 2020, 2019 and 2018, respectively. In accordance with the 2016 rate agreement (see Note 1 - Rate Regulation - FPL Base Rates Effective January 2017), FPL recorded the reversal of reserve amortization of approximately \$1 million, \$357 million and \$541 million in 2020, 2019 and 2018, respectively. During 2020, 2019 and 2018, FPL capitalized AFUDC at a rate of 6.22%, 6.22% and 5.97%, respectively, which amounted to approximately \$79 million, \$80 million and \$114 million, respectively.

NEER - At December 31, 2020, wind, solar and nuclear plants represented approximately 55%, 13% and 8%, respectively, of NEER's depreciable electric plant in service and other property; the respective amounts at December 31, 2019 were 54%, 12% and 10%. The estimated useful lives of NEER's plants range primarily from 30 to 35 years for wind plants, 25 to 30 years for solar plants and 23 to 47 years for nuclear plants. NEER's oil and gas production assets represented approximately 14% and 15% of NEER's depreciable electric plant in service and other property at December 31, 2020 and 2019, respectively. A number of NEER's generation, regulated transmission and pipeline facilities are encumbered by liens securing various financings. The net book value of NEER's assets serving as collateral was approximately \$11.0 billion at December 31, 2020. Interest capitalized on construction projects amounted to approximately \$168 million, \$135 million and \$94 million during 2020, 2019 and 2018, respectively.

Jointly-Owned Electric Plants - Certain NEE subsidiaries own undivided interests in the jointly-owned facilities described below, and are entitled to a proportionate share of the output from those facilities. The subsidiaries are responsible for their share of the operating costs, as well as providing their own financing. Accordingly, each subsidiary's proportionate share of the facilities and related revenues and expenses is included in the appropriate balance sheet and statement of income captions. NEE's and FPL's respective shares of direct expenses for these facilities are included in fuel, purchased power and interchange expense, O&M expenses, depreciation and amortization expense and taxes other than income taxes and other - net in NEE's and FPL's consolidated statements of income.

NEE's and FPL's proportionate ownership interest in jointly-owned facilities is as follows:

| December 31, 2020 | | | | | | | | | |
|-----------------------|--|---|--|---|--|--|--|--|--|
| Ownership Interest | (-) | | Dep | reciation ^(a) | | nstruction Work Progress | | | |
| | | | | | | | | | |
| 85 % | \$ | 2,260 | \$ | 999 | \$ | 47 | | | |
| 76 % | \$ | 1,300 | \$ | 502 | \$ | 2 | | | |
| | | | | | | | | | |
| 50 % | \$ | 718 | \$ | 241 | \$ | 39 | | | |
| 25 % | \$ | 445 | \$ | 168 | \$ | 2 | | | |
| | | | | | | | | | |
| 88.23 % | \$ | 1,290 | \$ | 412 | \$ | 53 | | | |
| 91.19 % | \$ | 30 | \$ | 9 | \$ | 1 | | | |
| 65 % | \$ | 138 | \$ | 13 | \$ | _ | | | |
| 88.23 % | \$ | 114 | \$ | 9 | \$ | 11 | | | |
| | 85 % 76 % 50 % 25 % 88.23 % 91.19 % 65 % | 85 % \$ 76 % \$ 50 % \$ 25 % \$ 88.23 % \$ 91.19 % \$ 65 % \$ | Ownership Interest Gross Investment (a) 85 % \$ 2,260 76 % \$ 1,300 50 % \$ 718 25 % \$ 445 88.23 % \$ 1,290 91.19 % \$ 30 65 % \$ 138 | Ownership Interest Gross Investment (a) Acc Dep (b) 85 % \$ 2,260 \$ 76 % 76 % \$ 1,300 \$ 718 50 % \$ 718 \$ 445 25 % \$ 445 \$ 445 88.23 % \$ 1,290 \$ 91.19 % 65 % \$ 138 \$ 138 | Ownership Interest Gross Investment(a) Accumulated Depreciation(a) (millions) 85 % \$ 2,260 \$ 999 76 % \$ 1,300 \$ 502 50 % \$ 718 \$ 241 25 % \$ 445 \$ 168 88.23 % \$ 1,290 \$ 412 91.19 % \$ 30 \$ 9 65 % \$ 138 \$ 13 | Ownership Interest Gross Investment(a) Accumulated Depreciation(a) (millions) Correction (millions) 85 % \$ 2,260 \$ 999 \$ 76 % \$ 1,300 \$ 502 | | | |

⁽a) Excludes nuclear fuel.

8. Investments in Partnerships and Joint Ventures

Certain subsidiaries of NEE have noncontrolling interests in various partnerships and joint ventures, essentially all of which own or are in the process of developing natural gas pipelines or own electric generation facilities. At December 31, 2020 and 2019, NEE's investments in partnerships and joint ventures totaled approximately \$5,728 million and \$7,453 million, respectively, which are included in investment in equity method investees on NEE's consolidated balance sheets. NEE's interest in these partnerships and joint ventures primarily range from approximately 31% to 57%. At December 31, 2020 and 2019, the principal entities included in NEE's investments in partnerships and joint ventures were NEP OpCo, Sabal Trail Transmission, LLC (Sabal Trail), Mountain Valley Pipeline, LLC, and Silver State South Solar, LLC.

Summarized combined information for these principal entities is as follows:

| | 2020 | | 2019 |
|--|--------------|-------|--------|
| | (mill | ions) | |
| Net income | \$ 516 | \$ | 128 |
| Total assets | \$ 22,717 | \$ | 20,659 |
| Total liabilities | \$ 6,612 | \$ | 6,956 |
| Partners'/members' equity ^(a) | \$ 16,105 | \$ | 13,703 |
| NEE's share of underlying equity in the principal entities | \$ 3,927 | \$ | 3,723 |
| Difference between investment carrying amount and underlying equity in net assets(b) | 1,312 | | 3,153 |
| NEE's investment carrying amount for the principal entities | \$ 5,239 | \$ | 6,876 |

⁽a) Reflects NEE's interest, as well as third-party interests, in NEP OpCo.

NextEra Energy Resources provides management, administrative and transportation and fuel management services to NEP and its subsidiaries under various agreements (service agreements). NextEra Energy Resources is also party to a cash sweep and credit support (CSCS) agreement with a subsidiary of NEP. At December 31, 2020 and 2019, the cash sweep amounts (due to NEP and its subsidiaries) held in accounts belonging to NextEra Energy Resources or its subsidiaries were approximately \$10 million and \$12 million, respectively, and are included in accounts payable. Fee income related to the CSCS agreement and the service agreements totaled approximately \$120 million, \$101 million and \$94 million for the years ended December 31, 2020, 2019 and 2018, respectively, and is included in operating revenues in NEE's consolidated statements of income. Amounts due from NEP of approximately \$68 million and \$53 million are included in other receivables and \$32 million and \$33 million are included in noncurrent other assets at December 31, 2020 and 2019, respectively. Under the CSCS agreement, NEECH or NextEra Energy Resources guaranteed or provided indemnifications, letters of credit or surety bonds totaling approximately \$640 million at December 31, 2020 primarily related to obligations on behalf of NEP's subsidiaries with maturity dates ranging from

⁽b) Together with its joint interest owner, and subject to certain approvals from the FPSC, FPL intends to retire this unit in early 2022.

⁽c) NEER also owns an approximately 70% interest in Duane Arnold, a nuclear facility that ceased operations in August 2020.

⁽b) Approximately \$2.8 billion in 2020 and \$3.0 billion in 2019 is associated with NEP OpCo; of which approximately 70% relates to goodwill and is not being amortized; the remaining balance is being amortized primarily over a period of 20 to 28 years. The 2020 difference is net of an approximately \$1.5 billion impairment charge related to NextEra Energy Resources' investment in Mountain Valley Pipeline.

2021 to 2059 and included certain project performance obligations, obligations under financing and interconnection agreements and obligations related to the sale of differential membership interests. Payment guarantees and related contracts with respect to unconsolidated entities for which NEE or one of its subsidiaries are the guarantor are recorded on NEE's consolidated balance sheets at fair value. At December 31, 2020, approximately \$31 million related to the fair value of the credit support provided under the CSCS agreement is recorded as noncurrent other liabilities on NEE's consolidated balance sheet.

9. Variable Interest Entities (VIEs)

NEER - At December 31, 2020, NEE consolidates 40 VIEs within the NEER segment. Subsidiaries within the NEER segment are considered the primary beneficiary of these VIEs since they control the most significant activities of these VIEs, including operations and maintenance, and they have the obligation to absorb expected losses of these VIEs.

NextEra Energy Resources consolidates two VIEs which own and operate natural gas electric generation facilities with the capability of producing 1,450 MW. These entities sell their electric output to third parties under power sales contracts with expiration dates in 2021 and 2031. The power sales contracts provide the offtaker the ability to dispatch the facilities and require the offtaker to absorb the cost of fuel. The assets and liabilities of these VIEs were approximately \$188 million and \$22 million, respectively, at December 31, 2020 and \$216 million and \$25 million, respectively, at December 31, 2019. At December 31, 2020 and 2019, the assets of these consolidated VIEs consisted primarily of property, plant and equipment.

Three indirect subsidiaries of NextEra Energy Resources have an approximately 50% ownership interest in five entities which own and operate solar photovoltaic (PV) facilities with the capability of producing a total of approximately 409 MW. Each of the three subsidiaries is considered a VIE since the non-managing members have no substantive rights over the managing members, and is consolidated by NextEra Energy Resources. These five entities sell their electric output to third parties under power sales contracts with expiration dates ranging from 2035 through 2042. The five entities have third-party debt which is secured by liens against the assets of the entities. The debt holders have no recourse to the general credit of NextEra Energy Resources for the repayment of debt. The assets and liabilities of these VIEs were approximately \$751 million and \$607 million, respectively, at December 31, 2020 and \$776 million and \$598 million, respectively, at December 31, 2019. At December 31, 2020 and 2019, the assets and liabilities of the VIEs consisted primarily of property, plant and equipment and long-term debt.

NEE consolidates a NEET VIE that is constructing an approximately 280-mile electricity transmission line. A NEET subsidiary is the primary beneficiary and controls the most significant activities during the construction period, including controlling the construction budget. NEET is entitled to receive 50% of the profits and losses of the entity. The assets and liabilities of the VIE were approximately \$423 million and \$68 million, respectively, at December 31, 2020, and \$173 million and \$29 million, respectively, at December 31, 2019. At December 31, 2020 and 2019, the assets and liabilities of this VIE consisted primarily of property, plant and equipment and accounts payable.

Beginning in the fourth quarter of 2020, NextEra Energy Resources consolidates a VIE which has a 10% direct ownership interest in wind generation facilities and solar PV facilities (see Note 1 - Sale of Noncontrolling Ownership Interests) which have the capacity of producing approximately 400 MW and 599 MW, respectively. These entities sell their electric output under power sales contracts to third parties with expiration dates ranging from 2025 through 2040. These entities are also considered a VIE because the holders of differential membership interests in these entities do not have substantive rights over the significant activities of these entities. The assets and liabilities of the VIE were approximately \$1.6 billion and \$0.4 billion, respectively, at December 31, 2020 and consisted primarily of property, plant and equipment and accounts payable.

The other 33 NextEra Energy Resources VIEs that are consolidated relate to certain subsidiaries which have sold differential membership interests in entities which own and operate wind electric generation and solar PV facilities with the capability of producing a total of approximately 10,513 MW and 778 MW, respectively. These entities sell their electric output either under power sales contracts to third parties with expiration dates ranging from 2024 through 2053 or in the spot market. These entities are considered VIEs because the holders of differential membership interests do not have substantive rights over the significant activities of these entities. NextEra Energy Resources has financing obligations with respect to these entities, including third-party debt which is secured by liens against the generation facilities and the other assets of these entities or by pledges of NextEra Energy Resources' ownership interest in these entities. The debt holders have no recourse to the general credit of NEER for the repayment of debt. The assets and liabilities of these VIEs totaled approximately \$16.2 billion and \$1.7 billion, respectively, at December 31, 2020. There were 26 of these consolidated VIEs at December 31, 2019, and the assets and liabilities of those VIEs at such date totaled approximately \$11.3 billion and \$0.8 billion, respectively. At December 31, 2020 and 2019, the assets and liabilities of these VIEs consisted primarily of property, plant and equipment and accounts payable.

Other - At December 31, 2020 and 2019, several NEE subsidiaries had investments totaling approximately \$3,704 million (\$3,124 million at FPL) and \$3,247 million (\$2,717 million at FPL), respectively, which are included in special use funds and noncurrent other assets on NEE's consolidated balance sheets and in special use funds on FPL's consolidated balance sheets. These investments represented primarily commingled funds and mortgage-backed securities. NEE subsidiaries, including FPL, are not the primary beneficiaries and therefore do not consolidate any of these entities because they do not control any of the

ongoing activities of these entities, were not involved in the initial design of these entities and do not have a controlling financial interest in these entities.

Certain subsidiaries of NEE have noncontrolling interests in entities accounted for under the equity method, including NEE's noncontrolling interest in NEP OpCo. These entities are limited partnerships or similar entity structures in which the limited partners or non-managing members do not have substantive rights over the significant activities of these entities, and therefore are considered VIEs. NEE is not the primary beneficiary because it does not have a controlling financial interest in these entities, and therefore does not consolidate any of these entities. NEE's investment in these entities totaled approximately \$3,932 million and \$4,254 million at December 31, 2020 and 2019, respectively. At December 31, 2020, subsidiaries of NEE had commitments to invest additional amounts in five of the entities. Such commitments are included in the NEER amounts in the table in Note 15 - Contracts.

10. Leases

NEE has operating and finance leases primarily related to purchased power agreements, land use agreements that convey exclusive use of the land during the arrangement for certain of its renewable energy projects and substations, buildings and equipment. Operating and finance leases primarily have fixed payments with expected expiration dates ranging from 2021 to 2052, with the exception of operating leases related to three land use agreements with an expiration date of 2106, some of which include options to extend the leases up to 20 years and some have options to terminate at NEE's discretion. At December 31, 2020, NEE's ROU assets and lease liabilities for operating leases totaled approximately \$535 million and \$541 million, respectively; the respective amounts at December 31, 2019 were \$499 million and \$498 million. At December 31, 2020, NEE's ROU assets and lease liabilities for finance leases totaled approximately \$128 million and \$124 million, respectively; the respective amounts at December 31, 2019 were \$62 million and \$56 million. NEE's lease liabilities at December 31, 2020 and 2019 were calculated using a weighted-average incremental borrowing rate at the lease inception of 3.81% and 3.73%, respectively, for operating leases and 3.50% and 3.15%, respectively, for finance leases, and a weighted-average remaining lease term of 33 years and 31 years, respectively, for operating leases and 25 years and 14 years, respectively, for finance leases. At December 31, 2020, expected lease payments over the remaining terms of the leases were approximately \$1.2 billion with no one year being material. NEE's operating lease cost for the years ended December 31, 2020 and 2019 totaled approximately \$95 million and \$91 million, respectively. During the year ended December 31, 2020 and 2019, NEE's ROU assets obtained in exchange for operating lease obligations totaled approximately \$121 million and \$450 million, respectively, and in 2019 primarily relate to leases acquired with the Gulf Power and Trans Bay acquisitions (see Note 6). Other operating and finance lease-related amounts were not material to NEE's consolidated statements of income or cash flows for the periods presented.

NEE has sales-type leases primarily related to a natural gas and oil electric generation facility and certain battery storage facilities that sell their electric output under power sales agreements to third parties which provide the customers the ability to dispatch the facilities. At December 31, 2020 and 2019, NEE recorded a net investment in sales-type leases of approximately \$47 million and \$50 million, respectively, and losses at commencement of sales-type leases due to the variable nature of the lease payments of approximately \$20 million for the year ended December 31, 2018, which are recorded in gains on disposal of businesses/assets - net in NEE's consolidated statements of income. At December 31, 2020, the power sales agreements have expiration dates from 2021 to 2043 and NEE expects to receive approximately \$117 million of lease payments over the remaining terms of the power sales agreements with no one year being material.

11. Asset Retirement Obligations

NEE's AROs relate primarily to decommissioning obligations of FPL's and NEER's nuclear units and to obligations for the dismantlement of certain of NEER's wind and solar facilities. For NEE's rate-regulated operations, including FPL, the accounting provisions result in timing differences in the recognition of legal asset retirement costs for financial reporting purposes and the method the regulator allows for recovery in rates. See Note 1 - Rate Regulation and - Decommissioning of Nuclear Plants, Dismantlement of Plants and Other Accrued Asset Removal Costs.

A rollforward of NEE's and FPL's AROs is as follows:

| | NEE | | FPL |
|--|------------------------|------|----------------------|
| | (millio | ons) | |
| Balances, December 31, 2018 | \$ 3,135 | \$ | 2,147 |
| Liabilities incurred | 100 | | 1 |
| Accretion expense | 172 | | 107 |
| Liabilities settled | (65) ^(a) |) | (1) |
| Revision in estimated cash flows - net | 32 ^(b) |) | 14 ^(b) |
| Additions from acquisitions | 132 ^(c) |) | _ |
| Balances, December 31, 2019 | 3,506 ^(d) |) | 2,268 ^(d) |
| Liabilities incurred | 138 | | _ |
| Accretion expense | 169 | | 100 |
| Liabilities settled | (53) | | (6) |
| Revision in estimated cash flows - net | (594) ^(e) |) | (558) ^(e) |
| Balances, December 31, 2020 | \$ 3,166 (d) | \$ | 1,804 (d) |

⁽a) Primarily reflects sales of ownership interests to subsidiaries of NEP. See Note 1 - Disposal of Businesses/Assets.

Restricted funds for the payment of future expenditures to decommission NEE's and FPL's nuclear units included in special use funds on NEE's and FPL's consolidated balance sheets are presented below (see Note 4 - Special Use Funds). Duane Arnold is being actively decommissioned and was granted an exemption from the NRC, which allows for use of the funds for certain other site restoration activities in addition to decommissioning obligations recorded as AROs.

| | NEE | | FPL |
|-----------------------------|-------------|-------|-------|
| | (milli | ions) | |
| Balances, December 31, 2020 | \$ 7,703 | \$ | 5,271 |
| Balances, December 31, 2019 | \$ 6,880 | \$ | 4,697 |

NEE and FPL have identified but not recognized ARO liabilities related to the majority of their electric transmission and distribution assets and pipelines resulting from easements over property not owned by NEE or FPL. These easements are generally perpetual and only require retirement action upon abandonment or cessation of use of the property or facility for its specified purpose. The related ARO liability is not estimable for such easements as NEE and FPL intend to use these properties indefinitely. In the event NEE or FPL decide to abandon or cease the use of a particular easement, an ARO liability would be recorded at that time.

12. Employee Retirement Benefits

Employee Pension Plan and Other Benefits Plans - NEE sponsors a qualified noncontributory defined benefit pension plan for substantially all employees of NEE and its subsidiaries. NEE also has a supplemental executive retirement plan (SERP), which includes a non-qualified supplemental defined benefit pension component that provides benefits to a select group of management and highly compensated employees, and sponsors a contributory postretirement plan for other benefits for retirees of NEE and its subsidiaries meeting certain eligibility requirements. The total accrued benefit cost of the SERP and postretirement plans is approximately \$323 million (\$155 million for FPL) and \$313 million (\$167 million for FPL) at December 31, 2020 and 2019, respectively.

⁽b) Includes an increase of approximately \$75 million for additional estimated ash pond closure costs at Scherer, partly offset by a decrease of approximately \$71 million due to the approval of Turkey Point Units Nos. 3 and 4 license renewals for an additional 20 years.

⁽c) See Note 6 for 2019 acquisitions.

⁽d) Includes the current portion of AROs as of December 31, 2020 and 2019 of approximately \$109 million (\$21 million for FPL) and \$49 million (none for FPL), respectively, which is included in other current liabilities on NEE's and FPL's consolidated balance sheets.

⁽e) Primarily reflects the effect of revised cost estimates for decommissioning FPL's nuclear units consistent with the updated nuclear decommissioning studies filed with the FPSC in December 2020.

Pension Plan Assets, Benefit Obligations and Funded Status - The changes in assets, benefit obligations and the funded status of the pension plan are as follows:

| | 2020 | | | 2019 |
|--|------|--------|------|-------|
| | | (milli | ons) | |
| Change in pension plan assets: | | | | |
| Fair value of plan assets at January 1 | \$ | 4,800 | \$ | 3,806 |
| Actual return on plan assets | | 723 | | 736 |
| Benefit payments | | (209) | | (235) |
| Acquisitions ^(a) | | _ | | 493 |
| Fair value of plan assets at December 31 | \$ | 5,314 | \$ | 4,800 |
| Change in pension benefit obligation: | | | | |
| Obligation at January 1 | \$ | 3,363 | \$ | 2,522 |
| Service cost | | 85 | | 80 |
| Interest cost | | 92 | | 114 |
| Acquisitions ^(a) | | _ | | 503 |
| Special termination benefits ^(b) | | 16 | | 19 |
| Plan amendments | | 1 | | 3 |
| Actuarial losses - net ^(c) | | 259 | | 357 |
| Benefit payments | | (209) | | (235) |
| Obligation at December 31 ^(d) | \$ | 3,607 | \$ | 3,363 |
| Funded status: | | | | |
| Prepaid pension benefit costs at NEE at December 31 | \$ | 1,707 | \$ | 1,437 |
| Prepaid pension benefit costs at FPL at December 31 ^(e) | \$ | 1,554 | \$ | 1,477 |

⁽a) Relates to substantially funded pension obligations in connection with the acquisition of Gulf Power, see Note 6 - Gulf Power Company.

NEE's unrecognized amounts included in accumulated other comprehensive income (loss) yet to be recognized as components of prepaid pension benefit costs are as follows:

| | 20 | 020 | | 2019 |
|---|----|--------|------|-------|
| | | (milli | ons) | |
| Unrecognized prior service benefit (net of \$1 and \$2 tax expense, respectively) | \$ | 2 | \$ | 2 |
| Unrecognized losses (net of \$24 and \$37 tax benefit, respectively) | | (60) | | (108) |
| Total | \$ | (58) | \$ | (106) |

NEE's unrecognized amounts included in regulatory assets yet to be recognized as components of net prepaid pension benefit costs are as follows:

| | 2020 | | 2019 |
|------------------------------------|------------|------|------|
| | (milli | ons) | |
| Unrecognized prior service benefit | \$ (1) | \$ | (2) |
| Unrecognized losses | 163 | | 263 |
| Total | \$ 162 | \$ | 261 |

The following table provides the assumptions used to determine the benefit obligation for the pension plan. These rates are used in determining net periodic pension income in the following year.

| | 2020 | 2019 |
|--|--------|--------|
| Discount rate ^(a) | 2.53 % | 3.22 % |
| Salary increase | 4.40 % | 4.40 % |
| Weighted-average interest crediting rate | 3.82 % | 3.83 % |

⁽a) The method of estimating the interest cost component of net periodic benefit costs uses a full yield curve approach by applying a specific spot rate along the yield curve.

⁽b) Reflects enhanced early retirement programs.

⁽c) Primarily driven by decrease in discount rates.

⁽d) NEE's accumulated pension benefit obligation, which includes no assumption about future salary levels, at December 31, 2020 and 2019 was approximately \$3,521 million and \$3,281 million, respectively.

⁽e) Reflects FPL's allocated benefits under NEE's pension plan.

NEE's investment policy for the pension plan recognizes the benefit of protecting the plan's funded status, thereby avoiding the necessity of future employer contributions. Its broad objectives are to achieve a high rate of total return with a prudent level of risk taking while maintaining sufficient liquidity and diversification to avoid large losses and preserve capital over the long term.

The NEE pension plan fund's current target asset allocation, which is expected to be reached over time, is 45% equity investments, 32% fixed income investments, 13% alternative investments and 10% convertible securities. The pension fund's investment strategy emphasizes traditional investments, broadly diversified across the global equity and fixed income markets, using a combination of different investment styles and vehicles. The pension fund's equity and fixed income holdings consist of both directly held securities as well as commingled investment arrangements such as common and collective trusts, pooled separate accounts, registered investment companies and limited partnerships. The pension fund's convertible security assets are principally direct holdings of convertible securities and include a convertible security oriented limited partnership. The pension fund's alternative investments consist primarily of private equity and real estate oriented investments in limited partnerships as well as absolute return oriented limited partnerships that use a broad range of investment strategies on a global basis.

The fair value measurements of NEE's pension plan assets by fair value hierarchy level are as follows:

| | December 31, 2020 ^(a) | | | | | | | | | | | |
|--|--|-------|---|-------|--|---|----|-------|--|--|--|--|
| | Quoted Prices in Active Markets for Identical Assets or Liabilities (Level 1) | | Significant Other Observable Inputs (Level 2) | | Significant Unobservable Inputs (Level 3) | | | Total | | | | |
| | | | (milli | ons) | | | | | | | | |
| Equity securities ^(b) | \$ | 2,017 | \$ | 10 | \$ | 3 | \$ | 2,030 | | | | |
| Equity commingled vehicles ^(c) | | _ | | 668 | | _ | | 668 | | | | |
| U.S. Government and municipal bonds | | 169 | | 8 | | _ | | 177 | | | | |
| Corporate debt securities ^(d) | | _ | | 340 | | _ | | 340 | | | | |
| Asset-backed securities | | _ | | 375 | | _ | | 375 | | | | |
| Debt security commingled vehicles ^(e) | | _ | | 201 | | _ | | 201 | | | | |
| Convertible securities ^(f) | | 64 | | 453 | | _ | | 517 | | | | |
| Total investments in the fair value hierarchy | \$ | 2,250 | \$ | 2,055 | \$ | 3 | | 4,308 | | | | |
| Total investments measured at net asset value ^(g) | | | | | | | | 1,006 | | | | |
| Total fair value of plan assets | | | | | | | \$ | 5,314 | | | | |

⁽a) See Notes 3 and 4 for discussion of fair value measurement techniques and inputs.

⁽b) Includes foreign investments of \$881 million.(c) Includes foreign investments of \$156 million.

⁽d) Includes foreign investments of \$130 million.

⁽e) Includes foreign investments of \$5 million.

⁽f) Includes foreign investments of \$35 million.

g) Includes foreign investments of \$153 million.

| | December 31, 2019 ^(a) | | | | | | | | | | | |
|--|----------------------------------|--|---------------------------------------|---------------------|--|----|-------|--|--|--|--|--|
| | in Mar Identi or L | ed Prices Active rkets for cal Assets iabilities evel 1) | Signit Oth Obser Inp (Lev | ner vable uts | Significant Unobservable Inputs (Level 3) | | Total | | | | | |
| | | | | (milli | ions) | | | | | | | |
| Equity securities ^(b) | \$ | 1,593 | \$ | 9 | \$ 3 | \$ | 1,605 | | | | | |
| Equity commingled vehicles ^(c) | | _ | | 706 | _ | | 706 | | | | | |
| U.S. Government and municipal bonds | | 95 | | 7 | _ | | 102 | | | | | |
| Corporate debt securities ^(d) | | _ | | 247 | _ | | 247 | | | | | |
| Asset-backed securities | | _ | | 416 | _ | | 416 | | | | | |
| Debt security commingled vehicles ^(e) | | 47 | | 143 | _ | | 190 | | | | | |
| Convertible securities ^(f) | | 32 | | 372 | | | 404 | | | | | |
| Total investments in the fair value hierarchy | \$ | 1,767 | \$ | 1,900 | \$ 3 | | 3,670 | | | | | |
| Total investments measured at net asset value ^(g) | | | | | | | 1,130 | | | | | |
| Total fair value of plan assets | | | | | | \$ | 4,800 | | | | | |

⁽a) See Notes 3 and 4 for discussion of fair value measurement techniques and inputs.

Expected Cash Flows - The following table provides information about benefit payments expected to be paid by the pension plan for each of the following calendar years (in millions):

| 2021 | \$ 228 |
|-------------|-------------|
| 2022 | \$ 200 |
| 2023 | \$ 202 |
| 2024 | \$ 204 |
| 2025 | \$ 206 |
| 2026 - 2030 | \$ 1,024 |

Net Periodic Income - The components of net periodic income for the plans are as follows:

| | Pension Benefits | | | | | Postretirement Benefits | | | | | | |
|---------------------------------------|------------------|------|-------|------|--------|-------------------------|------|------|------|----|------|--|
| | 2020 | 2019 | | 2018 | | 2020 | | 2019 | | | 2018 | |
| | - | | | | (milli | ons) |) | | | | | |
| Service cost | \$ 85 | \$ | 80 | \$ | 70 | \$ | 1 | \$ | 1 | \$ | 1 | |
| Interest cost | 92 | | 114 | | 82 | | 8 | | 9 | | 7 | |
| Expected return on plan assets | (321) | | (312) | | (276) | | _ | | _ | | _ | |
| Amortization of actuarial loss | 18 | | _ | | _ | | 3 | | | | _ | |
| Amortization of prior service benefit | (1) | | (1) | | (1) | | (16) | | (15) | | (15) | |
| Special termination benefits | 16 | | 19 | | 35 | | | | | | | |
| Net periodic income at NEE | \$ (111) | \$ | (100) | \$ | (90) | \$ | (4) | \$ | (5) | \$ | (7) | |
| Net periodic income allocated to FPL | \$ (77) | \$ | (71) | \$ | (57) | \$ | (3) | \$ | (4) | \$ | (6) | |

⁽b) Includes foreign investments of \$741 million.

c) Includes foreign investments of \$141 million.

⁽d) Includes foreign investments of \$76 million.

⁽e) Includes foreign investments of \$5 million.

⁽f) Includes foreign investments of \$20 million. (g) Includes foreign investments of \$190 million.

Other Comprehensive Income - The components of net periodic income recognized in OCI for the pension plan are as follows:

| | 2 | 020 | 2019 | | 2018 |
|--|----|-----|------------|------|------|
| | | | (millions) | | |
| Net gains (losses) (net of \$13 tax expense, \$10 tax benefit and \$4 tax benefit, respectively) | \$ | 42 | \$ (36 |) \$ | (13) |
| Amortization of unrecognized losses (net of \$1 tax expense) | | 5 | _ | | _ |
| Total | \$ | 47 | \$ (36 |) \$ | (13) |

Regulatory Assets (Liabilities) - The components of net periodic income recognized during the year in regulatory assets (liabilities) for the pension plan are as follows:

| | 20 |)20 | 2019 |
|-------------------------------------|----|------------|-------|
| | | (millions) | |
| Prior service cost | \$ | 1 \$ | _ |
| Unrecognized gains | | (89) | (113) |
| Amortization of prior service cost | | 1 \$ | 1 |
| Amortization of unrecognized losses | | (12) | _ |
| Total | \$ | (99) \$ | (112) |

The assumptions used to determine net periodic pension income for the pension plan are as follows:

| | 2020 | 2019 | 2018 |
|---|--------|--------|--------|
| Discount rate | 3.22 % | 4.26 % | 3.59 % |
| Salary increase | 4.40 % | 4.40 % | 4.10 % |
| Expected long-term rate of return, net of investment management fees ^(a) | 7.35 % | 7.35 % | 7.35 % |
| Weighted-average interest crediting rate | 3.83 % | 3.88 % | 3.94 % |

⁽a) In developing the expected long-term rate of return on assets assumption for its pension plan, NEE evaluated input, including other qualitative and quantitative factors, from its actuaries and consultants, as well as information available in the marketplace. NEE considered different models, capital market return assumptions and historical returns for a portfolio with an equity/bond asset mix similar to its pension fund. NEE also considered its pension fund's historical compounded returns.

Employee Contribution Plan - NEE offers an employee retirement savings plan which allows eligible participants to contribute a percentage of qualified compensation through payroll deductions. NEE makes matching contributions to participants' accounts. Defined contribution expense pursuant to this plan was approximately \$64 million, \$58 million and \$54 million for NEE (\$37 million, \$36 million and \$34 million for FPL) for the years ended December 31, 2020, 2019 and 2018, respectively.

13. Debt

Long-term debt consists of the following:

| | | 2020 | | 201 | 9 | | | | |
|--|------------------|------------|---------------------------------------|--------------------|---------------------------------------|--|--|--|--|
| | Maturity Date | Balance | Weighted- Average Interest Rate | Balance | Weighted- Average Interest Rate | | | | |
| (2) | | (millions) | | (millions) | | | | | |
| FPL: ^(a) | | | | | | | | | |
| First mortgage bonds - fixed | 2023-2049 | \$ 13,09 | 0 4.32 % | \$ 12,005 | 4.46 % | | | | |
| Pollution control, solid waste disposal and industrial development revenue bonds - primarily variable ^(b) | 2021-2049 | 94 | 8 0.12 % | 1,076 | 1.67 % | | | | |
| Senior unsecured notes - variable ^{(c)(d)} | 2023-2070 | 1,80 | 6 0.44 % | 1,236 | 2.18 % | | | | |
| Unamortized debt issuance costs and discount | | (16 | 8) | (156) | | | | | |
| Total long-term debt of FPL | | 15,67 | 6 | 14,161 | | | | | |
| Less current portion of long-term debt | | 5 | 4 | 30 | | | | | |
| Long-term debt of FPL, excluding current portion GULF POWER: ^(a) | | 15,62 | 2 | 14,131 | | | | | |
| Senior unsecured notes - fixed | 2022-2044 | 81 | 5 4.05 % | 990 | 4.17 % | | | | |
| Other long-term debt - primarily variable ^(b) | 2021-2050 | 75 | 9 0.70 % | 709 | 1.93 % | | | | |
| Unamortized debt issuance costs and discount | | (1 | 4) | (14) | | | | | |
| Total long-term debt of Gulf Power | | 1,56 | 0 | 1,685 | | | | | |
| Less current portion of long-term debt | | 30 | 0 | 175 | | | | | |
| Long-term debt of Gulf Power, excluding current portion | | 1,26 | 0 | 1,510 | | | | | |
| NEER: | | | | | | | | | |
| NextEra Energy Resources: | | | | | | | | | |
| Senior secured limited-recourse long-term debt - primarily variable ^{(d)(e)} | 2024-2049 | 3,32 | 5 2.33 % | 3,419 | 3.79 % | | | | |
| Other long-term debt - primarily variable ^{(d)(e)} | 2024-2040 | 45 | 0 2.72 % | 440 ^(f) | 3.78 % | | | | |
| NEET - long-term debt - primarily fixed ^(e) | 2021-2049 | 93 | 7 3.09 % | 837 | 3.50 % | | | | |
| Unamortized debt issuance costs and premium | | (6 | 5) | (74) | | | | | |
| Total long-term debt of NEER | | 4,64 | 7 | 4,622 | | | | | |
| Less current portion of long-term debt | | 23 | 9 | 215 | | | | | |
| Long-term debt of NEER, excluding current portion | | 4,40 | 8 | 4,407 | | | | | |
| NEECH: | | | | | | | | | |
| Debentures - fixed ^(e) | 2021-2030 | 11,54 | 0 2.86 % | 9,550 | 3.05 % | | | | |
| Debentures - variable ^(d) | 2021-2022 | 1,22 | 5 0.80 % | 1,375 | 3.00 % | | | | |
| Debentures, related to NEE's equity units - fixed | 2024-2025 | 6,00 | 0 1.46 % | 1,500 | 2.10 % | | | | |
| Junior subordinated debentures - primarily fixed ^(e) | 2057-2079 | 3,69 | 3 4.78 % | 4,643 | 5.13 % | | | | |
| Japanese yen denominated long-term debt - primarily variable $^{(d)(e)(g)}$ | 2023-2030 | 65 | 0 1.49 % | 645 | 3.10 % | | | | |
| Australian dollar denominated long-term debt - fixed ^(g) | 2026 | 38 | 5 2.20 % | 351 | 2.59 % | | | | |
| Other long-term debt - fixed | 2021 | 22 | 1 0.92 % | 524 | 2.00 % | | | | |
| Other long-term debt - variable ^(d) | 2021 | 60 | 0 0.70 % | 750 | 2.60 % | | | | |
| Unamortized debt issuance costs, premium and discount | | (11 | 5) | (139) | | | | | |
| Total long-term debt of NEECH | | 24,19 | 9 | 19,199 | | | | | |
| Less current portion of long-term debt | | 3,54 | | 1,704 | | | | | |
| Long-term debt of NEECH, excluding current portion | | 20,65 | <u>4</u> | 17,495 | | | | | |
| Total long-term debt | | \$ 41,94 | 4 | \$ 37,543 | | | | | |

⁽a) See Note 6 - Merger of FPL and Gulf Power regarding FPL's assumption of all of Gulf Power's outstanding debt on January 1, 2021.

⁽b) Includes variable rate tax exempt bonds that permit individual bondholders to tender the bonds for purchase at any time prior to maturity. In the event these variable rate tax exempt bonds are tendered for purchase, they would be remarketed by a designated remarketing agent in accordance with the related indenture. If the remarketing is unsuccessful, FPL or Gulf Power, as the case may be, would be required to purchase the variable rate tax exempt bonds. At December 31, 2020, variable rate tax exempt bonds totaled approximately \$948 million at FPL and \$426 million at Gulf Power. All variable rate tax exempt bonds tendered for purchase have been successfully remarketed. FPL's and Gulf Power's syndicated revolving credit facilities, as the case may be, are available to support the purchase of the variable rate tax exempt bonds. Variable interest rate is established at various intervals by the remarketing agent. Gulf Power's remaining debt is primarily variable which is based on an underlying index plus a margin.

⁽c) Includes approximately \$556 million of floating rate notes that permit individual noteholders to require repayment prior to maturity. FPL's syndicated revolving credit facilities are available to support the purchase of the senior unsecured notes.

⁽d) Variable rate is based on an underlying index plus a specified margin.

e) Interest rate contracts, primarily swaps, have been entered into with respect to certain of these debt issuances. See Note 3.

⁽f) Excludes approximately \$463 million classified as held for sale, which is included in current other liabilities on NEE's consolidated balance sheets. See Note 1 - Disposal of Businesses/Assets.

g) Foreign currency contracts have been entered into with respect to these debt issuances. See Note 3.

As of December 31, 2020, minimum annual maturities of long-term debt for NEE are approximately \$4,138 million, \$2,471 million, \$3,329 million, \$3,564 million and \$7,640 million for 2021, 2022, 2023, 2024 and 2025, respectively. The respective amounts for FPL are approximately \$54 million, \$96 million, \$1,765 million, \$646 million and \$1,700 million.

At December 31, 2020 and 2019, short-term borrowings had a weighted-average interest rate of 0.35% (0.17% for FPL) and 1.95% (1.80% for FPL), respectively. Subsidiaries of NEE, including FPL, had credit facilities with available capacity at December 31, 2020 of approximately \$11.9 billion (\$3.6 billion for FPL), of which approximately \$11.8 billion (\$3.6 billion for FPL) relate to revolving line of credit facilities and \$65 million (none for FPL) relate to letter of credit facilities. Certain of the revolving line of credit facilities provide for the issuance of letters of credit at December 31, 2020 of up to approximately \$2.0 billion (\$572 million for FPL). The issuance of letters of credit under certain revolving line of credit facilities is subject to the aggregate commitment of the relevant banks to issue letters of credit under the applicable facility. See Note 6 - Merger of FPL and Gulf Power regarding FPL's assumption of Gulf Power's revolving credit facilities on January 1, 2021.

NEE has guaranteed certain payment obligations of NEECH, including most of those under NEECH's debt, including all of its debentures and commercial paper issuances, as well as most of its payment guarantees and indemnifications. NEECH has guaranteed certain debt and other obligations of subsidiaries within the NEER segment.

In August 2018, NEECH completed a remarketing of approximately \$700 million aggregate principal amount of its Series H Debentures due September 1, 2020 (Series H Debentures) that were issued in September 2015 as components of equity units issued concurrently by NEE (September 2015 equity units). The Series H Debentures were fully and unconditionally guaranteed by NEE. In connection with the remarketing of the Series H Debentures, the interest rate on the Series H Debentures was reset to 3.342% per year, and interest was payable on March 1 and September 1 of each year, commencing September 1, 2018. In connection with the settlement of the contracts to purchase NEE common stock that were issued as components of the September 2015 equity units, in the third quarter of 2018, NEE issued approximately 6.2 million shares of common stock (24.9 million shares after giving effect to the 2020 stock split) in exchange for \$700 million.

In August 2019, NEECH completed a remarketing of \$1.5 billion aggregate principal amount of its Series I Debentures due September 1, 2021 (Series I Debentures) that were issued in August 2016 as components of equity units issued concurrently by NEE (August 2016 equity units). The Series I Debentures are fully and unconditionally guaranteed by NEE. In connection with the remarketing of the Series I Debentures, the interest rate on the Series I Debentures was reset to 2.403% per year, and interest is payable on March 1 and September 1 of each year, commencing September 1, 2019. In connection with the settlement of the contracts to purchase NEE common stock that were issued as components of the August 2016 equity units, in the third quarter of 2019, NEE issued approximately 9.5 million shares of common stock (38.2 million shares after giving effect to the 2020 stock split) in exchange for \$1.5 billion.

As a result of the 2020 stock split (and other adjustments related to the current dividend rate with respect to the 4.872% Corporate Units), the fixed settlement rates of NEE's three outstanding series of Corporate Units have been adjusted as described below. In addition, the Corporate Units provide that the applicable market value (as described below) for each series of Corporate Units will also be adjusted (when determined) to give effect to the 2020 stock split and certain other anti-dilution adjustments to determine the applicable settlement rate. However, for purposes of the presentation below, corresponding adjustments were instead made to the reference prices and the threshold appreciation prices for each series of Corporate Units to present the practical effect of the antidilution adjustments as of December 31, 2020.

In September 2019, NEE sold \$1.5 billion of equity units (initially consisting of Corporate Units). Each equity unit has a stated amount of \$50 and consists of a contract to purchase NEE common stock (stock purchase contract) and, initially, a 5% undivided beneficial ownership interest in a Series J Debenture due September 1, 2024, issued in the principal amount of \$1,000 by NEECH. Each stock purchase contract requires the holder to purchase by no later than September 1, 2022 (the final settlement date) for a price of \$50 in cash, a number of shares of NEE common stock (subject to antidilution adjustments) based on a price per share range described in the following sentence. If purchased on the final settlement date, as of December 31, 2020, the number of shares issued per equity unit would (subject to antidilution adjustments) range from 0.8940 shares if the applicable market value of a share of NEE common stock is less than or equal to \$55.93 (the adjusted reference price) to 0.7156 shares if the applicable market value of a share is equal to or greater than \$69.91 (the adjusted threshold appreciation price), with the applicable market value to be determined using the average closing prices of NEE common stock over a 20-day trading period ending August 29, 2022. Total annual distributions on the equity units are at the rate of 4.872%, consisting of interest on the debentures (2.10% per year) and payments under the stock purchase contracts (2.772% per year). The interest rate on the debentures is expected to be reset on or after March 1, 2022. A holder of an equity unit may satisfy its purchase obligation with proceeds raised from remarketing the NEECH debentures that are part of its equity unit. The undivided beneficial ownership interest in the NEECH debenture that is a component of each Corporate Unit is pledged to NEE to secure the holder's obligation to purchase NEE common stock under the related stock purchase contract. If a successful remarketing does not occur on or before the third business day prior to the final settlement date, and a holder has not notified NEE of its intention to settle the stock purchase contract with cash, the debentures that are components of the Corporate Units will be used to satisfy in full the holders' obligations to purchase NEE common stock under the related stock purchase contracts on the final settlement date. The debentures are fully and unconditionally guaranteed by NEE.

In February 2020, NEE sold \$2.5 billion of equity units (initially consisting of Corporate Units), Each equity unit has a stated amount of \$50 and consists of a contract to purchase NEE common stock (stock purchase contract) and, initially, a 5% undivided beneficial ownership interest in a Series K Debenture due March 1, 2025, issued in the principal amount of \$1,000 by NEECH. Each stock purchase contract requires the holder to purchase by no later than March 1, 2023 (the final settlement date) for a price of \$50 in cash, a number of shares of NEE common stock (subject to antidilution adjustments) based on a price per share range described in the following sentence. If purchased on the final settlement date, as of December 31, 2020, the number of shares issued per equity unit would (subject to antidilution adjustments) range from 0.7092 shares if the applicable market value of a share of NEE common stock is less than or equal to \$70.51 (the adjusted reference price) to 0.5672 shares if the applicable market value of a share is equal to or greater than \$88.14 (the adjusted threshold appreciation price), with the applicable market value to be determined using the average closing prices of NEE common stock over a 20-day trading period ending February 24, 2023. Total annual distributions on the equity units are at the rate of 5.279%, consisting of interest on the debentures (1.84% per year) and payments under the stock purchase contracts (3.439% per year). The interest rate on the debentures is expected to be reset on or after September 1, 2022. A holder of an equity unit may satisfy its purchase obligation with proceeds raised from remarketing the NEECH debentures that are part of its equity unit. The undivided beneficial ownership interest in the NEECH debenture that is a component of each Corporate Unit is pledged to NEE to secure the holder's obligation to purchase NEE common stock under the related stock purchase contract. If a successful remarketing does not occur on or before the third business day prior to the final settlement date, and a holder has not notified NEE of its intention to settle the stock purchase contract with cash, the debentures that are components of the Corporate Units will be used to satisfy in full the holders' obligations to purchase NEE common stock under the related stock purchase contracts on the final settlement date. The debentures are fully and unconditionally guaranteed by NEE.

In September 2020, NEE sold \$2.0 billion of equity units (initially consisting of Corporate Units). Each equity unit has a stated amount of \$50 and consists of a contract to purchase NEE common stock (stock purchase contract) and, initially, a 5% undivided beneficial ownership interest in a Series L Debenture due September 1, 2025, issued in the principal amount of \$1,000 by NEECH. Each stock purchase contract requires the holder to purchase by no later than September 1, 2023 (the final settlement date) for a price of \$50 in cash, a number of shares of NEE common stock (subject to antidilution adjustments) based on a price per share range described in the following sentence. If purchased on the final settlement date, as of December 31, 2020, the number of shares issued per equity unit would (subject to antidilution adjustments) range from 0.6764 shares if the applicable market value of a share of NEE common stock is less than or equal to \$73.93 (the adjusted reference price) to 0.5412 shares if the applicable market value of a share is equal to or greater than \$92.41 (the adjusted threshold appreciation price), with the applicable market value to be determined using the average closing prices of NEE common stock over a 20-day trading period ending August 29, 2023. Total annual distributions on the equity units are at the rate of 6.219%, consisting of interest on the debentures (0.509% per year) and payments under the stock purchase contracts (5.710% per year). The interest rate on the debentures is expected to be reset on or after March 1, 2023. A holder of an equity unit may satisfy its purchase obligation with proceeds raised from remarketing the NEECH debentures that are part of its equity unit. The undivided beneficial ownership interest in the NEECH debenture that is a component of each Corporate Unit is pledged to NEE to secure the holder's obligation to purchase NEE common stock under the related stock purchase contract. If a successful remarketing does not occur on or before the third business day prior to the final settlement date, and a holder has not notified NEE of its intention to settle the stock purchase contract with cash, the debentures that are components of the Corporate Units will be used to satisfy in full the holders' obligations to purchase NEE common stock under the related stock purchase contracts on the final settlement date. The debentures are fully and unconditionally guaranteed by NEE.

Prior to the issuance of NEE's common stock, the stock purchase contracts, if dilutive, will be reflected in NEE's diluted earnings per share calculations using the treasury stock method. Under this method, the number of shares of NEE common stock used in calculating diluted earnings per share is deemed to be increased by the excess, if any, of the number of shares that would be issued upon settlement of the stock purchase contracts over the number of shares that could be purchased by NEE in the market, at the average market price during the period, using the proceeds receivable upon settlement.

14. Equity

Earnings Per Share - The reconciliation of NEE's basic and diluted earnings per share attributable to NEE is as follows:

| | | Yea | rs End | ed Decembe | r 31, | | | | | |
|---|--------------------------------------|---------|--------|------------|-------|---------|--|--|--|--|
| | | 2020 | | 2019 | | 2018 | | | | |
| | (millions, except per share amounts) | | | | | | | | | |
| Numerator: | | | | | | | | | | |
| Net income attributable to NEE - basic | \$ | 2,919 | \$ | 3,769 | \$ | 6,638 | | | | |
| Adjustment for the impact of dilutive securities at NEP ^(a) | | _ | | _ | | (19) | | | | |
| Net income attributable to NEE - assuming dilution | \$ | 2,919 | \$ | 3,769 | \$ | 6,619 | | | | |
| | | | | | | | | | | |
| Denominator: | | | | | | | | | | |
| Weighted-average number of common shares outstanding - basic | | 1,959.0 | | 1,927.9 | | 1,892.8 | | | | |
| Equity units, stock options, performance share awards and restricted stock ^(b) | | 9.8 | | 14.0 | | 15.1 | | | | |
| Weighted-average number of common shares outstanding - assuming dilution | | 1,968.8 | | 1,941.9 | | 1,907.9 | | | | |
| Earnings per share attributable to NEE: | | | | | | | | | | |
| Basic | \$ | 1.49 | \$ | 1.95 | \$ | 3.51 | | | | |
| Assuming dilution | \$ | 1.48 | \$ | 1.94 | \$ | 3.47 | | | | |

⁽a) The 2018 adjustment is related to both the NEP Series A convertible preferred units and the NEP senior unsecured convertible notes issued in 2017 (see Potentially Dilutive Securities at NEP below).

Common shares issuable pursuant to equity units, stock options and/or performance share awards, as well as restricted stock which were not included in the denominator above due to their antidilutive effect were approximately 27.1 million, 3.0 million and 0.5 million for the years ended December 31, 2020, 2019 and 2018, respectively.

On September 14, 2020, NEE's board of directors approved a four-for-one split of NEE common stock effective October 26, 2020. NEE's authorized common stock increased from 800 million to 3.2 billion shares. Prior years' share and share-based data included in NEE's consolidated financial statements have been retrospectively adjusted to reflect the 2020 stock split.

Potentially Dilutive Securities at NEP - Convertible preferred units representing limited partner interests in NEP (NEP preferred units) and NEP senior unsecured convertible notes, when outstanding, are potentially dilutive securities to NEE. In 2017, NEP issued approximately \$550 million of Series A NEP preferred units and \$300 million of senior unsecured convertible notes. As of December 31, 2020, all of the Series A NEP preferred units and all of the senior unsecured convertible notes issued in 2017 were no longer outstanding.

In December 2020, NEP issued \$600 million principal amount of new senior unsecured convertible notes. Holders of these notes may convert all or a portion of the notes in accordance with the related indenture. Upon conversion, NEP will pay cash up to the principal amount of the notes to be converted and pay or deliver, as the case may be, cash, NEP common units or a combination of cash and common units, at NEP's election, in respect of the remainder, if any, of NEP's conversion obligation in excess of the principal amount of the notes being converted.

⁽b) Calculated using the treasury stock method. Performance share awards are included in diluted weighted-average number of common shares outstanding based upon what would be issued if the end of the reporting period was the end of the term of the award.

Common Stock Dividend Restrictions - NEE's charter does not limit the dividends that may be paid on its common stock. FPL's mortgage securing FPL's first mortgage bonds contains provisions which, under certain conditions, restrict the payment of dividends and other distributions to NEE. These restrictions do not currently limit FPL's ability to pay dividends to NEE.

Stock-Based Compensation - Net income for the years ended December 31, 2020, 2019 and 2018 includes approximately \$107 million, \$100 million and \$82 million, respectively, of compensation costs and \$21 million, \$17 million and \$21 million, respectively, of income tax benefits related to stock-based compensation arrangements. Compensation cost capitalized for the years ended December 31, 2020, 2019 and 2018 was not material. At December 31, 2020, there were approximately \$109 million of unrecognized compensation costs related to nonvested/nonexercisable stock-based compensation arrangements. These costs are expected to be recognized over a weighted-average period of 1.7 years.

At December 31, 2020, approximately 60 million shares of common stock were authorized for awards to officers, employees and non-employee directors of NEE and its subsidiaries under NEE's: (a) Amended and Restated 2011 Long Term Incentive Plan, (b) 2017 Non-Employee Directors Stock Plan and (c) earlier equity compensation plans under which shares are reserved for issuance under existing grants, but no additional shares are available for grant under the earlier plans. NEE satisfies restricted stock and performance share awards by issuing new shares of its common stock or by purchasing shares of its common stock in the open market. NEE satisfies stock option exercises by issuing new shares of its common stock. NEE generally grants most of its stock-based compensation awards in the first quarter of each year.

Restricted Stock and Performance Share Awards - Restricted stock typically vests within three years after the date of grant and is subject to, among other things, restrictions on transferability prior to vesting. The fair value of restricted stock is measured based upon the closing market price of NEE common stock as of the date of grant. Performance share awards are typically payable at the end of a three-year performance period if the specified performance criteria are met. The fair value for the majority of performance share awards is estimated based upon the closing market price of NEE common stock as of the date of grant less the present value of expected dividends, multiplied by an estimated performance multiple which is subsequently trued up based on actual performance.

The activity in restricted stock and performance share awards for the year ended December 31, 2020 was as follows:

| | Shares | Average Grant Date Fair Value Per Share |
|--------------------------------------|-------------|---|
| Restricted Stock: | | |
| Nonvested balance, January 1, 2020 | 1,980,592 | \$ 39.93 |
| Granted | 631,186 | \$ 68.25 |
| Vested | (870,780) | \$ 39.58 |
| Forfeited | (66,756) | \$ 49.21 |
| Nonvested balance, December 31, 2020 | 1,674,242 | \$ 50.26 |
| Performance Share Awards: | | |
| Nonvested balance, January 1, 2020 | 2,680,584 | \$ 35.61 |
| Granted | 1,535,436 | \$ 46.09 |
| Vested | (2,081,264) | \$ 32.93 |
| Forfeited | (196,148) | \$ 44.85 |
| Nonvested balance, December 31, 2020 | 1,938,608 | \$ 47.46 |

The weighted-average grant date fair value per share of restricted stock granted for the years ended December 31, 2019 and 2018 was \$46.64 and \$38.92 respectively. The weighted-average grant date fair value per share of performance share awards granted for the years ended December 31, 2019 and 2018 was \$34.75 and \$31.06, respectively.

The total fair value of restricted stock and performance share awards vested was \$177 million, \$125 million and \$115 million for the years ended December 31, 2020, 2019 and 2018, respectively.

Options - Options typically vest within three years after the date of grant and have a maximum term of ten years. The exercise price of each option granted equals the closing market price of NEE common stock on the date of grant. The fair value of the options is estimated on the date of the grant using the Black-Scholes option-pricing model and based on the following assumptions:

| | 2020 | 2019 | 2018 |
|--------------------------------------|----------------|----------------|--------|
| Expected volatility ^(a) | 14.63 – 16.31% | 14.20 - 14.31% | 14.41% |
| Expected dividends | 2.50 - 2.72% | 2.85 - 2.93% | 3.05% |
| Expected term (years) ^(b) | 7.0 | 7.0 | 7.0 |
| Risk-free rate | 0.49 - 1.52% | 2.24 - 2.54% | 2.83% |

⁽a) Based on historical experience.

Option activity for the year ended December 31, 2020 was as follows:

| | Shares Underlying Options | Weighted- Average Exercise Price Per Share | Weighted- Average Remaining Contractual Term (years) | lr | gregate ntrinsic Value nillions) |
|--------------------------------|---------------------------------|--|---|----|---|
| Balance, January 1, 2020 | 9,666,752 | \$ 30.77 | | | |
| Granted | 1,519,712 | \$ 68.76 | | | |
| Exercised | (1,513,324) | \$ 64.53 | | | |
| Forfeited | (54,936) | \$ 59.18 | | | |
| Balance, December 31, 2020 | 9,618,204 | \$ 38.32 | 6.2 | \$ | 373 |
| Exercisable, December 31, 2020 | 6,382,356 | \$ 29.69 | 5.1 | \$ | 303 |

The weighted-average grant date fair value of options granted was \$7.08, \$5.01 and \$4.51 per share for the years ended December 31, 2020, 2019 and 2018, respectively. The total intrinsic value of stock options exercised was approximately \$71 million, \$81 million and \$35 million for the years ended December 31, 2020, 2019 and 2018, respectively.

Cash received from option exercises was approximately \$30 million, \$34 million and \$18 million for the years ended December 31, 2020, 2019 and 2018, respectively. The tax benefits realized from options exercised were approximately \$17 million, \$19 million and \$9 million for the years ended December 31, 2020, 2019 and 2018, respectively.

Preferred Stock - NEE's charter authorizes the issuance of 100 million shares of serial preferred stock, \$0.01 par value, none of which are outstanding. FPL's charter authorizes the issuance of 10,414,100 shares of preferred stock, \$100 par value, 5 million shares of subordinated preferred stock, no par value, and 5 million shares of preferred stock, no par value, none of which are outstanding.

⁽b) Based on historical exercise and post-vesting cancellation experience adjusted for outstanding awards.

Accumulated Other Comprehensive Income (Loss) - The components of AOCI, net of tax, are as follows:

| | | | | Accumu | ılate | d Other | Comprehens | ive In | come (Loss) | | | | |
|--|---|------------------|--------------|--|-------|----------------|--|--------|---|-----------------------------|--|----|-------|
| | Net Unrealized Gains (Losses on Cash Flow Hedges |) | Gains on Ava | nrealized (Losses) ilable for ecurities | | Pensi Other | d Benefit on and Benefits ans (millions) | Ga | t Unrealized ins (Losses) in Foreign Currency rranslation | Compr Incom Rela E | other rehensive ne (Loss) ated to quity ethod estees | To | otal |
| Balances, December 31, 2017 | \$ (7 | 7) | \$ | 316 | | \$ | (39) | \$ | (69) | \$ | (20) | \$ | 111 |
| Other comprehensive income (loss) before reclassifications | _ | _ | | (12) | | | (14) | | (31) | | 4 | | (53) |
| Amounts reclassified from AOCI | 2 | 6 (a) | 1) | 1 | (b) | | (3) (c) | | _ | | _ | | 24 |
| Net other comprehensive income (loss) | 2 | 3 | | (11) | | | (17) | | (31) | | 4 | | (29) |
| Impact of NEP deconsolidation ^(d) | | 3 | | _ | | | _ | | 37 | | 18 | | 58 |
| Adoption of accounting standards updates | (| 7) | | (312) | | | (9) | | | | | | (328) |
| Balances, December 31, 2018 | (5 | 5) | | (7) | | | (65) | | (63) | | 2 | | (188) |
| Other comprehensive income (loss) before reclassifications | _ | _ | | 20 | | | (46) | | 22 | | 1 | | (3) |
| Amounts reclassified from AOCI | 2 | 9 (a) | 1) | (2) | (b) | | (3) (c) | | _ | | _ | | 24 |
| Net other comprehensive income (loss) | 2 | 9 | | 18 | | | (49) | | 22 | | 1 | | 21 |
| Less other comprehensive income attributable to noncontrolling interests | _ | _ | | _ | | | _ | | 1 | | | | 1 |
| Acquisition of Gulf Power (see Note 6) | (| 1) | | _ | | | _ | | _ | | _ | | (1) |
| Balances, December 31, 2019 | (2 | 7) | | 11 | | | (114) | | (42) | | 3 | | (169) |
| Other comprehensive income before reclassifications | _ | _ | | 12 | | | 37 | | 13 | | 1 | | 63 |
| Amounts reclassified from AOCI | 1 | 2 (a) | 1) | (3) | (b) | | 2 (c) | | _ | | _ | | 11 |
| Net other comprehensive income | 1 | 2 | | 9 | | | 39 | | 13 | | 1 | | 74 |
| Less other comprehensive income attributable to noncontrolling interests | _ | _ | | _ | | | _ | | 7 | | | | 7 |
| Impact of disposal of a business | 2 | 3 ^(e) | :) | _ | | | _ | | (13) ^(e) | | | | 10 |
| Balances, December 31, 2020 | \$ | 8 | \$ | 20 | | \$ | (75) | \$ | (49) | \$ | 4 | \$ | (92) |
| Attributable to noncontrolling interests | \$ - | | \$ | | | \$ | | \$ | (8) | \$ | | \$ | (8) |
| Attributable to NEE | \$ | 8 | \$ | 20 | | \$ | (75) | \$ | (41) | \$ | 4 | \$ | (84) |

⁽a) Reclassified to interest expense in NEE's consolidated statements of income. See Note 3 - Income Statement Impact of Derivative Instruments.

⁽b) Reclassified to gains on disposal of investments and other property - net in NEE's consolidated statements of income.

 ⁽c) Reclassified to other net periodic benefit income in NEE's consolidated statements of income.
 (d) Reclassified and included in gain on NEP deconsolidation. See Note 1 - Basis of Presentation.

⁽e) Reclassified to gains on disposal of businesses/assets - net and interest expense in NEE's consolidated statements of income. See Note 3 - Income Statement Impact of Derivative Instruments and Note 1 - Disposal of Businesses/Assets.

15. Commitments and Contingencies

Commitments - NEE and its subsidiaries have made commitments in connection with a portion of their projected capital expenditures. Capital expenditures at FPL and Gulf Power include, among other things, the cost for construction of additional facilities and equipment to meet customer demand, as well as capital improvements to and maintenance of existing facilities. At NEER, capital expenditures include, among other things, the cost, including capitalized interest, for construction and development of wind and solar projects, the procurement of nuclear fuel and the cost to maintain existing rate-regulated transmission facilities, as well as equity contributions to joint ventures for the development and construction of natural gas pipeline assets and a rate-regulated transmission facility. Also see Note 6 - GridLiance.

At December 31, 2020, estimated capital expenditures for 2021 through 2025 for which applicable internal approvals (and also, if required, regulatory approvals such as FPSC approvals for FPL and Gulf Power) have been received were as follows:

| | 2021 | 2022 | | 2023 | | 2024 | 2025 | Total | | |
|--|-------------|-------------|------------|-------|----|-------|-------------|-------|--------|--|
| | | | (millions) | | | | | | | |
| FPL: | | | | | | | | | | |
| Generation: ^(a) | | | | | | | | | | |
| New ^(b) | \$ 780 | \$ 880 | \$ | 680 | \$ | 540 | \$ 530 | \$ | 3,410 | |
| Existing | 1,085 | 1,155 | | 1,045 | | 1,010 | 750 | | 5,045 | |
| Transmission and distribution ^(c) | 4,065 | 3,665 | | 3,825 | | 4,290 | 4,490 | | 20,335 | |
| Nuclear fuel | 220 | 170 | | 120 | | 145 | 145 | | 800 | |
| General and other | 740 | 760 | | 810 | | 725 | 780 | | 3,815 | |
| Total | \$ 6,890 | \$ 6,630 | \$ | 6,480 | \$ | 6,710 | \$ 6,695 | \$ | 33,405 | |
| Gulf Power | \$ 860 | \$ 695 | \$ | 625 | \$ | 685 | \$ 685 | \$ | 3,550 | |
| NEER: | | | | | | | | | | |
| Wind ^(d) | \$ 1,770 | \$ 60 | \$ | 15 | \$ | 15 | \$ 5 | \$ | 1,865 | |
| Solar ^(e) | 1,565 | 340 | | 185 | | _ | _ | | 2,090 | |
| Battery storage | 355 | _ | | _ | | _ | _ | | 355 | |
| Nuclear, including nuclear fuel | 230 | 190 | | 145 | | 190 | 200 | | 955 | |
| Natural gas pipelines ^(f) | 285 | 165 | | _ | | _ | _ | | 450 | |
| Rate-regulated transmission | 205 | 25 | | 10 | | 15 | 30 | | 285 | |
| Other | 730 | 125 | | 100 | | 75 | 60 | | 1,090 | |
| Total | \$ 5,140 | \$ 905 | \$ | 455 | \$ | 295 | \$ 295 | \$ | 7,090 | |

- (a) Includes AFUDC of approximately \$75 million, \$50 million, \$25 million, \$15 million and \$15 million for 2021 through 2025, respectively.
- b) Includes land, generation structures, transmission interconnection and integration and licensing.
- (c) Includes AFUDC of approximately \$50 million, \$50 million, \$40 million, \$55 million and \$45 million for 2021 through 2025, respectively.
- (d) Consists of capital expenditures for new wind projects, repowering of existing wind projects and related transmission totaling approximately 2,394 MW.
- (e) Includes capital expenditures for new solar projects and related transmission totaling approximately 2,354 MW.
- (f) Construction of natural gas pipelines are subject to certain conditions, including applicable regulatory approvals and in certain cases the resolution of legal challenges.

The above estimates are subject to continuing review and adjustment and actual capital expenditures may vary significantly from these estimates.

In addition to guarantees noted in Note 8 with regards to NEP, NEECH has guaranteed or provided indemnifications or letters of credit related to third parties, including certain obligations of investments in joint ventures accounted for under the equity method, totaling approximately \$288 million at December 31, 2020. These obligations primarily related to guaranteeing the residual value of a financing lease. Payment guarantees and related contracts with respect to unconsolidated entities for which NEE or one of its subsidiaries are the guaranter are recorded at fair value and are included in noncurrent other liabilities on NEE's consolidated balance sheets. Management believes that the exposure associated with these guarantees is not material.

Contracts - In addition to the commitments made in connection with the estimated capital expenditures included in the table in Commitments above, FPL has firm commitments under long-term contracts primarily for the transportation of natural gas with expiration dates through 2042.

At December 31, 2020, NEER has entered into contracts with expiration dates ranging from late February 2021 through 2033 primarily for the purchase of wind turbines, wind towers and solar modules and related construction and development activities, as well as for the supply of uranium, and the conversion, enrichment and fabrication of nuclear fuel, and has made commitments for the construction of natural gas pipelines and a rate-regulated transmission facility. Approximately \$3.4 billion of related commitments are included in the estimated capital expenditures table in Commitments above. In addition, NEER has contracts primarily for the transportation and storage of natural gas with expiration dates ranging from late February 2021 through 2041.

The required capacity and/or minimum payments under contracts, including those discussed above at December 31, 2020, were estimated as follows:

| | 2 | 2021 | | 2022 | | 2023 | | 2024 | | 2025 | | hereafter |
|---------------------------|----|-------|----|------|----|-------|-------|------|----|------|----|-----------|
| | | | | | | (mill | ions) | | | | | |
| FPL ^(a) | \$ | 1,030 | \$ | 970 | \$ | 950 | \$ | 940 | \$ | 890 | \$ | 9,380 |
| NEER ^{(b)(c)(d)} | \$ | 3,250 | \$ | 530 | \$ | 210 | \$ | 210 | \$ | 140 | \$ | 1,635 |

- (a) Includes approximately \$415 million, \$415 million, \$410 million, \$410 million, \$405 million and \$6,360 million in 2021 through 2025 and thereafter, respectively, of firm commitments related to the natural gas transportation agreements with Sabal Trail and Florida Southeast Connection, LLC. The charges associated with these agreements are recoverable through the fuel clause and totaled approximately \$386 million, \$316 million and \$303 million for the years ended December 31, 2020, 2019 and 2018, respectively, of which \$108 million, \$108 million and \$95 million, respectively, were eliminated in consolidation at NEE.
- (b) Includes approximately \$25 million, \$70 million, \$70 million, \$70 million and \$1,155 million for 2022 through 2025 and thereafter, respectively, of firm commitments related to a natural gas transportation agreement with a joint venture, in which NEER has a 31.5% equity investment, that is constructing a natural gas pipeline. These firm commitments are subject to the completion of construction of the pipeline which is currently estimated to be in 2022.
- (c) Includes approximately \$85 million of commitments to invest in technology investments through 2029.
- (d) Includes approximately \$480 million, \$20 million, \$10 million, \$10 million and \$5 million for 2021 through 2025 and thereafter, respectively, of joint obligations of NEECH and NEER.

Insurance - Liability for accidents at nuclear power plants is governed by the Price-Anderson Act, which limits the liability of nuclear reactor owners to the amount of insurance available from both private sources and an industry retrospective payment plan. In accordance with this Act, NEE maintains \$450 million of private liability insurance per site, which is the maximum obtainable, and participates in a secondary financial protection system, which provides up to \$13.3 billion of liability insurance coverage per incident at any nuclear reactor in the U.S. Under the secondary financial protection system, NEE is subject to retrospective assessments of up to \$1.1 billion (\$550 million for FPL), plus any applicable taxes, per incident at any nuclear reactor in the U.S., payable at a rate not to exceed \$164 million (\$82 million for FPL) per incident per year. NEE and FPL are contractually entitled to recover a proportionate share of such assessments from the owners of minority interests in Seabrook, Duane Arnold and St. Lucie Unit No. 2, which approximates \$16 million, \$41 million and \$20 million, plus any applicable taxes, per incident, respectively.

NEE participates in a nuclear insurance mutual company that provides \$2.75 billion of limited insurance coverage per occurrence per site for property damage, decontamination and premature decommissioning risks at its nuclear plants and a sublimit of \$1.5 billion for non-nuclear perils, except for Duane Arnold which has a sublimit of \$500 million. NEE participates in co-insurance of 10% of the first \$400 million of losses per site per occurrence. The proceeds from such insurance, however, must first be used for reactor stabilization and site decontamination before they can be used for plant repair. NEE also participates in an insurance program that provides limited coverage for replacement power costs if a nuclear plant is out of service for an extended period of time because of an accident. In the event of an accident at one of NEE's or another participating insured's nuclear plants, NEE could be assessed up to \$173 million (\$106 million for FPL), plus any applicable taxes, in retrospective premiums in a policy year. NEE and FPL are contractually entitled to recover a proportionate share of such assessments from the owners of minority interests in Seabrook, Duane Arnold and St. Lucie Unit No. 2, which approximates \$2 million, \$4 million and \$4 million, plus any applicable taxes, respectively.

Due to the high cost and limited coverage available from third-party insurers, NEE does not have property insurance coverage for a substantial portion of either its transmission and distribution property or natural gas pipeline assets. If either FPL's or Gulf Power's future storm restoration costs exceed their respective storm reserve, FPL and Gulf Power may recover their storm restoration costs, subject to prudence review by the FPSC, through surcharges approved by the FPSC or through securitization provisions pursuant to Florida law. See Note 1 - Storm Funds, Storm Reserves and Storm Cost Recovery.

In the event of a loss, the amount of insurance available might not be adequate to cover property damage and other expenses incurred. Uninsured losses and other expenses, to the extent not recovered from customers in the case of FPL or Gulf Power, would be borne by NEE and either FPL or Gulf Power, and could have a material adverse effect on NEE's and FPL's financial condition, results of operations and liquidity.

Coronavirus Pandemic - NEE and FPL are closely monitoring the global outbreak of the novel coronavirus (COVID-19) and are taking steps intended to mitigate the potential risks to NEE and FPL posed by COVID-19. NEE, including FPL, has implemented its pandemic plan, which includes putting in place various processes and procedures to limit the impact on its business, as well as the spread of the virus in its workforce. NEE and its subsidiaries, including FPL, have been able to access the capital markets. To date, there has been no material impact on NEE's or FPL's workforce, operations, financial performance, liquidity or on their supply chain as a result of COVID-19; however, the ultimate severity or duration of the outbreak or its effects on the global, national or local economy, the capital and credit markets, or NEE's and FPL's workforce, customers and suppliers are uncertain. NEE and FPL cannot predict whether COVID-19 will have a material impact on their businesses, financial condition, liquidity or results of operations.

16. Segment Information

The table below presents information for NEE's reportable segments, FPL, a rate-regulated utility business, and NEER, which is comprised of competitive energy and rate-regulated transmission businesses, as well as for Gulf Power, a rate-regulated utility business acquired by NEE in January 2019. Corporate and Other represents other business activities and includes eliminating entries. See Note 2 for information regarding NEE's and FPL's operating revenues.

NEE's segment information is as follows:

| | | | | | 2020 | | | | |
|--|--------------|----|---------------------------|----|---------------------|-----------------|-------|----|--------------------|
| | FPL | | Gulf Power ^(a) | | NEER ^(b) | Corp. and Other | | С | NEE onsolidated |
| | | | | | (millions) | | | | |
| Operating revenues | \$ 11,662 | \$ | 1,398 | \$ | 5,046 | \$ | (109) | \$ | 17,997 |
| Operating expenses - net | \$ 7,862 | \$ | 1,081 | \$ | 4,125 | \$ | 166 | \$ | 13,234 |
| Gains (losses) on disposal of businesses/assets - net | \$ _ | \$ | _ | \$ | 363 | \$ | (10) | \$ | 353 |
| Interest expense | \$ 600 | \$ | 41 | \$ | 659 | \$ | 650 | \$ | 1,950 |
| Interest income | \$ 2 | \$ | 2 | \$ | 28 | \$ | 6 | \$ | 38 |
| Depreciation and amortization | \$ 2,246 | \$ | 281 | \$ | 1,460 | \$ | 65 | \$ | 4,052 |
| Equity in losses of equity method investees | \$ _ | \$ | _ | \$ | (1,351) | \$ | _ | \$ | (1,351) |
| Income tax expense (benefit)(c) | \$ 610 | \$ | 67 | \$ | (416) | \$ | (217) | \$ | 44 |
| Net income (loss) | \$ 2,650 | \$ | 238 | \$ | (19) | \$ | (500) | \$ | 2,369 |
| Net income (loss) attributable to NEE | \$ 2,650 | \$ | 238 | \$ | 531 | \$ | (500) | \$ | 2,919 |
| Capital expenditures, independent power and other investments and nuclear fuel purchases | \$ 6,680 | \$ | 1,012 | \$ | 6,893 | \$ | 25 | \$ | 14,610 |
| Property, plant and equipment - net | \$ 48,933 | \$ | 4,946 | \$ | 37,842 | \$ | 82 | \$ | 91,803 |
| Total assets | \$ 61,610 | \$ | 6,725 | \$ | 55,633 | \$ | 3,716 | \$ | 127,684 |
| Investment in equity method investees | \$ _ | \$ | _ | \$ | 5,713 | \$ | 15 | \$ | 5,728 |

| | | | | 2019 | | | | |
|--|--------------|----|---------------------------|---------------------|----|--------------------|----|---------------------|
| | FPL | | Gulf Power ^(a) | NEER ^(b) | | Corp. and Other | | NEE Consolidated |
| | | | | (millions) | | | | |
| Operating revenues | \$ 12,192 | \$ | 1,487 | \$ 5,639 | \$ | (114) | \$ | 19,204 |
| Operating expenses - net ^(d) | \$ 8,895 | \$ | 1,216 | \$ 4,037 | \$ | 109 | \$ | 14,257 |
| Gains (losses) on disposal of businesses/assets - net ^(d) | \$ 5 | \$ | _ | \$ 402 | \$ | (1) | \$ | 406 |
| Interest expense | \$ 594 | \$ | 55 | \$ 873 | \$ | 727 | \$ | 2,249 |
| Interest income | \$ 5 | \$ | 3 | \$ 38 | \$ | 8 | \$ | 54 |
| Depreciation and amortization | \$ 2,524 | \$ | 247 | \$ 1,387 | \$ | 58 | \$ | 4,216 |
| Equity in earnings (losses) of equity method investees | \$ _ | \$ | _ | \$ 67 | \$ | (1) | \$ | 66 |
| Income tax expense (benefit)(c) | \$ 441 | \$ | 42 | \$ 162 | \$ | (197) | \$ | 448 |
| Net income (loss) | \$ 2,334 | \$ | 180 | \$ 1,426 | \$ | (552) | \$ | 3,388 |
| Net income (loss) attributable to NEE | \$ 2,334 | \$ | 180 | \$ 1,807 | \$ | (552) | \$ | 3,769 |
| Capital expenditures, independent power and other investments and nuclear fuel purchases | \$ 5,755 | \$ | 729 | \$ 6,505 | \$ | 4,473 | \$ | 17,462 |
| Property, plant and equipment - net | \$ 45,074 | \$ | 4,763 | \$ 32,042 | \$ | 131 | \$ | 82,010 |
| Total assets | \$ 57,188 | \$ | 5,855 | \$ 51,516 | \$ | 3,132 | \$ | 117,691 |
| Investment in equity method investees | \$ _ | \$ | _ | \$ 7,453 | \$ | _ | \$ | 7,453 |

⁽a) See Note 6 - Gulf Power Company and - Merger of FPL and Gulf Power.

⁽b) Interest expense allocated from NEECH is based on a deemed capital structure of 70% debt and differential membership interests sold by NextEra Energy Resources' subsidiaries. Residual NEECH corporate interest expense is included in Corporate and Other.

⁽c) NEER includes PTCs that were recognized based on its tax sharing agreement with NEE. See Note 1 - Income Taxes.

⁽d) FPL's income statement line for total operating expenses - net includes gains (losses) on disposal of businesses/assets - net.

| | | 20 | 18 | | | |
|--|--------------|------------------------|------|--------------------|----|---------------------|
| | FPL | NEER ^{(a)(b)} | | Corp. and Other | С | NEE consolidated |
| | | (milli | ons) | | | |
| Operating revenues | \$ 11,862 | \$ 4,984 | \$ | (119) | \$ | 16,727 |
| Operating expenses - net ^(c) | \$ 8,714 | \$ 3,698 | \$ | 115 | \$ | 12,527 |
| Gains (losses) on disposal of businesses/assets - net ^(c) | \$ 6 | \$ 82 | \$ | (8) | \$ | 80 |
| Interest expense | \$ 541 | \$ 595 | \$ | 362 | \$ | 1,498 |
| Interest income | \$ 4 | \$ 40 | \$ | 7 | \$ | 51 |
| Depreciation and amortization | \$ 2,633 | \$ 1,230 | \$ | 48 | \$ | 3,911 |
| Equity in earnings of equity method investees | \$ _ | \$ 321 | \$ | 37 | \$ | 358 |
| Income tax expense (benefit) ^(d) | \$ 539 | \$ 1,196 | \$ | (159) | \$ | 1,576 |
| Net income (loss) | \$ 2,171 | \$ 3,842 | \$ | (237) | \$ | 5,776 |
| Net income (loss) attributable to NEE | \$ 2,171 | \$ 4,704 | \$ | (237) | \$ | 6,638 |
| Capital expenditures, independent power and other investments and nuclear fuel purchases | \$ 5,135 | \$ 7,189 | \$ | 680 | \$ | 13,004 |
| Property, plant and equipment - net | \$ 41,499 | \$ 28,602 | \$ | 233 | \$ | 70,334 |
| Total assets | \$ 53,484 | \$ 44,509 | \$ | 5,709 | \$ | 103,702 |
| Investment in equity method investees | \$ _ | \$ 6,521 | \$ | 227 | \$ | 6,748 |

Interest expense allocated from NEECH is based on a deemed capital structure of 70% debt and differential membership interests sold by NextEra Energy Resources' subsidiaries. Residual NEECH corporate interest expense is included in Corporate and Other. NEP was deconsolidated from NEER in January 2018. See Note 1 - Basis of Presentation.

FPL's income statement line for total operating expenses - net includes gains (losses) on disposal of businesses/assets - net.

NEER includes PTCs that were recognized based on its tax sharing agreement with NEE. See Note 1 - Income Taxes.

17. Quarterly Data (Unaudited)

NEE's previously reported share-based information in the following table has been retrospectively adjusted to reflect the 2020 stock split. See Note 14 - Earnings Per Share.

| | | March 31 June 30 | | September 30 Decer | | December 31 | | |
|---|----|-------------------|----|--------------------|----|-------------------|----|-------------------|
| 2020 | | _ | | _ | | | | · |
| Earnings per share attributable to NEE - basic ^(a) | \$ | 0.21 | \$ | 0.65 | \$ | 0.63 | \$ | _ |
| Earnings per share attributable to NEE - assuming dilution ^(a) | \$ | 0.21 | \$ | 0.65 | \$ | 0.62 | \$ | _ |
| Dividends per share | \$ | 0.35 | \$ | 0.35 | \$ | 0.35 | \$ | 0.35 |
| High-low common stock sales prices | | \$70.84 - \$43.70 | | \$65.56 - \$53.26 | | \$74.82 - \$59.58 | | \$83.34 - \$69.63 |
| 2019 | _ | | | | | | | |
| Earnings per share attributable to NEE - basic ^(a) | \$ | 0.36 | \$ | 0.64 | \$ | 0.46 | \$ | 0.50 |
| Earnings per share attributable to NEE - assuming dilution ^(a) | \$ | 0.35 | \$ | 0.64 | \$ | 0.45 | \$ | 0.50 |
| Dividends per share | \$ | 0.3125 | \$ | 0.3125 | \$ | 0.3125 | \$ | 0.3125 |
| High-low common stock sales prices | | \$48.89 - \$42.17 | | \$52.23 - \$46.82 | | \$58.36 - \$50.27 | | \$61.25 - \$55.17 |

⁽a) The sum of the quarterly amounts may not equal the total for the year due to rounding and changes in weighted-average number of common shares outstanding.

Item 9. Changes in and Disagreements With Accountants on Accounting and Financial Disclosure

None

Item 9A. Controls and Procedures

Disclosure Controls and Procedures

As of December 31, 2020, each of NEE and FPL had performed an evaluation, under the supervision and with the participation of its management, including NEE's and FPL's chief executive officer and chief financial officer, of the effectiveness of the design and operation of each company's disclosure controls and procedures (as defined in the Securities Exchange Act of 1934 Rules 13a-15(e) and 15d-15(e)). Based upon that evaluation, the chief executive officer and the chief financial officer of each of NEE and FPL concluded that the company's disclosure controls and procedures were effective as of December 31, 2020.

Internal Control Over Financial Reporting

- (a) Management's Annual Report on Internal Control Over Financial Reporting
 - See Item 8. Financial Statements and Supplementary Data.
- (b) Attestation Report of the Independent Registered Public Accounting Firm
 - See Item 8. Financial Statements and Supplementary Data.
- (c) Changes in Internal Control Over Financial Reporting

NEE and FPL are continuously seeking to improve the efficiency and effectiveness of their operations and of their internal controls. This results in refinements to processes throughout NEE and FPL. However, there has been no change in NEE's or FPL's internal control over financial reporting (as defined in the Securities Exchange Act of 1934 Rules 13a-15(f) and 15d-15(f)) that occurred during NEE's and FPL's most recent fiscal quarter that has materially affected, or is reasonably likely to materially affect, NEE's or FPL's internal control over financial reporting.

Item 9B. Other Information

None

Item 10. Directors, Executive Officers and Corporate Governance

The information required by this item will be included under the headings "Business of the Annual Meeting," "Information About NextEra Energy and Management" and "Corporate Governance and Board Matters" in NEE's Proxy Statement which will be filed with the SEC in connection with the 2021 Annual Meeting of Shareholders (NEE's Proxy Statement) and is incorporated herein by reference, or is included in Item 1. Business - Information About Our Executive Officers.

NEE has adopted the NextEra Energy, Inc. Code of Ethics for Senior Executive and Financial Officers (the Senior Financial Executive Code), which is applicable to the chief executive officer, the chief financial officer, the chief accounting officer and other senior executive and financial officers. The Senior Financial Executive Code is available under Corporate Governance in the Investor Relations section of NEE's internet website at www.nexteraenergy.com. Any amendments or waivers of the Senior Financial Executive Code which are required to be disclosed to shareholders under SEC rules will be disclosed on the NEE website at the address listed above.

Item 11. Executive Compensation

The information required by this item will be included in NEE's Proxy Statement under the headings "Executive Compensation" and "Corporate Governance and Board Matters" and is incorporated herein by reference.

Item 12. Security Ownership of Certain Beneficial Owners and Management and Related Stockholder Matters

The information required by this item relating to security ownership of certain beneficial owners and management will be included in NEE's Proxy Statement under the heading "Information About NextEra Energy and Management" and is incorporated herein by reference.

Securities Authorized For Issuance Under Equity Compensation Plans^(a)

NEE's equity compensation plan information at December 31, 2020 is as follows:

| | Number of securities to be issued upon exercise of outstanding options, warrants and rights | | Weighted- average exercise price of outstanding options, warrants and rights | | Number of securities remaining available for future issuance under equity compensation plans (excluding securities reflected in column (a)) |
|--|---|-----|---|-----|---|
| Plan Category | (a) | | (b) | | (c) |
| Equity compensation plans approved by security holders | 15,381,534 | (b) | \$ 38.32 | (c) | 22,266,583 ^(d) |
| Equity compensation plans not approved by security holders | | | _ | | |
| Total | 15,381,534 | (| \$ 38.32 | | 22,266,583 |

⁽a) All share and per share amounts reflect the 2020 stock split.

Item 13. Certain Relationships and Related Transactions, and Director Independence

The information required by this item, to the extent applicable, will be included in NEE's Proxy Statement under the heading "Corporate Governance and Board Matters" and is incorporated herein by reference.

⁽b) Includes an aggregate of 9,618,204 outstanding options, 4,461,784 unvested performance share awards (at maximum payout), 994,272 deferred fully vested performance shares and 265,995 deferred stock awards (including future reinvested dividends) under the NextEra Energy, Inc. Amended and Restated 2011 Long Term Incentive Plan and former LTIP, and 41,279 fully vested shares deferred by directors under the NextEra Energy, Inc. 2007 Non-Employee Directors Stock Plan and its predecessor, the FPL Group, Inc. Amended and Restated Non-Employee Directors Stock Plan.

c) Relates to outstanding options only.

⁽d) Includes 20,400,565 shares under the NextEra Energy, Inc. Amended and Restated 2011 Long Term Incentive Plan and 1,866,018 shares under the NextEra Energy, Inc. 2017 Non-Employee Directors Stock Plan.

Item 14. Principal Accounting Fees and Services

NEE - The information required by this item will be included in NEE's Proxy Statement under the heading "Audit-Related Matters" and is incorporated herein by reference.

FPL - The following table presents fees billed for professional services rendered by Deloitte & Touche LLP, the member firms of Deloitte Touche Tohmatsu, and their respective affiliates (collectively, Deloitte & Touche) for the fiscal years ended December 31, 2020 and 2019. The amounts presented below reflect allocations from NEE for FPL's portion of the fees, as well as amounts billed directly to FPL.

| | 2020 | 2019 |
|-----------------------------------|-----------------|-----------------|
| Audit fees ^(a) | \$ 3,613,000 | \$ 3,621,000 |
| Audit-related fees ^(b) | 222,000 | 380,000 |
| Tax fees ^(c) | 486,000 | 2,097,000 |
| All other fees ^(d) | 6,000 | 15,000 |
| Total | \$ 4,327,000 | \$ 6,113,000 |

⁽a) Audit fees consist of fees billed for professional services rendered for the audit of FPL's and NEE's annual consolidated financial statements for the fiscal year, the reviews of the financial statements included in FPL's and NEE's Quarterly Reports on Form 10-Q during the fiscal year and the audit of the effectiveness of internal control over financial reporting, comfort letters, and consents.

In accordance with the requirements of the Sarbanes-Oxley Act of 2002, the Audit Committee Charter and the Audit Committee's pre-approval policy for services provided by the independent registered public accounting firm, all services performed by Deloitte & Touche are approved in advance by the Audit Committee, except for audits of certain trust funds where the fees are paid by the trust. Permitted services specifically identified in an appendix to the pre-approval policy are pre-approved by the Audit Committee each year. This pre-approval allows management to request the specified permitted services on an as-needed basis during the year, provided any such services are reviewed with the Audit Committee at its next regularly scheduled meeting. Any permitted service for which the fee is expected to exceed \$500,000, or that involves a service not listed on the pre-approval list, must be specifically approved by the Audit Committee prior to commencement of such service. The Audit Committee has delegated to the Chair of the committee the right to approve audit, audit-related, tax and other services, within certain limitations, between meetings of the Audit Committee, provided any such decision is presented to the Audit Committee at its next regularly scheduled meeting. At each Audit Committee meeting (other than meetings held to review earnings materials), the Audit Committee reviews a schedule of services for which Deloitte & Touche has been engaged since the prior Audit Committee meeting under existing pre-approvals and the estimated fees for those services. In 2020 and 2019, none of the amounts presented above represent services provided to NEE or FPL by Deloitte & Touche that were approved by the Audit Committee after services were rendered pursuant to Rule 2-01(c)(7)(i)(C) of Regulation S-X (which provides for a waiver of the otherwise applicable pre-approval requirement if certain conditions are met).

⁽b) Audit-related fees consist of fees billed for assurance and related services that are reasonably related to the performance of the audit or review of FPL's and NEE's consolidated financial statements and are not reported under audit fees. These fees primarily relate to audits of subsidiary financial statements and attestation services.

⁽c) Tax fees consist of fees billed for professional services rendered for tax compliance, tax advice and tax planning. These fees primarily relate to research and development tax credit advice and planning services.

⁽d) All other fees consist of fees for products and services other than the services reported under the other named categories. In 2020 and 2019, these fees relate to training.

PART IV

Item 15. Exhibits, Financial Statement Schedules

| | | | Page(s) |
|-----|----|---|----------|
| (a) | 1. | Financial Statements | |
| | | Management's Report on Internal Control Over Financial Reporting | 55 |
| | | Attestation Report of Independent Registered Public Accounting Firm | 56 |
| | | Report of Independent Registered Public Accounting Firm | 57 |
| | | NEE: | |
| | | Consolidated Statements of Income | 60 |
| | | Consolidated Statements of Comprehensive Income | 61 |
| | | Consolidated Balance Sheets | 62 |
| | | Consolidated Statements of Cash Flows | 63 |
| | | Consolidated Statements of Equity | 64 |
| | | FPL: | |
| | | Consolidated Statements of Income | 65 |
| | | Consolidated Balance Sheets | 66 |
| | | Consolidated Statements of Cash Flows | 67 |
| | | Consolidated Statements of Common Shareholder's Equity | 68 |
| | | Notes to Consolidated Financial Statements | 69 - 113 |

- 2. Financial Statement Schedules Schedules are omitted as not applicable or not required.
- 3. Exhibits (including those incorporated by reference)

Certain exhibits listed below refer to "FPL Group" and "FPL Group Capital," and were effective prior to the change of the name FPL Group, Inc. to NextEra Energy, Inc., and of the name FPL Group Capital Inc to NextEra Energy Capital Holdings, Inc., during 2010.

| Exhibit Number | Description | NEE | FPL |
|-------------------|--|-----|-----|
| *2(a) | Stock Purchase Agreement by and among The Southern Company, 700 Universe, LLC and NextEra Energy, Inc. dated as of May 20, 2018 (filed as Exhibit 2(a) to Form 8-K dated May 23, 2018, File No. 1-8841) | Х | |
| *2(b) | Stock Purchase Agreement by and among NUI Corporation, Southern Company Gas, 700 Universe, LLC and NextEra Energy, Inc. dated as of May 20, 2018 (filed as Exhibit 2(b) to Form 8-K dated May 23, 2018, File No. 1-8841) | Х | |
| *2(c) | Agreement and Plan of Merger, dated as of December 18, 2020, between Gulf Power Company and Florida Power & Light Company (filed as Exhibit 2 to Form 8-K dated December 18, 2020) | | Х |
| *3(i)a | Restated Articles of Incorporation of NextEra Energy, Inc. (filed as Exhibit 3(i) to Form 8-K dated October 26, 2020, File No. 1-8841) | Х | |
| *3(i)b | Restated Articles of Incorporation of Florida Power & Light Company (filed as Exhibit 3(i)b to Form 10-K for the year ended December 31, 2010, File No. 2-27612) | | X |
| 3(i)c | Articles of Merger of Florida Power & Light Company and Gulf Power Company | | Χ |
| *3(ii)a | Amended and Restated Bylaws of NextEra Energy, Inc., effective October 14, 2016 (filed as Exhibit 3(ii)(b) to Form 8-K dated October 14, 2016, File No. 1-8841) | Х | |
| *3(ii)b | Amended and Restated Bylaws of Florida Power & Light Company, Inc., as amended through October 17, 2008 (filed as Exhibit 3(ii)b to Form 10-Q for the quarter ended September 30, 2008, File No. 2-27612) | | Х |

| Exhibit | | | |
|-----------------|--|-------|------|
| Number *4(a) | Description Mortgage and Deed of Trust dated as of January 1, 1944, as amended, between Florida Power & Light Company and Deutsche Bank Trust Company Americas, Trustee (filed as Exhibit B-3, File No. 2-4845; Exhibit 7(a), File No. 2-7126; Exhibit 7(a), File No. 2-7523; Exhibit 1, File No. 2-7990; Exhibit 7(a), File No. 2-71091; Exhibit 4(a)-5, File No. 2-10093; Exhibit 4(b)-1, File No. 2-11491; Exhibit 4(b)-1, File No. 2-13205; Exhibit 4(b)-1, File No. 2-13255; Exhibit 4(b)-1, File No. 2-13255; Exhibit 4(b)-1, File No. 2-13205; Exhibit 4(b)-1, File No. 2-15088; Exhibit 4(b)-1, File No. 2-2501; Exhibit 4(b)-1, File No. 2-22104; Exhibit 2(c), File No. 2-23142; Exhibit 2(c), File No. 2-24195; Exhibit 4(b)-1, File No. 2-22610; Exhibit 2(c), File No. 2-23142; Exhibit 2(c), File No. 2-23001; Exhibit 2(c), File No. 2-30001; Exhibit 2(c), File No. 2-46502; Exhibit 2(c), File No. 2-48679; Exhibit 2(c), File No. 2-48679; Exhibit 2(c), File No. 2-48679; Exhibit 2(c), File No. 2-52826; Exhibit 2(c), File No. 2-50228; Exhibit 4(c), File No. 2-73799; Exhibit 4(c), File No. 2-73799; Exhibit 4(c), File No. 2-7067; Exhibit 4(b), File No. 2-73799; Exhibit 4(c), File No. 2-7067; Exhibit 4(b), File No. 2-73799; Exhibit 4(c), File No. 2-7067; Exhibit 4(b), File No. 2-73799; Exhibit 4(c), File No. 2-7067; Exhibit 4(b), File No. 2-73849; Exhibit 4(c), File No. 2-73799; Exhibit 4(c) Torm 8-4, File No. 333-102102, Exhibit 4(c) Torm 8-4, F | NEE_x | FPLx |
| 4(b) | One Hundred Thirty-Second Supplemental Indenture dated as of January 1, 2021 between Florida Power & Light Company and Deutsche Bank Trust Company Americas, Trustee | Х | X |
| *4(c) | Indenture (For Unsecured Debt Securities), dated as of November 1, 2017, between Florida Power & Light Company and The Bank of New York Mellon (as Trustee) (filed as Exhibit 4(a) to Form 8-K dated November 6, 2017, File No. 2-27612) | X | Х |
| *4(d) | Officer's Certificate of Florida Power & Light Company, dated June 15, 2018, creating the Floating Rate Notes, Series due June 15, 2068 (filed as Exhibit 4 to Form 8-K dated June 15, 2018, File No. 2-27612) | Х | X |
| *4(e) | Officer's Certificate of Florida Power & Light Company, dated November 14, 2018, creating the Floating Rate Notes, Series due November 14, 2068 (filed as Exhibit 4 to Form 8-K dated November 14, 2018, File No. 2-27612) | X | Х |
| *4(f) | Officer's Certificate of Florida Power & Light Company, dated March 27, 2019, creating the Floating Rate Notes, Series due March 27, 2069 (filed as Exhibit 4(b) to Form 8-K dated March 27, 2019, File No. 2-27612) | Х | Х |

| Exhibit Number | Description | NEE | FPL |
|-------------------|--|-----|-----|
| *4(g) | Officer's Certificate of Florida Power & Light Company, dated May 7, 2019, creating the Floating Rate Notes, Series due May 6, 2022 (filed as Exhibit 4 to Form 8-K dated May 7, 2019, File No. 2-27612) | х | Х |
| *4(h) | Officer's Certificate of Florida Power & Light Company, dated March 13, 2020, creating the Floating Rate Notes, Series due March 13, 2070 (filed as Exhibit 4 to Form 8-K dated March 13, 2020, File No. 2-27612) | Х | Х |
| *4(i) | Officer's Certificate of Florida Power & Light Company, dated July 31, 2020, creating the Floating Rate Notes, Series due July 28, 2023 (filed as Exhibit 4 to Form 8-K dated July 31, 2020, File No. 2-27612) | Х | Х |
| *4(j) | Officer's Certificate of Florida Power & Light Company, dated August 24, 2020, creating the Floating Rate Notes, Series due August 24, 2070 (filed as Exhibit 4 to Form 8-K dated August 24, 2020, File No. 2-27612) | Х | X |
| *4(k) | Indenture (For Unsecured Debt Securities), dated as of June 1, 1999, between FPL Group Capital Inc and The Bank of New York Mellon, as Trustee (filed as Exhibit 4(a) to Form 8-K dated July 16, 1999, File No. 1-8841) | х | |
| *4(I) | First Supplemental Indenture to Indenture (For Unsecured Debt Securities) dated as of June 1, 1999, dated as of September 21, 2012, between NextEra Energy Capital Holdings, Inc. and The Bank of New York Mellon, as Trustee (filed as Exhibit 4(e) to Form 10-Q for the quarter ended September 30, 2012, File No. 1-8841) | Х | |
| *4(m) | Guarantee Agreement, dated as of June 1, 1999, between FPL Group, Inc. (as Guarantor) and The Bank of New York Mellon (as Guarantee Trustee) (filed as Exhibit 4(b) to Form 8-K dated July 16, 1999, File No. 1-8841) | Х | |
| *4(n) | Officer's Certificate of NextEra Energy Capital Holdings, Inc., dated June 10, 2011, creating the 4.50% Debentures, Series due June 1, 2021 (filed as Exhibit 4(b) to Form 8-K dated June 10, 2011, File No. 1-8841) | Х | |
| *4(o) | Officer's Certificate of NextEra Energy Capital Holdings, Inc. dated June 6, 2013, creating the 3.625% Debentures, Series due June 15, 2023 (filed as Exhibit 4 to Form 8-K dated June 6, 2013, File No. 1-8841) | х | |
| *4(p) | Officer's Certificate of NextEra Energy Capital Holdings, Inc., dated August 8, 2016, creating the Series I Debentures due September 1, 2021 (filed as Exhibit 4(c) to Form 8-K dated August 8, 2016, File No. 1-8841) | х | |
| *4(q) | Letter, dated August 8, 2019, from NextEra Energy Capital Holdings, Inc. to The Bank of New York Mellon, as trustee, setting forth certain terms of the Series I Debentures due September 1, 2021 effective August 8, 2019 (filed as Exhibit 4(b) to Form 8-K dated August 8, 2019, File No. 1-8841) | Х | |
| *4(r) | Officer's Certificate of NextEra Energy Capital Holdings, Inc., dated April 28, 2017, creating the 3.55% Debentures, Series due May 1, 2027 (filed as Exhibit 4 to Form 8-K dated April 28, 2017, File No. 1-8841) | Х | |
| *4(s) | Officer's Certificate of NextEra Energy Capital Holdings, Inc., dated December 14, 2017, creating the 2.80% Debentures, Series due January 15, 2023 (filed as Exhibit 4 to Form 8-K dated December 14, 2017, File No. 1-8841) | Х | |
| *4(t) | Officer's Certificate of NextEra Energy Capital Holdings, Inc., dated May 4, 2018, creating the Floating Rate Debentures, Series due May 4, 2021 (filed as Exhibit 4 to Form 8-K dated May 4, 2018, File No. 1-8841) | Х | |
| *4(u) | Officer's Certificate of NextEra Energy Capital Holdings, Inc., dated August 28, 2018, creating the Floating Rate Debentures, Series due August 28, 2021 (filed as Exhibit 4(b) to Form 8-K dated August 28, 2018, File No. 1-8841) | Х | |
| *4(v) | Officer's Certificate of NextEra Energy Capital Holdings, Inc., dated February 27, 2019, creating the Floating Rate Debentures, Series due February 25, 2022 (filed as Exhibit 4(a) to Form 8-K dated February 27, 2019, File No. 1-8841) | х | |
| *4(w) | Officer's Certificate of NextEra Energy Capital Holdings, Inc., dated April 4, 2019, creating the 2.90% Debentures, Series due April 1, 2022 (filed as Exhibit 4(a) to Form 8-K dated April 4, 2019, File No. 1-8841) | х | |
| *4(x) | Officer's Certificate of NextEra Energy Capital Holdings, Inc., dated April 4, 2019, creating the 3.15% Debentures, Series due April 1, 2024 (filed as Exhibit 4(b) to Form 8-K dated April 4, 2019, File No. 1-8841) | х | |

| Exhibit Number | Description | NEE | FPL |
|-------------------|---|-----|-----|
| *4(y) | Officer's Certificate of NextEra Energy Capital Holdings, Inc., dated April 4, 2019, creating the 3.25% Debentures, Series due April 1, 2026 (filed as Exhibit 4(c) to Form 8-K dated April 4, 2019, File No. 1-8841) | х | |
| *4(z) | Officer's Certificate of NextEra Energy Capital Holdings, Inc., dated April 4, 2019, creating the 3.50% Debentures, Series due April 1, 2029 (filed as Exhibit 4(d) to Form 8-K dated April 4, 2019, File No. 1-8841) | Х | |
| *4(aa) | Officer's Certificate of NextEra Energy Capital Holdings, Inc., dated September 9, 2019, creating the Series J Debentures due September 1, 2024 (filed as Exhibit 4(e) to Form 10-Q dated September 30, 2019, File No. 1-8841) | Х | |
| *4(bb) | Officer's Certificate of NextEra Energy Capital Holdings, Inc., dated October 3, 2019, creating the 2.75% Debentures, Series due November 1, 2029 (filed as Exhibit 4 to Form 8-K dated October 3, 2019, File No. 1-8841) | Х | |
| *4(cc) | Officer's Certificate of NextEra Energy Capital Holdings, Inc., dated October 7, 2019, creating the 1.95% Debentures, Series due September 1, 2022 (filed as Exhibit 4 to Form 8-K dated October 7, 2019, File No. 1-8841) | Х | |
| *4(dd) | Officer's Certificate of NextEra Energy Capital Holdings, Inc., dated February 21, 2020, creating the Series K Debentures due March 1, 2025 (filed as Exhibit 4(c) to Form 10-Q for the quarter ended March 31, 2020, File No. 1-8841) | Х | |
| *4(ee) | Officer's Certificate of NextEra Energy Capital Holdings, Inc. dated April 6, 2020, creating the 2.75% Debentures, Series due May 1, 2025 (filed as Exhibit 4 to Form 8-K dated April 6, 2020, File No. 1-8841) | Х | |
| *4(ff) | Officer's Certificate of NextEra Energy Capital Holdings, Inc., dated May 12, 2020, creating the 2.25% Debentures, Series due June 1, 2030 (filed as Exhibit 4 to Form 8-K dated May 12, 2020, File No. 1-8841) | Х | |
| *4(gg) | Officer's Certificate of NextEra Energy Capital Holdings, Inc., dated September 18, 2020, creating the Series L Debentures due September 1, 2025 (filed as Exhibit 4(e) to Form 10-Q for the quarter ended September 30, 2020, File No. 1-8841) | Х | |
| *4(hh) | Indenture (For Unsecured Subordinated Debt Securities relating to Trust Securities), dated as of March 1, 2004, among FPL Group Capital Inc, FPL Group, Inc. (as Guarantor) and The Bank of New York Mellon (as Trustee) (filed as Exhibit 4(au) to Post-Effective Amendment No. 3 to Form S-3, File Nos. 333-102173, 333-102173-01, 333-102173-02 and 333-102173-03) | X | |
| *4(ii) | Indenture (For Unsecured Subordinated Debt Securities), dated as of September 1, 2006, among FPL Group Capital Inc, FPL Group, Inc. (as Guarantor) and The Bank of New York Mellon (as Trustee) (filed as Exhibit 4(a) to Form 8-K dated September 19, 2006, File No. 1-8841) | Х | |
| *4(jj) | First Supplemental Indenture to Indenture (For Unsecured Subordinated Debt Securities) dated as of September 1, 2006, dated as of November 19, 2012, between NextEra Energy Capital Holdings, Inc., NextEra Energy, Inc. as Guarantor, and The Bank of New York Mellon, as Trustee (filed as Exhibit 2 to Form 8-A dated January 16, 2013, File No. 1-33028) | Х | |
| *4(kk) | Officer's Certificate of FPL Group Capital Inc and FPL Group, Inc., dated September 19, 2006, creating the Series B Enhanced Junior Subordinated Debentures due 2066 (filed as Exhibit 4(c) to Form 8-K dated September 19, 2006, File No. 1-8841) | Х | |
| *4(II) | Replacement Capital Covenant, dated September 19, 2006, by FPL Group Capital Inc and FPL Group, Inc. relating to FPL Group Capital Inc's Series B Enhanced Junior Subordinated Debentures due 2066 (filed as Exhibit 4(d) to Form 8-K dated September 19, 2006, File No. 1-8841) | Х | |
| *4(mm) | Amendment, dated November 9, 2016, to the Replacement Capital Covenant, dated September 19, 2006, by NextEra Energy Capital Holdings, Inc. (formerly known as FPL Group Capital Holdings Inc.) and NextEra Energy, Inc. (formerly known as FPL Group, Inc.), relating to FPL Group Capital Inc's Series B Enhanced Junior Subordinated Debentures due 2066 (filed as Exhibit 4 (cc) to Form 10-K for the year ended December 31, 2016, File No. 1-8841) | X | |
| *4(nn) | Officer's Certificate of FPL Group Capital Inc and FPL Group, Inc., dated June 12, 2007, creating the Series C Junior Subordinated Debentures due 2067 (filed as Exhibit 4(a) to Form 8-K dated June 12, 2007, File No. 1-8841) | Х | |

| Exhibit Number | Description | NEE | FPL |
|-------------------|---|-----|-----|
| *4(00) | Replacement Capital Covenant, dated June 12, 2007, by FPL Group Capital Inc and FPL Group, Inc. relating to FPL Group Capital Inc's Series C Junior Subordinated Debentures due 2067 (filed as Exhibit 4(b) to Form 8-K dated June 12, 2007, File No. 1-8841) | Х | |
| *4(pp) | Amendment, dated November 9, 2016, to the Replacement Capital Covenant, dated June 12, 2007 by NextEra Energy Capital Holdings, Inc. (formerly known as FPL Group Capital Holdings Inc) and NextEra Energy, Inc. (formerly known as FPL Group, Inc.), relating to FPL Group Capital Inc's Series C Junior Subordinated Debentures due 2067 (filed as Exhibit 4(hh) to Form 10-K for the year ended December 31, 2016, File No. 1-8841) | Х | |
| *4(qq) | Officer's Certificate of NextEra Energy Capital Holdings, Inc. and NextEra Energy, Inc., dated June 7, 2016, creating the Series K Junior Subordinated Debentures due June 1, 2076 (filed as Exhibit 4 to Form 8-K dated June 7, 2016, File No. 1-8841) | Х | |
| *4(rr) | Officer's Certificate of NextEra Energy Capital Holdings, Inc., dated September 29, 2017, creating the Series L Junior Subordinated Debentures due September 29, 2057 (filed as Exhibit 4(c) to Form 8-K dated September 29, 2017, File No. 1-8841) | Х | |
| *4(ss) | Officer's Certificate of NextEra Energy Capital Holdings, Inc., dated November 2, 2017, creating the Series M Junior Subordinated Debentures due December 1, 2077 (filed as Exhibit 4(a) to Form 8-K dated November 2, 2017, File No. 1-8841) | Х | |
| *4(tt) | Officer's Certificate of NextEra Energy Capital Holdings, Inc. and NextEra Energy, Inc., dated March 15, 2019, creating the Series N Junior Subordinated Debentures due March 1, 2079 (filed as Exhibit 4 to Form 8-K dated March 15, 2019, File No. 1-8841) | Х | |
| *4(uu) | Officer's Certificate of NextEra Energy Capital Holdings, Inc. and NextEra Energy, Inc., dated April 4, 2019, creating the Series O Junior Subordinated Debentures due May 1, 2079 (filed as Exhibit 4(e) to Form 8-K dated April 4, 2019, File No. 1-8841) | Х | |
| *4(vv) | Indenture (For Securing Senior Secured Bonds, Series A), dated May 22, 2007, between FPL Recovery Funding LLC (as Issuer) and The Bank of New York Mellon (as Trustee and Securities Intermediary) (filed as Exhibit 4.1 to Form 8-K dated May 22, 2007 and filed June 1, 2007, File No. 333-141357) | | Х |
| *4(ww) | Purchase Contract Agreement, dated as of September 1, 2019, between NextEra Energy, Inc. and The Bank of New York Mellon, as Purchase Contract Agent (filed as Exhibit 4(c) to Form 10-Q for the quarter ended September 30, 2019, File No. 1-8841) | Х | |
| *4(xx) | Pledge Agreement, dated as of September 1, 2019, between NextEra Energy, Inc., Deutsche Bank Trust Company Americas, as Collateral Agent, Custodial Agent and Securities Intermediary, and The Bank of New York Mellon, as Purchase Contract Agent (filed as Exhibit 4(d) to Form 10-Q for the quarter ended September 30, 2019, File No. 1-8841) | х | |
| *4(yy) | Purchase Contract Agreement, dated as of February 1, 2020, between NextEra Energy, Inc. and The Bank of New York Mellon, as Purchase Contract Agent (filed as Exhibit 4(a) to Form 10-Q for the quarter ended March 31, 2020, File No. 1-8841) | Х | |
| *4(zz) | Pledge Agreement, dated as of February 1, 2020, between NextEra Energy, Inc., Deutsche Bank Trust Company Americas, as Collateral Agent, Custodial Agent and Securities Intermediary, and The Bank of New York Mellon, as Purchase Contract Agent (filed as Exhibit 4(b) to From 10-Q for the quarter ended March 31, 2020, File No. 1-8841) | Х | |
| *4(aaa) | Purchase Contract Agreement, dated as of September 1, 2020, between NextEra Energy, Inc. and The Bank of New York Mellon, as Purchase Contract Agent (filed as Exhibit 4(c) to Form 10-Q for the quarter ended September 30, 2020, File No. 1-8841) | Х | |
| *4(bbb) | Pledge Agreement, dated as of September 1, 2020, between NextEra Energy, Inc., Deutsche Bank Trust Company Americas, as Collateral Agent, Custodial Agent and Securities Intermediary, and The Bank of New York Mellon, as Purchase Contract Agent (filed as Exhibit 4(d) to Form 10-Q for the quarter ended September 30, 2020, File No. 1-8841) | х | |
| *4(ccc) | Senior Note Indenture dated as of January 1, 1998, between Gulf Power Company and Wells Fargo Bank, National Association, as Successor Trustee, and certain indentures supplemental thereto (filed as Exhibit 4.1 to Form 8-K dated June 17, 1998, File No. 0-2429; File No. 1-31737; Exhibit 4.2 to Form 8-K dated September 9, 2010, File No. 1-31737; Exhibit 4.2 to Form 8-K dated May 15, 2012, File No. 1-31737; Exhibit 4.2 to Form 8-K dated June 10, 2013, File No. 1-31737; Exhibit 4.2 to Form 8-K dated September 16, 2014, File No. 1-31737; and Exhibit 4.2 to Form 8-K dated May 15, 2017, File No. 1-31737) | х | Х |

| Exhibit Number | Description | NEE | FPL |
|-------------------|--|-----|-----|
| 4(ddd) | Twenty-Third Supplemental Indenture dated as of January 1, 2021 to the Senior Note Indenture dated as of January 1, 1998 between Florida Power & Light Company (as successor to Gulf Power Company) and Wells Fargo Bank, National Association, as Successor Trustee | Х | х |
| 4(eee) | Description of Securities Registered Pursuant to Section 12 of the Securities Exchange Act of 1934 | Х | |
| *10(a) | FPL Group, Inc. Supplemental Executive Retirement Plan, amended and restated effective April 1, 1997 (SERP) (filed as Exhibit 10(a) to Form 10-K for the year ended December 31, 1999, File No. 1-8841) | Х | Х |
| *10(b) | FPL Group, Inc. Supplemental Executive Retirement Plan, amended and restated effective January 1, 2005 (Restated SERP) (filed as Exhibit 10(b) to Form 8-K dated December 12, 2008, File No. 1-8841) | Х | Х |
| *10(c) | Amendment Number 1 to the Restated SERP changing name to NextEra Energy, Inc. Supplemental Executive Retirement Plan (filed as Exhibit 10(b) to Form 10-Q for the quarter ended June 30, 2010, File No. 1-8841) | Х | Х |
| *10(d) | Appendix A1 (revised as of March 16, 2016) to the NextEra Energy, Inc. Supplemental Executive Retirement Plan (filed as Exhibit 10(d) to Form 10-K dated December 31, 2017, File No. 1-8841) | Х | Х |
| *10(e) | Appendix A2 (revised as of October 1, 2017) to the NextEra Energy, Inc. Supplemental Executive Retirement Plan (filed as Exhibit 10(e) to Form 10-K dated December 31, 2017, File No. 1-8841) | Х | Х |
| *10(f) | Supplement to the Restated SERP relating to a special credit to certain executive officers and other officers effective February 15, 2008 (filed as Exhibit 10(g) to Form 10-K for the year ended December 31, 2007, File No. 1-8841) | Х | Х |
| *10(g) | NextEra Energy, Inc. (formerly known as FPL Group, Inc.) Amended and Restated Long- Term Incentive Plan, most recently amended and restated on May 22, 2009 (filed as Exhibit 10(a) to Form 10-Q for the quarter ended June 30, 2009, File No. 1-8841) | Х | Х |
| *10(h) | NextEra Energy, Inc. Amended and Restated 2011 Long Term Incentive Plan (filed as Exhibit 10(c) to Form 8-K dated March 16, 2012, File No. 1-8841) | Х | Х |
| *10(i) | Form of Performance Share Award Agreement under the NextEra Energy, Inc. Amended and Restated 2011 Long Term Incentive Plan for certain executive officers (filed as Exhibit 10(c) to Form 10-Q for the quarter ended March 31, 2016, File No. 1-8841) | Х | Х |
| *10(j) | Form of Performance Share Award Agreement under the NextEra Energy, Inc. Amended and Restated 2011 Long Term Incentive Plan for certain executive officers (filed as Exhibit 10(d) to Form 10-Q for the quarter ended March 31, 2016, File No. 1-8841) | Х | Х |
| *10(k) | Form of Performance Share Award Agreement under the NextEra Energy, Inc. Amended and Restated 2011 Long Term Incentive Plan for certain executive officers (filed as Exhibit 10(b) to Form 10-Q for the quarter ended March 31, 2018, File No. 1-8841) | Х | Х |
| *10(I) | Form of Restricted Stock Award Agreement under the NextEra Energy, Inc. Amended and Restated 2011 Long Term Incentive Plan for certain executive officers (filed as Exhibit 10(e) to Form 10-Q for the quarter ended March 31, 2016, File No. 1-8841) | Х | Х |
| *10(m) | Form of Restricted Stock Award Agreement under the NextEra Energy, Inc. Amended and Restated 2011 Long Term Incentive Plan for certain executive officers (filed as Exhibit 10(c) to Form 10-Q for the quarter ended March 31, 2018, File No. 1-8841) | Х | Х |
| *10(n) | Form of Non-Qualified Stock Option Award Agreement under the NextEra Energy, Inc. 2011 Long Term Incentive Plan (filed as Exhibit 10(b) to Form 8-K dated October 13, 2011, File No. 1-8841) | Х | Х |
| *10(o) | Form of Non-Qualified Stock Option Agreement under the NextEra Energy, Inc. Amended and Restated 2011 Long Term Incentive Plan for certain executive officers (filed as Exhibit 10(f) to Form 10-Q for the quarter ended March 31, 2016, File No. 1-8841) | Х | Х |
| *10(p) | Form of Non-Qualified Stock Option Agreement under the NextEra Energy, Inc. Amended and Restated 2011 Long Term Incentive Plan for certain executive officers (filed as Exhibit 10(g) to Form 10-Q for the quarter ended March 31, 2016, File No. 1-8841) | Х | Х |
| *10(q) | Form of Non-Qualified Stock Option agreement under the NextEra Energy, Inc. Amended and Restated 2011 Long Term Incentive Plan for certain executive officers (filed as Exhibit 10(d) to Form 10-Q for the quarter ended March 31, 2018, File No. 1-8841) | X | X |

| Exhibit Number | Description | NEE | FPL |
|-------------------|---|-----|-----|
| *10(r) | Form of FPL Group, Inc. Amended and Restated Long-Term Incentive Plan Amended and Restated Deferred Stock Award Agreement effective February 12, 2010 between FPL Group, Inc. and James L. Robo (filed as Exhibit 10(dd) to Form 10-K for the year ended December 31, 2009, File No. 1-8841) | Х | Х |
| *10(s) | Form of Deferred Stock Award Agreement under NextEra Energy, Inc. Amended and Restated 2011 Long Term Incentive Plan (filed as Exhibit 10(a) to Form 8-K dated March 16, 2012, File No. 1-8841) | Х | х |
| *10(t) | NextEra Energy, Inc. 2013 Executive Annual Incentive Plan (filed as Exhibit 10(c) to Form 8-K dated October 11, 2012, File No. 1-8841) | Х | Х |
| *10(u) | NextEra Energy, Inc. Deferred Compensation Plan effective January 1, 2005 as amended and restated through February 11, 2016 (filed as Exhibit 10(h) to Form 10-Q for the quarter ended March 31, 2016, File No. 1-8841) | Х | Х |
| *10(v) | FPL Group, Inc. Deferred Compensation Plan, amended and restated effective January 1, 2003 (filed as Exhibit 10(k) to Form 10-K for the year ended December 31, 2002, File No. 1-8841) | Х | Х |
| *10(w) | FPL Group, Inc. Executive Long-Term Disability Plan effective January 1, 1995 (filed as Exhibit 10(g) to Form 10-K for the year ended December 31, 1995, File No. 1-8841) | Х | Х |
| *10(x) | FPL Group, Inc. Amended and Restated Non-Employee Directors Stock Plan, as amended and restated October 13, 2006 (filed as Exhibit 10(b) to Form 10-Q for the quarter ended September 30, 2006, File No. 1-8841) | Х | |
| *10(y) | FPL Group, Inc. 2007 Non-Employee Directors Stock Plan (filed as Exhibit 99 to Form S-8, File No. 333-143739) | Х | |
| *10(z) | NextEra Energy, Inc. 2017 Non-Employee Directors Stock Plan, as amended and restated as of May 18, 2017 (filed as Exhibit 10 to Form 10-Q for the quarter ended June 30, 2017, File No. 1-8841) | Х | |
| *10(aa) | NextEra Energy, Inc. Non-Employee Director Compensation Summary effective January 1, 2020 (filed as Exhibit 10(hh) to Form 10-K for the year ended December 31, 2019, File No. 1-8841) | Х | |
| 10(bb) | NextEra Energy, Inc. Non-Employee Director Compensation Summary effective January 1, 2021 | Х | |
| *10(cc) | Form of Amended and Restated Executive Retention Employment Agreement effective December 10, 2009 between FPL Group, Inc. and each of James L. Robo and Charles E. Sieving (filed as Exhibit 10(nn) to Form 10-K for the year ended December 31, 2009, File No. 1-8841) | Х | Х |
| *10(dd) | Executive Retention Employment Agreement between NextEra Energy, Inc. and Eric E. Silagy dated as of May 2, 2012 (filed as Exhibit 10(b) to Form 10-Q for the quarter ended June 30, 2012, File No. 1-8841) | Х | Х |
| *10(ee) | Form of 2012 409A Amendment to NextEra Energy, Inc. Executive Retention Employment Agreement effective October 11, 2012 between NextEra Energy, Inc. and each of James L. Robo, Eric E. Silagy and Charles E. Sieving (filed as Exhibit 10(ddd) to Form 10-K for the year ended December 31, 2012, File No. 1-8841) | Х | х |
| *10(ff) | Executive Retention Employment Agreement between NextEra Energy, Inc. and Deborah H. Caplan dated as of April 23, 2013 (filed as Exhibit 10(e) to Form 10-Q for the quarter ended June 30, 2013, File No. 1-8841) | Х | Х |
| *10(gg) | Executive Retention Employment Agreement between NextEra Energy, Inc. and Miguel Arechabala dated as of January 1, 2014 (filed as Exhibit 10(bbb) to Form 10-K for the year ended December 31, 2013, File No. 1-8841) | Х | Х |
| *10(hh) | Executive Retention Employment Agreement between NextEra Energy, Inc. and John W. Ketchum dated as of March 4, 2016 (filed as Exhibit 10(i) to Form 10-Q for the quarter ended March 31, 2016, File No. 1-8841) | Х | Х |
| *10(ii) | Executive Retention Employment Agreement between NextEra Energy, Inc. and Rebecca J. Kujawa dated as of March 1, 2019 (filed as Exhibit 10(b) to Form 10-Q for the quarter ended March 31, 2019, File No. 1-8841) | Х | Х |
| *10(jj) | Executive Retention Employment Agreement between NextEra Energy, Inc. and Donald Moul dated as of January 1, 2020 (filed as Exhibit 10(ss) to Form 10-K for the year ended December 31, 2019, File No, 1-8841) | Х | Х |

| Exhibit Number | Description | NEE | FPL |
|-------------------|--|-----|-----|
| *10(kk) | Executive Retention Employment Agreement between NextEra Energy, Inc. and Ronald Reagan dated as of January 1, 2020 (filed as Exhibit 10(tt) to Form 10-K for the year ended December 31, 2019, File No. 1-8841) | Х | Х |
| *10(II) | NextEra Energy, Inc. Executive Severance Benefit Plan effective February 26, 2013 (filed as Exhibit 10(eee) to Form 10-K for the year ended December 31, 2012, File No. 1-8841) | Х | Х |
| *10(mm) | Guarantee Agreement between FPL Group, Inc. and FPL Group Capital Inc, dated as of October 14, 1998 (filed as Exhibit 10(y) to Form 10-K for the year ended December 31, 2001, File No. 1-8841) | Х | |
| *10(nn) | NextEra Energy Partners, LP 2014 Long-Term Incentive Plan (filed as Exhibit 10.8 to Form 8-K dated July 1, 2014, File No. 1-36518) | Х | |
| *10(00) | Form of Restricted Unit Award Agreement under the NextEra Energy Partners, LP 2014 Long-Term Incentive Plan (filed as Exhibit 10.17 to Form 10-K for the year ended December 31, 2017, File No. 1-36518) | Х | |
| 21 | Subsidiaries of NextEra Energy, Inc. | Х | |
| 22 | Guaranteed Securities | Χ | |
| 23 | Consent of Independent Registered Public Accounting Firm | Х | Х |
| 31(a) | Rule 13a-14(a)/15d-14(a) Certification of Chief Executive Officer of NextEra Energy, Inc. | Χ | |
| 31(b) | Rule 13a-14(a)/15d-14(a) Certification of Chief Financial Officer of NextEra Energy, Inc. | Х | |
| 31(c) | Rule 13a-14(a)/15d-14(a) Certification of Chief Executive Officer of Florida Power & Light Company | | Х |
| 31(d) | Rule 13a-14(a)/15d-14(a) Certification of Chief Financial Officer of Florida Power & Light Company | | Х |
| 32(a) | Section 1350 Certification of NextEra Energy, Inc. | Х | |
| 32(b) | Section 1350 Certification of Florida Power & Light Company | | Х |
| 101.INS | XBRL Instance Document - the instance document does not appear in the Interactive Data File because its XBRL tags are embedded within the Inline XBRL document | Х | X |
| 101.SCH | Inline XBRL Schema Document | Х | Х |
| 101.PRE | Inline XBRL Presentation Linkbase Document | Χ | Χ |
| 101.CAL | Inline XBRL Calculation Linkbase Document | Х | Х |
| 101.LAB | Inline XBRL Label Linkbase Document | Х | Х |
| 101.DEF | Inline XBRL Definition Linkbase Document | Х | Х |
| 104 | Cover Page Interactive Data File (formatted as Inline XBRL and contained in Exhibit 101) | X | Х |

^{*} Incorporated herein by reference

NEE and FPL agree to furnish to the SEC upon request any instrument with respect to long-term debt that NEE and FPL have not filed as an exhibit pursuant to the exemption provided by Item 601(b)(4)(iii)(A) of Regulation S-K.

Item 16. Form 10-K Summary

Not applicable

NEXTERA ENERGY, INC. SIGNATURES

Pursuant to the requirements of Section 13 or 15(d) of the Securities Exchange Act of 1934, the registrant has duly caused this report to be signed on its behalf by the undersigned, thereunto duly authorized and in the capacities and on the date indicated.

NextEra Energy, Inc.

JAMES L. ROBO

James L. Robo

Chairman, President and Chief Executive Officer and Director (Principal Executive Officer)

Date: February 12, 2021

Pursuant to the requirements of the Securities Exchange Act of 1934, this report has been signed below by the following persons on behalf of the registrant and in the capacities and on the date indicated.

Signature and Title as of February 12, 2021:

| REBECCA J. KUJAWA Rebecca J. Kujawa Executive Vice President, Finance and Chief Financial Officer (Principal Financial Officer) Directors: | JAMES M. MAY James M. May Vice President, Controller and Chief Accounting Officer (Principal Accounting Officer) |
|---|--|
| SHERRY S. BARRAT Sherry S. Barrat | AMY B. LANE Amy B. Lane |
| JAMES L. CAMAREN James L. Camaren | DAVID L. PORGES David L. Porges |
| KENNETH B. DUNN Kenneth B. Dunn | RUDY E. SCHUPP Rudy E. Schupp |
| NAREN K. GURSAHANEY Naren K. Gursahaney | JOHN L. SKOLDS John L. Skolds |
| KIRK S. HACHIGIAN Kirk S. Hachigian | WILLIAM H. SWANSON William H. Swanson |
| TONI JENNINGS Toni Jennings | LYNN M. UTTER Lynn M. Utter |
| | DARRYL L. WILSON Darryl L. Wilson |

FLORIDA POWER & LIGHT COMPANY SIGNATURES

Pursuant to the requirements of Section 13 or 15(d) of the Securities Exchange Act of 1934, the registrant has duly caused this report to be signed on its behalf by the undersigned, thereunto duly authorized and in the capacities and on the date indicated.

Florida Power & Light Company

ERIC E. SILAGY

Eric E. Silagy

President and Chief Executive Officer and Director (Principal Executive Officer)

Date: February 12, 2021

Pursuant to the requirements of the Securities Exchange Act of 1934, this report has been signed below by the following persons on behalf of the registrant and in the capacities and on the date indicated.

Signature and Title as of February 12, 2021:

REBECCA J. KUJAWA

Rebecca J. Kujawa
Executive Vice President.

Executive Vice President, Finance and Chief Financial Officer and Director (Principal Financial Officer)

Director:

JAMES L. ROBO

James L. Robo

KEITH FERGUSON

Keith Ferguson

Controller (Principal Accounting Officer)

Supplemental Information to be Furnished With Reports Filed Pursuant to Section 15(d) of the Securities Exchange Act of 1934 by Registrants Which Have Not Registered Securities Pursuant to Section 12 of the Securities Exchange Act of 1934

No annual report, proxy statement, form of proxy or other proxy soliciting material has been sent to security holders of FPL during the period covered by this Annual Report on Form 10-K for the fiscal year ended December 31, 2020.

Exhibit 31(a)

Rule 13a-14(a)/15d-14(a) Certification

I, James L. Robo, certify that:

- 1. I have reviewed this Form 10-K for the annual period ended December 31, 2020 of NextEra Energy, Inc. (the registrant);
- Based on my knowledge, this report does not contain any untrue statement of a material fact or omit to state a material fact necessary to make the statements made, in light of the circumstances under which such statements were made, not misleading with respect to the period covered by this report;
- Based on my knowledge, the financial statements, and other financial information included in this report, fairly present in all material respects the financial condition, results of operations and cash flows of the registrant as of, and for, the periods presented in this report;
- 4. The registrant's other certifying officer and I are responsible for establishing and maintaining disclosure controls and procedures (as defined in Exchange Act Rules 13a-15(e) and 15d-15(e)) and internal control over financial reporting (as defined in Exchange Act Rules 13a-15(f) and 15d-15(f)) for the registrant and have:
 - (a) Designed such disclosure controls and procedures, or caused such disclosure controls and procedures to be designed under our supervision, to ensure that material information relating to the registrant, including its consolidated subsidiaries, is made known to us by others within those entities, particularly during the period in which this report is being prepared;
 - (b) Designed such internal control over financial reporting, or caused such internal control over financial reporting to be designed under our supervision, to provide reasonable assurance regarding the reliability of financial reporting and the preparation of financial statements for external purposes in accordance with generally accepted accounting principles;
 - (c) Evaluated the effectiveness of the registrant's disclosure controls and procedures and presented in this report our conclusions about the effectiveness of the disclosure controls and procedures, as of the end of the period covered by this report based on such evaluation; and
 - (d) Disclosed in this report any change in the registrant's internal control over financial reporting that occurred during the registrant's most recent fiscal quarter (the registrant's fourth fiscal quarter in the case of an annual report) that has materially affected, or is reasonably likely to materially affect, the registrant's internal control over financial reporting; and
- 5. The registrant's other certifying officer and I have disclosed, based on our most recent evaluation of internal control over financial reporting, to the registrant's auditors and the audit committee of the registrant's board of directors (or persons performing the equivalent functions):
 - (a) All significant deficiencies and material weaknesses in the design or operation of internal control over financial reporting which are reasonably likely to adversely affect the registrant's ability to record, process, summarize and report financial information; and
 - (b) Any fraud, whether or not material, that involves management or other employees who have a significant role in the registrant's internal control over financial reporting.

Date: February 12, 2021

Exhibit 31(b)

Rule 13a-14(a)/15d-14(a) Certification

I, Rebecca J. Kujawa, certify that:

- 1. I have reviewed this Form 10-K for the annual period ended December 31, 2020 of NextEra Energy, Inc. (the registrant);
- 2. Based on my knowledge, this report does not contain any untrue statement of a material fact or omit to state a material fact necessary to make the statements made, in light of the circumstances under which such statements were made, not misleading with respect to the period covered by this report;
- Based on my knowledge, the financial statements, and other financial information included in this report, fairly present in all material respects the financial condition, results of operations and cash flows of the registrant as of, and for, the periods presented in this report;
- 4. The registrant's other certifying officer and I are responsible for establishing and maintaining disclosure controls and procedures (as defined in Exchange Act Rules 13a-15(e) and 15d-15(e)) and internal control over financial reporting (as defined in Exchange Act Rules 13a-15(f) and 15d-15(f)) for the registrant and have:
 - (a) Designed such disclosure controls and procedures, or caused such disclosure controls and procedures to be designed under our supervision, to ensure that material information relating to the registrant, including its consolidated subsidiaries, is made known to us by others within those entities, particularly during the period in which this report is being prepared;
 - (b) Designed such internal control over financial reporting, or caused such internal control over financial reporting to be designed under our supervision, to provide reasonable assurance regarding the reliability of financial reporting and the preparation of financial statements for external purposes in accordance with generally accepted accounting principles;
 - (c) Evaluated the effectiveness of the registrant's disclosure controls and procedures and presented in this report our conclusions about the effectiveness of the disclosure controls and procedures, as of the end of the period covered by this report based on such evaluation; and
 - (d) Disclosed in this report any change in the registrant's internal control over financial reporting that occurred during the registrant's most recent fiscal quarter (the registrant's fourth fiscal quarter in the case of an annual report) that has materially affected, or is reasonably likely to materially affect, the registrant's internal control over financial reporting; and
- 5. The registrant's other certifying officer and I have disclosed, based on our most recent evaluation of internal control over financial reporting, to the registrant's auditors and the audit committee of the registrant's board of directors (or persons performing the equivalent functions):
 - (a) All significant deficiencies and material weaknesses in the design or operation of internal control over financial reporting which are reasonably likely to adversely affect the registrant's ability to record, process, summarize and report financial information; and
 - (b) Any fraud, whether or not material, that involves management or other employees who have a significant role in the registrant's internal control over financial reporting.

Date: February 12, 2021

REBECCA J. KUJAWA

Rebecca J. Kujawa
Executive Vice President, Finance and
Chief Financial Officer
of NextEra Energy, Inc.

Exhibit 31(c)

Rule 13a-14(a)/15d-14(a) Certification

I, Eric E. Silagy, certify that:

- 1. I have reviewed this Form 10-K for the annual period ended December 31, 2020 of Florida Power & Light Company (the registrant);
- 2. Based on my knowledge, this report does not contain any untrue statement of a material fact or omit to state a material fact necessary to make the statements made, in light of the circumstances under which such statements were made, not misleading with respect to the period covered by this report;
- Based on my knowledge, the financial statements, and other financial information included in this report, fairly present in all material respects the financial condition, results of operations and cash flows of the registrant as of, and for, the periods presented in this report;
- 4. The registrant's other certifying officer and I are responsible for establishing and maintaining disclosure controls and procedures (as defined in Exchange Act Rules 13a-15(e) and 15d-15(e)) and internal control over financial reporting (as defined in Exchange Act Rules 13a-15(f) and 15d-15(f)) for the registrant and have:
 - (a) Designed such disclosure controls and procedures, or caused such disclosure controls and procedures to be designed under our supervision, to ensure that material information relating to the registrant, including its consolidated subsidiaries, is made known to us by others within those entities, particularly during the period in which this report is being prepared;
 - (b) Designed such internal control over financial reporting, or caused such internal control over financial reporting to be designed under our supervision, to provide reasonable assurance regarding the reliability of financial reporting and the preparation of financial statements for external purposes in accordance with generally accepted accounting principles;
 - (c) Evaluated the effectiveness of the registrant's disclosure controls and procedures and presented in this report our conclusions about the effectiveness of the disclosure controls and procedures, as of the end of the period covered by this report based on such evaluation; and
 - (d) Disclosed in this report any change in the registrant's internal control over financial reporting that occurred during the registrant's most recent fiscal quarter (the registrant's fourth fiscal quarter in the case of an annual report) that has materially affected, or is reasonably likely to materially affect, the registrant's internal control over financial reporting; and
- 5. The registrant's other certifying officer and I have disclosed, based on our most recent evaluation of internal control over financial reporting, to the registrant's auditors and the audit committee of the registrant's board of directors (or persons performing the equivalent functions):
 - (a) All significant deficiencies and material weaknesses in the design or operation of internal control over financial reporting which are reasonably likely to adversely affect the registrant's ability to record, process, summarize and report financial information; and
 - (b) Any fraud, whether or not material, that involves management or other employees who have a significant role in the registrant's internal control over financial reporting.

Date: February 12, 2021

Exhibit 31(d)

Rule 13a-14(a)/15d-14(a) Certification

I, Rebecca J. Kujawa, certify that:

- 1. I have reviewed this Form 10-K for the annual period ended December 31, 2020 of Florida Power & Light Company (the registrant);
- Based on my knowledge, this report does not contain any untrue statement of a material fact or omit to state a material fact necessary to make the statements made, in light of the circumstances under which such statements were made, not misleading with respect to the period covered by this report;
- Based on my knowledge, the financial statements, and other financial information included in this report, fairly present in all material respects the financial condition, results of operations and cash flows of the registrant as of, and for, the periods presented in this report;
- 4. The registrant's other certifying officer and I are responsible for establishing and maintaining disclosure controls and procedures (as defined in Exchange Act Rules 13a-15(e) and 15d-15(e)) and internal control over financial reporting (as defined in Exchange Act Rules 13a-15(f) and 15d-15(f)) for the registrant and have:
 - (a) Designed such disclosure controls and procedures, or caused such disclosure controls and procedures to be designed under our supervision, to ensure that material information relating to the registrant, including its consolidated subsidiaries, is made known to us by others within those entities, particularly during the period in which this report is being prepared;
 - (b) Designed such internal control over financial reporting, or caused such internal control over financial reporting to be designed under our supervision, to provide reasonable assurance regarding the reliability of financial reporting and the preparation of financial statements for external purposes in accordance with generally accepted accounting principles;
 - (c) Evaluated the effectiveness of the registrant's disclosure controls and procedures and presented in this report our conclusions about the effectiveness of the disclosure controls and procedures, as of the end of the period covered by this report based on such evaluation; and
 - (d) Disclosed in this report any change in the registrant's internal control over financial reporting that occurred during the registrant's most recent fiscal quarter (the registrant's fourth fiscal quarter in the case of an annual report) that has materially affected, or is reasonably likely to materially affect, the registrant's internal control over financial reporting; and
- 5. The registrant's other certifying officer and I have disclosed, based on our most recent evaluation of internal control over financial reporting, to the registrant's auditors and the audit committee of the registrant's board of directors (or persons performing the equivalent functions):
 - (a) All significant deficiencies and material weaknesses in the design or operation of internal control over financial reporting which are reasonably likely to adversely affect the registrant's ability to record, process, summarize and report financial information; and
 - (b) Any fraud, whether or not material, that involves management or other employees who have a significant role in the registrant's internal control over financial reporting.

Date: February 12, 2021

REBECCA J. KUJAWA

Rebecca J. Kujawa
Executive Vice President, Finance
and Chief Financial Officer
of Florida Power & Light Company

Section 1350 Certification

We, James L. Robo and Rebecca J. Kujawa, certify, pursuant to Section 906 of the Sarbanes-Oxley Act of 2002, that:

- (1) The Annual Report on Form 10-K of NextEra Energy, Inc. (the registrant) for the annual period ended December 31, 2020 (Report) fully complies with the requirements of Section 13(a) or 15(d) of the Securities Exchange Act of 1934; and
- (2) The information contained in the Report fairly presents, in all material respects, the financial condition and results of operations of the registrant.

Dated: February 12, 2021

JAMES L. ROBO

James L. Robo Chairman, President and Chief Executive Officer of NextEra Energy, Inc.

REBECCA J. KUJAWA

Rebecca J. Kujawa
Executive Vice President, Finance and
Chief Financial Officer
of NextEra Energy, Inc.

A signed original of this written statement required by Section 906 has been provided to the registrant and will be retained by the registrant and furnished to the Securities and Exchange Commission or its staff upon request.

The foregoing certification is being furnished as an exhibit to the Report pursuant to Item 601(b)(32) of Regulation S-K and Section 906 of the Sarbanes-Oxley Act of 2002 and, accordingly, is not being filed with the Securities and Exchange Commission as part of the Report and is not to be incorporated by reference into any filing of the registrant under the Securities Act of 1933 or the Securities Exchange Act of 1934 (whether made before or after the date of the Report, irrespective of any general incorporation language contained in such filing).

Section 1350 Certification

We, Eric E. Silagy and Rebecca J. Kujawa, certify, pursuant to Section 906 of the Sarbanes-Oxley Act of 2002, that:

- (1) The Annual Report on Form 10-K of Florida Power & Light Company (the registrant) for the annual period ended December 31, 2020 (Report) fully complies with the requirements of Section 13(a) or 15(d) of the Securities Exchange Act of 1934; and
- (2) The information contained in the Report fairly presents, in all material respects, the financial condition and results of operations of the registrant.

Dated: February 12, 2021

ERIC E. SILAGY

Eric E. Silagy
President and Chief Executive Officer
of Florida Power & Light Company

REBECCA J. KUJAWA

Rebecca J. Kujawa
Executive Vice President, Finance
and Chief Financial Officer
of Florida Power & Light Company

A signed original of this written statement required by Section 906 has been provided to the registrant and will be retained by the registrant and furnished to the Securities and Exchange Commission or its staff upon request.

The foregoing certification is being furnished as an exhibit to the Report pursuant to Item 601(b)(32) of Regulation S-K and Section 906 of the Sarbanes-Oxley Act of 2002 and, accordingly, is not being filed with the Securities and Exchange Commission as part of the Report and is not to be incorporated by reference into any filing of the registrant under the Securities Act of 1933 or the Securities Exchange Act of 1934 (whether made before or after the date of the Report, irrespective of any general incorporation language contained in such filing).







BOARD OF DIRECTORS

JAMES L. ROBO

Chairman of the Board and Chief Executive Officer, NextEra Energy, Inc.

Director since 2012. Chair: Executive Committee.

SHERRY S. BARRAT

Retired. Formerly Vice Chairman, Northern Trust Corporation

(financial holding company) Director since 1998.

Lead Director.

Member: Compensation Committee,

Governance & Nominating Committee, Executive Committee.

JAMES L. CAMAREN

 $\label{lem:continuous} \mbox{Private Investor. Formerly Chairman \& Chief Executive Officer, Utilities, Inc.}$

(water utilities)

Director since 2002.

Member: Compensation Committee, Governance & Nominating Committee.

KENNETH B. DUNN

Emeritus Professor of Financial Economics and former Dean,

Tepper School of Business, Carnegie Mellon University

(higher education)

Director since 2010.

Member: Audit Committee, Finance & Investment Committee.

NAREN K. GURSAHANEY

Retired. Formerly President and Chief Executive Officer, ADT Corporation

(electronic security services) *Director since 2014.*

Member: Audit Committee, Governance & Nominating Committee.

KIRK S. HACHIGIAN

Formerly Chairman of the Board, JELD-WEN, Inc.

(window and door manufacturer)

Director since 2013.

Chair: Compensation Committee.

Member: Governance & Nominating Committee, Executive Committee.

TONI JENNINGS

Chairman, Jack Jennings & Sons, Inc.

(construction)

Former Lt. Governor, State of Florida

Director since 2007.

Member: Audit Committee, Governance & Nominating Committee.

AMY B. LANE

Retired. Formerly Investment Banker, Merrill Lynch & Co., Inc.

(investment banking firm) Director since 2015.

Chair: Finance & Investment Committee.

Member: Compensation Committee, Executive Committee.

DAVID L. PORGES

Retired. Formerly Chairman of the Board, Equitrans Midstream Corporation

(natural gas midstream operator)

Director since 2020.

Member: Finance & Investment Committee

RUDY E. SCHUPP

Retired. Formerly President, Valley National Bancorp and Chief Banking

Officer, Valley National Bank

(commercial bank)

Director since 2005.

Chair: Governance & Nominating Committee.

Member: Finance & Investment Committee, Executive Committee.

JOHN L. SKOLDS

Retired. Formerly Executive Vice President of Exelon Corporation and

President of Exelon Energy Delivery and Exelon Generation

(utility services holding company)

Director since 2012. Chair: Nuclear Committee. Member: Audit Committee.

WILLIAM H. SWANSON

Retired. Formerly Chairman of the Board and Chief Executive Officer,

Raytheon Company (global defense technology)

Director since 2009.

Chair: Audit Committee.

Member: Finance & Investment Committee, Executive Committee.

LYNN M. UTTER

Retired. Formerly, Chief Talent Officer of Atlas Holdings LLC

(private equity)

Director since 2021.

Member: Audit Committee, Finance & Investment Committee.

DARRYL L. WILSON

Retired. Formerly Vice President, Commercial of GE Power

(power generation manufacturing)

Director since 2018.

Member: Audit Committee, Compensation Committee.

| PROPOSED 2021 COMMON STOCK DIVIDEND DATES* | | | | |
|--|-------------|-------------|--------------|--|
| Declaration | Ex-Dividend | Record | Payment | |
| February 12 | February 25 | February 26 | March 15 | |
| May 20 | June 1 | June 2 | June 15 | |
| July 30 | August 26 | August 27 | September 15 | |
| October 15 | November 24 | November 26 | December 15 | |

^{*}Declaration of dividends and dates shown are subject to the discretion of the Board of Directors of NextEra Energy, Inc. Dates shown are based on the assumption that past patterns will prevail.

INVESTOR INFORMATION

CORPORATE OFFICES

NextEra Energy, Inc. 700 Universe Blvd. Juno Beach, FL 33408

EXCHANGE LISTING

Common Stock New York Stock Exchange Ticker Symbol: NEE

NextEra Energy Capital Holdings, Inc. Series K Junior Subordinated Debentures New York Stock Exchange Ticker Symbol: NEE.PRK

NextEra Energy Capital Holdings, Inc. Series N Junior Subordinated Debentures New York Stock Exchange Ticker Symbol: NEE.PRN

NextEra Energy, Inc. 4.872% Corporate Units New York Stock Exchange Ticker Symbol: NEE.PRO

NextEra Energy, Inc. 5.279% Corporate Units New York Stock Exchange Ticker Symbol: NEE.PRP

NextEra Energy, Inc. 6.219% Corporate Units New York Stock Exchange Ticker Symbol: NEE.PRQ

NEWSPAPER LISTING

Common Stock: NEE

REGISTRAR, TRANSFER AND PAYING AGENTS

NextEra Energy, Inc. Common Stock

NextEra Energy, Inc. c/o Computershare P.O. Box 505000 Louisville, KY 40233-5000

Florida Power & Light Company First Mortgage Bonds

Deutsche Bank Trust Company Americas 5022 Gate Parkway Suite 200 Jacksonville, FL 32256 800-735-7777

Florida Power & Light Company Senior Notes

Wells Fargo Bank, N.A. Corporate Trust Operations MAC N9300-070 600 South Fourth Street Minneapolis, MN 55402 Attn: Bondholder Communications 800-344-5128

Florida Power & Light Company Notes

NextEra Energy Capital Holdings, Inc. Debentures

NextEra Energy Capital Holdings, Inc. Junior Subordinated Debentures

NextEra Energy, Inc. Corporate Units

The Bank of New York Mellon Bondholder Relations 111 Sanders Creek Parkway East Syracuse, NY 13057 800-254-2826

SHAREHOLDER INQUIRIES

Communications concerning transfer requirements, lost certificates, dividend checks, address changes, stock accounts and the dividend reinvestment and direct stock purchase plan should be directed to Computershare: 888-218-4392 or www.computershare.com/NEE.

Other shareholder communications to: Shareholder Services 800-222-4511

ELECTRONIC PROXY MATERIAL

Shareholders may elect to receive proxy materials electronically by accessing

https://enroll.icsdelivery.com/NEE

DIRECT DEPOSIT OF DIVIDENDS

Cash dividends may be deposited directly to personal accounts at financial institutions. Call Computershare for authorization forms.

DIVIDEND REINVESTMENT AND DIRECT STOCK PURCHASE PLAN

NextEra Energy offers a plan for the reinvestment of dividends and the purchase of common stock. Enrollment materials may be obtained by calling Computershare or by accessing

www.computershare.com/NEE.

DIRECT REGISTRATION SERVICES

NextEra Energy common stock can be issued in direct registration (book entry) form.

ONLINE INVESTOR INFORMATION

Visit our investor information site at NextEraEnergy.com/investors to get stock quotes, earnings reports, financial releases, SEC filings and other news. You can also request and receive information via email. Shareholders of record can receive secure online account access through a link to Computershare.

SEC FILINGS

All Securities and Exchange Commission filings appear at NextEraEnergy.com/investors. Copies of SEC filings also are available without charge by writing to NextEra Energy, Shareholder Services.

NEWS AND FINANCIAL INFORMATION

Get the latest news and financial information about NextEra Energy by visiting NextEraEnergy.com.

ANALYST INQUIRIES

Investor Relations 561-694-4697

NEWS MEDIA INQUIRIES

Media Relations 561-694-4442

CERTIFIED PUBLIC ACCOUNTANTS

Deloitte & Touche LLP 1800 North Military Trail Suite 200 Boca Raton, FL 33431-6386

NextEra Energy, Inc. (NYSE: NEE) is a leading clean energy company headquartered in Juno Beach, Florida. NextEra Energy owns Florida Power & Light Company, which is the largest rate-regulated electric utility in the United States as measured by retail electricity produced and sold, and serves more than 5.6 million customer accounts, supporting more than 11 million residents across Florida with clean, reliable and affordable electricity. NextEra Energy also owns a competitive clean energy business, NextEra Energy Resources, LLC, which, together with its affiliated entities, is the world's largest generator of renewable energy from the wind and sun and a world leader in battery storage. Through its subsidiaries, NextEra Energy generates clean, emissions-free electricity from seven commercial nuclear power units in Florida, New Hampshire and Wisconsin. A Fortune 200 company and included in the S&P 100 index, NextEra Energy has been recognized often by third parties for its efforts in sustainability, corporate responsibility, ethics and compliance, and diversity. NextEra Energy is ranked No. 1 in the electric and gas utilities industry on Fortune's 2021 list of "World's Most Admired Companies" and received the S&P Global Platts 2020 Energy Transition Award for leadership in environmental, social and governance. For more information about NextEra Energy companies, visit these websites: NextEraEnergy.com, FPL.com, GulfPower.com, NextEraEnergyResources.com.



NextEra Energy, Inc. 700 Universe Boulevard Juno Beach, FL 33408

For more information, go to:

NextEraEnergy.com

FPL.com

GulfPower.com

NextEraEnergyResources.com



FLORIDA PUBLIC SERVICE COMMISSION

COMPANY: FLORIDA POWER & LIGHT COMPANY

AND SUBSIDIARIES (CONSOLIDATED)

EXPLANATION:

Provide a copy of the "Business Contracts with Officers, Directors and Affiliates" schedule included in the company's most recently filed Annual Report as required by Rule 25-6.135, Florida Administrative Code. Provide any subsequent changes affecting the test year.

Type of Data Shown:

Witness: Kathleen Slattery

X Projected Test Year Ended 12/31/22 Prior Year Ended / /

X Historical Test Year Ended 12/31/20

DOCKET NO.: 20210015-EI

(1) (2) (3) (4) (5)
Line Name of Name and Address Relationship With Amount of Contract Description of
No. Officer or Director of Affiliated Entity Affiliated Entity or Transaction Product or Service

SEE ATTACHMENTS 1 AND 2 FOR THE MOST RECENTLY FILED BUSINESS CONTRACTS WITH OFFICERS, DIRECTORS AND AFFILIATES SCHEDULES FOR FPL AND GULF.

Supporting Schedules: Recap Schedules:

Business Contracts with Officers, Directors and Affiliates

Florida Power & Light Company For the Year Ended December 31, 2020

List all contracts, agreements, or other business arrangements* entered into during the calendar year (other than compensation-related to position with respondent) between the respondent and each officer and director listed in Part 1 of the Executive Summary. In addition, provide the same information with respect to professional services for each firm, partnership, or organization with which the officer or director is affiliated.

Note: * Business agreement, for this schedule, shall mean any oral or written business deal which binds the concerned parties for products or services during the reporting year or future years.

| Name of Officer or Director | Name and Address of Affiliated Entity | Amount | Identification of Product or Service |
|--------------------------------|--|------------------------------|---|
| | | | |
| | | | |
| No such contracts, agr | eements or other business a | arrangements to repo | ort. |
| | | | |
| | | | |
| | | | |
| | | | |
| | | | |
| | | | |
| | | | |
| | | | |
| Note: The above listing | excludes contributions, pay | ments to educationa | l institutions, hospitals and |
| | | | 3 for disclosure of diversification |
| | | | |
| | | | |
| | | | |

Business Contracts with Officers, Directors and Affiliates

Gulf Power Company For the Year Ended December 31, 2020

List all contracts, agreements, or other business arrangements* entered into during the calendar year (other than compensation-related to position with respondent) between the respondent and each officer and director listed in Part 1 of the Executive Summary. In addition, provide the same information with respect to professional services for each firm, partnership, or organization with which the officer or director is affiliated.

Note: * Business agreement, for this schedule, shall mean any oral or written business deal which binds the concerned parties for products or services during the reporting year or future years.

| Name of Officer or Director | Name and Address of Affiliated Entity | Amount | Identification of Product or Service |
|--------------------------------|--|---------------------------|---|
| 5. 255.5. | | | |
| | | | |
| | | | |
| | | | |
| No such contracts, agre | eements or other business a | arrangements to repo | rt. |
| | | | |
| | | | |
| | | | |
| | | | |
| | | | |
| | | | |
| | | | |
| | | | |
| | | | |
| | | | |
| | | | |
| | | | |
| | | | |
| Note: The above listing | l excludes contributions, pay | l ments to educational | l I institutions, hospitals and |
| industry associa | | | 3 for disclosure of diversification |
| activity. | | | |
| | | | |
| | | | |
| | | | |

Line

(1)

No.

FOR FPL'S MOST RECENTLY FILED DIVERSIFICATION REPORT PLEASE SEE FPL CONSOLIDATED 2022 TEST YEAR MFR C-31 SUPPLEMENTAL

Supporting Schedules: C-30

Schedule F-3 SUPPLEMENTAL BUSINESS CONTRACTS WITH OFFICERS OR DIRECTORS Page 1 of 1 FLORIDA PUBLIC SERVICE COMMISSION EXPLANATION: Provide a copy of the "Business Contracts with Officers, Type of Data Shown: Directors and Affiliates" schedule included in the company's COMPANY: FLORIDA POWER & LIGHT COMPANY most recently filed Annual Report as required by Rule 25-6.135, AND SUBSIDIARIES Florida Administrative Code. Provide any subsequent changes affecting the test year. DOCKET NO.: 20210015-EI Witness: Kathleen Slattery (3) (2) (5) (1) (4) Line Name of Name and Address Relationship With Amount of Contract Description of of Affiliated Entity Affiliated Entity No. Officer or Director or Transaction Product or Service FOR FPL'S MOST RECENTLY FILED BUSINESS CONTRACTS WITH OFFICERS, DIRECTORS AND AFFILIATES SCHEDULE PLEASE SEE FPL CONSOLIDATED 2022 TEST YEAR MFR F-3 SUPPLEMENTAL 2 8 9 10 11 12 13 14 15 16 17 18 19 20 21 22 23 24 25 26 27 28 29 30 31 32

Supporting Schedules: Recap Schedules:

33

Supporting Schedules: C-30

| FLORIDA PUBLIC SERVICE COMMISSION COMPANY: GULF POWER COMPANY DOCKET NO.: 20210015-EI | | 500 | 2001.120 00.110.10 10.110.10 11.110 | | | |
|---|---------------------------------------|---|---|---|--|--|
| | | EXPLANATION: | ATION: Provide a copy of the "Business Contracts with Officers, Directors and Affiliates" schedule included in the company's most recently filed Annual Report as required by Rule 25-6.135, Florida Administrative Code. Provide any subsequent changes affecting the test year. | | Type of Data Shown: _X Projected Test Year Ended 12/31/22 Prior Year Ended/ _/ _X Historical Test Year Ended 12/31/20 Witness: Kathleen Slattery | |
| Line No. | (1) Name of Officer or Director | (2) Name and Address of Affiliated Entity | (3) Relationship With Affiliated Entity | (4) Amount of Contract or Transaction | (5) Description of Product or Service | |
| 1 2 3 4 4 5 6 6 7 7 8 9 110 111 12 13 14 15 16 17 18 19 20 22 23 24 22 22 22 22 22 22 22 22 22 29 | FOR GULF'S MOST RECENTLY FILE | ED BUSINESS CONTRACTS WITH OFFICER | RS, DIRECTORS AND AFFILIATES SCHEDULE PLE. | ASE SEE FPL CONSOLIDATED 2022 TE | SST YEAR MFR F-3 SUPPLEMENTAL | |

Supporting Schedules: Recap Schedules:

30 31 32