**OPVICIAL COPV Public Service Commission Do Not Remove f** 1 this Office

CLASS "C"

### WATER AND/OR WASTEWATER UTILITIES

(Gross Revenue of Less Than \$200,000 Each)


# ANNUAL REPORT

OF

WS960-13-AR <u>GCP Plantation Landings, LLC</u> <u>380 Park Place Blvd., Suite 200</u> <u>Clearwater, FL 33759</u>

> 606 W & 522 S Certificate Number(s)

Submitted To The STATE OF FLORIDA



### **PUBLIC SERVICE COMMISSION**

FOR THE

YEAR ENDED DECEMBER 31, 2013

Form PSC/ECR 006-W (Rev. 12/99)

#### GENERAL INSTRUCTIONS

- Prepare this report in conformity with the 1996 National Association of Regulatory Utility Commissioners (NARUC) Uniform System of Accounts for Water and Wastewater Utilities as adopted by Rule 25-30.115 (1), Florida Administrative Code.
- 2. Interpret all accounting words and phrases in accordance with the Uniform System of Accounts (USOA). Commission Rules and the definitions on next page.
- Complete each question fully and accurately, even if it has been answered in a previous annual report. Enter the word "None" where it truly and completely states the fact.
- 4. For any question, section, or page which is not applicable to the respondent enter the words "Not Applicable." Do not omit any pages.
- 5. Where dates are called for, the month and day should be stated as well as the year.
- 6. All schedules requiring dollar entries should be rounded to the nearest dollar.
- 7. Complete this report by means which result in a permanent record. You may use permanent ink or a typewriter. Do not use a pencil.
- 8. If there is not enough room on any schedule, an additional page or pages may be added provided the format of the added schedule matches the format of the schedule in the report. Additional pages should reference the appropriate schedules, state the name of the utility, and state the year of the report.
- 9. If it is necessary or desirable to insert additional statements for the purpose of further explanation of schedules, such statements should be made at the bottom of the page or on an additional page. Any additional pages should state the name of the utility and the year of the report, and reference the appropriate schedule.
- 10. The utility shall file the original and two copies of the report with the Commission at the address below, and keep a copy for itself. Pursuant to Rule 25-30.110 (3), Florida Administrative Code, the utility must submit the report by March 31 for the preceeding year ending December 31.

Florida Public Service Commission Division of Accounting and Finance 2540 Shumard Oak Boulevard Tallahassee, Florida 32399-0850

11. Pursuant to Rule 25-30.110 (7) (a), Florida Administrative Code, any utility that fails to file its annual report or extension on or before March 31, or within the time specified by any extension approved in writing by the Division of Accounting and Finance, shall be subject to a penalty. The penalty shall be based on the number of calendar days elapsed from March 31, or from an approved extended filing date, until the date of filing. The date of filing shall be included in the days elapsed.

i.

ADVANCES FOR CONSTRUCTION - This account shall include advances by or in behalf of customers for construction which are to be refunded either wholly or in part. (USOA)

ALLOWANCE FOR FUNDS USED DURING CONSTRUCTION (AFUDC) - This account shall include concurrent credits for allowance for funds used during construction based upon the net cost of funds used for construction purposes and a reasonable rate upon other funds when so used. Appropriate regulatory approval shall be obtained for "a reasonable rate". (USOA)

AMORTIZATION - The gradual extinguishment of an amount in an account by distributing such amount over a fixed period, over the life of the asset or liability to which it applies, or over the period during which it is anticipated the benefit will be realized. (USOA)

CONTRIBUTIONS IN AID OF CONSTRUCTION (CIAC) - Any amount or item of money, services, or property received by a utility, from any person or governmental agency, any portion of which is provided at no cost to the utility, which represents an addition or transfer to the capital of the utility, and which is utilized to offset the acquisition, improvement, or construction costs of the utility's property, facilities, or equipment used to provide utility services to the public. (Section 367.021 (3), Florida Statutes)

CONSTRUCTION WORK IN PROGRESS (CWIP) - This account shall include the cost of water or wastewater plant in process of construction, but not yet ready for services. (USOA)

DEPRECIATION - The loss in service value not restored by current maintenance, incurred in connection with the consumption or prospective retirement of utility plant in the course of service from causes which are known to be in the current operation and against which the utility is not protected by insurance. (Rule 25-30.140 (i), Florida Administrative Code)

EFFLUENT REUSE - The use of wastewater after the treatment process, generally for reuse as irrigation water or for in plant use. (Section 367.021 (6), Florida Statutes)

EQUIVALENT RESIDENTIAL CONNECTION (ERC) - (WATER) - (Rule 25-30.515 (8), Florida Administrative Code.)

- (a) 350 gallons per day;
- (b) The number of gallons a utility demonstrates in the average daily flow for a single family unit; or
- (c) The number of gallons which has been approved by the DEP for a single family residential unit.

EQUIVALENT RESIDENTIAL CONNECTION (ERC) - (WASTEWATER) - Industry standard of 80% of Water ERC or 280 gallons per day for residential use.

GUARANTEED REVENUE CHARGE - A charge designed to cover the utility's costs including, but not limited to the cost of the operation, maintenance, depreciation, and any taxes, and to provide a reasonable return to the utility for facilities, a portion of which may not be used and useful to the utility or its existing customers. (Rule 25-30.515 (9), Florida Administrative Code)

LONG TERM DEBT - All Notes, Conditional Sales Contracts, or other evidences of indebtedness payable more than one year from date of issue. (USOA)

PROPRIETARY CAPITAL (For proprietorships and partnerships only) - The investment of a sole proprietor, or partners, in an unincorporated utility. (USOA)

RETAINED EARNINGS - This account reflects corporate earnings retained in the business. Credits would include net income or accounting adjustments associated with correction of errors attributable to a prior period. Charges to this account would include net losses, accounting adjustments associated with correction of errors attributable to a prior period or dividends. (USOA)

#### TABLE OF CONTENTS

FINANCIAL SECTION	PAGE
Identification	F-2
Income Statement	F-3
Balance Sheet	F-4
Net Utility Plant	F-5
Accumulated Depreciation and Amortization of Utility Plant	F-5
Capital Stock	F-6
Retained Earnings	F-6
Proprietary Capital	F-6
Long Term Debt	F-6
Taxes Accrued	F-7
Payment for Services Rendered by Other Than Employees	F-7
Contributions in Aid of Construction	F-8
Cost of Capital Used for AFUDC Calculation	F-9
AFUDC Capital Structure Adjustments	F-10
WATER OPERATING SECTION	PAGE
Water Utility Plant Accounts	
Analysis of Accumulated Depreciation by Primary Account - Water	W-2
Water Operation and Maintenance Expense	W-3
Water Customers	W-3
Pumping and Purchased Water Statistics and Mains	W-4
Wells and Well Pumps, Reservoirs, and High Service Pumping	W-5
Sources of Supply and Water Treatment Facilities	W-6
General Water System Information	W-7
WASTEWATER OPERATING SECTION	PAGE
Wastewater Litility Plant Accounts	S-1
Wastewater Utility Plant Accounts Analysis of Accumulated Depreciation by Primary Account - Wastewater	S-2
	S-3
Wastewater Operation and Maintenance Expense Wastewater Customers	S-3
Pumping Equipment, Collecting and Force Mains and Manholes	S-4
Treatment Plant, Pumps and Pumping Wastewater Statistics	S-4 S-5
General Wastewater System Information	S-6
VERIFICATION SECTION	PAGE
Verification	V-1

# FINANCIAL

# **SECTION**

#### REPORT OF

	G	CP Plantation Landings, LLC	
	(EXACT	T NAME OF UTILITY)	
380 Park Pla	ce Blvd, Suite 200 Clearwater, FL 33759	23 O'Hara Drive Haines City, FL 33844	Polk
	Mailing Address	Street Address	County
Telephone Number	(863) 421-2229	Date Utility First Organized	1987
Fax Number	(863)421-4238	E-mail Address michael.walker@	americanlandlease.com
Sunshine State One-O	Call of Florida, Inc. Member No.		
Check the business e	ntity of the utility as filed with the Internal Re	evenue Service: X	1120 REIT
Individual	Sub Chapter S Corporation	1120 Corporation	Partnership
Name, Address and p	hone where records are located:	380 Park Place Blvd., Suite 200 Clearwate	r, FL 33759
Name of subdivisions	where services are provided:	Plantation Landings	······································

#### CONTACTS:

			Salary Charged
Name	Title	Principal Business Address	Utility
Person to send correspondence:			
		380 Park Place Bivd, #200	
Rosanne Nobile	Controller	Clearwater, FL 33759	
Person who prepared this report:			
Mike Walker	Sr. Accountant	Same as Above	
Officers and Managers:			
Tim Bias	General Manager		\$
Ron Achille	Regional VP		\$
			\$
			* <u> </u>

Report every corporation or person owning or holding directly or indirectly 5 percent or more of the voting securities of the reporting utility:

Name	Percent Ownership in Utility	Principal Business Address	Salary Charged Utility
GCP Plantation Landings Holdings, LLC	100%		\$ \$ \$ \$ \$ \$ \$ \$ \$ \$ \$
	DEVICED		

#### UTILITY NAME: GCP Plan

#### GCP Plantation Landings, LLC

INCOME STATEMENT

#### YEAR OF REPORT December 31, 2013

	Ref.			I	Total
Account Name	Page	Water	Wastewater	Other	Company
Gross Revenue: Residential Commercial Industrial Multiple Family Guaranteed Revenues Other (Specify)	- ugo	\$45,083.67 181.97	\$ <u>77,372.86</u> <u>917.54</u> 	\$	\$ 122,456.53 
Total Gross Revenue		\$	\$ 78,290.40	\$	\$
Operation Expense (Must tie to pages W-3 and S-3)	₩-3 S-3	\$30,336.69	\$35,012.39	\$	\$65,349.08
Depreciation Expense	F-5	4,587.03	2,157.36		6,744.39
CIAC Amortization Expense_	F-8 F-7	4 404 45			
Taxes Other Than Income Income Taxes	F-7	1,121.15	5,886.04		7,007.19
Total Operating Expense		\$36,044.87	43,055.79	0	\$
Net Operating Income (Loss)		\$8,856.83	\$35,234.61	\$	\$44,091.44
Other Income: Nonutility Income		\$	\$	\$	\$ <u>1,949,638.86</u> 
Other Deductions: Miscellaneous Nonutility Expenses Interest Expense		\$	\$	\$	\$ <u>1,738,598.66</u> <u>537,059.75</u>
Net income (Loss)		\$	\$	\$	\$ <u>-281,928.11</u>

F-3

### UTILITY NAME: GCP Plantation Landings, LLC

### YEAR OF REPORT

DECEMBER 31, 2013

#### COMPARATIVE BALANCE SHEET

	Reference	Current	Previous
ACCOUNT NAME	Page	Year	Year
Assets:			
Utility Plant in Service (101-105)	F-5,W-1,S-1	\$ 892,014.15	\$ <u>1,350,137.61</u>
Amortization (108)	F-5,W-2,S-2	527,842.39	1,050,392.08
Net Utility Plant		\$364,171.76_	\$299,745.53_
Cash Customer Accounts Receivable (141) Other Assets (Specify): Non Utility Property Net Notes Receivable Misc. Current & Accrued Assets		18,379.33 3,413,558.99 18,781,333.16	574,662.36 150,763.77 19,526,718.48 0.00 0.00 24,941.95
Accts Receivable Association Cost		\$_22,577,443.24	0.00 \$ _20,576,832.09
Liabilities and Capital:			
Common Stock Issued (201) Preferred Stock Issued (204) Other Paid in Capital (211) Retained Earnings (215) Propietary Capital (Proprietary and partnership only) (218)	F-6 F-6 F-6 F-6	7,243,357.17 123,470.24	7,565,542.75 -322,185.58 0.00
Total Capital         Long Term Debt (224)         Accounts Payable (231)         Notes Payable (232)         Customer Deposits (235)         Accrued Taxes (236)         Other Liabilities (Specify)         Misc Current & Accrued Liabilities	F-6	\$ <u>7,366,827.41</u> \$ 14,032,943.89 21,659.21 -8,469.50 22,689.22 0.00 70,270.36 1,071,522.65	\$ <u>7,243,357.17</u> \$ 11,530,493.64 18,701.57 485,302.51 39,673.31 0.00 1,248,376.00 10,927.89
Advances for Construction         Contributions in Aid of         Construction - Net (271-272)         Total Liabilities and Capital	F-8	\$ _22,577,443.24	\$ _20,576,832.09

UTILITY NAME GCP Plantation Landings, LLC

YEAR OF REPORT December 31, 2013

**GROSS UTILITY PLANT** 

Plant Accounts: (101 - 107) inclusive	Water	Wastewater	Plant other Than Reporting Systems	Total
Utility Plant in Service (101) Construction Work in Progress	\$269,566.80	\$425,193.15	\$	\$694,759.95
(105)Other (Specify) Power Plant Generator Water Tanks Sand Filters	85,915.00 75,671.20	35,668.00		
Total Utility Plant	\$431,153.00	\$	\$	\$892,014.15

ACCUMULATED DEPRECIATION (A/D) AND AMORTIZATION OF UTILITY PLANT

Account 108	Water	Wastewater	Other Than Reporting Systems	Total
Balance First of Year	\$ 190,846.42	\$ 330,251.58	\$	\$ 521,098.00
Add Credits During Year: Accruals charged to				
depreciation account Salvage	\$4,587.03	\$2,157.36_	\$	\$6,744.39
Other Credits (specify)				
Total Credits	\$4,587.03	\$ 2,157.36	\$	\$6,744.39
<u>Deduct Debits During Year:</u> Book cost of plant retired Cost of removal Other debits (specify)	\$	\$	\$	\$0.00_
Total Debits	\$ 0.00	\$	\$	\$0.00
Balance End of Year	\$195,433.45_	\$ 332,408.94	\$	\$527,842.39

Need to arrive to ....

UTILITY NAME: GCP Plantation Landings, LLC

YEAR OF REPORT	
DECEMBER 31, 2013	

#### CAPITAL STOCK (201 - 204)

	Common Stock	Preferred Stock
Par or stated value per share Shares authorized		
Shares issued and outstanding Total par value of stock issued		
Dividends declared per share for year	<u></u>	

#### RETAINED EARNINGS (215)

Appropriated	Appropriated
\$	\$ 7,243,357.17
	123,470.24
\$	\$7,366,827.41
	\$\$

#### PROPRIETARY CAPITAL (218)

	Proprietor Or Partner	Partner
Balance first of year Changes during the year (Specify):	\$	\$
Balance end of year	\$	\$

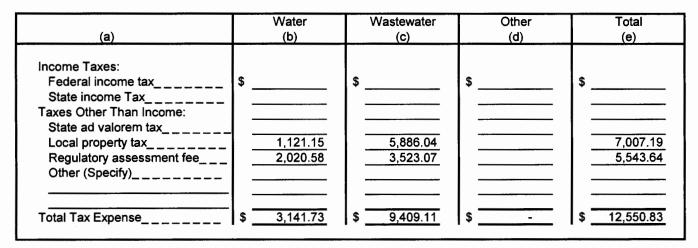
#### LONG TERM DEBT ( 224 )

	Interest		Τ	Principal
Description of Obligation (Including Date of Issue	Rate	# of		per Balance
and Date of Maturity):		Pymts		Sheet Date
Genworth	3.95%	144	\$	14,032,943.89
Date of Issue: 3/26/2013				
Majority Date: 3/31/2025				
Total			\$	14,032,943.89

#### UTILITY NAME: GCP Plantation Landings, LLC

#### YEAR OF REPORT DECEMBER 31, 2013

TAX EXPENSE



#### PAYMENTS FOR SERVICES RENDERED BY OTHER THAN EMPLOYEES

Report all information concerning outside rate, management, construction, advertising, labor relations, public relations, or other similiar professional services rendered the respondent for which aggregate payments during the year to any corporation, partnership, individual, or organization of any kind whatever amounting to \$500 or more.

Name of Recipient	Water Amount	Wastewater Amount	Description of Service
General Utilities Corporation	\$	\$\$ \$	WTP/WWTP Operations Monthly Service

#### CONTRIBUTIONS IN AID OF CONSTRUCTION (271)

	(a)	Water (b)	Wastewater (c)	Total (d)
1) 2)	Balance first of yearAdd credits during year	\$ \$	\$\$	\$
3) 4) 5) 6)	Total         Deduct charges during the year         Balance end of year         Less Accumulated Amortization			
7)	Net CIAC	\$	\$	\$

#### ADDITIONS TO CONTRIBUTIONS IN AID OF CONSTRUCTION DURING YEAR (CREDITS)

Report below all developers or contractors agreements from which cash or property was received during the year.		Indicate "Cash" or "Property"	Water	Wastewater
Sub-total			\$	\$
	pacity charges, main and customer connecturing the year.			
Description of Charge	Number of Connections	Charge per Connection		
		\$	\$	\$
Total Credits During Year (Must agree	e with line # 2 above	B.)	\$	\$

#### ACCUMULATED AMORTIZATION OF CIAC (272)

Balance First of Year Add Debits During Year:	<u>Water</u> \$	Wastewater \$	<u>Total</u> \$
Deduct Credits During Year:			
Balance End of Year (Must agree with line #6 above.)	\$	\$	\$

### \*\* COMPLETION OF SCHEDULE REQUIRED ONLY IF AFUDC WAS CHARGED DURING YEAR \*\*

UTILITY NAME GCP Plantation Landings, LLC

YEAR OF REPORT	
DECEMBER 31, 2013	

#### SCHEDULE "A"

#### SCHEDULE OF COST OF CAPITAL USED FOR AFUDC CALCULATION (1)

Class of Capital (a)	Dollar Amount (b)	Percentage of Capital (c)	Actual Cost Rates (d)	Weighted Cost [ c x d ] (e)
Common Equity	\$	%	%	%
Preferred Stock		%	%	%
Long Term Debt		%	%	%
Customer Deposits		%	%	%
Tax Credits - Zero Cost		%	0.00 %	%
Tax Credits - Weighted Cost		%	%	%
Deferred Income Taxes		%	%	%
Other (Explain)		%	%	%
Total	\$	<u> </u>		%

(1) Must be calculated using the same methodology used to calculate AFUDC rate approved by the Commission.

#### APPROVED AFUDC RATE

Current Commission approved AFUDC rate:	<u> </u>	%
Commission Order Number approving AFUDC rate:		

#### \*\* COMPLETION OF SCHEDULE REQUIRED ONLY IF AFUDC WAS CHARGED DURING YEAR \*\*

UTILITY NAME GCP Plantation Landings, LLC

YEAR OF REPORT DECEMBER 31, 2013

#### SCHEDULE "B"

#### SCHEDULE OF CAPITAL STRUCTURE ADJUSTMENTS

Class of Capital (a)	Per Book Balance (b)	Non-utility Adjustments (c)	Non-juris. Adjustments (d)	Other (1) Adjustments (e)	Capital Structure Used for AFUDC Calculation (f)
Common Equity Preferred Stock Long Term Debt Customer Deposits Tax Credits-Zero Cost Tax Credits-Weighted Cost of Capital Deferred Income Taxes Other (Explain) Total	\$ \$ \$	\$ \$	\$ \$	\$ \$ \$	\$ \$ \$

(1) Explain below all adjustments made in Column (e):

# WATER

# **OPERATING**

## **SECTION**

GCP Plantation Landings, LLC

YEAR OF REPORT DECEMBER 31, 2013

#### WATER UTILITY PLANT ACCOUNTS

Acct. No. (a)	Account Name (b)	Previous Year (c)	Additions (d)	Retirements (e)	Current Year (f)
301	Organization	\$ 350.00	\$	\$	\$ 350.00
302	Franchises	900.00			900.00
303	Land and Land Rights	14,970.00			14,970.00
304	Structures and Improvements	11,034.00			11,034.00
305	Collecting and Impounding Reservoirs				0.00
306	Lake, River and Other Intakes				0.00
307	Wells and Springs	33,479.00			33,479.00
308	Infiltration Galleries and Tunnels				0.00
309	Supply Mains	15,088.00			15,088.00
310	Power Generation Equipment	29,936.00	85,915.00		115,851.00
311	Pumping Equipment	492.74	00,010.00		492.74
320	Water Treatment Equipment	2,972.00			2,972.00
330	Distribution Reservoirs and	2,072.00			
	Standpipes	10,386.00	75,671.20		86,057.20
331	Transmission and Distribution				
	Lines	32,415.26			32,415.26
333	Services	26,744.00			26,744.00
334	Meters and Meter				
1 . 1	Installations	81,151.80			81,151.80
335	Hydrants	9,648.00			9,648.00
336	Backflow Prevention Devices				0.00
339	Other Plant and				0.00
	Miscellaneous Equipment				0.00
340	Office Furniture and				0.00
	Equipment				0.00
341	Transportation Equipment				0.00
342	Stores Equipment				0.00
343	Tools, Shop and Garage				0.00
	Equipment				0.00
344	Laboratory Equipment				0.00
345	Power Operated Equipment				0.00
346	Communication Equipment				0.00
347	Miscellaneous Equipment				0.00
348	Other Tangible Plant				0.00
	Total Water Plant	\$	\$	\$0.00_	\$ 431,153.00

GCP Plantation Landings, LLC

#### YEAR OF REPORT DECEMBER 31, 2013

#### ANALYSIS OF ACCUMULATED DEPRECIATION BY PRIMARY ACCOUNT - WATER

		Average	Average		Accumulated	1	1	Accum, Depr.
		Service	Salvage	Depr.	Depreciation			Balance
Acct.		Life in	in	Rate	Balance	•		End of Year
No.	Account	Years	Percent	Applied	Previous Year	Debits	Credits	(f-g+h=i)
(a)	(b)	(c)	(d)	(e)	(f)	(a)	(h)	(i-g-i)-(i)
<u>\a/</u>	(8)	(0)	<u>(u)</u>	(6)		(9/		
304	Structures and Improvements	28	%	3.57 %	\$ 9,651.75	s	\$ 393.91	\$ 10,045.66
305	Collecting and Impounding							
	Reservoirs		%	%	0.00		1	0.00
306	Lake, River and Other Intakes		%	%				0.00
307	Wells and Springs	27	%	3.70 %			1,238.72	29,840.46
308	Infiltration Galleries &				0.00			0.00
	Tunnels		%	%	0.00			0.00
309	Supply Mains	32	%	3.13 %			472.25	12,029.76
310	Power Generating Equipment	17	%	5.88 %			0.00	29,936.00
311	Pumping Equipment	17	%	5.88 %			28.96	405.57
320	Water Treatment Equipment	17	%	5.88 %			0.00	2,972.00
330	Distribution Reservoirs &		//		2,012.00		0.00	2,072.00
330	Standpipes	33	%	3.03 %	7,713.80		314.70	8.028.50
331	Trans. & Dist. Mains	38	%	2.63 %			0.00	12.373.44
333	Services	35	%	2.86 %			764.87	19,495.19
334	Meter & Meter Installations		%	5.88 %			1,132.42	64,157.84
335	Hydrants	40	%	2.50 %			241.20	6,149.05
336	Backflow Prevention Devices	40	%	<u> </u>	5,907.03		241.20	0,149.05
339	Other Plant and Miscellaneous		70	70				0.00
338			0/	%				0.00
340	Equipment		%	%				
340				~				0.00
	Equipment		%	%				0.00
341	Transportation Equipment		%	%				0.00
342	Stores Equipment		%	%				0.00
343	Tools, Shop and Garage							0.00
	Equipment		%	%				0.00
344	Laboratory Equipment		%	%				0.00
345	Power Operated Equipment		%	%				0.00
346	Communication Equipment		%	%				0.00
347	Miscellaneous Equipment		%	%				0.00
348	Other Tangible Plant		%	%				0.00
	Totals				\$ <u>190,846.42</u>	\$0.00	\$	\$ <u>195,433.47</u> *

\* This amount should tie to Sheet F-5.

W-2

GCP Plantation Landings, LLC

YEAR OF REPORT DECEMBER 31, 2013

#### WATER OPERATION AND MAINTENANCE EXPENSE

Acct. No.	Account Name	Amount
601 603 604 610 615 616 618 620	Salaries and Wages - EmployeesSalaries and Wages - Officers, Directors, and Majority Stockholders Employee Pensions and Benefits Purchased Water Purchased Power Fuel for Power Production Chemicals Materials and Supplies	\$     
630	Contractual Services: Billing Professional Testing Other	10,959.37 0.00 0.00
640	Rents	
650	Transportation Expense	0.00
655	Insurance Expense	
665	Regulatory Commission Expenses (Amortized Rate Case Expense)	
670	Bad Debt Expense	
675	Miscellaneous Expenses	·
	Total Water Operation And Maintenance Expense * This amount should tie to Sheet F-3.	\$ <u>30,336.69</u> *

	Type of	Equivalent	Start	tive Customers End	Total Number of Meter Equivalents
Description	Meter **	Factor	of Year	of Year	(C X 8)
(a)	(b)	(c)	(d)	<u>(e)</u>	(f)
Residential Service					
5/8"	D	1.0	394	394	394
3/4"	DD	1.5			
1"		2.5			
1 1/2"	D,T	5.0			
General Service					
5/8"	D	1.0	19	19	19
3/4"	D	1.5			
1"	D	2.5	2	2	5
1 1/2"	D,T	5.0	2	2	10
2"	D,C,T	8.0	2	2	16
3"	D	15.0			
3"	C T	16.0			
3"	т	17.5			
Unmetered Customers					
Other (Specify)					
** D = Displacement			· · · · · · · · · · · · · · · · · · ·		
C = Compound		Total	419	419	444
T = Turbine					

#### WATER CUSTOMERS

W-3

GCP Plantation Landings, LLC Plantation Landings

YEAR OF REPORT DECEMBER 31, 2013

SYSTEM NAME:

PUMPING AND PURCHASED WATER STATISTICS

(a)	Water Purchased For Resale (Omit 000's) (b)	Finished Water From Wells (Omit 000's) (c)	Recorded Accounted For Loss Through Line Flushing Etc. (Omit 000's) (d)	Total Water Pumped And Purchased (Omit 000's) [ (b)+(c)-(d) ] (e)	Water Sold To Customers (Omit 000's) (f)	
January February March April June July August September October November December Total for Year	0	2,003 1,949 2,133 1,925 1,707 1,252 1,427 1,328 1,237 1,621 1,622 2,062 20,266	8 8 8 8 8 8 8 8 8 8 8 8 8 8 8 8 96	1,995 1,941 2,125 1,917 1,699 1,244 1,419 1,320 1,229 1,613 1,614 2,054 20,170	1,750 1,753 1,374 1,380 1,035 947 986 846 973 1,611 1,252 1,699 15,606	
If water is purchased for resale, indicate the following: Vendor Point of delivery If water is sold to other water utilities for redistribution, list names of such utilities below:						

#### MAINS (FEET)

Kind of Pipe (PVC, Cast Iron, Coated Steel, etc.)	Diameter of Pipe	First of Year	Added	Removed or Abandoned	End of Year	
PVC           PVC           PVC           PVC           PVC		6,960 5,110 2,120			6,960 5110 2120	
		BEV	ISED			
W-4						

GCP Plantation Landings, LLC

YEAR OF REPORT DECEMBER 31, 2013

#### SYSTEM NAME:

Plantation Landings

#### WELLS AND WELL PUMPS

(a)	(b)	(c)	(d)	(e)
Year Constructed Types of Well Construction and Casing Depth of Wells	1990 522' 12"			

#### RESERVOIRS

(a)	(b)	(c)	(d)	(e)
Description (steel, concrete) Capacity of Tank Ground or Elevated	Steel 15,000 Ground			

#### HIGH SERVICE PUMPING

(a)	(b)	(c)	(d)	(e)
Motors           Manufacturer           Type           Rated Horsepower				
Pumps         Manufacturer				

GCP Plantation Landings, LLC

YEAR OF REPORT December 31, 2013

#### SOURCE OF SUPPLY

List for each source of supply (	Ground, Surface, Purchase	d Water etc.)	
Permitted Gals. per day Type of Source	Ground		

### WATER TREATMENT FACILITIES

List for each Water Treatment Fa	acility:	
Туре	Primary	
Make		 
Permitted Capacity (GPD)		 
High service pumping		
Gallons per minute		
Reverse Osmosis		 
Lime Treatment		
Unit Rating		 
Filtration		
Pressure Sq. Ft		 
Gravity GPD/Sq.Ft		 
Disinfection		
Chlorinator		 
Ozone		 
Other	Oregonal Des	 
	Grower Stand By	
Auxiliary Power	Pump-Ford Motor	 

GCP Plantation Landings, LLC

٦

SYSTEM NAME:

r

Plantation Landings

#### GENERAL WATER SYSTEM INFORMATION

210
210
ng lines 210
ildout 210
None
Yes
rvice provided by Polk County Fire Dept.; Hydrants Park
enlargements or improvements of this system.
h the DEP?
P rules, submit the following:
neet the DEP rules.
6531000
20008753.01
CUP? Yes
thods: 2 months: gallons sold by the average number of single family of single family residence customers for the same

## WASTEWATER

# **OPERATING**

## **SECTION**

#### UTILITY NAME: GCP Plantation Landings, LLC

### YEAR OF REPORT DECEMBER 31, 2013

#### WASTEWATER UTILITY PLANT ACCOUNTS

Acct. No. (a)	Account Name (b)	Previous Year (c)	Additions (d)	Retirements (e)	Current Year (f)
351 352 353 354 355 360 361 362 363 364 365 370 371	Organization Franchises Land and Land Rights Structures and Improvements Power Generation Equipment Collection Sewers - Force Collection Sewers - Gravity Special Collecting Structures Services to Customers Flow Measuring Devices Flow Measuring Installations Receiving Wells Pumping Equipment	\$ <u>400.00</u> <u>1,014.00</u> 78,192.00 <u>54,609.00</u> <u>0.00</u> 21,650.15 <u>111,989.00</u> <u>0.00</u> 29,050.00 <u>5,778.60</u> <u>0.00</u> <u>0.00</u> 122,510.40	\$	\$	\$ 400.00 1,014.00 78,192.00 54,609.00 0.00 21,650.15 111,989.00 0.00 29,050.00 5,778.60 0.00 0.00 122,510.40
380	Treatment and Disposal	0.00	35,668.00		0.00 35,668.00
381	Plant Sewers	0.00			0.00
382	Outfall Sewer Lines	0.00			0.00
389	Other Plant and Miscellaneous Equipment	0.00			0.00 0.00
390	Office Furniture and Equipment	0.00 0.00			0.00 0.00
391	Transportation Equipment	0.00			0.00
392	Stores Equipment	0.00			0.00
393	Tools, Shop and Garage	0.00			0.00
	Equipment	0.00			0.00
394	Laboratory Equipment	0.00			0.00
395	Power Operated Equipment	0.00			0.00
396	Communication Equipment	0.00			0.00
397	Miscellaneous Equipment	0.00			0.00
398	Other Tangible Plant	0.00			0.00
	Total Wastewater Plant	\$ <u>425,193.15</u>	\$ <u>35,668.00</u>	\$ <u>0.00</u>	\$ <u>460,861.15</u> *

\* This amount should tie to sheet F-5.

GCP Plantation Landings, LLC

#### YEAR OF REPORT DECEMBER 31, 2013

ANALYSIS OF ACCUMULATED DEPRECIATION BY PRIMARY ACCOUNT - WASTEWATER

Acct.		Average Service Life in	Average Salvage in	Depr. Rate	Accumulated Depreciation Balance Previous Year	Debits	Credits	Accum. Depr. Balance End of Year
No.	Account	Years	Percent	Applied				(f-g+h=i)
<u>(a)</u>	(b)	(c)	(d)	(e)	<u>(f)</u>	(g)	(h)	()
354 355 360 361 362 363	Structures and Improvements Power Generation Equipment Collection Sewers - Force Collection Sewers - Gravity Special Collecting Structures Services to Customers Flow Measuring Devices		**************************************		<u>111,045.94</u> 0.00	\$	\$ <u>2,020.53</u> 136.83	\$ 56,629.53 0.00 18,225.66 111,045.94 0.00 29,050.00
364	Flow Measuring Devices		%	%	5,778.60			5,778.60
365	Flow Measuring Installations		%	%	0.00			0.00
370	Receiving Wells		%	%	0.00			0.00
371	Pumping Equipment		%	%	111,679.21			111,679.21
380	Treatment and Disposal				0.00			0.00
	Equipment		%	%	0.00			0.00
381	Plant Sewers		%	%	0.00			0.00
382	Outfall Sewer Lines		%		0.00			0.00
389	Other Plant and Miscellaneous				0.00			0.00
	Equipment		%	%	0.00			0.00
390	Office Furniture and				0.00			0.00
1 1	Equipment		%	%	0.00			0.00
391	Transportation Equipment		%	%	0.00			0.00
392	Stores Equipment		%	%	0.00			0.00
393	Tools, Shop and Garage				0.00			0.00
	Equipment		%	%	0.00			0.00
394	Laboratory Equipment			%	0.00			0.00
395	Power Operated Equipment		%	%	0.00			0.00
396	Communication Equipment		%	%	0.00			0.00
397	Miscellaneous Equipment		%	%	0.00			0.00
398	Other Tangible Plant		%	%	0.00			0.00
	Totals				\$ <u>330,251.58</u>	\$0.00	\$	\$*

\* This amount should tie to Sheet F-5.

S-2

GCP Plantation Landings, LLC

YEAR OF REPORT DECEMBER 31, 2013

#### WASTEWATER OPERATION AND MAINTENANCE EXPENSE

Acct.		
No.	Account Name	Amount
701	Salaries and Wages - Employees	\$
703	Salaries and Wages - Officers, Directors, and Majority Stockholders	
704	Employee Pensions and Benefits	
710	Purchased Wastewater Treatment	
711	Sludge Removal Expense	7,904.82
715	Purchased Power	8,634.41
716	Fuel for Power Production	
718	Chemicals	3,878.25
720	Materials and Supplies	3,332.07
730	Contractual Services:	
	Billing	
	Professional	11,262.84
1	Testing	
	Other	
740	Rents	
750	Transportation Expense	
755	Insurance Expense	
765	Regulatory Commission Expenses (Amortized Rate Case Expense)	
770	Bad Debt Expense	
775	Miscellaneous Expenses	
	Total Wastewater Operation And Maintenance Expense	\$ 35,012.39 *
	* This amount should tie to Sheet F-3.	

#### WASTEWATER CUSTOMERS

			Number of Ac	tive CustomersTotal I	Number of
	Type of	Equivalent	Start		Equivalents
Description	Meter **	Factor	of Year	of Year	(c x e)
(a)	(b)	(C)	(d)	(e)	(f)
Residential Service					
All meter sizes	D	1.0	394	394	394
General Service					
5/8"	D	1.0	18	18	18
3/4"	D	1.5			
1"	D	2.5	1	1	2.5
1 1/2"	D,T	5.0	2	2	10
2"	D,C,T	8.0	2	2	16
3"	D	15.0			
3"	C T	16.0			
3"	т	17.5			
Upmetered Customere					
Unmetered Customers					
Other (Specify)					
** D = Displacement					
C = Compound		Total	417	417	
T = Turbine					

#### GCP Plantation Landings, LLC

#### PUMPING EQUIPMENT

#### YEAR OF REPORT DECEMBER 31, 2013

Lift Station Number Make or Type and nameplate data on pump	1 Hydromatic	2 Hydromatic	3 Hydromatic	4	
	Model 5500 M2	Grinder	Model 5500 M2	Model 5500 M2	 
Year installed					 
Rated capacity					 
Size	5' x 5'	5' x 7'2"	5' x 14'	4' x 10'8"	
Power:					
Electric	Electric	Electric	Electric	Electric	 
Nameplate data of motor	5HP 230v 1 Phase	<u>115v</u>	2HP 230v	2HP 230v	 
		1 Amp	1 Phase	1 Phase	 

#### SERVICE CONNECTIONS

Size (inches) Type (PVC, VCP, etc.) Average length Number of active service connections Beginning of year Added during year Retired during year End of year Give full particulars concerning	4" PVC 403 403 403			
inactive connections		 	 	

#### COLLECTING AND FORCE MAINS

		Collecting Mains			Force Mains			
Size (inches) Type of main Length of main (nearest	8" PVC				4" PVC	3" PVC		
foot) Begining of year	12,660				2,980	510		
Added during year Retired during year								
End of year	12,660				2,980	510		

#### MANHOLES

#### GCP Plantation Landings, LLC

SYSTEM NAME:

Plantation Landings

YEAR OF REPORT DECEMBER 31, 2013

#### TREATMENT PLANT Manufacturer\_\_\_ Unknown Extended Air Type\_\_\_ "Steel" or "Concrete"\_ Concrete Total Permitted Capacity\_\_\_\_ .80 MGD Average Daily Flow\_\_\_\_\_ Method of Effluent Disposal\_ 19610 Perc Ponds Permitted Capacity of Disposal Total Gallons of Wastewater treated\_\_\_\_ 6,897,000 MASTER LIFT STATION PUMPS

Manufacturer Capacity (GPM's) Motor:					 
Manufacturer					 
Power (Electric or					 
Mechanical)	Electric	Electric	Electric	Electric	 

#### PUMPING WASTEWATER STATISTICS

Months	Gallons of Treated Wastewater	Effluent Reuse Gallons to Customers	Effluent Gallons Disposed of on site
January         February         March         April         May         June         July         August         September         October         November         December         Total for year	682         616         682         510         496         630         620         620         570         496         510         496         570         496         510         496         510         496         510         465		682 616 682 510 496 630 620 620 570 496 510 496 510 465
If Wastewater Treatment is pu	rchased, indicate the vendor:		

GCP Plantation Landings, LLC

YEAR OF REPORT
ECEMBER 31, 2013

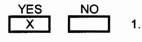
Plantation Landings

#### GENERAL WASTEWATER SYSTEM INFORMATION

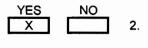
Furnish information below for each system. A separate page should be supplied where necessary.
1. Present number of ERCs* now being served77
2. Maximum number of ERCs* which can be served77
3. Present system connection capacity (in ERCs*) using existing lines77
4. Future connection capacity (in ERCs*) upon service area buildout77
5. Estimated annual increase in ERCs* None
6. Describe any plans and estimated completion dates for any enlargements or improvements of this system
<ol> <li>If the utility uses reuse as a means of effluent disposal, provide a list of the reuse end users and the amount of reuse provided to each, if known.</li> <li>Large Percolation Ponds</li> </ol>
8. If the utility does not engage in reuse, has a reuse feasibility study been completed? Yes
If so, when? _ July 1, 2013
9. Has the utility been required by the DEP or water management district to implement reuse? No
If so, what are the utility's plans to comply with this requirement?
10. When did the company last file a capacity analysis report with the DEP? July 2013
11. If the present system does not meet the requirements of DEP rules, submit the following:
<ul> <li>a. Attach a description of the plant upgrade necessary to meet the DEP rules.</li> <li>b. Have these plans been approved by DEP?</li></ul>
c. When will construction begin? d. Attach plans for funding the required upgrading.
e. Is this system under any Consent Order with DEP? No
12. Department of Environmental Protection ID # FLA013033
<ul> <li>An ERC is determined based on one of the following methods:</li> <li>(a) If actual flow data are available from the proceeding 12 months: Divide the total annual single family residence (SFR) gallons sold by the average number of single family residents (SFR) gallons sold by the average number of single family residence customers for the same period and divide the result by 365 days.</li> </ul>
<ul> <li>(b) If no historical flow data are available use:</li> <li>ERC = (Total SFR gallons sold (omit 000/365 days/280 gallons per day).</li> </ul>

### **CERTIFICATION OF ANNUAL REPORT**

I HEREBY CERTIFY, to the best of my knowledge and belief:



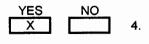
The utility is in substantial compliance with the Uniform System of Accounts prescribed by the Florida Public Service Commission in Rule 25-30.115 (1), Florida Administrative Code.




The utility is in substantial compliance with all applicable rules and orders of the Florida Public Service Commission.



There have been no communications from regulatory agencies concerning noncompliance with, or deficiencies in, financial reporting practices that could have a material effect on the financial statement of the utility.



The annual report fairly represents the financial condition and results of operations of the respondent for the period presented and other information and statements presented in the report as to the business affairs of the respondent are true, correct, and complete for the period for which it represents.



\* Each of the four items must be certified YES or NO. Each item need not be certified by both officers. The items being certified by the officer should be indicated in the appropriate area to the left of the signature.

Notice: Section 837.06, Florida Statutes, provides that any person who knowingly makes a false statement in writing with the intent to mislead a public servant in the performance of his duty shall be guilty of a misdemeanor of the second degree.