NORTHEAST FLORIDA TELEPHONE CO., INC. FLORIDA INTRASTATE ACCESS SERVICE TARIFF

ACCESS SERVICE

Regulations, Rates and Charges applying to the provision of Access Services for connection to intrastate communications facilities for Intrastate Customers within the operating territory of

NORTHEAST FLORIDA TELEPHONE CO., INC.

in the State of Florida as provided herein.

Access Services are provided by means of wire, fiber optics, radio, or any other suitable technology or a combination thereof.

Issued: June 15, 2012

Effective: June 19, 2012

Amanda Molina Manager of Revenue Requirements 505 Plaza Circle, Suite 200 Orange Park, FL 32073

NORTHEAST FLORIDA TELEPHONE COMPANY, INC. FLORIDA INTRASTATE ACCESS SERVICE TARIFF

ACCESS SERVICE

CHECK SHEET

Original and revised pages as named below contain all changes from the original tariff that are in effect on the date hereof.

	Number of Revision Except as		Number of Revision Except as	Number of Revision Except as	
Page	Indicated	Page	Indicated	Page	Indicated
Title 1	Original	2-5	Original	2-37	Original
1.1	Seventh	2-6	Original	2-38	Original
1.2	Original	2-7	Original	2-39	Original
1.3	Original	2-8	Original	2-40	Original
1.4	Seventh	2-9	Original	2-41	Original
1.5	Original	2-10	Original	2-42	Original
2	Original	2-11	Original	2-43	Original
3	Original	2-12	Original	2-44	Original
4	Original	2-13	Original	2-45	Original
5	Original	2-14	Original	2-46	Original
6	Original	2-15	Original	2-47	Original
7	Original	2-16	Original	2-48	Original
8	Original	2-17	Original	2-49	Original
9	Original	2-18	Original	2-50	Original
10	Original	2-19	Original	2-51	Original
11	Original	2-20	Original	2-52	Original
12	Original	2-21	Original	2-53	Original
13	Original	2-22	Original	2-54	Original
14	Original	2-23	Original	2-55	Original
15	Original	2-24	Original	2-56	Original
16	Original	2-25	Original	2-57	Original
17	Original	2-26	Original	2-58	Original
18	Original	2-27	Original	2-59	Original
19	Original	2-28	Original	2-60	Original
20	Original	2-29	Original	2-61	Original
21	Original	2-30	Original	2-62	Original
22	Original	2-31	Original	2-63	Original
1-1	Original	2-32	Original	2-64	Original
2-1	Original	2-33	Original	2-65	Original
2-2	Original	2-34	Original	2-66	Original
2-3	Original	2-35	Original	2-67	Original
2-4	Original	2-36	Original	2-68	Original

Issued: June 18, 2019

Chase Custer Director of Finance 120 E. 1st Street Lewisville, AR, 71845 Effective: July 2, 2019

NORTHEAST FLORIDA TELEPHONE COMPANY, INC. FLORIDA INTRASTATE ACCESS SERVICE TARIFF

ACCESS SERVICE

CHECK SHEET

	Number of Revision		Number of Revision		Number of
	Except as		Except as		Revision Except as
Page	Indicated	Page	Indicated	Page	Indicated
<u>1 450</u>	maleated	<u>1 ago</u>	maleated	<u>1 age</u>	mulcaleu
2-69	Original	5-22	Original	6-37	Original
2-70	Original	6-1	Original	6-38	Original
2-71	Original	6-2	Original	6-39	Original
2-72	Original	6-3	Original	6-40	Original
2-73	Original	6-4	Original	6-41	Original
2-74	Original	6-5	Original	6-42	Original
2-75	Original	6-6	Original	6-43	Original
2-76	Original	6-7	Original	6-44	Original
2-77	Original	6-8	Original	6-45	Original
2-78	Original	6-9	Original	6-46	Original
2-79	Original	6-10	Original	6-47	Original
2-80	Original	6-11	Original	6-48	Original
2-81	Original	6-12	Original	6-49	Original
2-82	Original	6-13	Original	6-50	Original
3-1	Original	6-14	Original	6-51	Original
4-1	Original	6-15	Original	6-52	Original
5-1	Original	6-16	Original	6-53	Original
5-2	Original	6-17	Original	6-54	Original
5-3	Original	6-18	Original	6-55	Original
5-4	Original	6-19	Original	6-56	Original
5-5	Original	6-20	Original	6-57	Original
5-6	Original	6-21	Original	6-58	Original
5-7	Original	6-22	Original	6-59	Original
5-8	Original	6-23	Original	6-60	Original
5-9	Original	6-24	Original	6-61	Original
5-10	Original	6-25	Original	6-62	Original
5-11	Original	6-26	Original	6-63	Original
5-12	Original	6-27	Original	6-64	Original
5-13	Original	6-28	Original	6-65	Original
5-14	Original	6-29	Original	6-66	Original
5-15	Original	6-30	Original	6-67	Original
5-16	Original	6-31	Original	6-68	Original
5-17	Original	6-32	Original	6-69	Original
5-18	Original	6-33	Original	6-70	Original
5-19	Original	6-34	Original	6-71	Original
5-20	Original	6-35	Original	6-72	Original
5-21	Original	6-36	Original	6-73	Original

Issued: June 15, 2012

Effective: June 19, 2012

Amanda Molina Manager of Revenue Requirements 505 Plaza Circle, Suite 200 Orange Park, FL 32073

NORTHEAST FLORIDA TELEPHONE COMPANY, INC. FLORIDA INTRASTATE ACCESS SERVICE TARIFF

ACCESS SERVICE

CHECK SHEET

	Number of Revision Except as		Number of Revision Except as		Number of Revision Except as
Page	Indicated	Page	Indicated	Page	Indicated
6-74	Original	6-111	Original	7-36	Original
6-75	Original	6-112	Original	7-37	Original
6-76	Original	7-1	Original	7-38	Original
6-77	Original	7-2	Original	8-1	Original
6-78	Original	7-3	Original	9-1	Original
6-79	Original	7-4	Original	9-2	Original
6-80	Original	7-5	Original	9-3	Original
6-81	Original	7-6	Original	9-4	Original
6-82	Original	7-7	Original	9-5	Original
6-83	Original	7-8	Original	9-6	Original
6-84	Original	7-9	Original	9-7	Original
6-85	Original	7-10	Original	9-8	Original
6-86	Original	7-11	Original	9-9	Original
6-87	Original	7-12	Original	9-10	Original
6-88	Original	7-13	Original	9-11	Original
6-89	Original	7-14	Original	9-12	Original
6-90	Original	7-15	Original	10-1	Original
6-91	Original	7-16	Original	11-1	Original
6-92	Original	7-17	Original	11-2	Original
6-93	Original	7-18	Original	12-1	Original
6-94	Original	7-19	Original	13-1	Original
6-95	Original	7-20	Original	13-2	Original
6-96	Original	7-21	Original	13-3	Original
6-97	Original	7-22	Original	13-4	Original
6-98	Original	7-23	Original	13-5	Original
6-99	Original	7-24	Original	13-6	Original
6-100	Original	7-25	Original	13-7	Original
6-101	Original	7-26	Original	13-8	Original
6-102	Original	7-27	Original	13-9	Original
6-103	Original	7-28	Original	13-10	Original
6-104	Original	7-29	Original	13-11	Original
6-105	Original	7-30	Original	13-12	Original
6-106	Original	7-31	Original	13-13	Original
6-107	Original	7-32	Original	13-14	Original
6-108	Original	7-33	Original	13-15	Original
6-109	Original	7-34	Original	13-16	Original
6-110	Original	7-35	Original	14-1	Original

Issued: June 15, 2012

Effective: June 19, 2012

Amanda Molina Manager of Revenue Requirements 505 Plaza Circle, Suite 200 Orange Park, FL 32073

NORTHEAST FLORIDA TELEPHONE COMPANY, INC. FLORIDA INTRASTATE ACCESS SERVICE TARIFF

 $7\ensuremath{\,^{th}}$ Revised Page 1.4 Cancels 6 $^{\rm th}$ Revised Page 1.4

ACCESS SERVICE

CHECK SHEET

	Number of Revision Except as		Number of Revision Except as		Number of Revision Except as
<u>Page</u>	Indicated	Page	Indicated	Page	Indicated
15-1	Original	15-38	Original		
15-2	Original	15-39	Original		
15-3	Original	15-40	Original		
15-4	Original	15-41	Original		
15-5	Original	15-42	Original		
15-6	Original	15-43	Original		
15-7	Original	15-44	Original		
15-8	Original	15-45	Original		
15-9	Original	15-46	Original		
15-10	Original	15-47	Original		
15-11	Original	15-48	Original		
15-12	Original	15-49	Original		
15-13	Original	15-50	Original		
15-14	Original	15-51	Original		
15-15	Original	15-52	Original		
15-16	Original	16-1	Original		
15-17	Original	17-1	Original		
15-18	Original	17-2	Seventh		
15-19	Original	17-3	Seventh		
15-20	Original	17-4	Seventh		
15-21	Original	17-5	Seventh		
15-22	Original	17-6	Original		
15-23	Original	17-7	Original		
15-24	Original	17-8	Original		
15-24	Original	17-9	Original		
15-26	Original	17-10	Original		
15-27	Original	17-11	Original		
15-28	Original	17-12	Original		
15-29	Original	17-13	Original		
15-30	Original	17-14	Original		
15-31	Original	17-15	Original		
15-32	Original	17-16	Original		
15-33	Original				
15-34	Original				
15-35	Original				
15-36	Original				
15-37	Original				

Issued: June 18, 2019

Chase Custer Director of Finance 120 E. 1st Street Lewisville, AR, 71845 Effective: July 2, 2019

NORTHEAST FLORIDA TELEPHONE COMPANY, INC. FLORIDA INTRASTATE ACCESS SERVICE TARIFF

ACCESS SERVICE

This page intentionally left blank.

Issued: June 15, 2012

Amanda Molina Manager of Revenue Requirements 505 Plaza Circle, Suite 200 Orange Park, FL 32073 Effective: June 19, 2012

TABLE OF CONTENTS

				<u>Page No.</u>
Check S	Sheets			1.1
Concur	ring Car	riers		14
Connec	ting Car	riers		14
Other P	articipat	ing Car	riers	14
<u>Registe</u>	red Serv	ice Mar	ks Registered Trademarks	14
Explana	ation of S	Symbols	<u>3</u>	15
<u>Explana</u>	ation of <i>A</i>	Abbrevi	ations	15
Referen	ice to Ot	<u>her Tari</u>	iffs	18
Referen	ice to Te	chnical	Publications	18
1.	Applica	tion of	Tariff	1-1
2.	General	Regula	tions	2-1
	2.1	Underta	aking of the Telephone Company	2-1
			Scope Limitations Liability Provision of Services Facility Terminations Service Maintenance Changes and Substitutions Refusal and Discontinuance of Service Notification of Service-Affecting Activities Coordination with Respect to Network Contingencies Provisions and Ownership of Telephone Numbers	2-1 2-1 2-3 2-6 2-6 2-7 2-7 2-7 2-8 2-11 2-11 2-11 2-12
		2.2.1 2.2.2	Interference or Impairment Unlawful and Abusive Use	2-12 2-12

Issued: June 15, 2012

Effective: June 19, 2012

Amanda Molina Manager of Revenue Requirements 505 Plaza Circle, Suite 200 Orange Park, FL 32073

General Regulations (Cont'd)

ACCESS SERVICE

TABLE OF CONTENTS

Page No.

	•		
2.3	<u>Obligat</u>	tions of the Customer	2-13
	2.3.1	Damages	2-13
	2.3.2	Ownership of Facilities and Theft	2-13
	2.3.3	Equipment Space and Power	2-13
	2.3.4	Availability for Testing	2-14
	2.3.5	Limitations of Use of Metallic Facilities	2-14
	2.3.6	Balance	2-14
	2.3.7	Design of Customer Services	2-14
	2.3.8	References to the Telephone Company	2-15
	2.3.9	Claims and Demands for Damages	2-15
	2.3.10	Coordination with Respect to Network Contingencies	2-16
	2.3.11	Jurisdictional Report and Certification Requirements	2-16
	2.3.12	Determination of Intrastate Charges for Mixed	
		Interstate and Intrastate Switched Access Service	2-28
2.4	Paymer	nt Arrangements and Credit Allowances	2-29
	2.4.1	Payment of Rates, Charges and Deposits	2-29
	2.4.2	Minimum Periods	2-35
	2.4.3	Cancellation of an Order for Service	2-36
	2.4.4	Credit Allowance for Service Interruptions	2-37
	2.4.5	Reestablishment of Service Following	
		Fire, Flood or Other Occurrence	2-43
	2.4.6	Title or Ownership Rights	2-44
	2.4.7	Access Services Provided By More	
		Than One Telephone Company	2-44
2.5	Connec	ctions	2-59
2.6	<u>Definit</u>	2-60	

Issued: June 15, 2012

Effective: June 19, 2012

Amanda Molina Manager of Revenue Requirements 505 Plaza Circle, Suite 200 Orange Park, FL 32073

TL715 - Access Services Tariff FPSC Scan Verified 7/18/2015

2.

TABLE OF CONTENTS

					Page No.
3.	Comn	<u>non Line</u>	Access Service		3-1
4.	End U	Jser Acce	ess Service		4-1
5.	Acces	s Orderii		5-1	
	5.1	Genera	<u>al</u>		5-1
		5.1.1 5.1.2 5.1.3	Service Installation Expedited Orders Selection of Facilities for Access Orders		5-1 5-2 5-2
	5.2	Orderi	ng Requirements		5-3
		5.2.1 5.2.2 5.2.3 5.2.4 5.2.5	Switched Access Service Special Access Service WATS or WATS-type Services Mixed Use Facilities – Switched and Special Access Miscellaneous Services		5-3 5-10 5-11 5-11 5-12
	5.3		Orders For Services Provided By More Due Telephone Company		5-13
		5.3.1 5.3.2	Non Meet Point Billing Ordering - Feature Group A Meet Point Billing Ordering		5-13 5-14
	5.4	Charge	es Associated with Access Ordering		5-16
		5.4.1 5.4.2 5.4.3	Access Order Charge Miscellaneous Service Order Charge Access Order Change Charges		5-16 5-17 5-18
	5.5	<u>Minim</u>	um Periods and Cancellations		5-20
		5.5.1 5.5.2 5.5.3 5.5.4	Minimum Periods Development of Minimum Period Charges Cancellation of an Access Order Partial Cancellation Charge		5-20 5-21 5-22 5-23
Issued:	June 1	5, 2012		Effective:	June 19, 2012
			Amanda Molina		

Amanda Monna Manager of Revenue Requirements 505 Plaza Circle, Suite 200 Orange Park, FL 32073

Page No.

ACCESS SERVICE

TABLE OF CONTENTS

		•	
<u>Switc</u>	hed Acc	ess Service	6-1
6.1	Gener	al	6-1
	6.1.1	Description and Provision of Switched Access	
		Service Arrangements	6-1
	6.1.2	Ordering Options and Conditions	6-4
	6.1.3	Rate Categories	6-5
	6.1.4	Special Facilities Routing	6-24
	6.1.5	Design Layout Report	6-24
6.2	<u>Under</u>	taking of the Telephone Company	6-24
	6.2.1	Network Management	6-24
	6.2.2	Transmission Specifications	6-25
	6.2.3	Provision of Service Performance Data	6-25
	6.2.4	Testing	6-26
	6.2.5	Determination of Number of Transmission Paths	6-27
	6.2.6	Trunk Group Measurement Reports	6-27
6.3	<u>Obliga</u>	ations of the Customer	6-27
	6.3.1	Report Requirements	6-27
	6.3.2	Trunk Group Measurement Reports	6-28
	6.3.3	Supervisory Signaling	6-28
	6.3.4	Short Duration Mass Calling Requirements	6-28
	6.3.5	Call Signaling	6-29
6.4	Rate Regulations		
	6.4.1	Description and Application of Rates and Charges	6-30
	6.4.2	Minimum Monthly Charge	6-38
	6.4.3	Change of Switched Access Service Arrangements	6-38
	6.4.4	Moves	6-38
	6.4.5	Local Information Delivery Services	6-39
	6.4.6	Mileage Measurement	6-39
	6.4.7	Mixed Use	6-43
	6.4.8	Message Unit Credit for Feature Group A	6-44
	6.4.9	Application of Rates for Feature Group A	
		Extension Service	6-44

Issued: June 15, 2012

Effective: June 19, 2012

Amanda Molina Manager of Revenue Requirements 505 Plaza Circle, Suite 200 Orange Park, FL 32073

TL715 - Access Services Tariff FPSC Scan Verified 7/18/2015

6.

NORTHEAST FLORIDA TELEPHONE COMPANY, INC. FLORIDA INTRASTATE ACCESS SERVCIE TARIFF

Original Page 6

Page No.

ACCESS SERVICE

TABLE OF CONTENTS

6.	<u>Swite</u>	Switched Access Service (Cont'd)					
	6.5	Descr	iption and Provision of Feature Group A (FGA)	6-45			
		6.5.1	Description	6-45			
		6.5.2	Optional Features	6-48			
		6.5.3	Optional Features Provided In Local Tariffs	6-50			
		6.5.4	Measuring Access Minutes	6-50			
		6.5.5	Testing Capabilities	6-54			
	6.6	Descri	iption and Provision of Feature Group B (FGB)	6-55			
		6.6.1	Description	6-55			
		6.6.2	Optional Features	6-58			
		6.6.3	Design and Traffic Routing	6-59			
		6.6.4	Measuring Access Minutes	6-60			
		6.6.5	Testing Capabilities	6-63			
	6.7	Descri	iption and Provision of Feature Group C (FGC)	6-64			
		6.7.1	Description	6-64			
		6.7.2	Optional Features	6-68			
		6.7.3	Design and Traffic Routing	6-71			
		6.7.4	Measuring Access Minutes	6-71			
		6.7.5	Design Blocking Probability	6-74			
		6.7.6	Testing Capabilities	6-76			
	6.8	Descri	iption and Provision of Feature Group D (FGD)	6-76			
		6.8.1	Description	6-76			
		6.8.2	Optional Features	6-80			
		6.8.3	Design and Traffic Routing	6-83			
		6.8.4	Measuring Access Minutes	6-83			
		6.8.5	Design Blocking Probability	6-86			
		6.8.6	Network Blocking Charge	6-88			
		6.8.7	Testing Capabilities	6-89			
	6.9	Reserv	ved for Future Use	6-90			

Issued: June 15, 2012

Amanda Molina Manager of Revenue Requirements 505 Plaza Circle, Suite 200 Orange Park, FL 32073

TL715 - Access Services Tariff FPSC Scan Verified 7/18/2015 Effective: June 19, 2012

TABLE OF CONTENTS

Page No.

5.	Swite	Switched Access Service (Cont'd)					
	6.10	Charge	eable and Nonchargeable Optional Features	6-90			
			Common Switching Nonchargeable Optional Features Transport Termination Nonchargeable Optional Features Chargeable Optional Features	6-90 6-107 6-109			
7.	Specia	al Access	Service	7-1			
	7.1	Genera	<u>al</u>	7-1			
		7.1.1	Channel Types	7-1			
		7.1.2	Service Descriptions	7-4			
		7.1.3	Service Configurations	7-6			
		7.1.4	Alternate Use	7-10			
		7.1.5	Special Facilities Routing	7-10			
		7.1.6	Design Layout Report	7-10			
		7.1.7	Acceptance Testing	7-11			
		7.1.8	Ordering Options and Conditions	7-11			
	7.2	<u>Rate R</u>	egulations	7-12			
		7.2.1	Rate Categories	7-12			
		7.2.2	Types of Rates and Charges	7-15			
		7.2.3	Moves	7-19			
		7.2.4	Minimum Periods	7-19			
		7.2.5	Mileage Measurement	7-20			
		7.2.6	Facility Hubs	7-21			
		7.2.7	Mixed Use	7-22			
	7.3	Metall	ic Service	7-24			
		7.3.1	Basic Channel Description	7-24			
		7.3.2	Technical Specifications Packages and				
			Network Channel Interfaces	7-24			
		7.3.3	Optional Features and Functions	7-24			

Issued: June 15, 2012

Effective: June 19, 2012

Amanda Molina Manager of Revenue Requirements 505 Plaza Circle, Suite 200 Orange Park, FL 32073

NORTHEAST FLORIDA TELEPHONE COMPANY, INC. FLORIDA INTRASTATE ACCESS SERVCIE TARIFF

Original Page 8

Page No.

ACCESS SERVICE

TABLE OF CONTENTS

7.4	<u>Teleg</u> r	raph Grade Service	7-2
	7.4.1	Basic Channel Description	7-2
	7.4.2	Technical Specifications Packages and	
		Network Channel Interfaces	7-2
	7.4.3	Optional Features and Functions	. 7-2
7.5	Voice	Grade Service	7-2
	7.5.1	Basic Channel Description	7-2
	7.5.2	Technical Specifications Packages and	
		Network Channel Interfaces	7-2
	7.5.3	Optional Features and Functions	7-2
7.6	Progra	um Audio Service	7-3
	7.6.1	Basic Channel Description	7-3
	7.6.2	Technical Specifications Packages and	
		Network Channel Interfaces	7-3
	7.6.3	Optional Features and Functions	7-3
7.7	Video	Service	7-3
	7.7.1	Basic Channel Description	7-3
	7.7.2	Technical Specifications Packages and	7-3
7.8	Digita	1 Data Service	7-3
	7.8.1	Basic Channel Description	7-3
	7.8.2	Technical Specifications Packages and	
		Network Channel Interfaces	7-3
	7.8.3	Optional Features and Functions	7-:

Issued: June 15, 2012

Effective: June 19, 2012

Amanda Molina Manager of Revenue Requirements 505 Plaza Circle, Suite 200 Orange Park, FL 32073

TL715 - Access Services Tariff FPSC Scan Verified 7/18/2015

7.

Page No.

ACCESS SERVICE

TABLE OF CONTENTS

7.	Special Access Service (Cont'd)					
	7.9	<u>High C</u>	Capacity Service	7-36		
		7.9.1 7.9.2	Basic Channel Description Technical Specifications Packages and	7-36		
		7.9.3	Network Channel Interfaces Optional Features and Functions	7-36 7-37		
	7.10	Individ	dual Case Filings	7-39		
8.	Digita	l Subscri	iber Line Access Service	8-1		
9.	Directory Assistance Service					
	9.1	Genera	al Description	. 9-1		
		9.1.1 9.1.2	Description and Provision of Directory Assistance Service Ordering Options and Conditions Network Channel Interfaces	9-1 9-2		
		9.1.3	Rate Categories	9-3		
		9.1.4	(Reserved for Future Use)	9-5		
	9.2	Undertaking of the Telephone Company				
		9.2.1	Number of Telephone Number Requests	9-6		
		9.2.2 9.2.3	Telephone Number Availability Selection of DA Location	9-6 9-6		
		9.2.3 9.2.4	Transmission Specification	9-0 9-7		
		9.2.4 9.2.5	Testing	9-7		
		9.2.6	Determination of Number of Transmission Paths	9-8		
		9.2.7	Supervisory Signaling	9-8		
	9.3	<u>Obliga</u>	ations of the Customer	9-8		
		9.3.1	Jurisdiction Reports	9-8		
		9.3.2	Supervisory Signaling	9-8		
		9.3.3 9.3.4	Ordering of Separate Trunk Groups Notice of Discontinuance of Service	9-8 9-9		

Issued: June 15, 2012

Effective: June 19, 2012

Amanda Molina Manager of Revenue Requirements 505 Plaza Circle, Suite 200 Orange Park, FL 32073

TABLE OF CONTENTS

9.	Direc	tory Assi	stance Service (Cont'd)	Page No.
	9.4	Rate R	egulations	9-9
		9.4.1	Nonrecurring Charges	9-9
		9.4.2	Directory Assistance Service Call Charge	9-10
		9.4.3	Directory Transport Service	9-10
		9.4.4	Minimum Periods	9-10
		9.4.5	Minimum Monthly Charge	9-11
		9.4.6	DA Service Rearrangements	9-11
		9.4.7	Moves	9-11
		9.4.8	Credit Allowance for Service Outages and Incorrect Numbers	9-11
10.	<u>Speci</u>	al Federal	1 Government Access Services	10-1
	(Rese	rved for F	Future Use)	
11.	Special Facilities Routing of Access Services			11-1
	11.1 <u>Descri</u>		ption	11-1
		11.1.1	Diversity	11-1
		11.1.2	Avoidance	11-1
		11.1.3	Diversity and Avoidance Combined	11-1
			Cable-Only Facilities	11-2
12.	Specia	alized Ser	rvice or Arrangements	12-1

(Reserved for Future Use)

Issued: June 15, 2012

Effective: June 19, 2012

Amanda Molina Manager of Revenue Requirements 505 Plaza Circle, Suite 200 Orange Park, FL 32073

Page No.

ACCESS SERVICE

TABLE OF CONTENTS

13.	Additional Engineering, Additional Labor, and Miscellaneous Services			
	13.1	Additional Engineering		
	13.2	Additional Labor		
	13.3	 13.2.1 Basic, Overtime, and Premium Time 13.2.2 Standby 13.2.3 Testing and Maintenance with Other Telephone Companies 13.2.4 Other Labor Miscellaneous Services 13.3.1 Testing Services 13.3.2 Maintenance of Service 13.3.3 Telecommunications Service Priority 13.3.4 Miscellaneous Equipment 	13-2 13-2 13-2 13-2 13-3 13-3 13-3 13-8 13-9 13-10	
	13.4	Presubscription	13-11	
	13.5	Unauthorized PIC and/or LPIC Change		
	13.6	Blocking Service		
	13.7	Billing Name and Address Service		
14.	Excer	otions to Access Service Offerings	14-1	

Issued: June 15, 2012

Effective: June 19, 2012

Amanda Molina Manager of Revenue Requirements 505 Plaza Circle, Suite 200 Orange Park, FL 32073

TABLE OF CONTENTS

		Page No.		
15. <u>Ac</u>	Access Service Interfaces and Transmission Specifications			
15	Switched Access Service	15-1		
	15.1.1 Local Transport Interface Groups15.1.2 Standard Transmission Specifications15.1.3 Data Transmission Parameters	15-1 15-12 15-19		
15.	.2 Special Access Service	15-23		
	15.2.1 Network Channel (NC) Codes15.2.2 Network Channel Interface (NCI) Codes	15-26 15-34		
15.	.3 Directory Access Service	15-52		
	15.3.1 Interface Group and Premises Interface Codes15.3.2 Standard Transmission Specifications	15-52 15-52		
16. <u>Pu</u>	blic Packet Data Network	16-1		
17. <u>Ra</u>	Rates and Charges			
17.	.1 Carrier Common Line Access Service	17-1		
17.	.2 Switched Access Service	17-2		
	 17.2.1 Nonrecurring Charges 17.2.2 Local Transport, Premium Rates 17.2.3 End Office, Premium Rates 17.2.4 Reserved for Future Use 17.2.5 Directory Assistance Service 17.2.6 Assumed Minutes of Use 17.2.7 Operator Transfer Services 	17-2 17-3 17-5 17-6 17-6 17-6 17-6		

Issued: June 15, 2012

Effective: June 19, 2012

Amanda Molina Manager of Revenue Requirements 505 Plaza Circle, Suite 200 Orange Park, FL 32073

TABLE OF CONTENTS

		<u>Page No.</u>
17.3	Special Access Service	17-7
	17.3.1 Surcharge for Special Access	17-7
	17.3.2 Metallic Service	17-7
	17.3.3 Telegraph Grade Service	17-7
	17.3.4 Voice Grade Service	17-7
	17.3.5 Program Audio Service	17-7
	17.3.6 Video Service	17-7
	17.3.7 Digital Data Service	17-7
	17.3.8 High Capacity Service	17-8
	17.3.9 Individual Case Basis (ICB Filings)	17-8
17.4	Other Services	17-9
	17.4.1 Access Ordering	17-9
	17.4.2 Additional Engineering	17-10
	17.4.3 Additional Labor	17-11
	17.4.4 Miscellaneous Services	17-13
	17.4.5 Special Federal Government Access Services	17-16
	17.4.6 Special Facilities Routing of Access Services	17-16
	17.4.7 Specialized Service or Arrangements	17-16

Issued: June 15, 2012

Effective: June 19, 2012

Amanda Molina Manager of Revenue Requirements 505 Plaza Circle, Suite 200 Orange Park, FL 32073

CONCURRING CARRIERS

NO CONCURRING CARRIERS

CONNECTING CARRIERS

NO CONNECTING CARRIERS

OTHER PARTICIPATING CARRIERS

NO OTHER PARTICIPATING CARRIERS

REGISTERED SERVICE MARKS

REGISTERED TRADEMARKS

NONE

NONE

Issued: June 15, 2012

Effective: June 19, 2012

Amanda Molina Manager of Revenue Requirements 505 Plaza Circle, Suite 200 Orange Park, FL 32073

EXPLANATION OF SYMBOLS

- C to signify changed regulation.
- D to signify discontinued rate or regulation.
- I to signify increase to a rate or charge.
- M to signify matter relocated without change.
- N to signify new rate or regulation.
- R to signify reduction to a rate or charge.
- S to signify matter reissued without change.
- T to signify a change in text but no change in rate or regulation.
- Z to signify a correction.

EXPLANATION OF ABBREVIATIONS

ACR	-	Alternate Carrier Routing
AIN	-	Advanced Intelligent Network
AML	-	Actual Measured Loss
ANI	-	Automatic Number Identification
AP	-	Program Audio
B8ZS	-	Bipolar with Eight Zero Substitution
BHMC	-	Busy Hour Minutes of Capacity
CCC	-	Clear Channel Capability
CCS	-	Common Channel Signaling
CDP	_ '	Customer Designated Premises
CI	-	Channel Interface
CNP	-	Charge Number Parameter
CO	-	Central Office
Cont'd	-	Continued
CPE	-	Customer Provided Equipment
CPN	-	Calling Party Number
CSP	-	Carrier Selection Parameter
DA	-	Directory Assistance
dB	-	decibel
dBrnC	-	Decibel Reference Noise C-Message Weighting
dBrnCO	-	Decibel Reference Noise C-Message Weighted O
dc	-	direct current
DDD	-	Direct Distance Dialing
EAS	-	Extended Area Service
EDD	-	Envelope Delay Distortion
EML	-	Expected Measured Loss
EPL	-	Echo Path Loss
ERL	-	Echo Return Loss
ESS	-	Electronic Switching System
ESSX	-	Electronic Switching System Exchange

Issued: June 15, 2012

Effective: June 19, 2012

Amanda Molina Manager of Revenue Requirements 505 Plaza Circle, Suite 200 Orange Park, FL 32073

EXPLANATION OF ABBREVIATIONS (Cont'd)

f	-	frequency
F.C.C.	_	Federal Communications Commission
HC	-	High Capacity
HPC	-	High Probability of Completion
Hz	~	Hertz
IC	-	Interexchange Carrier
ICB	-	Individual Case Basis
ICL	-	Inserted Connection Loss
ISDN BRI	-	Integrated Services Digital Network – Basic Rate Interface
ISDN PRI	-	Integrated Services Digital Network – Primary Rate Interface
kbps	-	kilobits per second
kHz	-	kilohertz
LATA	-	Local Access and Transport Area
LNP	-	Local Number Portability
LRN	-	Location Routing Number
LPIC	-	IntraLATA Presubscribed Interexchange Carrier
ma	-	milliamperes
Mbps	-	Megabits per second
mcs	-	Microsecond
MHz	-	Megahertz
MRC	-	Monthly Recurring Charge
MT	-	Metallic
MTS	-	Message Telecommunications Service(s)
NC	-	Network Channel
NCI	-	Network Channel Interface
NPA	_	Numbering Plan Area
NRC	-	Nonrecurring Charge
NXX	-	Three-Digit Central Office Prefix
PBX	-	Private Branch Exchange
PIC	-	InterLATA Presubscribed Interexchange Carrier
POT	-	Point of Termination
SAC	-	Service Access Code
SNAL	-	Signaling Network Access Link
SP	-	Signaling Point
SPOI	_	Signaling Point of Interface
SRL	-	Signaling Return Loss
SSP	-	Service Switching Point
SS7	-	Signaling System 7
STP	-	Signal Transfer Point
SWC	-	Serving Wire Center
TG	-	Telegraph Grade
TLP	-	Transmission Level Point
TV	-	Television

Issued: June 15, 2012

Amanda Molina Manager of Revenue Requirements 505 Plaza Circle, Suite 200 Orange Park, FL 32073

TL715 - Access Services Tariff FPSC Scan Verified 7/18/2015 Effective: June 19, 2012

NORTHEAST FLORIDA TELEPHONE COMPANY, INC. FLORIDA INTRASTATE ACCESS SERVCIE TARIFF

ACCESS SERVICE

EXPLANATION OF ABBREVIATIONS (Cont'd)

V & H	-	Vertical & Horizontal
VG	-	Voice Grade
WATS	-	Wide Area Telecommunications Service(s)
WSC	-	Wireless Switching Center
WSO	-	WATS Serving Office

Issued: June 15, 2012

Effective: June 19, 2012

Amanda Molina Manager of Revenue Requirements 505 Plaza Circle, Suite 200 Orange Park, FL 32073

NORTHEAST FLORIDA TELEPHONE COMPANY, INC. FLORIDA INTRASTATE ACCESS SERVCIE TARIFF

ACCESS SERVICE

REFERENCE TO OTHER TARIFFS

Whenever reference is made in this tariff to other tariffs of the Telephone Company, the reference is to the tariffs in force as of the effective date of this tariff, and to amendments thereto and successive issues thereof.

The following tariffs are referenced in this tariff and may be obtained from the Federal Communications Commission's commercial contractor:

National Exchange Carrier Association, Inc. Tariff F.C.C. No. 4 – Wire Center Information

REFERENCE TO TECHNICAL PUBLICATIONS

The following technical publications are referenced in this tariff and may be obtained from Telecordia Technologies Inc. (formerly Bell Communications Research, Inc. – Bellcore), One Telecordia Drive, Piscataway, NJ 08854-4151 (www.telcordia.com).

Technical Reference:

PUB 41004 (MDP-326-584) Data Communications Using Voiceband Private Line Channels Issued: October 1973

PUB 62310 (MDP-326-726) Digital Data System Channel Interface Specification Issued: September 1983

TR-NPL-000258 Compatibility Information for Feature Group D Switched Access Service Issued: October 1985

GR-334-CORE Issue 1 Switched Access Service: Transmission Parameter Limits and Interface Combinations Issued: June 1994

TR-NWT-000335 Issue 3 Voice Grade Special Access Service: Transmission Parameter Limits and Interface Combinations Issued: May 1993

TR-NPL-000336 Metallic and Telegraph Grade Special Access Service: Transmission Parameter Limits and Interface Combinations Issued: October 1987

Issued: June 15, 2012

Effective: June 19, 2012

Amanda Molina Manager of Revenue Requirements 505 Plaza Circle, Suite 200 Orange Park, FL 32073

<u>REFERENCE TO TECHNICAL PUBLICATIONS</u> (Cont'd)

GR-337-CORE Issue 1 Program Audio Special Access and Local Channel Services Issued: December 1995

GR-338-CORE Issue 1 Television Special Access and Local Channel Services: Transmission Parameter Limits and Interface Combinations Issued: December 1995

TR-NWT-000341 Issue 2 Digital Data Special Access Service: Transmission Parameter Limits and Interface Combinations Issued: February 1993

GR-342-CORE Issuel High Capacity Digital Special Access Service: Transmission Parameter Limits and Interface Combinations Issued: December 1995

SR-307 Common Language NC/NCI Dictionary Issued: Issue 7, September 2008

GR-506-CORE Issue 2 LATA Switching Systems Generic Requirements (LSSGR) Signaling for Analog Interfaces Issued: December 2006

GR-54-CORE Issue 1 DS1 High Capacity Digital Service End User Metallic Interface Specifications Issued: December 1995

GR-905-CORE Issue 12 Common Channel Signaling Network Interface Specification Available: December 2009

GR-394-CORE Issue 7 Switching System Generic Requirements for Interexchange Carrier Interconnection Using the Integrated Services Digital Network User Part (ISDNUP) Issued: December 2003

GR-2936-CORE Issue 3 Local Number Portability (LNP) Capability Specification Service Provider Portability Issued: November 1997

ST-TEC-000053 Telecommunications Transmission Engineering Volume 3 – Networks and Services (Chapters 6 and 7) Third Edition Issued: August 1989

Issued: June 15, 2012

Effective: June 19, 2012

Amanda Molina Manager of Revenue Requirements 505 Plaza Circle, Suite 200 Orange Park, FL 32073

NORTHEAST FLORIDA TELEPHONE COMPANY, INC. FLORIDA INTRASTATE ACCESS SERVCIE TARIFF

ACCESS SERVICE

REFERENCE TO TECHNICAL PUBLICATIONS (Cont'd)

The following technical publication is referenced in this tariff and may be obtained from the National Exchange Carrier Association, Inc., Director – Access Tariffs, 80 So. Jefferson Road, Whippany, NJ - 07981 and the Federal Communications Commission's commercial contractor.

PUB AS No. 1 Issue II Access Service Issued: May 1984 Addendum: March 1987

The following publications are referenced in this tariff and may be obtained from the Government [·] Printing Office, Superintendent of Documents, Document Control Branch, 941 N. Capital St., N.E., Washington, D.C. 20401.

Telecommunications Service Priority (TSP) System for National Security Emergency Preparedness (NSEP) Service Vendor Handbook, National Communications System (NCSH 3-1-2)

Issued: July 1990 Revised: December 2000

Telecommunications Service Priority (TSP) System for National Security Emergency Preparedness (NSEP) Service User Manual, National Communications System (NCSM 3-1-1)

Issued: July 1990 Revised: May 2000

The following publication is referenced in this tariff and may be obtained from the Director-Sales Operations, Integrated Network Corporation, P. O. Box 6875, Bridgewater, NJ 08807.

Integrated Network Corporation Document CB-INC-100 Available: June 1990

Issued: June 15, 2012

Effective: June 19, 2012

Amanda Molina Manager of Revenue Requirements 505 Plaza Circle, Suite 200 Orange Park, FL 32073

REFERENCE TO TECHNICAL PUBLICATIONS (Cont'd)

The following technical publication is referenced in this tariff and may be obtained from the Institute of Electrical and Electronics Engineers, Inc. (IEEE), 445t Hoes Lane, Piscataway, NJ 08854-4141.

IEEE Std. 802.3 – 2005, Information Technology Telecommunications and Information Exchange Between Systems Local and Metropolitan Area Networks – Specific Requirements Part 3: Carrier Sense Multiple Access with Collision Detection (CSMA/CD) Access Method and Physical Layer Specifications, Sections 1 through 5

The following technical publications are referenced in this tariff and may be obtained from the Alliance for Telecommunications Industry Solutions (ATIS), 1200 G Street N.W., Suite 500, Washington, DC 20005

Multiple Exchange Carrier Access Billing (MECAB) Guidelines Issued: December 2006

Multiple Exchange Carrier Ordering and Design (MECOD) Guidelines Issued: November 2006

The following technical publications are referenced in this tariff and may be obtained from the International Telecommunication Union Telecommunication Standardization Sector (ITU-T) Place des Nations, 1211 Geneva 20, Switzerland (<u>www.itu.int/rec/T-REC-G/e</u>).

ITU-T G.711 - November 1988, Pulse Code Modulation (PCM) of Voice Frequencies

ITU-T G.723.1 – May 2006, Dual Rate Speech Coder for Multimedia Communications Transmitting at 5.3 and 6.3 kbit/s

ITU-T G.729 – January 2007, Coding of Speech at 8 kbit/s Using Conjugate-Structure Algebraic-Code-Excited Linear Prediction (CS/ACELP)

ITU-T G.7041/Y.1303 – August 2005, Generic Framing Procedure (GFP)

Issued: June 15, 2012

Effective: June 19, 2012

Amanda Molina Manager of Revenue Requirements 505 Plaza Circle, Suite 200 Orange Park, FL 32073

NORTHEAST FLORIDA TELEPHONE COMPANY, INC. FLORIDA INTRASTATE ACCESS SERVCIE TARIFF

ACCESS SERVICE

REFERENCE TO TECHNICAL PUBLICATIONS (Cont'd)

The following technical publications are referenced in this tariff and may be obtained from the International Telecommunication Union Telecommunication Standardization Sector (ITU-T) Place des Nations, 1211 Geneva 20, Switzerland (www.itu.int/rec/T-REC-I/e).

ITU-CCITT I.233.1 – 1992, Integrated Services Digital Network (ISDN) General Structure and Service Capabilities, Frame Mode Bearer Services

ITU-CCITT I.233.2 – 1992, Integrated Services Digital Network (ISDN) General Structure and Service Capabilities, ISDN Frame Switching Bearer Services ITU-CCITT I.370 – 1991, Integrated Services Digital Network (ISDN) Overall Network Aspects and Functions, ISDN User-Network Interfaces, Congestion Management for the ISDN Frame Relaying Bearer Services

The following technical publications are referenced in this tariff and may be obtained from the International Telecommunication Union Telecommunication Standardization Sector (ITU-T) Place des Nations, 1211 Geneva 20, Switzerland (www.itu.int/rec/T-REC-Q/e).

ITU-T Q.933 – February 2003, Series Q: Switching and Signaling Digital Subscriber Signaling System No.1 – Network Layer, ISDN Digital Subscriber Signaling System No.1 (DSS1) – Signaling Specifications from Frame Mode Switched and Permanent Virtual Connection Control and Status Monitoring

Issued: June 15, 2012

Effective: June 19, 2012

Amanda Molina Manager of Revenue Requirements 505 Plaza Circle, Suite 200 Orange Park, FL 32073

1. <u>Application of Tariff</u>

- 1.1 This tariff contains regulations, rates and charges applicable to the provision of Switched Access and other miscellaneous services, hereinafter referred to collectively as service(s) provided by the Telephone Company, to Customer(s).
- 1.2 The provision of such services by the Telephone Company as set forth in this tariff does not constitute a joint undertaking with the customer for the furnishing of any service.

Issued: June 15, 2012

Effective: June 19, 2012

Amanda Molina Manager of Revenue Requirements 505 Plaza Circle, Suite 200 Orange Park, FL 32073

NORTHEAST FLORIDA TELEPHONE COMPANY, INC. FLORIDA INTRASTATE ACCESS SERVICE TARIFF

ACCESS SERVICE

2. <u>General Regulations</u>

- 2.1 Undertaking of the Telephone Company
 - 2.1.1 <u>Scope</u>
 - (A) The Telephone Company does not undertake to transmit messages under this tariff.
 - (B) The Telephone Company shall be responsible only for the installation, operation and maintenance of the service it provides.
 - (C) The Telephone Company will, for maintenance purposes, test its service only to the extent necessary to detect and/or clear troubles.
 - (D) Services are provided 24 hours daily, seven days per week, except as set forth in other applicable sections of this tariff.
 - (E) The Telephone Company does not warrant that its facilities and services meet standards other than those set forth in this tariff.

2.1.2 Limitations

(A) Assignment or Transfer of Services

The customer may assign or transfer the use of services provided under this tariff only where there is no interruption of use or relocation of the services. Such assignment or transfer may be made to:

(1) another customer, whether an individual, partnership, association or corporation, provided the assignee or transferee assumes all outstanding indebtedness for such services, and the unexpired portion of the minimum period and the termination liability applicable to such services, if any; or

Issued: June 15, 2012

Effective: June 19, 2012

Amanda Molina Manager of Revenue Requirements 505 Plaza Circle, Suite 200 Orange Park, FL 32073

2. <u>General Regulations</u> (Cont'd)

2.1.2 <u>Limitations</u> (Cont'd)

(A) <u>Assignment or Transfer of Services</u> (Cont'd)

(2) a court-appointed receiver, trustee or other person acting pursuant to law in bankruptcy, receivership, reorganization, insolvency, liquidation or other similar proceedings, provided the assignee or transferee assumes the unexpired portion of the minimum period and the termination liability applicable to such service, if any.

In all cases of assignment or transfer, the written acknowledgment of the Telephone Company is required prior to such assignment or transfer. This acknowledgment shall be made within 15 days from the receipt of notification. All regulations and conditions contained in this tariff shall apply to such assignee or transferee.

The assignment or transfer of services does not relieve or discharge the assignor or transferor from remaining jointly or severally liable with the assignee or transferee for any obligations existing at the time of the assignment or transfer.

(B) Use and Restoration of Services

The use and restoration of services shall be in accordance with Part 64, Subpart D, Appendix A, of the Federal Communications Commission's Rules and Regulations, which specifies the priority system for such activities.

Issued: June 15, 2012

Amanda Molina Manager of Revenue Requirements 505 Plaza Circle, Suite 200 Orange Park, FL 32073

TL715 - Access Services Tariff FPSC Scan Verified 7/18/2015 Effective: June 19, 2012

2. <u>General Regulations</u> (Cont'd)

2.1.2 Limitations (Cont'd)

(C) <u>Sequence of Provisioning</u>

Subject to compliance with the rules mentioned in (B), preceding, the services offered herein will be provided to customers on a first-come, first-served basis.

The first-come, first-served sequence shall be based upon the received time and date recorded, by stamp or other notation, by the Telephone Company on customer access orders. These orders must contain all the information as required for each respective service as delineated in other sections of this tariff. Customer orders shall not be deemed to have been received until such information is provided. Should questions arise which preclude order issuance due to missing information or the need for clarification, the Telephone Company will attempt to seek such missing information or clarification on a verbal basis.

2.1.3 Liability

(A) Limits of Liability

The Telephone Company's liability, if any, for its willful misconduct is not limited by this tariff. With respect to any other claim or suit, by a customer or by any others, for damages associated with the installation, provision, termination, maintenance, repair or restoration of service, and subject to the provisions of (B) through (G), following, the Telephone Company's liability if any, shall not exceed an amount equal to the proportionate charge for the service for the period during which the service was affected.

This liability for damages shall be in addition to any amounts that may otherwise be due the customer under this tariff as a Credit Allowance for a Service Interruption.

(B) <u>Acts or Omissions</u>

The Telephone Company shall not be liable for any act or omission of any other carrier or customer providing a portion of a service, nor shall the Telephone Company for its own act or omission hold liable any other carrier or customer providing a portion of a service.

Issued: June 15, 2012

Amanda Molina Manager of Revenue Requirements 505 Plaza Circle, Suite 200 Orange Park, FL 32073

TL715 - Access Services Tariff FPSC Scan Verified 7/18/2015 Effective: June 19, 2012

2. <u>General Regulations</u> (Cont'd)

2.1.3 <u>Liability</u> (Cont'd)

(C) Damages to Customer Premises

The Telephone Company is not liable for damages to the customer premises resulting from the furnishing of a service, including the installation and removal of equipment and associated wiring, unless the damage is caused by the Telephone Company's negligence.

(D) Indemnification of Telephone Company

(1) By the End User

The Telephone Company shall be indemnified, defended and held harmless by the end user against any claim, loss or damage arising from the end user's use of services offered under this tariff, involving:

- (a) Claims for libel, slander, invasion of privacy, or infringement of copyright arising from the end user's own communications;
- (b) Claims for patent infringement arising from the end user's acts combining or using the service furnished by the Telephone Company in connection with facilities or equipment furnished by the end users or customer or;
- (c) All other claims arising out of any act or omission of the end user in the course of using services provided pursuant to this tariff.

Issued: June 15, 2012

Effective: June 19, 2012

Amanda Molina Manager of Revenue Requirements 505 Plaza Circle, Suite 200 Orange Park, FL 32073

2. <u>General Regulations</u> (Cont'd)

- 2.1 <u>Undertaking of the Telephone Company</u> (Cont'd)
 - 2.1.3 <u>Liability</u> (Cont'd)
 - (D) <u>Indemnification of Telephone Company</u> (Cont'd)
 - (2) By the Customer

The Telephone Company shall be indemnified, defended and held harmless by the customer against any claim, loss or damage arising from the customer's use of services offered under this tariff, involving:

- (a) Claims for libel, slander, invasion of privacy, or infringement of copyright arising from the customer's own communications;
- (b) Claims for patent infringement arising from the customer's acts combining or using the service furnished by the Telephone Company in connection with facilities or equipment furnished by the end user or customer or;
- (c) All other claims arising out of any act or omission of the customer in the course of using services provided pursuant to this tariff.

(E) <u>Explosive Atmospheres</u>

The Telephone Company does not guarantee or make any warranty with respect to its services when used in an explosive atmosphere. The Telephone Company shall be indemnified, defended and held harmless by the customer from any and all claims by any person relating to such customer's use of services so provided.

Issued: June 15, 2012

Amanda Molina Manager of Revenue Requirements 505 Plaza Circle, Suite 200 Orange Park, FL 32073

TL715 - Access Services Tariff FPSC Scan Verified 7/18/2015 Effective: June 19, 2012

2. <u>General Regulations</u> (Cont'd)

- 2.1 <u>Undertaking of the Telephone Company</u> (Cont'd)
 - 2.1.3 Liability (Cont'd)
 - (F) <u>No License Granted</u>

No license under patents (other than the limited license to use) is granted by the Telephone Company or shall be implied or arise by estoppel, with respect to any service offered under this tariff. The Telephone Company will defend the customer against claims of patent infringement arising solely from the use by the customer of services offered under this tariff and will indemnify such customer for any damages awarded based solely on such claims.

(G) <u>Circumstances Beyond the Telephone Company's Control</u>

The Telephone Company's failure to provide or maintain services under this tariff shall be excused by labor difficulties, governmental orders, civil commotions, criminal actions taken against the Telephone Company, acts of God and other circumstances beyond the Telephone Company's reasonable control, subject to the Credit Allowance for Service Interruptions as set forth in Section 2.4.4, following.

2.1.4 Provision of Services

The Telephone Company will provide to the customer, upon reasonable notice, services offered in other applicable sections of this tariff at rates and charges specified therein. Services will be made available to the extent that such services are or can be made available with reasonable effort, and after provision has been made for the Telephone Company's telephone exchange services.

2.1.5 Facility Terminations

The services provided under this tariff will include any entrance cable or drop wiring and wire or intra-building cable to that point where provision is made for termination of the Telephone Company's outside distribution network facilities at a suitable location inside a customer designated premises. Such wiring or cable will be installed by the Telephone Company to the Point of Termination. Moves of the Point of Termination at the customer designated premises will be as set forth in Sections 6.4.4 and 7.2.3, following.

Issued: June 15, 2012

Effective: June 19, 2012

Amanda Molina Manager of Revenue Requirements 505 Plaza Circle, Suite 200 Orange Park, FL 32073

NORTHEAST FLORIDA TELEPHONE COMPANY, INC. FLORIDA INTRASTATE ACCESS SERVICE TARIFF

ACCESS SERVICE

2. <u>General Regulations</u> (Cont'd)

2.1 <u>Undertaking of the Telephone Company</u> (Cont'd)

2.1.6 Service Maintenance

The services provided under this tariff shall be maintained by the Telephone Company. The customer or others may not rearrange, move, disconnect, remove or attempt to repair any facilities provided by the Telephone Company, other than by connection or disconnection to any interface means used, except with the written consent of the Telephone Company.

2.1.7 Changes and Substitutions

Except as provided for equipment and systems subject to FCC Part 68 Regulations at 47 C.F.R. Section 68.110(b), the Telephone Company may, where such action is reasonably required in the operation of its business, substitute, change or rearrange any facilities used in providing service under this tariff.

Such actions may include, without limitation:

- substitution of different metallic facilities,
- substitution of carrier or derived facilities for metallic facilities, used to provide other than metallic facilities,
- substitution of metallic facilities for carrier or derived facilities used to provide other than metallic facilities,
- substitution of fiber or optical facilities,
- change of minimum protection criteria,
- change of operating or maintenance characteristics of facilities, or
- change of operations or procedures of the Telephone Company.

In case of any such substitution, change or rearrangement, the transmission parameters will be within the range as set forth in Section 15, following. The Telephone Company shall not be responsible if any such substitution, change or rearrangement renders any customer furnished services obsolete or requires modification or alteration thereof or otherwise affects their use or performance. If such substitution, change or rearrangement materially affects the operating characteristics of the facility, the Telephone Company will provide reasonable notification to the customer in writing. Reasonable time will be allowed for any redesign and implementation required by the change in operating characteristics. The Telephone Company will work cooperatively with customer to determine reasonable notification procedures.

Issued: June 15, 2012

Effective: June 19, 2012

Amanda Molina Manager of Revenue Requirements 505 Plaza Circle, Suite 200 Orange Park, FL 32073

2. <u>General Regulations</u> (Cont'd)

- 2.1 <u>Undertaking of the Telephone Company</u> (Cont'd)
 - 2.1.8 Refusal and Discontinuance of Service
 - (A) If a customer fails to comply with Section 2.1.6, preceding (Service Maintenance) or Sections 2.3.1, 2.3.4, 2.3.6, 2.3.11, 2.4.1 or 2.5, following (respectively, Damages; Availability for Testing; Balance; Jurisdictional Report and Certification Requirements; Payment of Rates, Charges and Deposits; or Connections), including any customer's failure to make payments on the date and times therein specified, the Telephone Company may, on thirty (30) calendar days written notice by Certified U.S. Mail or overnight delivery to the person designated by that customer to receive such notices of noncompliance, take the following actions:
 - refuse additional applications for service and/or refuse to complete any pending orders for service, and/or
 - discontinue the provision of service to the customer

In the case of discontinuance all applicable charges, including termination charges, shall become due.

- (B) In addition to and not in limitation of the provisions in (A), above, if a customer fails to comply with Section 2.4.1, following (Payment of Rates, Charges and Deposits), including any payments to be made by it on the dates and times therein specified, the Telephone Company may take the actions specified in (A), above, with regard to services provided hereunder to that customer on fifteen (15) calendar days written notice to the person designated by that customer to receive such notices of noncompliance, such notice period to start the day after the notice is sent by overnight delivery, if the customer has not complied with respect to amounts due in a subject bill or subject deposit request and either:
 - (1) the Telephone Company has sent the subject bill to the customer within seven (7) business days of the bill date; or
 - (2) the Telephone Company has sent the subject bill to the customer more than thirty (30) calendar days before notice under this section is given; or

Issued: June 15, 2012

Amanda Molina Manager of Revenue Requirements 505 Plaza Circle, Suite 200

Orange Park, FL 32073

Effective: June 19, 2012

- 2. <u>General Regulations</u> (Cont'd)
 - 2.1 <u>Undertaking of the Telephone Company</u> (Cont'd)
 - 2.1.8 <u>Refusal and Discontinuance of Service</u> (Cont'd)
 - (B) (Cont'd)
 - (3) the Telephone Company has sent the subject deposit request to the customer more than fifteen (15) business days before notice under this section is given.

In all other cases, the Telephone Company will give thirty (30) calendar days written notice pursuant to (A), above. The Telephone Company will maintain records sufficient to validate the date upon which a bill or deposit request was sent to the customer. Action specified in (A), above, will not be taken with regard to the subject bill or subject deposit request if the customer cures the noncompliance prior to the expiration of the fifteen (15) or thirty (30) days notice period, as applicable.

- (C) If notice is given by overnight delivery under (A) or (B), above, it shall be performed by a reputable overnight delivery service such as, or comparable to, the U.S. Postal Service Express Mail, United Parcel Service, or Federal Express.
- (D) The provisions in (A) and (B), above, shall not apply to charges that a customer does not pay based on the submission of a good faith dispute pursuant to Section 2.4.1(D), following (Billing Disputes).
- (E) If a customer fails to comply with Section 2.2.2, following (Unlawful and Abusive Use), the Telephone Company may, upon written request from a customer, or another exchange carrier, terminate service to any subscriber or customer identified as having utilized service provided under this tariff in the completion of abusive or unlawful telephone calls. Service shall be terminated by the Telephone Company as provided for in its general and/or local exchange service tariffs.

In such instances when termination occurs the Telephone Company shall be indemnified, defended and held harmless by any customer or Exchange Carrier requesting termination of service against any claim, loss or damage arising from the Telephone Company's actions in terminating such service, unless caused by the Telephone Company's negligence.

Issued: June 15, 2012

Effective: June 19, 2012

Amanda Molina Manager of Revenue Requirements 505 Plaza Circle, Suite 200 Orange Park, FL 32073

ACCESS SERVICE

2. <u>General Regulations</u> (Cont'd)

- 2.1 <u>Undertaking of the Telephone Company</u> (Cont'd)
 - 2.1.8 <u>Refusal and Discontinuance of Service</u> (Cont'd)
 - (F) Except as provided for equipment or systems subject to the FCC Part 68 Rules in 47 C.F.R. Section 68.108, if the customer fails to comply with Section 2.2.1, following (Interference or Impairment), the Telephone Company will, where practicable, notify the customer that temporary discontinuance of the use of a service may be required; however, where prior notice is not practicable, the Telephone Company may temporarily discontinue service forthwith if such action is reasonable in the circumstances. In case of such temporary discontinuance, the customer will be notified promptly and afforded the opportunity to correct the condition which gave rise to the temporary discontinuance. During such period of temporary discontinuance, Credit Allowance for Service Interruptions as set forth in Section 2.4.4, following, is not applicable.
 - (G) When access service is provided by more than one Telephone Company, the companies involved in providing the joint service may individually or collectively deny service to a customer for nonpayment. Where the Telephone Company(s) affected by the nonpayment is incapable of effecting discontinuance of service without cooperation from the other joint providers of Switched Access Service, such other Telephone Company(s) will, if technically feasible, assist in denying the joint service to the customer. Service denial for such joint service will only include calls originating or terminating within, or transiting, the operating territory of the Telephone Companies initiating the service denial for nonpayment.

When more than one of the joint providers must deny service to effectuate termination for nonpayment, in cases where a conflict exists in the applicable tariff provisions, the tariff regulations of the end office Telephone Company shall apply for joint service discontinuance.

(H) If the Telephone Company does not refuse additional applications for service and/or does not discontinue the provision of the services as specified for herein, and the customer's noncompliance continues, nothing contained herein shall preclude the Telephone Company's right to refuse additional applications for service and/or to discontinue the provision of the services to the non-complying customer without further notice.

Issued: June 15, 2012

Effective: June 19, 2012

Amanda Molina Manager of Revenue Requirements 505 Plaza Circle, Suite 200 Orange Park, FL 32073

ACCESS SERVICE

2. <u>General Regulations</u> (Cont'd)

2.1 <u>Undertaking of the Telephone Company</u> (Cont'd)

2.1.9 Notification of Service-Affecting Activities

The Telephone Company will provide the customer reasonable notification of service-affecting activities that may occur in the normal operation of its business. Such activities may include, but are not limited to the following:

- equipment or facilities additions,
- removals or rearrangements,
- routine preventative maintenance, and
- major switching machine change-out.

Generally, such activities are not individual customer service specific, but may affect many customer services. No specific advance notification period is applicable to all service activities. The Telephone Company will work cooperatively with the customer to determine reasonable notification requirements.

2.1.10 Coordination with Respect to Network Contingencies

The Telephone Company intends to work cooperatively with the customer to develop network contingency plans in order to maintain maximum network capability following natural or man-made disasters which affect telecommunications services.

2.1.11 Provisions and Ownership of Telephone Numbers

The Telephone Company reserves the reasonable right to assign, designate or change numbers, any other call number designations associated with Access Services, or the Telephone Company serving central office prefixes associated with such numbers, when necessary in the conduct of its business. Should it become necessary to make a change in such number(s), the Telephone Company will furnish to the customer six (6) months notice, by Certified U.S. Mail, of the effective date and an explanation of the reason(s) for such change(s).

Issued: June 15, 2012

Amanda Molina Manager of Revenue Requirements 505 Plaza Circle, Suite 200 Orange Park, FL 32073

TL715 - Access Services Tariff FPSC Scan Verified 7/18/2015

2.2 <u>Use</u>

2.2.1 Interference or Impairment

The characteristics and methods of operation of any circuits, facilities or equipment provided by other than the Telephone Company and associated with the facilities utilized to provide services under this tariff shall not:

- interfere with or impair service over any facilities of the Telephone Company, its affiliated companies, or its connecting and concurring carriers involved in its services,
- cause damage to their plant,
- impair the privacy of any communications carried over their facilities, or
- create hazards to the employees of any of them or the public.

2.2.2 Unlawful and Abusive Use

(A) The service provided under this tariff shall not be used for an unlawful purpose or used in an abusive manner.

Abusive use includes:

- (1) the use of the service of the Telephone Company for a call or calls, anonymous or otherwise, in a manner reasonably expected to frighten, abuse, torment, or harass another;
- (2) the use of the service in such a manner as to interfere unreasonably with the use of the service by one or more other customers.

Issued: June 15, 2012

Effective: June 19, 2012

Amanda Molina Manager of Revenue Requirements 505 Plaza Circle, Suite 200 Orange Park, FL 32073

ACCESS SERVICE

2. <u>General Regulations</u> (Cont'd)

2.3 Obligations of the Customer

2.3.1 Damages

The customer shall reimburse the Telephone Company for damages to Telephone Company facilities utilized to provide services under this tariff caused by the negligence or willful act of the customer or resulting from the customer's improper use of the Telephone Company facilities, or due to malfunction of any facilities or equipment provided by other than the Telephone Company. Nothing in the foregoing provision shall be interpreted to hold one customer liable for another customer's actions. The Telephone Company will, upon reimbursement for damages, cooperate with the customer in prosecuting a claim against the person causing such damage and the customer shall be subrogated to the right of recovery by the Telephone Company for the damages to the extent of such payment.

2.3.2 Ownership of Facilities and Theft

Facilities utilized by the Telephone Company to provide service under the provisions of this tariff shall remain the property of the Telephone Company. Such facilities shall be returned to the Telephone Company by the customer, whenever requested, within a reasonable period. The equipment shall be returned in as good condition as reasonable wear will permit.

2.3.3 Equipment Space and Power

The customer shall furnish or arrange to have furnished to the Telephone Company, at no charge, equipment space and electrical power required by the Telephone Company to provide services under this tariff at the points of termination of such services. The selection of ac or dc power shall be mutually agreed to by the customer and the Telephone Company. The customer shall also make necessary arrangements in order that the Telephone Company will have access to such spaces at reasonable times for installing, testing, repairing or removing Telephone Company facilities used to provide services.

Issued: June 15, 2012

Amanda Molina Manager of Revenue Requirements 505 Plaza Circle, Suite 200 Orange Park, FL 32073

TL715 - Access Services Tariff FPSC Scan Verified 7/18/2015

2. <u>General Regulations</u> (Cont'd)

2.3 <u>Obligations of the Customer</u> (Cont'd)

2.3.4 Availability for Testing

Access to facilities used to provide services under this tariff shall be available to the Telephone Company at times mutually agreed upon in order to permit the Telephone Company to make tests and adjustments appropriate for maintaining the services in satisfactory operating condition. Such tests and adjustments shall be completed within a reasonable time. As set forth in Section 2.4.4(C)(4), following, no credit will be allowed for any interruptions involved during such tests and adjustments.

2.3.5 Limitations of Use of Metallic Facilities

Signals applied to a metallic facility shall conform to the limitations set forth in Technical Reference Publication AS No. 1. In the case of application of dc telegraph signaling systems, the customer shall be responsible, at its expense, for the provision of current limiting devices to protect the Telephone Company facilities from excessive current due to abnormal conditions and for the provision of noise mitigation networks when required to reduce excessive noise.

2.3.6 Balance

All signals for transmission over the facilities used to provide services under this tariff shall be delivered by the customer balanced to ground except for ground start, duplex (DX) and McCulloch-Loop (Alarm System) type signaling and dc telegraph transmission at speeds of 75 baud or less.

2.3.7 Design of Customer Services

Subject to the provision of Section 2.1.7, preceding (Changes and Substitutions), the customer shall be solely responsible, at its own expense, for the overall design of its services and for any redesigning or rearrangement of its services which may be required because of changes in facilities, operations or procedures of the Telephone Company, minimum protection criteria or operating or maintenance characteristics of the facilities.

Issued: June 15, 2012

Amanda Molina Manager of Revenue Requirements 505 Plaza Circle, Suite 200 Orange Park, FL 32073

ACCESS SERVICE

2. <u>General Regulations</u> (Cont'd)

2.3 <u>Obligations of the Customer</u> (Cont'd)

2.3.8 <u>References to the Telephone Company</u>

The customer may advise end users that certain services are provided by the Telephone Company in connection with the service the customer furnishes to end users; however, the customer shall not represent that the Telephone Company jointly participates in the customer's services.

2.3.9 Claims and Demands for Damages

- (A) With respect to claims of patent infringement made by third persons, the customer shall defend, indemnify, protect and save harmless the Telephone Company from and against all claims arising out of the combining with, or use in connection with, the services provided under this tariff, any circuit, apparatus, system or method provided by the customer.
- The customer shall defend, indemnify and save harmless the Telephone **(B)** Company from and against any suits, claims, losses and damages, including punitive damages, attorney fees and court costs by third persons arising out of the construction, installation, operation, maintenance, or removal of the customer's circuits, facilities, or equipment connected to the Telephone Company's services provided under this tariff including, without limitation, Worker's Compensation claims, actions for infringement of copyright and/or unauthorized use of program material, libel and slander actions based on the content of communications transmitted over the customer's circuits, facilities or equipment, and proceedings to recover taxes, fines, or penalties for failure of the customer to obtain or maintain in effect any necessary certificates, permits, licenses, or other authority to acquire or operate the services provided under this tariff; provided, however, the foregoing indemnification shall not apply to suits, claims, and demands to recover damages for damage to property, death, or personal injury unless such suits, claims or demands are based on the tortious conduct of the customer, its officers, agents, or employees.
- (C) The customer shall defend, indemnify and save harmless the Telephone Company from and against any suits, claims, losses or damages, including punitive damages, attorney fees and court costs by the customer or third parties arising out of any act of omission of the customer in the course of using services provided under this tariff.

Issued: June 15, 2012

Effective: June 19, 2012

Amanda Molina Manager of Revenue Requirements 505 Plaza Circle, Suite 200 Orange Park, FL 32073

2. <u>General Regulations</u> (Cont'd)

2.3 <u>Obligations of the Customer</u> (Cont'd)

2.3.10 Coordination with Respect to Network Contingencies

The customer shall, in cooperation with the Telephone Company, coordinate in planning the actions to be taken to maintain maximum network capability following natural or man-made disasters which affect telecommunications services.

2.3.11 Jurisdictional Report and Certification Requirements

(A) Certification Requirements - Special Access Services

When the customer orders Special Access Service and the customer certifies to the Telephone Company in writing that less than ten percent of the traffic is interstate, the service is considered to be intrastate and is provided under this Tariff.

Following initial certification, should the jurisdictional nature of the customer's Special Access Services change, the customer should inform the Telephone Company in writing of the change. The effective date of the change will be the date the Telephone Company receives the customer's notice of change. No charge applies for the jurisdictional change.

(B) <u>Disputes Involving Jurisdictional Certification</u> - <u>Special Access Services</u>

If a dispute arises concerning the certification of projected interstate traffic as described in (A) above, the Telephone Company will ask the customer to provide the data the customer used to determine that less than ten percent of the traffic is interstate. The customer shall supply the data within thirty (30) days of the Telephone Company request. If the reply results in a jurisdictional change of a Special Access Service, the effective date of the change will be the date the Telephone Company receives the customer's reply. There is no charge when the customer's reply results in a jurisdictional change in the Special Access Service.

Issued: June 15, 2012

Effective: June 19, 2012

Amanda Molina Manager of Revenue Requirements 505 Plaza Circle, Suite 200 Orange Park, FL 32073

2. <u>General Regulations</u> (Cont'd)

2.3 <u>Obligations of the Customer</u> (Cont'd)

2.3.11 Jurisdictional Report and Certification Requirements (Cont'd)

(C) Jurisdictional Reports - Switched Access

For Switched Access Service, the Telephone Company cannot in all cases determine the jurisdictional nature of customer traffic and its related access minutes. In such cases the customer may be called upon to provide a projected estimate of its traffic, split between the interstate and intrastate jurisdictions. For purposes of determining the jurisdiction of Switched Access Services, the regulations set forth in (1) through (4), below, apply.

(1) <u>Percentage of Interstate Use (PIU)</u>

(a) For purposes of developing the projected interstate percentage for Feature Group C or D, the customer shall consider every call that originates from a calling party in one state and terminates to a called party in a different state to be interstate communications. The customer shall consider every call that terminates to a called party within the same state as the state where the calling party is located to be intrastate communications. The manner in which a call is routed through the telecommunications network does not affect the jurisdiction of a call, i.e., a call between two points within the same state is an intrastate call even if it is routed through another state.

> For purposes of developing the projected interstate percentage for Feature Group A or B, pursuant to Federal Communications Commission Order FCC 85-145 released April 16, 1985, interstate usage is to be developed as though every call that enters a customer network at a point within the same state as that in which the called station (as designated by the called station telephone number) is situated is an intrastate communication and every call for which the point of entry is a state other than that where the called station (as designated by the called station telephone number) is situated, is an interstate communication.

Issued: June 15, 2012

Effective: June 19, 2012

Amanda Molina Manager of Revenue Requirements 505 Plaza Circle, Suite 200 Orange Park, FL 32073

ACCESS SERVICE

2. <u>General Regulations</u> (Cont'd)

- 2.3 <u>Obligations of the Customer</u> (Cont'd)
 - 2.3.11 Jurisdictional Report and Certification Requirements (Cont'd)
 - (C) Jurisdictional Reports Switched Access (Cont'd)
 - (1) <u>Percentage of Interstate Use (PIU)</u> (Cont'd)
 - (b) When the Telephone Company receives sufficient call detail to permit it to determine the jurisdiction of some or all originating and terminating access minutes of use, the Telephone Company will use that call detail to render bills for those minutes of use and will not use PIU factor(s) described in (2), below, to determine the jurisdiction of those minutes of use.

When the Telephone Company receives insufficient call detail to determine the jurisdiction of some or all originating and terminating access minutes of use, the Telephone Company will apply the PIU factor(s) provided by the customer or developed by the Telephone Company as set forth in (2), below, only to those minutes of use for which the Telephone Company does not have sufficient call detail. Such PIU factor(s) will be used until the customer provides an update to its PIU factor(s) as set forth in (2)(e) or (f), below.

For all flat rated Switched Access Services, the Telephone Company will apply the PIU factor(s) as provided by the customer or developed by the Telephone Company as set forth in (2), below, each month until the customer provides an update to its PIU factor(s) as described in (2)(g) or (h), below.

Issued: June 15, 2012

Effective: June 19, 2012

Amanda Molina Manager of Revenue Requirements 505 Plaza Circle, Suite 200 Orange Park, FL 32073

2. <u>General Regulations</u> (Cont'd)

- 2.3 <u>Obligations of the Customer</u> (Cont'd)
 - 2.3.11 Jurisdictional Report and Certification Requirements (Cont'd)
 - (C) <u>Jurisdictional Reports Switched Access</u> (Cont'd)
 - (2) <u>Use of PIU Factors</u>
 - (a) As specified in Section 5.2.1, following, the customer will provide a projected PIU for each end office when placing its order. Such PIU factors are applied to all usage rated elements (including but not limited to Carrier Common Line, Information Surcharge, Local Switching, and Tandem Switched Transport), where the Telephone Company does not receive sufficient call detail to determine the jurisdiction of the usage.

If the customer fails to provide a PIU factor on its order for service, the following provisions apply:

- (i) For originating access minutes, when the call detail is adequate to determine the appropriate jurisdiction and when the Feature Group C or D access minutes of use are measured, the Telephone Company will develop PIU factor(s) on a monthly basis by end office by dividing the customer's measured interstate originating access minutes (the access minutes where the calling party is in one state and the called party is in another state) by the customer's total originating access minutes.
- (ii) For terminating access minutes, the same data used by the Telephone Company to develop the PIU factor for originating access minutes will be used to develop the PIU factor for such terminating access minutes.

Issued: June 15, 2012

Amanda Molina Manager of Revenue Requirements 505 Plaza Circle, Suite 200 Orange Park, FL 32073

TL715 - Access Services Tariff FPSC Scan Verified 7/18/2015

- 2. <u>General Regulations</u> (Cont'd)
 - 2.3 <u>Obligations of the Customer</u> (Cont'd)
 - 2.3.11 Jurisdictional Report and Certification Requirements (Cont'd)
 - (C) Jurisdictional Reports Switched Access (Cont'd)
 - (2) <u>Use of PIU Factors</u> (Cont'd)
 - (a) (Cont'd)

The Telephone Company developed PIU factor(s) described in this section will only be used for minutes of use for which the Telephone Company does not have sufficient call detail to determine the jurisdiction until such time as the customer provides updated PIU factor(s) for these services.

(b) Separate PIUs are required for flat rated Entrance Facilities, Direct Trunked Transport Facilities, and Switched Access Services Optional Features and Functions. The PIU factor(s) for use with such flat rated elements will reflect the combination of originating and terminating traffic of all services using such facilities.

> If the customer fails to provide a PIU factor on its order for service, the Telephone Company will apply the PIU factor it developed pursuant to (2)(a), above, against the customer's flat rated Switched Access Services to apportion those charges between the jurisdictions.

(c) When a customer orders Feature Group A or B Switched Access Service, the customer shall, in its order, state the projected percentage for interstate usage for each Feature Group A or B Switched Access Service group ordered. The term group shall be construed to mean single lines or trunks as well. For all groups the number of access minutes for a group will be multiplied by the projected interstate percentage to develop the interstate access minutes. The number of access minutes for the group minus the developed interstate access minutes.

Issued: June 15, 2012

Effective: June 19, 2012

Amanda Molina Manager of Revenue Requirements 505 Plaza Circle, Suite 200 Orange Park, FL 32073

- 2. <u>General Regulations</u> (Cont'd)
 - 2.3 <u>Obligations of the Customer</u> (Cont'd)
 - 2.3.11 Jurisdictional Report and Certification Requirements (Cont'd)
 - (C) <u>Jurisdictional Reports Switched Access</u> (Cont'd)
 - (2) <u>Use of PIU Factors</u> (Cont'd)
 - (d) When a customer orders Directory Assistance Service, the customer shall, in its order, provide the projected interstate percentage for terminating use.
 - (e) When the customer has both interstate and intrastate Operator Services traffic, the percentage intrastate usage determined for the customer's FGC or FGD service will be applied to the customer's Operator Services charges.
 - (f) For each service, the customer may only provide a PIU factor that is in a whole number format, i.e., a number from 0 to 100. When the customer provides the PIU factor, the Telephone Company will subtract the provided PIU from 100 and the difference is the percent intrastate usage. The sum of the interstate and intrastate percentages will equal 100 percent. The customer provided factors will be used by the Telephone Company as described in (1)(b), above, until the customer provides updated PIU factors as required in (2)(g) or (h), below.
 - (g) When the customer adds or discontinues Busy Hour Minutes of Capacity (BHMC), lines or trunks to an existing Switched Access Service group, the customer shall furnish a revised projected interstate percentage for the remaining BHMC, lines or trunks in the end office group. The revised report will serve as the basis for future billing, where applicable, and will be effective on the next bill date. No prorating or back billing will be done based on such revised report.

Issued: June 15, 2012

Effective: June 19, 2012

Amanda Molina Manager of Revenue Requirements 505 Plaza Circle, Suite 200 Orange Park, FL 32073

ACCESS SERVICE

2. <u>General Regulations</u> (Cont'd)

- 2.3 <u>Obligations of the Customer</u> (Cont'd)
 - 2.3.11 Jurisdictional Report and Certification Requirements (Cont'd)
 - (C) Jurisdictional Reports Switched Access (Cont'd)
 - (2) <u>Use of PIU Factors</u> (Cont'd)
 - (h) Effective on the first of January, April, July and October of each year, the customer shall update its interstate and intrastate jurisdictional report. The customer shall forward to the Telephone Company, to be received no later than fifteen (15) days after the first of each such month, a revised report showing the interstate and intrastate percentage of use for the past three months ending the last day of December, March, June and September, respectively, for each service arranged for joint interstate and intrastate use. Such revised report will serve as the basis for the next three month's billing for determining the jurisdiction for Switched Access Services in cases where the Telephone Company does not have sufficient call detail to do so and will be effective on the bill date for that service. No prorating or back billing will be done based on the revised report.

If the customer does not supply the revised reports, the Telephone Company will assume the percentages to be the same as those provided in the last quarterly report. For those cases in which a quarterly report has never been received from the customer, the Telephone Company will assume the percentages to be the same as those provided in the customer's order for service or as developed by the Telephone Company as specified in (2)(a), above.

Issued: June 15, 2012

Effective: June 19, 2012

Amanda Molina Manager of Revenue Requirements 505 Plaza Circle, Suite 200 Orange Park, FL 32073

ACCESS SERVICE

2. <u>General Regulations</u> (Cont'd)

- 2.3 <u>Obligations of the Customer</u> (Cont'd)
 - 2.3.11 Jurisdictional Report and Certification Requirements (Cont'd)
 - (C) Jurisdictional Reports Switched Access (Cont'd)
 - (3) Maintenance of Customer Records
 - (a) The customer shall retain for a minimum of six (6) months call detail records that substantiate the interstate percent provided to the Telephone Company as set forth in (2), above, for Switched Access Services. Such records shall consist of (i) and (ii), below, if applicable.
 - (i) All call detail records such as work papers and/or backup documentation including paper, magnetic tapes or any other form of records for billed customer traffic, call information including call terminating address (i.e., called number), the call duration, all originating and terminating trunk groups or access lines over which the call is routed, and the point at which the call enters the customer's network, and;
 - If the customer has a mechanized system in place that calculated the PIU, then a description of that system and the methodology used to calculate the PIU must be furnished and any other pertinent information (such as but not limited to flowcharts, source code, etc.) relating to such system must also be made available.

Issued: June 15, 2012

Effective: June 19, 2012

Amanda Molina Manager of Revenue Requirements 505 Plaza Circle, Suite 200 Orange Park, FL 32073

TL715 - Access Services Tariff FPSC Scan Verified 7/18/2015 (ii)

ACCESS SERVICE

2. <u>General Regulations</u> (Cont'd)

- 2.3 <u>Obligations of the Customer</u> (Cont'd)
 - 2.3.11 Jurisdictional Report and Certification Requirements (Cont'd)
 - (C) Jurisdictional Reports Switched Access (Cont'd)
 - (4) Disputes Involving Jurisdictional Reports Switched Access
 - (a) If a billing dispute arises or if a regulatory commission questions the projected PIU factor(s) provided by the customer, the Telephone Company may, by written request, require the customer to provide the data the customer used to determine the projected PIU factor(s). This written request will be considered the initiation of the audit. The customer shall supply the data to an independent auditor or the Telephone Company within thirty (30) days of the Telephone Company request. The customer shall keep records of call detail from which the percentage of interstate and intrastate use can be ascertained as set forth in (3), above, and upon request of the Telephone Company make the records available for inspection at an agreed upon location during normal business hours as reasonably necessary for purposes of verification of the percentages. The Telephone Company will audit data from one quarter unless a longer period is requested by the customer and agreed to by the Telephone Company.
 - (b) If the customer does not provide the requested data to the Telephone Company or independent auditor within thirty (30) days of the notice of audit, the customer will be in violation of the tariff and subject to the provisions specified in Section 2.1.8(A), preceding.

Issued: June 15, 2012

Effective: June 19, 2012

Amanda Molina Manager of Revenue Requirements 505 Plaza Circle, Suite 200 Orange Park, FL 32073

- 2. <u>General Regulations</u> (Cont'd)
 - 2.3 <u>Obligations of the Customer</u> (Cont'd)
 - 2.3.11 Jurisdictional Report and Certification Requirements (Cont'd)
 - (C) Jurisdictional Reports Switched Access (Cont'd)
 - (4) <u>Disputes Involving Jurisdictional Reports Switched Access</u> (Cont'd)
 - (c) Audits may be conducted by: (1) the Telephone Company when the customer agrees; (2) an independent auditor under contract to the Telephone Company; (3) a mutually agreed upon independent auditor paid for equally by the customer and the Telephone Company; or (4) an independent auditor selected and paid for by the customer. If the customer selects option (4), where it pays for its own independent audit, the selected auditor must certify that the audit was performed following Federal Communications Commission procedures for measuring interstate traffic as established by Federal Communication Commission Order, and provide the Telephone Company a report with supporting documentation to verify such procedures.
 - (d) Verification audits may be conducted no more frequently than once per year except in extreme circumstances. The Telephone Company and customer will attempt to limit the audit to a reasonable time to effectively complete the audit. The Telephone Company and customer shall respond promptly to requests generated during the audit to ensure timely completion of the audit.

Issued: June 15, 2012

Effective: June 19, 2012

Amanda Molina Manager of Revenue Requirements 505 Plaza Circle, Suite 200 Orange Park, FL 32073

ACCESS SERVICE

2. <u>General Regulations</u> (Cont'd)

- 2.3 Obligations of the Customer (Cont'd)
 - 2.3.11 Jurisdictional Report and Certification Requirements (Cont'd)
 - (C) Jurisdictional Reports Switched Access (Cont'd)
 - (4) <u>Disputes Involving Jurisdictional Reports Switched Access</u> (Cont'd)
 - When a PIU audit is conducted by the Telephone (e) Company or an independent auditor under contract to the Telephone Company, the audit results will be furnished to the customer by Certified U.S. Mail. When a PIU audit is conducted by an independent auditor selected by the customer, the audit results will be furnished to the Telephone Company by Certified U.S. Mail. The Telephone Company will adjust the customer's PIU based upon the audit results. The PIU resulting from the audit shall be applied to the customer's usage for the quarter the audit is completed, the usage for the quarter prior to the completion of the audit, and the usage for the two (2) quarters following the completion of the audit. After that time, the customer may report revised PIU pursuant to (2) (g) or (h), above. If the revised PIU submitted by the customer represents a deviation of 5 percentage points or more from the audited PIU, and that deviation is not due to identifiable reasons, the provisions in (4) (a), above, may be applied.
 - (f) Both credit and debit adjustments will be made to the customer's interstate and intrastate access charges based on the audit results for the specified periods to accurately reflect the interstate and intrastate usage for the customer's account consistent with Section 2.4.1, following.

Issued: June 15, 2012

Effective: June 19, 2012

Amanda Molina Manager of Revenue Requirements 505 Plaza Circle, Suite 200 Orange Park, FL 32073

2. <u>General Regulations</u> (Cont'd)

- 2.3 <u>Obligations of the Customer</u> (Cont'd)
 - 2.3.11 Jurisdictional Report and Certification Requirements (Cont'd)
 - (C) <u>Jurisdictional Reports Switched Access</u> (Cont'd)
 - (4) <u>Disputes Involving Jurisdictional Reports Switched Access</u> (Cont'd)
 - (g) If, as a result of an audit conducted by an independent auditor, a customer is found to have over-stated its PIU(s) by 20 percentage points or more, the Telephone Company shall require reimbursement from the customer for the cost of the audit. Such bill(s) shall be due and paid in immediately available funds within 30 days from receipt and shall carry a late payment penalty as set forth in Section 2.4.1, following, if not paid within the 30 days.

Issued: June 15, 2012

Amanda Molina Manager of Revenue Requirements 505 Plaza Circle, Suite 200 Orange Park, FL 32073

TL715 - Access Services Tariff FPSC Scan Verified 7/18/2015

ACCESS SERVICE

2. <u>General Regulations</u> (Cont'd)

2.3 Obligations of the Customer (Cont'd)

2.3.12 Determination of Intrastate Charges for Mixed Interstate and Intrastate Switched Access Service

When mixed interstate and intrastate Switched Access Service is provided, all charges (i.e., nonrecurring, monthly and/or usage) including optional features charges, will be prorated between interstate and intrastate. The PIU factor(s) provided by the customer or developed by the Telephone Company as set forth in Section 2.3.11(C)(2), preceding, will serve as the basis for prorating the charges unless the Telephone Company is billing according to sufficient call details as set forth in Section 2.3.11(C)(1)(b), preceding. The percentage of a Switched Access Service to be charged as intrastate is applied in the following manner:

(A) Monthly and Nonrecurring Charges

For monthly and nonrecurring chargeable rate elements, multiply the percent intrastate use times the quantity of chargeable elements times the stated tariff rate per element.

(B) <u>Usage Sensitive Charges</u>

For usage sensitive (i.e., access minutes and calls) chargeable rate elements, multiply the percent intrastate use times actual use times the stated tariff rate.

Issued: June 15, 2012

Effective: June 19, 2012

Amanda Molina Manager of Revenue Requirements 505 Plaza Circle, Suite 200 Orange Park, FL 32073

2. <u>General Regulations</u> (Cont'd)

2.4 Payment Arrangements and Credit Allowances

2.4.1 Payment of Rates, Charges and Deposits

(A) <u>Deposits</u>

The Telephone Company will only require a customer that has a proven history of late payments to the Telephone Company or that does not have established credit to make a deposit as a guarantee of the payment of rates and charges. Such deposit may be required prior to establishing a service or at any time after the provision of a service to the customer. For purposes of this section, a proven history of late payments is defined as two (2) or more occasions within the preceding twelve (12) months in which payment for undisputed charges was not received within three (3) business days following the payment due date. The Telephone Company will provide notice by Certified Mail or Overnight Delivery to the person designated by the customer to receive such notice of the requirement to pay a deposit. The customer will be required to make payment of such deposit prior to the provision of service in those cases where the customer has not established credit with the Telephone Company, or otherwise within fifteen (15) business days of such notice. Such notice period will start the day after the notice is sent by Certified Mail or Overnight Delivery.

No such deposit will be required of a customer which is a successor of a company which has established credit and has no history of late payments to the Telephone Company. For new service(s) being established, such deposit will not exceed the estimated rates and charges for a two-month period. For existing service(s), such deposit will not exceed the actual rates and charges for a two-month period associated with each individual bill that met the criteria for late payments above. The fact that a deposit has been made in no way relieves the customer from complying with the Telephone Company's regulations as to the prompt payment of bills. At such time as the provision of the service to the customer is terminated, the amount of the deposit will be credited to the customer's account and any credit balance which may remain will be refunded.

Issued: June 15, 2012

Amanda Molina Manager of Revenue Requirements 505 Plaza Circle, Suite 200 Orange Park, FL 32073

TL715 - Access Services Tariff FPSC Scan Verified 7/18/2015

2. <u>General Regulations</u> (Cont'd)

- 2.4 <u>Payment Arrangements and Credit Allowances</u> (Cont'd)
 - 2.4.1 Payment of Rates, Charges and Deposits (Cont'd)
 - (A) <u>Deposits</u> (Cont'd)

Such a deposit will be refunded or credited to the account when the customer has established credit or, in any event, after the customer has established a one-year prompt payment record at any time prior to the termination of the provision of the service to the customer. In case of a cash deposit, for the period the deposit is held by the Telephone Company, the customer will receive interest at the same percentage rate as set forth in (C)(2)(a) or (C)(2)(b) following whichever is lower. The rate will be compounded daily for the number of days from the date the customer's deposit is received by the Company to and including the date such deposit is credited to the Customer. Should a deposit be credited to the customer's account, as indicated above, no interest will accrue on the deposit from the date such deposit is credited to the Customer's account.

(B) <u>Bill Dates</u>

The Telephone Company shall bill on a current basis all charges incurred by and credits due to the customer under this tariff attributable to services established or discontinued during the preceding billing period. In addition, the Telephone Company shall bill in advance charges for all services to be provided during the ensuing billing period except for charges associated with service usage and for the Federal Government which will be billed in arrears. The bill day (i.e., the billing date of a bill for a customer for service under this tariff), the period of service each bill covers, and the payment date will be as follows:

(1) Access Services Billed to End Users

For Access Services billed to End Users, the Telephone Company will establish a bill day each month for each end user account or advise the customer in writing of an alternate billing schedule. Alternate billing schedules shall not be established on less than 60 days notice or initiated by the Telephone Company more than twice in any consecutive 12 month period.

Issued: June 15, 2012

Effective: June 19, 2012

Amanda Molina Manager of Revenue Requirements 505 Plaza Circle, Suite 200 Orange Park, FL 32073

ACCESS SERVICE

2. <u>General Regulations</u> (Cont'd)

- 2.4 Payment Arrangements and Credit Allowances (Cont'd)
 - 2.4.1 Payment of Rates, Charges and Deposits (Cont'd)
 - (B) <u>Bill Dates</u> (Cont'd)
 - (1) <u>Access Services Billed to End Users</u> (Cont'd)

The bill will cover nonusage sensitive service charges for the ensuing billing period for which the bill is rendered, any known unbilled nonusage sensitive charges for prior periods and unbilled usage charges for the period after the last bill day through the current bill day. Any known unbilled usage charges for prior periods and any known unbilled adjustments will be applied to this bill. Such bills are due when rendered as set forth in the Telephone Company Local Exchange Tariff.

(2) Access Services Billed to Customers Other Than End Users

For Access Services billed to customers other than End Users, the Telephone Company will establish a bill day each month for each customer account or advise the customer in writing of an alternate billing schedule. Alternate billing schedules shall not be established on less than 60 days notice or initiated by the Telephone Company more than twice in any consecutive 12 month period.

The bill will cover non-usage sensitive service charges for the ensuing billing period for which the bill is rendered, any known unbilled non-usage sensitive charges for prior periods and unbilled usage charges for the period after the last bill day through the current bill day. Any known unbilled usage charges for prior periods and any known unbilled adjustments will be applied to this bill. Payment for such bills is due in immediately available funds by the payment date, as set forth in (C), following.

Issued: June 15, 2012

Amanda Molina Manager of Revenue Requirements 505 Plaza Circle, Suite 200 Orange Park, FL 32073

TL715 - Access Services Tariff FPSC Scan Verified 7/18/2015

ACCESS SERVICE

2. <u>General Regulations</u> (Cont'd)

- 2.4 Payment Arrangements and Credit Allowances (Cont'd)
 - 2.4.1 Payment of Rates, Charges and Deposits (Cont'd)
 - (C) <u>Payment Dates</u>
 - (1) All bills dated as set forth in (B), preceding, for service provided to the customer by the Telephone Company, are due 31 days (payment date) after the bill day or by the next bill date (i.e., same date in the following month as the bill date), whichever is the shortest interval, except as provided herein, and are payable in immediately available funds. If the customer does not receive a bill at least 20 days prior to the 31 day payment due date, then the bill shall be considered delayed. When the bill has been delayed, upon request of the customer the due date will be extended by the number of days the bill was delayed. Such request of the customer must be accompanied with proof of late bill receipt.

If such payment date would cause payment to be due on a Saturday, Sunday or Legal Holiday, payment for such bills will be due from the customer as follows:

- If the payment date falls on a Sunday or on a Legal Holiday which is observed on a Monday, the payment date shall be the first non-Holiday day following such Sunday or Legal Holiday.
- If the payment date falls on a Saturday or on a Legal Holiday which is observed on Tuesday, Wednesday, Thursday or Friday, the payment date shall be the last non-Holiday day preceding such Saturday or Legal Holiday.

(2) If any portion of the payment is received by the Company after the payment due date as set forth preceding, or if any portion of the payment is received by the Company in funds which are not immediately available to the Company, then a late payment penalty may be due to the Company. The late payment penalty shall be the portion of the payment not received by the payment due date times a late factor. The late factor shall be the lessor of:

Issued: June 15, 2012

Amanda Molina Manager of Revenue Requirements 505 Plaza Circle, Suite 200 Orange Park, FL 32073

TL715 - Access Services Tariff FPSC Scan Verified 7/18/2015

2. <u>General Regulations</u> (Cont'd)

- 2.4 <u>Payment Arrangements and Credit Allowances</u> (Cont'd)
 - 2.4.1 <u>Payment of Rates, Charges and Deposits</u> (Cont'd)
 - (C) <u>Payment Dates</u> (Cont'd)
 - (2) (Cont'd)
 - (a) The highest interest rate (in decimal value) which may be levied by law for commercial transactions, compounded daily for the number of days from the payment due date to and including the date that the customer actually makes the payment to the Company, or
 - (b) .000590 per day, compounded daily for the number of days from the payment due date to and including the date that the customer actually makes the payment to the Company.

(D) <u>Billing Disputes</u>

- (1) A good faith dispute requires the customer to provide a written claim to the Telephone Company. Instructions for submitting a dispute can be obtained by calling the billing inquiry number shown on the customer's bill, or, when available, by accessing such information on the Telephone Company's website also shown on the customer's bill. Such claim must identify in detail the basis for the dispute, and if the customer withholds the disputed amounts, it must identify the account number under which the bill has been rendered, the date of the bill, and the specific items on the bill being disputed to permit the Telephone Company to investigate the merits of the dispute.
- (2) The date of the dispute shall be the date on which the customer furnishes the Telephone Company the account information required in (D)(1), above.

Issued: June 15, 2012

Effective: June 19, 2012

Amanda Molina Manager of Revenue Requirements 505 Plaza Circle, Suite 200 Orange Park, FL 32073

2. <u>General Regulations</u> (Cont'd)

- 2.4 Payment Arrangements and Credit Allowances (Cont'd)
 - 2.4.1 <u>Payment of Rates, Charges and Deposits</u> (Cont'd)
 - (D) <u>Billing Disputes</u> (Cont'd)
 - (3) The date of resolution is the date the Telephone Company completes its investigation, provides written notice to the customer regarding the disposition of the claim, i.e., resolved in favor of the customer or resolved in favor of the Telephone Company, and credits the customer's account, if applicable.
 - (4) If the dispute is submitted on or before the payment due date or within 90 days after the payment due date and the disputed amount is paid prior to resolution of the dispute, any interest credits due the customer upon resolution of the dispute shall be calculated from the date of the overpayment to the resolution date. If the dispute is submitted more than 90 days after the payment due date and the disputed amount is paid prior to the resolution of the disputer, any interest credits due the customer upon resolution of the dispute shall be calculated from the dispute date or the date the payment is made, whichever occurs later, to the resolution date. The Company will resolve the dispute and assess interest credits or late payment penalties to the customer as follows

If the dispute is resolved in favor of the Company and customer has paid the disputed amount on or before the payment due date, no credits or late payment penalties will apply to the disputed amount.

If the dispute is resolved in favor of the Company and the customer has withheld the disputed amount, any payments withheld pending settlement of the dispute shall be subject to the late payment penalty as set forth in (C)(2) preceding.

Issued: June 15, 2012

Effective: June 19, 2012

Amanda Molina Manager of Revenue Requirements 505 Plaza Circle, Suite 200 Orange Park, FL 32073

ACCESS SERVICE

2. <u>General Regulations</u> (Cont'd)

- 2.4 <u>Payment Arrangements and Credit Allowances</u> (Cont'd)
 - 2.4.1 <u>Payment of Rates, Charges and Deposits</u> (Cont'd)
 - (E) <u>Proration of Charges</u>

Adjustments for the quantities of services established or discontinued in any billing period beyond the minimum period set forth for services in other sections of this tariff will be prorated to the number of days based on a 30 day month. The Telephone Company will, upon request, furnish within 30 days of a request and at no charge to the customer such detailed information as may reasonably be required for verification of any bill.

(F) Rounding of Charges

When a rate as set forth in this tariff is shown to more than two decimal places, the charges will be determined using the rate shown. The resulting amount will then be rounded to the nearest penny (i.e., rounded to two decimal places).

2.4.2 <u>Minimum Periods</u>

The minimum period for which services are provided and for which rates and charges are applicable is one month except for the following, or as otherwise specified:

- Switched Access usage rated services
- Directory Assistance usage rated services
- Switched Access High Capacity DS3 Entrance Facility and Direct Trunked Transport
- Special Access Part-time Video
- Special Access Program Audio
- Special Access High Capacity Service

The minimum period for which service is provided and for which rates and charges are applicable for a Specialized Service or Arrangement provided on an Individual Case Basis (ICB) as set forth in Section 12, following, is one month unless a different minimum period is established with the individual case filing.

Issued: June 15, 2012

Effective: June 19, 2012

Amanda Molina Manager of Revenue Requirements 505 Plaza Circle, Suite 200 Orange Park, FL 32073

2. <u>General Regulations</u> (Cont'd)

- 2.4 <u>Payment Arrangements and Credit Allowances</u> (Cont'd)
 - 2.4.2 <u>Minimum Periods</u> (Cont'd)

When a service is discontinued prior to the expiration of the minimum period, charges are applicable, whether the service is used or not, as follows:

- (A) When a service with a one month minimum period is discontinued prior to the expiration of the minimum period, a one month charge will apply at the rate level in effect at the time service is discontinued.
- (B) When a service with a minimum period greater than one month is discontinued prior to the expiration of the minimum period, the applicable charge will be the lesser of (1) the Telephone Company's total non-recoverable costs less the net salvage value for the discontinued service or (2) the total monthly charges, at the rate level in effect at the time service is discontinued, for the remainder of the minimum period.

2.4.3 Cancellation of an Order for Service

Provisions for the cancellation of an order for service are set forth in other applicable sections of this tariff.

Issued: June 15, 2012

Effective: June 19, 2012

Amanda Molina Manager of Revenue Requirements 505 Plaza Circle, Suite 200 Orange Park, FL 32073

ACCESS SERVICE

2. <u>General Regulations</u> (Cont'd)

2.4 <u>Payment Arrangements and Credit Allowances</u> (Cont'd)

2.4.4 <u>Credit Allowance for Service Interruptions</u>

(A) <u>General</u>

A service is interrupted when it becomes unusable to the customer because of a failure of a facility component used to furnish service under this tariff or in the event that the protective controls applied by the Telephone Company result in the complete loss of service by the customer as set forth in Section 6.2.1, following. An interruption period starts when an inoperative service is reported to the Telephone Company, and ends when the service is operative.

(B) When a Credit Allowance Applies

In case of an interruption to any service, allowance for the period of interruption, if not due to the negligence of the customer, shall be provided.

For the following services, any period during which the error performance is below that specified for the service will be considered as an interruption:

- Digital Data (DA1 through DA6)
- High Capacity (DS1)

Issued: June 15, 2012

Effective: June 19, 2012

Amanda Molina Manager of Revenue Requirements 505 Plaza Circle, Suite 200 Orange Park, FL 32073

2. <u>General Regulations</u> (Cont'd)

- 2.4 <u>Payment Arrangements and Credit Allowances</u> (Cont'd)
 - 2.4.4 <u>Credit Allowance for Service Interruptions</u> (Cont'd)
 - (B) <u>When a Credit Allowance Applies</u> (Cont'd)

Service interruptions for Specialized Service or Arrangements provided under Section 12, following, shall be administered in the same manner as those set forth in this section unless other regulations are specified with the individual case filing.

Credit allowances are computed as follows:

(1) <u>Special Access Service other than Program Audio and Video and</u> flat rated Switched Access Service rate elements

For Special Access Services other than Program Audio and Video Services and for flat rated Switched Access Service rate elements (i.e., Entrance Facility, Direct Trunked Transport, and Multiplexing), no credit shall be allowed for an interruption of less than 30 minutes. The customer shall be credited for an interruption of 30 minutes or more at the rate of 1/1440 of the monthly charges for the facility or service for each period of 30 minutes or major fraction thereof that the interruption continues.

The monthly charges used to determine the credit shall be as follows:

(a) <u>Two-point Services</u>

For two-point services, the monthly charge shall be the total of all the monthly rate element charges associated with the service (i.e., two channel terminations, channel mileage and optional features and functions).

(b) <u>Multipoint Services</u>

For multipoint services, the monthly charges shall be the total of all the monthly rate element charges associated with that portion of the service that is inoperative (i.e., a channel termination per customer designated premises, channel mileage and optional features and functions).

Issued: June 15, 2012

Effective: June 19, 2012

Amanda Molina Manager of Revenue Requirements 505 Plaza Circle, Suite 200 Orange Park, FL 32073

2. <u>General Regulations</u> (Cont'd)

- 2.4 <u>Payment Arrangements and Credit Allowances</u> (Cont'd)
 - 2.4.4 <u>Credit Allowance for Service Interruptions</u> (Cont'd)
 - (B) <u>When a Credit Allowance Applies</u> (Cont'd)
 - (1) Special Access Service other than Program Audio and Video and flat rated Switched Access Service rate elements (Cont'd)

(c) Multiplexed Services

For multiplexed services, the monthly charge shall be the total of all the monthly rate element charges associated with that portion of the service that is inoperative. When the facility which is multiplexed or the multiplexer itself is inoperative, the monthly charge shall be the total of all the monthly rate element charges associated with the service to the hub and any individual services from the hub. For Special Access, those charges include Channel Termination, Channel Mileage, and optional features and functions. For Switched Access, those charges include Entrance Facility, Direct Trunked Transport, and Multiplexing

When the service which rides a channel of the multiplexed facility is inoperative, the monthly charge shall be the total of all the monthly rate element charges associated with that portion of the service from the hub to a customer premises, Telephone Company central office, or WATS office.

(d) Flat rated Switched Access Service rate elements

For flat rated Switched Access Service rate elements (i.e., Entrance Facility, Direct Trunked Transport, and Multiplexing), no credit shall be allowed for an interruption of less than 30 minutes. The customer shall be credited for an interruption of 30 minutes or more at the rate of 1/1440 of the monthly charges for the facility or service for each period of 30 minutes or major fraction thereof that the interruption continues.

Issued: June 15, 2012

Effective: June 19, 2012

Amanda Molina Manager of Revenue Requirements 505 Plaza Circle, Suite 200 Orange Park, FL 32073

ACCESS SERVICE

2. <u>General Regulations</u> (Cont'd)

- 2.4 <u>Payment Arrangements and Credit Allowances</u> (Cont'd)
 - 2.4.4 <u>Credit Allowance for Service Interruptions</u> (Cont'd)
 - (B) <u>When a Credit Allowance Applies</u> (Cont'd)
 - (2) <u>Program Audio and Video Special Access Services</u>

For Program Audio and Video Special Access Services, no credit shall be allowed for an interruption of less than 30 seconds. The customer shall be credited for an interruption of 30 seconds or more as follows:

- (a) For two-point services, when monthly rates are applicable, the credit shall be at the rate of 1/8640 of the monthly charges for the service for each period of 5 minutes or fraction thereof that the interruption continues.
- (b) For two-point services, when daily rates are applicable, the credit shall be at the rate of 1/288 of the daily charges for the service for each period of 5 minutes or fraction thereof that the interruption continues.
- (c) For multipoint services, when monthly rates are applicable, the credit shall be at the rate of 1/8640 of the monthly charges for each channel termination, channel mileage and optional features and functions that are inoperative for each period of 5 minutes or fraction thereof that the interruption continues.
- (d) For multipoint services, when daily rates are applicable, the credit shall be at the daily rate of 1/288 of the daily charges for channel termination, channel mileage and optional features and functions that are inoperative for each period of 5 minutes or fraction thereof that the interruption continues.

Issued: June 15, 2012

Effective: June 19, 2012

Amanda Molina Manager of Revenue Requirements 505 Plaza Circle, Suite 200 Orange Park, FL 32073

- 2. <u>General Regulations</u> (Cont'd)
 - 2.4 <u>Payment Arrangements and Credit Allowances</u> (Cont'd)
 - 2.4.4 Credit Allowance for Service Interruptions (Cont'd)
 - (B) <u>When a Credit Allowance Applies</u> (Cont'd)
 - (2) <u>Program Audio and Video Special Access Services</u> (Cont'd)
 - (e) For multipoint services, the credit for the monthly or daily charges includes the charges for the distribution amplifier only when the distribution amplifier is inoperative.
 - (f) When two or more interruptions occur during a period of 5 consecutive minutes, such multiple interruptions shall associated with that portion of the service from the hub to a customer premises, Telephone Company central office, or WATS office.
 - (3) <u>Switched Access and Directory Assistance Service Usage Rated</u> <u>Elements</u>

For Switched Access Service and Directory Assistance Service usage rated elements, no credit shall be allowed for an interruption of less than 24 hours. The customer shall be credited for an interruption of 24 hours or more at the rate of 1/30 of any applicable monthly rate for each period of 24 hours or major fraction thereof that the interruption continues.

(4) Credit Allowances Cannot Exceed Monthly Rate

The credit allowance(s) for an interruption or for a series of interruptions shall not exceed any monthly rate for the service interrupted in any one monthly billing period.

Issued: June 15, 2012

Effective: June 19, 2012

Amanda Molina Manager of Revenue Requirements 505 Plaza Circle, Suite 200 Orange Park, FL 32073

- 2. <u>General Regulations</u> (Cont'd)
 - 2.4 <u>Payment Arrangements and Credit Allowances</u> (Cont'd)
 - 2.4.4 <u>Credit Allowance for Service Interruptions</u> (Cont'd)
 - (C) When A Credit Allowance Does Not Apply

No credit allowance will be made for:

- (1) Interruptions caused by the negligence of the customer.
- (2) Interruptions of a service due to the failure of equipment or systems provided by the customer or others.
- (3) Interruptions of a service during any period in which the Telephone Company is not afforded access to the premises where the service is terminated.
- (4) Interruptions of a service when the customer has released that service to the Telephone Company for maintenance purposes, to make rearrangements, or for the implementation of an order for a change in the service during the time that was negotiated with the customer prior to the release of that service. Thereafter, a credit allowance as set forth in (B) preceding applies.
- (5) Periods when the customer elects not to release service for testing and/or repair and continues to use it on an impaired basis.
- (6) An interruption or a group of interruptions, resulting from a common cause, that would result in credit in an amount less than one dollar.
- (D) Use of an Alternative Service Provided by the Telephone Company

Should the customer elect to use an alternative service provided by the Telephone Company during the period that a service is interrupted, the customer must pay the tariffed rates and charges for the alternative service used.

Issued: June 15, 2012

Effective: June 19, 2012

Amanda Molina Manager of Revenue Requirements 505 Plaza Circle, Suite 200 Orange Park, FL 32073

ACCESS SERVICE

2. <u>General Regulations</u> (Cont'd)

- 2.4 <u>Payment Arrangements and Credit Allowances</u> (Cont'd)
 - 2.4.4 <u>Credit Allowance for Service Interruptions</u> (Cont'd)
 - (E) <u>Temporary Surrender of a Service</u>

In certain instances, the customer may be requested by the Telephone Company to surrender a service for purposes other than maintenance, testing or activity relating to a service order. If the customer consents, a credit allowance will be granted. The credit allowance will be 1/1440 of the monthly rate for each period of 30 minutes or fraction thereof that the service is surrendered. In no case will the credit allowance exceed the monthly rate for the service surrendered in any one monthly billing period.

2.4.5 Reestablishment of Service Following Fire, Flood or Other Occurrence

(A) Nonrecurring Charges Do Not Apply

Nonrecurring charges do not apply for the reestablishment of service following a fire, flood or other occurrence attributed to an Act of God provided that:

- (1) The service is of the same type as was provided prior to the fire, flood or other occurrence.
- (2) The service is for the same customer.
- (3) The service is at the same location on the same premises.
- (4) The reestablishment of service begins within 60 days after Telephone Company service is available. (The 60 day period may be extended a reasonable period if the renovation of the original location on the premises affected is not practical within the allotted time period.)

(B) Nonrecurring Charges Apply

Nonrecurring charges apply for establishing service at a different location on the same premises or at a different premises pending reestablishment of service at the original location.

Issued: June 15, 2012

Effective: June 19, 2012

Amanda Molina Manager of Revenue Requirements 505 Plaza Circle, Suite 200 Orange Park, FL 32073

ACCESS SERVICE

2. <u>General Regulations</u> (Cont'd)

2.4 <u>Payment Arrangements and Credit Allowances</u> (Cont'd)

2.4.6 <u>Title or Ownership Rights</u>

The payment of rates and charges by customers for the services offered under the provisions of this tariff does not assign, confer or transfer title or ownership rights to proposals or facilities developed or utilized, respectively, by the Telephone Company in the provision of such services.

2.4.7 Access Services Provided By More Than One Telephone Company

When an Access Service is provided by more than one telephone company, the telephone companies involved will mutually agree upon one of the billing methods as set forth in (B) (1) and (2) following based on the service being provided. The telephone companies will notify the customer in writing of the billing method being used. The customer will place the order for the service as set forth in Section 5.3, following, dependent upon the billing method.

(A) Non Meet Point Billing/Feature Group A

Non Meet Point Billing under a Revenue Sharing Agreement is the generally accepted billing method for Feature Group A Switched Access Service. At the agreement of the participating telephone companies, Meet Point Billing may apply to jointly provided Feature Group A services as set forth in (B) following.

(1) <u>Single Company Billing/Revenue Sharing</u>

All telephone companies jointly providing Feature Group A service will receive an order or a copy of the order, from the customer, as specified in Section 5.3.1(A), following. The telephone company that provides the dial tone will arrange to provide the service, determine the applicable charges and bill the customer for the entire service in accordance with its Access Services tariff as provided for under a Feature Group A Revenue Sharing Agreement.

Issued: June 15, 2012

Effective: June 19, 2012

Amanda Molina Manager of Revenue Requirements 505 Plaza Circle, Suite 200 Orange Park, FL 32073

2. <u>General Regulations</u> (Cont'd)

2.4 <u>Payment Arrangements and Credit Allowances</u> (Cont'd)

2.4.7 Access Services Provided By More Than One Telephone Company (Cont'd)

(B) <u>Meet Point Billing</u>

Meet Point Billing is required when an access service is provided by multiple telephone companies for Feature Groups B, C, and D Switched Access Services and Special Access. It is optional for Feature Group A Switched Access Service.

Each telephone company jointly providing the access service will receive an order or a copy of the order from the customer as specified in Section 5.3.2, following, and arrange to provide the service.

For usage rated access services, the access minutes of use will generally be determined by the recording company. Where the recording company is not the Bill Rendering Company, the recording company will provide detailed usage records to the Bill Rendering Company to develop the access minutes.

The Bill Rendering Company in a single bill arrangement for Feature Groups B, C, and D Switched Access Services, is normally the end user's end office, and for WATS usage the Bill Rendering Company is normally the WATS Serving Office. The name of the Bill Rendering Company will be included in the meet point billing notification provided to the customer by all the telephone companies on all meet point billed services.

The non Bill Rendering Company(s) is any telephone company(s) in whose territory a segment of the Local Transport or Channel Mileage is provided and/or where the customer's Point of Termination is located.

There are two Meet Point Billing Options -- Single Bill and Multiple Bill. These billing options are explained in (1) and (2) following. The Single Bill option is the preferred method. However, when a single bill option can not be agreed to by all telephone companies providing service, the multiple bill option is the default.

Issued: June 15, 2012

Effective: June 19, 2012

Amanda Molina Manager of Revenue Requirements 505 Plaza Circle, Suite 200 Orange Park, FL 32073

ACCESS SERVICE

2. <u>General Regulations</u> (Cont'd)

2.4 <u>Payment Arrangements and Credit Allowances</u> (Cont'd)

2.4.7 Access Services Provided By More Than One Telephone Company (Cont'd)

(B) <u>Meet Point Billing</u> (Cont'd)

Each telephone company must provide meet point billing notification to the customer, in writing, when new service is ordered or thirty days prior to changing an existing meet point arrangement. The notification should include the following:

- the Meet Point Billing Option that will be used,
- the telephone company(s) that will render the bill(s)
- the telephone company(s) to whom payment(s) should be remitted, and
- the telephone company(s) that will provide the bill inquiry function.

A telephone company that renders a meet point bill, the Bill Rendering Company, will render the bill in accordance with the industry standards as described in the Multiple Exchange Carrier Access Billing (MECAB) Guidelines and the Multiple Exchange Carrier Ordering and Design (MECOD) Guidelines. The bill will include cross reference(s) to the other telephone company(s) providing service and common circuit identifiers. Should a billing dispute arise, the terms and conditions of the Bill Rendering Company will apply.

Issued: June 15, 2012

Effective: June 19, 2012

Amanda Molina Manager of Revenue Requirements 505 Plaza Circle, Suite 200 Orange Park, FL 32073

2. <u>General Regulations</u> (Cont'd)

- 2.4 <u>Payment Arrangements and Credit Allowances</u> (Cont'd)
 - 2.4.7 Access Services Provided By More Than One Telephone Company (Cont'd)
 - (B) <u>Meet Point Billing</u> (Cont'd)
 - (1) Single Bill Option

The Single Bill option allows the customer to receive one bill for access services that are provided by more than one company. The single bill option provides the following two billing alternatives:

- Single Bill/Multiple Tariff, and
- Single Bill/Single Tariff

These options are described following in (a), and (b) respectively.

(a) <u>Single Bill/Multiple Tariff</u>

The single bill/multiple tariff bill is prepared by the Bill Rendering Company but reflects all rates and charges for each connecting company's part of the service based on each company's access tariff.

The Bill Rendering Company will:

- determine and include all recurring and nonrecurring rates and charges for each involved telephone company;
- identify each involved telephone company's rates and charges separately on the bill;
- forward the bill to the customer and provide a copy of the bill or other substantiation of the charges to the connecting telephone companies; and

Issued: June 15, 2012

Effective: June 19, 2012

Amanda Molina Manager of Revenue Requirements 505 Plaza Circle, Suite 200 Orange Park, FL 32073

ACCESS SERVICE

- 2. <u>General Regulations</u> (Cont'd)
 - 2.4 <u>Payment Arrangements and Credit Allowances (Cont'd)</u>
 - 2.4.7 Access Services Provided By More Than One Telephone Company (Cont'd)
 - (B) <u>Meet Point Billing</u> (Cont'd)
 - (1) <u>Single Bill Option</u> (Cont'd)
 - (a) <u>Single Bill/Multiple Tariff</u> (Cont'd)
 - advise the customer how to remit the payment, either directly to each telephone company involved in the provision of this meet point billed service, or, as a single payment made to the Bill Rendering Company. If payments are to be sent directly to the Bill Rendering Company, the non Bill Rendering Company(s) will provide the customer with written authorization for the payment arrangement.

(b) <u>Single Bill/Single Tariff</u>

The single bill/single tariff bill provides a meet point bill that is billed completely at the Bill Rendering Company's tariff rates and regulations.

The Bill Rendering Company will:

- determine and include on the access bill all usage data and all other recurring and nonrecurring rates and charges per its access tariff; and
- forward the bill to the customer.

The customer will remit the payment to the Bill Rendering Company.

Issued: June 15, 2012

Effective: June 19, 2012

Amanda Molina Manager of Revenue Requirements 505 Plaza Circle, Suite 200 Orange Park, FL 32073

2. <u>General Regulations</u> (Cont'd)

- 2.4 <u>Payment Arrangements and Credit Allowances</u> (Cont'd)
 - 2.4.7 Access Services Provided By More Than One Telephone Company (Cont'd)
 - (B) <u>Meet Point Billing</u> (Cont'd)
 - (2) <u>Multiple Bill Option</u>

Under the Multiple Bill Option, each company providing the access service will render an access bill to the customer for its portion of the service based on its access tariff rates and regulations. For switched access Multiple bills the end office company is generally the Initial Billing Company (IBC). The IBC is the company that calculates the access minutes to be billed to the customer and provides this data to each connecting company providing service, i.e., the Subsequent Billing Company(s) (SBC). Each company, IBC and SBC, will:

- prepare its own bill;
- determine its charge(s) for Local Transport and/or Channel Mileage as set forth in (3) following;
- determine and include all recurring and nonrecurring rates and charges of its access tariff;
- reflect its Billing Account Reference (BAR) and all connecting company Billing Account Cross Reference (BACR) code(s); and
- forward its bill to the customer.

The customer will remit payment directly to each Bill Rendering Company.

Issued: June 15, 2012

Effective: June 19, 2012

Amanda Molina Manager of Revenue Requirements 505 Plaza Circle, Suite 200 Orange Park, FL 32073

- 2. <u>General Regulations</u> (Cont'd)
 - 2.4 <u>Payment Arrangements and Credit Allowances</u> (Cont'd)
 - 2.4.7 Access Services Provided By More Than One Telephone Company (Cont'd)
 - (B) <u>Meet Point Billing</u> (Cont'd)
 - (3) Determination of Meet Point Billed Local Transport and Channel Mileage Charges

Each telephone company's portion of the Local Transport and Channel Mileage will be developed as follows:

- (a) Determine the appropriate Local Transport or Channel Mileage by computing the number of airline miles between the telephone company premises (end office, access tandem or serving wire centers for Switched Access or serving wire centers for Special Access) using the V&H method set forth respectively in Sections 6.4.6 and 7.2.5, following.
- (b) Determine the billing percentage (BP), as set forth in National Exchange Carrier Association, Inc. Tariff F.C.C. No. 4, which represents the portion of the service provided by each telephone company.
- (c) For Feature Groups A, B, C, and D Tandem Switched Transport:
 - multiply the number of originating and terminating access minutes of use routed over the facility times the number of airline miles, as set forth in (a) preceding, times the BP for each telephone company, as set forth in (b) preceding, times the Tandem Switched Facility rate; and
 - multiply the Tandem Switched Termination rate times the number of originating and terminating access minutes routed over the facility.

Issued: June 15, 2012

Effective: June 19, 2012

Amanda Molina Manager of Revenue Requirements 505 Plaza Circle, Suite 200 Orange Park, FL 32073

- 2. <u>General Regulations</u> (Cont'd)
 - 2.4 Payment Arrangements and Credit Allowances (Cont'd)
 - 2.4.7 Access Services Provided By More Than One Telephone Company (Cont'd)
 - (B) <u>Meet Point Billing</u> (Cont'd)
 - (3) <u>Determination of Meet Point Billed Local Transport and Channel</u> <u>Mileage Charges</u> (Cont'd)
 - (c) (Cont'd)
 - When a tandem office is located within the operating territory of the Telephone Company, multiply the Tandem Switching rate times the number of originating and terminating access minutes that are switched at the tandem.

The Tandem Switched Termination rate is applied as set forth in Section 6.1.3(A), following. The Switched Access Nonrecurring Charges are applied as set forth in Section 6.4.1(B), following. (Note: The BP is not applied to either the Switched Access Tandem Switched Termination rate or any Nonrecurring Charge.)

- (d) For Feature Groups A, B, C, and D Direct Trunked Transport:
 - multiply the number of airline miles, as set forth in
 (a) preceding, times the BP for each telephone
 company, as set forth in (b) preceding, times the
 Direct Trunked Facility rate.
 - The Direct Trunked Termination rate is applied as set forth in Section 6.1.3(A), following. The Switched Access Nonrecurring Charges are applied as set forth in Section 6.4.1(B), following. (Note: The BP is not applied to either the Switched Access Direct Trunked Termination rate or any Nonrecurring Charge.)

Issued: June 15, 2012

Effective: June 19, 2012

Amanda Molina Manager of Revenue Requirements 505 Plaza Circle, Suite 200 Orange Park, FL 32073

ACCESS SERVICE

- 2. <u>General Regulations</u> (Cont'd)
 - 2.4 <u>Payment Arrangements and Credit Allowances</u> (Cont'd)
 - 2.4.7 Access Services Provided By More Than One Telephone Company (Cont'd)
 - (B) <u>Meet Point Billing</u> (Cont'd)
 - (3) <u>Determination of Meet Point Billed Local Transport and Channel</u> <u>Mileage Charges</u> (Cont'd)
 - (e) For Feature Groups A, B, C, and D:
 - When the Entrance Facility and/or Multiplexing equipment is located within the operating territory of the Telephone Company, the Entrance Facility and/or Multiplexing charge will apply.
 - The Billing Percentage (BP) is not applicable to the Entrance Facility and Multiplexer charges.
 - (f) For Special Access, multiply the number of airline miles, as set forth in (a) preceding, times the BP for each telephone company, as set forth in (b) preceding, times the Channel Mileage Facility rate and add the Channel Mileage Termination rate.

The Special Access Channel Mileage Termination rate and nonrecurring charges are applied as set forth in Sections 7.2.1(B)(2) and 7.2.2(C), following. (Note: The BP is not applied to either the Channel Mileage Termination rate or any Nonrecurring Charge.)

(g) For Directory Assistance Service, multiply the Directory Transport rate times the number of directory assistance calls times the BP for each Telephone Company, as set forth in (b) preceding.

> The Directory Assistance Nonrecurring charge is applied as set forth in Section 9.4.1(B), following. (Note: The BP is not applied to any Nonrecurring Charge.)

Issued: June 15, 2012

Effective: June 19, 2012

Amanda Molina Manager of Revenue Requirements 505 Plaza Circle, Suite 200 Orange Park, FL 32073

ACCESS SERVICE

2. <u>General Regulations</u> (Cont'd)

- 2.4 Payment Arrangements and Credit Allowances (Cont'd)
 - 2.4.7 Access Services Provided By More Than One Telephone Company (Cont'd)
 - (B) <u>Meet Point Billing</u> (Cont'd)
 - (3) Determination of Meet Point Billed Local Transport and Channel Mileage Charges (Cont'd)
 - (h) When three or more telephone companies are involved in providing an Access Service, the intermediate telephone company(s) will determine the charges as set forth in (c) through (g), preceding. Additionally, when a segment of the Tandem Switched Facility, Direct Trunked Facility or Channel Mileage Facility is measured to the intermediate office(s), the Tandem Switched Termination, Direct Trunked Termination or Channel Mileage Termination rates are also applied at the intermediate telephone company(s) office(s).

Issued: June 15, 2012

Amanda Molina Manager of Revenue Requirements 505 Plaza Circle, Suite 200 Orange Park, FL 32073

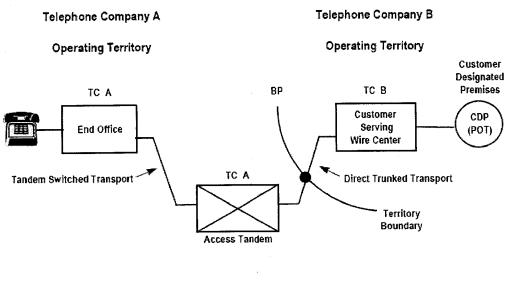
TL715 - Access Services Tariff FPSC Scan Verified 7/18/2015

2. <u>General Regulations</u> (Cont'd)

- 2.4 Payment Arrangements and Credit Allowances (Cont'd)
 - 2.4.7 Access Services Provided By More Than One Telephone Company (Cont'd)
 - (B) <u>Meet Point Billing</u> (Cont'd)
 - (3) <u>Determination of Meet Point Billed Local Transport and Channel</u> <u>Mileage Charges</u> (Cont'd)
 - (i) <u>Example 1 Switched Access</u>

Layout

- Feature Group D Switched Access is ordered to End Office.
- End Office and Access Tandem are in the operating territory of Telephone Company A (TC-A)
- Customer Designated Premises is in the operating territory of Telephone Company B (TC-B)



BP = Billing Percentage

Issued: June 15, 2012

Effective: June 19, 2012

Amanda Molina Manager of Revenue Requirements 505 Plaza Circle, Suite 200 Orange Park, FL 32073

- 2. <u>General Regulations</u> (Cont'd)
 - 2.4 <u>Payment Arrangements and Credit Allowances</u> (Cont'd)
 - 2.4.7 Access Services Provided By More Than One Telephone Company (Cont'd)
 - (B) <u>Meet Point Billing</u> (Cont'd)
 - (3) Determination of Meet Point Billed Local Transport and Channel Mileage Charges (Cont'd)
 - (i) <u>Example 1 Switched Access</u> (Cont'd)

The following example reflects the rate calculations for Telephone Company A. Rates for Telephone Company B would appear in that company's access tariff.

- Assume:

End Office to Access Tandem: Airline miles from TC-A End Office to TC-A Access Tandem = 22.1, Rounded = 23

Access Tandem to Serving Wire Center: Airline miles from TC-A Access Tandem to TC-B Serving Wire Center = 25.6, Rounded = 26

Billing Percentage (BP): TC-A = 40%TC-B = 60%

Access Minutes = 9,000

End Office Charges = EO Tandem Switched Facility Rate = TSF Tandem Switched Termination Rate = TST Tandem Switching Rate = TS Direct Trunked Facility Rate = DTF Direct Trunked Termination Rate = DTT

Issued: June 15, 2012

Effective: June 19, 2012

Amanda Molina Manager of Revenue Requirements 505 Plaza Circle, Suite 200 Orange Park, FL 32073

2. <u>General Regulations</u> (Cont'd)

- 2.4 <u>Payment Arrangements and Credit Allowances</u> (Cont'd)
 - 2.4.7 Access Services Provided By More Than One Telephone Company (Cont'd)
 - (B) <u>Meet Point Billing</u> (Cont'd)
 - (3) <u>Determination of Meet Point Billed Local Transport and Channel</u> <u>Mileage Charges</u> (Cont'd)
 - (i) <u>Example 1 Switched Access</u> (Cont'd)

- Telephone Company A charges are:

End Office charges = 9,000 MOU x EO rates

Tandem Switched Facility charge = 9,000 MOU x 23 miles x TSF rate

Tandem Switched Termination charge = 2 terminations x 9,000 MOU x TST rate

Tandem Switching charge = 9,000 MOU x TS rate

Direct Trunked Facility charge = 26 miles x DTF rate x 40%

Direct Trunked Termination charge = 1 termination x DTT rate

Issued: June 15, 2012

Effective: June 19, 2012

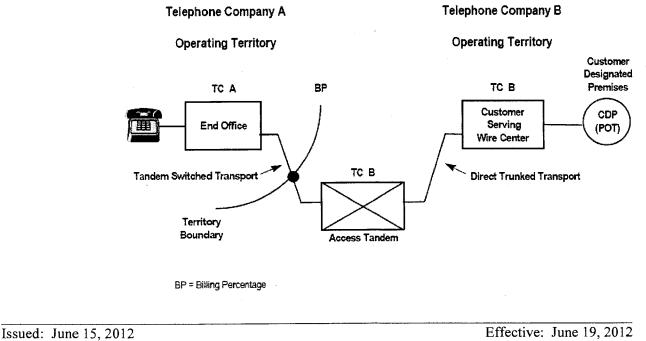
Amanda Molina Manager of Revenue Requirements 505 Plaza Circle, Suite 200 Orange Park, FL 32073

ACCESS SERVICE

- 2. <u>General Regulations</u> (Cont'd)
 - 2.4 <u>Payment Arrangements and Credit Allowances</u> (Cont'd)
 - 2.4.7 Access Services Provided By More Than One Telephone Company (Cont'd)
 - (B) <u>Meet Point Billing</u> (Cont'd)
 - (3) Determination of Meet Point Billed Local Transport and Channel Mileage Charges (Cont'd)
 - (j) <u>Example 2 Switched Access</u>

Layout

- Feature Group D Switched Access is ordered to End Office.
- End Office is in the operating territory of Telephone Company A (TC-A)
- Access Tandem and Customer Designated Premises are in the operating territory of Telephone Company B (TC-B)



Amanda Molina Manager of Revenue Requirements 505 Plaza Circle, Suite 200 Orange Park, FL 32073

- 2. <u>General Regulations</u> (Cont'd)
 - 2.4 Payment Arrangements and Credit Allowances (Cont'd)
 - 2.4.7 Access Services Provided By More Than One Telephone Company (Cont'd)
 - (B) Meet Point Billing (Cont'd)
 - (3) <u>Determination of Meet Point Billed Local Transport and Channel</u> <u>Mileage Charges</u> (Cont'd)
 - (j) <u>Example 2 Switched Access</u> (Cont'd)

The following example reflects the rate calculations for Telephone Company A. Rates for Telephone Company B would appear in that company's access tariff.

- Assume:

End Office to Access Tandem: Airline miles from TC-A End Office to TC-B Access Tandem = 22.1, Rounded = 23

Billing Percentage (BP): TC-A = 80% TC-B = 20%

Access Tandem to Serving Wire Center: Airline miles from TC-B Access Tandem to TC-B Serving Wire Center = 25.6, Rounded = 26

Access Minutes = 9,000

End Office Charges = EO Tandem Switched Facility Rate = TSF Tandem Switched Termination Rate = TST Tandem Switching Rate = TS Direct Trunked Facility Rate = DTF Direct Trunked Termination Rate = DTT

Issued: June 15, 2012

Effective: June 19, 2012

Amanda Molina Manager of Revenue Requirements 505 Plaza Circle, Suite 200 Orange Park, FL 32073

2. <u>General Regulations</u> (Cont'd)

- 2.4 <u>Payment Arrangements and Credit Allowances</u> (Cont'd)
 - 2.4.7 Access Services Provided By More Than One Telephone Company (Cont'd)
 - (B) <u>Meet Point Billing</u> (Cont'd)
 - (3) Determination of Meet Point Billed Local Transport and Channel Mileage Charges (Cont'd)
 - (j) <u>Example 2 Switched Access</u> (Cont'd)

- Telephone Company A charges are:

End Office charges = 9,000 MOU x EO rates

Tandem Switched Facility charge = 9,000 MOU x 23 miles x TSF rate x 80%

Tandem Switched Termination charge = 1 termination x 9,000 MOU x TST rate

2.5 <u>Connections</u>

Equipment and Systems (i.e., terminal equipment, multiline terminating systems and communications systems) may be connected with Switched, Special, and Public Packet Data Network Access Services furnished by the Telephone Company where such connection is made in accordance with the provisions specified in Technical Reference Publication AS No.1 and in Section 2.1, preceding.

Issued: June 15, 2012

Effective: June 19, 2012

Amanda Molina Manager of Revenue Requirements 505 Plaza Circle, Suite 200 Orange Park, FL 32073

2. <u>General Regulations</u> (Cont'd)

2.6 <u>Definitions</u>

Certain terms used herein are defined as follows:

800 Data Base Access Service

The term "800 Data Base Access Service" denotes a service which uses a data base system to identify 800 access customers on a 10-digit basis. For purposes of administering the rules and regulations set forth in this tariff regarding the provision of 800 Database Access, except where otherwise specified, 800 Database Access Service shall include the following service access codes 800, 888, 877, 866, 855, 844, 833, and 822.

800 Series

The term 800 series denotes the service access codes of 800, 888, 877, 866, 855, 844, 833, and 822.

Access Code

The term "Access Code" denotes a uniform access code assigned by the telephone company to an individual customer in the form 101XXXX and 950-XXXX.

Access Minutes

For the purpose of calculating chargeable usage, the term "Access Minutes" denotes customer usage of exchange facilities in the provision of intrastate interLATA or intraLATA service. On the originating end of an intrastate interLATA or intraLATA call, usage is measured from the time the originating end user's call is delivered by the telephone company to and acknowledged as received by the customer's facilities connected with the originating exchange. On the terminating end of an intrastate interLATA or intraLATA call, usage is measured from the time the call is received by the end user in the terminating exchange. Timing of usage at both originating and terminating ends of an intrastate interLATA or intraLATA call shall terminate when the calling or called party disconnects, whichever event is recognized first in the originating and terminating exchanges, as applicable.

Issued: June 15, 2012

Amanda Molina Manager of Revenue Requirements 505 Plaza Circle, Suite 200 Orange Park, FL 32073

TL715 - Access Services Tariff FPSC Scan Verified 7/18/2015

2. <u>General Regulations</u> (Cont'd)

2.6 <u>Definitions</u> (Cont'd)

Access Tandem

The term "Access Tandem" denotes a telephone company switching system that provides a concentration and distribution function for originating or terminating traffic between end offices and a customer designated premises.

Advanced Intelligent Network (AIN)

The term "Advanced Intelligent Network (AIN)" denotes a telecommunications network architecture that uses databases to facilitate call processing, call routing, and network management, allowing carriers to change the routing of both inbound and outbound calls from moment to moment.

Aggregator

The term "Aggregator" denotes any entity that, in the ordinary course of its operations, makes telephones available to the public or to transient users of its premises, for intrastate telephone calls using a provider of operator services.

Answer/Disconnect Supervision

The term "Answer/Disconnect Supervision" denotes the transmission of the switch trunk equipment supervisory signal (off-hook or on-hook) to the customer's point of termination as an indication that the called party has answered or disconnected.

Attenuation Distortion

The term "Attenuation Distortion" denotes the difference in loss at specified frequencies relative to the loss at 1004 Hz, unless otherwise specified.

Automatic Number Identification (ANI)

The term "Automatic Number Identification (ANI)" denotes the Multi-Frequency (MF) signaling parameter that identifies the billing number of the calling party.

Balance (100 Type) Test Line

The term "Balance (100 Type) Test Line" denotes an arrangement in an end office which provides for balance and noise testing.

Issued: June 15, 2012

Effective: June 19, 2012

Amanda Molina Manager of Revenue Requirements 505 Plaza Circle, Suite 200 Orange Park, FL 32073

2. <u>General Regulations</u> (Cont'd)

2.6 <u>Definitions</u> (Cont'd)

<u>Bit</u>

The term "Bit" denotes the smallest unit of information in the binary system of notation.

Business Day

The term "Business Day" denotes the times of day that a company is open for business. Generally, in the business community, these are 8:00 or 9:00 a.m. to 5:00 or 6:00 p.m., respectively, with an hour for lunch, Monday through Friday, resulting in a standard forty (40) hour work week. However, Business Day hours for the Telephone Company may vary based on company policy, union contract, and location. To determine such hours for an individual company, or company location, that company should be contacted at the address shown under the Issuing Carrier's name listed on the Title pages preceding.

Busy Hour Minutes of Capacity (BHMC)

The term "Busy Hour Minutes of Capacity (BHMC)" denotes the customer specified maximum amount of Switched Access Service and/or Directory Assistance Service access minutes the customer expects to be handled in an end office switch during any hour in an 8:00 a.m. to 11:00 p.m. period for the Feature Group and/or Directory Assistance Service ordered. This customer specified BHMC quantity is the input data the Telephone Company uses to determine the number of transmission paths for the Feature Group and/or Directory Assistance Service ordered.

<u>Call</u>

The term "Call" denotes a customer attempt for which complete address information (e.g., 0-, 911, or 10 digits) is provided to the serving dial tone office.

Calling Party Number (CPN)

The term "Calling Party Number (CPN)" denotes the SS7 signaling parameter that identifies the subscriber line number of directory number of the calling party.

Issued: June 15, 2012

Effective: June 19, 2012

Amanda Molina Manager of Revenue Requirements 505 Plaza Circle, Suite 200 Orange Park, FL 32073

2. <u>General Regulations (Cont'd)</u>

2.6 <u>Definitions</u> (Cont'd)

Carrier Identification Code (CIC)

The term "Carrier Identification Code (CIC)" denotes a numeric code assigned by the North American Numbering Plan (NANP) Administrator for the provisioning of Feature Group B or D Switched Access Services. The numeric code is unique to each carrier and is used by the telephone company to route switched access traffic to the Customer Designated Premises.

Carrier or Common Carrier

See Interexchange Carrier.

<u>CCS</u>

The term "CCS" denotes a hundred call seconds, which is a standard unit of traffic load that is equal to 100 seconds of usage or capacity of a group of servers (e.g., trunks).

Central Office

See End Office.

Central Office Maintenance Technician

The term "Central Office Maintenance Technician" denotes a telephone company employee who performs installation and/or repair work, including testing and trouble isolation, within the telephone company Central Office.

Central Office Prefix

The term "Central Office Prefix" denotes the first three digits (NXX) of the seven digit telephone number assigned to a customer's Telephone Exchange Service when dialed on a local basis.

Channel(s)

The term "Channel(s)" denotes an electrical or photonic, in the case of fiber optic-based transmission systems, communications path between two or more points of termination.

Issued: June 15, 2012

Effective: June 19, 2012

Amanda Molina Manager of Revenue Requirements 505 Plaza Circle, Suite 200 Orange Park, FL 32073

2. <u>General Regulations</u> (Cont'd)

2.6 <u>Definitions</u> (Cont'd)

Channel Service Unit

The term "Channel Service Unit" denotes equipment which performs one or more of the following functions: termination of a digital facility, regeneration of digital signals, detection and/or correction of signal format error, and remote loop back.

Channelize

The term "Channelize" denotes the process of multiplexing-demultiplexing wider bandwidth or higher speed channels into narrower band-width or lower speed channels.

Charge Number (CN)

The term "Charge Number (CN)" denotes the SS7 signaling parameter that identifies the billing telephone number of the calling party.

Clear Channel Capability

The term "Clear Channel Capability" denotes the ability to transport twenty-four 64 Kbps over a DS1 Mbps High Capacity service via a B8ZS line code format.

C-Message Noise

The term "C-Message Noise" denotes the frequency weighted average noise within an idle voice channel. The frequency weighting, called C-message, is used to simulate the frequency characteristic of the 500-type telephone set and the hearing of the average subscriber.

C-Notched Noise

The term "C-Notched Noise" denotes the C-message frequency weighted noise on a voice channel with a holding tone, which is removed at the measuring end through a notch (very narrow band) filter.

Issued: June 15, 2012

Amanda Molina Manager of Revenue Requirements 505 Plaza Circle, Suite 200 Orange Park, FL 32073

TL715 - Access Services Tariff FPSC Scan Verified 7/18/2015

2. <u>General Regulations</u> (Cont'd)

2.6 <u>Definitions</u> (Cont'd)

Common Channel Signaling (CCS)

The term "Common Channel Signaling (CCS)" denotes a high speed packet switched communications network which is separate (out of band) from the public packet switched and message networks. Its purpose is to carry addressed signaling messages for individual trunk circuits and/or database related services between Signaling Points in the CCS network.

Common Line

The term "Common Line" denotes a line, trunk, pay telephone line or other facility provided under the general and/or local exchange service tariff of the telephone company, terminated on a central office switch. A common line-residence is a line or trunk provided under the residence regulations of the general and/or local exchange service tariff. A common line-business is a line provided under the business regulations of the general and/or local exchange service tariffs.

Communications System

The term "Communications System" denotes channels and other facilities which are capable of communications between terminal equipment provided by other than the telephone company.

Customer(s)

The term "Customer(s)" denotes any individual, partnership, association, joint-stock company, trust, corporation, or governmental entity or other entity which subscribes to the services offered under this tariff, including but not limited to End Users, Interexchange Carriers (ICs), and other telecommunications carriers or providers.

Customer Designated Premises

The term "Customer Designated Premises" denotes the premises specified by the customer for the provision of Access Service.

Issued: June 15, 2012

Amanda Molina Manager of Revenue Requirements 505 Plaza Circle, Suite 200 Orange Park, FL 32073

TL715 - Access Services Tariff FPSC Scan Verified 7/18/2015

2. <u>General Regulations</u> (Cont'd)

2.6 <u>Definitions</u> (Cont'd)

Data Transmission (107 Type) Test Line

The term "Data Transmission (107 Type) Test Line" denotes an arrangement which provides for a connection to a signal source which provides test signals for one-way testing of data and voice transmission parameters.

Decibel

The term "Decibel" denotes a unit used to express relative difference in power, usually between acoustic or electric signals, equal to ten (10) times the common logarithm of the ratio of two signal powers.

Decibel Reference Noise C-Message Weighting

The term "Decibel Reference Noise C-Message Weighting" denotes noise power measurements with C-Message Weighting in decibels relative to a reference 1000 Hz tone of 90 dB below 1 milliwatt.

Decibel Reference Noise C-Message Referenced to 0

The term "Decibel Reference Noise C-Message Referenced to 0" denotes noise power in "Decibel Reference Noise C-Message Weighting" referred to or measured at a zero transmission level point.

Detail Billing

The term "Detail Billing" denotes the listing of each message and/or rate element for which charges to a customer are due on a bill prepared by the telephone company.

Digital Switched 56 Service

The term "Digital Switched 56 Service" denotes a switched access optional feature, available with Feature Group C and D Access, which provides for data transmission at up to 56 Kilobits per second.

Issued: June 15, 2012

Amanda Molina Manager of Revenue Requirements 505 Plaza Circle, Suite 200 Orange Park, FL 32073

TL715 - Access Services Tariff FPSC Scan Verified 7/18/2015

2. <u>General Regulations (Cont'd)</u>

2.6 <u>Definitions</u> (Cont'd)

Direct Trunked Transport

The term "Direct Trunked Transport" denotes transport from the serving wire center to the end office or from the serving wire center to the access tandem on circuits dedicated to the use of a single customer.

Directory Assistance

The term "Directory Assistance" denotes the provision of telephone numbers by a Telephone Company operator when the operator location is accessed by a customer by dialing NPA+555-1212 or 555-1212.

Directory Assistance Location

The term "Directory Assistance Location" denotes a Telephone Company office where telephone company equipment first receives the Directory Assistance call from the customer's end user and selects the first operator position to respond to the Directory Assistance call.

Dual Tone Multifrequency Address Signaling

The term "Dual Tone Multifrequency Address Signaling" denotes a type of signaling that is an optional feature of Switched Access Feature Group A. It may be utilized when Feature Group A is being used in the terminating direction (from the point of termination with the customer to the local exchange end office). An office arranged for Dual Tone Multifrequency Signaling would expect to receive address signals from the customer in the form of Dual Tone Multifrequency signals.

Echo Control

The term "Echo Control" denotes the control of reflected signals in a telephone transmission path.

Echo Path Loss

The term "Echo Path Loss" denotes the measure of reflected signal at a 4-wire point of interface without regard to the send and receive Transmission Level Point.

Issued: June 15, 2012

Effective: June 19, 2012

Amanda Molina Manager of Revenue Requirements 505 Plaza Circle, Suite 200 Orange Park, FL 32073

2. <u>General Regulations</u> (Cont'd)

2.6 <u>Definitions</u> (Cont'd)

Echo Return Loss

The term "Echo Return Loss" denotes a frequency weighted measure of return loss over the middle of the voiceband (approximately 500 to 2500 Hz), where talker echo is most annoying.

Effective 2-Wire

The term "Effective 2-Wire" denotes a condition which permits the simultaneous transmission in both directions over a channel, but it is not possible to insure independent information transmission in both directions. Effective 2-wire channels may be terminated with 2-wire or 4-wire interfaces.

Effective 4-Wire

The term "Effective 4-Wire" denotes a condition which permits the simultaneous independent transmission of information in both directions over a channel. The method of implementing effective 4-wire transmission is at the discretion of the telephone company (physical, time domain, frequency-domain separation or echo cancellation techniques). Effective 4-wire channels may be terminated with a 2-wire interface at the customer's premises. However, when terminated 2-wire, simultaneous independent transmission cannot be supported because the two wire interface combines the transmission paths into a single path.

End Office

The term "End Office" denotes a local telephone company switching system where Telephone Exchange Service customer station loops are terminated for purposes of interconnection to each other and to trunks. This term includes Remote Switching Modules/Systems served by a Host Central Office in a different wire center.

End User

The term "End User" means any customer of an intrastate telecommunications service that is not a carrier, except that a carrier other than the telephone company shall be deemed to be an "end user" when such carrier uses a telecommunications service for administrative purposes, and a person or entity that offers telecommunications service exclusively as a reseller shall be deemed to be an "end user" if all resale transmissions offered by such reseller originate on the premises of such reseller.

Issued: June 15, 2012

Effective: June 19, 2012

Amanda Molina Manager of Revenue Requirements 505 Plaza Circle, Suite 200 Orange Park, FL 32073

ACCESS SERVICE

2. <u>General Regulations</u> (Cont'd)

2.6 <u>Definitions</u> (Cont'd)

Enhanced Service

The term "Enhanced Service", as defined in Part 64 of the F.C.C.'s Rules and Regulations, are services "...offered over common carrier transmission facilities used in interstate communications, which employ computer processing applications that act on the format, content, code, protocol or similar aspects of the subscriber's transmitted information; provide the subscriber additional, different, or restructured information; or involve subscriber interaction with stored information."

Entrance Facility

The term "Entrance Facility" denotes a Switched Access Service dedicated local transport facility between the customer's serving wire center and the customer designated premises.

Entry Switch

See First Point of Switching.

Envelope Delay Distortion

The term "Envelope Delay Distortion" denotes a measure of the linearity of the phase versus frequency of a channel.

Equal Level Echo Path Loss (ELEPL)

The term "Equal Level Echo Path Loss (ELEPL)" denotes the measure of Echo Path Loss (EPL) at a 4-wire interface which is corrected by the difference between the send and receive Transmission Level Point (TLP). [ELEPL = EPL - TLP (send) + TLP (receive).]

Exchange

The term "Exchange" denotes a unit generally smaller than a local access and transport area, established by the telephone company for the administration of communications service in a specified area which usually embraces a city, town or village and its environs. It consists of one or more central offices together with the associated facilities used in furnishing communications service within that area. The exchange includes any Extended Area Service area that is an enlargement of a telephone company's exchange area to include nearby exchanges. One or more designated exchanges comprise a given local access and transport area.

Issued: June 15, 2012

Effective: June 19, 2012

Amanda Molina Manager of Revenue Requirements 505 Plaza Circle, Suite 200 Orange Park, FL 32073

ACCESS SERVICE

2. <u>General Regulations</u> (Cont'd)

2.6 <u>Definitions</u> (Cont'd)

Exit Message

The term "Exit Message" denotes an SS7 message sent to an end office by a telephone company's tandem switch to mark the Carrier Connect Time when a telephone company's tandem switch sends an Initial Address Message to an interexchange customer.

Expected Measured Loss

The term "Expected Measured Loss" denotes a calculated loss which specified the endto-end 1004-Hz loss on a terminated test connection between two readily accessible manual or remote test points. It is the sum of the inserted connection loss and test access loss including any test pads.

Extended Area Service

See Exchange.

First Point of Switching

The term "First Point of Switching" denotes the first Telephone Company location at which switching occurs on the terminating path of a call proceeding from the customer designated premises to the terminating end office and, at the same time, the last Telephone Company location at which switching occurs on the originating path of a call proceeding from the originating end office to the customer designated premises.

Frequency Shift

The term "Frequency Shift" denotes the change in the frequency of a tone as it is transmitted over a channel.

Grandfathered

The term "Grandfathered" denotes Terminal Equipment, Multiline Terminating Systems and Protective Circuitry directly connected to the facilities utilized to provide services under the provisions of this tariff, and which are considered grandfathered under Part 68 of the F.C.C.'s Rules and Regulations.

Issued: June 15, 2012

Effective: June 19, 2012

Amanda Molina Manager of Revenue Requirements 505 Plaza Circle, Suite 200 Orange Park, FL 32073

2. <u>General Regulations</u> (Cont'd)

2.6 <u>Definitions</u> (Cont'd)

Host Central Office

The term "Host Central Office" denotes an electronic local telephone company End Office where Telephone Exchange Service customer station loops are terminated for purposes of interconnection to each other and to trunks. Additionally, this type of End Office contains the central call processing functions which service itself and its Remote Switching Modules/Systems.

<u>Hub</u>

The term "Hub" denotes a wire center at which bridging or multiplexing functions are performed for customers served out of any wire center.

Immediately Available Funds

The term "Immediately Available Funds" denotes a corporate or personal check drawn on a bank account and funds which are available for use by the receiving party on the same day on which they are received and include U.S. Federal Reserve bank wire transfers, U.S. Federal Reserve notes (paper cash), U.S. coins, U.S. Postal Money Orders and New York Certificates of Deposit.

Impedance Balance

The term "Impedance Balance" denotes the method of expressing Echo Return Loss and Singing Return Loss at a 4-wire interface whereby the gains and/or loss of the 4-wire portion of the transmission path, including the hybrid, are not included in the specification.

Impulse Noise

The term "Impulse Noise" denotes any momentary occurrence of the noise on a channel over a specified level threshold. It is evaluated by counting the number of occurrences which exceed the threshold.

Individual Case Basis (ICB)

The term "Individual Case Basis" denotes a condition in which the regulations, if applicable, rates and charges for an offering under the provisions of this tariff are developed based on the circumstances in each case.

Issued: June 15, 2012

Effective: June 19, 2012

Amanda Molina Manager of Revenue Requirements 505 Plaza Circle, Suite 200 Orange Park, FL 32073

2. <u>General Regulations</u> (Cont'd)

2.6 <u>Definitions</u> (Cont'd)

Initial Address Message

The term "Initial Address Message" denotes an SS7 message sent in the forward direction to initiate trunk set up, reserve an outgoing trunk and process the information about that trunk along with other data relating to the routing and handling of the call to the next switch.

Inserted Connection Loss

The term "Inserted Connection Loss" denotes the 1004 Hz power difference (in dB) between the maximum power available at the originating end and the actual power reaching the terminating end through the inserted connection.

Installations and Repair Technician

The term "Installation and Repair Technician" denotes a telephone company employee who performs installation and/or repair work, including testing and trouble isolation, outside of the telephone company Central Office and generally at the customer designated premises.

Interexchange Carrier (IC) or Interexchange Common Carrier

The terms "Interexchange Carrier (IC)" or "Interexchange Common Carrier" denote any individual, partnership, association, joint-stock company, trust, governmental entity or corporation engaged for hire in intrastate communication by wire or radio, between two or more exchanges.

Intermodulation Distortion

The term "Intermodulation Distortion" denotes a measure of the nonlinearity of a channel. It is measured using four tones, and evaluating the ratios (in dB) of the transmitted composite four-tone signal power to the second-order products of the tones (R2), and the third-order products of the tones (R3).

Issued: June 15, 2012

Effective: June 19, 2012

Amanda Molina Manager of Revenue Requirements 505 Plaza Circle, Suite 200 Orange Park, FL 32073

2. <u>General Regulations</u> (Cont'd)

2.6 <u>Definitions</u> (Cont'd)

Interstate Communications

The term "Interstate Communications" denotes both interstate and foreign communications.

Intrastate Communications

The term "Intrastate Communications" denotes any communications within a state subject to oversight by a state regulatory commission as provided by the laws of the state involved.

Legal Holiday

The term "Legal Holiday" denotes days other than Saturday or Sunday for which the telephone company is normally closed. These include New Year's Day, Independence Day, Thanksgiving Day, Christmas Day and a day when Washington's Birthday, Memorial Day or Columbus Day is legally observed and other locally observed holidays when the Telephone Company is closed.

Line Side Connection

The term "Line Side Connection" denotes a connection of a transmission path to the line side of a local exchange switching system.

Local Access and Transport Area (LATA)

The term "Local Access and Transport Area" denotes a geographic area established for the provision and administration of communications service. It encompasses one or more designated exchanges, which are grouped to serve common social, economic and other purposes.

Local Number Portability (LNP)

The term "Local Number Portability (LNP)" denotes the ability of an end user of local exchange telecommunications service to retain an existing telephone number without impairment of quality, reliability, or convenience when switching from one local exchange telecommunications carrier to another.

Issued: June 15, 2012

Effective: June 19, 2012

Amanda Molina Manager of Revenue Requirements 505 Plaza Circle, Suite 200 Orange Park, FL 32073

2. <u>General Regulations (Cont'd)</u>

2.6 <u>Definitions</u> (Cont'd)

Location Routing Number (LRN)

The term "Location Routing Number (LRN)" denotes a unique NPA-NXX-XXXX that serves as a routing number associated with a central office switch that has subscribers that have transferred their telephone numbers from one local exchange telecommunications carrier to another.

Local Area Network

The term "Local Area Network" denotes a network permitting the interconnection and intercommunication of a group of computers.

Loss Deviation

The term "Loss Deviation" denotes the variation of the actual loss from the designed value.

Major Fraction Thereof

The term "Major Fraction Thereof" denotes any period of time in excess of 1/2 of the stated amount of time. As an example, in considering a period of 24 hours, a major fraction thereof would be any period of time in excess of 12 hours exactly. Therefore, if a given service is interrupted for a period of thirty-six hours and fifteen minutes, the customer would be given a credit allowance for two, twenty-four hour periods for a total of forty-eight hours.

Message

The term "Message" denotes a "call" as defined preceding.

Milliwatt (102 Type) Test Line

The term "Milliwatt (102 Type) Test Line" denotes an arrangement in an end office which provides a 1004 Hz tone at 0 dBm0 for one-way transmission measurements towards the customer's premises from the telephone company end office.

Issued: June 15, 2012

Amanda Molina Manager of Revenue Requirements 505 Plaza Circle, Suite 200 Orange Park, FL 32073

TL715 - Access Services Tariff FPSC Scan Verified 7/18/2015

2. <u>General Regulations</u> (Cont'd)

2.6 <u>Definitions</u> (Cont'd)

Multi-Frequency (MF) Signaling

The term "Multi-Frequency (MF) Signaling" denotes an in-band signaling method in which call signaling information is transmitted between network switches using the same voice-band channel used for voice.

N-1 Carrier

The term "N-1 Carrier" denotes the telecommunications carrier, prior to the terminating carrier, responsible for querying an LNP database to determine the routing of a call for a number portable NXX code.

Network Control Signaling

The term "Network Control Signaling" denotes the transmission of signals used in the telecommunications system which perform functions such as supervision (control, status, and charge signals), address signaling (e.g., dialing), calling and called number identifications, rate of flow, service selection error control and audible tone signals (call progress signals indicating re-order or busy conditions, alerting, coin denominations, coin collect and coin return tones) to control the operation of the telecommunications system.

Nonsynchronous Test Line

The term "Nonsynchronous Test Line" denotes an arrangement in step-by-step end offices which provides operational tests which are not as complete as those provided by the synchronous test lines, but can be made more rapidly.

North American Numbering Plan

The term "North American Numbering Plan" denotes a three-digit area code (Numbering Plan Area - NPA) and a seven-digit telephone number made up of a three-digit Central Office prefix plus a four-digit station number.

Off-hook

The term "Off-hook" denotes the active condition of Switched Access or a Telephone Exchange Service line.

Issued: June 15, 2012

Effective: June 19, 2012

Amanda Molina Manager of Revenue Requirements 505 Plaza Circle, Suite 200 Orange Park, FL 32073

2. <u>General Regulations</u> (Cont'd)

2.6 <u>Definitions</u> (Cont'd)

On-hook

The term "On-hook" denotes the idle condition of Switched Access or a Telephone Exchange Service line.

Open Circuit Test Line

The term "Open Circuit Test Line" denotes an arrangement in an end office which provides an ac open circuit termination of a trunk or line by means of an inductor of several Henries.

Originating Direction

The term "Originating Direction" denotes the use of Access Service for the origination of calls from an End User Premises to a Customer's Premises.

Pay Telephone

The term "Pay Telephone" denotes a coin or coinless instrument provided in a public or semipublic place where Payphone Service Provider customers can originate telephonic communications and pay the applicable charges by (1) inserting coins into the equipment, or (2) using a credit card, or (3) third party billing the call or (4) calling collect.

Payphone Service Provider

The term "Payphone Service Provider" denotes an entity that provides pay telephone service, which is the provision of public, semi-public or inmate pay telephone service.

Phase Jitter

The term "Phase Jitter" denotes the unwanted phase variations of a signal.

Point of Termination

The term "Point of Termination" denotes the point of demarcation within a customer designated premises at which the telephone company's responsibility for the provision of Access Service ends.

Issued: June 15, 2012

Amanda Molina Manager of Revenue Requirements 505 Plaza Circle, Suite 200 Orange Park, FL 32073

TL715 - Access Services Tariff FPSC Scan Verified 7/18/2015

2. <u>General Regulations</u> (Cont'd)

2.6 <u>Definitions</u> (Cont'd)

Premises

The term "Premises" denotes a building or buildings on continuous property (except Railroad Right-of-Way, etc.) not separated by a public highway.

Release Message

The term "Release Message" denotes an SS7 message sent in either direction to indicate that a specific circuit is being released.

Remote Switching Modules/Systems

The term "Remote Switching Modules/Systems" denotes small, remotely controlled electronic end office switches which obtain their call processing capability from an electronic Host Central Office. The Remote Switching Modules/Systems cannot accommodate direct trunks.

Return Loss

The term "Return Loss" denotes a measure of the similarity between the two impedances at the junction of two transmission paths. The higher the return loss, the higher the similarity.

Registered Equipment

The term "Registered Equipment" denotes the Customer's Premises Equipment (CPE) which complies with and has been approved within the Registration Provisions of Part 68 of the F.C.C.'s Rules and Regulations.

Service Access Code

The term "Service Access Code" denotes a 3 digit code in the NPA format which is used as the first three digits of a 10 digit address and which is assigned for special network uses. Whereas NPA codes are normally used for identifying specific geographical areas, certain Service Access Codes have been allocated in the North American Numbering Plan to identify generic services or to provide access capability. Examples of Service Access Codes include the 800 and 900 codes.

Issued: June 15, 2012

Amanda Molina Manager of Revenue Requirements 505 Plaza Circle, Suite 200 Orange Park, FL 32073

TL715 - Access Services Tariff FPSC Scan Verified 7/18/2015

2. <u>General Regulations</u> (Cont'd)

2.6 <u>Definitions</u> (Cont'd)

Service Switching Point (SSP)

The term "Service Switching Point (SSP)" denotes an end office or tandem which, in addition to having SS7 and SP capabilities, is also equipped to query centralized data bases.

Serving Wire Center

The term "Serving Wire Center" denotes the wire center from which the customer designated premises would normally obtain dial tone from the Telephone Company.

Seven Digit Manual Test Line

The term "Seven Digit Manual Test Line" denotes an arrangement which allows the customer to select balance, milliwatt and synchronous test lines by manually dialing a seven digit number over the associated access connection.

Shortage of Facilities or Equipment

The term "Shortage of Facilities or Equipment" denotes a condition which occurs when the telephone company does not have appropriate cable, switching capacity, bridging, or multiplexing equipment, etc., necessary to provide the Access Service requested by the customer.

Short Circuit Test Line

The term "Short Circuit Test Line" denotes an arrangement in an end office which provides for an ac short circuit termination of a trunk or line by means of a capacitor of at least four microfarads.

Signal-to-C-Notched Noise Ratio

The term "Signal-to-C-Notched Noise Ratio" denotes the ratio in dB of a test signal to the corresponding C-Notched Noise.

Signal Transfer Point (STP)

The term "Signal Transfer Point (STP)" denotes a packet switch which provides access to the telephone company's SS7 network and performs SS7 message signal routing and screening.

Issued: June 15, 2012

Effective: June 19, 2012

Amanda Molina Manager of Revenue Requirements 505 Plaza Circle, Suite 200 Orange Park, FL 32073

2. <u>General Regulations</u> (Cont'd)

2.6 <u>Definitions</u> (Cont'd)

Signal Transfer Point (STP) Port

The term "Signal Transfer Point (STP) Port" denotes the point of termination and interconnection to the STP.

Signaling Point (SP)

The term "Signaling Point (SP)" denotes an SS7 network interface element capable of originating and terminating SS7 trunk signaling messages.

Signaling Point of Interface (SPOI)

The term "Signaling Point of Interface (SPOI)" denotes the customer designated location where the SS7 signaling information is exchanged between the Telephone Company and the customer.

Signaling Return Loss

The term "Signaling Return Loss" denotes the frequency weighted measure of return loss at the edges of the voice-band (200 to 500 Hz and 2500 to 3200 Hz), where singing (instability) problems are most likely to occur.

Signaling System 7 (SS7)

The term "Signaling System 7 (SS7)" denotes the layered protocol used for standardized common channel signaling in the United States and Puerto Rico.

Special Order

The term "Special Order" denotes an order for a Billing and Collection Service.

Study Area

The term "Study Area" denotes a geographic area within a state in which a Telephone Company operates. This geographic area normally does not cross state lines.

Subtending End Office of an Access Tandem

The term "Subtending End Office of an Access Tandem" denotes an end office that has final trunk group routing through that tandem.

Issued: June 15, 2012

Effective: June 19, 2012

Amanda Molina Manager of Revenue Requirements 505 Plaza Circle, Suite 200 Orange Park, FL 32073

ACCESS SERVICE

2. <u>General Regulations</u> (Cont'd)

2.6 <u>Definitions</u> (Cont'd)

Synchronous Test Line

The term "Synchronous Test Line" denotes an arrangement in an end office which performs marginal operational tests of supervisory and ring-tripping functions.

Tandem Switched Transport

The term "Tandem Switched Transport" denotes transport from the tandem to the end office that is switched at a tandem.

Terminating Direction

The term "Terminating Direction" denotes the use of Access Service for the completion of calls from a Customer's Premises to an End User Premises.

Throughput

The term "Throughput" denotes the number of data bits successfully transferred in one direction per unit of time.

Transmission Measuring (105 Type) Test Line/Responder

The term "Transmission Measuring (105 Type) Test Line/Responder" denotes an arrangement in an end office which provides far-end access to a responder and permits two-way loss and noise measurements to be made on trunks from a near end office.

Issued: June 15, 2012

Effective: June 19, 2012

Amanda Molina Manager of Revenue Requirements 505 Plaza Circle, Suite 200 Orange Park, FL 32073

2. <u>General Regulations</u> (Cont'd)

2.6 <u>Definitions</u> (Cont'd)

Transmission Path

The term "Transmission Path" denotes an electrical path capable of transmitting signals within the range of the service offering, e.g., a voice grade transmission path is capable of transmitting voice frequencies within the approximate range of 300 to 3000 Hz. A transmission path is comprised of physical or derived facilities consisting of any form or configuration of plant typically used in the telecommunications industry.

<u>Trunk</u>

The term "Trunk" denotes a communications path connecting two switching systems in a network, used in the establishment of an end-to-end connection.

Trunk Group

The term "Trunk Group" denotes a set of trunks which are traffic engineered as a unit for the establishment of connections between switching systems in which all of the communications paths are interchangeable.

Trunk Side Connection

The term "Trunk Side Connection" denotes the connection of a transmission path to the trunk side of a local exchange switching system.

Two-Wire to Four-Wire Conversion

The term "Two-Wire to Four-Wire Conversion" denotes an arrangement which converts a four-wire transmission path to a two-wire transmission path to allow a four-wire facility to terminate in a two-wire entity (e.g., a central office switch).

V and H Coordinates Method

The term "V and H Coordinates Method" denotes a method of computing airline miles between two points by utilizing an established formula which is based on the vertical and horizontal coordinates of the two points.

Issued: June 15, 2012

Amanda Molina Manager of Revenue Requirements 505 Plaza Circle, Suite 200 Orange Park, FL 32073

TL715 - Access Services Tariff FPSC Scan Verified 7/18/2015 Effective: June 19, 2012

2. <u>General Regulations</u> (Cont'd)

2.6 <u>Definitions</u> (Cont'd)

WATS Serving Office

The term "WATS Serving Office" denotes a Telephone Company designated serving wire center where switching, screening and/or recording functions are performed in connection with the closed-end of WATS or WATS-type services.

Wireless Switching Center (WSC)

The term "Wireless Switching Center (WSC)" denotes a Wireless Service Provider (WSP) switching system that is used to terminate wireless stations for purposes of interconnection to each other and to trunks interfacing with the public switched telephone network.

Wire Center

The term "Wire Center" denotes a building in which one or more central offices, used for the provision of Telephone Exchange Services, are located.

Issued: June 15, 2012

Effective: June 19, 2012

Amanda Molina Manager of Revenue Requirements 505 Plaza Circle, Suite 200 Orange Park, FL 32073

ACCESS SERVICE

3. Carrier Common Line Access Service

This section is reserved for future use.

Issued: June 15, 2012

Effective: June 19, 2012

Amanda Molina Manager of Revenue Requirements 505 Plaza Circle, Suite 200 Orange Park, FL 32073

ACCESS SERVICE

4. End User Access Service

This section is reserved for future use.

Issued: June 15, 2012

Effective: June 19, 2012

TL715 - Access Services Tariff FPSC Scan Verified 7/18/2015 Amanda Molina Manager of Revenue Requirements 505 Plaza Circle, Suite 200 Orange Park, FL 32073

5. Access Ordering

5.1 <u>General</u>

This section sets forth the regulations and order related charges for services set forth in other sections of this tariff. Order related charges are in addition to other applicable charges for the services provided.

An Access Order is an order to provide the customer with Switched Access or Special Access Service or to provide changes to existing services.

A customer may order any number of services of the same type and between the same premises on a single Access Order. All details for services for a particular order must be identical except for those for multipoint service.

The customer shall provide to the Telephone Company the order information required in Section 5.2, following, and in addition the customer must also provide:

- Customer name and premises address(es).
- Billing name and address (when different from customer name and address).
- Customer contact name(s) and telephone number(s) for the following provisioning activities: order negotiation, order confirmation, interactive design, installation and billing.
- 5.1.1 Service Installation

The Telephone Company will provide the Access Service in accordance with the customer's requested service date, subject to the constraints established by the Telephone Company schedule of applicable service dates.

The Telephone Company shall make available to all customers, upon request, a schedule of applicable service intervals for Switched Access and Special Access Services. The schedule shall specify the applicable service interval for services and the quantities of services that can be provided by a requested service date. Any associated material will be provided upon request and within a reasonable period of time.

The Telephone Company will not accept orders for service dates which exceed the applicable service date by more than six months.

Access Services will be installed during Telephone Company business days. If a customer requests that installation be done outside of scheduled work hours, and the Telephone Company agrees to this request, the customer will be subject to applicable Additional Labor Charges as set forth in Section 17.4.3(A), following.

Issued: June 15, 2012

Effective: June 19, 2012

Amanda Molina Manager of Revenue Requirements 505 Plaza Circle, Suite 200 Orange Park, FL 32073

ACCESS SERVICE

5. <u>Access Ordering</u> (Cont'd)

- 5.1 General (Cont'd)
 - 5.1.2 Expedited Orders

When placing an Access Order, a customer may request a service date that is prior to the applicable service date. Additionally, a customer may also request an earlier service date on a pending Access Order. In this case, an access order modification as set forth in Section 5.4, following, would be required. If the Telephone Company determines that the service can be provided on the requested date and that additional labor cost are required to meet the requested service date, the customer will be notified and will be provided with an estimate of the additional charges involved. Charges will be billed at actual cost. Such additional charges will be determined and billed to the customer as explained following.

To calculate the additional labor charges, the Telephone Company will, upon authorization from the customer to incur the additional labor charges, keep track of additional labor hours used to meet the request of the customer and will bill the customer at the applicable Additional Labor charges as set forth in Section 17.4.3, following.

When the request for expediting occurs subsequent to the issuance of the Access Order, a Service Date Change Charge as set forth in Section 17.4.1(B), following, also applies.

5.1.3 <u>Selection of Facilities for Access Orders</u>

The option to request a specific transmission path or channel is only provided for High Capacity Special Access facilities, or as provided for under Special Facilities Routing as set forth in Section 11, following.

When there are High Capacity facilities to a hub on order or in service for the customer's use, the customer may request a specific channel or transmission path be used to provide the Switched or Special Access Service requested in an Access Order. The Telephone Company will make a reasonable effort to accommodate the customer request.

Issued: June 15, 2012

Effective: June 19, 2012

Amanda Molina Manager of Revenue Requirements 505 Plaza Circle, Suite 200 Orange Park, FL 32073

ACCESS SERVICE

5. <u>Access Ordering</u> (Cont'd)

5.2 Ordering Requirements

5.2.1 Switched Access Service

When ordering Switched Access service, the customer must specify the directionality of the service and whether the service is to be provided as (1) Direct Trunked Transport from the serving wire center to the end office, or (2) Direct Trunked Transport from the serving wire center to a tandem which connects with Tandem Switched Transport from the tandem to the end office. When all or a portion of service is ordered as Direct Trunked Transport, the customer must specify the type and quantity of Direct Trunked Transport facility (e.g., Voice Grade or High Capacity DS1 or DS3) and the hubs involved.

Except as provided for in Section 6.1.3(A)(1), following, the customer must also specify the type of Entrance Facility to be used for Switched Access (e.g., Voice Grade or High Capacity). For High Capacity Entrance Facilities, the customer must specify the facility assignment and the channel assignment for each trunk.

Direct Trunked Transport is available at all tandems and at all end offices except those end offices identified in National Exchange Carrier Association, Inc. Tariff F.C.C. No. 4 as not having the capability to provide Direct Trunked Transport. Direct Trunked Transport is not available: (1) from end offices that provide equal access through a Centralized Equal Access arrangement, or (2) from end offices that lack recording or measurement capability.

Normally, Direct Trunked Transport of originating 800 series calls from an end office is available only from Service Switching Point (SSP) equipped end offices. However, certain SSP equipped end offices cannot accommodate the direct trunking of the 800 series service access codes (other than the 800 service access code). These end offices are identified in the National Exchange Carrier Association, Inc. Tariff F.C.C. No. 4. Additionally, certain non-SSP equipped end offices can accommodate direct trunking of originating 800 series calls. These end offices are also identified in National Exchange Carrier Association, Inc. Tariff F.C.C. No. 4.

When the customer has both Tandem Switched Transport and Direct Trunked Transport at the same end office, the customer will be provided Alternate Traffic Routing as set forth in Section 6.4.6(D), following. A customer's Local Transport may be connected to the Entrance Facility of another customer, providing the other customer submits a Letter of Authorization for this connection and assumes full responsibility for the cost of the Entrance Facility.

Issued: June 15, 2012

Effective: June 19, 2012

Amanda Molina Manager of Revenue Requirements 505 Plaza Circle, Suite 200 Orange Park, FL 32073

5. <u>Access Ordering</u> (Cont'd)

- 5.2 <u>Ordering Requirements</u> (Cont'd)
 - 5.2.1 <u>Switched Access Service</u> (Cont'd)
 - (A) Feature Group A

Orders for Feature Group A (FGA) Switched Access Service shall be in lines.

When placing an order for FGA Switched Access Service, the customer shall provide the following information in addition to that set forth in Section 5.1, preceding:

- The number of lines and the first point of switching (i.e., Dial Tone Office);
- Optional Features;
- Whether the Off-hook Supervisory Signaling is provided by the customer's equipment before the called party answers, or is forwarded by the customer's equipment when the called party answers;
- Lines to be provided as single lines;
- Lines to be arranged in multiline hunt group arrangements;
- Directionality (1-way, 2-way, etc.);
- A projected Percentage of Interstate Use (PIU) as set forth in Section 2.3.11, preceding; and
- The Interexchange Carrier to which the service is connected or, in the alternative, specify the means by which the FGA access communications are transported to another exchange.

Issued: June 15, 2012

Effective: June 19, 2012

Amanda Molina Manager of Revenue Requirements 505 Plaza Circle, Suite 200 Orange Park, FL 32073

ACCESS SERVICE

5. <u>Access Ordering</u> (Cont'd)

- 5.2 Ordering Requirements (Cont'd)
 - 5.2.1 <u>Switched Access Service</u> (Cont'd)
 - (B) Feature Group B

Orders for Feature Group B (FGB) Switched Access Service shall be in trunks.

When placing an order for FGB Switched Access Service, the customer shall provide the following information in addition to that set forth in Section 5.1, preceding:

- The number of trunks;
- The end office, except when FGB is provided through a centralized equal access arrangement, when direct routing is desired;
- The access tandem office when tandem routing is desired;
- Optional Features;
- Trunks to be provided as single trunks;
- Trunks to be arranged in trunk group arrangements;
- Directionality (1-way, 2-way, etc.);
- A projected Percentage of Interstate Use (PIU) as set forth in Section 2.3.11, preceding;
- The Interexchange Carrier to which the service is connected or, in the alternative, specify the means by which the FGB access communications are transported to another exchange;
- The access code dialing arrangement (i.e., a uniform access code of 950-XXXX); and
- For FGB Switched Access Service to a Wireless Switching Center (WSC) directly interconnected to a Telephone Company access tandem office, the customer shall provide information to the Telephone Company indicating the NXX code(s) to be accessed.

Issued: June 15, 2012

Effective: June 19, 2012

Amanda Molina Manager of Revenue Requirements 505 Plaza Circle, Suite 200 Orange Park, FL 32073

5. <u>Access Ordering</u> (Cont'd)

- 5.2 <u>Ordering Requirements</u> (Cont'd)
 - 5.2.1 <u>Switched Access Service</u> (Cont'd)
 - (C) <u>Feature Group C, Feature Group D, Interim NXX Translation, Operator</u> Transfer Service, and SS7 Signaling

When placing an order for Feature Group C (FGC) and Feature Group D (FGD) Switched Access Service, the customer shall provide:

- The number of BHMC from the customer designated premises to the end office or Operator Transfer Service location by Feature Group and by type of BHMC; or
- The number of trunks desired between the customer designated premises and an entry switch or Operator Transfer Service location;
- The number of BHMC or trunks required for or to be converted to an SS7 Signaling capability;
- Optional Features;
- Interim NXX Translation options;
- Operator Transfer Service option;
- A projected Percentage of Interstate Use (PIU) as set forth in Section 2.3.11, preceding; and
- For FGD Switched Access Service to a Wireless Switching Center (WSC) directly interconnected to a Telephone Company access tandem office, the customer shall provide information to the Telephone Company indicating the NXX code(s) to be accessed.

When BHMC information is provided, it is used to determine the number of transmission paths as set forth in Section 6.2.5, following.

The BHMC may be determined by the customer in the following manner. For each day (8 am to 11 pm, Monday through Friday, excluding national holidays), the customer shall determine the highest number of minutes of use for a single hour (e.g., 55 minutes in the 10-11 am hour). The customer shall, for the same hour period (i.e., busy hour) for each of twenty consecutive business days, pick the twenty consecutive business days in a calendar year which add up to the largest number of minutes of use. Both originating and terminating minutes shall be included. The customer shall then determine the average busy hour minutes of capacity (i.e., BHMC) by dividing the largest number of minutes of use figure for the same hour period for the consecutive twenty business day period by 20.

Issued: June 15, 2012

Effective: June 19, 2012

Amanda Molina Manager of Revenue Requirements 505 Plaza Circle, Suite 200 Orange Park, FL 32073

ACCESS SERVICE

5. <u>Access Ordering</u> (Cont'd)

- 5.2 Ordering Requirements (Cont'd)
 - 5.2.1 Switched Access Service (Cont'd)
 - (C) <u>Feature Group C, Feature Group D, Interim NXX Translation, Operator</u> <u>Transfer Service, and SS7 Signaling</u> (Cont'd)

This computation shall be performed for each end office the customer wishes to serve. These determinations thus establish the forecasted BHMC for each end office.

Customers may, at their option, order FGD by specifying the number of trunks desired between the customer designated premises and an end office, access tandem, or operator services location. When ordering by trunk quantities rather than BHMC quantities to an access tandem, the customer must also provide the Telephone Company an estimate of the amount of traffic it will generate to and/or from each end office subtending the access tandem to assist the Telephone Company in its own efforts to project further facility requirements.

When FGC or FGD is ordered with the Interim NXX Translation optional feature, the customer shall specify the Service Access Code(s) (e.g., 900) and their associated NXX code(s) to be translated within the entire LATA or Market Area. The initial and subsequent orders to add, change, or delete Interim NXX Translation codes shall be placed separately or in combination with orders to change FGC or FGD Switched Access BHMC or trunks. Customer assigned NXX codes which have not been ordered will be blocked.

Orders for the Interim NXX Translation optional feature shall not be required until such time as a customer other than an MTS/WATS provider requests Interim NXX Translation of Service Access Codes. Upon receipt of such order, the Telephone Company shall notify the MTS/WATS provider of the activation of the Interim NXX Translation Service for the Service Access Code. Following such initial activation, all customers are required to place orders for Interim NXX Translation of the Service Access Code and the Interim NXX Translation charge for the Service Access Code shall apply as set forth in Section 17.2.1(B), following.

For the Operator Transfer Service Option ordered in conjunction with FGC or FGD Switched Access Service as set forth in Sections 6.7.1 and 6.8.1 following, the customer must specify the number of trunks or

Issued: June 15, 2012

Effective: June 19, 2012

Amanda Molina Manager of Revenue Requirements 505 Plaza Circle, Suite 200 Orange Park, FL 32073

ACCESS SERVICE

5. <u>Access Ordering</u> (Cont'd)

- 5.2 Ordering Requirements (Cont'd)
 - 5.2.1 <u>Switched Access Service</u> (Cont'd)
 - (C) <u>Feature Group C, Feature Group D, Interim NXX Translation, Operator</u> Transfer Service, and SS7 Signaling (Cont'd)

BHMCs desired between its premises and the Telephone Company operator services location.

Operator Transfer Service is provided at operator services locations as set forth in National Exchange Carrier Association, Inc. Tariff F.C.C. No. 4.

(D) Directory Assistance

Orders for Directory Assistance service shall be in BHMCs.

When placing an order for Directory Assistance service, the customer shall provide the following information:

- The number of BHMCs from the customer designated premises to the Directory Assistance location;
- If Switched Access is required on the terminating end of the DA call, as set forth in Section 9, following, the FGB, FGC, or FGD Switched Access Service Trunk Group to be associated with the DA service;
- Directory Transport options.

The BHMC information is used to determine the number of transmission paths as set forth in Section 9.2.6, following.

(E) <u>SS7 Optional Feature</u>

When FGC or FGD is ordered with the SS7 optional feature, in addition to information listed in Section 5.2.1(C), preceding, the customer shall specify a reference to existing signaling connections or reference a related SS7 signaling connection order. When ordering SS7 signaling, the customer shall provide the Signaling Transfer Point codes, location identifier codes and circuit identifier codes. In addition, the customer shall work cooperatively with the Telephone Company to determine the number of SS7 signaling connections required to handle its signaling traffic.

Issued: June 15, 2012

Effective: June 19, 2012

Amanda Molina Manager of Revenue Requirements 505 Plaza Circle, Suite 200 Orange Park, FL 32073

ACCESS SERVICE

5. <u>Access Ordering</u> (Cont'd)

- 5.2 Ordering Requirements (Cont'd)
 - 5.2.1 <u>Switched Access Service</u> (Cont'd)
 - (E) <u>SS7 Optional Feature</u> (Cont'd)

For 800 Data Base Access Service, as described in Sections 6.1.3(A) and (C), following, the customer must order FGC or FGD to those access tandems or end offices designated as Service Switching Points (SSP) for 800 data base service or to those non-SSP equipped end offices that can accommodate direct trunking of originating 800 calls. SSP equipped end offices and access tandems and non-SSP equipped end offices that can accommodate direct trunking of originating 800 calls are designated in National Exchange Carrier Association, Inc. Tariff F.C.C. No. 4. Certain SSP equipped end offices that cannot accommodate direct trunking of originating 800 series (other than the 800 Service Access Code) calls are designated in National Exchange Carrier Association, Inc. Tariff F.C.C. No. 4. All traffic originating from end offices not equipped to provide SS7 signaling and routing, not able to accommodate direct trunking of originating 800 series calls, or equipped with SS7 signaling but not able to accommodate direct trunking of originating 800 series (other than the 800 Service Access Code) calls, require routing via an access tandem where SSP functionally is available.

Issued: June 15, 2012

Effective: June 19, 2012

Amanda Molina Manager of Revenue Requirements 505 Plaza Circle, Suite 200 Orange Park, FL 32073

ACCESS SERVICE

5. <u>Access Ordering</u> (Cont'd)

- 5.2 Ordering Requirements (Cont'd)
 - 5.2.2 Special Access Service

When placing an order for Special Access Service the customer must specify:

- The customer designated premises or hubs involved;
- Type of service (e.g., Voice Grade, High Capacity, etc.);
- The channel interface(s);
- Technical specification package;
- Options desired;
- For multipoint services, the channel interface at each customer designated premises may, at the request of the customer, be different but all such interfaces shall be compatible; and
- That the traffic consists of less than ten percent interstate traffic.

All part-time Video and Program Audio services are subject to a service inquiry. A service inquiry is a request to the Telephone Company to determine if facilities exist to provide the service ordered and to determine the service date on which service can be provided to the customer.

When ordering bridging and/or multiplexing, the customer must specify the telephone company hub(s) from which they desire service. The customer must specify only those hubs that provide the type of service ordered and interconnect with the wire center(s) from which the customer requires service. The Wire Center section of National Exchange Carrier Association, Inc. Tariff F.C.C. No.4 identifies hub types and multiplexing functions (e.g., Digital Data, High Capacity Multiplexing).

Issued: June 15, 2012

Effective: June 19, 2012

Amanda Molina Manager of Revenue Requirements 505 Plaza Circle, Suite 200 Orange Park, FL 32073

ACCESS SERVICE

5. <u>Access Ordering</u> (Cont'd)

5.2 Ordering Requirements (Cont'd)

5.2.3 WATS or WATS-type Services

Special Access Service may be ordered for connection with FGA, FGB, FGC or FGD Switched Access Service at Telephone Company designated WATS Serving Offices (WSOs) for the provision of WATS or WATS-type Services and may be ordered separately by a customer other than the customer which orders the FGA, FGB, FGC or FGD Switched Access Service. For the Special Access Service the customer shall specify:

- The customer designated premises at which the Special Access Service terminates;
- The type of line (i.e., two-wire or four-wire);
- The type of calling (i.e., originating, terminating or two-way); and
- The type of Supervisory Signaling.

When the optional screening, switching and/or recording functions are not provided at the customer serving wire center, Channel Mileage, as set forth in Section 7.2.1(B), following, must be ordered between that wire center and the nearest WSO where the screening, switching and/or recording functions can be provided.

5.2.4 Mixed Use Facilities - Switched and Special Access

Mixed use is the provision of both Switched and Special Access Services over the same High Capacity facilities. Mixed use facilities to a hub will be ordered and provided as Special Access Service. Where mixed use is employed, individual services utilizing these facilities must be ordered either as Switched Access Service or Special Access Service as further elaborated and set forth in Sections 6.4.7 and 7.2.7, following. When placing the order for the individual service(s), the customer must specify a channel assignment for each service ordered.

Issued: June 15, 2012

Effective: June 19, 2012

Amanda Molina Manager of Revenue Requirements 505 Plaza Circle, Suite 200 Orange Park, FL 32073

ACCESS SERVICE

5. <u>Access Ordering</u> (Cont'd)

5.2 Ordering Requirements (Cont'd)

5.2.5 <u>Miscellaneous Services</u>

Testing Service, Additional Labor, and Special Facilities Routing shall be ordered with an Access Order or may subsequently be added to a pending order at any time up to and including the service date for the access service. When miscellaneous services are added to a pending order a service date change may be required. When a service date change is required, the Service Date Change Charge as set forth in Section 17.4.1(B), following, will apply. When miscellaneous services are added to a pending order, charges for a Design Change as set forth in Section 17.4.1(C), following, will apply when an engineering review is required. If both a service date change and an engineering review are required, both the Service Date Change Charge and the Design Change Charge will apply as set forth in Section 5.4.3(B), following.

The rates and charges for these services, as set forth in Section 17.4.1(B) and (C), following, will apply in addition to the ordering charges set forth in Section 17.4.1(A), following, and the rates and charges for the Access Service with which they are associated.

Additional Engineering is not an ordering option, but will be applied to an Access Order when the Telephone Company determines that Additional Engineering is necessary to accommodate a customer request. Additional Engineering will only be required as set forth in Section 13.1, following. When it is required, the customer will be so notified and will be furnished with a written statement setting forth the justification for the Additional Engineering as well as an estimate of the charges. If the customer agrees to the Additional Engineering, a firm order will be established. If the customer does not want the service or facilities after being notified that Additional Engineering of Telephone Company facilities is required, the order will be withdrawn and no charges will apply.

Issued: June 15, 2012

Effective: June 19, 2012

Amanda Molina Manager of Revenue Requirements 505 Plaza Circle, Suite 200 Orange Park, FL 32073

5. <u>Access Ordering</u> (Cont'd)

5.3 Access Orders For Services Provided By More Than One Telephone Company

Access Services provided by more than one telephone company are services where one end of the Local Transport, Directory Transport, or Channel Mileage element is in the operating territory of one Telephone Company and the other end of the element is in the operating territory of a different Telephone Company or where the Interim NXX Translation service and the end office are not provided by the same telephone company.

The ordering procedure for this service is dependent upon the billing arrangement, as set forth in Section 2.4.7, preceding, to be used by the Telephone Companies involved in providing the Access Service. The Telephone Company will notify the customer which of the ordering procedures will apply.

5.3.1 Non Meet Point Billing Ordering - FGA

(A) Single Company Billing Ordering

The telephone company receiving the order from the customer will arrange to provide the service and bill the customer as set forth in Section 2.4.7(A)(1), preceding. The customer will place the order with the Telephone Company as follows:

- For FGA Switched Access Service, the customer will place the order with the Telephone Company in whose territory the first point of switching is located. The first point of switching is the dial tone office.
- When the first point of switching is not in the same Telephone Company's territory as the Interexchange Carrier premises, the customer must supply a copy of the order to the Telephone Company in whose territory the Interexchange Carrier premises is located and any other Telephone Company(s) involved in providing the service. When service is provided through a centralized equal access provider, the customer must supply a copy of the order to that provider.

Issued: June 15, 2012

Effective: June 19, 2012

Amanda Molina Manager of Revenue Requirements 505 Plaza Circle, Suite 200 Orange Park, FL 32073

ACCESS SERVICE

5. <u>Access Ordering</u> (Cont'd)

5.3 Access Orders For Services Provided By More Than One Telephone Company (Cont'd)

5.3.2 Meet Point Billing Ordering

Each Telephone Company will provide its portion of the Access Service within its operating territory to an interconnection point(s) with the other Telephone Company(s). Billing Percentages will be determined by the Telephone Companies involved in providing the Access Service and listed in National Exchange Carrier Association, Inc. Tariff F.C.C. No. 4. Each Telephone Company will bill the customer for its portion of the service as set forth in Section 2.4.7(B), preceding. All other appropriate charges in each Telephone Company tariff are applicable.

For the service(s) ordered as set forth following, the customer must also supply a copy of the order to the Telephone Company in whose operating territory a customer designated premises is located and any other Telephone Company(s) involved in providing the service. Additionally, when service is provided through a centralized equal access provider, the customer must supply a copy of the order to that provider.

- (A) For FGA and FGB Switched Access Services, the customer must place an order with the Telephone Company in whose territory the first point of switching is located, (i.e., FGA - dial tone office, FGB - access tandem or end office). The Telephone Company will designate the first point(s) of switching for FGB Switched Access Services where the Telephone Company elects to provide equal access through a centralized equal access arrangement. Those Telephone Company offices providing equal access through centralized equal access arrangements are identified in National Exchange Carrier Association, Inc. Tariff F.C.C. No. 4.
- (B) For FGC and FGD Switched Access Services, the customer must place an order with the Telephone Company in whose territory the end office is located. Customers may, at their option, order FGD to the access tandem. When ordered to the access tandem, and the access tandem and the end office are not in the same Telephone Company operating territory, the customer must also supply a copy of the order to each additional Telephone Company subtending the access tandem.

Issued: June 15, 2012

Effective: June 19, 2012

Amanda Molina Manager of Revenue Requirements 505 Plaza Circle, Suite 200 Orange Park, FL 32073

ACCESS SERVICE

5. <u>Access Ordering</u> (Cont'd)

- 5.3 Access Orders For Services Provided By More Than One Telephone Company (Cont'd)
 - 5.3.2 <u>Meet Point Billing Ordering</u> (Cont'd)
 - (C) Customers ordering Special Access Service to be interconnected with Switched Access Services at Telephone Company designated WATS Serving Offices for the provision of WATS or WATS-type Services must place an order with each Telephone Company in whose territory the end office and the WATS Serving Office are located, if they are not collocated.
 - (D) Except for Special Access Service as set forth in (C), above, or as set forth in (E), below, the customer may place the order for a Special Access Service with either Telephone Company.
 - (E) For Special Access Service involving a hub(s), the customer must place the order with the Telephone Company(s) in whose territory the hub(s) is located.
 - (F) For Directory Assistance Service, the customer must place an order with the Telephone Company in whose territory the Directory Assistance Location is located.
 - (G) For initiation, additions, changes or deletions to the Interim NXX Translation code(s), the customer must place an order with the Telephone Company who provides the Interim NXX Translation. The customer must also provide a copy of the order to the Telephone Companies subtending the Interim NXX Translation office.

Issued: June 15, 2012

Effective: June 19, 2012

Amanda Molina Manager of Revenue Requirements 505 Plaza Circle, Suite 200 Orange Park, FL 32073

ACCESS SERVICE

5. <u>Access Ordering</u> (Cont'd)

5.4 Charges Associated with Access Ordering

5.4.1 Access Order Charge

The Access Order Charge is applied to all customer requests for new Special Access, Switched Access, and Directory Assistance Services. In addition, the Access Order Charge is applicable to customer requests for additions, changes or rearrangements to existing Special Access, Switched Access, and Directory Assistance Services, with the following exceptions:

The Access Order Charge does not apply:

- When a Service Date Change Charge is applicable;
- When a Design Change Charge is applicable;
- To administrative changes as set forth in Sections 6.4.1(B)(3) and 7.2.2(C)(3), following;
- When a change to a pending order does not result in the cancellation of the pending order and the issuance of a new order;
- When the Interim NXX Translation charge is applicable;
- When a Miscellaneous Service Order Charge is applicable;
- When a PIC Change Charge is applicable;
- When a Telephone Company initiated network reconfiguration requires a customer's existing access service to be reconfigured;
- When a service with an ICB rate is converted to a similar service with a non-ICB tariff rate prior to the expiration of the ICB;

The Access Order Charge will be applied on a per order basis to each order received by the Telephone Company or copy of an order received by the Telephone Company pursuant to Sections 5.3.1 and 5.3.2, preceding, except by the Telephone Company applying the Interim NXX Translation Charge, and is in addition to other applicable charges as set forth in this and other sections of this tariff.

The Access Order Charge will be applied on a per order basis for any change, rearrangement or addition of CICs to an existing FGB or FGD trunk group.

Issued: June 15, 2012

Effective: June 19, 2012

Amanda Molina Manager of Revenue Requirements 505 Plaza Circle, Suite 200 Orange Park, FL 32073

ACCESS SERVICE

5. <u>Access Ordering</u> (Cont'd)

5.4 <u>Charges Associated with Access Ordering (Cont'd)</u>

5.4.2 <u>Miscellaneous Service Order Charge</u>

A Miscellaneous Service Order Charge, as set forth in Section 17.4.1(D), following, applies to any service, or combination of services ordered simultaneously from Section 13 of the tariff for which a service order is not already pending, with the exception of Presubscription (Section 13.4) which does not have the charge applied. The Miscellaneous Service Order Charge is an administrative charge designed to compensate for the expenses associated with service order issuance.

The charge always applies to the following services since a pending service order would not exist:

- Overtime Repair (Section 13.2.2);
- Standby Repair (Section 13.2.3);
- Testing and Maintenance with other Telephone Companies other than when in conjunction with Acceptance Testing (Section 13.2.4);
- Other Labor (Section 13.2.5); and
- Maintenance of Service (Section 13.3.2).

The Miscellaneous Service Order Charge will also apply to the following services if they are ordered subsequent to the initial installation of the associated access service, thereby, necessitating the issuance of another service order:

Controller Arrangement [Section 13.3.4(A)].

The charge does not apply to the following services since there would exist a pending service order:

- Additional Engineering (Section 13.1);
- Overtime Installation (Section 13.2.1);
- Standby Acceptance Testing (Section 13.2.3);
- Testing and Maintenance with other Telephone Companies when in conjunction with Acceptance Testing (Section 13.2.4); and
- Additional Cooperative Acceptance Testing [Sections 13.3.1(A)(1) and 13.3.1(B)(1)].

Issued: June 15, 2012

Effective: June 19, 2012

Amanda Molina Manager of Revenue Requirements 505 Plaza Circle, Suite 200 Orange Park, FL 32073

ACCESS SERVICE

5. <u>Access Ordering</u> (Cont'd)

5.4 <u>Charges Associated with Access Ordering</u> (Cont'd)

5.4.3 Access Order Change Charges

Access Order changes involve service date changes and design changes. The customer may request a change of its Access Order prior to the service date. The Telephone Company will make every effort to accommodate a requested change when it is able to do so with the normal work force assigned to complete such an order within normal business hours. If the change cannot be made with the normal work force during normal business hours, the Telephone Company will notify the customer. If the customer still desires the Access Order change, the Telephone Company will schedule a new service date as set forth in Section 5.1.2, preceding. All charges for Access Order changes, as set forth in Section 17.4.1(B) and (C), following, will apply on a per occurrence basis.

Any increase in the number of ordered: (1) Special Access Service channels, or (2) Switched Access Service lines, trunks, busy hour minutes of capacity, will be treated as a new Access Order (for the increased amount only).

If order changes are necessary to satisfy the transmission performance for a Special Access Service ordered by a customer, these changes will be made without order change charges being incurred by the customer.

(A) Service Date Change

The customer may request a change of service date on a pending Access Order prior to the service date. A change of service date is a change of the scheduled service date by the customer to either an earlier date or a later date which does not exceed 30 calendar days from the original service date.

If the Telephone Company determines that the customer's request can be accommodated without delaying the service dates for orders of other customers, the service date will be changed and the Service Date Change Charge, as set forth in Section 17.4.1(B), following, will be applied to the order.

Issued: June 15, 2012

Effective: June 19, 2012

Amanda Molina Manager of Revenue Requirements 505 Plaza Circle, Suite 200 Orange Park, FL 32073

ACCESS SERVICE

5. <u>Access Ordering</u> (Cont'd)

- 5.4 <u>Charges Associated with Access Ordering</u> (Cont'd)
 - 5.4.3 Access Order Change Charges (Cont'd)
 - (A) <u>Service Date Change</u> (Cont'd)

If the service date is changed to an earlier date, and the Telephone Company determines additional labor is necessary to meet the earlier service date requested by the customer, the customer will be notified by the Telephone Company that Expedited Order Charges as set forth in Section 5.1.2, preceding, apply. Such charges will apply in addition to the Service Date Charge Charge.

If the requested service date exceeds 30 calendar days following the original service date, and the Telephone Company determines that the customer's request can be accommodated, the Telephone Company will cancel the original order and apply the Cancellation Charges as set forth in Section 5.5.3, following. A new Access Order with a new service date will be issued. The Service Date Charge Charge will not apply; however, the Access Order Charge will apply to the new order.

If the service date is changed due to a design change as set forth in (B), following, the Service Date Change Charge will apply.

(B) <u>Design Change</u>

The customer may request a design change to the service ordered prior to the requested service date. A design change is any change to an Access Order which requires engineering review. An engineering review is a review, by Telephone Company personnel, of the service ordered and the requested changes to determine what changes in the design, if any, are necessary to meet the changes requested by the customer. Design changes include such things as the addition or deletion of optional features or functions or a change in the type of Transport Termination (Switched Access only), type of channel interface, type of Interface Group or technical specification package. Design changes do not include a change of customer designated premises, first point of switching, Feature Group type or Special Access Service channel type. Changes of this nature will require the issuance of a new order and the cancellation of the original order with appropriate cancellation charges applied.

Issued: June 15, 2012

Effective: June 19, 2012

Amanda Molina Manager of Revenue Requirements 505 Plaza Circle, Suite 200 Orange Park, FL 32073

ACCESS SERVICE

5. Access Ordering (Cont'd)

- 5.4 <u>Charges Associated with Access Ordering</u> (Cont'd)
 - 5.4.3 Access Order Change Charges (Cont'd)
 - (B) <u>Design Change</u> (Cont'd)

The Telephone Company will review the requested change, notify the customer whether the change is a design change, if the change can be accommodated and if a new service date is required. If the customer authorizes the Telephone Company to proceed with the design change, a Design Change Charge as set forth in Section 17.4.1(C), following, will apply in addition to the charge for Additional Engineering as set forth in Section 17.4.2, following. If a change of service date is required, the Service Date Change Charge as set forth in Section 17.4.1(B), following, will also apply. The Access Order Charge as specified in Section 17.4.1(A), following, does not apply.

5.5 Minimum Periods and Cancellations

5.5.1 Minimum Periods

The minimum period for part-time Video and Program Audio Special Access Services is one day as set forth in Section 7.2.4, following, even though the service will be provided only for the duration of the event specified on the order (e.g., one-half hour, two hours, five hours, etc.).

The minimum period for Switched Access High Capacity DS3 Entrance Facilities and Direct Trunked Transport is as set forth in Section 6.1.3(A), following. The minimum period for Special Access High Capacity Service is as set forth in Section 7.2.4, following.

The minimum period for which Directory Assistance Service and the Directory Assistance Access Service is provided and for which charges apply is six months. A minimum period of six months applies for each additional period of service ordered or extended.

Switched Access usage rated services (i.e., End Office, and Tandem Switched Transport) have no minimum period.

The minimum period for which all other Access Service is provided and for which charges are applicable, is one month.

Issued: June 15, 2012

Effective: June 19, 2012

Amanda Molina Manager of Revenue Requirements 505 Plaza Circle, Suite 200 Orange Park, FL 32073

ACCESS SERVICE

- 5. Access Ordering (Cont'd)
 - 5.5 <u>Minimum Periods and Cancellations</u> (Cont'd)
 - 5.5.2 Development of Minimum Period Charges

When Access Service is disconnected after commencement of service but prior to the expiration of the minimum period, charges are applicable for the balance of the minimum period. A disconnect constitutes facilities being returned to available inventory.

The Minimum Period Charge for monthly billed services will be determined as follows:

- (A) For flat rated Switched Access Service, the charge for a month or fraction thereof is equal to the applicable recurring charges plus any nonrecurring charges and/or Special Construction charge(s) that may be due.
- (B) For Special Access Service, the charge for a month or fraction thereof is the applicable monthly rates for the appropriate channel or service type plus any optional features, nonrecurring charges, and/or Special Construction charge(s) that may apply.
- (C) The Minimum Period Charge for part-time Video and Program Audio Services is the applicable daily rate for the appropriate channel type as set forth in Section 7.2.4, following.
- (D) The Minimum Period Charge for Directory Access Service is developed as set forth in Section 9.4.4, following.

Issued: June 15, 2012

Effective: June 19, 2012

Amanda Molina Manager of Revenue Requirements 505 Plaza Circle, Suite 200 Orange Park, FL 32073

ACCESS SERVICE

- 5. Access Ordering (Cont'd)
 - 5.5 Minimum Periods and Cancellations (Cont'd)
 - 5.5.3 Cancellation of an Access Order
 - (A) A customer may cancel an Access Order for the installation of service on any date prior to the service date. The cancellation date is the date the Telephone Company receives written or verbal notice from the customer that the order is to be canceled. The verbal notice must be followed by written confirmation within 10 days. If a customer or a customer's end user is unable to accept Access Service within 30 calendar days after the original service date, the customer has the choice of the following options:
 - The Access Order shall be canceled and charges set forth in (B), following, will apply; or
 - Billing for the service will commence.

In such instances, the cancellation date or the billing date, depending on which option is selected by the customer, shall be the 31st day beyond the original service date of the Access Order.

- (B) When a customer an Access Order for the installation of service, a Cancellation Charge will apply as follows:
 - (1) Installation of Switched Access or Special Access Service facilities is considered to have started when the Telephone Company incurs any cost in connection therewith or in preparation thereof which would not otherwise have been incurred.
 - (2) Where the customer cancels an Access Order prior to the start of installation of access facilities, no charges shall apply.

Issued: June 15, 2012

Effective: June 19, 2012

Amanda Molina Manager of Revenue Requirements 505 Plaza Circle, Suite 200 Orange Park, FL 32073

ACCESS SERVICE

- 5. <u>Access Ordering</u> (Cont'd)
 - 5.5 Minimum Periods and Cancellations (Cont'd)
 - 5.5.3 <u>Cancellation of an Access Order</u> (Cont'd)
 - (B) (Cont'd)
 - (3) Where installation of access facilities has been started prior to the cancellation, the charges specified in (a) or (b) following, whichever is lower, shall apply.
 - (a) A charge equal to the costs incurred in such installation, less estimated net salvage. Such costs include the nonrecoverable cost of equipment and material ordered, provided or used, plus the nonrecoverable cost of installation and removal including the costs of engineering, labor, supervision, transportation, rights-ofway and other associated costs;
 - (b) The minimum period charges for Switched Access or Special Access Service ordered by the customer, as set forth in Section 5.5.2, preceding.
 - (C) When a customer cancels an order for the discontinuance of service, no charges apply for the cancellation.
 - (D) If the Telephone Company misses a service date by more than 30 days and such delay is not requested or caused by the customer (excluding those circumstances where the date is missed due to acts of God, governmental requirements, work stoppages and civil commotions), the customer may cancel the Access Order without incurring cancellation charges.

5.5.4 Partial Cancellation Charge

Any decrease in the number of ordered: (1) Special Access Service channels, or (2) Switched Access Service lines, trunks, or busy hour minutes of capacity, will be treated as a partial cancellation and charges will be determined as set forth in Section 5.5.3(B), preceding.

Issued: June 15, 2012

Effective: June 19, 2012

Amanda Molina Manager of Revenue Requirements 505 Plaza Circle, Suite 200 Orange Park, FL 32073

6. <u>Switched Access Service</u>

6.1 <u>General</u>

Switched Access Service, which is available to customers for their use in furnishing their services to end users, provides a two-point communications path between a customer designated premises and an end user's premises. It provides for the use of common terminating, switching, and trunking facilities and for the use of common subscriber plant of the Telephone Company. Switched Access Service provides for the ability to originate calls from an end user's premises to a customer designated premises, and to terminate calls from a customer designated premises to an end user's premises in the LATA where it is provided. Specific references to material describing the elements of Switched Access Service are provided in Sections 6.1.3 and 6.5 through 6.8, following.

Rates and charges for Switched Access Service depend generally on the specific Feature Group ordered by the customer (e.g., for MTS or WATS services or MTS/WATS equivalent services, and whether it is provided in a Telephone Company end office that is equipped to provide equal or non-equal access). Rates and charges for Switched Access Service are set forth in Section 17.2, following. The application of rates for Switched Access other than Switched Access Service, (e.g., a customer's interLATA toll message service), may also be applicable when Switched Access Service is used in conjunction with these other services. Descriptions of such applicability are provided in Sections 6.4.5, 6.4.9, 6.5.1(H), 6.5.3, 6.6.1(G), 6.6.2(D), 6.7.1(F), and 6.8.1(E), following. Finally, a credit is applied against line side Switched Access Service charges as described in Section 6.4.8, following.

6.1.1 Description and Provision of Switched Access Service Arrangements

(A) <u>Description</u>

Switched Access Service is provided in four different Feature Group arrangements which are service categories of standard and optional features. These are differentiated by their technical characteristics, (e.g., line side vs. trunk side connection at the Telephone Company first point of switching). They are also differentiated by optional feature availability and the manner in which the end user accesses them in originating calling, (e.g., with or without access codes of various lengths and digits).

Except as provided for in Section 6.1.3(A)(1) following, the provision of each Feature Group requires Local Transport facilities, including an Entrance Facility, and the appropriate End Office functions.

Issued: June 15, 2012

Effective: June 19, 2012

Amanda Molina Manager of Revenue Requirements 505 Plaza Circle, Suite 200 Orange Park, FL 32073

6. <u>Switched Access Service</u> (Cont'd)

6.1 <u>General</u> (Cont'd)

6.1.1 Description and Provision of Switched Access Service Arrangements (Cont'd)

(A) <u>Description</u> (Cont'd)

In addition, Special Access Service may, at the option of the customer, be connected with FGA, FGB, FGC, or FGD at Telephone Company designated WATS Serving Offices.

There are three specific transmission specifications (i.e., Types A, B and C) that have been identified for the provision of Feature Groups. The technical specifications for the Entrance Facility and Direct Trunked Transport are the same as those set forth in Section 7, following, for Voice Grade and High Capacity Services. The specifications provided are dependent on the Interface Group and the routing of the service, (i.e., whether the service is routed directly to the end office or via an access tandem). The parameters for the transmission specifications are set forth in Section 15.1.2, following.

Feature Groups are arranged for either originating, terminating or two-way calling, based on the customer end office switching capacity ordered. Originating calling permits the delivery of calls from Telephone Exchange Service locations to the customer designated premises. Terminating calling permits the delivery of calls from the customer designated premises to Telephone Exchange Service locations. Two-way calling permits the delivery of calls in both directions, but not simultaneously. The Telephone Company will determine the type of calling to be provided unless the customer requests that a different type of directional calling is to be provided. In such cases, the Telephone Company will work cooperatively with the customer to determine the directionality.

There are various optional features associated with Local Transport, Common Switching and Transport Termination, available with the Feature Groups. In addition, the Interim NXX Translation and Operator Transfer Service optional features are available with FGC and FGD.

Issued: June 15, 2012

Effective: June 19, 2012

Amanda Molina Manager of Revenue Requirements 505 Plaza Circle, Suite 200 Orange Park, FL 32073

6. <u>Switched Access Service</u> (Cont'd)

- 6.1 <u>General</u> (Cont'd)
 - 6.1.1 Description and Provision of Switched Access Service Arrangements (Cont'd)
 - (A) <u>Description</u> (Cont'd)

Operator Transfer Services will be provided over FGC or FGD Switched Access Service trunks from the operator service location to the customer's premises. Where required by technical limitations, a separate FGC or FGD trunk group will be established for Operator Transfer Service. The operator service location will provide trunk answer and disconnect supervisory signaling to the customer.

Detailed descriptions of each of the available Feature Groups are set forth in Sections 6.5 through 6.8, following. Each Feature Group is described in terms of its specific physical characteristics and calling capabilities, the optional features available for use with it and the standard testing capabilities.

The Common Switching and Transport Termination optional features, which are described in Section 6.10, following, unless specifically stated otherwise, are available at all Telephone Company end office switches.

(B) Manner of Provision

Switched Access is furnished in either quantities of lines or trunks, or in busy hour minutes of capacity (BHMCs). FGA Access and FGB Access are furnished on a per-line or per-trunk basis respectively. FGC Access and FGD Access are furnished on a BHMC basis and on a per trunk basis as set forth in Section 5.2, preceding.

BHMCs are differentiated by type and directionality of traffic carried over a Switched Access Service arrangement. Differentiation of traffic among BHMC types is necessary for the Telephone Company to properly design Switched Access Service to meet the traffic carrying capacity requirement of the customer.

Issued: June 15, 2012

Effective: June 19, 2012

Amanda Molina Manager of Revenue Requirements 505 Plaza Circle, Suite 200 Orange Park, FL 32073

ACCESS SERVICE

6. <u>Switched Access Service</u> (Cont'd)

6.1 <u>General</u> (Cont'd)

6.1.1 Description and Provision of Switched Access Service Arrangements (Cont'd)

(B) <u>Manner of Provision</u> (Cont'd)

There are three major BHMC categories identified as: Originating, Terminating, and Directory Assistance. Originating BHMCs represent access capacity within a LATA for carrying traffic from the end user to the customer; Terminating BHMCs represent access capacity within a LATA for carrying traffic from the customer to the end user; and, Directory Assistance BHMCs represent access capacity within a LATA for carrying Directory Assistance traffic from the customer to a Directory Assistance location. When ordering capacity for FGC Access or FGD Access in BHMCs, the customer must, at a minimum, specify such access capacity in terms of Originating BHMCs and/or Terminating BHMCs.

Because some customers will wish to further segregate their originating traffic into separate trunk groups, or because segregation may be required by network considerations, originating BHMCs are further categorized into Domestic, 700, 800 series, 900, Operator, IDDD, and Operator Transfer Services. Domestic BHMCs represent access capacity for carrying only domestic traffic other than 700, 800 series, 900, Operator, and Operator Transfer Services traffic; IDDD BHMCs represent access capacity for carrying only international traffic; and, 700, 800 series, 900, Operator, and Operator, and Operator Transfer Services BHMCs represent access capacity for carrying, respectively, only 700, 800 series, 900, Operator, and Operator Transfer Services traffic. When ordering such types of access capacity, the customer must specify Domestic, 700, 800 series, 900, Operator, IDDD, or Operator Transfer Services BHMCs.

6.1.2 Ordering Options and Conditions

Switched Access Service is ordered under the Access Order provisions set forth in Section 5.2, preceding. Also, included in that section are regulations concerning miscellaneous service order charges which may be associated with Switched Access Service ordering (e.g., Service Date Changes, Cancellations, etc.).

Issued: June 15, 2012

Effective: June 19, 2012

Amanda Molina Manager of Revenue Requirements 505 Plaza Circle, Suite 200 Orange Park, FL 32073

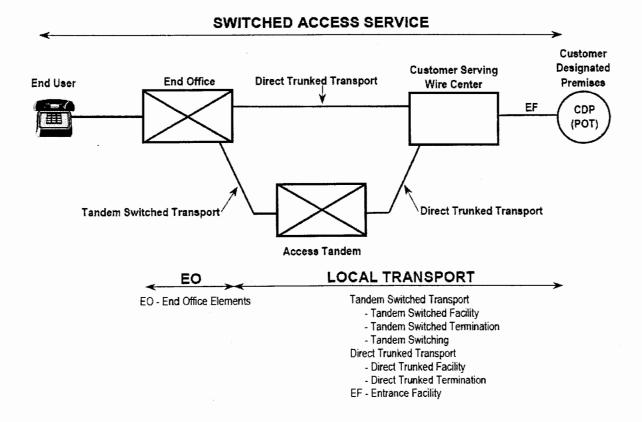
6. <u>Switched Access Service</u> (Cont'd)

- 6.1 <u>General</u> (Cont'd)
 - 6.1.3 <u>Rate Categories</u>

There are three rate categories which apply to Switched Access Service:

- Local Transport (described in Section 6.1.3(A), following)
- End Office (described in Section 6.1.3(B), following)
- Chargeable Optional Features (described in Section 6.1.3(C), following)

The following diagram depicts a generic view of the components of Switched Access Service and the manner in which the components are combined to provide a complete Access Service.



Issued: June 15, 2012

Amanda Molina Manager of Revenue Requirements 505 Plaza Circle, Suite 200 Orange Park, FL 32073

TL715 - Access Services Tariff FPSC Scan Verified 7/18/2015 Effective: June 19, 2012

6. <u>Switched Access Service</u> (Cont'd)

- 6.1 <u>General</u> (Cont'd)
 - 6.1.3 <u>Rate Categories</u> (Cont'd)
 - (A) Local Transport

The Local Transport rate category establishes the charges related to the transmission and tandem switching facilities between the customer designated premises and the end office switch(es), which may be a Remote Switching Module(s) or WATS Serving Office, where the customer's traffic is switched to originate or terminate the customer's communications. Mileage measurement rules are set forth in Section 6.4.6, following, and in this section.

Local Transport is a two-way voice frequency transmission path composed of facilities determined by the Telephone Company. The twoway voice frequency transmission path permits the transport of calls in the originating direction (from the end user end office switch to the customer designated premises) and in the terminating direction (from the customer designated premises to the end office switch), but not simultaneously. The voice frequency transmission path may be comprised of any form or configuration of plant capable of and typically used in the telecommunications industry for the transmission of voice and associated telephone signals within the frequency bandwidth of approximately 300 to 3000 Hz. The customer must specify the choice of facilities (i.e. Voice Grade 2 or 4 wire or High Capacity DS1 or DS3) to be used in the provision of the Direct Trunked Transport or Entrance Facility. High Capacity DS3 facilities are only available at wire centers identified in National Exchange Carrier Association, Inc. Tariff F.C.C. No. 4.

The customer must specify when ordering (1) whether the service is to be directly routed to an end office switch or through an access tandem switch, (2) the type of Direct Trunked Transport and whether it will overflow to Tandem Switched Transport when service is directly routed to an end office, (3) the type of Entrance Facility, where applicable, (4) the directionality of the service, and (5) when multiplexing is required, the hub(s) at which the multiplexing will be provided.

Issued: June 15, 2012

Effective: June 19, 2012

Amanda Molina Manager of Revenue Requirements 505 Plaza Circle, Suite 200 Orange Park, FL 32073

6. <u>Switched Access Service</u> (Cont'd)

- 6.1 <u>General</u> (Cont'd)
 - 6.1.3 <u>Rate Categories</u> (Cont'd)
 - (A) <u>Local Transport</u> (Cont'd)

When the customer has both Tandem Switched Transport and Direct Trunked Transport at the same end office, the customer will be provided Alternate Traffic Routing as set forth in Section 6.4.6(D), following.

Direct Trunked Transport is available at all tandems and at all end offices except those end offices identified in National Exchange Carrier Association, Inc. Tariff F.C.C. No. 4 as not having the capability to provide Direct Trunked Transport. Direct Trunked Transport is not available: (1) from end offices that provide equal access through a centralized equal access arrangement, or (2) from end offices that lack recording or measurement capability, or (3) on the FGC LEC IntraLATA Toll network.

Normally, Direct Trunked Transport of originating 800 series calls from an end office is available only from Service Switching Point (SSP) equipped end offices. However, certain SSP equipped end offices cannot accommodate the direct trunking of the 800 series (other than the 800 service access code) service access codes. These end offices are identified in National Exchange Carrier Association, Inc. Tariff F.C.C. No. 4. Additionally, certain non-SSP equipped end offices can accommodate direct trunking of originating 800 series calls. These end offices are also identified in National Exchange Carrier Association, Inc. Tariff F.C.C. No. 4.

Unless otherwise ordered by the F.C.C., where the Telephone Company elects to provide equal access through a centralized equal access arrangement, the Telephone Company will designate the Serving Wire Center (SWC). The designated SWC will normally be that wire center which provides dial tone to the Telephone Company centralized equal access tandem office identified in National Exchange Carrier Association, Inc. Tariff F.C.C. No. 4.

Issued: June 15, 2012

Effective: June 19, 2012

Amanda Molina Manager of Revenue Requirements 505 Plaza Circle, Suite 200 Orange Park, FL 32073

6. <u>Switched Access Service</u> (Cont'd)

- 6.1 <u>General</u> (Cont'd)
 - 6.1.3 <u>Rate Categories</u> (Cont'd)
 - (A) <u>Local Transport</u> (Cont'd)

When service is provided in cooperation with a non telephone company provider of centralized equal access, the SWC will be that wire center which would normally provide dial tone to the Telephone Company point of interconnection with the non telephone company provider of centralized equal access specified in the tariff of the centralized equal access provider. Those Telephone Company offices providing equal access through centralized arrangements are identified in National Exchange Carrier Association, Inc. Tariff F.C.C. No. 4.

Local Transport is provided at the rates and charges set forth in Section 17.2.2 following. The application of these rates with respect to individual Feature Groups is as set forth in Section 6.4.1(C), following. When more than one Telephone Company is involved in providing the Switched Access Service, the Local Transport rates are applied as set forth in Section 2.4.7, preceding.

The Local Transport Rate Category includes four classifications of rate elements: (1) Entrance Facility, (2) Direct Trunked Transport, (3) Tandem Switched Transport, and (4) Multiplexing.

(1) <u>Entrance Facility</u>

The Entrance Facility recovers a portion of the costs associated with a communications path between a customer designated premises and the serving wire center of that premises. Included as part of the Entrance Facility is a standard channel interface arrangement which defines the technical characteristics associated with the type of facilities to which the access service is to be connected at the customer designated premises and the type of signaling capability, if any.

Issued: June 15, 2012

Amanda Molina Manager of Revenue Requirements 505 Plaza Circle, Suite 200 Orange Park, FL 32073

TL715 - Access Services Tariff FPSC Scan Verified 7/18/2015 Effective: June 19, 2012

- 6. <u>Switched Access Service</u> (Cont'd)
 - 6.1 <u>General</u> (Cont'd)
 - 6.1.3 <u>Rate Categories</u> (Cont'd)
 - (A) Local Transport (Cont'd)
 - (1) <u>Entrance Facility</u> (Cont'd)

Three types of Entrance Facility are available:

- Voice Grade 2 or 4 wire (an analog channel with an approximate bandwidth of 300 to 3000 hz);
- High Capacity DS1 (an isochronous serial digital channel with a rate of 1.544 Mbps);
- High Capacity DS3 (an isochronous serial digital channel with a rate of 44.736 Mbps);

The minimum period for which a High Capacity DS3 Entrance Facility is provided is twelve months.

One charge applies for each Entrance Facility that is terminated at a customer designated premises. This charge, specified in Section 17.2.2(A), following, will apply even if the customer designated premises and the serving wire center are collocated in a Telephone Company building, except as provided for below.

The Entrance Facility charge specified in Section 17.2.2(A), following, will not apply when: (1) the customer designated premises and serving wire center are physically (including caged, cageless, shared and adjacent arrangements) or virtually collocated as those terms are used in 47 C.F.R. § 51.323 and (2) the customer obtains such collocation for the purpose of interconnection with the Telephone Company's network for the transmission and routing of telephone exchange service, exchange access or both, and for the purpose of providing local exchange or exchange access services to its customers.

A customer's Local Transport may be connected to the Entrance Facility of another customer, providing the other customer submits a Letter of Authorization for this connection and assumes full responsibility for the cost of the Entrance Facility.

Issued: June 15, 2012

Effective: June 19, 2012

Amanda Molina Manager of Revenue Requirements 505 Plaza Circle, Suite 200 Orange Park, FL 32073

- 6. <u>Switched Access Service</u> (Cont'd)
 - 6.1 <u>General</u> (Cont'd)

1

- 6.1.3 <u>Rate Categories</u> (Cont'd)
 - (A) Local Transport (Cont'd)
 - (2) Direct Trunked Transport

The Direct Trunked Transport rate elements recover a portion of the cost associated with a communications path or circuits dedicated to the use of a single customer between:

- The serving wire center and an end office,
- The serving wire center and a tandem,
- The serving wire center and a hub,
- A hub and an end office,

Direct Trunked Transport is available at all tandems and to all end offices except those end offices identified in National Exchange Carrier Association, Inc. Tariff F.C.C. No. 4 as not having the capability to provide Direct Trunked Transport.

Direct Trunked Transport is not available: (1) from end offices that provide equal access through a centralized equal access arrangement, or (2) from end offices that lack recording or measurement capability, or (3) on the FGC LEC IntraLATA Toll network.

Normally, Direct Trunked Transport of originating 800 series calls from an end office is available only from Service Switching Point (SSP) equipped end offices. However, certain SSP equipped end offices cannot accommodate the direct trunking of the 800 series (other than the 800 service access code) service access codes. These end offices are identified in National Exchange Carrier Association, Inc. Tariff F.C.C. No. 4. Additionally, certain non-SSP equipped end offices can accommodate direct trunking of originating 800 series calls. These end offices are also identified in National Exchange Carrier Association, Inc. Tariff F.C.C. No. 4.

Issued: June 15, 2012

Effective: June 19, 2012

Amanda Molina Manager of Revenue Requirements 505 Plaza Circle, Suite 200 Orange Park, FL 32073

- 6. <u>Switched Access Service</u> (Cont'd)
 - 6.1 <u>General</u> (Cont'd)
 - 6.1.3 <u>Rate Categories</u> (Cont'd)
 - (A) <u>Local Transport</u> (Cont'd)
 - (2) <u>Direct Trunked Transport</u> (Cont'd)

Three types of Direct Trunked Transport are available:

- Voice Grade 2 or 4 wire (an analog channel with an approximate bandwidth of 300 to 3000 hz);
- High Capacity DS1 (an isochronous serial digital channel with a rate of 1.544 Mbps);
- High Capacity DS3 (an isochronous serial digital channel with a rate of 44.736 Mbps);

High Capacity DS3 Direct Trunked Transport can not be terminated at end offices that are not identified as hub offices that provide DS3 to DS1 multiplexing. Additionally, DS1 Direct Trunked Transport can not be terminated at end offices that are not identified as hub offices that provide DS1 to Voice Grade multiplexing or are not electronic end offices. Offices that provide multiplexing functions are identified in National Exchange Carrier Association, Inc. Tariff F.C.C. No. 4.

Direct Trunked Transport rates, specified in Section 17.2.2(B), following, consist of a Direct Trunked Facility rate which is applied on a per mile basis and a Direct Trunked Termination rate which is applied at each end of each measured segment of the Direct Trunked Facility (e.g., at the end office, tandem, hub, and serving wire center). When the Direct Trunked Facility mileage is zero, neither the Direct Trunked Facility rate nor the Direct Trunked Termination rate will apply.

The Direct Trunked Facility rate recovers a portion of the costs of transmission facilities, including intermediate transmission circuit equipment, between the end points of the interoffice circuits.

The Direct Trunked Termination rate recovers a portion of the costs of the circuit equipment that is necessary for the termination of each end of the Direct Trunked Facility.

Issued: June 15, 2012

Effective: June 19, 2012

Amanda Molina Manager of Revenue Requirements 505 Plaza Circle, Suite 200 Orange Park, FL 32073

- 6. <u>Switched Access Service</u> (Cont'd)
 - 6.1 <u>General</u> (Cont'd)
 - 6.1.3 <u>Rate Categories</u> (Cont'd)
 - (A) Local Transport (Cont'd)
 - (2) <u>Direct Trunked Transport</u> (Cont'd)

The minimum period for which a High Capacity DS3 Direct Trunked Transport is provided is twelve months.

(3) <u>Tandem Switched Transport</u>

The Tandem Switched Transport rate elements recover a portion of the costs associated with a communications path between a tandem and an end office on circuits that are switched at a tandem switch.

Tandem Switched Transport rates consist of a Tandem Switching rate, a Tandem Switched Facility rate, and a Tandem Switched Termination rate.

In those instances where an SSP equipped end office is capable of handling 800 traffic on a direct trunked basis but incapable of handling 800 series (other than the 800 service access code) traffic on a direct trunked basis, a full credit will be provided for tandem switched transport charges associated with FGC and FGD service for 888 traffic delivered at the tandem. This results in all 800 series traffic being rated as direct trunked transport regardless of whether the SSP equipped end office is capable of handling 800 series (other than the 800 service access code) traffic on a direct trunked basis. Those SSP equipped end offices that cannot accommodate direct trunking of originating 800 series (other than the 800 service access code) traffic are identified in National Exchange Carrier Association, Inc. Tariff F.C.C. No. 4.

Issued: June 15, 2012

Effective: June 19, 2012

Amanda Molina Manager of Revenue Requirements 505 Plaza Circle, Suite 200 Orange Park, FL 32073

- 6. <u>Switched Access Service</u> (Cont'd)
 - 6.1 <u>General</u> (Cont'd)
 - 6.1.3 <u>Rate Categories</u> (Cont'd)
 - (A) <u>Local Transport</u> (Cont'd)
 - (3) Tandem Switched Transport (Cont'd)
 - (a) The Tandem Switching rate recovers a portion of the costs of switching traffic through an access tandem. The Tandem Switching rate specified in Section 17.2.2(C), following, is applied on a per access minute per tandem basis for all originating and all terminating minutes of use switched at the tandem. Tandem locations are identified in National Exchange Carrier Association, Inc. Tariff F.C.C. No. 4.
 - (b) The Tandem Switched Facility rate recovers a portion of the costs of transmission facilities, including intermediate transmission circuit equipment, between the end points of interoffice circuits. The Tandem Switched Facility rate specified in Section 17.2.2(C), following, is applied on a per access minute per mile basis for all originating and all terminating minutes of use routed over the facility.
 - (c) The Tandem Switched Termination rate recovers a portion of the costs of circuit equipment necessary for the termination of each end of each measured segment of the Tandem Switched Facility. The Tandem Switched Termination rate specified in Section 17.2.2(C), following, is applied on a per access minute basis (for all originating and all terminating minutes of use routed over the facility) at each end of each measured segment of Tandem Switched Facility (e.g., at the end office, FGA dial tone office, host office, and the access tandem).

When the Tandem Switched Facility mileage is zero, neither the Tandem Switched Facility rate nor the Tandem Switched Termination rate will apply.

(4) <u>Reserved for Future Use</u>

Issued: June 15, 2012

Effective: June 19, 2012

Amanda Molina Manager of Revenue Requirements 505 Plaza Circle, Suite 200 Orange Park, FL 32073

6. <u>Switched Access Service</u> (Cont'd)

- 6.1 <u>General</u> (Cont'd)
 - 6.1.3 <u>Rate Categories</u> (Cont'd)
 - (A) Local Transport (Cont'd)
 - (5) <u>Multiplexing</u>

Multiplexing provides an arrangement for converting a single, higher capacity or bandwidth circuit to several lower capacity or bandwidth circuits.

When a derived channel is itself multiplexed to derive additional channels with a lesser capacity, this is referred to as cascade multiplexing. When cascade multiplexing occurs, a charge for the additional multiplexing function applies. When cascade multiplexing is performed at different hubbing locations, Direct Trunked Transport charges also apply between the hubs.

Multiplexing is only available at the wire centers identified in National Exchange Carrier Association, Inc. Tariff F.C.C. No. 4.

The following multiplexing arrangements are offered for use with Switched Access Service.

- (a) DS3 to DS1 Multiplexing charges specified in Section 17.2.2(B), following, apply when a High Capacity DS3 Entrance Facility or High Capacity DS3 Direct Trunked Transport is connected with High Capacity DS1 Direct Trunked Transport. The DS3 to DS1 multiplexer will convert a 44.736 Mbps channel to 28 DS1 channels using digital time division multiplexing.
- (b) DS1 to Voice Grade Multiplexing charges specified in Section 17.2.2(B), following, apply when a High Capacity DS1 Entrance Facility or High Capacity DS1 Direct Trunked Transport is connected with Voice Grade Direct Trunked Transport. However, a DS1 to Voice Grade Multiplexing charge does not apply when a High Capacity DS1 Entrance Facility or High Capacity DS1 Direct Trunked Transport is terminated at an electronic end office and only Switched Access Service is provided over the DS1 facility (i.e., Voice Grade Special Access

Issued: June 15, 2012

Effective: June 19, 2012

Amanda Molina Manager of Revenue Requirements 505 Plaza Circle, Suite 200 Orange Park, FL 32073

- 6. <u>Switched Access Service</u> (Cont'd)
 - 6.1 <u>General</u> (Cont'd)
 - 6.1.3 <u>Rate Categories</u> (Cont'd)
 - (A) <u>Local Transport</u> (Cont'd)
 - (5) <u>Multiplexing</u> (Cont'd)
 - (b) (Cont'd)

channels are not derived). The DS1 to Voice Grade multiplexer will convert a 1.544 Mbps channel to 24 Voice Grade channels.

- (6) <u>Reserved for Future Use</u>
- (7) <u>Reserved for Future Use</u>
- (8) Interface Groups

Ten Interface Groups are provided for terminating the Entrance Facility at the customer's designated premises. Technical specifications concerning the available interface groups are set forth in Section 15.1.1, following.

(9) Nonchargeable Optional Features

Where transmission facilities permit, the individual transmission path between the customer's designated premises and the first point of switching, may, at the option of the customer, be provided with the following optional features as set forth and described in Section 15.1.1(E), following.

- Supervisory Signaling
- Customer Specified Entry Switch Receive Level
- Customer Specification of Local Transport Termination
- 64 Clear Channel Capability

Issued: June 15, 2012

Effective: June 19, 2012

Amanda Molina Manager of Revenue Requirements 505 Plaza Circle, Suite 200 Orange Park, FL 32073

- 6. <u>Switched Access Service</u> (Cont'd)
 - 6.1 <u>General</u> (Cont'd)
 - 6.1.3 <u>Rate Categories</u> (Cont'd)
 - (A) <u>Local Transport</u> (Cont'd)
 - (9) Nonchargeable Optional Features (Cont'd)

When a customer subscribes to Common Channel Signaling SS7 Network Connection (CCSNC) Service, the following optional features are made available and are described in Section 6.10.1, following.

- Signaling System 7 (SS7) Signaling
- Calling Party Number
- Carrier Selection Parameter
- Charge Number Parameter
- Carrier Identification Parameter

(10) <u>Chargeable Optional Features</u>

Common Channel Signaling, Signaling System 7 (CCS/SS7) Network Connection (CCSNC) Service provides a signaling path between a customer's designated Signaling Point of Interface (SPOI) and a Telephone Company's Signaling Transfer Point (STP). CCSNC is provided as set forth in Section 6.10.3, following.

800 Data Base Access Service is provided to all customers in conjunction with FGC and FGD Switched Access Service. A Basic or Vertical Feature Query charge, as set forth in Section 17.2.2(F), following, is assessed for each completed query returned from the 800 data base whether or not the actual call is delivered to the customer. The query is considered completed when the appropriate call routing information is returned to the Service Switching Point (SSP) that launched the query.

The Basic Query provides the identification of the customer to whom the call will be delivered and includes area of service routing which allows routing of 800 series calls by telephone companies to different interexchange carriers based on the Local Access and Transport Area (LATA) in which the call originates.

Effective: June 19, 2012

Issued: June 15, 2012

Amanda Molina Manager of Revenue Requirements 505 Plaza Circle, Suite 200 Orange Park, FL 32073

- 6. <u>Switched Access Service</u> (Cont'd)
 - 6.1 <u>General</u> (Cont'd)
 - 6.1.3 <u>Rate Categories</u> (Cont'd)
 - (A) <u>Local Transport</u> (Cont'd)
 - (10) <u>Chargeable Optional Features</u> (Cont'd)

The Vertical Feature Query provides this same customer identification function in addition to vertical features which may include: (1) call validation (ensuring that calls originate from subscribed service areas); (2) POTS translation of 800 series numbers (which is generally necessary for the routing of 800 series calls); (3) alternate POTS translation (which allows subscribers to vary the routing of 800 series calls based on factors such as time of day, place of origination of the call, etc.); and (4) multiple carrier routing (which allows subscribers to route to different carriers based on factors similar to those in (3)).

(B) <u>End Office</u>

The End Office rate category establishes the charges related to the local end office switching and end user termination functions necessary to complete the transmission of Switched Access communications to and from the end users served by the local end office. The End Office rate category includes the Local Switching, Information Surcharge, and FCC Transitional Charge rate elements. Directory Assistance Service is set forth in Section 9, following.

(1) Local Switching

The Local Switching rate element establishes the charges related to the use of end office switching equipment, the terminations in the end office of end user lines, and the terminations of calls at Telephone Company Intercept Operators or recordings, the STP costs, and the SS7 signaling function between the end office and the Signaling Transfer Point.

Local Switching does not apply to FGB and FGD Switched Access Services associated with Wireless Switching Centers (WSCs) directly interconnected to a Telephone Company access tandem office.

Issued: June 15, 2012

Effective: June 19, 2012

Amanda Molina Manager of Revenue Requirements 505 Plaza Circle, Suite 200 Orange Park, FL 32073

- 6. <u>Switched Access Service</u> (Cont'd)
 - 6.1 <u>General</u> (Cont'd)
 - 6.1.3 <u>Rate Categories</u> (Cont'd)
 - (B) End Office (Cont'd)
 - (1) Local Switching (Cont'd)

Rates for Local Switching are set forth in Section 17.2.3(A), following. The application of these rates with respect to individual Feature Groups is as set forth in Section 6.4.1(C), following.

There are four types of functions included in the Local Switching rate element: Common Switching, Transport Termination, Line Termination and Intercept. These are described in (a) through (d) following.

(a) <u>Common Switching</u>

Common Switching provides the local end office switching functions associated with the various access switching arrangements (i.e., Feature Groups). The Common Switching arrangements provided for the various Feature Group arrangements are described in Sections 6.5 through 6.8, following.

Included as part of Common Switching are various nonchargeable optional features which the customer can order to meet the customer's specific communications requirements. These optional features are described in Section 6.10.1, following.

(b) <u>Transport Termination</u>

Transport Termination functions provide for the line or trunk side arrangements which terminate the Local Transport facilities. Included as part of these functions are various nonchargeable optional termination arrangements. These optional terminating arrangements are described in Section 6.10.2, following.

Issued: June 15, 2012

Effective: June 19, 2012

Amanda Molina Manager of Revenue Requirements 505 Plaza Circle, Suite 200 Orange Park, FL 32073

6. <u>Switched Access Service</u> (Cont'd)

- 6.1 <u>General</u> (Cont'd)
 - 6.1.3 <u>Rate Categories</u> (Cont'd)
 - (B) End Office (Cont'd)
 - (1) <u>Local Switching</u> (Cont'd)
 - (b) <u>Transport Termination</u> (Cont'd)

The number of Transport Terminations provided will be determined by the Telephone Company as set forth in Section 6.2.5, following.

(c) Line Termination

Line Termination provides for the terminations of end user lines in the local end office. There are two types of Line Terminations, Common Line Terminations and Special Access Service Terminations utilized in the provision of WATS or WATS-type services at Telephone Company designated WATS Serving Offices.

The above Special Access Service Terminations are differentiated by line side vs. trunk side terminations. In addition, there are various types of originating and terminating line side terminations depending on the type of signaling associated with the Special Access Service. Line side terminations are available with either dial pulse or dual tone multifrequency address signaling.

(d) <u>Intercept</u>

The Intercept function provides for the termination of a call at Telephone Company Intercept operator or recording. The operator or recording tells a caller why a call, as dialed, could not be completed, and if possible, provides the correct number.

Issued: June 15, 2012

Effective: June 19, 2012

Amanda Molina Manager of Revenue Requirements 505 Plaza Circle, Suite 200 Orange Park, FL 32073

- 6. <u>Switched Access Service</u> (Cont'd)
 - 6.1 <u>General</u> (Cont'd)
 - 6.1.3 <u>Rate Categories</u> (Cont'd)
 - (B) End Office (Cont'd)
 - (2) <u>Information Surcharge</u>

Information Surcharge rates are assessed to a customer based on the total number of access minutes. Information Surcharge rates are as set forth in Section 17.2.3(B), following. The application of these rates with respect to individual Feature Groups is set forth in Section 6.4.1(C), following.

Information Surcharge does not apply to FGB and FGD Switched Access Services associated with Wireless Switching Centers (WSCs) directly interconnected to a Telephone Company access tandem office.

(3) <u>FCC Transitional Charge</u>

In compliance with the Federal Communications Commission's Report and Order and Further Notice of Proposed Rulemaking in CC Docket Nos. 96-45 and 01-92; GN Docket No. 09-51; WC Docket Nos. 03-109, 05-337, 07-135, and 10-90; and WT Docket No. 10-208, adopted October 27, 2011 and released November 18, 2011 (FCC 11-161) and pursuant to the Federal Communications Commission's Part 51 Interconnection Rules at §51.909(b)(2)(v), the FCC Transitional Charge rate element is applicable between July 1, 2012 and July 1, 2013.

The FCC Transitional Charge rate is assessed to a customer based on the total number of access minutes in the terminating direction only. The FCC Transitional Charge rate is set forth in Section 17.2.3(C), following.

The FCC Transitional Charge does not apply to FGB and FGD Switched Access Services associated with Wireless Switching Centers (WSCs) directly interconnected to a Telephone Company access tandem office.

The number of end office switching transmission paths will be determined as set forth in Section 6.2.5, following.

Issued: June 15, 2012

Effective: June 19, 2012

Amanda Molina Manager of Revenue Requirements 505 Plaza Circle, Suite 200 Orange Park, FL 32073

6. <u>Switched Access Service</u> (Cont'd)

- 6.1 <u>General</u> (Cont'd)
 - 6.1.3 <u>Rate Categories</u> (Cont'd)
 - (C) <u>Chargeable Optional Features</u>

Where facilities permit, the Telephone Company will, at the option of the customer, provide the following chargeable optional features.

(1) Interim NXX Translation

The Interim NXX Translation rate element provides for customer identification of non-data base services when calls are directed by end users in the 1+SAC+NXX-XXXX (e.g., 1+900+NXX-XXXX) format. The NXX codes are assigned to specific customers in conformance with the North American Numbering Plan (NANP). NXX code assignment(s) will be made by the NANP Coordinator. The Telephone Company will use the NXX code to identify the customer to whose point of termination the traffic is to be delivered, (i.e., at appropriately equipped electronic end offices, access tandems or through contracted arrangements with other parties). It is then the responsibility of the customer to do any further translation the customer deems necessary to route the call. Customer assigned NXX codes which have not been ordered will be blocked.

A nonrecurring charge, as set forth in Section 17.2.1(B), following, is associated with this optional feature. This nonrecurring charge is assessed by the Telephone Company on a per order, per LATA or Market Area basis and is applied in lieu of the Access Order Charge specified in Section 17.4.1(A), following. The nonrecurring charge is assessed only by the telephone company that provides the final translation function. A telephone company is said to have provided the final Interim NXX Translation when its translation identifies the customer's traffic and this traffic is then delivered to the customer's point of termination without any further translation.

The description and application of this charge with respect to FGC and FGD is as set forth in Sections 6.4.1(B)(2), following.

Issued: June 15, 2012

Effective: June 19, 2012

Amanda Molina Manager of Revenue Requirements 505 Plaza Circle, Suite 200 Orange Park, FL 32073

- 6. <u>Switched Access Service</u> (Cont'd)
 - 6.1 <u>General</u> (Cont'd)
 - 6.1.3 <u>Rate Categories</u> (Cont'd)
 - (C) <u>Chargeable Optional Features</u> (Cont'd)
 - (2) Operator Transfer Services

Operator Transfer Service may be provided with FGC or FGD Switched Access Service at a Telephone Company designated Operator Services location. Operator Transfer Service is an originating service. The rate is assessed per 0- call transferred to a customer's operator. A 0- call is considered transferred when the Telephone Company Operator activates the switch transferring the call to the designated customer and the customer acknowledges receipt.

In addition to the Operator Transfer Service charge described above and in Section 6.10.2(B) following, FGC or FGD Switched Access rates and charges as set forth in Sections 6.4.1(B)(1) and 6.4.1(C), following, will apply per minute of use for Operator Transfer Service.

Operator Transfer Service charges, provided for in this tariff, are applied only to those calls actually transferred by the Telephone Company to the customer's operator.

(3) <u>800 Data Base Access Service</u>

800 Data Base Access Service is provided to all customers in conjunction with FGC and FGD Switched Access Service. When a 1+800 series+NXX+XXX call is originated by an end user, the Telephone Company will utilize the Signaling System 7 (SS7) network to query an 800 data base to identify the customer to whom the call will be delivered and provide vertical features based on the dialed ten digits. The call will then be routed to the identified customer over FGC or FGD Switched Access. The 800 series includes the following service access codes: 800, 888, 877, 866, 855, 844, 833, and 822.

Issued: June 15, 2012

Effective: June 19, 2012

Amanda Molina Manager of Revenue Requirements 505 Plaza Circle, Suite 200 Orange Park, FL 32073

- 6. <u>Switched Access Service</u> (Cont'd)
 - 6.1 <u>General</u> (Cont'd)
 - 6.1.3 <u>Rate Categories</u> (Cont'd)
 - (C) <u>Chargeable Optional Features</u> (Cont'd)
 - (3) <u>800 Data Base Access Service</u> (Cont'd)

A Basic or Vertical Feature Query charge, as set forth in Section 17.2.2(F), following, is assessed for each completed query returned from the data base identifying the customer to whom the call will be delivered whether or not the actual call is delivered to the customer. The query is considered completed when the appropriate call routing information is returned to the Service Switching Point (SSP) that launched the query.

The Basic Query provides the identification of the customer to whom the call will be delivered and includes area of service routing which allows routing of 800 series calls by telephone companies to different interexchange carriers based on the Local Access and Transport Area (LATA) in which the call originates.

The Vertical Feature Query provides the same customer identification as the basic query and vertical features which may include: (1) call validation, (ensuring that calls originate from subscribed service areas); (2) POTS translation of 800 series numbers; (3) alternate POTS translation (which allows subscribers to vary the routing of 800 series calls based on factors such as time of day, place or origination of the call, etc.); and (4) multiple carrier routing (which allows subscribers to to to the different carriers based on factors similar to those in (3)).

The description and application of this charge with respect to FGC or FGD is as set forth in Section 6.4.1(C), following.

Issued: June 15, 2012

Effective: June 19, 2012

Amanda Molina Manager of Revenue Requirements 505 Plaza Circle, Suite 200 Orange Park, FL 32073

6. <u>Switched Access Service</u> (Cont'd)

6.1 <u>General</u> (Cont'd)

6.1.4 Special Facilities Routing

Any customer may request that the facilities used to provide Switched Access Service be specially routed. The regulations for Special Facilities Routing (i.e., Avoidance, Diversity and Cable-Only) are set forth in Section 11, following.

6.1.5 Design Layout Report

At the request of the customer, the Telephone Company will provide to the customer the makeup of the facilities and services provided from the customer's premises to the first point of switching. This information will be provided in the form of a Design Layout Report. The Design Layout Report will be provided to the customer at no charge, and will be reissued or updated whenever these facilities are materially changed.

6.2 <u>Undertaking of the Telephone Company</u>

In addition to the obligations of the Telephone Company set forth in Section 2, preceding, the Telephone Company has certain other obligations concerning only the provision of Switched Access Service. These obligations are as follows:

6.2.1 Network Management

The Telephone Company will administer its network to insure the provision of acceptable service levels to all telecommunications users of the Telephone Company's network services. Generally, service levels are considered acceptable only when both end users and customers are able to establish connections with little or no delay encountered within the Telephone Company network. The Telephone Company maintains the right to apply protective controls, (i.e., those actions, such as call gapping, which selectively cancel the completion of traffic), over any traffic carried over its network, including that associated with a customer's Switched Access Service. Generally, such protective measures would only be taken as a result of occurrences such as failure or overload of Telephone Company or customer facilities, natural disasters, mass calling or national security demands. In the event that the protective controls applied by the Telephone Company result in the complete loss of service by the customer, the customer will be granted a Credit Allowance for Service Interruption as set forth in Section 2.4.4(B)(3), preceding.

Issued: June 15, 2012

Effective: June 19, 2012

Amanda Molina Manager of Revenue Requirements 505 Plaza Circle, Suite 200 Orange Park, FL 32073

6. <u>Switched Access Service</u> (Cont'd)

6.2 <u>Undertaking of the Telephone Company</u> (Cont'd)

6.2.2 <u>Transmission Specifications</u>

Each Switched Access Service transmission path is provided with standard transmission specifications. There are three different standard specifications (Types A, B and C). The standard for a particular transmission path is dependent on the Feature Group, the Interface Group, and whether the service is directly routed or via an access tandem. The available transmission specifications are set forth in Section 15.1.2, following. Data Transmission path. The Telephone Company will, upon notification by the customer that the data parameters set forth in Section 15.1.3, following, are not being met, conduct tests independently or in cooperation with the customer, and take any necessary action to insure that the data parameters are met.

The transmission specifications concerning Switched Access Service are limits which, when exceeded, may require the immediate corrective action of the Telephone Company. The transmission specifications are set forth in Section 15.1.2, following. Acceptance limits are set forth in Technical Reference GR-334-CORE. This Technical Reference also provides the basis for determining Switched Access Service maintenance limits.

FGC and FGD trunks equipped for Operator Transfer Service are subject to FGC and FGD transmission specifications, respectively, unless otherwise specified.

6.2.3 <u>Provision of Service Performance Data</u>

Subject to availability, end-to-end service performance data available to the Telephone Company through its own service evaluation routines, may also be made available to the customer based on previously arranged intervals and format. These data provide information on overall end-to-end call completion and non-completion performance (e.g., customer equipment blockage, failure results and transmission performance). These data do not include service performance data which are provided under other tariff sections (e.g., testing service results). If data are to be provided in other than paper format, the charges for such exchange will be determined on an Individual Case Basis (ICB).

Issued: June 15, 2012

Effective: June 19, 2012

Amanda Molina Manager of Revenue Requirements 505 Plaza Circle, Suite 200 Orange Park, FL 32073

NORTHEAST FLORIDA TELEPHONE COMPANY, INC. FLORIDA INTRASTATE ACCESS SERVICE TARIFF

ACCESS SERVICE

6. <u>Switched Access Service</u> (Cont'd)

6.2 <u>Undertaking of the Telephone Company</u> (Cont'd)

- 6.2.4 <u>Testing</u>
 - (A) <u>Acceptance Testing</u>

At no additional charge, the Telephone Company will, at the customer's request, cooperatively test at the time of installation, the following parameters: Loss, C-Notched Noise, C-Message Noise, 3-Tone Slope, d.c. Continuity, and Operational Signaling. When the Local Transport is provided with Interface Groups 2 through 10, and the Transport Termination is two-wire (i.e., there is a four-wire to two-wire conversion in Local Transport), Balance parameters (Equal Level Echo Path Loss) may also be tested.

(B) <u>Routine Testing</u>

At no additional charge, the Telephone Company will, at the customer's request, test after installation on an automatic or manual basis, 1004 Hz loss, C-Message Noise and Balance (Improved Return Loss).

In the case of automatic testing, the customer shall provide remote office test lines and 105 test lines with associated responders or their functional equivalent.

The frequency of these tests will be that which is mutually agreed upon by the customer and the Telephone Company, but shall consist of not less than quarterly 1004 Hz Loss and C-Message Noise tests and an annual Balance test. Trunk test failures requiring customer participation for trouble resolution will be provided to the customer on an as-occurs basis.

Additional tests may be ordered as set forth in Section 13.3.1(A), following. Charges for these additional tests are set forth in Section 17.4.4, following.

Issued: June 15, 2012

Effective: June 19, 2012

Amanda Molina Manager of Revenue Requirements 505 Plaza Circle, Suite 200 Orange Park, FL 32073

6. <u>Switched Access Service</u> (Cont'd)

6.2 <u>Undertaking of the Telephone Company</u> (Cont'd)

6.2.5 Determination of Number of Transmission Paths

For FGA and FGB, which are ordered on a per line or per trunk basis respectively, and FGC and FGD when ordered on a per trunk basis, the customer specifies the type of transport facilities and the number of channels in the order for service.

For Tandem Switched Transport, the Telephone Company will determine the number of Switched Access Service transmission paths to be provided for the Switched Access FGC and FGD busy hour minutes of capacity ordered. The number of transmission paths will be developed using the total busy hour minutes of capacity by type, as described in Section 6.1.1(B), preceding, for the end offices for each Feature Group ordered from a customer's designated premises. The total busy hour minutes of capacity by type (e.g., Originating, Terminating, IDDD, Operator) for the end office will be converted to transmission paths using standard Telephone Company traffic engineering methods. The number of transmission paths provided shall be the number required based on (1) the use of access tandem switches and end office switches, (2) the use of the end office switches only, or (3) the use of the tandem switches only.

6.2.6 <u>Trunk Group Measurement Reports</u>

Subject to availability, the Telephone Company will make available trunk group data in the form of usage in CCS, peg count, and overflow, to the customer based on previously agreed to intervals.

6.3 Obligations of the Customer

In addition to the obligations of the customer set forth in Section 2, preceding, the customer has certain specific obligations pertaining to the use of Switched Access Service. These obligations are as follows:

6.3.1 <u>Report Requirements</u>

Customers are responsible for providing the following reports to the Telephone Company, when applicable.

Issued: June 15, 2012

Effective: June 19, 2012

Amanda Molina Manager of Revenue Requirements 505 Plaza Circle, Suite 200 Orange Park, FL 32073

6. <u>Switched Access Service</u> (Cont'd)

- 6.3 <u>Obligations of the Customer</u> (Cont'd)
 - 6.3.1 <u>Report Requirements</u> (Cont'd)
 - (A) Jurisdictional Reports

When a customer orders Switched Access Service for both interstate and intrastate use, the customer is responsible for providing reports as set forth in Section 2.3.11, preceding. Charges will be apportioned in accordance with those reports. The method to be used for determining the intrastate charges is set forth in Section 2.3.12, preceding.

(B) <u>Code Screening Reports</u>

When a customer orders service class routing, trunk access limitation, or call gapping arrangements, it must report the number of trunks and/or the appropriate codes to be instituted in each end office or access tandem switch, for each of the arrangements ordered.

6.3.2 Trunk Group Measurement Reports

With the agreement of the customer, trunk group data in the form of usage in CCS, peg count, and overflow, for its end of all access trunk groups, where technologically feasible, will be made available to the Telephone Company. These data will be used to monitor trunk group utilization and service performance and will be based on previously arranged intervals and format.

6.3.3 <u>Supervisory Signaling</u>

The customer's facilities shall provide the necessary on-hook, off-hook, answer and disconnect supervision.

6.3.4 Short Duration Mass Calling Requirements

When a customer offers service for which a substantial call volume is expected during a short period of time (e.g., 900 service media stimulated events), the customer must notify the Telephone Company at least 48 hours in advance of each peak period. Notification should include the nature, time, duration, and frequency of the event, an estimated call volume, and the telephone number(s) to be used.

On the basis of the information provided, the Telephone Company may invoke network management controls (e.g., call gapping and code blocking) to reduce

Issued: June 15, 2012

Effective: June 19, 2012

Amanda Molina Manager of Revenue Requirements 505 Plaza Circle, Suite 200 Orange Park, FL 32073

6. <u>Switched Access Service</u> (Cont'd)

6.3 <u>Obligations of the Customer</u> (Cont'd)

6.3.4 <u>Short Duration Mass Calling Requirements</u> (Cont'd)

the probability of excessive network congestion. The Telephone Company will work cooperatively with the customer to determine the appropriate level of such control.

6.3.5 <u>Call Signaling</u>

Depending on the signaling system used by the customer in its network, the customer's facilities shall transmit the following call signaling information to the Telephone Company on traffic the customer's end users originate which is handed off for termination on the Telephone Company's network.

(A) <u>Signaling System 7 (SS7) Signaling</u>

When the customer uses SS7 signaling, it will transmit the Calling Party Number (CPN) or, if different from the CPN, the Charge Number (CN) information in the SS7 signaling stream.

(B) <u>Multi-Frequency (MF) Signaling</u>

When the customer uses MF signaling, it will transmit the number of the calling party or, if different from the number of the calling party, the Charge Number (CN) information in the MF Automatic Number Identification (ANI) field.

(C) Internet Protocol (IP) Signaling

When the customer uses IP signaling, it will transmit the telephone number of the calling party or, if different from the telephone number, the billing number of the calling party.

Issued: June 15, 2012

Effective: June 19, 2012

Amanda Molina Manager of Revenue Requirements 505 Plaza Circle, Suite 200 Orange Park, FL 32073

6. <u>Switched Access Service</u> (Cont'd)

6.4 <u>Rate Regulations</u>

This section contains the specific regulations governing the rates and charges that apply for Switched Access Service.

6.4.1 Description and Application of Rates and Charges

There are two types of rates and charges that apply to Switched Access Service; recurring (usage and flat rates) and nonrecurring charges. These rates and charges are applied differently to the various rate elements as set forth in (C), following.

- (A) <u>Recurring Rates</u>
 - (1) Usage Rates for Switched Access Service are rates that apply on a per access minute or a per call basis. Access minute charges and per call charges are accumulated over a monthly period.
 - (2) Flat Rates for Switched Access Service are rates that apply on a per month per rate element basis.

(B) Nonrecurring Charges

Nonrecurring charges are one-time charges that apply for a specific work activity (i.e., installation or change to an existing service). The types of nonrecurring charges that apply for Switched Access Service are: installation of service, Interim NXX Translation optional feature, and service rearrangements. These charges, with the exception of the Interim NXX Translation optional feature, are in addition to the Access Order Charge as specified in Section 17.4.1(A), following.

(1) Installation of Service

For Entrance Facilities, a Local Transport nonrecurring installation charge, as set forth in Section 17.2.1(A), following, will be applied at the serving wire center for each Entrance Facility installed.

For Direct Trunked Transport ordered to the end office, a Local Transport nonrecurring trunk activation charge, as set forth in Section 17.2.1(D), following, will be applied at the end office on a per order basis for each group of 24 Direct Trunked Transport trunks, or fraction thereof, that is activated at the end office.

Issued: June 15, 2012

Effective: June 19, 2012

Amanda Molina Manager of Revenue Requirements 505 Plaza Circle, Suite 200 Orange Park, FL 32073

6. <u>Switched Access Service</u> (Cont'd)

- 6.4 <u>Rate Regulations</u> (Cont'd)
 - 6.4.1 Description and Application of Rates and Charges (Cont'd)
 - (B) <u>Nonrecurring Charges</u> (Cont'd)
 - (1) <u>Installation of Service</u> (Cont'd)

For Direct Trunked Transport ordered to the access tandem, a Local Transport nonrecurring trunk activation charge, as set forth in Section 17.2.1(D), following, will be applied at the access tandem on a per order basis for each group of 24 Direct Trunked Transport trunks, or fraction thereof, that is activated at the access tandem.

A maximum of 24 trunks can be activated on a DS1 facility and a maximum of 672 trunks can be activated on a DS3 facility.

For example, if a customer orders a DS1 Entrance Facility and requests activation of 18 of the available circuits, the customer will be charged one Local Transport High Capacity DS1 Installation nonrecurring charge at the serving wire center and one Direct Trunked Transport Activation nonrecurring charge at the end office. If, at a later date, the customer requests the activation of three more circuits, the customer will then be charged an additional Direct Trunked Transport Activation nonrecurring charge. These charges are in addition to the Access Order Charge as specified in Section 17.4.1(A), following.

(2) Interim NXX Translation Optional Feature

This nonrecurring charge applies to the initial order for the installation of the Interim NXX Translation optional feature with FGC or FGD Switched Access Service and for each subsequent order received to add or change NXX translation codes. This charge, if applicable, applies whether this optional feature is installed coincident with or at any time subsequent to the installation of Switched Access Services. This charge is applied by the Telephone Company per order, per LATA or Market Area. When it is necessary for multiple telephone companies to provide the translation function, the nonrecurring charge is assessed only by the telephone company that provides the final translation function which identifies the customer's traffic and

Issued: June 15, 2012

Effective: June 19, 2012

Amanda Molina Manager of Revenue Requirements 505 Plaza Circle, Suite 200 Orange Park, FL 32073

6. <u>Switched Access Service</u> (Cont'd)

6.4 <u>Rate Regulations</u> (Cont'd)

- 6.4.1 Description and Application of Rates and Charges (Cont'd)
 - (B) <u>Nonrecurring Charges</u> (Cont'd)
 - (2) Interim NXX Translation Optional Feature (Cont'd)

this traffic is then delivered to the customer's point of termination without any further translation.

(3) <u>Service Rearrangements</u>

All changes to existing services other than changes involving administrative activities and the off-hook supervisory signaling of FGA Access Services, will be treated as a discontinuance of the existing service and an installation of a new service. The nonrecurring charge described in (1), preceding, will apply for this work activity. Moves that change the physical location of the point of termination are described and charged for as set forth in Section 6.4.4, following.

If, due to technical limitations of the Telephone Company, a customer could not combine its Interim NXX traffic with its other trunk side Switched Access Services, no charge shall apply to combine these trunk groups when it becomes technically possible.

Administrative changes will be made without charge(s) to the customer. Administrative changes are as follows:

- Change of customer name,
- Change of customer or customer's end user premises address when the change of address is not a result of a physical relocation of equipment,
- Change in billing data (name, address, or contact name or telephone number),
- Change of agency authorization,
- Change of customer circuit identification,
- Change of billing account number,
- Change of customer test line number,
- Change of customer or customer's end user contact name or telephone number, and
- Change of jurisdiction.

Issued: June 15, 2012

Effective: June 19, 2012

Amanda Molina Manager of Revenue Requirements 505 Plaza Circle, Suite 200 Orange Park, FL 32073

6. <u>Switched Access Service</u> (Cont'd)

- 6.4 <u>Rate Regulations</u> (Cont'd)
 - 6.4.1 Description and Application of Rates and Charges (Cont'd)
 - (B) <u>Nonrecurring Charges</u> (Cont'd)

(3) Service Rearrangements (Cont'd)

Other changes made without charge to the customer are as follows:

Changes and additions to existing Switched Access Services which are necessary due to Telephone Company initiated network reconfigurations, and required to provide the same grade of service to the customer that existed prior to the reconfiguration. Charges will apply to those changes and additions which are in excess of those required to provide the same grade of service and/or capacity. Grade of service will be as determined by industry standard engineering tables.

Changes to the point in time when the off-hook supervisory signal is provided in the originating call sequence (i.e., when the off-hook supervisory signal is changed from being provided by the customer's equipment before the called party answers to being forwarded by the customer's equipment when the called party answers or vice versa), are subject to the Access Order Charge as set forth in Section 17.4.1(A), following.

For additions, changes or modifications to an optional feature which has a separate nonrecurring charge, that nonrecurring charge will apply.

For additions, changes, or modifications to optional features that do not have their own separate nonrecurring charges, an Access Order Charge as set forth in Section 17.4.1(A), following, will apply (with the exception of the addition of 64 Clear Channel Capability to an existing service). When an optional feature is not required on each transmission path, but rather for an entire transmission path group, an end office or an access tandem switch, only one such charge will apply (i.e., it will not apply per transmission path).

Issued: June 15, 2012

Effective: June 19, 2012

Amanda Molina Manager of Revenue Requirements 505 Plaza Circle, Suite 200 Orange Park, FL 32073

- 6. <u>Switched Access Service</u> (Cont'd)
 - 6.4 <u>Rate Regulations</u> (Cont'd)
 - 6.4.1 <u>Description and Application of Rates and Charges</u> (Cont'd)
 - (B) <u>Nonrecurring Charges</u> (Cont'd)
 - (3) <u>Service Rearrangements</u> (Cont'd)

When the 64 Clear Channel Capability optional feature is installed on an existing facility, the addition will be treated as a discontinuance and start of service and all associated nonrecurring charges will apply.

For conversion of FGC and FGD trunks from multifrequency address signaling to SS7 signaling or from SS7 signaling to multifrequency address signaling, nonrecurring charges will apply as set forth in Section 17.2.1(C), following.

(C) <u>Application of Rates</u>

Rates are applied as premium rates.

The application of these rates is dependent upon the Feature Group, type of Entrance Facility, and type of transport (e.g., Direct Trunked Transport, Tandem Switched Transport, type of Multiplexing).

The following rules provide the basis for applying the rates and charges:

(1) <u>Premium Rates</u>

Premium rates apply to all FGA, FGB, FGC, and FGD access minutes.

In addition, premium rates always apply to the following Local Transport rate elements:

- Entrance Facility
- Direct Trunked Facility
- Direct Trunked Termination
- Multiplexing
- Tandem Switched Facility
- Tandem Switched Termination
- Tandem Switching

Issued: June 15, 2012

Effective: June 19, 2012

Amanda Molina Manager of Revenue Requirements 505 Plaza Circle, Suite 200 Orange Park, FL 32073

- 6. <u>Switched Access Service</u> (Cont'd)
 - 6.4 <u>Rate Regulations</u> (Cont'd)
 - 6.4.1 Description and Application of Rates and Charges (Cont'd)
 - (C) <u>Application of Rates</u> (Cont'd)
 - (2) <u>Reserved for Future Use</u>
 - (3) <u>Reserved for Future Use</u>
 - (4) <u>Reserved for Future Use</u>
 - (5) <u>Unmeasured FGA and FGB Access Services</u>

Where originating and/or terminating measurement capability does not exist for FGA or FGB Switched Access Services provided to the first point of switching, the number of access minutes that will be assumed are as set forth, respectively, in Sections 6.5.4 and 6.6.4, following.

- (6) <u>Reserved for Future Use</u>
- (7) <u>Common Channel Signaling/Signaling System 7 (CCS/SS7)</u> Network Connection Service

The CCS/SS7 Network Connection is comprised of a Signaling Mileage Facility charge, a Signaling Mileage Termination charge, a Signaling Entrance Facility charge, and a Signaling Transfer Point (STP) Port charge.

The Signaling Mileage Facility charge is assessed on a per facility per mile basis. The Signaling Mileage Termination charge is assessed on a per termination basis (i.e., at each end of the Signaling Mileage Facility). When the Signaling Mileage Facility mileage measurement is zero, Signaling Mileage Termination charges do not apply.

The Signaling Entrance Facility charge is assessed on a per facility basis for the connection between the customer's designated premises (Signaling Point of Interface) and the serving wire center of that premises.

Issued: June 15, 2012

Effective: June 19, 2012

Amanda Molina Manager of Revenue Requirements 505 Plaza Circle, Suite 200 Orange Park, FL 32073

- 6. <u>Switched Access Service</u> (Cont'd)
 - 6.4 <u>Rate Regulations</u> (Cont'd)
 - 6.4.1 <u>Description and Application of Rates and Charges</u> (Cont'd)
 - (C) <u>Application of Rates</u> (Cont'd)
 - (7) <u>Common Channel Signaling/Signaling System 7 (CCS/SS7)</u> Network Connection Service (Cont'd)

The STP Port charge is assessed on a per port basis for each termination of a Signaling Mileage Facility at an STP.

(8) <u>800 Data Base Access Service</u>

A Basic Query or Vertical Feature Query charge applies for each completed query that is returned from the 800 data base identifying the customer to whom the call will be delivered whether or not the actual call is delivered to the customer. The query is considered completed when the appropriate call routing information is returned to the Service Switching Point (SSP) that launched the query. Query charges, as set forth in Section 17.2.2(F), will only be applied by those companies whose wire centers are identified as assessing query charges in the National Exchange Carrier Association, Inc. Tariff F.C.C. No. 4.

When FGC or FGD Switched Access Service is used for the provision of 800 Data Base Access Service and the total minutes of use and/or count of queries can determined for each customer at a tandem or SSP but can not be determined by individual end office, an allocation method will be utilized to determine minutes of use and/or queries by end office and customer. For each end office, a ratio will be developed and applied against the total minutes of use and/or count of queries for a given customer as determined by the tandem or SSP. These ratios will be developed by dividing the unidentified originating 800 series minutes of use at an end office by the total unidentified originating minutes of use in all end offices subtending the tandem or SSP.

Issued: June 15, 2012

Effective: June 19, 2012

Amanda Molina Manager of Revenue Requirements 505 Plaza Circle, Suite 200 Orange Park, FL 32073

- 6. <u>Switched Access Service</u> (Cont'd)
 - 6.4 <u>Rate Regulations</u> (Cont'd)
 - 6.4.1 Description and Application of Rates and Charges (Cont'd)
 - (C) <u>Application of Rates</u> (Cont'd)
 - (8) <u>800 Data Base Access Service</u> (Cont'd)

For example, assume:

Three end offices (EO-1, EO-2, and EO-3) subtend a tandem

EO-1 measures 2,000 minutes of 800 series use EO-2 measures 3,000 minutes of 800 series use EO-3 measures <u>5,000</u> minutes of 800 series use 10,000 Total

- The tandem delivers 800 series usage to two customers:

IC-A has 4,000 minutes of use IC-B has 6,000 minutes of use

- The allocation ratio for EO-1 is 20%

2,000/10,000

- The minutes of use to be billed by EO-1 are

800 to IC-A	(20% X 4,000)
1,200 to IC-B	(20% X 6,000)
2,000 Total	

Issued: June 15, 2012

Effective: June 19, 2012

Amanda Molina Manager of Revenue Requirements 505 Plaza Circle, Suite 200 Orange Park, FL 32073

6. Switched Access Service (Cont'd)

6.4 <u>Rate Regulations</u> (Cont'd)

6.4.2 <u>Minimum Monthly Charge</u>

Switched Access Service is subject to a minimum monthly charge. The minimum monthly charge applies for the total capacity provided and is calculated as follows.

For usage rated Local Transport, Local Switching, and Information Surcharge rate elements, the minimum monthly charge is the sum of the recurring charges set forth in Sections 17.2.2, and 17.2.3, following, for either the actual measured usage or the assumed usage prorated to the number of days or major fraction of days based on a 30 day month.

For flat rated Local Transport rate elements, the minimum monthly charge is the sum of the recurring charges set forth in Section 17.2.2, following, prorated to the number of days or major fraction of days based on a 30 day month.

6.4.3 Change of Switched Access Service Arrangements

Changes from one type of Feature Group to another will be treated as a discontinuance of one type of service and a start of another. Nonrecurring charges will apply. Nonrecurring charges for other associated service requests, (e.g., a simultaneous change from multifrequency address signaling to SS7 signaling) will apply. Minimum period obligations will not change.

6.4.4 <u>Moves</u>

A move involves a change in the physical location of one of the following:

- The point of termination at the customer designated premises
- The customer designated premises

The charges for the move are dependent on whether the move is to a new location within the same building or to a different building.

(A) Moves Within the Same Building

When the move is to a new location within the same building, the charge for the move will be an amount equal to one half of the installation nonrecurring charge for the capacity affected. This charge is in addition to the Access Order Charge as specified in Section 17.4.1(A), following. There will be no change in the minimum period requirements.

Issued: June 15, 2012

Effective: June 19, 2012

Amanda Molina Manager of Revenue Requirements 505 Plaza Circle, Suite 200 Orange Park, FL 32073

6. <u>Switched Access Service</u> (Cont'd)

6.4 <u>Rate Regulations</u> (Cont'd)

- 6.4.4 <u>Moves</u> (Cont'd)
 - (B) Moves to a Different Building

Moves to a different building will be treated as a discontinuance and start of service and all associated nonrecurring charges will apply. New minimum period requirements will be established for the new service. The customer will also remain responsible for satisfying all outstanding minimum period charges for the discontinued service.

6.4.5 Local Information Delivery Services

Calls over Switched Access Service in the terminating direction to certain community information services will be rated under the applicable rates for Switched Access Service as set forth in Section 17.2, following. In addition, the charges per call as specified under the Telephone Company's local and/or general exchange service tariffs, (e.g., 976 (DIAL-IT) Network Services), will also apply.

6.4.6 <u>Mileage Measurement</u>

The mileage to be used to determine the monthly rate for Local Transport is calculated on the airline distance between the end office switch, which may be a Remote Switching Module, (where the call carried by Local Transport originates or terminates) and the customer's serving wire center.

When Direct Trunked Transport is ordered between the serving wire center and the end office, mileage is normally measured in one segment from the serving wire center to the end office. When Direct Trunked Transport is ordered between a serving wire center and a tandem and Tandem Switched Transport is ordered between the tandem and the end office, mileage is calculated separately for each segment. Exceptions to these methods are as set forth in (A) through (I) following.

For SS7 signaling, the mileage to be used to determine the monthly rate for the Signaling Mileage Facility is calculated on the airline distance between the serving wire center associated with the customer's designated premises (Signaling Point of Interface) and the Telephone Company wire center providing the STP Port.

Issued: June 15, 2012

Effective: June 19, 2012

Amanda Molina Manager of Revenue Requirements 505 Plaza Circle, Suite 200 Orange Park, FL 32073

6. <u>Switched Access Service</u> (Cont'd)

- 6.4 <u>Rate Regulations</u> (Cont'd)
 - 6.4.6 <u>Mileage Measurement</u> (Cont'd)

Where applicable, the V&H coordinates method is used to determine mileage. This method is set forth in the National Exchange Carrier Association, Inc. Tariff F.C.C. No. 4 for Wire Center Information (V&H coordinates).

Mileage rates are as set forth in Section 17.2.2, following. To determine the rate to be billed, first compute the airline mileage using the V&H coordinates method. If the calculation results in a fraction of a mile, always round up to the next whole mile before determining the mileage and applying the rates. Then multiply the mileage by the appropriate rate.

Exceptions to the mileage measurement rules are as follows:

(A) <u>Feature Group C – LEC IntraLATA Toll Network</u>

Direct Trunked Transport is not available on the FGC LEC IntraLATA Toll Network, only Tandem Switched Transport is available. For a FGC LEC intraLATA toll call, the Tandem Switched Facility segment will be measured from the RBOC FGC intraLATA toll tandem office to the terminating LEC end office or host office. For a FGC LEC 800 call, the Tandem Switched Facility segment will be measured from the originating LEC end office or host office to the RBOC FGC intraLATA toll tandem office. If the LEC end office is a remote office, another segment of Tandem Switched Facility will be measured from the remote office to the host office. If the LEC has an intraLATA toll tandem office in the call path, the Tandem Switching charge will be applicable at the intraLATA toll tandem office.

When FGC LEC intraLATA toll calls terminate at Wireless Switching Centers (WSCs) directly interconnected to a LEC intraLATA toll tandem office, the Tandem Switched Facility will be measured from the RBOC FGC intraLATA toll tandem office to the terminating LEC intraLATA toll tandem office to which the WSC is interconnected. The Tandem Switching charge will be applicable at the terminating LEC intraLATA toll tandem office.

Issued: June 15, 2012

Effective: June 19, 2012

Amanda Molina Manager of Revenue Requirements 505 Plaza Circle, Suite 200 Orange Park, FL 32073

6. <u>Switched Access Service (Cont'd)</u>

- 6.4 <u>Rate Regulations</u> (Cont'd)
 - 6.4.6 <u>Mileage Measurement</u> (Cont'd)
 - (B) <u>Feature Group A Originating Usage</u>

Direct Trunked Transport mileage for premium rated access minutes in the originating direction over FGA Switched Access Service will be calculated on an airline basis, using the V&H coordinates method. The mileage measurement will be between the first point of switching (end office switch where the FGA switching dial tone is provided) and the customer's serving wire center for the Switched Access Service provided.

(C) <u>Feature Group A – Terminating Usage</u>

The Local Transport mileage for terminating FGA Switched Access Service when the Telephone Company provides Direct Trunked Transport will be measured in two segments. Direct Trunked Transport mileage will be measured between the customer's serving wire center and the first point of switching (i.e., the end office switch where the FGA switching dial tone is provided). Tandem Switched Transport mileage will be measured between the first point of switching and the terminating end office.

(D) <u>Feature Groups B, C and D – Alternate Traffic Routing</u>

When the Alternate Traffic Routing optional feature is provided with FGB, FGC, or FGD, the Local Transport access minutes will be apportioned between the two trunk groups used to provide this feature. Such apportionment will be made using: (1) actual minutes of use, if available, (2) standard Telephone Company traffic engineering methodology and will be based on the last trunk CCS desired for the high usage group, as described in Section 6.10.1(L), following, and the total busy hour minutes of capacity ordered to the end office, when the feature is provided at an end office switch, or to the subtending end offices when the feature is provided at an access tandem switch; or (3) an apportionment mutually agreed to by the Telephone Company and the customer. This apportionment will serve as the basis for Local Transport calculation.

Issued: June 15, 2012

Effective: June 19, 2012

Amanda Molina Manager of Revenue Requirements 505 Plaza Circle, Suite 200 Orange Park, FL 32073

6. <u>Switched Access Service</u> (Cont'd)

- 6.4 <u>Rate Regulations</u> (Cont'd)
 - 6.4.6 <u>Mileage Measurement</u> (Cont'd)
 - (E) <u>Feature Group C Multiple CDPs</u>

When terminating FGC Switched Access Service is provided from multiple customer designated premises to an end office not equipped with measurement capabilities, the total Local Transport access minutes for that end office will be apportioned among the trunk groups accessing the end office on the basis of the individual busy hour minutes of capacity ordered for each of those trunk groups. This apportionment will serve as the basis for Local Transport mileage calculation.

(F) Feature Groups A, B, C and D - WATS

The Tandem Switched Transport Facility for FGA, FGB, FGC and FGD Switched Access Service connected with Special Access Service at a WATS Serving Office will be measured between the WATS Serving Office (when measured access minutes of use are used) or between the FGA entry switch (when assumed minutes of use are used) and the serving wire center for the customer designated premises.

(G) <u>Feature Groups B and D – WSCs Directly Interconnected to Access</u> <u>Tandems</u>

The Local Transport mileage for FGB and FGD Switched Access Service provided to Wireless Switching Centers (WSCs) directly interconnected to a Telephone Company access tandem office will be determined on an airline basis, using the V&H coordinate method. The mileage will be measured between the customer's serving wire center and the Telephone Company access tandem office to which the WSC is interconnected.

Issued: June 15, 2012

Effective: June 19, 2012

Amanda Molina Manager of Revenue Requirements 505 Plaza Circle, Suite 200 Orange Park, FL 32073

6. <u>Switched Access Service</u> (Cont'd)

6.4 <u>Rate Regulations</u> (Cont'd)

6.4.6 <u>Mileage Measurement</u> (Cont'd)

(H) Feature Groups B, C, and D – Remote Offices

The Local Transport mileage for FGB, FGC, and FGD Switched Access Service provided to a Remote Office will be measured in multiple segments.

When the facility is directly trunked to the Host Office, Direct Trunked Facility mileage will be measured between the customer's serving wire center and the Host Office, and Tandem Switched Facility mileage will be measured between the Host Office and the Remote Office. The Tandem Switching charge will not apply.

When the facility is routed through a tandem to the Host Office, Direct Trunked Facility will be measured from the customer's serving wire center to the tandem, Tandem Switched Facility will be measured from the tandem to the host, and another segment of Tandem Switched Facility will be measured from the host to the remote. A Tandem Switching charge will be applicable at the tandem.

(I) Use of Telephone Company Hub

When multiplexing is performed at Telephone Company Hubs, mileage is computed and rates applied separately for each segment of the Local Transport Direct Trunked Facility (i.e., customer's serving wire center to Hub, Hub to Hub, and/or Hub to end office).

6.4.7 <u>Mixed Use</u>

Mixed use occurs when Switched Access Service and Special Access Service are provided over the same High Capacity facilities through a common interface. The regulations governing the provision of Mixed Use Facilities are set forth in Section 5.2.4, preceding, and Section 7.2.7, following.

The Telephone Company will designate the first point(s) of switching and routing to be used where equal access traffic is provided through a centralized equal access arrangement. Those Telephone Company offices providing equal access through centralized equal access arrangements are identified in National Exchange Carrier Association, Inc. Tariff F.C.C. No. 4.

Issued: June 15, 2012

Effective: June 19, 2012

Amanda Molina Manager of Revenue Requirements 505 Plaza Circle, Suite 200 Orange Park, FL 32073

6. <u>Switched Access Service</u> (Cont'd)

6.4 <u>Rate Regulations</u> (Cont'd)

6.4.8 Message Unit Credit for Feature Group A

Calls from end users to the seven digit local telephone numbers associated with FGA Switched Access Service are subject to Telephone Company local and/or general exchange service tariff charges (including message unit and toll charges as applicable). The monthly bills rendered to customers for their FGA Switched Access Service will include a credit to reflect any message unit charges collected from their end users under the Telephone Company's local and/or general exchange service tariffs. When the customer is provided FGA service where measurement capability does not exist, the credit will apply to access minutes not to exceed the assumed originating access minutes. No credit will apply for any terminating FGA access minutes. The message unit credit for originating access minutes will be based on the generally applicable message unit charges of the Telephone Company.

6.4.9 Application of Rates for Feature Group A Extension Service

FGA Switched Access Service is available with extensions, (i.e., additional terminations of the service at different customer designated premises in the same LATA as the FGA dial tone office or a LATA other than the LATA where the FGA dial tone is located). FGA extensions within the same LATA and same state as the dial tone office are provided and charged under the Telephone Company's local and/or general exchange service tariffs. FGA extensions located in a LATA other than the LATA where the dial tone office is located or in a different state in the same LATA as the dial tone office are provided and charged as Special Access Service. The rate elements which apply are: A Voice Grade Channel Termination, Channel Mileage, if applicable, and Signaling Capability (optional features and functions), if applicable. All appropriate monthly rates and nonrecurring charges set forth in Section 17.3.4, following, will apply.

Issued: June 15, 2012

Effective: June 19, 2012

Amanda Molina Manager of Revenue Requirements 505 Plaza Circle, Suite 200 Orange Park, FL 32073

6. <u>Switched Access Service</u> (Cont'd)

6.5 Description and Provision of Feature Group A (FGA)

- 6.5.1 Description
 - (A) FGA Access, which is available to all customers, provides line side access to Telephone Company end office switches with an associated seven digit local telephone number for the customer's use in originating communications from and terminating communications to an Interexchange Carrier's Intrastate Service or a customer provided intrastate communications capability. The customer must specify the Interexchange Carrier to which the FGA service is connected or, in the alternative, specify the means by which the FGA access communications is transported to another exchange. Special Access Services utilized for connection with FGA at Telephone Company designated WATS Serving Offices as set forth in Section 7, following, may be ordered separately by a customer other than the customer which orders the FGA Switched Access Service for the provision of WATS-type services. Special Access Services are ordered as set forth in Section 5.2, preceding.
 - (B) FGA switching is provided at all end office switches. At the option of the customer, FGA is provided on a single or multiple line group basis and is arranged for originating calling only, terminating calling only, or two-way calling which are specified by the customer's order for service.
 - (C) FGA provides a line side termination at the first point of switching (dial tone office). The line side termination will be provided with either ground start supervisory signaling or loop start supervisory signaling. The type of signaling is at the option of the customer.
 - (D) The Telephone Company shall select the first point of switching, within the selected LATA, at which the line side termination is to be provided unless the customer requests a different first point of switching and Telephone Company facilities and measurement capabilities, where necessary, are available to accommodate such a request.
 - (E) A seven digit local telephone number assigned by the Telephone Company is provided for access to FGA switching in the originating direction. The seven digit local telephone number will be associated with the selected end office switch and is of the form NXX-XXXX.

If the customer requests a specific seven digit telephone number that is not currently assigned, and the Telephone Company can, with reasonable

Issued: June 15, 2012

Amanda Molina Manager of Revenue Requirements 505 Plaza Circle, Suite 200 Orange Park, FL 32073

TL715 - Access Services Tariff FPSC Scan Verified 7/18/2015 Effective: June 19, 2012

6. <u>Switched Access Service</u> (Cont'd)

6.5 Description and Provision of Feature Group A (FGA)

- 6.5.1 <u>Description</u>
 - (E) (Cont'd)

effort, comply with that request, the requested number will be assigned to the customer.

- (F) FGA switching, when used in the terminating direction, is arranged with dial tone start-dial signaling. When used in the terminating direction, FGA switching may, at the option of the customer, be arranged for dial pulse or dual tone multifrequency address signaling, subject to availability of equipment at the first point of switching. When FGA switching is provided in a hunt group of uniform call distribution arrangement, all FGA switching will be arranged for the same type of address signaling.
- (G) No address signaling is provided by the Telephone Company when FGA switching is used in the originating direction. Address signaling in such cases, if required by the customer, must be provided by the customer's end user using inband tone signaling techniques. Such inband tone address signals will not be regenerated by the Telephone Company and will be subject to the ordinary transmission capabilities of the Local Transport provided.
- (H) FGA switching, when used in the terminating direction, may be used to access valid NXXs in the LATA, local operator service (0- and 0+), Directory Assistance (411 where available and 555-1212), emergency reporting service (911 where available), exchange telephone repair (611 where available), time or weather announcement services of the Telephone Company, community information services of an information service provider, and other customers' services (by dialing the appropriate digits).

Charges for FGA terminating calls requiring operator assistance or calls to 611 or 911 will only apply where sufficient call details are available. Additional non-access charges will also be billed on a separate account for (1) an operator surcharge, as set forth in the local exchange tariffs, for local operator assistance (0- and 0+) calls; (2) calls to certain community information services, for which rates are applicable under Telephone Company exchange service tariffs, e.g., 976 (DIAL IT) Network Services; and, (3) calls from FGA line to another customer's service in

Issued: June 15, 2012

Effective: June 19, 2012

Amanda Molina Manager of Revenue Requirements 505 Plaza Circle, Suite 200 Orange Park, FL 32073

6. <u>Switched Access Service</u> (Cont'd)

6.5 <u>Description and Provision of Feature Group A (FGA)</u>

- 6.5.1 <u>Description</u>
 - (H) (Cont'd)

accordance with that customer's applicable service rates when the Telephone Company performs the billing function for that customer.

For calls to Directory Assistance (411 and 555-1212, whichever is available), Local Transport rates for FGA Switched Access Service will apply. Additionally, calls to Directory Assistance are subject to the Directory Assistance Service Call rate set forth in Section 17.2.5(A), following

- (I) When a FGA switching arrangement for an individual customer (a single line or entire hunt group) is discontinued at an end office, an intercept announcement is provided. This arrangement provides, for a limited period of time, an announcement that the service associated with the number dialed has been disconnected.
- (J) Except as provided for in Section 6.1.3(A)(1), preceding, FGA will be provisioned over an Entrance Facility from the customer's premises to the customer's serving wire center.

FGA service, when used in the originating direction, will be provisioned as Direct Trunked Transport from the first point of switching (i.e., the end office switch where FGA switching dial tone is provided) to the customer's serving wire center.

FGA service, when used in the terminating direction, will be provisioned as Direct Trunked Transport from the customer's serving wire center to the first point of switching and provisioned as Tandem Switched Transport from the first point of switching to the terminating end office. The Tandem Switching charge will not apply.

Issued: June 15, 2012

Effective: June 19, 2012

Amanda Molina Manager of Revenue Requirements 505 Plaza Circle, Suite 200 Orange Park, FL 32073

6. <u>Switched Access Service</u> (Cont'd)

6.5 Description and Provision of Feature Group A (FGA) (Cont'd)

6.5.2 Optional Features

Following are the various nonchargeable optional features that are available in lieu of, or in addition to, the standard features provided with FGA. They are provided as Common Switching, Transport Termination or Local Transport options.

(A) <u>Common Switching Options</u>

Descriptions of the common switching optional features are set forth in Section 6.10.1, following.

- (1) Call Denial on Line or Hunt Group
- (2) Service Code Denial on Line or Hunt Group
- (3) Hunt Group Arrangement
- (4) Uniform Call Distribution Arrangement
- (5) Nonhunting Number for Use with Hunt Group or Uniform Call Distribution Arrangement
- (6) Band Advance Arrangement for Use with Special Access Service Utilized in the Provision of WATS-Type Services
- (7) Hunt Group Arrangement for Use with Special Access Service Utilized in the Provision of WATS-Type Service
- (8) Uniform Call Distribution Arrangement for Use with Special Access Service Utilized in the Provision of WATS-Type Services
- (9) Nonhunting Number Associated with a Hunt Group Arrangement or Uniform Call Distribution Arrangement for Use with Special Access Service Utilized in the Provision of WATS-Type Services

Issued: June 15, 2012

Effective: June 19, 2012

Amanda Molina Manager of Revenue Requirements 505 Plaza Circle, Suite 200 Orange Park, FL 32073

ACCESS SERVICE

- 6. <u>Switched Access Service</u> (Cont'd)
 - 6.5 Description and Provision of Feature Group A (FGA) (Cont'd)
 - 6.5.2 Optional Features (Cont'd)
 - (B) <u>Transport Termination</u>
 - (1) Two-way operation with dial pulse address signaling and loop start supervisory signaling
 - (2) Two-way operation with dial pulse address signaling and ground start supervisory signaling
 - (3) Two-way operation with dual tone multifrequency address signaling and loop start supervisory signaling
 - (4) Two-way operation with dual tone multifrequency address signaling and ground start supervisory signaling
 - (5) Terminating operation with dial pulse address signaling and loop start supervisory signaling
 - (6) Terminating operation with dial pulse address signaling and ground start supervisory signaling
 - (7) Terminating operation with dual tone multifrequency address signaling and loop start supervisory signaling
 - (8) Terminating operation with dual tone multifrequency address signaling and ground start supervisory signaling
 - (9) Originating operation with loop start supervisory signaling
 - (10) Originating operation with ground start supervisory signaling
 - (C) Local Transport Options
 - (1) Supervisory Signaling (as set forth in Section 15.1.1(E), following)
 - (2) Customer Specified Entry Switch Receive Level (as set forth in Section 15.1.1(E), following)

Issued: June 15, 2012

Amanda Molina Manager of Revenue Requirements 505 Plaza Circle, Suite 200 Orange Park, FL 32073

TL715 - Access Services Tariff FPSC Scan Verified 7/18/2015 Effective: June 19, 2012

ACCESS SERVICE

6. <u>Switched Access Service</u> (Cont'd)

6.5 <u>Description and Provision of Feature Group A (FGA) (Cont'd)</u>

6.5.3 Optional Features Provided In Local Tariffs

Certain other features which may be available in connection with FGA (e.g., Speed Calling, Remote Call Forwarding, Bill Number Screening, IntraLATA Extensions) are provided under the Telephone Company's local and/or general exchange service tariffs.

6.5.4 Measuring Access Minutes

Customer FGA traffic to end offices will be measured (i.e., recorded) or assumed by the Telephone Company at end office switches. Originating and terminating calls will be measured (i.e., recorded) or assumed by the Telephone Company to determine the basis for computing chargeable access minutes. In the event the customer message detail is not available because the Telephone Company lost or damaged tapes or incurred recording system outages, the Telephone Company will estimate the volume of lost customer access minutes of use based on previously known values.

For terminating calls over FGA and for originating calls over FGA (when the offhook supervisory signal is provided by the customer's equipment before the called party answers), the measured minutes are the chargeable access minutes. For originating calls over FGA (when the off-hook supervisory signal is forwarded by the customer's equipment when the called party answers), chargeable originating access minutes are derived from recorded minutes using the same formula as set forth in Section 6.7.4, following, for FGC.

For originating calls over FGA, usage measurement begins when the originating FGA first point of switching receives an off-hook supervisory signal forwarded from the customer's point of termination. This off-hook signal may be provided by the customer's equipment before the called party answers, or forwarded by the customer's equipment when the called party answers.

The measurement of originating call usage over FGA ends when the originating FGA first point of switching receives an on-hook supervisory signal from either the originating end user's end office, indicating the originating end user has disconnected, or the customer's point of termination, whichever is recognized first by the first point of switching.

Issued: June 15, 2012

Effective: June 19, 2012

Amanda Molina Manager of Revenue Requirements 505 Plaza Circle, Suite 200 Orange Park, FL 32073

ACCESS SERVICE

6. <u>Switched Access Service</u> (Cont'd)

6.5 <u>Description and Provision of Feature Group A (FGA)</u> (Cont'd)

6.5.4 <u>Measuring Access Minutes</u> (Cont'd)

For terminating calls over FGA, usage measurement begins when the terminating FGA first point of switching receives an off-hook supervisory signal from the terminating end user's end office, indicating the terminating end user has answered. The measurement of terminating call usage over FGA ends when the terminating FGA first point of switching receives an on-hook supervisory signal from either the terminating end user's end office, indicating the terminating end user has disconnected, or the customer's point of termination, whichever is recognized first by the first point of switching.

FGA access minutes or fractions thereof, the exact value of the fraction being a function of the switch technology where the measurement is made, are accumulated over the billing period for each line or hunt group, and are then rounded up to the nearest access minute for each line or hunt group.

Assumed minutes are used for FGA services which originate or terminate in end offices not equipped with measurement capabilities and where actual usage is unavailable from another local exchange telephone company. In such cases, the assumed minutes are the chargeable access minutes.

Actual minutes of use are required in an end office where at least on access customer in that office has in excess of 24 FGA lines. Actual minutes for that end office must be obtained from measurement equipment installed in the end office or obtained from another local exchange telephone company willing and able to provide actual measurement data to the Telephone Company. During the interim period when the Telephone Company is installing measurement equipment or working with an alternate source to obtain actual data, access customer's FGA lines totaling more than 24 will be billed using assumed minutes of use. Upon 60 days advance notification of the Telephone Company's conversion to actual measurement, all FGA customers, regardless of line size, served by that end office would be billed based upon actual minutes.

Where originating and terminating measurement capability does not exist for FGA provided to the first point of switching, the number of access minutes will be assumed as set forth in Section 17.2.6, following.

Where measurement capability exists for either originating or terminating usage, but not both, on a line arranged for two way calling, the number of access minutes per line per month will be assumed usage, as set forth in Section 17.2.6, following, or the measured usage, whichever is greater. If the usage in the

Issued: June 15, 2012

Effective: June 19, 2012

Amanda Molina Manager of Revenue Requirements 505 Plaza Circle, Suite 200 Orange Park, FL 32073

6. <u>Switched Access Service</u> (Cont'd)

6.5 <u>Description and Provision of Feature Group A (FGA) (Cont'd)</u>

6.5.4 <u>Measuring Access Minutes</u> (Cont'd)

measured direction exceeds the assumed access minutes per line per month, no usage will be assigned in the unmeasured direction.

If the measured usage is less than the assumed access minutes per line per month, the usage in the unmeasured direction will be the assumed usage, as set forth in Section 17.2.6, following, for that unmeasured direction, except that the total of measured and assumed minutes in such instances will not exceed the total assumed usage designated for two way calling set forth in Section 17.2.6(A), following. If the total exceeds the assumed minutes set forth in Section 17.2.6, following, the assigned minutes shall be reduced so that the total of measured and unmeasured minutes equals the assumed minutes for two way calling set forth in Section 17.2.6(A), following.

Additionally, when the line is arranged for one way calling and there is no measurement capability for that direction, assumed originating access minutes, as set forth in Section 17.2.6(B), following, will be assigned for originating calling only lines and assumed terminating minutes, as set forth in Section 17.2.6(C), following, will be assigned for terminating calling only lines.

Issued: June 15, 2012

Effective: June 19, 2012

Amanda Molina Manager of Revenue Requirements 505 Plaza Circle, Suite 200 Orange Park, FL 32073

ACCESS SERVICE

6. <u>Switched Access Service</u> (Cont'd)

6.5 <u>Description and Provision of Feature Group A (FGA)</u> (Cont'd)

6.5.4 Measuring Access Minutes (Cont'd)

The following matrix illustrates the application of assumed access minutes for FGA as set forth in Sections 17.2.6(A), (B), and (C), following.

Service Ordered As	Can Measure Originating	Can't Measure Originating	Can Measure Terminating	Can't Measure <u>Terminating</u>
Originating Only	Actual	1,510	N/A	N/A
Terminating Only	N/A	N/A	Actual	2,685
Both Originating and Terminating (originating measurement greater than 4,195)	Actual	N/A	Actual	0
Both Originating and Terminating (originating measurement equal or less than 4,195)	Actual	N/A	Actual	0 to 2,685*
Both Originating and Terminating (terminating measurement greater than 4,195)	Actual	0	Actual	N/A
Both Originating and Terminating (terminating measurement equal or less than 4,195)	Actual	0 to 1,510*	Actual	N/A

* Sum of actual and assumed cannot exceed 4,195. Reduce assumed minutes of use if necessary.

Issued: June 15, 2012

Amanda Molina Manager of Revenue Requirements 505 Plaza Circle, Suite 200 Orange Park, FL 32073

TL715 - Access Services Tariff FPSC Scan Verified 7/18/2015 Effective: June 19, 2012

ACCESS SERVICE

6. <u>Switched Access Service</u> (Cont'd)

6.5 Description and Provision of Feature Group A (FGA) (Cont'd)

6.5.4 <u>Measuring Access Minutes</u> (Cont'd)

Notwithstanding the preceding, when FGA is used for the provision of WATStype service where measurement capability exists at the WATS Serving Office but not at the FGA first point of switching, the measured WATS-type originating and/or terminating minutes of use shall be separately summed and compared to their respective total assumed originating and/or terminating minutes of use. The number of access minutes per line per month will be assumed or the measured usage, whichever is greater.

6.5.5 <u>Testing Capabilities</u>

FGA is provided, in the terminating direction where equipment is available, with seven digit access to balance (100 type) test line and milliwatt (102 type) test line. In addition to the tests described in Section 6.2.4, preceding, which are included with the installation of service (Acceptance Testing) and as ongoing routine testing, Additional Cooperative Acceptance Testing and Additional Manual Testing are available as set forth in Section 13.3.1(A), following.

Issued: June 15, 2012

Effective: June 19, 2012

Amanda Molina Manager of Revenue Requirements 505 Plaza Circle, Suite 200 Orange Park, FL 32073

- 6. <u>Switched Access Service</u> (Cont'd)
 - 6.6 Description and Provision of Feature Group B (FGB)
 - 6.6.1 <u>Description</u>
 - FGB Access, which is available to all customers, provides trunk side (A) access to Telephone Company end office switches with an associated uniform 950-XXXX access code. FGB trunk side access is provided for the customer's use in originating communications from and terminating communications to an Interexchange Carrier's Intrastate Service or a customer-provided intrastate communications capability. The customer must specify the Interexchange Carrier to which the FGB service is connected or, in the alternative, specify the means by which the FGB access communications is transported to another exchange. Special Access Services utilized for connection with FGB at Telephone Company designated WATS Serving Offices as set forth in Section 7, following, may be ordered separately by a customer other than the customer which orders the FGB Switched Access Service for the provision of WATS or WATS-type services. Special Access Services are ordered as set forth in Section 5.2, preceding.
 - (B) FGB, when directly routed to an end office (i.e., provided without the use of an access tandem switch), is provided at appropriately equipped Telephone Company electronic end office switches. When provided via Telephone Company designated electronic access tandem switches, FGB switching is provided at Telephone Company electronic and electromechanical end office switches.
 - (C) FGB is provided as trunk side switching through the use of end office or access tandem switch trunk equipment. The switch trunk equipment is provided with wink start start-pulsing signals and answer and disconnect supervisory signaling.
 - (D) FGB switching is provided with multifrequency address signaling in both the originating and terminating directions. Except for FGB switching provided with the automatic number identification (ANI) or rotary dial station signaling arrangements as set forth, respectively, in Sections 6.10.1(F) and 6.10.2(A), following, any other address signaling in the originating direction, if required by the customer, must be provided by the customer's end user using inband tone signaling techniques. Such inband tone address signals will not be regenerated by the Telephone Company and will be subject to the ordinary transmission capabilities of the Local Transport provided.

Issued: June 15, 2012

Effective: June 19, 2012

Amanda Molina Manager of Revenue Requirements 505 Plaza Circle, Suite 200 Orange Park, FL 32073

6. <u>Switched Access Service</u> (Cont'd)

- 6.6 Description and Provision of Feature Group B (FGB) (Cont'd)
 - 6.6.1 <u>Description</u> (Cont'd)
 - (E) The access code for FGB switching is a uniform access code. The form of the uniform access code is 950-XXXX. A uniform access code(s) will be assigned to the customer for the customer's domestic communications. These access codes will be the assigned access numbers of all FGB switched access service provided to the customer by the Telephone Company.
 - (F) The Telephone Company will establish a trunk group or groups for the customer at end office switches or access tandem switches where FGB switching is ordered. When required by technical limitations, a separate trunk group will be established for each type of FGB switching arrangement provided. Different types of FGB or other switching arrangements may be combined in a single trunk group at the option of the Telephone Company.
 - (G) FGB switching, when used in the terminating direction, may be used to access valid NXXs in the LATA, time or weather announcement services of the Telephone Company, community information services of an information service provider and other customers' services (by dialing the appropriate digits). When directly routed to an end office, only those valid NXX codes served by that end office may be accessed. When routed through an access tandem, only those valid NXX codes served by end offices subtending the access tandem may be accessed.

The customer will also be billed additional non-access charges for calls to certain community information services for which rates are applicable under Telephone Company exchange service tariffs, e.g., 976 (DIAL-IT) Network Service. Additionally, non-access charges will also be billed for calls from a FGB trunk to another customer's service in accordance with that customer's applicable service rates when the Telephone Company performs the billing function for that customer.

Calls in the terminating direction will not be completed to the 950-XXXX access code, local operator assistance (0- and 0+), Directory Assistance (411 and 555-1212), service codes 611 and 911 or 101XXXX access codes. Calls will be completed to Directory Assistance (NPA-555-1212 or 555-1212) when FGB switching is combined with Directory Assistance (DA) switching. The combination of FGB Switched Access Service with DA service is provided as set forth in Section 9, following.

Issued: June 15, 2012

Effective: June 19, 2012

Amanda Molina Manager of Revenue Requirements 505 Plaza Circle, Suite 200 Orange Park, FL 32073

- 6. <u>Switched Access Service</u> (Cont'd)
 - 6.6 Description and Provision of Feature Group B (FGB) (Cont'd)
 - 6.6.1 <u>Description</u> (Cont'd)
 - (G) (Cont'd)

FGB may not be switched, in the terminating direction, to Switched Access Service FGB, FGC and FGD.

- (H) When all FGB switching arrangements are discontinued at an end office and/or in a LATA, an intercept announcement is provided. This arrangement provides, for a limited period of time, an announcement that the service associated with the number dialed has been disconnected.
- (I) For FGB Switched Access Service to a Wireless Switching Center (WSC) directly interconnected to a Telephone Company access tandem office, the customer will be billed only the Local Transport premium rate element for the FGB usage. The mileage used to determine the monthly rate for the local transport rate element is as set forth in Section 6.4.6(G), preceding.

Issued: June 15, 2012

Effective: June 19, 2012

Amanda Molina Manager of Revenue Requirements 505 Plaza Circle, Suite 200 Orange Park, FL 32073

6. <u>Switched Access Service</u> (Cont'd)

6.6 Description and Provision of Feature Group B (FGB) (Cont'd)

6.6.2 <u>Optional Features</u>

Following are descriptions of the various nonchargeable optional features that are available in lieu of, or in addition to, the standard features provided with FGB. They are set forth in (A), (B) and (C), following, and are provided as Common Switching, Transport Termination and Local Transport options. Additionally, other optional features provided in local tariffs are set forth in (D), following.

(A) <u>Common Switching Options</u>

Descriptions of the common switching optional features are set forth in Section 6.10.1, following.

- (1) Automatic Number Identification (ANI)
- (2) Up to 7 Digit Outpulsing of Access Digits to Customer
- (3) Band Advance Arrangement for Use with Special Access Service Utilized in the Provision of WATS or WATS-Type Services
- (4) Hunt Group Arrangement for Use with Special Access Service Utilized in the Provision of WATS or WATS-Type Services
- (5) Uniform Call Distribution Arrangement for Use with Special Access Service Utilized in the Provision of WATS or WATS-Type Services
- (6) Nonhunting Number Associated with Hunt Group Arrangement or Uniform Call Distribution Arrangement for Use with Special Access Service Utilized in the Provision of WATS or WATS-Type Services

Issued: June 15, 2012

Effective: June 19, 2012

Amanda Molina Manager of Revenue Requirements 505 Plaza Circle, Suite 200 Orange Park, FL 32073

ACCESS SERVICE

6. <u>Switched Access Service</u> (Cont'd)

- 6.6 Description and Provision of Feature Group B (FGB) (Cont'd)
 - 6.6.2 Optional Features (Cont'd)
 - (B) Transport Terminations Options
 - (1) Rotary Dial Station Signaling
 - (C) Local Transport Options
 - (1) Customer Specification of Local Transport Termination
 - (2) Optional Supervisory Signaling
 - (3) Customer Specified Entry Switch Receive Level

Inasmuch as these options concern transmission levels and signaling they are set forth in Section 15.1.1, following.

(D) Optional Features Provided in Local Tariffs

Another feature, Bill Number Screening, which may be available in connection with FGB, is provided under the Telephone Company's local and/or general exchange service tariffs.

6.6.3 Design and Traffic Routing

For FGB, the trunk directionality and traffic routing of the Switched Access Service between the customer designated premises and the entry switch are determined by the customer's order for service; except the Telephone Company will designate the first point(s) of switching and routing to be used where equal access is provided through a centralized equal access arrangement. Those Telephone Company offices providing equal access through centralized equal access arrangements are identified in National Exchange Carrier Association, Inc. Tariff F.C.C. No. 4. Additionally, the customer may order the optional feature Customer Specification of Local Transport Termination as set forth in Section 15.1.1, following.

Issued: June 15, 2012

Effective: June 19, 2012

Amanda Molina Manager of Revenue Requirements 505 Plaza Circle, Suite 200 Orange Park, FL 32073

6. <u>Switched Access Service</u> (Cont'd)

6.6 <u>Description and Provision of Feature Group B (FGB)</u> (Cont'd)

6.6.4 Measuring Access Minutes

Customer traffic to end offices will be measured (i.e., recorded) or assumed by the Telephone Company at end office switches or access tandem switches. Originating and terminating calls will be measured (i.e., recorded) or assumed by the Telephone Company to determine the basis for computing chargeable access minutes. In the event the customer message detail is not available because the Telephone Company lost or damaged tapes or incurred recording system outages, the Telephone Company will estimate the volume of lost customer access minutes of use based on previously known values.

For both originating and terminating calls over FGB, the measured minutes are the chargeable access minutes.

For originating calls over FGB, usage measurement begins when the originating FGB first point of switching receives answer supervision forwarded from the customer's point of termination, indicating the customer's equipment has answered.

The measurement of originating call usage over FGB ends when the originating FGB first point of switching receives disconnect supervision from either the originating end user's end office, indicating the originating end user has disconnected, or the customer's point of termination, whichever is recognized first by the first point of switching.

For terminating calls over FGB, usage measurement begins when the terminating FGB first point of switching receives answer supervision from the terminating end user's end office, indicating the terminating end user has answered.

The measurement of terminating call usage over FGB ends when the terminating FGB first point of switching receives disconnect supervision from either the terminating end user's end office, indicating the terminating end user has disconnected, or the customer's point of termination, whichever is recognized first by the first point of switching.

FGB access minutes or fractions thereof, the exact value of the fraction being a function of the switch technology where the measurement is made, are accumulated over the billing period for each end office, and are then rounded up to the nearest access minute for each end office.

Issued: June 15, 2012

Effective: June 19, 2012

Amanda Molina Manager of Revenue Requirements 505 Plaza Circle, Suite 200 Orange Park, FL 32073

6. <u>Switched Access Service</u> (Cont'd)

6.6 Description and Provision of Feature Group B (FGB) (Cont'd)

6.6.4 <u>Measuring Access Minutes</u> (Cont'd)

Assumed minutes are used for FGB services which originate or terminate in end offices not equipped with measurement capabilities and in such cases are the chargeable access minutes.

Where originating and terminating measurement capability does not exist for FGB provided to the first point of switching, the number of access minutes will be assumed, as set forth in Section 17.2.6(D), following, when the trunk is arranged for two way calling.

Where measurement capability exists for either originating or terminating usage, but not both, on a trunk arranged for two way calling, the number of access minutes per trunk per month will be assumed usage, as set forth in Section 17.2.6(D), following, or the measured usage, whichever is greater. If the usage in the measured direction exceeds the assumed access minutes per trunk per month, no usage will be assigned in the unmeasured direction. If the measured usage is less than the assumed access minutes per trunk per month, the usage in the unmeasured direction will be the assumed usage, as set forth in Section 17.2.6, following, for that unmeasured direction, except that the total of measured and assumed minutes in such instances will not exceed the total assumed usage designated for two way calling set forth in Section 17.2.6(D), following. If the total exceeds the assumed minutes set forth in Section 17.2.6, following, the assigned minutes shall be reduced so that the total of measured and unmeasured minutes equals the assumed minutes for two way calling set forth in Section 17.2.6(D), following.

Additionally, when the trunk is arranged for one way calling and there is no measurement capability for that direction, assumed originating access minutes, as set forth in Section 17.2.6(E), following, will be assigned for originating calling only trunks and assumed terminating minutes, as set forth in Section 17.2.6(F), following, will be assigned for terminating calling only trunks.

Issued: June 15, 2012

Effective: June 19, 2012

Amanda Molina Manager of Revenue Requirements 505 Plaza Circle, Suite 200 Orange Park, FL 32073

ACCESS SERVICE

6. <u>Switched Access Service</u> (Cont'd)

6.6 Description and Provision of Feature Group B (FGB) (Cont'd)

6.6.4 Measuring Access Minutes (Cont'd)

The following matrix illustrates the application of assumed access minutes for FGB as set forth in Sections 17.2.6(D), (E), and (F), following.

Service Ordered As	Can Measure Originating	Can't Measure Originating	Can Measure <u>Terminating</u>	Can't Measure <u>Terminating</u>
Originating Only	Actual	3,132	N/A	N/A
Terminating Only	N/A	N/A	Actual	5,568
Both Originating and Terminating (originating measurement greater than 8,700)	Actual	N/A	Actual	0
Both Originating and Terminating (originating measurement equal or less than 8,700)	Actual	N/A	Actual	0 to 5,568*
Both Originating and Terminating (terminating measurement greater than 8,700)	Actual	0	Actual	N/A
Both Originating and Terminating (terminating measurement equal or less than 8,700)	Actual	0 to 3,132*	Actual	N/A

* Sum of actual and assumed cannot exceed 8,700. Reduce assumed minutes of use if necessary.

Issued: June 15, 2012

Amanda Molina Manager of Revenue Requirements 505 Plaza Circle, Suite 200 Orange Park, FL 32073

TL715 - Access Services Tariff FPSC Scan Verified 7/18/2015 Effective: June 19, 2012

ACCESS SERVICE

6. <u>Switched Access Service</u> (Cont'd)

6.6 Description and Provision of Feature Group B (FGB) (Cont'd)

6.6.4 <u>Measuring Access Minutes</u> (Cont'd)

Notwithstanding the preceding, when FGB is used for the provision of WATS or WATS-type service where measurement capability exists at the WATS Serving Office but not at the FGB first point of switching, the measured WATS or WATS-type originating and/or terminating minutes of use shall be separately summed and compared to their respective total assumed originating and/or terminating minutes of use. The number of access minutes per trunk per month will be assumed or the measured usage, whichever is greater.

When FGB is ordered at an access tandem and end office specific usage measurement is not available, the actual or assumed originating and/or terminating minutes of use as determined by the exchange carrier providing the access tandem will be apportioned among all subtending end offices. For each end office, such apportionment shall be based on the ratio of the total number of subscriber lines in each end office subtending the access tandem to the total number of subscriber lines associated with all end offices subtending the access tandem. For purposes of administering this regulation, subscriber lines are defined as exchange service lines, Centrex lines and Centrex-type lines provided by the telephone companies under local and/or general exchange service tariffs. The resulting ratio for each end office is then applied to the total access area originating and/or terminating minutes of use to determine originating and/or terminating minutes of use to be assigned for billing purposes to each subtending end office in the access area.

The ratio used to calculate the access minutes will be determined by the Telephone Company and provided to the customer upon his request within 15 days of the receipt of such request.

6.6.5 <u>Testing Capabilities</u>

FGB is provided, in the terminating direction where equipment is available, with seven digit access to balance (100 type) test line, milliwatt (102 type) test line, nonsynchronous or synchronous test line, automatic transmission measuring (105 type) test line, data transmission (107 type) test line, loop around test line, short circuit test line and open circuit test line. In addition to the tests described in Section 6.2.4, preceding, which are included with the installation of service (Acceptance Testing) and as ongoing routine testing, Additional Cooperative Acceptance Testing, Additional Automatic Testing, and Additional Manual Testing are available as set forth in Section 13.3.1(A), following.

Issued: June 15, 2012

Effective: June 19, 2012

Amanda Molina Manager of Revenue Requirements 505 Plaza Circle, Suite 200 Orange Park, FL 32073

6. <u>Switched Access Service</u> (Cont'd)

6.7 Description and Provision of Feature Group C (FGC)

- 6.7.1 <u>Description</u>
 - FGC Access provides trunk side access to Telephone Company end (A) office switches for the customer's use in originating and terminating communications. Originating and terminating FGC Access is available to providers of MTS and WATS and on the FGC LEC IntraLATA Toll Network. Originating FGC Access is available to all customers when used to provide the Interim NXX Translation optional feature or 800 Data Base service. Terminating FGC access is available to all customers other than providers of MTS and WATS when such access is used in conjunction with the provision of the Interim NXX Translation optional feature, or 800 Data Base service, but only for purposes of testing. Existing FGC Access will be converted to FGD Access when FGD Access becomes available in an end office, except for the FGC LEC Special Access Services utilized for IntraLATA Toll Network. connection with FGC at Telephone Company designated WATS Serving Offices as set forth in Section 7, following, may be ordered separately by a customer other than the customer which orders the FGC Switched Access Service (i.e., a provider of MTS and WATS) for the provision of WATS Services. Special Access Services are ordered as set forth in Section 5.2, preceding.
 - (B) FGC switching is provided at all end office switches unless FGD end office switching is provided in the same office. When FGD switching is available, FGC switching will not be provided, except for the FGC LEC IntraLATA Toll Network. FGC is provided at Telephone Company end office switches on a direct trunk basis or via Telephone Company designated access tandem switches. FGC switching is furnished to providers of MTS and WATS and on the FGC LEC IntraLATA Toll Network. Additionally, originating FGC switching is available to all customers when used to provide the Interim NXX Translation optional feature or 800 Data Base service. Terminating FGC switching is available to all customers who are not MTS and WATS providers only when such terminating access is for purposes of testing FGC facilities provided in conjunction with the Interim NXX Translation optional feature or 800 Data Base service.

Issued: June 15, 2012

Effective: June 19, 2012

Amanda Molina Manager of Revenue Requirements 505 Plaza Circle, Suite 200 Orange Park, FL 32073

6. <u>Switched Access Service</u> (Cont'd)

- 6.7 <u>Description and Provision of Feature Group C (FGC)</u> (Cont'd)
 - 6.7.1 <u>Description</u> (Cont'd)
 - (C) FGC is provided as trunk side switching through the use of end office or access tandem switch trunk equipment. The switch trunk equipment is provided with answer and disconnect supervisory signaling. Wink start start-pulsing signals are provided in all offices where available. In those offices where wink start start-pulsing signals are not available, delay dial start-pulsing signals will be provided, unless immediate dial pulse signaling is provided, in which case no start-pulsing signals are provided.
 - (D) FGC is provided with multifrequency address signaling except in certain electromechanical end office switches where multifrequency signaling is not available. In such switches, the address signaling will be dial pulse or immediate dial pulse signaling, whichever is available. or out of band SS7 signaling, where technically feasible. Up to 12 digits of the called party number dialed by the customer's end user using dual tone multifrequency or dial pulse address signals will be provided by Telephone Company equipment to the customer's premises where the Switched Access Service terminates. Such called party number signals will be subject to the ordinary transmission capabilities of the Local Transport provided.
 - (E) No access code is required for FGC switching. The telephone number dialed by the customer's end user shall be a seven or ten digit number for calls in the North American Numbering Plan (NANP). The form of the numbers dialed by the customer's end user is NXX-XXXX, 0 or 1 + NXX-XXXX, NPA + NXX-XXXX, or 0 or 1 + NPA-NXX-XXXX.
 - (F) FGC switching, when used in the terminating direction, may be used to access valid NXXs in the LATA, time or weather announcement services of the Telephone Company, community information services of an information provider, and other customer's services (by dialing the appropriate codes) when the services can be reached using valid NXX codes. When directly routed to an end office, only those valid NXX codes served by that office may be accessed. When routed through an access tandem, only those valid NXX codes served by offices subtending the access tandem may be accessed.

Issued: June 15, 2012

Effective: June 19, 2012

Amanda Molina Manager of Revenue Requirements 505 Plaza Circle, Suite 200 Orange Park, FL 32073

6. <u>Switched Access Service</u> (Cont'd)

6.7 <u>Description and Provision of Feature Group C (FGC)</u> (Cont'd)

- 6.7.1 <u>Description</u> (Cont'd)
 - (F) (Cont'd)

Where measurement capabilities exist, the customer will also be billed additional non-access charges for calls to certain community information services, for which rates are applicable under Telephone Company exchange service tariffs, e.g., 976 (DIAL IT) Network Services. Additionally, non-access charges will also be billed for calls from a FGC trunk to another customer's service in accordance with that customer's applicable service rates when the Telephone Company performs the billing function for that customer.

Calls in the terminating direction will not be completed to the 950-XXXX access code, local operator assistance (0- and 0+), Directory Assistance (411 and 555-1212), service codes 611 and 911 and 101XXXX access codes. Calls will be completed to Directory Assistance (NPA-555-1212 or 555-1212) when FGC switching is combined with Directory Assistance switching. The combination of FGC Switched Access Service with DA Service is provided as set forth in Section 9, following. FGC may not be switched, in the terminating direction, to Switched Access Service FGB, FGC or FGD.

- (G) The Telephone Company will establish a trunk group or groups for the customer at end office switches or access tandem switches where FGC switching is provided. When required by technical limitations, a separate trunk group will be established for each type of FGC switching arrangement provided. Different types of FGC or other switching arrangements may be combined in a single trunk group at the option of the Telephone Company.
- (H) Unless prohibited by technical limitations, the providers of MTS and WATS may, at their option, combine Interim NXX Translation and/or 800 Data Base traffic in the same trunk group arrangement with their non-Interim NXX Translation traffic. When required by technical considerations, or when provided to a customer other than the provider of MTS and WATS, or at the request of the customer (i.e., provider of MTS and WATS), a separate trunk group will be established for Interim NXX Translation traffic and/or 800 Data Base.

Issued: June 15, 2012

Effective: June 19, 2012

Amanda Molina Manager of Revenue Requirements 505 Plaza Circle, Suite 200 Orange Park, FL 32073

6. <u>Switched Access Service</u> (Cont'd)

6.7 <u>Description and Provision of Feature Group C (FGC)</u> (Cont'd)

- 6.7.1 <u>Description</u> (Cont'd)
 - (I) Operator Transfer Service may be provided with FGC Switched Access Service at Telephone Company designated Operator Services locations.

The Telephone Company will provide Operator Transfer Service for calls originating from telephone numbers associated with exchange service lines in end offices subtending the Operator Services location. Operator Transfer Service is provided as set forth in Section 6.10.3, following.

(J) FGC switching is provided with multifrequency address signaling or out of band SS7 signaling where technically feasible. With multifrequency address signaling and SS7 signaling, up to 12 digits of the called party number dialed by the customer's end user using dual tone multifrequency or dial pulse address signals will be provided by Telephone Company equipment to the customer's premises where the Switched Access Service terminates. Such address signals will be subject to the ordinary transmission capabilities of the Local Transport provided.

Issued: June 15, 2012

Effective: June 19, 2012

Amanda Molina Manager of Revenue Requirements 505 Plaza Circle, Suite 200 Orange Park, FL 32073

6. <u>Switched Access Service</u> (Cont'd)

6.7 Description and Provision of Feature Group C (FGC) (Cont'd)

6.7.2 Optional Features

Following are descriptions of the various nonchargeable and chargeable optional features that are available in lieu of, or in addition to, the standard features provided with FGC. Nonchargeable optional features are provided as Common Switching, Transport Termination and Local Transport options as set forth in (A) through (C) following. Chargeable optional features are set forth in (D) following.

(A) <u>Common Switching Options</u>

Descriptions of the common switching optional features are set forth in Section 6.10.1, following.

- (1) Automatic Number Identification (ANI)
- (2) Signaling Options
 - (a) Delay Dial Start-Pulsing Signaling
 - (b) Immediate Dial Pulse Address Signaling
 - (c) Dial Pulse Address Signaling
- (3) Service Class Routing
- (4) Alternate Traffic Routing
- (5) Trunk Access Limitation
- (6) Band Advance Arrangement Associated with Special Access Service Utilized in the Provision of WATS Service
- (7) End Office End User Line Service Screening for Use with Special Access Service Utilized in the Provision of WATS Service
- (8) Hunt Group Arrangement for Use with Special Access Service Utilized in the Provision of WATS Service

Effective: June 19, 2012

Issued: June 15, 2012

Amanda Molina Manager of Revenue Requirements 505 Plaza Circle, Suite 200 Orange Park, FL 32073

ACCESS SERVICE

- 6. <u>Switched Access Service</u> (Cont'd)
 - 6.7 <u>Description and Provision of Feature Group C (FGC)</u> (Cont'd)
 - 6.7.2 Optional Features (Cont'd)
 - (A) <u>Common Switching Options</u> (Cont'd)
 - (9) Uniform Call Distribution Arrangement for Use with Special Access Service Utilized in the Provision of WATS Services
 - (10) Nonhunting Number Associated with a Hunt Group Arrangement or Uniform Call Distribution Arrangement for Use with Special Access Service Utilized in the Provision of WATS Services
 - (11) Digital Switched 56 Service
 - (B) <u>Transport Termination Options</u>
 - (1) <u>Operator Trunk Coin, Non-Coin, or Combined Coin and Non-Coin</u>

The Operator Trunk option is set forth in Section 6.10.2(B), following.

(C) Local Transport Options

(1) <u>Supervisory Signaling</u>

The Supervisory Signaling optional feature, due to its technical nature, is set forth in Section 15.1.1, following.

(2) <u>Signaling System 7 (SS7)</u>

The SS7 optional feature allows the customer to send and receive signals for out of band call set up and is available with FGC. This option requires the establishment of a signaling connection between the customer's designated premises/Signaling Point of Interface (SPOI) and a Telephone Company Signaling Transfer Point (STP).

SS7 is provided in both the originating and terminating direction on FGC and each signaling connection is provisioned for two way SS7 signaling information.

Effective: June 19, 2012

Issued: June 15, 2012

Amanda Molina Manager of Revenue Requirements 505 Plaza Circle, Suite 200 Orange Park, FL 32073

- 6. <u>Switched Access Service</u> (Cont'd)
 - 6.7 Description and Provision of Feature Group C (FGC) (Cont'd)
 - 6.7.2 Optional Features (Cont'd)
 - (C) <u>Local Transport Options</u> (Cont'd)
 - (3) <u>Multifrequency Address Signaling</u>
 - (4) <u>Calling Party Number (CPN)</u>
 - (5) Charge Number Parameter (CNP)
 - (6) <u>64 Clear Channel Capability</u>

The 64 Clear Channel Capability optional feature, due to its technical nature, is set forth in 15.1.1, following.

- (D) <u>Chargeable Optional Features</u>
 - (1) Interim NXX Translation

The Interim NXX Translation optional feature is set forth in Section 6.10.3(A), following.

(2) <u>Operator Transfer Service</u>

The Operator Transfer Service Optional Feature is provided as set forth in Section 6.10.3(B), following.

(3) <u>Common Channel Signaling/Signaling System 7 (CCS/SS7)</u> Network Connection Service (CCSNC)

The CCSNC optional feature is provided as set forth in Section 6.10.3(C), following.

(4) <u>800 Data Base Access Service</u>

The 800 Data Base Access Service optional feature is provided as set forth in Section 6.10.3(D), following.

Issued: June 15, 2012

Effective: June 19, 2012

Amanda Molina Manager of Revenue Requirements 505 Plaza Circle, Suite 200 Orange Park, FL 32073

ACCESS SERVICE

6. <u>Switched Access Service</u> (Cont'd)

6.7 Description and Provision of Feature Group C (FGC) (Cont'd)

6.7.3 Design and Traffic Routing

For FGC, the Telephone Company shall design and determine the routing of Switched Access Service. Additionally, for Tandem Switched Transport, the Telephone Company will design and determine the routing from the first point of switching to the end office. The Telephone Company shall also decide if capacity is to be provided by originating only, terminating only, or two-way trunk groups. Finally, the Telephone Company will decide whether trunk side access will be provided through the use of two-wire or four-wire trunk terminating equipment.

Selection of facilities and equipment and traffic routing of the service are based on standard engineering methods, available facilities and equipment, and actual traffic patterns.

6.7.4 Measuring Access Minutes

Customer traffic to end offices will be measured (i.e., recorded) by the Telephone Company at end office switches or access tandem switches. Originating and terminating calls will be measured or imputed by the Telephone Company to determine the basis for computing chargeable access minutes. In the event the customer message detail is not available because the Telephone Company lost or damaged tapes or incurred recording system outages, the Telephone Company will estimate the volume of lost customer access minutes of use based on previously known values.

For terminating calls over FGC when measurement capability exists, the measured minutes are the chargeable access minutes.

Issued: June 15, 2012

Effective: June 19, 2012

Amanda Molina Manager of Revenue Requirements 505 Plaza Circle, Suite 200 Orange Park, FL 32073

6. <u>Switched Access Service</u> (Cont'd)

- 6.7 Description and Provision of Feature Group C (FGC) (Cont'd)
 - 6.7.4 <u>Measuring Access Minutes</u> (Cont'd)

For originating calls over FGC, chargeable originating access minutes are derived from recorded minutes in the following manner:

- Step 1: Obtain recorded originating minutes and messages from the appropriate recording data.
- Step 2: Obtain the total attempts by dividing the originating measured messages by the completion ratio. Completion ratios (CR) are obtained separately for the major call categories such as DDD, operator, 800 series, 900, and directory assistance from a sample study which analyzes the ultimate completion status of the total attempts which receive acknowledgment from the customer. That is, Measured Messages divided by Completion Ratio equals Total Attempts.
- Step 3: Obtain the total non-conversation time additive (NCTA) by multiplying the total attempts (obtained in Step 2) by the NCTA per attempt ratio. The NCTA per attempt ratio is obtained from the sample study identified in Step 2 by measuring the nonconversation time associated with both completed and incompleted attempts. The total NCTA is the time on a completed attempt from customer acknowledgement of receipt of call to called party answer (set up and ringing) plus the time on an incompleted attempt from customer acknowledgment of call until the access tandem or end office receives a disconnect signal (ring - no answer, busy or network blockage). That is, Total Attempts times Non-Conversation Time per Attempt Ratio equals Total NCTA.
- Step 4: Obtain total chargeable originating access minutes by adding the total NCTA (obtained in Step 3) to the recorded originating measured minutes (obtained in Step 1). That is, Measured Minutes plus NCTA equals Chargeable Originating Access Minutes.

FGC access minutes or fractions thereof, the exact value of the fraction being a function of the switch technology where the measurement is made, are accumulated over the billing period for each end office, and are then rounded up to the nearest access minute for each end office.

Issued: June 15, 2012

Effective: June 19, 2012

Amanda Molina Manager of Revenue Requirements 505 Plaza Circle, Suite 200 Orange Park, FL 32073

6. <u>Switched Access Service</u> (Cont'd)

6.7 <u>Description and Provision of Feature Group C (FGC)</u> (Cont'd)

6.7.4 <u>Measuring Access Minutes</u> (Cont'd)

Originating Usage

For originating calls over FGC, provided with Multi-Frequency Signaling, usage measurement begins when the originating FGC first point of switching receives answer supervision from the customer's point of termination indicating the called party has answered.

For originating calls over FGC provided with Signaling System 7 (SS7) Signaling when the FGC end office is not routed through an access tandem for connection to the customer, usage measurement begins when the SS7 Initial Address Message is sent from the Service Switching Point (SSP) to the Service Transfer Point (STP).

For originating calls over FGC provided with Signaling System 7 (SS7) Signaling when the FGC end office is routed through a tandem for connection to the customer, usage measurement begins when the FGC end office receives the SS7 Exit Message from the tandem.

The measurement of originating call usage over FGC provided with Multi-Frequency Signaling ends when the originating FGC first point of switching receives disconnect supervision from either the originating end user's end office, indicating the originating end user has disconnected, or the customer's point of termination, whichever is recognized first by the first point of switching.

The measurement, of originating call usage over FGC provided with SS7 Signaling, ends when the originating FGC end office receives an SS7 Release Message indicating either the originating or terminating end user has disconnected.

Terminating Usage

For terminating calls over FGC, the chargeable access minutes are either measured or derived. For terminating calls over FGC where measurement capability does not exist, terminating FGC usage is derived from originating usage, excluding usage from calls to closed end services or Directory Assistance Services.

Issued: June 15, 2012

Effective: June 19, 2012

Amanda Molina Manager of Revenue Requirements 505 Plaza Circle, Suite 200 Orange Park, FL 32073

ACCESS SERVICE

6. <u>Switched Access Service</u> (Cont'd)

- 6.7 <u>Description and Provision of Feature Group C (FGC)</u> (Cont'd)
 - 6.7.4 <u>Measuring Access Minutes</u> (Cont'd)

Terminating Usage (Cont'd)

For terminating calls over FGC provided with Multi- Frequency Signaling, where measurement capability exists, the measurement of chargeable access minutes begins when the terminating FGC first point of switching receives answer supervision from the terminating end user's end office, indicating the terminating end user has answered. This measurement ends when the terminating FGC first point of switching receives an on-hook supervisory signal from the terminating end user's end office, indicating the terminating end user's end office, indicating the terminating end user's end office, indicating the terminating end user has disconnected, or the customer's point of termination, whichever is recognized first by the first point of switching.

For terminating calls over FGC with SS7 signaling, usage measurement begins when the terminating recording switch receives answer supervision from the terminating end user. The Telephone Company switch receives answer supervision and sends the indication to the customer in the form of an answer message. The measurement of terminating FGC call usage ends when the entry switch receives or sends a release message, whichever occurs first.

6.7.5 Design Blocking Probability

The Telephone Company will design the facilities used in the provision of FGC Switched Access Service to meet the blocking probability criteria as set forth in (A) and (B), following.

- (A) For FGC, the design blocking objective will be no greater than one percent (.01) between the point of termination at the customer's designated premises and the first point of switching when traffic is directly routed without an alternate route. Standard traffic engineering methods will be used by the Telephone Company to determine the number of transmission paths required to achieve this level of blocking.
- (B) The Telephone Company will perform routine measurement functions to assure that an adequate number of transmission paths are in service. The Telephone Company will recommend that additional capacity (i.e., busy hour minutes of capacity) be ordered by the customer when additional paths are required to reduce the measured blocking to the designed blocking level. For the capacity ordered, the design blocking objective is assumed to have been met if the routine measurements show that the

Issued: June 15, 2012

Effective: June 19, 2012

Amanda Molina Manager of Revenue Requirements 505 Plaza Circle, Suite 200 Orange Park, FL 32073

6. <u>Switched Access Service</u> (Cont'd)

6.7 Description and Provision of Feature Group C (FGC) (Cont'd)

6.7.5 Design Blocking Probability (Cont'd)

(B) (Cont'd)

measured blocking does not exceed the threshold listed in the following tables.

(1) For transmission paths carrying only first routed traffic direct between an end office and customer's designated premises without an alternate route, and for paths carrying only overflow traffic, the measured blocking thresholds are as follows:

Number of Transmission Paths <u>Per Trunk Group</u>	Measured Blocking Thresholds in the Time Consistent Busy Hour for the Number of Measurements Taken Between 8:00 am and 11:00 pm Per Trunk Group			
	15-20	11-14	7-10	3-6
2	7%	8%	9%	14%
3	5%	6%	7%	9%
4	5%	6%	7%	8%
5-6	4%	5%	6%	7%
7 or more	3%	3.5%	4%	6%

(2) For transmission paths carrying first routed traffic between an end office and customer's premises via an access tandem, the measured blocking thresholds are as follows:

Number of	Measured Blocking Thresholds in the Time				
Transmission Paths	Consistent Busy Hour for the Number of Measurements				
Per Trunk Group	Taken Between 8:00 am and 11:00 pm Per Trunk (
	15-20	11-14	7-10	3-6	
2	4.5%	5.5%	6.0%	9.5%	
3	3.5%	4.0%	4.5%	6.0%	
4	3.5%	4.0%	4.5%	5.5%	
5-6	2.5%	3.5%	4.0%	4.5%	
7 or more	2.0%	2.5%	3.0%	4.0%	

Issued: June 15, 2012

Amanda Molina Manager of Revenue Requirements 505 Plaza Circle, Suite 200 Orange Park, FL 32073

TL715 - Access Services Tariff FPSC Scan Verified 7/18/2015 Effective: June 19, 2012

ACCESS SERVICE

6. <u>Switched Access Service</u> (Cont'd)

6.7 <u>Description and Provision of Feature Group C (FGC)</u> (Cont'd)

6.7.6 <u>Testing Capabilities</u>

FGC is provided, in the terminating direction where equipment is available, with seven digit access to balance (100 type) test line, milliwatt (102 type) test line, nonsynchronous or synchronous test line, automatic transmission measuring (105 type) test line, data transmission (107 type) test line, loop around test line, short circuit test line and open circuit test line. In addition to the tests described in Section 6.2.4, preceding which are included with the installation of service (Acceptance Testing) and as ongoing routine testing, Additional Cooperative Acceptance Testing, Additional Automatic Testing and Additional Manual Testing are available as set forth in Section 13.3.1(A), following.

6.8 <u>Description and Provision of Feature Group D (FGD)</u>

- 6.8.1 Description
 - (A) FGD Access, which is available to all customers, provides trunk side access to Telephone Company end office switches. Special Access Services utilized for connection with FGD at Telephone Company designated WATS Serving Offices as set forth in Section 7, following, may be ordered separately by a customer other than the customer which orders the FGD Switched Access Service for the provision of WATS or WATS-type services. Special Access Services are ordered as set forth in Section 5.2, preceding.
 - (B) FGD is provided at Telephone Company designated end office switches whether routed directly or via Telephone Company designated electronic access tandem switches. The Telephone Company will designate the first point(s) of switching for FGD services where the Telephone Company elects to provide equal access through a centralized equal access arrangement. Those Telephone Company offices providing equal access through centralized equal access arrangements are identified in National Exchange Carrier Association, Inc. Tariff F.C.C. No. 4.
 - (C) FGD is provided as trunk side switching through the use of end office or access tandem switch trunk equipment. The switch trunk equipment is provided with wink start-pulsing signals and answer and disconnect supervisory signaling.

Issued: June 15, 2012

Effective: June 19, 2012

Amanda Molina Manager of Revenue Requirements 505 Plaza Circle, Suite 200 Orange Park, FL 32073

6. <u>Switched Access Service</u> (Cont'd)

6.8 <u>Description and Provision of Feature Group D (FGD)</u> (Cont'd)

- 6.8.1 <u>Description</u> (Cont'd)
 - (D) FGD switching is provided with multifrequency address signaling or out of band SS7 signaling. With multifrequency address signaling and SS7 signaling, up to 12 digits of the called party number dialed by the customer's end user using dual tone multifrequency or dial pulse address signals will be provided by Telephone Company equipment to the customer's premises where the Switched Access Service terminates. Such address signals will be subject to the ordinary transmission capabilities of the Local Transport provided.
 - (E) FGD switching, when used in the terminating direction, may be used to access valid NXXs in the LATA, time or weather announcement services of the Telephone Company, community information services of an information service provider, and other customers' services (by dialing the appropriate codes) when such services can be reached using valid NXX codes.

When directly routed to an end office, only those valid NXX codes served by that office may be accessed. When routed through an access tandem, only those valid NXX codes served by end offices subtending the access tandem may be accessed.

The customer will also be billed additional non-access charges for calls to certain community information services, for which rates are applicable under Telephone Company exchange service tariffs, e.g., 976 (DIAL IT) Network Service. Additionally, non-access charges will also be billed for calls from a FGD trunk to another customer's service in accordance with that customer's applicable service rates when the Telephone Company performs the billing function for that customer.

Calls in the terminating direction will not be completed to the 950-XXXX access code, local operator assistance (0- and 0+), Directory Assistance (411 and 555-1212), service codes 611 and 911 and 101XXXX access codes. Calls will be completed to Directory Assistance (NPA-555-1212 or 555-1212) when FGD switching is combined with Directory Assistance switching. The combination of FGD Switched Access Service with DA Service is provided as set forth in Section 9, following. FGD may not be switched, in the terminating direction, to Switched Access Service FGB, FGC or FGD.

Issued: June 15, 2012

Effective: June 19, 2012

Amanda Molina Manager of Revenue Requirements 505 Plaza Circle, Suite 200 Orange Park, FL 32073

6. <u>Switched Access Service</u> (Cont'd)

- 6.8 <u>Description and Provision of Feature Group D (FGD)</u> (Cont'd)
 - 6.8.1 <u>Description</u> (Cont'd)
 - (F) The Telephone Company will establish a trunk group or groups for the customer at end office switches or access tandem switches where FGD switching is provided. When required by technical limitations, a separate trunk group will be established for each type of FGD switching arrangement provided. Different types of FGD or other switching arrangements may be combined in a single trunk group at the option of the Telephone Company.
 - (G) The access code for FGD switching is a uniform access code of the form 101XXXX. A uniform access code(s) will be the assigned number of all FGD access provided to the customer by the Telephone Company. No access code is required for calls to a customer over FGD Switched Access Service if the end user's telephone exchange service is arranged for presubscription to that customer, as set forth in Section 13.4, following.

Where no access code is required, the number dialed by the customer's end user shall be a seven or ten digit number for calls in the North American Numbering Plan (NANP). The form of the numbers dialed by the customer's end user is 0 or 1 + NXX-XXXX, and 0 or 1 + NPA + NXX-XXXX.

When the 101XXXX access code is used, FGD switching also provides for dialing the digit 0 for access to the customer's operator, 911 for access to the Telephone Company's emergency reporting service, or the end-of-dialing digit (#) for cut-through access to the customer designated premises.

- (H) FGD switching will be arranged to accept calls from telephone exchange service locations without the need for dialing the 101XXXX uniform access code. Each telephone exchange service line may be marked with a code to identify which 101XXXX code its calls will be directed to for intraLATA and interLATA service.
- (I) Unless prohibited by technical limitations, the customer's Interim NXX Translation and/or 800 Data Base traffic may, at the option of the customer, be combined in the same trunk group arrangement with the customer's non-Interim NXX Translation and/or 800 Data Base traffic. When required by technical limitations, or at the request of the customer,

Issued: June 15, 2012

Effective: June 19, 2012

Amanda Molina Manager of Revenue Requirements 505 Plaza Circle, Suite 200 Orange Park, FL 32073

6. <u>Switched Access Service</u> (Cont'd)

- 6.8 <u>Description and Provision of Feature Group D (FGD)</u> (Cont'd)
 - 6.8.1 <u>Description</u> (Cont'd)
 - (I) (Cont'd)

a separate trunk group will be established for Interim NXX Translation and/or 800 Data Base traffic.

- (J) When a customer has had FGB access in an end office and subsequently replaces the FGB access with FGD access, at the mutual agreement of the customer and the Telephone Company, the Telephone Company will direct calls dialed by the customer's end users using the customer's previous FGB access code to the customer's FGD access service. The customer must be prepared to handle normally dialed FGD calls, as well as calls dialed with the FGB access code which requires the customer to receive additional address signaling from the end user. Such calls will be rated as FGD. The Telephone Company may, with 90 days written notice to the customer, discontinue this arrangement.
- (K) For FGD Switched Access Service to a Wireless Switching Center (WSC) directly interconnected to a Telephone Company access tandem office, the customer will be billed only the Local Transport premium rate element for the FGD usage. The mileage used to determine the monthly rate for the local transport rate element is as set forth in Section 6.4.6(G), preceding.
- (L) Operator Transfer Service (forwarding of 0- calls) may be provided with FGD Switched Access Service at Telephone Company designated Operator Services locations.

The Telephone Company will provide Operator Transfer Service for calls originating from telephone numbers associated with exchange service lines in end offices subtending the Operator Services location. Operator Transfer Service is provided as set forth in Section 6.10.3, following.

Issued: June 15, 2012

Effective: June 19, 2012

Amanda Molina Manager of Revenue Requirements 505 Plaza Circle, Suite 200 Orange Park, FL 32073

ACCESS SERVICE

6. <u>Switched Access Service (Cont'd)</u>

6.8 <u>Description and Provision of Feature Group D (FGD)</u> (Cont'd)

6.8.2 Optional Features

Following are the various nonchargeable and chargeable optional features that are available in lieu of, or in addition to, the standard features provided with FGD. Nonchargeable Optional Features are provided as Common Switching, Transport Termination and Local Transport options as set forth in (A) through (C) following. Chargeable optional features are set forth in (D) following.

(A) <u>Common Switching Options</u>

Descriptions of the common switching optional features are set forth in Section 6.10.1, following.

- (1) Automatic Number Identification (ANI)
- (2) Service Class Routing
- (3) Alternate Traffic Routing
- (4) Trunk Access Limitation
- (5) Call Gapping Arrangement
- (6) Reserved for Future Use
- (7) Band Advance Arrangement for Use with Special Access Service Utilized in the Provision of WATS or WATS-Type Services
- (8) End Office End User Line Service Screening for Use with Special Access Service Utilized in the Provision of WATS or WATS-Type Services
- (9) Hunt Group Arrangement for Use with Special Access Service Utilized in the Provision of WATS or WATS-Type Services
- (10) Uniform Call Distribution Arrangement for Use with Special Access Service Utilized in the Provision of WATS or WATS-Type Services

Issued: June 15, 2012

Effective: June 19, 2012

Amanda Molina Manager of Revenue Requirements 505 Plaza Circle, Suite 200 Orange Park, FL 32073

- 6. <u>Switched Access Service</u> (Cont'd)
 - 6.8 <u>Description and Provision of Feature Group D (FGD)</u>
 - 6.8.2 Optional Features (Cont'd)
 - (A) <u>Common Switching Options</u> (Cont'd)
 - (11) Nonhunting Number Associated with Hunt Group Arrangement or Uniform Call Distribution Arrangement for Use with Special Access Service Utilized in the Provision of WATS or WATS-Type Services
 - (12) Digital Switched 56 Service
 - (B) Transport Termination Options
 - (1) Operator Trunk Full Feature

The Operator Trunk optional feature is set forth in Section 6.10.2(C), following.

- (C) Local Transport Options
 - (1) <u>Supervisory Signaling</u>

The Supervisory Signaling optional feature, due to its technical nature, is set forth in Section 15.1.1, following.

(2) <u>Signaling System 7 (SS7)</u>

The SS7 optional feature allows the customer to send and receive signals for out of band call set up and is available with FGD. This option requires the establishment of a signaling connection between the customer's designated premises/Signaling Point of Interface (SPOI) and a Telephone Company's Signaling Transfer Point (STP).

SS7 is provided in both the originating and terminating direction on FGD and each signaling connection is provisioned for two way SS7 signaling information.

Effective: June 19, 2012

- (3) <u>Multifrequency Address Signaling</u>
- (4) <u>Calling Party Number (CPN) Parameter</u>

Issued: June 15, 2012

Amanda Molina Manager of Revenue Requirements 505 Plaza Circle, Suite 200 Orange Park, FL 32073

- 6. <u>Switched Access Service</u> (Cont'd)
 - 6.8 Description and Provision of Feature Group D (FGD) (Cont'd)
 - 6.8.2 Optional Features (Cont'd)
 - (C) Local Transport Options (Cont'd)
 - (5) Charge Number Parameter (CNP)
 - (6) <u>Carrier Selection Parameter (CSP)</u>
 - (7) <u>64 Clear Channel Capability</u>

The 64 Clear Channel Capability optional feature, due to its technical nature, is set forth in 15.1.1, following.

(8) Carrier Identification Parameter (CIP)

(D) Chargeable Optional Features

(1) Interim NXX Translation

The Interim NXX Translation optional feature is set forth in Section 6.10.3(A), following.

(2) <u>Operator Transfer Service</u>

The Operator Transfer Service Optional Feature is provided as set forth in Section 6.10.3(B), following.

(3) <u>Common Channel Signaling/Signaling System 7 (CCS/SS7)</u> Network Connection Service (CCSNC)

The CCSNC optional feature is provided as set forth in Section 6.10.3(C), following.

(4) <u>800 Data Base Access Service</u>

The 800 Data Base Access Service optional feature is provided as set forth in Section 6.10.3(D), following.

Issued: June 15, 2012

Amanda Molina Manager of Revenue Requirements 505 Plaza Circle, Suite 200 Orange Park, FL 32073

TL715 - Access Services Tariff FPSC Scan Verified 7/18/2015 Effective: June 19, 2012

ACCESS SERVICE

6. <u>Switched Access Service</u> (Cont'd)

6.8 <u>Description and Provision of Feature Group D (FGD)</u> (Cont'd)

6.8.3 Design and Traffic Routing

For FGD, the Telephone Company shall design and determine the routing of Tandem Switched Transport service, including the selection of the first point of switching and the selection of facilities from the interface to any switching point and to the end offices where busy hour minutes of capacity are ordered. The Telephone Company shall also decide if capacity is to be provided by originating only, terminating only, or two-way trunk groups. Finally, the Telephone Company will decide whether trunk side access will be provided through the use of two-wire or four-wire trunk terminating equipment.

For FGD Direct Trunked Transport service, the Telephone Company will determine the routing of Switched Access Service from the point of interface to the first point of switching or, if the customer specifies one or more hub locations for multiplexing, from the point of interface to the hub location, from one hub location to another hub location, and/or from a hub location to the first point of switching.

Selection of facilities and equipment and traffic routing of the service are based on standard engineering methods, available facilities and equipment, and actual traffic patterns. The Telephone Company will designate the first point(s) of switching and routing to be used where equal access is provided through a centralized equal access arrangement. Those Telephone Company offices providing equal access through centralized equal access arrangements are identified in National Exchange Carrier Association, Inc. Tariff F.C.C. No. 4.

6.8.4 <u>Measuring Access Minutes</u>

Customer traffic to end offices will be recorded at end office switches or access tandem switches. Originating and terminating calls will be measured or derived to determine the basis for computing chargeable access minutes. In the event the customer message detail is not available because the Telephone Company lost or damaged tapes or incurred recording system outages, the Telephone Company will estimate the volume of lost customer access minutes of use based on previously known values.

FGD access minutes or fractions thereof, the exact value of the fraction being a function of the switch technology where the measurement is made, are accumulated over the billing period for each end office, and are then rounded up to the nearest access minute for each end office.

Issued: June 15, 2012

Effective: June 19, 2012

Amanda Molina Manager of Revenue Requirements 505 Plaza Circle, Suite 200 Orange Park, FL 32073

6. <u>Switched Access Service</u> (Cont'd)

6.8 <u>Description and Provision of Feature Group D (FGD)</u> (Cont'd)

6.8.4 <u>Measuring Access Minutes</u> (Cont'd)

Originating Usage

For originating calls over FGD, the measured minutes are the chargeable access minutes.

For originating calls over FGD, provided with Multi-Frequency Signaling, usage measurement begins when the originating FGD first point of switching receives the first wink supervisory signal forwarded from the customer's point of termination.

For originating calls over FGD provided with Signaling System 7 (SS7) Signaling when the FGD end office is not routed through an access tandem for connection to the customer, usage measurement begins when the SS7 Initial Address Message is sent from the Service Switching Point (SSP) to the Service Transfer Point (STP).

For originating calls over FGD provided with Signaling System 7 (SS7) Signaling when the FGD end office is routed through a tandem for connection to the customer, usage measurement begins when the FGD end office receives the SS7 Exit Message from the tandem.

The measurement of originating call usage over FGD provided with Multi-Frequency Signaling ends when the originating FGD first point of switching receives disconnect supervision from either the originating end user's end office, indicating the originating end user has disconnected, or the customer's point of termination, whichever is recognized first by the first point of switching.

The measurement, of originating call usage over FGD provided with SS7 Signaling, ends when the originating FGD end office receives an SS7 Release Message indicating either the originating or terminating end user has disconnected.

Issued: June 15, 2012

Effective: June 19, 2012

Amanda Molina Manager of Revenue Requirements 505 Plaza Circle, Suite 200 Orange Park, FL 32073

6. <u>Switched Access Service</u> (Cont'd)

6.8 Description and Provision of Feature Group D (FGD) (Cont'd)

6.8.4 <u>Measuring Access Minutes</u> (Cont'd)

Terminating Usage

For terminating calls over FGD, the chargeable access minutes are either measured or derived.

For terminating calls over FGD provided with Multi-Frequency Signaling, where measurement capability exists, the measurement of chargeable access minutes begins when the terminating FGD first point of switching receives answer supervision from the terminating end user's end office, indicating the terminating end user has answered. This measurement ends when the terminating FGD first point of switching receives disconnect supervision from either the terminating end user's end office, indicating the terminating end user's end office, indicating the terminating end user's end office, indicating the terminating end user has disconnected, or the customer's point of termination, whichever is recognized first by the first point of switching.

For terminating calls over FGD, where measurement capability does not exist, terminating FGD usage is derived from originating usage, excluding usage from calls to closed end services or Directory Assistance Services.

For terminating calls over FGD with SS7 signaling, usage measurement begins when the terminating recording switch receives answer supervision from the terminating end user. The Telephone Company switch receives answer supervision and sends the indication to the customer in the form of an answer message. The measurement of terminating FGD call usage ends when the entry switch receives or sends a release message, whichever occurs first.

Issued: June 15, 2012

Effective: June 19, 2012

Amanda Molina Manager of Revenue Requirements 505 Plaza Circle, Suite 200 Orange Park, FL 32073

6. <u>Switched Access Service</u> (Cont'd)

- 6.8 <u>Description and Provision of Feature Group D (FGD) (Cont'd)</u>
 - 6.8.5 Design Blocking Probability

The Telephone Company will design the facilities used in the provision of FGD Switched Access Service to meet the blocking probability criteria as set forth in (A) and (B) following.

- (A) For FGD, the design blocking objective will be no greater than one percent (.01) between the point of termination at the customer's designated premises and the end office switch, whether the traffic is directly routed without an alternate route or routed via an access tandem. Standard traffic engineering methods, as set forth in reference document <u>Telecommunications Transmission Engineering Volume 3 Networks and Services</u>, (Chapters 6-7), will be used by the Telephone Company to determine the number of transmission paths required to achieve this level of blocking.
- (B) The Telephone Company will perform routine measurement functions to assure that an adequate number of transmission paths are in service. The Telephone Company will recommend that additional capacity (i.e., busy hour minutes of capacity or trunks) be ordered by the customer when additional paths are required to reduce the measured blocking to the designed blocking level. For the capacity ordered, the design blocking objective is assumed to have been met if the routine measurements show that the measured blocking does not exceed the threshold listed in the following tables.

Issued: June 15, 2012

Effective: June 19, 2012

Amanda Molina Manager of Revenue Requirements 505 Plaza Circle, Suite 200 Orange Park, FL 32073

6. <u>Switched Access Service</u> (Cont'd)

6.8 Description and Provision of Feature Group D (FGD) (Cont'd)

6.8.5 Design Blocking Probability

(B)

(1) For transmission paths carrying only first routed traffic direct between an end office and customer's designated premises without an alternate route, and for paths carrying only overflow traffic, the measured blocking thresholds are as follows:

Number of Transmission Paths	Measured Blocking Thresholds in the Time Consistent Busy Hour for the Number of Measurements			
<u>Per Trunk Group</u>	Taken Between 8:00 am and 11:00 pm Per Trunk Group			
	15-20	11-14	7-10	3-6
2	7%	8%	9%	14%
3	5%	6%	7%	9%
4	5%	6%	7%	8%
5-6	4%	5%	6%	7%
7 or more	3%	3.5%	4%	6%

(2) For transmission paths carrying first routed traffic between an end office and customer's premises via an access tandem, the measured blocking thresholds are as follows:

Measured Blocking Thresholds in the Time Consistent Busy Hour for the Number of Measurements			
Taken Between 8:00 am and 11:00 pm Per Trunk Group			
15-20	11-14	7-10	3-6
4.5%	5.5%	6.0%	9.5%
3.5%	4.0%	4.5%	6.0%
3.5%	4.0%	4.5%	5.5%
2.5%	3.5%	4.0%	4.5%
2.0%	2.5%	3.0%	4.0%
	Consistent <u>Taken Betv</u> 15-20 4.5% 3.5% 3.5% 2.5%	Consistent Busy Hour for the Taken Between 8:00 am and 15-20 11-14 4.5% 5.5% 3.5% 4.0% 2.5% 3.5%	Consistent Busy Hour for the Number of M Taken Between 8:00 am and 11:00 pm Per 15-20 11-14 7-10 4.5% 5.5% 3.5% 4.0% 4.5% 3.5% 4.0% 4.5% 2.5% 3.5%

Issued: June 15, 2012

Amanda Molina Manager of Revenue Requirements 505 Plaza Circle, Suite 200 Orange Park, FL 32073

TL715 - Access Services Tariff FPSC Scan Verified 7/18/2015 Effective: June 19, 2012

ACCESS SERVICE

6. <u>Switched Access Service</u> (Cont'd)

6.8 Description and Provision of Feature Group D (FGD) (Cont'd)

6.8.6 Network Blocking Charge

The customer will be notified by the Telephone Company to increase its capacity (busy hour minutes of capacity or quantities of trunks) when excessive trunk group blocking occurs on groups carrying FGD traffic and the measured access minutes for that hour exceed the capacity purchased. Excessive trunk group blocking occurs when the blocking thresholds stated below are exceeded. They are predicated on time consistent, hourly measurements over a 30 day period excluding Saturdays, Sundays and national holidays. If the order for additional capacity has not been received by the Telephone Company within 15 days of the notification, the Telephone Company will bill the customer, at the rate set forth in Section 17.2.2(D), following, for each overflow in excess of the blocking threshold when (1) the average "30 day period" overflow exceeds the threshold level for any particular hour and (2) the "30 day period" measured average originating or two-way usage for the same clock hour exceeds the capacity purchased.

Blocking Thresholds

Trunks in Service	_1%	1/2%
1-2	7.0%	4.5%
3-4	5.0%	3.5%
5-6	4.0%	2.5%
7 or greater	3.0%	2.0%

The 1% blocking threshold is for transmission paths carrying traffic direct (without an alternate route) between an end office and a customer's premises. The 1/2% blocking threshold is for transmission paths carrying first routed traffic between an end office and a customer's premises via an access tandem.

Issued: June 15, 2012

Effective: June 19, 2012

Amanda Molina Manager of Revenue Requirements 505 Plaza Circle, Suite 200 Orange Park, FL 32073

ACCESS SERVICE

6. <u>Switched Access Service</u> (Cont'd)

6.8 Description and Provision of Feature Group D (FGD) (Cont'd)

6.8.7 <u>Testing Capabilities</u>

FGD is provided, in the terminating direction where equipment is available, with seven digit access to balance (100 type) test line, milliwatt (102 type) test line, nonsynchronous or synchronous test line, automatic transmission measuring (105 type) test line, data transmission (107 type) test line, loop around test line, short circuit test line and open circuit test line. In addition to the tests described in Section 6.2.4, preceding, which are included with the installation of service (Acceptance Testing) and as ongoing routine testing, Additional Cooperative Acceptance Testing, Additional Automatic Testing and Additional Manual Testing are available as set forth in Section 13.3.1(A), following.

When SS7 Signaling is ordered, network compatibility and other testing will be performed cooperatively by the Telephone Company and the customer as specified in Technical References GR-905-CORE.

Issued: June 15, 2012

Effective: June 19, 2012

Amanda Molina Manager of Revenue Requirements 505 Plaza Circle, Suite 200 Orange Park, FL 32073

6. <u>Switched Access Service</u> (Cont'd)

6.9 <u>Reserved for Future Use</u>

6.10 Chargeable and Nonchargeable Optional Features

Following are descriptions of the various optional features that are available in lieu of, or in addition to, the standard features provided with the Feature Groups. They are provided as Common Switching, Transport Termination, Interim NXX Translation options, or Operator Transfer Service option. Local Transport options associated with Common Channel Signaling Network Connection Service (CCSNC) are described in 6.10.1, following. All other Local Transport options, due to their technical nature, are described in 15.1.1, following.

6.10.1 Common Switching Nonchargeable Optional Features

The following table shows the Feature Groups with which the optional features are available.

Issued: June 15, 2012

Effective: June 19, 2012

Amanda Molina Manager of Revenue Requirements 505 Plaza Circle, Suite 200 Orange Park, FL 32073

ACCESS SERVICE

6. <u>Switched Access Service</u> (Cont'd)

6.10 Chargeable and Nonchargeable Optional Features (Cont'd)

6.10.1 Common Switching Nonchargeable Optional Features (Cont'd)

		Available Feature Groups		oups	
	Option		В	С	D
A)	Call Denial on Line or Hunt Group	<u>A</u> X			
B)	Service Code Denial on Line or Hunt Group	Х			
C)	Hunt Group Arrangement	Х			
D)	Uniform Call Distribution Arrangement	Х			
E)	Nonhunting Number for Use with Hunt Group				
,	or Uniform Call Distribution Arrangement	Х			
F)	Automatic Number Identification (ANI)		Х	Х	Х
Ġ)	Up to 7 Digit Outpulsing of Access Digits to Customer		Х		
H)	Delay Dial Start-Pulsing Signaling			Х	
I)	Immediate Dial Pulse Address Signaling			Х	
Ĵ)	Dial Pulse Address Signaling			Х	
K)	Service Class Routing			Х	Х
LĴ	Alternate Traffic Routing		Х	X	X
M)	Trunk Access Limitation			X	X
N)	Call Gapping Arrangement				x
O)	Reserved for Future Use				
P)	Band Advance Arrangement for Use with Special				
/	Access Service Utilized in the Provision of				
	WATS or WATS-Type Services	Х	Х	Х	Х
Q)	End Office End User Line Service Screening for				
~/	Use with Special Access Service Utilized in the				
	Provision of WATS or WATS-Type Services			Х	Х
R)	Hunt Group Arrangement for Use with Special				
,	Access Service Utilized in the Provision of				
	WATS or WATS-Type Services	Х	Х	Х	Х
S)	Uniform Call Distribution Arrangement for				
	Use with Special Access Service Utilized in the				
	Provision of WATS or WATS-Type Services	Х	Х	Х	Х
T)	Nonhunting Number Associated with Hunt Group				
/	Arrangement or Uniform Call Distribution				
	Arrangement for Use with Special Access Service				
	Utilized in the Provision of WATS or WATS-Type				
	Services	Х	Х	Х	Х
U)	Digital Switched 56 Service			Х	X
V)	Multifrequency Address Signaling			X	x
W)	Signaling System 7 (SS7) Signaling			X	x
X)	Calling Party Number (CPN)			X	X
,				л	X
Y) 7)	Carrier Selection Parameter (CSP)			v	
Z)	Charge Number Parameter (CNP)			Х	Х
AA)	Flexible Automatic Number Identification (Flex ANI)				Х
AB)	Carrier Identification Parameter (CIP)				Х

Issued: June 15, 2012

Effective: June 19, 2012

Amanda Molina Manager of Revenue Requirements 505 Plaza Circle, Suite 200 Orange Park, FL 32073

6. <u>Switched Access Service</u> (Cont'd)

- 6.10 Chargeable and Nonchargeable Optional Features (Cont'd)
 - 6.10.1 Common Switching Nonchargeable Optional Features (Cont'd)
 - (A) Call Denial on Line or Hunt Group

This option allows for the screening of terminating FGA calls. There are two screening arrangements available with this option as follows: 1) limiting terminating calls for completion to only 411 or 555-1212, whichever is available, 611, 911, 800 series and a Telephone Company specified set of NXXs within the Telephone Company local exchange calling area of the dial tone office in which the arrangement is provided, or, 2) limiting terminating calls to completion to only the NXXs associated with all end offices in the LATA, (i.e., the call cannot be further switched or routed out of the LATA nor will calls be completed to 411 or 555-1212, whichever is available, 611, 911 or 800 series). All other calls are routed to a reorder tone or recorded announcement. Arrangements 1 is provided in all Telephone Company electronic end offices and, where available, in electromechanical end offices. Arrangement 2 is provided where available. This feature is available with FGA.

(B) Service Code Denial on Line or Hunt Group

This option allows for the screening of terminating calls within the LATA, and for disallowing completion of calls to 0-, 555 and N11 (e.g., 411, 611, and 911). This feature is provided where available in all Telephone Company end offices. It is available with FGA.

(C) Hunt Group Arrangement

This option provides the ability to sequentially access one of two or more line side connections in the originating direction, when the access code of the line group is dialed. This feature is provided in all Telephone Company end offices. It is available with FGA. All FGA access services in the same hunt group must provide off-hook supervisory signaling from the same point in time in the call sequence (i.e., all offhook supervisory signals must either be provided by the customer's equipment before the called party answers or all must be forwarded by the customer's equipment when the called party answers).

Issued: June 15, 2012

Effective: June 19, 2012

Amanda Molina Manager of Revenue Requirements 505 Plaza Circle, Suite 200 Orange Park, FL 32073

6. <u>Switched Access Service</u> (Cont'd)

6.10 <u>Chargeable and Nonchargeable Optional Features</u> (Cont'd)

6.10.1 <u>Common Switching Nonchargeable Optional Features</u> (Cont'd)

(D) <u>Uniform Call Distribution Arrangement</u>

This option provides a type of multiline hunting arrangement which provides for an even distribution of calls among the available lines in a hunt group. Where available, this feature is provided in Telephone Company electronic end offices only. It is available with FGA.

(E) <u>Nonhunting Number for Use with Hunt Group or Uniform Call</u> <u>Distribution Arrangement</u>

This option provides access to an individual line within a multiline hunt or uniform call distribution group. When the nonhunting number is dialed, access is provided when it is idle, or busy tone is provided when it is busy. Where available, this feature is provided in Telephone Company electronic end offices only. It is available with FGA.

(F) Automatic Number Identification (ANI)

- (1) This option provides the automatic transmission of a seven digit or ten digit number and information digits to the customer designated premises for calls originating in the LATA, to identify the calling station. The ANI feature is an end office software function which is associated on a call-by-call basis with:
 - (a) All individual transmission paths in a trunk group routed directly between an end office and a customer designated premises, or where technically feasible, with
 - (b) All individual transmission paths in a trunk group between an end office and an access tandem, and a trunk group between an access tandem and a customer designated premises.

Issued: June 15, 2012

Effective: June 19, 2012

Amanda Molina Manager of Revenue Requirements 505 Plaza Circle, Suite 200 Orange Park, FL 32073

- 6. <u>Switched Access Service</u> (Cont'd)
 - 6.10 <u>Chargeable and Nonchargeable Optional Features</u> (Cont'd)
 - 6.10.1 Common Switching Nonchargeable Optional Features (Cont'd)
 - (F) <u>Automatic Number Identification (ANI)</u> (Cont'd)
 - (2) The seven digit ANI telephone number is generally available with FGB and FGC. With these Feature Groups, technical limitations may exist in Telephone Company switching facilities which require ANI to be provided only on a directly trunked basis. ANI will be transmitted on all calls except those originating from multiparty lines, pay telephones using FGB, or when an ANI failure has occurred. Seven digit ANI is not available with SS7 Signaling.
 - (3) The ten digit ANI telephone number is only available with FGD. The ten digit ANI telephone number consists of the Number Plan Area (NPA) plus the seven digit ANI telephone number. The ten digit ANI telephone number will be transmitted on all calls except those identified as multiparty line or ANI failure, in which case only the NPA will be transmitted (in addition to the information digit described below). Ten digit ANI is provided with multifrequency address signaling or SS7 signaling.
 - (4) With FGC, at the option of the customer, ANI may be ordered from end offices where Telephone Company recording for end user billing is not provided. Additionally, ANI is provided from end offices where message detail recording is not required by the Telephone Company; as with 800 series service. ANI is not provided from end offices where the Telephone Company forwards ANI to its recording equipment.

Issued: June 15, 2012

Effective: June 19, 2012

Amanda Molina Manager of Revenue Requirements 505 Plaza Circle, Suite 200 Orange Park, FL 32073

6. <u>Switched Access Service</u> (Cont'd)

6.10 Chargeable and Nonchargeable Optional Features (Cont'd)

6.10.1 Common Switching Nonchargeable Optional Features (Cont'd)

- (F) <u>Automatic Number Identification (ANI)</u> (Cont'd)
 - (5) Where complete ANI detail cannot be provided, (e.g., on calls from 4- and 8-party services), information digits will be provided to the customer.

The information digits identify:

- (a) Telephone number is the station billing number no special treatment required;
- (b) Multiparty line telephone number is a 4- or 8-party line and cannot be identified - number must be obtained via an operator or in some other manner;
- (c) ANI failure has occurred in the end office switch which prevents identification of calling telephone number must be obtained by operator or in some other manner;
- (d) Hotel/motel originated call which requires room number identification;
- (e) Coinless station, hospital, inmate, etc. call which requires special screening or handling by the customer; and,
- (f) Call is an Automatic Identified Outward Dialed (AIOD) call from customer premises equipment. The AIOD ANI telephone number is the listed telephone number of the customer and is not the telephone number of the calling party.

These ANI information digits are generally available with FGB, FGC, and FGD.

Issued: June 15, 2012

Effective: June 19, 2012

Amanda Molina Manager of Revenue Requirements 505 Plaza Circle, Suite 200 Orange Park, FL 32073

- 6. <u>Switched Access Service</u> (Cont'd)
 - 6.10 Chargeable and Nonchargeable Optional Features (Cont'd)
 - 6.10.1 Common Switching Nonchargeable Optional Features (Cont'd)
 - (F) <u>Automatic Number Identification (ANI)</u> (Cont'd)
 - (6) Additional ANI information digits are available with FGD also. They include:
 - (a) InterLATA restricted telephone number is identified line;
 - (b) InterLATA restricted hotel/motel line;
 - (c) InterLATA restricted coinless, hospital, inmate, etc., line.

These information digits will be transmitted as agreed to by the customer and the Telephone Company.

Flexible ANI is an enhancement to ANI and is offered as a Common Switching Nonchargeable Optional Feature of FGD as described in 6.10.1(AA), following.

Issued: June 15, 2012

Effective: June 19, 2012

Amanda Molina Manager of Revenue Requirements 505 Plaza Circle, Suite 200 Orange Park, FL 32073

- 6. <u>Switched Access Service</u> (Cont'd)
 - 6.10 <u>Chargeable and Nonchargeable Optional Features</u> (Cont'd)
 - 6.10.1 Common Switching Nonchargeable Optional Features (Cont'd)
 - (F) <u>Automatic Number Identification (ANI)</u> (Cont'd)
 - (7) Restrictions on Use and Sale of ANI
 - (a) Intrastate access customers of this tariff may use ANI in the following manner:
 - For billing and collection information, for routing, screening, and completing the originating subscriber's call or transaction, or for services directly related to the originating subscriber's call or transaction.

The customer may use ANI to offer a product or service that is directly related to the products or services previously acquired from the customer by the originating subscriber.

- (b) Intrastate access customers of this tariff <u>may not</u> use ANI in the following manner:
 - Reusing or selling the telephone number or billing information without first notifying the originating telephone subscriber <u>and</u> obtaining the affirmative consent of such subscriber for such reuse or sale.
 - (ii) Disclosing (except as permitted in (a), preceding), any information derived from the ANI for any purpose <u>other</u> than 1) performing the services or transactions that are the subject of the originating subscriber's call, 2) ensuring network performance security and the effectiveness of call delivery, 3) compiling, using. and disclosing aggregate information, and 4) complying with applicable law or legal process.

Issued: June 15, 2012

Effective: June 19, 2012

Amanda Molina Manager of Revenue Requirements 505 Plaza Circle, Suite 200 Orange Park, FL 32073

6. <u>Switched Access Service</u> (Cont'd)

6.10 Chargeable and Nonchargeable Optional Features (Cont'd)

6.10.1 <u>Common Switching Nonchargeable Optional Features</u> (Cont'd)

(G) Up to 7 Digit Outpulsing of Access Digits to Customer

This option provides for the end office capability of providing up to 7 digits of the uniform access code (950-XXXX) to the customer designated premises.

The customer can request that only some of the digits in the access code be forwarded. The access code digits would be provided to the customer designated premises using multifrequency signaling, and transmission of the digits would precede the forwarding of ANI if that feature were provided. This feature is available with FGB.

(H) Delay Dial Start-Pulsing Signaling

Where available, this option provides a method of indicating to the near end trunk circuit readiness to accept address signaling information by the far end trunk circuit. Delay dial is often referred to as an off-hook, onhook signaling sequence. The delay dial signal is the off-hook interval and the start-pulsing signal is the on-hook interval. With integrity check, the calling office will not outpulse until a delay dial (off-hook) signal followed by a start-pulsing (on-hook) signal has been identified at the calling office. This option is available with FGC.

(I) Immediate Dial Pulse Address Signaling

Where available, this option provides for the forwarding of dial pulses from the Telephone Company end office to the customer without the need of a start-pulsing signal from the customer. It is available with FGC.

(J) Dial Pulse Address Signaling

Where available, this trunk side option provides for the transmission of number information (e.g., called number), between the end office switching system and the customer designated premises (in either direction) by means of direct current pulses. It is available with FGC.

Issued: June 15, 2012

Effective: June 19, 2012

Amanda Molina Manager of Revenue Requirements 505 Plaza Circle, Suite 200 Orange Park, FL 32073

ACCESS SERVICE

6. <u>Switched Access Service</u> (Cont'd)

6.10 <u>Chargeable and Nonchargeable Optional Features</u> (Cont'd)

6.10.1 Common Switching Nonchargeable Optional Features (Cont'd)

(K) <u>Service Class Routing</u>

This option provides the capability of directing originating traffic from an end office trunk group to a customer designated premises, based on the line class of service (e.g., coin, multiparty or hotel/motel), service prefix indicator (e.g., 0-, 0+) or Service Access Code (e.g., 900). It is provided in suitably equipped end office or access tandem switches. It is available with FGC and FGD.

(L) <u>Alternate Traffic Routing</u>

When the customer orders both Direct Trunked Transport and Tandem Switched Transport at the same end office, this option provides the capability of directing originating traffic from an end office (or appropriately equipped access tandem) to a trunk group (the "high usage" group) to a customer designated premises until that group is fully loaded, and then delivering additional originating traffic (the "overflowing" traffic) from the same end office or access tandem to a different trunk group (the "final" group) to a second customer designated premises. The customer shall specify the last trunk CCS desired for the high usage group. It is provided in suitably equipped end office or access tandem switches. It is available with FGB, FGC, and FGD.

(M) <u>Trunk Access Limitation</u>

This option provides for the routing of originating 900 service calls to a specified number of transmission paths in a trunk group, in order to limit (choke) the completion of such traffic to the customer. Calls to the designated service which could not be completed over the subset of transmission paths in the trunk group (i.e., the choked calls) would be routed to reorder tone. It is provided in all Telephone Company electronic end offices and, where available, in electromechanical end offices. It is available with FGC and FGD.

Issued: June 15, 2012

Effective: June 19, 2012

Amanda Molina Manager of Revenue Requirements 505 Plaza Circle, Suite 200 Orange Park, FL 32073

ACCESS SERVICE

6. <u>Switched Access Service</u> (Cont'd)

6.10 Chargeable and Nonchargeable Optional Features (Cont'd)

- 6.10.1 Common Switching Nonchargeable Optional Features (Cont'd)
 - (N) <u>Call Gapping Arrangement</u>

This option, provided in suitably equipped end office switches, provides for the routing of originating calls to 900 service to be switched in the end office to all transmission paths in a trunk group at a prescribed rate of flow (e.g., one call every five seconds) in order to limit (choke) the completion of such traffic to the customer. Calls to the designated service which are denied access by this feature (i.e., the choked calls) would be routed to a no-circuit announcement. It is provided in selected FGD equipped end offices and is available only with FGD.

- (O) <u>Reserved for Future Use</u>
- (P) <u>Band Advance Arrangement for Use with Special Access Service</u> <u>Utilized in the Provision of WATS or WATS-Type Services</u>

This option, which is provided in association with two or more Special Access Service groups, provides for the automatic overflow of terminating calls to a second Special Access Service group, when the first group has exceeded its call capacity. This option is available with FGA, FGB, FGC and FGD.

(Q) <u>End Office End User Line Service Screening for Use with Special</u> <u>Access Service Utilized in the Provision of WATS and WATS-Type</u> <u>Services</u>

This option provides the ability to verify that an end user has dialed a called party address (by screening the called NPA and/or NXX on the basis of geographical bands selected by the Telephone Company), which is in accordance with that end user's service agreement with the customer (e.g., WATS). This option is provided in all Telephone Company electronic end offices, and, where available, in electromechanical end offices, which are designated as WATS Serving Offices. It is available with FGC and FGD.

Issued: June 15, 2012

Effective: June 19, 2012

Amanda Molina Manager of Revenue Requirements 505 Plaza Circle, Suite 200 Orange Park, FL 32073

6. <u>Switched Access Service</u> (Cont'd)

- 6.10 <u>Chargeable and Nonchargeable Optional Features</u> (Cont'd)
 - 6.10.1 Common Switching Nonchargeable Optional Features (Cont'd)
 - (R) Hunt Group Arrangement for Use with Special Access Service Utilized in the Provision of WATS or WATS-Type Services

This option provides the ability to sequentially access one of two or more Special Access Services utilized in the provision of WATS services (e.g., 800 Series Service Special Access services) in the terminating direction, when the hunting number of the Special Access Service group is forwarded from the customer to the Telephone Company. This feature is provided in all Telephone Company designated WATS Serving Offices. It is available with FGA, FGB, FGC and FGD.

(S) <u>Uniform Call Distribution Arrangement for Use with Special Access</u> Service Utilized in the Provision of WATS or WATS-Type Services

This option provides a type of multiline hunting arrangement which provides for an even distribution of terminating calls among the available Special Access Services utilized in the provision of WATS or WATStype Services in the hunt group. This feature is only provided in Telephone Company designated WATS Serving Offices, where available. It is available with FGA, FGB, FGC and FGD.

(T) <u>Nonhunting Number Associated with Hunt Group Arrangement or</u> <u>Uniform Call Distribution Arrangement for Use with Special Access</u> <u>Service Utilized in the Provision of WATS or WATS-Type Services</u>

This option provides an arrangement, for an individual Special Access Service utilized in the provision of WATS or WATS-Type Services, within a multiline hunt or uniform call distribution group, that provides access to that Special Access Service within the hunt or uniform call distribution group when it is idle or provides busy tone when it is busy, when the nonhunting number is dialed, without hunting to the next idle number. This feature is only provided in Telephone Company designated WATS Serving Offices, where available. It is available with FGA, FGB, FGC and FGD.

Issued: June 15, 2012

Effective: June 19, 2012

Amanda Molina Manager of Revenue Requirements 505 Plaza Circle, Suite 200 Orange Park, FL 32073

ACCESS SERVICE

6. <u>Switched Access Service</u> (Cont'd)

6.10 <u>Chargeable and Nonchargeable Optional Features</u> (Cont'd)

- 6.10.1 <u>Common Switching Nonchargeable Optional Features</u> (Cont'd)
 - (U) Digital Switched 56 Service

This option provides for a connection between a customer's premise and a suitably equipped end user's premise which uses end office switching and facilities capable of transmitting digital data up to 56 Kilobits per second. Digital Switched 56 Service is only available in appropriately provisioned FGC and FGD offices as set forth in National Exchange Carrier Association, Inc. Tariff F.C.C. No. 4.

(V) <u>Multifrequency Address Signaling</u>

Multifrequency Address Signaling is available as an optional feature with FGC and FGD. This feature provides for the transmission of number information and control signals (e.g., number address signals, automatic number identification) between the end office switch and the customer's premises (in either direction). Multifrequency signaling arrangements make use of pairs of frequencies out of a group of six frequencies. Specific information transmitted is dependent upon feature group and call type (i.e., POTS, coin, or operator). This feature is not available in combination with SS7 signaling.

(W) Signaling System 7 (SS7) Signaling

This feature provides common channel out of band transmission of address and supervisory SS7 protocol signaling information between the end office switch or the tandem office switching system and the customer's designated premises. The signaling information is transmitted over facilities provided with the Common Channel Signaling/Signaling System 7 Network Connection (CCSNC) as specified in Section 6.1.3(A), preceding. This feature is available with FGC and FGD and will be provided in accordance with the SS7 Interconnect specifications described in Technical Reference GR-905-CORE.

Issued: June 15, 2012

Effective: June 19, 2012

Amanda Molina Manager of Revenue Requirements 505 Plaza Circle, Suite 200 Orange Park, FL 32073

6. <u>Switched Access Service</u> (Cont'd)

6.10 <u>Chargeable and Nonchargeable Optional Features</u> (Cont'd)

6.10.1 Common Switching Nonchargeable Optional Features (Cont'd)

(X) <u>Calling Party Number (CPN)</u>

This feature provides for the automatic transmission of the ten digit telephone number, associated with a calling station, to the customer's premises for calls originating in the LATA. The ten digit telephone number consists of the NPA plus the seven digit telephone number, which may or may not be the same number as the calling station's charge number.

The ten digit telephone number will be coded as presented, or restricted via a "privacy indicator" for delivery to the called end user. This feature is automatically provided with originating FGC and FGD with SS7 signaling. CPN is available where technically feasible.

- (1) <u>Restrictions on Use and Sale of CPN</u>
 - (a) Intrastate access customers of this tariff may use CPN in the following manner:
 - For billing and collection information, for routing, screening, and completing the originating subscriber's call or transaction, or for services directly related to the originating subscriber's call or transaction.

The customer may use CPN to offer a product or service that is directly related to the products or services previously acquired from the customer by the originating subscriber.

- (b) Intrastate access customers of this tariff <u>may not</u> use CPN in the following manner:
 - Reusing or selling the telephone number or billing information without first notifying the originating telephone subscriber and obtaining the affirmative consent of such subscriber for such reuse or sale.

Issued: June 15, 2012

Effective: June 19, 2012

Amanda Molina Manager of Revenue Requirements 505 Plaza Circle, Suite 200 Orange Park, FL 32073

- 6. <u>Switched Access Service</u> (Cont'd)
 - 6.10 Chargeable and Nonchargeable Optional Features (Cont'd)
 - 6.10.1 Common Switching Nonchargeable Optional Features (Cont'd)
 - (X) <u>Calling Party Number (CPN)</u> (Cont'd)
 - (1) <u>Restrictions on Use and Sale of CPN</u> (Cont'd)
 - (b) (Cont'd)
 - (ii) Disclosing (except as permitted in (a), preceding), any information derived from the CPN for any purpose other than 1) performing the services or transactions that are the subject of the originating subscriber's call, 2) ensuring network performance security and the effectiveness of call delivery, 3) compiling, using. and disclosing aggregate information, and 4) complying with applicable law or legal process.

(Y) <u>Carrier Selection Parameter (CSP)</u>

This feature provides for the automatic transmission of a signaling indicator which signifies to the customer whether or not the call being processed originated from a presubscribed line. If the line was presubscribed, the indicator will signify if the end user did or did not dial 101XXXX. This feature is provided with originating FGD with SS7 signaling.

(Z) Charge Number Parameter (CNP)

(1) The CNP is equivalent to the existing ten digit ANI available with FGC, where technically feasible, and FGD with MF signaling. The CNP provides for the automatic transmission of the ten digit billing number of the calling station and the originating line information. This feature is provided with originating FGC and FGD with SS7 signaling.

Issued: June 15, 2012

Effective: June 19, 2012

Amanda Molina Manager of Revenue Requirements 505 Plaza Circle, Suite 200 Orange Park, FL 32073

- 6. <u>Switched Access Service</u> (Cont'd)
 - 6.10 Chargeable and Nonchargeable Optional Features (Cont'd)
 - 6.10.1 Common Switching Nonchargeable Optional Features (Cont'd)
 - (Z) <u>Charge Number Parameter (CNP)</u> (Cont'd)
 - (2) <u>Restrictions on Use and Sale of CNP</u>
 - (a) Intrastate access customers of this tariff may use CNP in the following manner:
 - (i) For billing and collection information, for routing, screening, and completing the originating subscriber's call or transaction, or for services directly related to the originating subscriber's call or transaction.

The customer may use CNP to offer a product or service that is directly related to the products or services previously acquired from the customer by the originating subscriber.

- (b) Intrastate access customers of this tariff <u>may not</u> use CNP in the following manner:
 - (i) Reusing or selling the telephone number or billing information without first notifying the originating telephone subscriber <u>and</u> obtaining the affirmative consent of such subscriber for such reuse or sale.
 - (ii) Disclosing (except as permitted in (a), preceding), any information derived from the CNP for any purpose other than 1) performing the services or transactions that are the subject of the originating subscriber's call, 2) ensuring network performance security and the effectiveness of call delivery, 3) compiling, using. and disclosing aggregate information, and 4) complying with applicable law or legal process.

Issued: June 15, 2012

Effective: June 19, 2012

Amanda Molina Manager of Revenue Requirements 505 Plaza Circle, Suite 200 Orange Park, FL 32073

ACCESS SERVICE

6. <u>Switched Access Service</u> (Cont'd)

6.10 Chargeable and Nonchargeable Optional Features (Cont'd)

6.10.1 Common Switching Nonchargeable Optional Features (Cont'd)

(AA) <u>Flexible Automatic Number Identification (Flex ANI)</u>

Flex ANI is an optional feature that enhances the existing ANI optional feature described in Section 6.10.1(F), preceding, by allowing FGD customers to receive additional information digits. Flex ANI provides additional values for these information digits over and above the values currently available with ANI and is used to identify additional call types (e.g., 27 for pay telephones requiring central office coin supervision capacity, 29 for prison/inmate pay telephones, and 70 for pay telephones not requiring central office coin supervision).

Flex ANI information digits are two digits in length and are activated through switched software program updates. These codes precede the 10 digit directory number of the calling line and are part of the signaling protocol. The information digits are outpulsed by the switching system along with the directory number from the originating end office and are sent to the receiving office for billing, routing, or special handling purposes.

Customers who have ANI, but do not order Flex ANI, will continue to receive the information digits associated with ANI. Flex ANI digits are assigned by the NANP Administrator. The Telephone Company will make available those information digits that are mutually agreed to by the customer and the Telephone Company.

Flex ANI is available to customers with FGD Switched Access Service equipped with ANI. Flex ANI is available in suitably equipped end offices as identified in National Exchange Carrier Association, Inc. Tariff F.C.C. No. 4.

Issued: June 15, 2012

Effective: June 19, 2012

Amanda Molina Manager of Revenue Requirements 505 Plaza Circle, Suite 200 Orange Park, FL 32073

ACCESS SERVICE

6. <u>Switched Access Service</u> (Cont'd)

- 6.10 <u>Chargeable and Nonchargeable Optional Features</u> (Cont'd)
 - 6.10.1 Common Switching Nonchargeable Optional Features (Cont'd)
 - (AB) <u>Carrier Identification Parameter (CIP)</u>

Carrier Identification Parameter (CIP) provides for the automatic transmission of the Carrier Identification Code (CIC) to the customer designated premises for FGD calls originating in the LATA. The CIC is included in the SS7 signaling information provided to the customer when the call originates from a presubscribed line or when the end user dials the customer's 101XXXX access code. CIP is available from suitably equipped end office and access tandems as identified in National Exchange Carrier Association, Inc. Tariff F.C.C. No. 4, when used in conjunction with Common Channel Signaling/Signaling System 7 Network Connection Service (CCSNC) as described in Section 6.10.3(C), following, and Signaling System 7 (SS7) Signaling as described in Section 6.10.1(W), preceding.

6.10.2 Transport Termination Nonchargeable Optional Features

(A) Rotary Dial Station Signaling

This option provides for the transmission of called party address signaling from rotary dial stations to the customer designated premises for originating calls. This option is provided in the form of a specific type of Transport Termination. It is available with FGB, only on a directly trunked basis.

(B) Operator Trunk - Coin, Non-Coin, or Combined Coin and Non-Coin

This option may be ordered to provide coin, non-coin, or combined coin and non-coin operation. It is available only with FGC and is provided in Telephone Company electronic end offices and other Telephone Company end offices where equipment is available. It is provided as a trunk type of Transport Termination.

Issued: June 15, 2012

Effective: June 19, 2012

Amanda Molina Manager of Revenue Requirements 505 Plaza Circle, Suite 200 Orange Park, FL 32073

6. <u>Switched Access Service</u> (Cont'd)

- 6.10 Chargeable and Nonchargeable Optional Features (Cont'd)
 - 6.10.2 Transport Termination Nonchargeable Optional Features (Cont'd)
 - (B) <u>Operator Trunk Coin, Non-Coin, or Combined Coin and Non-Coin</u> (Cont'd)
 - (1) <u>Coin, Non-Coin</u>

This arrangement provides for initial coin return control, except in the case of non-coin, and routing of 0+, 0-, or 1+ prefixed originating coin and non-coin calls requiring operator assistance to the customer designated premises. Because operator assisted coin calling traffic is routed over a trunk group dedicated to operator assisted calls, this arrangement is only provided in association with the Service Class Routing option.

This arrangement is normally ordered by the customer in conjunction with the ANI optional feature, since the preponderance of trunk groups equipped with this arrangement will be terminated in the customer's automated operator services systems, rather than in the customer's manual cord boards.

(2) <u>Combined Coin and Non-Coin</u>

When so equipped, the ANI optional feature provides for the forwarding of information digits which identify that the call has originated from a hotel or motel, and whether room number identification is required, or that special screening is required (e.g., for coinless pay telephones, dormitory or inmate stations) or other screening arrangements agreed to between the customer and the Telephone Company.

Issued: June 15, 2012

Effective: June 19, 2012

Amanda Molina Manager of Revenue Requirements 505 Plaza Circle, Suite 200 Orange Park, FL 32073

6. <u>Switched Access Service</u> (Cont'd)

6.10 <u>Chargeable and Nonchargeable Optional Features</u> (Cont'd)

6.10.2 <u>Transport Termination Nonchargeable Optional Features</u> (Cont'd)

(C) Operator Trunk - Full Feature

This option provides the initial coin return control function to the customer's operator. It is available with FGD and is provided as a trunk type for Transport Termination. This feature is not available with SS7 signaling.

6.10.3 Chargeable Optional Features

(A) Interim NXX Translation

This service is an originating offering utilizing trunk side Switched Access Service and provides a customer identification function based on the dialed Service Access Code and NXX code.

For example, when a 1+900+NXX-XXXX call is originated by an end user, the Telephone Company will perform the customer identification function based on the dialed digits to determine the customer location to which the call is to be routed. If the call originated from an end office switch not equipped to provide the customer identification function, the call will be routed to an office at which the function is available. Once customer identification has been established, the call will be routed to that customer. Calls originating from an end office switch at which the customer identification function is performed, but to which the customer has not ordered Interim NXX Translation, will be blocked.

Calls to a 900 number dialed via 1+ from coin telephones, 0-, 101XXXX, Inmate Service, and Hotel/Motel Service will be blocked. Calls to a 900 number dialed via 0+ will normally be blocked. Orders received from customers to unblock 0+ calls to a 900 number will be accommodated where suitably equipped facilities exist.

The manner in which Interim NXX Translation is provided is dependent on the status of the end office from which the service is provided (i.e., equipped with equal access capabilities or not equipped with equal access capabilities). When Interim NXX Translation is provided from an end office not equipped with equal access capabilities, it will be provided in conjunction with FGC Switched Access Service.

Issued: June 15, 2012

Effective: June 19, 2012

Amanda Molina Manager of Revenue Requirements 505 Plaza Circle, Suite 200 Orange Park, FL 32073

6. <u>Switched Access Service</u> (Cont'd)

- 6.10 Chargeable and Nonchargeable Optional Features (Cont'd)
 - 6.10.3 <u>Chargeable Optional Features</u> (Cont'd)
 - (A) <u>Interim NXX Translation</u> (Cont'd)

The charge for Interim NXX Translation is as set forth in Section 17.2.1(B), following.

(B) Operator Transfer Service

At the option of the customer, Operator Transfer Service as specified following, is available for use with FGC and FGD Switched Access Service. Operator Transfer Service is ordered as set forth in Section 5.2, preceding, and is provided to the customer via separate FGC or FGD trunks dedicated to Operator Transfer Service.

Operator Transfer Service is an arrangement in which Telephone Company operators transfer 0 minus (0-) calls (calls for which the end user dials 0 with no additional digits) to the customer designated by the end user.

The operator transfer function will be performed in the following manner:

- The operator answers the 0- call.
- Initially, the operator will suggest that the end user dial the customer on a direct basis. If the end user insists that the operator transfer the call, the operator will ask the end user to identify the desired customer and will then transfer the call as directed.
- If the end user has no preference, or the identified customer has not subscribed to Operator Transfer Service, the end user will be asked to select from a list of available customers.

The list of available Operator Transfer Service customers will be updated monthly. The order in which customers will be read to end users will be initially determined by the sequence in which customers have ordered the Operator Transfer Service. For each subsequent month, following the initial order for Operator Transfer Service, the customer in the first position on the list will be moved to the last position on the list. All other customers on the list will be moved up one position, (e.g. 3rd to

Issued: June 15, 2012

Effective: June 19, 2012

Amanda Molina Manager of Revenue Requirements 505 Plaza Circle, Suite 200 Orange Park, FL 32073

6. <u>Switched Access Service</u> (Cont'd)

6.10 <u>Chargeable and Nonchargeable Optional Features</u> (Cont'd)

6.10.3 <u>Chargeable Optional Features</u> (Cont'd)

(B) <u>Operator Transfer Service</u> (Cont'd)

2nd, 2nd to first, etc). New Operator Transfer Service customers will initially be placed at the bottom of the list of customers.

0 minus pay telephone coin calls will be transferred to the end user designated customer. In order to accept coin sent-paid calls, the customer must order signaling as specified in GR-506-CORE and TR-NPL-000258.

The customer may receive inband, multi-wink, or expanded inband coin control signaling, where available, from end offices served by an Operator Services Access Point. Different signaling types cannot be mixed on a signal trunk group.

All nonrecurring and usage sensitive rates and charges normally applicable to FGC or FGD apply to Operator Transfer Service. Additionally, a charge, as specified in Section 6.1.3(C)(2), preceding, and Section 17.2.7, following, is assessed the customer per 0 minus call transferred.

(C) <u>Common Channel Signaling/Signaling System 7 (CCS/SS7) Network</u> Connection Service (CCSNC)

Common Channel Signaling/Signaling System 7 (CCS/SS7) Network Connection Service (CCSNC), which is available with FGC and FGD, where technically feasible as designated in National Exchange Carrier Association, Inc. Tariff F.C.C. No. 4, provides a signaling path between a customer's designated Signaling Point of Interface (SPOI) and a Signaling Transfer Point (STP). This service provides customers with the use of a two way signaling path for accessing information necessary for the completion of their end user's calls.

CCS/SS7 Network Connection Service is comprised of two parts; a Signaling Network Access Link (SNAL, consisting of Signaling Mileage Facility, Signaling Mileage Termination, and Signaling Entrance Facility) and a Signaling Transfer Point (STP) Port. The SNAL is provided as a dedicated 56 kbps out-of-band signaling connection between the customer's SPOI and the STP port on the STP.

Issued: June 15, 2012

Effective: June 19, 2012

Amanda Molina Manager of Revenue Requirements 505 Plaza Circle, Suite 200 Orange Park, FL 32073

6. <u>Switched Access Service</u> (Cont'd)

6.10 Chargeable and Nonchargeable Optional Features (Cont'd)

6.10.3 <u>Chargeable Optional Features</u> (Cont'd)

(C) Common Channel Signaling/Signaling System 7 (CCS/SS7) Network Connection Service (CCSNC) (Cont'd)

The CCS/SS7 Network Connection Service is provisioned by a mated pair of STPs as described in Technical Reference GR-905-CORE in order to ensure network availability and reliability. The Telephone Company shall not be held liable for service outages if the customer employs technology related to the interconnection of signaling networks that do not adhere to generally accepted industry technical standards.

When CCS/SS7 Network Connection Service is provisioned for use with SS7 Signaling, interconnection between signaling networks must occur at an STP.

Rates and charges for the CCS/SS7 Network Connection STP Ports and Signaling Network Access Links are contained in Section 17.2.2(E), following.

(D) <u>800 Data Base Access Service</u>

800 Data Base Access Service is provided with FGC or FGD Switched Access Service. When a 1+800series+NXX-XXXX call is originated by an end user, the Telephone Company will utilize the Signaling System 7 (SS7) network to query an 800 data base to perform the identification function. The call will then be routed to the identified customer over FGC or FGD switched access. The 800 series includes the following service area codes: 800, 888, 877, 866, 855, 844, 833 and 822.

The manner in which 800 data base access service is provided is dependent on the availability of SS7 service at the end office from which the service is provided as outlined following:

- When 800 data base access service originates at an end office equipped with Service Switching Point (SSP) capability for querying centralized data bases or at a non-SSP equipped end office that can accommodate direct trunking of originating 800 series calls, all such service will be provisioned from that end office.

Issued: June 15, 2012

Effective: June 19, 2012

Amanda Molina Manager of Revenue Requirements 505 Plaza Circle, Suite 200 Orange Park, FL 32073

6. <u>Switched Access Service</u> (Cont'd)

- 6.10 Chargeable and Nonchargeable Optional Features (Cont'd)
 - 6.10.3 <u>Chargeable Optional Features</u> (Cont'd)
 - (D) <u>800 Data Base Access Service</u> (Cont'd)
 - When 800 data base access service originates at an end office not equipped with SSP customer identification capability, the 800 series call will be delivered to the access tandem on which the end office is homed for 800 series service and which is equipped with the SSP feature to query centralized data bases.
 - When 800 data base access service originates at an end office equipped with SSP capability that is not capable of accommodating direct trunking of originating 800 series (other than the 800 service access code) calls, the 800 series (other than the 800 service access code) call will be delivered to the access tandem on which the end office is homed and which is equipped with the SSP feature to query centralized data bases.

Query charges as set forth in Section 17.2.2(F), following, are in addition to those charges applicable for the FGC or FGD Switched Access Service.

The Federal Communications Commission (FCC) has concluded that hoarding, defined as the acquisition of more toll free numbers than one intends to use for the provision of toll free service, as well as the sale of a toll free number by a private entity for a fee, is contrary to the public interest in the conservation of the scarce toll free number resource and contrary to the FCC's responsibility to promote the orderly use and allocation of toll free numbers.

Issued: June 15, 2012

Effective: June 19, 2012

Amanda Molina Manager of Revenue Requirements 505 Plaza Circle, Suite 200 Orange Park, FL 32073

7. Special Access Service

7.1 <u>General</u>

Special Access Service provides a transmission path to connect customer designated premises*, directly, through a Telephone Company hub where bridging or multiplexing functions are performed, or to connect a customer designated premises and a WATS Serving Office (WSO). Special Access Service includes all exchange access not utilizing Telephone Company end office switches.

The connections provided by Special Access Service can be either analog or digital. Analog connections are differentiated by spectrum and bandwidth. Digital connections are differentiated by bit rate.

7.1.1 Channel Types

There are seven types of channels used to provide Special Access Services. Each type has its own characteristics. All are subdivided by one or more of the following:

- Transmission specifications
- Bandwidth
- Speed (i.e., bit rate)
- Spectrum

Customers can order a basic channel and select from a list of those available transmission parameters and channel interfaces that they desire in order to meet specific communications requirements.

For purposes of ordering channels, each has been identified as a type of Special Access Service. However, such identification is not intended to limit a customer's use of the channel nor to imply that the channel is limited to a particular use. For example, if a customer's equipment is capable of transmitting voice over a channel that is identified as a Metallic Service in this tariff, there is no restriction against doing so.

* Telephone Company Centrex CO and CO-like switches and packet switches included in Public Packet Switching Network (PPSN) Service are considered to be a customer designated premises for purposes of this tariff.

Issued: June 15, 2012

Effective: June 19, 2012

Amanda Molina Manager of Revenue Requirements 505 Plaza Circle, Suite 200 Orange Park, FL 32073

ACCESS SERVICE

7. <u>Special Access Service</u> (Cont'd)

- 7.1 <u>General</u> (Cont'd)
 - 7.1.1 <u>Channel Types</u> (Cont'd)

Following is a brief description of each type of channel:

Metallic - a channel for the transmission of low speed varying signals at rates up to 30 baud.

Telegraph Grade - a channel for the transmission of binary signals at rates of 0 to 75 baud or 0 to 150 baud.

Voice Grade - a channel for the transmission of analog signals within an approximate bandwidth of 300 to 3000 Hz.

Program Audio - a channel for the transmission of audio signals. The nominal frequency bandwidths are from 200 to 3500 Hz, from 100 to 5000 Hz, or from 50 to 8000.

Video - a channel for the transmission of standard 525 line 60 field monochrome or National Television Systems Committee color video signal and one or two associated 5 or 15 kHz audio signals. The bandwidth is either 30 Hz or 4.5 MHZ or 30 Hz to 6.6 MHz.

Digital Data - a channel for the digital transmission of synchronous serial data at rates of 2.4, 4.8, 9.6, or 56.0 kbps.

High Capacity - a channel for the transmission of isochronous serial digital data at rates of 1.544, 3.152, 6.312, 44.736 or 274.176 Mbps.

Issued: June 15, 2012

Effective: June 19, 2012

Amanda Molina Manager of Revenue Requirements 505 Plaza Circle, Suite 200 Orange Park, FL 32073

ACCESS SERVICE

7. <u>Special Access Service</u> (Cont'd)

- 7.1 <u>General</u> (Cont'd)
 - 7.1.1 <u>Channel Types</u> (Cont'd)

The customer also has the option of ordering Voice Grade and High Capacity facilities (i.e., 1.544 Mbps, 3.152 Mbps, 6.312 Mbps, 44.736 Mbps, and 274.176 Mbps) to a Telephone Company hub for multiplexing to individual channels of a lower capacity or bandwidth. Descriptions of the types of multiplexing available at the hubs, as well as the number of individual channels which may be derived from each type of facility are set forth following. Additionally, the customer may specify optional features for the individual channels derived from the facility to further tailor the channel to meet specific communications requirements. Descriptions of the optional features and functions available are set forth in Section 7.2.1, following.

For example, a customer may order a 3.152 Mbps High Capacity channel from a customer designated premises to a Telephone Company hub for multiplexing to two 1.544 Mbps channels. The 1.544 Mbps channels may be further multiplexed at the same or a different hub to Voice Grade channels or may be extended to other customer designated premises. Optional features may be added to either the 1.544 Mbps or the Voice Grade channels.

Issued: June 15, 2012

Effective: June 19, 2012

Amanda Molina Manager of Revenue Requirements 505 Plaza Circle, Suite 200 Orange Park, FL 32073

7. <u>Special Access Service</u> (Cont'd)

- 7.1 <u>General</u> (Cont'd)
 - 7.1.2 Service Descriptions

For the purpose of ordering, there are seven categories of Special Access Service. These are:

Service Designator Codes

Metallic	MT
Telegraph Grade	TG
Program Audio	AP
Video	ΤV
Voice	VG
Digital Data	DA
High Capacity	HC

Each service consists of a basic channel to which a technical specifications package (customized or predefined), channel interface(s) and, when desired, optional features and functions are added to construct the service desired by the customer. Technical specifications packages are described in Section 15, following, and optional features and functions are described in this section. Channel interfaces are described in Section 15.2, following.

Customized technical specifications packages will be provided where technically feasible. If the Telephone Company determines that the requested parameter specifications are not compatible, the customer will be advised and given the opportunity to change the order.

When a customized channel is ordered the customer will be notified whether Additional Engineering Charges apply. In such cases, the customer will be given an estimate of the hours to be billed before any further action is taken on the order.

The channel description specifies the characteristics of the basic channel and indicates whether the channel is provided between customer designated premises, between a customer designated premises and a Telephone Company hub where bridging or multiplexing functions are performed, or between a customer designated premises and a WATS Serving Office (WSO).

Issued: June 15, 2012

Effective: June 19, 2012

Amanda Molina Manager of Revenue Requirements 505 Plaza Circle, Suite 200 Orange Park, FL 32073

7. <u>Special Access Service</u> (Cont'd)

- 7.1 <u>General</u> (Cont'd)
 - 7.1.2 <u>Service Descriptions</u> (Cont'd)
 - (A) Information pertaining to the technical specifications packages indicates the transmission parameters that are available with each package. This information is displayed in matrices set forth in Section 15.2, following. For a customized service, the customer may select any parameters available with that category of service as long as the parameters are compatible. When appropriate, the Technical Reference which contains detailed specifications for the parameters is shown following the matrix.
 - (B) Channel interfaces at each Point of Termination on a two-point service may be symmetrical or asymmetrical. On a multipoint service, they may also be symmetrical or asymmetrical, but communications can only be provided between compatible channel interfaces. Only certain channel interfaces are compatible. These are set forth in Section 15.2, following, in a combination format.
 - (C) Only certain channel interface combinations are available with the predefined technical specifications packages. These are delineated in the Technical References set forth in (F), following. When a customized channel is requested, all channel interface combinations available with the specified type of service are available with the customized channel.
 - (D) The optional features and functions available with each type of Special Access Service are described in this section. The optional features and functions information also indicates with which technical specifications packages they are available. Such information is displayed in matrices set forth in Section 15.2, following, with the optional feature or function listed down the left side and the technical specifications package listed across the top.

Issued: June 15, 2012

Effective: June 19, 2012

Amanda Molina Manager of Revenue Requirements 505 Plaza Circle, Suite 200 Orange Park, FL 32073

7. <u>Special Access Service</u> (Cont'd)

- 7.1 <u>General</u> (Cont'd)
 - 7.1.2 <u>Service Descriptions</u> (Cont'd)
 - (E) The Telephone Company will maintain existing transmission specifications on services installed prior to effective date of this tariff, except that existing services with performance specifications exceeding the standards listed in this provision will be maintained at the performance levels specified in this tariff.
 - (F) All services installed after the effective date of this tariff will conform to the transmission specifications standards contained in this tariff or in the following Technical References for each category of service:

Metallic	TR-NPL-000336
Telegraph Grade	TR-NPL-000336
Voice Grade	TR-NWT-000335
	PUB 41004 (MDP-326-584) Table 4
Program Audio	GR-337-CORE
Ç	and associated Addendum
Video	GR-338-CORE
Digital Data	TR-NWT-000341
C	PUB 62310 (MDP-326-726)
High Capacity	GR-342-CORE
	GR-54-CORE

7.1.3 Service Configurations

There are two types of service configurations over which Special Access Services are provided: two-point service and multipoint service.

(A) <u>Two-Point Service</u>

A two-point service connects two customer designated premises, either on a directly connected basis or through a hub where multiplexing functions are performed.

Applicable rate elements are:

- Channel Terminations
- Channel Mileage (as applicable)
- Optional Features and Functions (when applicable)

Effective: June 19, 2012

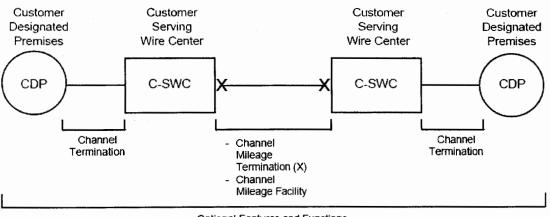
Amanda Molina Manager of Revenue Requirements 505 Plaza Circle, Suite 200 Orange Park, FL 32073

TL715 - Access Services Tariff FPSC Scan Verified 7/18/2015

Issued: June 15, 2012

- 7. <u>Special Access Service</u> (Cont'd)
 - 7.1 <u>General</u> (Cont'd)
 - 7.1.3 <u>Service Configurations</u> (Cont'd)
 - (A) <u>Two-Point Service</u> (Cont'd)

The following diagram depicts a two-point Voice Grade service connecting two Customer Designated Premises (CDPs). The two-point service is provided with C-Type conditioning.



Optional Features and Functions C-Type Conditioning

Applicable rate elements are:

- Channel Terminations (2 applicable)
- Channel Mileage
 - 1 section of Channel Mileage Facility, per mile, plus
 2 Channel Mileage Terminations
 - C-Type Conditioning Optional Feature

Issued: June 15, 2012

Effective: June 19, 2012

Amanda Molina Manager of Revenue Requirements 505 Plaza Circle, Suite 200 Orange Park, FL 32073

7. Special Access Service (Cont'd)

- 7.1 General (Cont'd)
 - 7.1.3 Service Configurations (Cont'd)
 - **(B)** Multipoint Service

Multipoint service connects three or more customer designated premises through a Telephone Company hub. Only certain types of Special Access Service are provided as multipoint service. These are so designated in the descriptions for the appropriate channel.

The channel between hubs (i.e., bridging locations) on a multipoint service is a mid-link. There is no limitation on the number of mid-links available with a multipoint service. However, when more than three mid-links in tandem are provided the quality of the overall service may be degraded.

Multipoint service utilizing a customized technical specifications package, as set forth in Section 7.1.2, preceding, and Section 15.2, following, will be provided when technically possible. If the Telephone Company determines that the requested characteristics for a multipoint service are not compatible, the customer will be advised and given the opportunity to change the order.

When ordering, the customer will specify the desired bridging hub(s). National Exchange Carrier Association, Inc. Tariff F.C.C. No. 4 identifies serving wire centers, hub locations and the type of bridging functions available.

Applicable rate elements are:

- Channel Terminations (one per customer designated premises)
- Channel Mileage (as applicable between the serving wire center for each customer designated premises and the hub and between hubs) Bridging
- Additional Optional Features and Functions (when applicable)

Issued: June 15, 2012

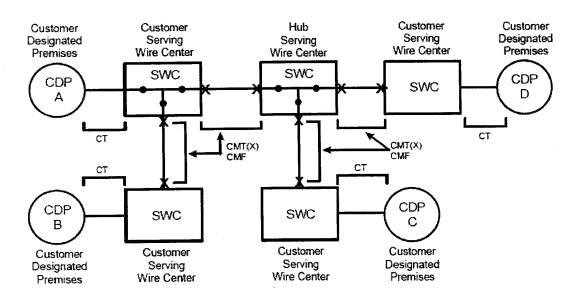
Effective: June 19, 2012

Amanda Molina Manager of Revenue Requirements 505 Plaza Circle, Suite 200 Orange Park, FL 32073

7. <u>Special Access Service</u> (Cont'd)

- 7.1 <u>General</u> (Cont'd)
 - 7.1.3 <u>Service Configurations</u> (Cont'd)
 - (B) <u>Multipoint Service</u> (Cont'd)

The following diagram depicts a Voice Grade multipoint service connecting four Customer Designated Premises (CDPs) via two customer specified bridging hubs.



Applicable rate elements are:

- Channel Terminations (4 applicable)
- Channel Mileage
 - 4 sections of Channel Mileage Facility, per mile, plus
 - 2 Channel Mileage Terminations per section
- Bridging Optional Feature (6 applicable, one for each bridge port)

Issued: June 15, 2012

Effective: June 19, 2012

Amanda Molina Manager of Revenue Requirements 505 Plaza Circle, Suite 200 Orange Park, FL 32073

7. <u>Special Access Service</u> (Cont'd)

- 7.1 <u>General</u> (Cont'd)
 - 7.1.4 <u>Alternate Use</u>

Alternate Use occurs when a service is arranged by the Telephone Company so that the customer can select different types of transmission at different times. A customer may use a service in any privately beneficial manner. However, where technical or engineering changes are required to effectuate an alternate use, the Telephone Company will make such special arrangements available on an Individual Case Basis (ICB).

The arrangement required to transfer the service from one operation to the other (i.e., the transfer relay and control leads) will be rated and provided on an Individual Case Basis (ICB) and filed in Section 12, following, Specialized Service or Arrangements. The customer will pay the stated tariff rates for the Access Service rate elements for the service ordered [i.e., Channel Terminations, Channel Mileage (as applicable), and Optional Feature and Functions (if any)].

7.1.5 Special Facilities Routing

A customer may request that the facilities used to provide Special Access Service be specially routed. The regulations, rates and charges for Special Facilities Routing (i.e., Avoidance, Diversity and Cable-Only) are set forth in Section 11, following.

7.1.6 Design Layout Report

At the request of the customer, the Telephone Company will provide to the customer the make-up of the facilities and services provided under this tariff as Special Access Service to aid the customer in designing its overall service. This information will be provided in the form of a Design Layout Report. The Design Layout Report will be provided to the customer at no charge, and will be reissued or updated whenever these facilities are materially changed.

Issued: June 15, 2012

Effective: June 19, 2012

Amanda Molina Manager of Revenue Requirements 505 Plaza Circle, Suite 200 Orange Park, FL 32073

7. <u>Special Access Service</u> (Cont'd)

- 7.1 <u>General</u> (Cont'd)
 - 7.1.7 Acceptance Testing

At no additional charge, the Telephone Company will, at the customer's request, cooperatively test at the time of installation the following parameters:

- (A) For Voice Grade analog services, the acceptance test will include tests for loss, 3-tone slope, DC continuity, operational signaling, C-notched noise, and C-message noise when these parameters are applicable and specified in the order of service. Additionally, for Voice Grade Services, a balance (improved loss) test will be made if the customer has ordered the improved loss optional feature.
- (B) For other analog services (i.e., Metallic, Telegraph, Program Audio, and Video) and for digital services (i.e., Digital Data and High Capacity), acceptance tests will include tests applicable to the service as specified by the customer in the order for service.

In addition to the above tests, Additional Cooperative Acceptance Testing for Voice Grade service to test other parameters, as described in Section 13.3.1(B), following, is available at the customer's request. All test results will be made available to the customer upon request.

7.1.8 Ordering Options and Conditions

Special Access Service is ordered under the Access Order provisions set forth in Section 5, preceding. Also included in that section are other charges which may be associated with ordering Special Access Service (e.g., Service Date Change Charges, Cancellation Charges, etc.).

Issued: June 15, 2012

Effective: June 19, 2012

Amanda Molina Manager of Revenue Requirements 505 Plaza Circle, Suite 200 Orange Park, FL 32073

7. <u>Special Access Service</u> (Cont'd)

7.2 <u>Rate Regulations</u>

This section contains the specific regulations governing the rates and charges that apply for Special Access Service.

7.2.1 Rate Categories

There are three basic rate categories which apply to Special Access Service:

- Channel Terminations (described in Section 7.2.1(A), following)
- Channel Mileage (described in Section 7.2.1(B), following)
- Optional Features and Functions (described in Section 7.2.1(C), following)

(A) Channel Termination

The Channel Termination rate category provides for the communications path between a customer designated premises and the serving wire center of that premises. Included as part of the Channel Termination is a standard channel interface arrangement which defines the technical characteristics associated with the type of facilities to which the access service is to be connected at the Point of Termination (POT) and the type of signaling capability, if any. The signaling capability is provided as an optional feature as set forth in (C) following.

One Channel Termination charge applies per customer designated premises at which the channel is terminated. This charge will apply even if the customer designated premises and the serving wire center are collocated in a Telephone Company building.

Issued: June 15, 2012

Effective: June 19, 2012

Amanda Molina Manager of Revenue Requirements 505 Plaza Circle, Suite 200 Orange Park, FL 32073

- 7. <u>Special Access Service</u> (Cont'd)
 - 7.2 <u>Rate Regulations</u> (Cont'd)
 - 7.2.1 <u>Rate Categories</u> (Cont'd)
 - (B) <u>Channel Mileage</u>

The Channel Mileage rate category provides for the end office equipment and the transmission facilities between the serving wire centers associated with two customer designated premises, between a serving wire center associated with a customer designated premises and a Telephone Company hub, or between two Telephone Company hubs. Channel Mileage rates are made up of the Channel Mileage Facility rate and the Channel Mileage Termination rate.

(1) Channel Mileage Facility

The Channel Mileage Facility rate recovers the cost for the transmission path which extends between the Telephone Company serving wire centers and/or hub(s) and includes primarily outside plant used to provide the facility.

(2) <u>Channel Mileage Termination</u>

The Channel Mileage Termination rate recovers the cost for end office equipment associated with terminating the facility (i.e., basic circuit equipment and terminations at serving wire centers and hubs), including circuit equipment. Channel Mileage Termination rate will apply at the serving wire center(s) for each customer designated premises and Telephone Company hub where the channel is terminated. If the Channel Mileage is between Telephone Company bridging hubs, the Channel Mileage Termination rate will apply per Telephone Company designated hub.

When the Channel Mileage is zero (i.e., collocated serving wire centers), neither the Channel Mileage Facility rate nor the Channel Mileage Termination rate will apply.

Issued: June 15, 2012

Effective: June 19, 2012

Amanda Molina Manager of Revenue Requirements 505 Plaza Circle, Suite 200 Orange Park, FL 32073

NORTHEAST FLORIDA TELEPHONE COMPANY, INC. FLORIDA INTRASTATE ACCESS SERVICE TARIFF

ACCESS SERVICE

7. <u>Special Access Service</u> (Cont'd)

- 7.2 <u>Rate Regulations</u> (Cont'd)
 - 7.2.1 <u>Rate Categories</u> (Cont'd)

(C) Optional Features and Functions

The Optional Features and Functions rate category provides for optional features and functions which may be added to a Special Access Service to improve its quality or utility to meet specific communications requirements. These are not necessarily identifiable with specific equipment, but rather represent the end result in terms of performance characteristics which may be obtained. These characteristics may be obtained by using various combinations of equipment. Although the equipment necessary to perform a specified function may be installed at various locations along the path of the service, they will be charged for as a single rate element.

Examples of Optional Features and Functions that are available include, but are not limited to, the following:

- Signaling Capability
- Hubbing Functions
- Conditioning
- Transfer Arrangements

A hub is a Telephone Company designated serving wire center at which bridging or multiplexing functions are performed. The bridging functions performed are to connect three or more customer designated premises in a multipoint arrangement. The multiplexing functions are to channelize analog or digital facilities to individual services requiring a lower capacity or bandwidth.

National Exchange Carrier Association, Inc. Tariff F.C.C. No. 4 identifies serving wire centers, hub locations, and the type of bridging or multiplexing functions available.

Descriptions for each of the available Optional Features and Functions are set forth following.

Issued: June 15, 2012

Effective: June 19, 2012

Amanda Molina Manager of Revenue Requirements 505 Plaza Circle, Suite 200 Orange Park, FL 32073

7. <u>Special Access Service</u> (Cont'd)

- 7.2 <u>Rate Regulations</u> (Cont'd)
 - 7.2.2 Types of Rates and Charges

There are three types of rates and charges. These are monthly rates, daily rates and nonrecurring charges. The rates and charges are described as follows:

(A) <u>Monthly Rates</u>

Monthly rates are recurring rates that apply each month or fraction thereof that a Special Access Service is provided. For billing purposes, each month is considered to have 30 days.

(B) Daily Rates

Daily rates are recurring rates that apply to each 24 hour period or fraction thereof that a Program Audio or Video Special Access Service is provided for part-time use. For purposes of applying daily rates, the 24 hour period is not limited to a calendar day.

Part-time Video or Program Audio Service provided within a consecutive 30 day period will be charged the daily rate, not to exceed the monthly rate. For each day or partial day after a consecutive 30 day period of service, a charge equal to 1/30th of the monthly rate shall apply.

Issued: June 15, 2012

Effective: June 19, 2012

Amanda Molina Manager of Revenue Requirements 505 Plaza Circle, Suite 200 Orange Park, FL 32073

- 7. <u>Special Access Service</u> (Cont'd)
 - 7.2 <u>Rate Regulations</u> (Cont'd)
 - 7.2.2 Types of Rates and Charges (Cont'd)
 - (C) <u>Nonrecurring Charges</u>

Nonrecurring charges are one-time charges that apply for specific work activity (i.e., installation or change to an existing service). The types of nonrecurring charges that apply for Special Access Service are: installation of service, installation of optional features and functions, and service rearrangements.

(1) Installation of Service

Nonrecurring charges apply to each service installed. The nonrecurring charges for the installation of service are set for each channel type as a nonrecurring charge for the Channel Termination rate element.

(2) Installation of Optional Features and Functions

Nonrecurring charges apply for the installation of some of the optional features and functions available with Special Access Service. The charge applies whether the feature or function is installed coincident with the initial installation of service or at any time subsequent to the installation of service.

The optional features for which nonrecurring charges apply are:

- Voice Grade Data Capability
- Voice Grade Telephoto Capability
- Program Audio Gain Conditioning
- Program Audio Stereo

Issued: June 15, 2012

Effective: June 19, 2012

Amanda Molina Manager of Revenue Requirements 505 Plaza Circle, Suite 200 Orange Park, FL 32073

NORTHEAST FLORIDA TELEPHONE COMPANY, INC. FLORIDA INTRASTATE ACCESS SERVICE TARIFF

ACCESS SERVICE

7. <u>Special Access Service</u> (Cont'd)

- 7.2 <u>Rate Regulations</u> (Cont'd)
 - 7.2.2 <u>Types of Rates and Charges</u> (Cont'd)
 - (C) <u>Nonrecurring Charges</u> (Cont'd)
 - (3) Service Rearrangements

Service rearrangements are changes to existing (installed) services which may be administrative only in nature, as set forth following, or that involve actual physical change to the service. Changes to pending orders are set forth in Section 5.4.3, preceding.

Changes in the physical location of the point of termination or customer designated premises are moves as set forth following.

Changes in the type of Service or Channel Termination which result in a change of the minimum period requirement will be treated as a discontinuance of the service and an installation of a new service.

Changes in ownership or transfer of responsibility from one customer to another will be treated as a discontinuance of the service and an installation of a new service.

Administrative changes will be made without charge(s) to the customer. Administrative changes are as follows:

- Change of customer name when the change of name is not the result of a transfer or change of ownership or responsibility,
- Change of customer or customer's end user premises address when the change of address is not a result of a physical relocation of equipment,
- Change in billing data (name, address, or contact name or telephone number),
- Change of agency authorization,
- Change of customer circuit identification,
- Change of billing account number,
- Change of customer test line number,
- Change of customer or customer's end user contact name or telephone number, and
- Change of jurisdiction.

Effective: June 19, 2012

Amanda Molina Manager of Revenue Requirements 505 Plaza Circle, Suite 200 Orange Park, FL 32073

Issued: June 15, 2012

- 7. <u>Special Access Service</u> (Cont'd)
 - 7.2 <u>Rate Regulations</u> (Cont'd)
 - 7.2.2 <u>Types of Rates and Charges</u> (Cont'd)
 - (C) <u>Nonrecurring Charges</u> (Cont'd)
 - (3) <u>Service Rearrangements</u> (Cont'd)

All other service rearrangements will be charged as follows:

- If the change involves the addition of other customer designated premises to an existing multipoint service, the nonrecurring charge for the channel termination rate element will apply. The charge(s) will apply only for the location(s) that is being added.
- If the change involves the addition of an optional feature or function which has a separate nonrecurring charge, that nonrecurring charge will apply.
- If the change involves the type of signaling on a Voice Grade service, a charge equal to the Voice Grade channel termination rate element nonrecurring charge will apply. The charge will apply per service termination affected.
- For all other changes, including the addition of optional feature or function without a separate nonrecurring charge, a charge equal to a channel termination rate element nonrecurring charge will apply. Only one such charge will apply per service, per change.

Issued: June 15, 2012

Effective: June 19, 2012

Amanda Molina Manager of Revenue Requirements 505 Plaza Circle, Suite 200 Orange Park, FL 32073

7. <u>Special Access Service</u> (Cont'd)

- 7.2 <u>Rate Regulations</u> (Cont'd)
 - 7.2.3 <u>Moves</u>

A move involves a change in the physical location of one of the following:

- The Point of Termination at the customer's premises
- The customer's premises

The charges for the move are dependent on whether the move is to a new location within the same building or to a different building.

(A) Moves Within the Same Building

When the move is to a new location within the same building, the charge for the move will be an amount equal to one half of the nonrecurring (i.e., installation) charge for the service termination affected. There will be no change in the minimum period requirements.

(B) Moves To a Different Building

Moves to a different building will be treated as a discontinuance and start of service and all associated nonrecurring charges will apply. New minimum period requirements will be established for the new services. The customer will also remain responsible for satisfying all outstanding minimum period charges for the discontinued service.

7.2.4 Minimum Periods

The minimum service period for all services, except part-time Video and Program Audio services, is one month. The minimum service period for part-time Video and Program Audio services is one day (i.e., a continuous 24-hour period, not limited to a calendar day).

Issued: June 15, 2012

Effective: June 19, 2012

Amanda Molina Manager of Revenue Requirements 505 Plaza Circle, Suite 200 Orange Park, FL 32073

NORTHEAST FLORIDA TELEPHONE COMPANY, INC. FLORIDA INTRASTATE ACCESS SERVICE TARIFF

ACCESS SERVICE

7. <u>Special Access Service (Cont'd)</u>

7.2 <u>Rate Regulations</u> (Cont'd)

7.2.5 <u>Mileage Measurement</u>

The mileage to be used to determine the monthly rate for the Channel Mileage Facility is calculated on the airline distance between the locations involved, (i.e., the serving wire centers associated with two customer designated premises, a serving wire center associated with a customer designated premises and a Telephone Company hub, or two Telephone Company hubs). The serving wire center associated with a customer designated premises is the serving wire center from which this customer designated premises would normally obtain dial tone.

Mileage charges are shown with each channel type. To determine the rate to be billed, first compute the mileage using the V&H coordinates method, as set forth in the National Exchange Carrier Association, Inc. Tariff F.C.C. No. 4, then multiply the resulting number of miles times the Channel Mileage Facility per mile rate, and add the Channel Mileage Termination rate for each termination. When the calculation results in a fraction of a mile, always round up to the next whole mile before determining the mileage and applying the rates.

When hubs are involved, mileage is computed and rates applied separately for each section of the Channel Mileage, (i.e., customer designated premises serving wire center to hub, hub to hub, and/or hub to customer designated premises serving wire center). However, when any service is routed through a hub for purposes other than customer specified bridging or multiplexing (e.g., the Telephone Company chooses to so route for test access purposes), rates will be applied only to the distance calculated between the serving wire centers associated with the customer designated premises.

Issued: June 15, 2012

Effective: June 19, 2012

Amanda Molina Manager of Revenue Requirements 505 Plaza Circle, Suite 200 Orange Park, FL 32073

7. <u>Special Access Service</u> (Cont'd)

7.2 <u>Rate Regulations</u> (Cont'd)

7.2.6 Facility Hubs

A customer has the option of ordering Voice Grade service or High Capacity services (i.e., DS1, DS1C, DS2, DS3, or DS4) to a facility hub for channelizing to individual services requiring lower capacity facilities (e.g., Telegraph, Voice, Program Audio, etc.).

Different locations may be designated as hubs for different facility capacities, (e.g., multiplexing from digital to digital may occur at one location while multiplexing from digital to analog may occur at a different location). When placing an Access Order, the customer will specify the desired hub.

National Exchange Carrier Association, Inc. Tariff F.C.C. No. 4 identifies serving wire centers, hub locations, and the type of multiplexing functions available.

Some of the types of multiplexing available include the following:

- from higher to lower bit rate
- from higher to lower bandwidth
- from high capacity to voice frequency channels

Point to point services may be provided on channels of these services to a hub. The transmission performance for the point to point service provided between customer designated premises will be that of the lower capacity or bit rate. For example, when a 1.544 Mbps channel is multiplexed to voice frequency channels, the transmission performance of the channelized services will be Voice Grade, not High Capacity.

The Telephone Company will commence billing the monthly rate for the service to the hub on the date specified by the customer on the Access Order. Individual channels utilizing these services may be installed coincident with the installation of the service to the hub or may be ordered and/or installed at a later date, at the option of the customer. The customer will be billed for a Voice Grade or a High Capacity Channel Termination, Channel Mileage (when applicable), and the multiplexer at the time the service is installed. Individual service rates (by service type) will apply for a Channel Termination and additional Channel Mileage (as required) for each channelized service. These will be billed to the customer as each individual service is installed.

Issued: June 15, 2012

Effective: June 19, 2012

Amanda Molina Manager of Revenue Requirements 505 Plaza Circle, Suite 200 Orange Park, FL 32073

NORTHEAST FLORIDA TELEPHONE COMPANY, INC. FLORIDA INTRASTATE ACCESS SERVICE TARIFF

ACCESS SERVICE

7. <u>Special Access Service</u> (Cont'd)

7.2 <u>Rate Regulations</u> (Cont'd)

7.2.6 <u>Facility Hubs</u> (Cont'd)

Cascading multiplexing occurs when a High Capacity service is de-multiplexed to provide channels with a lesser capacity and one of the lesser capacity channels is further de-multiplexed. For example, a 6.312 Mbps High Capacity service is de-multiplexed to four DS1 channels and then one of the DS1 channels is further de-multiplexed to 24 individual Voice Grade channels.

When cascading multiplexing is performed, whether in the same or a different hub, a charge for the additional multiplexing unit also applies. When cascading multiplexing is performed at different hubbing locations, Channel Mileage charges also apply between the hubs.

The Telephone Company will designate hubs for Video and Program Audio Services. Full-time or part-time service may be provided between customer designated premises or between a customer designated premises and a hub and billed accordingly at the monthly rates set forth in Sections 17.3.5 and 17.3.6, following, for a Channel Termination, Channel Mileage and Optional Features and Functions, as applicable. When the service is ordered to a hub, the customer may order full-time or part-time Video and Program Audio services, as needed, between that hub and additional customer designated premises. The rate elements required to provide the part-time service (i.e., Channel Termination, Channel Mileage and Optional Features and Functions, as applicable) will be billed at daily rates for the duration of the service requested.

7.2.7 <u>Mixed Use</u>

Mixed use refers to a rate application applicable only when the customer orders High Capacity facilities between a customer designated premises and a Telephone Company hub where the Telephone Company performs multiplexing/de-multiplexing functions and the same customer then orders the derived channels as Special and Switched Access Services.

The High Capacity facility will be ordered, provided and rated as Special Access Service (i.e., Channel Termination, Channel Mileage, as appropriate, Multiplexing Arrangement). The nonrecurring charge that applies when the mixed use facility is installed will be the nonrecurring charge associated with the appropriate Special Access High Capacity Channel Termination. Rating as Special Access will continue until such time as the customer chooses to use a portion of the available capacity for Switched Access Service. Individual service (i.e., Switched or Special Access) nonrecurring charges will not apply to the individual channels of the mixed use facility.

Issued: June 15, 2012

Effective: June 19, 2012

Amanda Molina Manager of Revenue Requirements 505 Plaza Circle, Suite 200 Orange Park, FL 32073

7. <u>Special Access Service</u> (Cont'd)

7.2 <u>Rate Regulations</u> (Cont'd)

7.2.7 <u>Mixed Use</u> (Cont'd)

When Special Access Service is provided utilizing a channel of the mixed use facility to a hub, High Capacity rates and charges will apply for the facility to the hub, as set forth preceding, and individual service rates and charges will apply from the hub to the customer designated premises. The rates and charges that will apply to the portion from the hub to the customer designated premises will be dependent on the specific type of Special Access Service that is provided (e.g., Voice Grade, Telegraph, etc.). The applicable rates and charges will include a Channel Termination and Channel Mileage, if applicable. Rates and charges for optional features and functions associated with the service, if any, will apply for the appropriate channel type.

As each individual channel is activated for Switched Access Service, the High Capacity Special Access Channel Termination and Channel Mileage rates will be reduced accordingly (e.g., 1/24th for a DS1 service, etc). Switched Access Service rates and charges, as set forth in Section 17.2, following, will apply for each channel that is used to provide a Switched Access Service. The Switched Access Service Entrance Facility charge will be reduced by multiplying its rate by a rate reduction factor (i.e., the ratio of derived Switched Access Service channels to the total number of channels that can be derived). If the Telephone Company is providing Direct Trunked Transport, then the Direct Trunked Transport and Multiplexing charges will be reduced by multiplying their respective rates by the rate reduction factor.

The customer must place an order for each individual Switched or Special Access Service utilizing the Mixed Use Facilities and specify the channel assignment for each such service.

Issued: June 15, 2012

Effective: June 19, 2012

Amanda Molina Manager of Revenue Requirements 505 Plaza Circle, Suite 200 Orange Park, FL 32073

7. <u>Special Access Service</u> (Cont'd)

7.3 <u>Metallic Service</u>

7.3.1 Basic Channel Description

A Metallic channel is an unconditioned two-wire channel arranged to transmit direct current and capable of transmitting low speed varying signals at rates up to 30 baud. This channel is provided by metallic or equivalent facilities. Metallic channels are provided between customer designated premises or between a customer designated premises and a Telephone Company hub or hubs where bridging functions are performed. Interoffice metallic facilities will be limited in length to a total of five miles per channel.

Metallic Special Access services are typically used for applications such as alarm, pilot wire protective relaying, and dc tripping protective relaying. These examples of applications are not intended to limit a customer's use of the channel nor to imply that the channel is limited to a particular use.

Rates and charges for Special Access Metallic Service are as set forth in Section 17.3.2, following.

7.3.2 Technical Specifications Packages and Network Channel Interfaces

Technical Specifications Packages are set forth in Section 15.2.1(A), following. Compatible network channel interfaces are set forth in Section 15.2.2(C)(1), following.

7.3.3 Optional Features and Functions

- (A) Central Office Bridging Capability
 - (1) Three Premises Bridging Provision of tip-to-tip and ring-to-ring connection in a central office of a metallic pair to a third customer designated premises.
 - (2) Series Bridging of up to 26 customer designated premises.

The table set forth in Section 15.2.1(A), following, shows the technical specifications packages with which the optional features and functions are available.

Issued: June 15, 2012

Effective: June 19, 2012

Amanda Molina Manager of Revenue Requirements 505 Plaza Circle, Suite 200 Orange Park, FL 32073

7. <u>Special Access Service</u> (Cont'd)

7.4 <u>Telegraph Grade Service</u>

7.4.1 Basic Channel Description

Telegraph Grade channel is an unconditioned channel capable of transmitting binary signals at rates of 0-75 baud or 0-150 baud. This channel is furnished for half-duplex or duplex operation. Telegraph Grade channels are provided between customer designated premises or between a customer designated premises and a Telephone Company hub.

Telegraph Grade Special Access services are typically used for applications such as teletypewriter, telegraph grade control/ remote metering, telegraph grade channel, telegraph grade extension, and telegraph grade entrance facilities. These examples of applications are not intended to limit a customer's use of the channel nor to imply that the channel is limited to a particular use.

Rates and charges for Special Access Telegraph Grade Service are as set forth in Section 17.3.3, following.

7.4.2 Technical Specifications Packages and Network Channel Interfaces

Technical Specifications Packages are set forth in Section 15.2.1(B), following. Compatible network channel interfaces are set forth in Section 15.2.2(C)(2), following.

7.4.3 Optional Features and Functions

(A) <u>Telegraph Bridging</u> (two-wire and four-wire)

The table set forth in Section 15.2.1(B), following, shows the technical specifications packages with which the optional features and functions are available.

Issued: June 15, 2012

Effective: June 19, 2012

Amanda Molina Manager of Revenue Requirements 505 Plaza Circle, Suite 200 Orange Park, FL 32073

7. <u>Special Access Service</u> (Cont'd)

7.5 Voice Grade Service

7.5.1 Basic Channel Description

A Voice Grade channel is a channel which provides voice frequency transmission capability in the nominal frequency range of 300 to 3000 Hz and may be terminated two-wire or four-wire. Voice Grade channels are provided between customer designated premises, between a customer designated premises and a Telephone Company hub, or between a customer designated premises and a WATS Serving Office (WSO).

Voice Grade Special Access services are typically used for voice and voiceband data applications. Typical examples of voice grade circuits are Foreign Exchange lines (station end only), multipoint private line, voice trunk type, two-point voice grade data (one-way or simultaneous two-way), multipoint voice grade data, and voice grade telephoto or facsimile. These examples of applications are not intended to limit a customer's use of the channel nor to imply that the channel is limited to a particular use.

Rates and charges for Special Access Voice Grade Service are as set forth in Section 17.3.4, following.

7.5.2 Technical Specifications Packages and Network Channel Interfaces

Technical Specifications Packages are set forth in Section 15.2.1(C), following. Compatible network channel interfaces are set forth in Section 15.2.2(C)(3), following.

7.5.3 Optional Features and Functions

- (A) Central Office Bridging Capability
 - (1) Voice Bridging (two-wire and four-wire)
 - (2) Data Bridging (two-wire and four-wire)
 - (3) Telephoto Bridging (two-wire and four-wire)
 - (4) DATAPHONE Select-A-Station Bridging with sequential arrangement ports or addressable arrangement ports

Issued: June 15, 2012

Effective: June 19, 2012

Amanda Molina Manager of Revenue Requirements 505 Plaza Circle, Suite 200 Orange Park, FL 32073

7. <u>Special Access Service</u> (Cont'd)

- 7.5 <u>Voice Grade Service</u> (Cont'd)
 - 7.5.3 Optional Features and Functions (Cont'd)
 - (A) <u>Central Office Bridging Capability</u> (Cont'd)
 - (5) Telemetry and Alarm Bridging
 - Split Band, Active Bridging
 - Passive Bridging
 - Summation, Active Bridging

The rates for these options are set forth in Section 17.3.4, following.

(B) <u>Central Office Multiplexing</u>

Voice to Telegraph Grade. An arrangement that converts a Voice Grade channel to Telegraph Grade channels using frequency division multiplexing.

The rate for this option is set forth in Section 17.3.4, following.

(C) <u>Conditioning</u>

Conditioning provides more specific transmission characteristics for Voice Grade services. C-Type conditioning controls attenuation distortion and envelope delay distortion. Sealing Current helps maintain continuity on dry metallic loops.

For two-point services, the parameters apply to each service. For multipoint services, the parameters apply to each mid-link or end link. C-Type Conditioning and Data Capability may be combined on the same service.

(1) <u>C-Type Conditioning</u>

C-Type Conditioning is provided for the additional control of attenuation distortion and envelope delay distortion on data services. The attenuation distortion and envelope delay distortion specifications for C-Type Conditioning are delineated in Technical Reference TR-NWT-000335.

Issued: June 15, 2012

Effective: June 19, 2012

Amanda Molina Manager of Revenue Requirements 505 Plaza Circle, Suite 200 Orange Park, FL 32073

- 7. <u>Special Access Service</u> (Cont'd)
 - 7.5 <u>Voice Grade Service</u> (Cont'd)
 - 7.5.3 Optional Features and Functions (Cont'd)
 - (C) <u>Conditioning</u> (Cont'd)
 - (2) <u>Sealing Current Conditioning</u>

Sealing Current Conditioning is provided to help maintain continuity on dry metallic loops. It is usually associated with four-wire DA or NO type network channel interfaces.

The rates for these options are set forth in Section 17.3.4, following.

(D) Customer Specified Premises Receive Level

This option allows the customer to specify the receive level at the Point of Termination. The level must be within a specific range on effective four-wire transmission. The ranges are delineated in Technical Reference TR-NWT-000335.

The rate for this option is set forth in Section 17.3.4, following.

- (E) Improved Return Loss
 - (1) On Effective Four-Wire Transmission at Four-Wire Point of Termination (applicable to each two-wire port): Provides for a fixed 600 ohm impedance, variable level range and simplex reversal. Telephone Company equipment is required at the customer's premises where this option is ordered. The Improved Return Loss parameters are delineated in Technical Reference TR-NWT-000335

(2) On Effective Two-Wire Transmission at Two-Wire Point of Termination: Provides for more stringent Echo Control specifications. In order for this option to be applicable, the transmission path must be four-wire at one POT and two-wire at the other POT. Placement of Telephone Company equipment may be required at the customer's premises with the two-wire POT. The Improved Return Loss parameters are delineated in Technical Reference TR-NWT-000335.

Issued: June 15, 2012

Effective: June 19, 2012

Amanda Molina Manager of Revenue Requirements 505 Plaza Circle, Suite 200 Orange Park, FL 32073

7. <u>Special Access Service</u> (Cont'd)

7.5 <u>Voice Grade Service</u> (Cont'd)

7.5.3 Optional Features and Functions (Cont'd)

- (E) Improved Return Loss (Cont'd)
 - (2) (Cont'd)

The rates for these options are set forth in Section 17.3.7, following.

(F) Data Capability (D Conditioning)

Data Capability provides transmission characteristics suitable for data communications. Specifically, Data Capability provides for the control of Signal to C-Notched Noise Ratio and intermodulation distortion. It is available for two-point services or three-point multipoint services.

The Signal to C-Notched Noise Ratio and intermodulation distortion parameter for Data Capability are delineated in Technical Reference TR-NWT-000335.

When a service equipped with Data Capability is used for voice communications, the quality of the voice transmission may not be satisfactory.

The rate for this option is set forth in Section 17.3.4, following.

(G) <u>Telephoto Capability</u>

Telephoto Capability provides transmission characteristics suitable for telephotographic communications. Specifically, Telephoto Capability is provided for the control of attenuation distortion and envelope delay distortion on telephotographic services. The attenuation distortion and envelope delay distortion parameters for Telephoto Capability are delineated in Technical Reference TR-NWT-000335.

The rate for this option is set forth in Section 17.3.4, following.

Issued: June 15, 2012

Effective: June 19, 2012

Amanda Molina Manager of Revenue Requirements 505 Plaza Circle, Suite 200 Orange Park, FL 32073

7. <u>Special Access Service</u> (Cont'd)

7.5 <u>Voice Grade Service</u> (Cont'd)

7.5.3 Optional Features and Functions (Cont'd)

(H) <u>Signaling Capability</u>

Signaling Capability provides for the ability to transmit signals from one customer premises to another customer premises on the same service.

The rate for this option is set forth in Section 17.3.4, following.

(I) <u>Selective Signaling Arrangement</u>

Selective Signaling Arrangement provides an arrangement that permits code selective ringing for up to ten codes on a multipoint service.

The rate for this option is set forth in Section 17.3.4, following.

(J) <u>Transfer Arrangement</u>

An arrangement that affords the customer an additional measure of flexibility in the use of an access channel(s). The arrangement can be utilized to transfer a leg of a Special Access Service to another channel that terminates in either the same or a different customer premises. A key activated or dial-up control service is required to operate the transfer arrangement. A spare channel, if required, is not included as part of the option.

The rate for this option is set forth in Section 17.3.4, following.

(K) Public Packet Switching Network (PPSN) Interface Arrangement

An arrangement that provides the interface requirements that permit a Voice Grade service to interface with a Public Packet Switching Network packet switch located in a Telephone Company premises. The interface is compatible with X.25 and X.75 packet switching protocols as defined by the CCITT.

This option is provided on an Individual Case Basis (ICB) as set forth in Section 17.3.4, following.

Effective: June 19, 2012

Amanda Molina Manager of Revenue Requirements 505 Plaza Circle, Suite 200 Orange Park, FL 32073

TL715 - Access Services Tariff FPSC Scan Verified 7/18/2015

Issued: June 15, 2012

7. <u>Special Access Service</u> (Cont'd)

7.5 <u>Voice Grade Service</u> (Cont'd)

7.5.3 Optional Features and Functions (Cont'd)

(L) Four-Wire/Two-Wire Conversions

When a customer requests that an effective four-wire channel be terminated with a two-wire channel interface at the customer designated premises, a four-wire to two-wire conversion is required.

The customer will be charged the four-wire Channel Termination rate as set forth in Section 17.3.4, following, when an effective four-wire is specified in the order for service. The rate for the conversion is included as part of the basic four-wire Channel Termination rate.

7.6 Program Audio Service

7.6.1 Basic Channel Description

A Program Audio channel is a channel with bandwidth measured in Hz for the transmission of a complex signal voltage. The actual bandwidth is a function of the channel interface selected by the customer. Only one-way transmission is provided. Program Audio channels are provided between customer designated premises or between a customer designated premises and a Telephone Company hub.

Program Audio Special Access services are typically used in full-time and parttime applications for radio broadcasting, noncommercial educational audio, and wired music. These examples of applications are not intended to limit a customer's use of the channel nor to imply that the channel is limited to a particular use.

Rates and charges for Special Access Program Audio Service are as set forth in Section 17.3.5, following.

7.6.2 Technical Specifications Packages and Network Channel Interfaces

Technical Specifications Packages are set forth in Section 15.2.1(D), following. Compatible network channel interfaces are set forth in Section 15.2.2(C)(4), following.

Issued: June 15, 2012

Effective: June 19, 2012

Amanda Molina Manager of Revenue Requirements 505 Plaza Circle, Suite 200 Orange Park, FL 32073

- 7. <u>Special Access Service</u> (Cont'd)
 - 7.6 <u>Program Audio Service</u> (Cont'd)
 - 7.6.3 Optional Features and Functions
 - (A) <u>Central Office Bridging Capability</u>

Distribution Amplifier

(B) <u>Gain Conditioning</u>

Control of 1004 Hz AML at initiation of service to 0 dB \pm 0.5 dB.

(C) <u>Stereo</u>

Provision of a pair of gain/phase equalized channels for stereo applications. (An additional Program Audio channel must be ordered separately.)

The table set forth in Section 15.2.1(D), following, shows the technical specifications packages with which the optional features and functions are available.

Issued: June 15, 2012

Effective: June 19, 2012

Amanda Molina Manager of Revenue Requirements 505 Plaza Circle, Suite 200 Orange Park, FL 32073

7. <u>Special Access Service</u> (Cont'd)

7.7 <u>Video Service</u>

7.7.1 Basic Channel Description

A Video channel is a channel with one-way transmission capability for a standard 525 line/60 field monochrome, or National Television Systems Committee color, video signal and one or two associated 5 or 15 kHz audio signal(s). The associated audio signal(s) may be either diplexed or provided as one or two separate channels. The provision and the bandwidth of the associated audio signal(s) is a function of the channel interface selected by the customer. Video channels are provided between customer designated premises or between a customer designated premises and a Telephone Company hub or hubs.

Rates and charges for Special Access Video Service are as set forth in Section 17.3.6, following.

7.7.2 Technical Specifications Packages and Network Channel Interfaces

Technical Specifications Packages are set forth in Section 15.2.1(E), following. Compatible network channel interfaces are set forth in Section 15.2.2(C)(5), following.

The following network channel interfaces (NCIs) define the bandwidth and the provision of the audio signal(s) associated with a Video channel:

NCI	Bandwidth	Provision
2TV6-1	15kHz	l Channel, diplexed
2TV6-2	15kHz	2 Channels, diplexed
2TV7-1	15kHz	1 Channel, diplexed
2TV7-2	15kHz	2 Channels, diplexed
4TV6-5	5kHz	1 Channel, separate
4TV6-15	15kHz	1 Channel, separate
4TV7-5	5kHz	1 Channel, separate
4TV7-15	15kHz	1 Channel, separate
6TV6-5	5kHz	2 Channels, separate
6TV6-15	15kHz	2 Channels, separate
6TV7-5	5kHz	2 Channels, separate
6TV7-15	15kHz	2 Channels, separate

Issued: June 15, 2012

Effective: June 19, 2012

Amanda Molina Manager of Revenue Requirements 505 Plaza Circle, Suite 200 Orange Park, FL 32073

7. <u>Special Access Service</u> (Cont'd)

7.8 Digital Data Service

7.8.1 Basic Channel Description

A Digital Data channel is a channel for duplex four-wire transmission of synchronous serial data at the rate of 2.4, 4.8, 9.6, or 56.0 kbps. The actual bit rate is a function of the channel interface selected by the customer. The channel provides a synchronous service with timing provided by the Telephone Company through the Telephone Company's facilities to the customer in the received bit stream. Digital Data channels are only available via Telephone Company designated hubs and are provided between customer designated premises or between a customer designated premises and a Telephone Company hub

The customer may provide the Channel Service Unit-type equipment or other Network Channel Terminating Equipment associated with the Digital Data channel at the customer premises.

Rates and charges for Special Access Digital Data Service are as set forth in Section 17.3.7, following.

7.8.2 Technical Specifications Packages and Network Channel Interfaces

Technical Specifications Packages are set forth in Section 15.2.1(F), following. Compatible channel interfaces are set forth in Section 15.2.2(C)(6), following.

The following network channel interfaces (NCIs) define the bit rates that are available for a Digital Data channel:

<u>NCI</u>	Bit Rate
DU-24	2.4 kbps
DU-48	4.8 kbps
DU-96	9.6 kbps
DU-56	56.0 kbps

Issued: June 15, 2012

Effective: June 19, 2012

Amanda Molina Manager of Revenue Requirements 505 Plaza Circle, Suite 200 Orange Park, FL 32073

- 7. <u>Special Access Service</u> (Cont'd)
 - 7.8 <u>Digital Data Service</u> (Cont'd)
 - 7.8.3 Optional Features and Functions
 - (A) <u>Central Office Bridging Capability</u>
 - (B) <u>Transfer Arrangements</u>

An arrangement that affords the customer an additional measure of protection and/or flexibility in the use of their access channel(s) on a 1xN basis. The arrangement can be utilized to transfer a leg of a Special Access Service to either a spare or working channel that terminates in either the same or a different customer designated premises. This arrangement is only available at a Telephone Company designated hub. A key activated or dial-up control service is required to operate the transfer arrangement. A spare channel, if required, is not included as a part of the option.

(C) Public Packet Switching Network (PPSN) Interface Arrangement

An arrangement that provides the interface requirements that permit a Digital Data Service to interface with a Public Packet Switching Network packet switch located in a Telephone Company premises. The interface is compatible with X.25 and X.75 packet switching protocols as defined by the CCITT.

The table set forth in Section 15.2.1(F), following, shows the technical specifications packages with which the optional features and functions are available.

Issued: June 15, 2012

Effective: June 19, 2012

Amanda Molina Manager of Revenue Requirements 505 Plaza Circle, Suite 200 Orange Park, FL 32073

NORTHEAST FLORIDA TELEPHONE COMPANY, INC. FLORIDA INTRASTATE ACCESS SERVICE TARIFF

ACCESS SERVICE

7. <u>Special Access Service</u> (Cont'd)

7.9 High Capacity Service

7.9.1 Basic Channel Description

A High Capacity channel is a channel for the transmission of nominal 64.0 kbps^{*} or 1.544, 3.152, 6.312, 44.736, or 274.176 Mbps isochronous serial data. The actual bit rate is a function of the channel interface selected by the customer. High Capacity channels are provided between customer designated premises or between a customer designated premises and a Telephone Company hub.

The customer may provide the Network Channel Terminating Equipment associated with the High Capacity channel at the customer's premises.

Rates and charges for Special Access High Capacity Service are as set forth in Section 17.3.8, following.

7.9.2 <u>Technical Specifications Packages and Network Channel Interfaces</u>

Technical Specifications Packages are set forth in Section 15.2.1(G), following. Compatible channel interfaces are set forth in Section 15.2.2(C)(7), following.

The following network channel interfaces (NCIs) define the bit rates that are available for a High Capacity channel:

<u>NCI</u>	<u>Bit Rate</u>
DS-15**	1.544 Mbps (DS1)
DS-27	274.176 Mbps (DS4)
DS-31	3.152 Mbps (DS1C)
DS-44	44.736 Mbps (DS3)
DS-63	6.312 Mbps (DS2)

* Available only as a channel of a 1.544 Mbps facility to a Telephone Company Digital Data hub or as a cross connect of two 2.4, 4.8, 9.6, 56.0 or 64.0 kbps channels of two 1.544 Mbps facilities to a Digital Data hub(s). The customer must provide system and channel assignment data.

** A 64.0 kbps channel is available as a channel(s) of a 1.544 Mbps channel to a Telephone Company Hub.

Issued: June 15, 2012

Effective: June 19, 2012

Amanda Molina Manager of Revenue Requirements 505 Plaza Circle, Suite 200 Orange Park, FL 32073

- 7. Special Access Service (Cont'd)
 - 7.9 High Capacity Service (Cont'd)
 - **Optional Features and Functions**
 - (A) Automatic Loop Transfer

The Automatic Loop Transfer provides protection on a 1xN basis against failure of the facilities between a customer designated premises and the wire center serving that premises. Protection is furnished through the use of a switching arrangement that automatically switches to a spare channel line when a working line fails. The spare channel is not included as a part of the option. This option requires compatible equipment at both the serving wire center and the customer designated premises. The customer is responsible for providing the equipment at its designated premises.

(B)

An arrangement that affords the customer an additional measure of flexibility in the use of their access channel(s). The arrangement can be utilized to transfer a leg of a Special Access Service to either a spare or working channel that terminates in either the same or a different customer designated premises. A key activated or dial-up control service is required to operate the transfer arrangement. A spare channel, if required, is not included as part of the option.

- Central Office Multiplexing (C)
 - (1)DS4 to DS1

An arrangement that converts a 274.176 Mbps channel to 168 DS1 channels using digital time division multiplexing.

DS3 to DS1 (2)

> An arrangement that converts a 44.736 Mbps channel to 28 DS1 channels using digital time division multiplexing.

(3) DS2 to DS1

> An arrangement that converts a 6.312 Mbps channel to four DS1 channels using digital time division multiplexing.

> > Effective: June 19, 2012

Amanda Molina Manager of Revenue Requirements 505 Plaza Circle, Suite 200 Orange Park, FL 32073

TL715 - Access Services Tariff FPSC Scan Verified 7/18/2015

Issued: June 15, 2012

7.9.3

Transfer Arrangement

- 7. <u>Special Access Service</u> (Cont'd)
 - 7.9 <u>High Capacity Service</u> (Cont'd)
 - 7.9.3 Optional Features and Functions (Cont'd)
 - (C) <u>Central Office Multiplexing</u> (Cont'd)
 - $(4) \qquad \underline{\text{DS1C to DS1}}$

An arrangement that converts a 3.152 Mbps channel to two DS1 channels using digital time division multiplexing.

(5) DS1 to Voice

An arrangement that converts a 1.544 Mbps channel to 24 channels for use with Voice Grade Services. A channel(s) of this DS1 to the Hub can also be used for a Digital Data Service.

 $(6) \qquad \underline{\text{DS1 to } \text{DS0}}$

An arrangement that converts a 1.544 Mbps channel to 23 64.0 kbps channels utilizing digital time division multiplexing.

(7) DS0 to Subrate

An arrangement that converts a 64.0 kbps channel to subspeeds of up to twenty 2.4 kbps, ten 4.8 kbps, or five 9.6 kbps channels using digital time division multiplexing.

The table set forth in Section 15.2.1(G), following, shows the technical specifications packages with which the optional features and functions are available.

7.10 Individual Case Filings

Certain services set forth in Special Access Service, Section 7, are provided on an Individual Case Basis (ICB). Rates and charges for Special Access Service provided on an Individual Case Basis (ICB) are set forth in Section 17.3.9, following.

Issued: June 15, 2012

Effective: June 19, 2012

Amanda Molina Manager of Revenue Requirements 505 Plaza Circle, Suite 200 Orange Park, FL 32073

8. <u>Digital Subscriber Line Access Services</u>

The Telephone Company's Digital Subscriber Line Access Service is provided under its Interstate Access Service Tariff.

Issued: June 15, 2012

Effective: June 19, 2012

Amanda Molina Manager of Revenue Requirements 505 Plaza Circle, Suite 200 Orange Park, FL 32073

9. Directory Assistance Service

The Telephone Company will provide Directory Assistance (DA) Service to a customer from Directory Assistance Service locations (DA locations). DA locations are either primary or subtending. Primary DA locations are those to which terminating DA calls for the NPA first complete. Primary DA locations either process the telephone number request or, if necessary, forward the call to a subtending DA location for processing. DA service rates are assessed by the primary DA location only. Subtending DA locations are compensated by contractual arrangements between Telephone Companies.

9.1 <u>General Description</u>

Telephone Company provided DA Service is available to customers for their use in furnishing DA services to end users. It provides for the use of Directory Access Service between the premises of the ordering customer and the DA location(s), use of DA access equipment, and use of DA operators to provide telephone numbers.

Directory Access Service will be provided between the customer designated premises and the DA location by the Telephone Company. Rates and charges for Directory Assistance Service are set forth in Section 17.2.5, following.

9.1.1 Description and Provision of Directory Assistance Service

A Telephone Company DA operator, when furnished a name and locality, will provide or attempt to provide the telephone number listed in the Telephone Company DA records associated with the name given, at the rates and charges as set forth in Section 17.2.5, following. The Telephone Company's contact with the customer's end user shall be limited to that effort necessary to process a customer's end user's request for a telephone number; and the Telephone Company will not transfer, forward or redial a customer's end user call to any other location for any purpose other than the provision of DA Service.

Each Directory Access Service will consist of the following:

- An Interface Group equipped with an available Premises Interface as set forth in Section 15.3.1, following, at the customer's designated premises.
- Directory Transport between the premises of the ordering customer and the DA location.

When required by the Telephone Company, a separate Directory Access Service trunk group will be provided for DA Service for each NPA. Separate trunk groups will be required when the Telephone Company notifies the cus-

Issued: June 15, 2012

Effective: June 19, 2012

Amanda Molina Manager of Revenue Requirements 505 Plaza Circle, Suite 200 Orange Park, FL 32073

9. <u>Directory Assistance Service</u> (Cont'd)

9.1 <u>General Description</u> (Cont'd)

9.1.1 <u>Description and Provision of Directory Assistance Service</u> (Cont'd)

tomer that the mechanized search of its data base and its mechanized operator practices require a mechanized identification of the NPA code for which the customer's end user desires DA information.

Further, when an access tandem is available and is requested, the Directory Access Service will be provided, at customer choice:

- as a separate Directory Access Service trunk group, or
- in combination with FGB, FGC or FGD Switched Access Service.

9.1.2 Ordering Options and Conditions

(A) <u>Ordering</u>

Except as set forth following, Directory Assistance Service provided under a Special Order is subject to the ordering conditions as set forth in Section 5, preceding. The customer shall determine and order the busy hour minutes of capacity and interface type of Directory Access Services it needs for DA Service.

When DA Service is initially ordered, the customer shall order the service for at least six months. Thereafter, additional service may be ordered for a minimum of six months. Not later than three months prior to the end of the six month period, the customer shall notify the Telephone Company if the service is to be discontinued at the end of the six month period. If no notice is received from the customer, the Telephone Company will automatically extend the service for another six months and all appropriate charges as set forth in Section 17.2.5, following, will apply for another six months.

Issued: June 15, 2012

Effective: June 19, 2012

Amanda Molina Manager of Revenue Requirements 505 Plaza Circle, Suite 200 Orange Park, FL 32073

- 9. <u>Directory Assistance Service</u> (Cont'd)
 - 9.1 General Description (Cont'd)
 - 9.1.2 Ordering Options and Conditions (Cont'd)
 - (B) <u>Cancellation of a Special Order</u>

A customer may cancel a Special Order for DA Service on any date prior to the service date. The cancellation date is the date the Telephone Company receives written or verbal notice from the customer that the Special Order is to be cancelled. The verbal notice must be followed by written confirmation within 10 days.

When a customer cancels a Special Order for DA Service after the order date but prior to the start of service, the appropriate application of charges as set forth in Section 5, preceding, apply for the Directory Access Service cancelled. In addition, a charge equal to any unrecoverable capital costs incurred by the Telephone Company will apply to the customer.

(C) Changes to Special Orders

When a customer requests changes to a pending order for DA Service, such changes will be undertaken if they can be accommodated by the Telephone Company. The appropriate application of charges as set forth in Section 5, preceding, apply for the Directory Access Service changed. In addition, a charge equal to any other costs incurred by the Telephone

9.1.3 Rate Categories

There are two rate categories which apply to Directory Assistance Service:

- Directory Assistance Service Call
- Directory Transport Service
- (A) Directory Assistance Service Call

The Directory Assistance Service Call rate category provides for the use of general DA Services such as operators and DA access equipment necessary to provide DA Service to a customer.

Issued: June 15, 2012

Effective: June 19, 2012

Amanda Molina Manager of Revenue Requirements 505 Plaza Circle, Suite 200 Orange Park, FL 32073

- 9. Directory Assistance Service (Cont'd)
 - 9.1 <u>General Description</u> (Cont'd)
 - 9.1.3 <u>Rate Categories</u> (Cont'd)
 - (B) Directory Transport Service

Directory Transport Service provides the transmission facilities and transport termination between the premises of the ordering customer and the DA location. For purposes of determining Directory Transport Mileage, distance will be measured from the wire center that normally serves the customer premises to the DA location (s).

Directory Transport is a two-way voice frequency transmission path composed of Switched Access Local Transport facilities as set forth in Section 6.1.3, preceding. The two-way voice frequency path transports calls in the terminating direction (from the premises of the ordering customer to the DA location). The following rate elements, which are more fully described in Section 6.1.3(A), preceding, are applicable.

- <u>Entrance Facility</u> for the transport of the DA call from the customer's premises to the serving wire center of that premises.
- <u>Direct Trunked Transport</u> (i.e., Direct Trunked Facility and Direct Trunked Termination) for the transport of the DA call from the customer's serving wire center to the DA location without switching at a tandem or from the serving wire center to the tandem.
- <u>Tandem Switched Transport</u> (i.e., Tandem Switched Facility, Tandem Switched Termination, and Tandem Switching) for the transport of the DA call from the tandem to the DA location.
- <u>Multiplexing</u> DS3 to DS1 Multiplexing charges apply when a High Capacity DS3 Entrance Facility or Direct Trunked Facility is connected with High Capacity DS1 Direct Trunked Transport. The DS3 to DS1 multiplexer will convert a 44.736 Mbps channel to 28 DS1 channels using digital time division multiplexing.
- <u>Multiplexing</u> DS1 to Voice Grade Multiplexing charges apply when a High Capacity DS1 Entrance Facility or Direct Trunked Facility is connected with Voice Grade Direct Trunked Transport. A DS1 to Voice Grade Multiplexing charge does not apply when a High Capacity DS1 Direct Trunked Facility is terminated at an electronic

Issued: June 15, 2012

Effective: June 19, 2012

Amanda Molina Manager of Revenue Requirements 505 Plaza Circle, Suite 200 Orange Park, FL 32073

- 9. <u>Directory Assistance Service</u> (Cont'd)
 - 9.1 <u>General Description</u> (Cont'd)
 - 9.1.3 <u>Rate Categories</u> (Cont'd)
 - (B) <u>Directory Transport Service</u> (Cont'd)

end office and only Switched Access Service is provided over the DS1 facility (i.e., Voice Grade Special Access channels are not derived). The DS1 to voice multiplexer will convert a 1.544 Mbps channel to 24 Voice Grade channels.

Multiplexing is only available at wire centers identified in National Exchange Carrier Association, Inc., Tariff F.C.C. No. 4.

The customer will specify whether the Directory Access Service is to be routed directly to a DA location or through an access tandem switch appropriately equipped for DA measurement and served by DA trunks to the DA location when such an access tandem switch is available. The combination of FGB, FGC or FGD Switched Access Service with DA Service will only be provided at such available and appropriately equipped access tandem switches.

When Directory Transport is provided using a Direct Trunked Transport to the DA location, no address signaling is provided. When Directory Transport is provided with the use of an access tandem switch, wink start-start pulsing signaling is provided at the access tandem switch. When access tandem routing is provided, the customer shall address each call to the DA location using NPA + 555 + 1212 or when required by the Telephone Company, 555-1212. Only NPA codes handled by the DA location served by the access tandem switch will be processed.

Directory Transport is provided with one of the Local Transport Interface Groups as set forth in Section 15.1.1, following.

9.1.4 Reserved for Future Use

Issued: June 15, 2012

Effective: June 19, 2012

Amanda Molina Manager of Revenue Requirements 505 Plaza Circle, Suite 200 Orange Park, FL 32073

9. <u>Directory Assistance Service</u> (Cont'd)

- 9.1 General Description (Cont'd)
 - 9.1.5 Design Layout Report

The Telephone Company will provide to the customer the makeup of the facilities and services provided under this section as Directory Access Service. This information will be provided in the form of a Design Layout Report similar to that set forth in Section 6.1.5 preceding. Design Layout Reports for Directory Access Service will be provided only when specifically requested by the customer. The Design Layout Report will be provided to the customer at no charge, and will be reissued or updated whenever the facilities provided for the customer's use are materially changed.

9.2 Undertaking of the Telephone Company

9.2.1 Number of Telephone Number Requests

A maximum of two (2) requests for telephone numbers will be accepted per call to Directory Assistance and DA operators will not transfer, forward or redial the call to another location for any purpose other than the provision of DA Service.

9.2.2 Telephone Number Availability

A telephone number which is not listed in DA records will not be available to the customer's end user.

9.2.3 <u>Selection of DA Locations</u>

The Telephone Company will specify the DA location which provides the DA Service for each numbering plan area code (NPA). The DA locations are as shown in National Exchange Carrier Association, Inc., Tariff F.C.C. No. 4.

When it becomes necessary to change a DA location, as determined by the Telephone Company, the Telephone Company will notify the involved customers six months prior to the change. For such changes, the regulations as set forth in Section 2.1.7, preceding, apply.

Issued: June 15, 2012

Effective: June 19, 2012

9. <u>Directory Assistance Service</u> (Cont'd)

- 9.2 <u>Undertaking of the Telephone Company</u> (Cont'd)
 - 9.2.4 Transmission Specifications

Each Directory Assistance Service transmission path is provided with standard transmission specifications, either Type A or B, as set forth respectively in Section 15.1.2(E) and (F), following. The specifications associated with the parameters are guaranteed to the DA location. The standard for a particular transmission path is dependent upon the following:

- Whether Directory Access Service is provided in combination with FGB, FGC or FGD Switched Access Service, or
- When not provided in combination with Switched Access Service, whether routed direct or via an access tandem switch.

The available transmission specifications are set forth in Section 15.3.2, following.

- 9.2.5 Testing
 - (A) <u>Acceptance Testing</u>

The acceptance testing capabilities for Directory Access Service traffic routed through an access tandem are the same as those for the associated FGC or FGD end office switching. The acceptance testing for Directory Access Service traffic routed directly, or routed in separate trunk groups through an access tandem, to the DA location, will be the same as that for Switched Access Service as set forth in Section 6.2.4, preceding.

(B) Routine Testing

Routine testing capabilities for Directory Access Service traffic routed through an access tandem are the same as those for the associated FGC or FGD end office switching. Routine testing capabilities for Directory Access Service traffic routed directly, or routed in a separate trunk group through an access tandem, to the DA location, will be as set forth in Section 13.3.1(A)(3), following.

Issued: June 15, 2012

Effective: June 19, 2012

Amanda Molina Manager of Revenue Requirements 505 Plaza Circle, Suite 200 Orange Park, FL 32073

9. <u>Directory Assistance Service</u> (Cont'd)

9.2 <u>Undertaking of the Telephone Company</u> (Cont'd)

9.2.6 Determination of Number of Transmission Paths

The number of Directory Transport transmission paths provided is based on the customer's order and is determined by the Telephone Company in a manner similar to Switched Access Service transmission paths as set forth in Section 6.2.5, preceding.

9.2.7 Supervisory Signaling

Trunk side switching is provided at the DA Service access location. The DA Service access location will provide trunk answer and disconnect supervisory signaling.

9.3 Obligations of the Customer

In addition to the obligations of the customer as set forth in Section 2, preceding, the customer has certain specific obligations concerning the use of Directory Assistance Service. These obligations are as follows:

9.3.1 Jurisdictional Reports

Directory Transport may, at the option of the customer, be provided for both interstate and intrastate communications. When the customer requests such mixed access, the intrastate Directory Transport charges will be determined by the Telephone Company using the data furnished by the customer as set forth in Section 2.3.11, preceding.

9.3.2 Supervisory Signaling

The customer facilities at the premises of the ordering customer shall provide the necessary on-hook and off-hook supervision.

9.3.3 Ordering of Separate Trunk Groups

When requested by the Telephone Company, the customer shall order a separate trunk group for DA Service for each NPA. The conditions when the customer will be requested to order separate trunk groups for each NPA are set forth in Section 9.1.1, preceding.

Issued: June 15, 2012

Effective: June 19, 2012

9. <u>Directory Assistance Service</u> (Cont'd)

- 9.3 <u>Obligations of the Customer</u> (Cont'd)
 - 9.3.4 Notice of Discontinuance of Service

DA Service is ordered and renewed for a minimum period of six months at a time, as set forth in Section 9.1.2(A), preceding. Not later than three months prior to the end of any six month period, the customer shall notify the Telephone Company if the service is to be discontinued at the end of that period.

9.4 <u>Rate Regulations</u>

This section contains the specific regulations governing rates and charges that apply for Directory Assistance Service.

9.4.1 Nonrecurring Charges

Nonrecurring charges for DA Service are one-time charges that apply for a specific work activity (i.e., installation, change to an existing service and DA Service rearrangements).

(A) Installation of Service

Nonrecurring Local Transport Installation and Direct Trunked Transport Activation charges as set forth in Section 17.2.1(A) and (D), following, are applied as set forth in Section 6.4.1(B)(1), preceding, to each Directory Access Service installed.

(B) <u>DA Service Rearrangements</u>

All changes to existing services, other than changes involving administrative activities, will be treated as a discontinuance of the existing service and an installation of a new service.

Issued: June 15, 2012

Effective: June 19, 2012

Amanda Molina Manager of Revenue Requirements 505 Plaza Circle, Suite 200 Orange Park, FL 32073

9. <u>Directory Assistance Service</u> (Cont'd)

9.4 <u>Rate Regulations</u> (Cont'd)

9.4.2 Directory Assistance Service Call Charge

The Directory Assistance service call charge, as set forth in Section 17.2.5(A), following, applies for each call to DA Service. A call is a call which has been answered by a DA operator. The charge applies whether or not the DA operator provides the requested telephone number. The number of calls answered by DA operators will be accumulated by Telephone Company measuring equipment. A credit for the provision of an incorrect telephone number will be applied as set forth in Section 9.4.8, following.

9.4.3 Directory Transport Service

The premium Local Transport charges set forth in Section 17.2.2, following, are also applicable to Directory Transport Service and will be assessed on the same basis as the Switched Access Local Transport rate elements set forth in Section 6.1.3(A), preceding:

- Entrance Facility
- Direct Trunked Transport
- Tandem Switched Transport
- Multiplexing

9.4.4 Minimum Periods

The minimum period for which DA Service and the Directory Access Service is provided and for which charges apply is six months. A minimum period of six months applies for each additional period of service ordered or extended.

If DA Service is discontinued prior to the end of each six month period, the charges that apply for the remaining months are the non-recoverable costs. Such costs include the non-recoverable cost of equipment and material ordered, provided or used, plus the nonrecoverable cost of installation and removal including the costs of engineering, labor supervision, transportation, rights-of-way and other associated costs less estimated net salvage.

The minimum period for which High Capacity DS3 Entrance Facilities or High Capacity DS3 Direct Trunked Transport is provided is twelve months.

Issued: June 15, 2012

Effective: June 19, 2012

9. <u>Directory Assistance Service</u> (Cont'd)

9.4 <u>Rate Regulations</u> (Cont'd)

9.4.5 Minimum Monthly Charge

DA service is subject to a minimum monthly charge. The minimum monthly charge is calculated as follows:

The minimum monthly charge for Directory Assistance Service calls is the charge as set forth in Section 17.2.5(A), following, for the actual usage for the month.

For Directory Transport rate element, the minimum monthly charge the customer will be assessed will be the usage charges based on actual usage. For flat rated Directory Transport rate elements, the minimum monthly charge is the sum of the recurring charges prorated to the number of days or major fraction of days based on a 30 day month. Rates for Directory Transport are set forth in Section 17.2.2, following.

9.4.6 DA Service Rearrangements

Nonrecurring charges apply for service rearrangements. Service rearrangements and the regulations concerning the application of associated nonrecurring charges are as set forth in Section 6.4.1(B)(3), preceding.

9.4.7 <u>Moves</u>

A move involves a change in the physical location of the point of termination at the customer designated premises or of the customer designated premises. Moves will be treated as set forth in Section 6.4.4, preceding, and all associated nonrecurring charges will apply. Minimum period requirements will be established at the new location as set forth in Section 6.4.4, preceding. The customer will also remain responsible for satisfying all outstanding minimum period charges for the discontinued service.

9.4.8 Credit Allowance for Service Outages and Incorrect Numbers

(A) When the DA location or DA operator equipment or terminals are out of service, due to Telephone Company equipment failure, a credit allowance is provided. When an incorrect number is provided and a customer DA call has been answered by a DA operator, a credit allowance is provided. The credit allowance provided is equal to the rate for a Directory Assistance Service Call as set forth in Section 17.2.5(A), following. The credit will be applied to the customer's charges.

Issued: June 15, 2012

Effective: June 19, 2012

9. <u>Directory Assistance Service</u> (Cont'd)

9.4 <u>Rate Regulations</u> (Cont'd)

- 9.4.8 Credit Allowance for Service Outages and Incorrect Numbers (Cont'd)
 - (B) In addition to the credit as set forth in (A), preceding, when a DA operator or DA equipment provides an incorrect number for a call and the customer reports such occurrences to the Telephone Company, a credit allowance for the Switched Access portion of the call in the originating LATA of such DA call will apply. The credit will be as set forth in (C), following. When the customer reports such a call and the number requested, the number provided and the reason the number provided is incorrect, the number of calls for which a credit will apply will be developed by the Telephone Company in cooperation with the customer.
 - (C) When a DA call is not completed due to the failure of Directory Access Service to DA locations, DA access equipment, or DA operator activities, a credit allowance for the Switched Access Service portion in the originating LATA of such DA call will apply. When the customer reports such a call and DA number dialed, time of the call and the date of the call, the number of calls for which a credit will apply will be developed by the Telephone Company in cooperation with the customer. The credit will be as set forth in Section 17.2.5(C), following. Credit allowances for other service interruptions will be provided as set forth in Section 2.4.4, preceding.

Issued: June 15, 2012

Effective: June 19, 2012

Amanda Molina Manager of Revenue Requirements 505 Plaza Circle, Suite 200 Orange Park, FL 32073

ACCESS SERVICE

10. Special Federal Government Access Services

Reserved for Future Use.

Issued: June 15, 2012

Amanda Molina Manager of Revenue Requirements 505 Plaza Circle, Suite 200 Orange Park, FL 32073

TL715 - Access Services Tariff FPSC Scan Verified 7/18/2015 Effective: June 19, 2012

11. Special Facilities Routing of Access Services

11.1 Description

The services provided under this tariff are provided over such routes and facilities as the Telephone Company may elect. Special Facilities Routing is involved when, in order to comply with requirements specified by the customer, the Telephone Company provides Switched Access Service or Special Access Service in a manner which includes one or more of the following conditions:

11.1.1 Diversity

Two or more circuits must be provided over not more than two different physical routes.

11.1.2 Avoidance

A circuit(s) must be provided on a route which avoids specified geographical locations.

11.1.3 Diversity and Avoidance Combined

11.1.4 Cable-Only Facilities

Certain Voice Grade services are provided on Cable-Only Facilities to meet the particular needs of a customer.

Service is provided subject to the availability of Cable-Only Facilities. In the event of service failure, restoration will be made through the use of any available facilities as selected by the Telephone Company.

Avoidance and Diversity are available on Switched Access Service as set forth in Section 6, preceding; Metallic, Telegraph Grade and Voice Grade Special Access Services as set forth, respectively, in Sections 7.4, 7.5, and 7.6, preceding.

Cable-Only Facilities are available for Switched Access Service as set forth in Section 6, preceding; Voice Grade Special Access Services as set forth in Section 7.5, preceding.

Issued: June 15, 2012

Effective: June 19, 2012

Amanda Molina Manager of Revenue Requirements 505 Plaza Circle, Suite 200 Orange Park, FL 32073

11. <u>Special Facilities Routing of Access Services</u> (Cont'd)

11.1.4 <u>Cable-Only Facilities</u> (Cont'd)

In order to avoid the compromise of special routing information, the Telephone Company will provide the required routing information for each specially routed service to only the ordering customer. If requested by the customer, this information will be provided when service is installed and prior to any subsequent changes in routing.

The rates and charges for Special Facilities Routing of Access Services are developed on an Individual Case Basis (ICB). Such rates and charges for Special Facilities Routing of Access Services are as set forth in Section 17.4.6, following, and are in addition to all other rates and charges that may be applicable for services provided under other sections of this tariff.

Issued: June 15, 2012

Effective: June 19, 2012

Amanda Molina Manager of Revenue Requirements 505 Plaza Circle, Suite 200 Orange Park, FL 32073

ACCESS SERVICE

12. Specialized Service or Arrangements

Reserved for Future Use.

Issued: June 15, 2012

Amanda Molina Manager of Revenue Requirements 505 Plaza Circle, Suite 200 Orange Park, FL 32073

TL715 - Access Services Tariff FPSC Scan Verified 7/18/2015 Effective: June 19, 2012

13. Additional Engineering, Additional Labor, and Miscellaneous Services

Section 13.1 addresses Additional Engineering. Section 13.2 addresses Additional Labor (which is comprised of Overtime Installation, Overtime Repair, Standby, Testing and Maintenance with Other Telephone Companies and Other Labor). Section 13.3 addresses Miscellaneous Services (which are comprised of Testing Services, Maintenance of Service, and Telecommunications Service Priority). Section 13.4 addresses Presubscription.

In this section, normally scheduled working hours are an employee's scheduled work period in any given calendar day (e.g., 8:00 a.m. to 5:00 p.m.) for the application of rates based on working hours. Additional Engineering is subject to Basic Time and Overtime charges in accordance with Section 17.4.2.

A Miscellaneous Service Order charge as described in Section 5.4.2, preceding, may be applicable to services ordered from this section.

13.1 Additional Engineering

Additional Engineering, including engineering reviews as set forth in Section 5.4.3, preceding, will be undertaken only after the Telephone Company has notified the customer that additional engineering charges apply as set forth in Section 17.4.2, following, and the customer agrees to such charges.

Additional Engineering will be provided by the Telephone Company at the request of the customer only when:

- (A) A customer requests additional technical information after the Telephone Company has already provided the technical information normally included on the Design Layout Report (DLR) as set forth in Sections 6.1.5 and 7.1.6, preceding.
- (B) Additional engineering time is incurred by the Telephone Company to engineer a customer's request for a customized service as set forth in Section 7.1.2, preceding.
- (C) A customer requested Design Change requires the expenditure of Additional Engineering time. Such Additional Engineering time is incurred by the Telephone Company for the engineering review as set forth in Section 5.4.3, preceding. The charge for Additional Engineering time relating to the engineering review, which is undertaken to determine if a Design Change is indeed required, will apply whether or not the customer authorizes the Telephone Company to proceed with the Design Change. In this case, the Design Change charge, as set forth in Section 17.4.1(C), following, does not apply unless the customer authorizes the Telephone Company to proceed with the Design Change.

Issued: June 15, 2012

Effective: June 19, 2012

13. Additional Engineering, Additional Labor, and Miscellaneous Services (Cont'd)

13.2 Additional Labor

Additional Labor is that labor requested by the customer on a given service and agreed to by the Telephone Company as set forth in Sections 13.2.1 through 13.2.4, following. The Telephone Company will notify the customer that additional labor charges as set forth in Section 17.4.3, following, will apply before any additional labor is undertaken. A call-out of a Telephone Company employee at a time not consecutive with the employee's scheduled work period is subject to a minimum charge of four hours. When provisioning or restoring Telecommunications Service Priority services, the Telephone Company will, when possible, notify the customer of the applicability of these Additional Labor charges.

13.2.1 Basic Time, Overtime, and Premium Time

Basic time is that Telephone Company effort during normally scheduled working hours. Overtime is that Telephone Company effort outside of normally scheduled working hours on a scheduled work day. Premium time is that Telephone Company installation or repair effort performed outside of a scheduled work day.

13.2.2 Standby

Standby includes all time in excess of one-half (1/2) hour during which Telephone Company personnel standby to make installation acceptance tests or cooperative tests with a customer to verify facility repair on a given service. Standby service is subject to basic time, overtime, and premium time charges.

13.2.3 Testing and Maintenance with Other Telephone Companies

Additional testing, maintenance or repair of facilities which connect other telephone companies is that which is in addition to the normal effort required to test, maintain or repair facilities provided solely by the Telephone Company.

13.2.4 Other Labor

Other labor is that additional labor not included in Sections 13.2.1 through 13.2.3, preceding, and labor incurred to accommodate a specific customer request that involves only labor which is not covered by any other section of this tariff.

Issued: June 15, 2012

Effective: June 19, 2012

Amanda Molina Manager of Revenue Requirements 505 Plaza Circle, Suite 200 Orange Park, FL 32073

13. Additional Engineering, Additional Labor, and Miscellaneous Services (Cont'd)

13.3 <u>Miscellaneous Services</u>

13.3.1 <u>Testing Services</u>

Testing Services offered under this section of the tariff are optional and subject to rates and charges as set forth in Section 17.4.4, following. A call-out of a Telephone Company employee at a time not consecutive with the employee's scheduled work period is subject to a minimum charge of four hours. Other testing services, as described in Sections 6.2.4 and 7.1.7, preceding, are provided by the Telephone Company in association with Access Services and are furnished at no additional charge.

Testing Services are normally provided by Telephone Company personnel at Telephone Company locations; however, provisions are made in (B)(2), following, for a customer to request Telephone Company personnel to perform Testing Services at the customer designated premises.

The offering of Testing Services under this section of the tariff is made subject to the availability of the necessary qualified personnel and test equipment at the various test locations mentioned in (A) and (B), following.

(A) <u>Switched Access Service</u>

Testing Services for Switched Access are comprised of (a) tests which are performed during the installation of a Switched Access Service (i.e., Acceptance Tests), (b) tests which are performed after customer acceptance of such access services and which are without charge (i.e., routine testing), and (c) additional tests which are performed during or after customer acceptance of such access services and for which additional charges apply (i.e., Additional Cooperative Acceptance Tests and in-service tests).

Routine tests are those tests performed by the Telephone Company on a regular basis, as set forth in Section 6.2.4, preceding, which are required to maintain Switched Access Service. Additional in-service tests may be done on an automatic basis (i.e., no Telephone Company or customer technicians involved), or on a manual basis (i.e., Telephone Company technician(s) involved at Telephone Company office(s) and Telephone Company or customer technicians) involved at Telephone Company office(s) and Telephone Company or customer technician(s) involved at the customer designated premises).

Issued: June 15, 2012

Effective: June 19, 2012

Amanda Molina Manager of Revenue Requirements 505 Plaza Circle, Suite 200 Orange Park, FL 32073

13. Additional Engineering, Additional Labor, and Miscellaneous Services (Cont'd)

- 13.3 <u>Miscellaneous Services</u> (Cont'd)
 - 13.3.1 Testing Services (Cont'd)
 - (A) <u>Switched Access Service (Cont'd)</u>

Testing services are ordered to the Dial Tone Office for FGA, to the access tandem or end office for FGB (wherever the FGB service is ordered) and to the end office for FGC and FGD. Testing services for Directory Assistance Service not routed through an access tandem is ordered to a Directory Assistance Location for each NPA.

(1) Additional Cooperative Acceptance Testing

Additional Cooperative Acceptance Testing of Switched Access Service involves the Telephone Company provision of a technician at its office(s) and the customer provision of a technician at its premises, with suitable test equipment to perform the required tests.

Additional Cooperative Acceptance Tests may, for example, consist of the following tests:

- Impulse Noise
- Phase Jitter
- Signal to C-Notched Noise Ratio
- Intermodulation (Nonlinear) Distortion
- Frequency Shift (Offset)
- Envelope Delay Distortion
- Dial Pulse Percent Break

The rates for Additional Cooperative Acceptance Testing are as set forth in Section 17.4.4(A), following.

Issued: June 15, 2012

Effective: June 19, 2012

Amanda Molina Manager of Revenue Requirements 505 Plaza Circle, Suite 200 Orange Park, FL 32073

13. Additional Engineering, Additional Labor, and Miscellaneous Services (Cont'd)

- 13.3 Miscellaneous Services (Cont'd)
 - 13.3.1 <u>Testing Services</u> (Cont'd)
 - (A) <u>Switched Access Service (Cont'd)</u>
 - (2) Additional Automatic Testing

Additional Automatic Testing (AAT) of Switched Access Service (FGB, FGC and FGD), is a service where the customer provides remote office test lines and 105 test lines with associated responders or their functional equivalent. The customer may order, at additional charges, Gain-Slope and C-Notched Noise Testing and may order the routine tests (1004 Hz loss, C-Message Noise and Balance) on an as needed or more than routine schedule.

The Telephone Company will provide an AAT report that lists the test results for each trunk tested. Trunk test failures requiring customer participation for trouble resolution will be provided to the customer on an as-occurs basis.

The Additional Tests (i.e., Gain-Slope, C-notched Noise, 1004 Hz loss, C-Message Noise and Balance) may be ordered by the customer at additional charges, 60 days prior to the start of the customer prescribed schedule.

The rates for Additional Automatic Tests are as set forth in Section 17.4.4(B), following.

(3) Additional Manual Testing

Additional Manual Testing (AMT) of Switched Access Services (FGA, FGB, FGC and FGD and Directory Access Service not routed through an access tandem), is a service where the Telephone Company provides a technician at its office(s) and the Telephone Company or customer provides a technician at the customer designated premises, with suitable test equipment to perform the required tests. Such additional tests will normally consist of Gain-Slope and C-Notched Noise testing. However, the Telephone Company will conduct any additional tests which the customer may request.

Issued: June 15, 2012

Effective: June 19, 2012

Amanda Molina Manager of Revenue Requirements 505 Plaza Circle, Suite 200 Orange Park, FL 32073

13. Additional Engineering, Additional Labor, and Miscellaneous Services (Cont'd)

- 13.3 <u>Miscellaneous Services</u> (Cont'd)
 - 13.3.1 Testing Services (Cont'd)
 - (A) Switched Access Service (Cont'd)
 - (3) Additional Manual Testing (Cont'd)

The Telephone Company will provide an AMT report listing the test results for each trunk tested. Trunk test failures requiring customer participation for trouble resolution will be provided to the customer on a per occurrence basis.

The Additional Manual Tests may be ordered by the customer at additional charges, 60 days prior to the start of the testing schedule as mutually agreed to by the customer and the Telephone Company.

The rates for Additional Manual Testing are as set forth in Section 17.4.4(E), following.

- (4) <u>Obligations of the Customer</u>
 - (a) The customer shall provide the Remote Office Test Line priming data to the Telephone Company, as appropriate, to support routine testing as set forth in Section 6.2.4(B), preceding, or Additional Automatic Testing as set forth in Section 13.3.1(A)(2), preceding.
 - (b) The customer shall make the facilities to be tested available to the Telephone Company at times mutually agreed upon.

Issued: June 15, 2012

Effective: June 19, 2012

Amanda Molina Manager of Revenue Requirements 505 Plaza Circle, Suite 200 Orange Park, FL 32073

13. Additional Engineering, Additional Labor, and Miscellaneous Services (Cont'd)

- 13.3 Miscellaneous Services (Cont'd)
 - 13.3.1 <u>Testing Services</u> (Cont'd)
 - (B) Special Access Service

The Telephone Company will provide assistance in performing specific tests requested by the customer.

(1) Additional Cooperative Acceptance Testing

When a customer provides a technician at its premises or at an end user's premises, with suitable test equipment to perform the requested tests, the Telephone Company will provide a technician at its office for the purpose of conducting Additional Cooperative Acceptance Testing on Voice Grade Services. At the customer's request, the Telephone Company will provide a technician at the customer's premises or at the end user's premises. These tests may, for example, consist of the following:

- Attenuation Distortion (i.e., frequency response)
- Intermodulation Distortion (i.e., a harmonic distortion)
- Phase Jitter
- Impulse Noise
- Envelope Delay Distortion
- Echo Control
- Frequency Shift

The rates for Additional Cooperative Acceptance Testing are as set forth in Section 17.4.4(D), following.

Issued: June 15, 2012

Effective: June 19, 2012

Amanda Molina Manager of Revenue Requirements 505 Plaza Circle, Suite 200 Orange Park, FL 32073

13. Additional Engineering, Additional Labor, and Miscellaneous Services (Cont'd)

- 13.3 Miscellaneous Services (Cont'd)
 - 13.3.1 <u>Testing Services</u> (Cont'd)
 - (B) <u>Special Access Service</u> (Cont'd)
 - (2) Additional Manual Testing

The Telephone Company will provide a technician at its premises, and the Telephone Company or customer will provide a technician at the customer's designated premises with suitable test equipment to perform the requested tests.

The rates for Additional Manual Testing are as set forth in Section 17.4.4(E), following.

(3) Obligation of the Customer

When the customer subscribes to Testing Service as set forth in this section, the customer shall make the facilities to be tested available to the Telephone Company at times mutually agreed upon.

13.3.2 Maintenance of Service

- (A) When a customer reports a trouble to the Telephone Company for clearance and no trouble is found in the Telephone Company's facilities, the customer shall be responsible for payment of a Maintenance of Service Charge as set forth in Section 17.4.4(F), following, for the period of time from when Telephone Company personnel are dispatched, at the request of the customer, to the customer designated premises, to when the work is completed. Failure of Telephone Company personnel to find trouble in Telephone Company facilities will result in no charge if the trouble is actually in those facilities, but not discovered at the time.
- (B) The customer shall be responsible for payment of a Maintenance of Service Charge when the Telephone Company dispatches personnel to the customer designated premises, and the trouble is in equipment or communications systems provided by other than the Telephone Company or in detariffed CPE provided by the Telephone Company.

Issued: June 15, 2012

Effective: June 19, 2012

Amanda Molina Manager of Revenue Requirements 505 Plaza Circle, Suite 200 Orange Park, FL 32073

13. Additional Engineering, Additional Labor, and Miscellaneous Services (Cont'd)

- 13.3 <u>Miscellaneous Services</u> (Cont'd)
 - 13.3.2 Maintenance of Service (Cont'd)

In either (A) or (B), preceding, no credit allowance will be applicable for the interruption involved if the Maintenance of Service Charge applies.

13.3.3 Telecommunications Service Priority - TSP

(A) Priority installation and/or restoration of National Security Emergency Preparedness (NSEP) telecommunications services shall be provided in accordance with Part 64.401, Appendix A, of the Federal Communications Commission's Rules and Regulations.

In addition, TSP System service shall be provided in accordance with the guidelines set forth in "Telecommunications Service Priority (TSP) System for National Security Emergency Preparedness (NSEP) Service Vendor Handbook" (NCSH 3-1-2) dated July 9, 1990, and "Telecommunications Service Priority System for National Security Emergency Preparedness Service User Manual" (NCSM 3-1-1).

The TSP System is a service, developed to meet the requirements of the Federal Government, as specified in the Service Vendor's Handbook and Service User's Manual which provides the regulatory, administrative, and operational framework for the priority installation and/or restoration of NSEP telecommunications services. These include both Switched and Special Access Services. The TSP System applies only to NSEP telecommunications services, and requires and authorizes priority action by the Telephone Company providing such services.

For Switched Access Service, the TSP System's applicability is limited to those services which the Telephone Company can discreetly identify for priority provisioning and/or restoration.

Issued: June 15, 2012

Amanda Molina Manager of Revenue Requirements 505 Plaza Circle, Suite 200 Orange Park, FL 32073

TL715 - Access Services Tariff FPSC Scan Verified 7/18/2015 Effective: June 19, 2012

13. Additional Engineering, Additional Labor, and Miscellaneous Services (Cont'd)

- 13.3 <u>Miscellaneous Services</u> (Cont'd)
 - 13.3.3 <u>Telecommunications Service Priority TSP</u> (Cont'd)
 - (B) A Telecommunications Service Priority charge applies as set forth in Section 17.4.4(G), following, when a request to provide or change a Telecommunications Service Priority is received subsequent to the issuance of an Access Order to install the service. Additionally, a Miscellaneous Service Order Charge as set forth in Section 17.4.1(D), following, will apply to Telecommunications Service Priority requests that are ordered subsequent to the initial installation of the associated access service.

A Telecommunications Service Priority charge does not apply when a Telecommunications Service Priority is discontinued or when ordered coincident with an Access Order to install or change service.

In addition, Additional Labor rates as set forth in Section 17.4.3, following, may be applicable when provisioning or restoring Switched or Special Access Services with Telecommunications Service Priority.

When the customer requests an audit or a reconciliation of the Telephone Company's Telecommunications Service Priority records, a Miscellaneous Service Order Charge as set forth in Section 17.4.1(D), following, and Additional Labor rates as set forth in Section 17.4.3, following, are applicable.

13.3.4 Miscellaneous Equipment

(A) Controller Arrangement

This arrangement enables the customer to control up to 48 transfer functions at a Telephone Company central office via a remote keyboard terminal capable of either 300 or 1,200 bps operation. Included, as part of the Controller Arrangement, is a dial-up data station located at the Telephone Company central office to provide access to the Controller Arrangement. This dial-up data station consists of a 212A DATAPHONE data set and an appropriate Telephone Company provided channel.

The Controller Arrangement must be located in the same Telephone Company central office as the transfer functions which it controls.

Issued: June 15, 2012

Effective: June 19, 2012

Amanda Molina Manager of Revenue Requirements 505 Plaza Circle, Suite 200 Orange Park, FL 32073

13. Additional Engineering, Additional Labor, and Miscellaneous Services (Cont'd)

- 13.3 <u>Miscellaneous Services</u> (Cont'd)
 - 13.3.4 Miscellaneous Equipment (Cont'd)
 - (A) <u>Controller Arrangement</u> (Cont'd)

Charges for the Controller Arrangement are set forth in Section 17.4.4(H), following.

13.4 Presubscription

- (A) Presubscription is the process by which end user customers may select and designate to the Telephone Company an Interexchange Carrier (IC) to access, without an access code, for interLATA and intraLATA calls. These ICs are referred to as the end user's presubscribed interexchange carriers (PICs), one presubscribed IC for interLATA calling (PIC) and one presubscribed IC for intraLATA calling (LPIC), which can be the same or a different IC.
- (B) Reserved for Future Use
- (C) Reserved for Future Use
- (D) Reserved for Future Use
- (E) Reserved for Future Use
- (F) New end users will be asked to select a PIC and LPIC, or designate that they do not want to presubscribe to any IC (No-PIC), at the time they place an order with the Telephone Company for Telephone Exchange Service. They may select either of the following options. There will be no charge for this initial selection.
 - indicate a PIC and LPIC or No-PIC for all of its lines;
 - indicate a different PIC and LPIC or No-PIC for each of its lines.

Only one PIC and LPIC or No-PIC may be selected for each individual line, or lines terminating in the same hunt group. End users that select No-PIC must arrange this designation by directly notifying the Telephone Company's business office. This choice will require the end user to dial an access code (101XXXX) for all interLATA and intraLATA toll calls. Subsequent to the installation of Telephone Exchange Service and after the end user's initial selection of a PIC and LPIC or No-PIC, for any change in selection, nonrecurring charges, as set forth in Section 13.4(J), following, apply.

Issued: June 15, 2012

Effective: June 19, 2012

ACCESS SERVICE

13. Additional Engineering, Additional Labor, and Miscellaneous Services (Cont'd)

- 13.4 <u>Presubscription</u> (Cont'd)
 - (G) If the new end user fails to make a PIC and LPIC or No-PIC selection prior to the date of installation of Telephone Exchange Service, the Telephone Company will default the customer's line(s) to No-PIC, which will require the end user to dial an access code (101XXXX) for all interLATA and intraLATA toll calls. The end user will be allowed a six month period from the installation of their service to select a PIC and LPIC one time at no charge.

After six months from the installation of Telephone Exchange Service with no initial selection or anytime after an initial selection, nonrecurring charges, as set forth in Section 13.4(J), following, apply.

- (H) If an IC elects to discontinue its FGD Service offering, the IC will notify the Telephone Company of the cancellation. The IC will also notify all end users which selected them that they are canceling their service and that the end user should contact the Telephone Company to select a new PIC and/or LPIC. The IC will also inform the end user that it will pay the PIC Change Charges. The canceling IC will then be billed by the Telephone Company the nonrecurring charges set forth in Section 13.4(J), following, for each end user's PIC and/or LPIC change, from the canceling IC, for a period of two years from the discontinuance of FGD service.
- (I) If an IC elects to change or discontinue use of a Carrier Identification Code (CIC) for any reasons other than those set forth in (H) above, the IC will identify to the Telephone Company any affected end users and advise the Telephone Company of the new CIC to be assigned to these end users. If the CIC change involves a change of carrier for any end users, the IC will notify the affected end users of the change. The Telephone Company will change the PIC and/or LPIC of each end user identified by the IC to the new CIC and bill the IC the nonrecurring charges set forth in Section 13.4(J), following, for each end user line or trunk that is changed.

Issued: June 15, 2012

Effective: June 19, 2012

Amanda Molina Manager of Revenue Requirements 505 Plaza Circle, Suite 200 Orange Park, FL 32073

13. Additional Engineering, Additional Labor, and Miscellaneous Services (Cont'd)

- 13.4 <u>Presubscription</u> (Cont'd)
 - (J) As specified above, nonrecurring charges will apply for subsequent changes to the end user's selection of a PIC and/or LPIC, including the establishment or removal of a PIC and/or LPIC or No-PIC selection. The non-recurring charges apply as follows:
 - A nonrecurring charge, as set forth in Section 17.4.4(I), following, applies when a PIC change request or an LPIC change request or is submitted to the Telephone Company.

13.5 Unauthorized PIC and/or LPIC Change

For purposes of this section, a subscriber is defined as:

- The party identified in the account records of the Telephone Company as responsible for payment of the telephone bill, or
- Any adult person authorized by such party to change telecommunications services or to charge service to the account, or
- Any person contractually or otherwise lawfully authorized to represent such party.

If an IC requests a PIC change on behalf of a subscriber and the subscriber subsequently denies requesting the change, the Telephone Company will:

- Notify both carriers involved in the unauthorized change allegation made by the subscriber. This notification must include the identity of both carriers.
- Direct the subscriber to the appropriate state regulatory agency or the Federal Communications Commission to file a complaint.

An unauthorized PIC change charge as set forth in Section 17.4.4 following shall apply.

Issued: June 15, 2012

Amanda Molina Manager of Revenue Requirements 505 Plaza Circle, Suite 200 Orange Park, FL 32073 Effective: June 19, 2012

13. Additional Engineering, Additional Labor, and Miscellaneous Services (Cont'd)

- 13.5 Unauthorized PIC and/or LPIC Change (Cont'd)
 - Inform the subscriber that if he or she has not already paid charges to the unauthorized carrier, he or she is not required to pay for any charges incurred for the first 30 days after the unauthorized change.

13.6 Blocking Service

The Telephone Company will provide Blocking Service to customers who obtain local exchange service from the Telephone Company under its general or local exchange tariffs and to customers who obtain Feature Group A Switched Access Service under this tariff. This service is only provided at appropriately equipped Telephone Company end offices. Those offices providing Blocking Service are identified in National Exchange Carrier Association, Inc. Tariff F.C.C. NO. 4.

On each line or trunk for which Blocking Service is ordered, the Telephone Company will block all direct dialed intrastate calls. When capable, the Telephone Company will route the blocked calls to a recorded message.

A Blocking Service charge as set forth in 17.2.(D) following is applicable for each new or existing exchange line or trunk or Feature Group A Switched Access line to which Blocking service is added or removed. This charge does not apply when blocking is removed from an exchange line or trunk or Feature Group A Switched Access line at the same time that it is disconnected.

A Miscellaneous Service Order Charge as set forth in 17.4.1(D) will apply to orders adding or removing Blocking Service that are placed subsequent to the initial installation of the associated exchange line(s) or trunk(s) or Feature Group A Switched Access line(s). This charge does not apply when blocking is removed from an exchange line or trunk or Feature Group A Switched Access line at the same time that it is disconnected.

13.7 Billing Name and Address Service

General Description

(A) Billing Name and Address (BNA) Service is the provision by the Telephone Company to an intrastate service provider who is a customer of the Telephone Company of the complete billing name, address, city or town, state and zip code for a telephone number or calling card account number assigned by the Telephone Company. An intrastate service provider is defined as an interexchange carrier provider or any other provider of intrastate telecommunications services.

Issued: June 15, 2012

Effective: June 19, 2012

- 13. Additional Engineering, Additional Labor, and Miscellaneous Services (Cont'd)
 - 13.7 Billing Name and Address Service (Cont'd)
 - (A) General Description
 - (1) BNA Service is provided only for the purposes of allowing customers to bill their end users for telephone services provided by the customer, order entry and customer service information, fraud prevention identification of end users who have moved to a new address, and information associated with Local Exchange Carrier (LEC) calling card calls, collect and third party calls.
 - (2) BNA information may not be resold or used for any other purpose including, but not limited to, marketing or merchandising activities.
 - (3) BNA information associated with listed/published telephone numbers will be provided. Request for BNA information associated with nonpublished and unlisted telephone numbers will be provided, unless the subscriber to a nonpublished or unlisted telephone number has affirmatively requested that its BNA not be disclosed.

(B) Undertaking of the Telephone Company

- (1) A standard format for the receipt of BNA requests and the provision of BNA information will be established by the Telephone Company.
- (2) Standard response to BNA requests will be by First Class Mail. Standard format will be on paper. Optional Magnetic Tape formatting will be offered where available.
- (3) Where facilities are available, the customer may request an optional specialized output format required to meet a specific customer need.
- (4) The Telephone Company will make every effort to provide accurate and complete BNA data. The Telephone Company makes no warranties, expressed or implied, as to the accuracy or completeness of this information.

Issued: June 15, 2012

Amanda Molina Manager of Revenue Requirements 505 Plaza Circle, Suite 200 Orange Park, FL 32073 Effective: June 19, 2012

13. Additional Engineering, Additional Labor, and Miscellaneous Services (Cont'd)

- 13.7 Billing Name and Address Service (Cont'd)
 - (B) <u>Undertaking of the Telephone Company</u> (Cont'd)
 - (5) The Telephone Company will not disclose BNA information to parties other than intrastate service providers and their authorized billing agents as defined in 13.7. BNA disclosure is limited to those purposes as defined 13.7(A)(1) preceding.
 - (6) The Telephone Company reserves the right to request from an intrastate service provider who has placed an order for BNA service, the source date upon which the interexchange carrier has based the order. This request is made to ensure that the BNA information is to be used only for purposes as described in 13.7.1(A) preceding. The Telephone Company will not process the order until such time as the intrastate service provider supplies the requested data.
 - (C) Obligations of the Customer
 - (1) The customer shall order BNA service on a separate BNA Order. The order must identify both the customer's authorized representative and the address to which the information is to be sent.
 - (2) The customer shall treat all BNA information as confidential. The customer shall ensure that BNA information is used only for the purpose as described in 13.7(A)(1) preceding.
 - (3) The customer shall not publicize or represent to others that the Telephone Company jointly participates with the customer in the development of the customer's end user records its assembles through the use of BNA Service.
 - (4) Upon request, the customer will provide to the Telephone Company the source data upon which the customer has based an order for BNA service. The Telephone Company will not process the order until such time as the customer provided the requested data.

Issued: June 15, 2012

Effective: June 19, 2012

ACCESS SERVICE

14. Exceptions to Access Service Offerings

The services offered under the provisions of this tariff are subject to availability as set forth in Section 2.1.4, preceding. In addition, the following exceptions apply:

- Reserved for future use.

Issued: June 15, 2012

Effective: June 19, 2012

Amanda Molina Manager of Revenue Requirements 505 Plaza Circle, Suite 200 Orange Park, FL 32073

15. Access Service Interfaces and Transmission Specifications

Section 15.1 contains Switched Access Options (which are comprised of Interface Groups, Supervisory Signaling, Entry Switch Receive Level, and Local Transport Termination) and Transmission Specifications. Section 15.2 describes Special Access Service Network Channel (NC) codes and Network Channel Interface (NCI) codes. Section 15.3 contains Interface Group, Premises Interface Code and Standard Transmission Specifications applicable to Directory Access Service.

15.1 Switched Access Service

Ten Interface Groups are provided for terminating the Local Transport Entrance Facility at the customer's designated premises. Each Interface Group provides a specified premises interface (e.g., two-wire, four-wire, DS1, etc.). Where transmission facilities permit, and at the option of the customer, the Entrance Facility may be provided with optional features as set forth in Section 15.1.1, following.

As a result of the customer's access order and the type of Telephone Company transport facilities serving the customer designated premises, the need for signaling conversions or two-wire to four-wire conversions, or the need to terminate digital or high frequency facilities in channel bank equipment may require that Telephone Company equipment be placed at the customer designated premises. For example, if a voice frequency interface is ordered by the customer and the Telephone Company facilities serving the customer designated premises are digital, then Telephone Company channel bank equipment must be placed at the customer designated premises in order to provide the voice frequency interface ordered by the customer.

15.1.1 Local Transport Interface Groups

Interface Groups are combinations of technical parameters which describe the Telephone Company handoff at the point of termination at the customer designated premises. The technical specifications concerning the available interface groups are set forth in (A) through (D), following.

Interface Group 1 is provided with Type C Transmission Specifications, as set forth in Section 15.1.2(G), following, and Interface Groups 2 through 10 are provided with Type A or B Transmission Specifications, as set forth respectively in Section 15.1.2(E) and (F), following, depending on the Feature Group and whether the Access Service is routed directly or through an access tandem. All Interface Groups are provided with Data Transmission Parameters.

Only certain premises interfaces are available at the customer designated premises. The premises interfaces associated with the Interface Groups may vary among Feature Groups.

Issued: June 15, 2012

Effective: June 19, 2012

ACCESS SERVICE

15. Access Service Interfaces and Transmission Specifications (Cont'd)

15.1 Switched Access Service (Cont'd)

15.1.1 Local Transport Interface Groups (Cont'd)

(A) Interface Group 1

Interface Group 1, except as set forth in the following, provides two-wire voice frequency transmission at the point of termination at the customer designated premises. The interface is capable of transmission of voice and associated telephone signals within the frequency bandwidth of approximately 300 to 3000 Hz.

Interface Group 1 is not provided in association with FGC and FGD when the first point of switching is an access tandem. In addition, Interface Group 1 is not provided in association with FGB, FGC or FGD when the first point of switching provides only four-wire terminations.

The transmission path between the point of termination at the customer designated premises and the customer's serving wire center may be comprised of any form or configuration of plant capable of and typically used in the telecommunications industry for the transmission of voice and associated telephone signals within the frequency bandwidth of 300 to 3000 Hz.

The interface is provided with loop supervisory signaling. When the interface is associated with FGA, such signaling will be loop start or ground start signaling. When the interface is associated with FGB, FGC or FGD, such signaling, except for two-way calling which is E&M signaling, will be reverse battery signaling.

(B) Interface Group 2

Interface Group 2 provides four-wire voice frequency transmission at the point of termination at the customer designated premises. The interface is capable of transmission of voice and associated telephone signals within the frequency bandwidth of approximately 300 to 3000 Hz.

The transmission path between the point of termination at the customer designated premises and the customer's serving wire center may be comprised of any form or configuration of plant capable of and typically used in the telecommunications industry for the transmission of voice and associated telephone signals within the frequency bandwidth of approximately 300 to 3000 Hz.

Issued: June 15, 2012

Effective: June 19, 2012

ACCESS SERVICE

15. Access Service Interfaces and Transmission Specifications (Cont'd)

- 15.1 Switched Access Service (Cont'd)
 - 15.1.1 Local Transport Interface Groups (Cont'd)
 - (B) Interface Group 2 (Cont'd)

The interface is provided with loop supervisory signaling. When the interface is associated with FGA, such signaling will be loop start or ground start signaling. When the interface is associated with FGB, FGC or FGD, such signaling, except for two-way calling which is E&M signaling, will be reverse battery signaling.

(C) Interface Groups 3 through 5

Interface Groups 3 through 5 provide analog transmission at the point of termination at the customer designated premises. The various interfaces are capable of transmitting electrical signals at the frequencies illustrated following, with the capability to channelize voice frequency transmission paths. Certain frequencies within the bandwidth of the Interface Groups are reserved for Telephone Company use, (e.g., pilot and carrier group alarm tones). Before the first point of switching, the Telephone Company will provide multiplex equipment to derive the transmission paths of frequency bandwidth of approximately 300 to 3000 Hz.

The interfaces are provided with individual transmission path SF supervisory signaling.

Interface	Transmission	Analog	Maximum No. of
Group	Frequency	Hierarchy	Channelized Voice
<u>No.</u>	Bandwidth	Level	<u>Freq. Trans. Paths</u>
3	60 - 108 kHz	Group	12
4	312 - 552 kHz	Supergroup	60
5	564 - 3,084 kHz	Mastergroup	600

Issued: June 15, 2012

Effective: June 19, 2012

ACCESS SERVICE

15. Access Service Interfaces and Transmission Specifications (Cont'd)

15.1 Switched Access Service (Cont'd)

15.1.1 Local Transport Interface Groups (Cont'd)

(D) Interface Groups 6 through 10

Interface Groups 6 through 10 provide digital transmission at the point of termination at the customer designated premises. The various interfaces are capable of transmitting electrical signals at the nominal bit rates illustrated following, with the capability to channelize voice frequency transmission paths. Before the first point of switching, when analog switching utilizing analog terminations is provided, the Telephone Company will provide multiplex and channel bank equipment to derive transmission paths of a frequency bandwidth of approximately 300 to 3000 Hz. When digital switching or analog switching with digital carrier terminations is provided, the Telephone Company will provide digital switching or analog switching with digital carrier terminations is provided, the Telephone Company will provide a DS1 signal(s) in D3/D4 format.

The interfaces are provided with individual transmission path bit stream supervisory signaling.

Interface Group <u>No.</u>	Nominal Bit Rate (Mbps)	Digital Hierarchy Level	Maximum No. of Channelized Voice <u>Freq. Trans. Paths</u>
6	1.544	DS1	24
7	3.152	DS1C	48
8	6.312	DS2	96
9	44.736	DS3	672
10	274.176	DS4	4,032

Issued: June 15, 2012

Effective: June 19, 2012

ACCESS SERVICE

15. Access Service Interfaces and Transmission Specifications (Cont'd)

- 15.1 Switched Access Service (Cont'd)
 - 15.1.1 Local Transport Interface Groups (Cont'd)
 - (E) Local Transport Optional Features

Where transmission facilities permit, the Telephone Company will, at the option of the customer, provide the following features in association with Local Transport. An Access Order Charge as specified in Section 17.4.1(A), following, is applicable on a per order basis when nonchargeable optional features are added subsequent to the installation of service (with the exception of the addition of 64 Clear Channel Capability to an existing service).

When the 64 Clear Channel Capability optional feature is installed on an existing facility, the addition will be treated as a discontinuance and start of new service and all associated nonrecurring charges will apply.

Customer Specified Entry Switch Receive Level

Customer Specified Entry Switch Receive Level allows the customer to specify the receive transmission level at the first point of switching. The range of transmission levels which may be specified is described in Technical Reference GR-334-CORE. This feature is available with Interface Groups 2 through 10 for FGA and FGB.

- Customer Specification of Local Transport Termination

Customer Specification of Local Transport Termination allows the customer to specify, for FGB routed directly to an end office or access tandem, a four-wire termination of the Local Transport at the first point of switching in lieu of a Telephone Company selected two-wire termination. This option is available only when the FGB arrangement is provided with Type B Transmission Specifications.

Supervisory Signaling

Supervisory Signaling allows the customer to order an optional supervisory signaling arrangement for each transmission path provided where the transmission parameters permit, and where signaling conversion is required by the customer to meet its signaling capability.

Issued: June 15, 2012

Effective: June 19, 2012

Amanda Molina Manager of Revenue Requirements 505 Plaza Circle, Suite 200 Orange Park, FL 32073

ACCESS SERVICE

15. Access Service Interfaces and Transmission Specifications (Cont'd)

- 15.1 Switched Access Service (Cont'd)
 - 15.1.1 Local Transport Interface Groups (Cont'd)
 - (E) Local Transport Optional Features (Cont'd)
 - <u>64 Clear Channel Capability</u>

64 Clear Channel Capability allows the customer to transport voice or data signals over a 64 Kbps channel with no constraints on the quantity or sequence of ones and zero bits. This option employs the Bipolar 8 Zero Suppression (B8ZS) technique to permit customers to use the full 64 Kbps bandwidth of a DS0 channel. It is only available in suitably equipped electronic end offices as identified in National Exchange Carrier Association, Inc. Tariff F.C.C. No. 4. 64 Clear Channel Capability, as described in Technical Reference GR-334-CORE, is available with Interface Groups 6 and 9 for FGC and FGD with Signaling System 7 (SS7) signaling.

The Interface Groups described in (A) through (D), preceding, represent industry standard arrangements. Where transmission parameters permit, the customer may select the following optional signaling arrangements in place of the signaling arrangements standardly associated with the Interface Groups.

• For Interface Groups 1 and 2 associated with FGB, FGC or FGD:

DX Supervisory Signaling, E&M Type I Supervisory Signaling, E&M Type II Supervisory Signaling, or E&M Type III Supervisory Signaling.

- For Interface Group 2 associated with FGB, FGC or FGD and in addition to the preceding:

SF Supervisory Signaling, or Tandem Supervisory Signaling.

- For Interface Groups 3 through 5:

Optional Supervisory Signaling Not Available.

Issued: June 15, 2012

Effective: June 19, 2012

Amanda Molina Manager of Revenue Requirements 505 Plaza Circle, Suite 200 Orange Park, FL 32073

ACCESS SERVICE

15. Access Service Interfaces and Transmission Specifications (Cont'd)

- 15.1 Switched Access Service (Cont'd)
 - 15.1.1 Local Transport Interface Groups (Cont'd)
 - (E) <u>Local Transport Optional Features</u> (Cont'd)
 - For Interface Groups 6 through 10

These Interface Groups may, at the option of the customer, be provided with individual transmission path SF supervisory signaling where such signaling is available in Telephone Company central offices. Generally, such signaling is available only where the first point of switching provides an analog (i.e., non digital) interface to the transport termination.

These optional Supervisory Signaling arrangements are not available in combination with the SS7 optional feature as described in Section 6.8.2(C)(2), preceding.

Additionally, in (F), following, there is a matrix of available Premises Interface Codes as a function of Interface Group, Telephone Company Switch Supervisory Signaling and Feature Group.

(F) Available Premises Interface Codes

Following is a matrix showing premises interface codes which are available for each Interface Group. Their availability is a function of the Telephone Company switch supervisory signaling and Feature Group. For explanations of these codes, see the Parameter Codes and Options as set forth in Section 15.2.2(A), following.

Issued: June 15, 2012

Effective: June 19, 2012

Amanda Molina Manager of Revenue Requirements 505 Plaza Circle, Suite 200 Orange Park, FL 32073

ACCESS SERVICE

15. Access Service Interfaces and Transmission Specifications (Cont'd)

15.1 Switched Access Service (Cont'd)

15.1.1 Local Transport Interface Groups (Cont'd)

(F) Available Premises Interface Codes (Cont'd)

Interface <u>Group</u>	Telephone Co. Switch Supervisory <u>Signaling</u>	Premises Interface <u>Code</u>	Feature Group A B C D
1	LO LO GO GO LO, GO LO, GO LO, GO LO, GO LO, GO RV, EA, EB, EC RV, EA, EB, EC RV RV RV SS7	2LS2 2LS3 2GS2 2GS3 2DX3 4EA3-E 4EA3-M 6EB3-E 6EB3-M 2DX3 4EA3-E 4EA3-M 6EB3-E 6EB3-M 6EC3 2RV3-O 2RV3-O 2RV3-T 2NO2	X X X X X X X X X X X X X X X X X X X
2	LO, GO LO, GO LO LO LO GO GO GO LO, GO LO, GO LO, GO LO, GO LO, GO	4SF2 4SF3 4LS2 4LS3 6LS2 4GS2 4GS3 6GS2 4DX2 4DX3 6EA2-E 6EA2-M 8EB2-E	X X X X X X X X X X X X X X X X X

Issued: June 15, 2012

Effective: June 19, 2012

Amanda Molina Manager of Revenue Requirements 505 Plaza Circle, Suite 200 Orange Park, FL 32073

ACCESS SERVICE

15. Access Service Interfaces and Transmission Specifications (Cont'd)

- 15.1 Switched Access Service (Cont'd)
 - 15.1.1 Local Transport Interface Groups (Cont'd)

(F) <u>Available Premises Interface Codes</u> (Cont'd)

Telephon Co. Swite Interface Supervise <u>Group</u> Signaling LO, GO LO, GO	ch Premises bry Interface	Feature Group <u>A B C D</u> X X
--	------------------------------	---

Issued: June 15, 2012

Effective: June 19, 2012

Amanda Molina Manager of Revenue Requirements 505 Plaza Circle, Suite 200 Orange Park, FL 32073

15. Access Service Interfaces and Transmission Specifications (Cont'd)

15.1 Switched Access Service (Cont'd)

15.1.1 Local Transport Interface Groups (Cont'd)

(F) <u>Available Premises Interface Codes</u> (Cont'd)

Interface <u>Group</u>	Telephone Co. Switch Supervisory <u>Signaling</u>	Premises Interface <u>Code</u>	Feat A			•
2 (Cont'd)	RV, EA, EB, EC	4SF2		Х	Х	X
	RV, EA, EB, EC	4SF3		Х		
	RV, EA, EB, EC	4DX2		X	Х	Х
	RV, EA, EB, EC	4DX3		Х	••	
	RV, EA, EB, EC	6DX2		••	X	
	RV, EA, EB, EC	6EA2-E		X	X	X
	RV, EA, EB, EC	6EA2-M		X	X	X
	RV, EA, EB, EC	8EB2-E		X	X	X
	RV, EA, EB, EC	8EB2-M		Х		X X
	EA, EB, EC	8EC2-M 4RV2-0		х	X X	X
	RV RV	4RV2-T		л	X	X
	RV	4RV3-0		л Х	X	X
	RV	4RV3-T		Х	X	X
	SS7	4NO2		Λ	X	X
	557	41102			Λ	Λ
3	LO, GO	4AH5-B	Х			
-	RV, EA, EB, EC	4AH5-B		Х	Х	Х
	SS7	4AH5-B			Х	Х
4	LO, GO	4AH6-C	Х			
	RV, EA, EB, EC	4AH6-C		Х	Х	Х
	SS7	4AH6-C			Х	Х
5	LO, GO	4AH6-D	Х			
2	RV, EA, EB, EC	4AH6-D		Х	Х	х
	SS7	4AH6-D			x	x

Issued: June 15, 2012

Effective: June 19, 2012

Amanda Molina Manager of Revenue Requirements 505 Plaza Circle, Suite 200 Orange Park, FL 32073

TL715 - Access Services Tariff FPSC Scan Verified 7/18/2015

.

ACCESS SERVICE

15. Access Service Interfaces and Transmission Specifications (Cont'd)

15.1 Switched Access Service (Cont'd)

15.1.1 Local Transport Interface Groups (Cont'd)

(F) <u>Available Premises Interface Codes</u> (Cont'd)

Interface <u>Group</u>	Telephone Co. Switch Supervisory <u>Signaling</u>	Premises Interface <u>Code</u>	Feature Group <u>A B C D</u>
6	LO, GO LO, GO RV, EA, EB, EC RV, EA, EB, EC SS7	4DS9-15 4DS9-15L 4DS9-15 4DS9-15L 4DS9-15	X X X X X X X X X X X X
7	LO, GO LO, GO RV, EA, EB, EC RV, EA, EB, EC SS7	4DS9-31 4DS9-31L 4DS9-31 4DS9-31L 4DS9-31	X X X X X X X X X X X X X
8	LO, GO LO, GO RV, EA, EB, EC RV, EA, EB, EC SS7	4DS0-63 4DS0-63L 4DS0-63 4DS0-63L 4DS0-63	X X X X X X X X X X X X
9	LO, GO LO, GO RV, EA, EB, EC RV, EA, EB, EC SS7	4DS6-44 4DS6-44L 4DS6-44 4DS6-44L 4DS6-44	X X X X X X X X X X X X
10	LO, GO LO, GO RV, EA, EB, EC RV, EA, EB, EC SS7	4DS6-27 4DS6-27L 4DS6-27 4DS6-27L 4DS6-27L	X X X X X X X X X X X X X

Issued: June 15, 2012

Effective: June 19, 2012

Amanda Molina Manager of Revenue Requirements 505 Plaza Circle, Suite 200 Orange Park, FL 32073

15. Access Service Interfaces and Transmission Specifications (Cont'd)

15.1 Switched Access Service (Cont'd)

15.1.2 Standard Transmission Specifications

Descriptions of the transmission specifications available with each Feature Group as a function of the Interface Group selected by the customer, are set forth in (A) through (D), following. Descriptions of each of these Standard Transmission Specifications and the two Data Transmission Parameters mentioned are set forth respectively in (E) through (G) and Section 15.1.3(A) and (B), following:

(A) <u>Feature Group A</u>

FGA is provided with either Type B or Type C Transmission Specifications. The specifications for the associated parameters are guaranteed to the first point of switching. Type C Transmission Specifications are provided with Interface Group 1 and Type B is provided with Interface Groups 2 through 10. Type DB Data Transmission Parameters are provided with FGA to the first point of switching.

(B) Feature Group B

FGB is provided with either Type B or Type C Transmission Specifications. The specifications for the associated parameters are guaranteed to the end office when routed directly or to the first point of switching when routed via an access tandem. Type C Transmission Specifications are provided with Interface Group 1 and Type B is provided with Interface Groups 2 through 10. Type DB Data Transmission Parameters are provided with FGB to the first point of switching.

(C) <u>Feature Group C</u>

FGC is provided with either Type B or Type C Transmission Specifications as follows:

- When routed directly to the end office, either Type B or Type C is provided.
- When routed to an access tandem, only Type B is provided.
- Type B or Type C is provided on the transmission path from the access tandem to the end office.

Issued: June 15, 2012

Effective: June 19, 2012

Amanda Molina Manager of Revenue Requirements 505 Plaza Circle, Suite 200 Orange Park, FL 32073

ACCESS SERVICE

15. Access Service Interfaces and Transmission Specifications (Cont'd)

- 15.1 <u>Switched Access Service</u> (Cont'd)
 - 15.1.2 Standard Transmission Specifications (Cont'd)
 - (C) <u>Feature Group C</u> (Cont'd)

Type C Transmission Specifications are provided with Interface Group 1 when routed directly to an end office. Type B is provided with Interface Groups 2 through 10, whether routed directly to an end office or to an access tandem.

Type DB Data Transmission Parameters are provided with FGC for the transmission path between the customer designated premises and the end office when directly routed to the end office, and between the customer designated premises and the access tandem and between the access tandem and the end office when routed via an access tandem.

(D) Feature Group D

FGD is provided with either Type A, Type B or Type C Transmission Specifications as follows:

- When routed to the end office, either Type B or C is provided.
- When routed to an access tandem, only Type A is provided.
- Type A is provided on the transmission path from the access tandem to the end office.

Type C Transmission Specifications are provided with Interface Group 1. Type A and Type B Transmission Specifications are provided with Interface Groups 2 through 10.

Type DB Data Transmission Parameters are provided with FGD for the transmission path between the customer designated premises and the end office when directly routed to the end office. Type DA Data Transmission Parameters are provided for the transmission path between the customer designated premises and the access tandem and between the access tandem and the end office when routed via an access tandem.

Issued: June 15, 2012

Effective: June 19, 2012

Amanda Molina Manager of Revenue Requirements 505 Plaza Circle, Suite 200 Orange Park, FL 32073

15. <u>Access Service Interfaces and Transmission Specifications</u> (Cont'd)

15.1 Switched Access Service (Cont'd)

15.1.2 <u>Standard Transmission Specifications</u> (Cont'd)

(E) <u>Type A Transmission Specifications</u>

Type A Transmission Specifications is provided with the following parameters:

(1) Loss Deviation

The maximum Loss Deviation of the 1004 Hz loss relative to the Expected Measured Loss (EML) is ± 2.0 dB.

(2) Attenuation Distortion

The maximum Attenuation Distortion in the 404 to 2804 Hz frequency band relative to the loss at 1004 Hz is -1.0 dB to +3.0 dB.

(3) <u>C-Message Noise</u>

The maximum C-Message Noise for the transmission path at the route miles listed is less than or equal to:

Route Miles	<u>C-Message Noise</u>
less than 50	32 dBrnCO
51 to 100	34 dBrnCO
101 to 200	37 dBrnCO
201 to 400	40 dBrnCO
401 to 1000	42 dBrnCO

(4) <u>C-Notch Noise</u>

The maximum C-Notch Noise, utilizing a -16 dBmO holding tone, is less than or equal to 45 dBrnCO.

Issued: June 15, 2012

Amanda Molina Manager of Revenue Requirements 505 Plaza Circle, Suite 200 Orange Park, FL 32073

TL715 - Access Services Tariff FPSC Scan Verified 7/18/2015

15. Access Service Interfaces and Transmission Specifications (Cont'd)

- 15.1 Switched Access Service (Cont'd)
 - 15.1.2 Standard Transmission Specifications (Cont'd)
 - (E) <u>Type A Transmission Specifications</u> (Cont'd)
 - (5) Echo Control

Echo Control, identified as Equal Level Echo Path Loss, and expressed as Echo Return Loss and Singing Return Loss, is dependent on the routing, i.e., whether the service is routed directly from the customer's point of termination (POT) to the end office or via an access tandem. It is equal to or greater than the following:

	inging eturn Loss
dB 14	4 dB
	/A 1 dB
	eturn Loss R dB 14 /A N

(6) <u>Standard Return Loss</u>

Standard Return Loss expressed as Echo Return Loss and Singing Return Loss on two-wire ports of a four-wire point of termination shall be equal to or greater than:

Echo Return Loss	Singing Return Loss
5 dB	2.5 dB

Issued: June 15, 2012

Effective: June 19, 2012

Amanda Molina Manager of Revenue Requirements 505 Plaza Circle, Suite 200 Orange Park, FL 32073

15. Access Service Interfaces and Transmission Specifications (Cont'd)

- 15.1 <u>Switched Access Service</u> (Cont'd)
 - 15.1.2 Standard Transmission Specifications (Cont'd)
 - (F) <u>Type B Transmission Specifications</u>

Type B Transmission Specifications are provided with the following parameters:

(1) Loss Deviation

The maximum Loss Deviation of the 1004 Hz loss relative to the Expected Measured Loss (EML) is ± 2.5 dB.

(2) <u>Attenuation Distortion</u>

The maximum Attenuation Distortion in the 404 to 2804 Hz frequency band relative to loss at 1004 Hz is -2.0 dB to +4.0 dB.

(3) <u>C-Message Noise</u>

The maximum C-Message Noise for the transmission path at the route miles listed is less than or equal to:

	C-Message	C-Message Noise*	
Route Miles	Type B1	Type B2	
less than 50	32 dBrnCO	35 dBrnCO	
51 to 100	33 dBrnCO	37 dBrnCO	
101 to 200	35 dBrnCO	40 dBrnCO	
201 to 400	37 dBrnCO	43 dBrnCO	
401 to 1000	39 dBrnCO	45 dBrnCO	

(4) <u>C-Notch Noise</u>

The maximum C-Notch Noise, utilizing a -16 dBmO holding tone, is less than or equal to 47 dBrnCO.

* For FGC and FGD, only Type B2 will be provided. For FGA and FGB, Type B1 or B2 will be provided as set forth in Technical Reference GR-334-CORE.

Issued: June 15, 2012

Effective: June 19, 2012

Amanda Molina Manager of Revenue Requirements 505 Plaza Circle, Suite 200 Orange Park, FL 32073

ACCESS SERVICE

15. Access Service Interfaces and Transmission Specifications (Cont'd)

15.1 Switched Access Service (Cont'd)

15.1.2 <u>Standard Transmission Specifications</u> (Cont'd)

- (F) <u>Type B Transmission Specifications</u> (Cont'd)
 - (5) Echo Control

Echo Control, identified as Impedance Balance for FGA and FGB and Equal Level Echo Path Loss for FGC and FGD, and expressed as Echo Return Loss (ERL) and Singing Return Loss (SRL), is dependent on the routing, i.e., whether the service is routed directly from the customer's point of termination (POT) to the end office or via an access tandem. The ERL and SRL also differ by Feature Group, type of termination, and type of transmission path. They are greater than or equal to the following:

-	Echo Return Loss	Singing Return Loss
	Return Loss	Return Loss
POT to Access Tandem		
- Terminated in 4-Wire Trunk	21 dB	14 dB
- Terminated in 2-Wire Trunk	16 dB	11 dB
POT to End Office		
- Direct	16 dB	11 dB
- Via Access Tandem		
 For FGB access 	8 dB	4 dB
 For FGC access 	16 dB	11 dB
(Effective 4-wire trans- mission path at end offi	ice)	
For FGC access	13 dB	6 dB
(Effective 2-wire trans- mission path at end offi		
-		

(6) <u>Standard Return Loss</u>

Standard Return Loss, expressed as Echo Return Loss and Signing Return Loss, on two-wire ports of a four-wire point of termination shall be equal to or greater than:

Effective: June 19, 2012

Echo Return Loss	Singing Return Loss
5 dB	2.5 dB

Issued: June 15, 2012

Amanda Molina Manager of Revenue Requirements

505 Plaza Circle, Suite 200 Orange Park, FL 32073

15. Access Service Interfaces and Transmission Specifications (Cont'd)

- 15.1 Switched Access Service (Cont'd)
 - 15.1.2 <u>Standard Transmission Specifications</u> (Cont'd)
 - (G) <u>Type C Transmission Specifications</u>

Type C Transmission Specifications are provided with the following parameters:

(1) Loss Deviation

The maximum Loss Deviation of the 1004 Hz loss relative to the Expected Measured Loss (EML) is +3.0 dB.

(2) <u>Attenuation Distortion</u>

The maximum Attenuation Distortion in the 404 to 2804 Hz frequency band relative to loss at 1004 Hz is -2.0 dB to +5.5 dB.

(3) <u>C-Message Noise</u>

The maximum C-Message Noise for the transmission path at the route miles listed is less than or equal to:

	C-Message Noise*	
Route Miles	Type C1	Type C2
less than 50	32 dBrnCO	38 dBrnCO
51 to 100	33 dBrnCO	39 dBrnCO
101 to 200	35 dBrnCO	41 dBrnCO
201 to 400	37 dBrnCO	43 dBrnCO
401 to 1000	39 dBrnCO	45 dBrnCO

(4) <u>C-Notch Noise</u>

The maximum C-Notch Noise, utilizing a -16 dBmO holding tone, is less than or equal to 47 dBrnCO.

* For FGC and FGD only, Type C2 will be provided. For FGA and FGB, Type C1 or C2 will be provided as set forth in Technical Reference GR-334-CORE.

Issued: June 15, 2012

Effective: June 19, 2012

Amanda Molina Manager of Revenue Requirements 505 Plaza Circle, Suite 200 Orange Park, FL 32073

15. Access Service Interfaces and Transmission Specifications (Cont'd)

- 15.1 Switched Access Service (Cont'd)
 - 15.1.2 <u>Standard Transmission Specifications</u> (Cont'd)
 - (G) <u>Type C Transmission Specifications</u> (Cont'd)
 - (5) Echo Control

Echo Control, identified as Return Loss and expressed as Echo Return Loss (ERL) and Singing Return Loss (SRL) is dependent on the routing, i.e., whether the service is routed directly from the customer's point of termination (POT) to the end office or via an access tandem. It is equal to or greater than the following:

	Echo <u>Return Loss</u>	Singing <u>Return Loss</u>
POT to Access Tandem	13 dB	6 dB
 POT to End Office Direct Via Access Tandem (or FGB only) 	13 dB 8 dB	6 dB 4 dB

15.1.3 Data Transmission Parameters

Two types of Data Transmission Parameters, (i.e., Type DA and Type DB), are provided for the Feature Group arrangements. Type DB is provided with FGA, FGB and FGC and also with FGD when FGD is directly routed to the end office. Type DA is only provided with FGD and only when routed via an access tandem. Following are descriptions of each:

- (A) Data Transmission Parameters Type DA
 - (1) Signal to C-Notched Noise Ratio

The Signal to C-Notched Noise Ratio is equal to or greater than 33 dB.

Issued: June 15, 2012

Effective: June 19, 2012

Amanda Molina Manager of Revenue Requirements 505 Plaza Circle, Suite 200 Orange Park, FL 32073

15. Access Service Interfaces and Transmission Specifications (Cont'd)

- 15.1 Switched Access Service (Cont'd)
 - 15.1.3 Data Transmission Parameters (Cont'd)
 - (A) <u>Data Transmission Parameters Type DA</u> (Cont'd)
 - (2) Envelope Delay Distortion

The maximum Envelope Delay Distortion for the frequency bands and route miles specified is:

604 to 2804 Hz

- less than 50 route miles

500 microseconds

equal to or greater than 50 route miles

900 microseconds

<u>1004 to 2404 Hz</u>

- less than 50 route miles 200 microseconds
 - equal to or greater than50 route miles400 microseconds

(3) Impulse Noise Counts

The Impulse Noise Counts exceeding a 65 dBrnCO threshold in 15 minutes is no more than 15 counts.

(4) Intermodulation Distortion

The Second Order (R2) and Third Order (R3) Intermodulation Distortion products are equal to or greater than:

Second Order (R2)	33 dB
Third Order (R3)	37 dB

(5) <u>Phase Jitter</u>

The Phase Jitter over the 4-300 Hz frequency band is less than or equal to 5° peak-to-peak.

(6) <u>Frequency Shift</u> The maximum Frequency Shift does not exceed -2 to +2 Hz.

Effective: June 19, 2012

Amanda Molina Manager of Revenue Requirements 505 Plaza Circle, Suite 200 Orange Park, FL 32073

TL715 - Access Services Tariff FPSC Scan Verified 7/18/2015

Issued: June 15, 2012

15. <u>Access Service Interfaces and Transmission Specifications</u> (Cont'd)

- 15.1 <u>Switched Access Service</u> (Cont'd)
 - 15.1.3 Data Transmission Parameters (Cont'd)
 - (B) <u>Date Transmission Parameters Type DB</u>
 - (1) <u>Signal to C-Notched Noise Ratio</u>

The signal to C-Notched Noise Ratio is equal to or greater than 30 dB.

(2) <u>Envelope Delay Distortion</u>

The maximum Envelope Delay Distortion for the frequency bands and route miles specified is:

604 to 2804 Hz

less than 50 route miles
 equal to or greater than
 50 route miles
 1000 microseconds

<u>1004 to 2404 Hz</u>

-	less than 50 route miles	320 microseconds
-	equal to or greater than	
	50 route miles	500 microseconds

(3) Impulse Noise Counts

The Impulse Noise Counts exceeding a 67 dBrnCO threshold in 15 minutes is no more than 15 counts.

(4) <u>Intermodulation Distortion</u>

The Second Order (R2) and Third Order (R3) Intermodulation Distortion products are equal to or greater than:

Second Order (R2)	31 dB
Third Order (R3)	34 dB

Issued: June 15, 2012

Effective: June 19, 2012

Amanda Molina Manager of Revenue Requirements 505 Plaza Circle, Suite 200 Orange Park, FL 32073

ACCESS SERVICE

15. Access Service Interfaces and Transmission Specifications (Cont'd)

- 15.1 Switched Access Service (Cont'd)
 - 15.1.3 Data Transmission Parameters (Cont'd)
 - (B) Date Transmission Parameters Type DB (Cont'd)
 - (5) <u>Phase Jitter</u>

The Phase Jitter over the 4-300 Hz frequency band is less than or equal to 7° peak-to-peak.

(6) <u>Frequency Shift</u>

The maximum Frequency Shift does not exceed -2 to +2 Hz.

Issued: June 15, 2012

Effective: June 19, 2012

Amanda Molina Manager of Revenue Requirements 505 Plaza Circle, Suite 200 Orange Park, FL 32073

15. <u>Access Service Interfaces and Transmission Specifications</u> (Cont'd)

15.2 Special Access Service

This section explains and lists the codes that the customer must specify when ordering Special Access Service, Switched Access Entrance Facilities, and Voice Grade and High Capacity Direct Trunked Transport. These codes provide a standardized means to relate the services being ordered to Switched Access Service and Special Access Service offerings contained in Sections 6 and 7, preceding.

When ordering, the type of Special Access Service or Switched Access Entrance Facility or Direct Trunked Transport is described by two code sets, the Network Channel (NC) code and the Network Channel Interface (NCI) codes.

The Network Channel (NC) code consists of two elements. Element one is a Channel Service Code (character positions 1 and 2) that describes the channel service type in an abbreviated form. Element two is an Optional Feature Code (character positions 3 and 4) that identifies option codes available for each channel service code, such as C-conditioning or Improved Return Loss.

The Network Channel Interface (NCI) is used to identify interface specifications associated with a particular channel. This code describes the total wires, protocol, impedance, protocol options and transmission level point(s) reflecting physical and electrical characteristics between the Telephone Company and the customer.

On the following 2 pages are examples which explain the specific characters of the codes and which reference matrices and charts used in developing the codes. Included in the matrices are Service Designator (SD) codes which are used to identify variations of service within service types (e.g., TG1 = Telegraph). The SD and NC codes are displayed as components of the matrices designated as Technical Specifications packages in (A) through (G) following. Through the use of these matrices, SD codes may be converted to NC codes for service ordering purposes.

A chart is also provided in Section 15.2.2(A), following, which contains information necessary to develop NCI codes.

Comprehensive lists of allowed Network Channel (NC) and Network Channel Interface (NCI) codes are contained in Telcordia Technologies Inc.'s NC/NCI Decoder. However, not all services contained in that technical publication may be offered by the Telephone Company at this time.

Lastly, Section 15.2.2(C), following, provides a list of compatible Network Channel Interfaces inasmuch as the Network Channel Interfaces associated with a given service need not always be the same, but all must be compatible.

Issued: June 15, 2012

Amanda Molina Manager of Revenue Requirements 505 Plaza Circle, Suite 200 Orange Park, FL 32073

TL715 - Access Services Tariff FPSC Scan Verified 7/18/2015

15. <u>Access Service Interfaces and Transmission Specifications (Cont'd)</u>

15.2 Special Access Service (Cont'd)

<u>Example No. 1</u>: If the customer wishes to order a 4-wire voice grade circuit with 600 Ohms impedance, capable of data transmission, and with improved return loss, the customer might specify the following:

<u>NC</u>	NCI	SECNCI
LG-R	04DB2	04DA2-S

NC Code:

LG = Voice Grade Channel Service, VG6

-R = Improved Return Loss

NCI Code:

- 04 = Number of physical wires at CDP
- DB = Data stream in VF frequency band at the customer designated main terminal location
 - 2 = 600 Ohms impedance

SECNCI (Secondary NCI) Code:

- 04 = Number of physical wires at CDP
- DA = Data stream in VG frequency at the customer designated secondary terminal location
 - 2 = 600 Ohms impedance
 - S = Sealing current option for 4-wire transmission

In the above example the NCI (Network Channel Interface) code is the interface requested at the customer's POT (Point of Termination) and the SECNCI (Secondary Network Channel Interface) code represents the interface at the end office serving the End User.

Issued: June 15, 2012

Effective: June 19, 2012

Amanda Molina Manager of Revenue Requirements 505 Plaza Circle, Suite 200 Orange Park, FL 32073

15. <u>Access Service Interfaces and Transmission Specifications (Cont'd)</u>

15.2 <u>Special Access Service</u> (Cont'd)

<u>Example No. 2</u>: If the customer wishes to order a FX circuit to a station, with 600 Ohms impedance, loop start signaling, which is 4-wire at the CDP and 2-wire at the end user, the customer might specify:

NC	NCI	SECNCI
LC	04LO2	04LS2

NC Code:

LC = Voice Grade Channel Service, VG2

-- = No Optional Features

NCI Code:

04 = Number of physical wires at CDP

- LO = Loop start, loop signaling open end
 - 2 = 600 Ohms impedance

SECNCI Code:

02 = Number of physical wires at CDP

LS = Loop start signaling - closed end

2 = 600 Ohms impedance

<u>Example No. 3</u>: If the customer wishes to order a 1.544 Mbps Hi-cap facility with no channel options such as CO multiplexing, the customer might specify the following:

<u>NC</u>	<u>NCI</u>	<u>SECNCI</u>
HC	04DS9-15	04DS9-15

NC Code:

HC = High Capacity Channel Service, HC1 -- = No Optional Features

NCI and SECNCI Codes:

04 = Number of physical wires at CDP

DS = Digital hierarchy interface

9 = 100 Ohms impedance

15 = 1.544 Mbps (DS1) format

The preceding three examples use information contained in Telcordia Technologies Inc.'s NC/NCI Decoder.

Issued: June 15, 2012

Amanda Molina Manager of Revenue Requirements 505 Plaza Circle, Suite 200 Orange Park, FL 32073

TL715 - Access Services Tariff FPSC Scan Verified 7/18/2015

15. <u>Access Service Interfaces and Transmission Specifications</u> (Cont'd)

15.2 Special Access Service (Cont'd)

15.2.1 Network Channel (NC) Codes

In order to determine the NC code appropriate for the service to be ordered, the type of Special Access Service the customer wishes must be identified. This identification is accomplished by a Service Designator (SD) code. The broad categories of Service Designator codes (e.g., VG, MT, TG, etc.) are set forth in Section 7, preceding. Variations within service type (e.g., VG1, MTC, TG2, etc.) are described in the various Technical Publications cited in (A) through (H) following.

Having determined the specific service type to be ordered and its SD code, and having used the appropriate Technical Publication, the customer should match the SD code to the NC code using the following matrices. Once the NC code has been determined the Network Channel Interface (NCI) code may be developed using the information set forth in Section 15.2.2, following, and the guidelines concerning specific parameters available for each service type as set forth in the specified Technical Publication.

(A) <u>Technical Specifications Packages - Metallic Service</u>

			Pack	kage	
	SD Code	MTC*	<u>MT1</u>	<u>MT2</u>	<u>MT3</u>
	NC Code	<u>MQ</u>	<u>NT</u>	<u>NU</u>	<u>NV</u>
Parameter					
DC Resistance					
Between Conducto	ors	Х	Х	Х	
Loop Resistance					X
Shunt Capacitance		Х			Х
Optional Features and Functions					
Three Premises Bridgi	ng	Х	x		х
Series Bridging	0	X		Х	
÷ ÷					

The technical specifications are described in Technical Reference TR-NPL-000336.

Effective: June 19, 2012

* All parameters are available within ranges selected by the customer where technically feasible.

Issued: June 15, 2012

Amanda Molina Manager of Revenue Requirements 505 Plaza Circle, Suite 200 Orange Park, FL 32073

15. <u>Access Service Interfaces and Transmission Specifications</u> (Cont'd)

15.2 Special Access Service (Cont'd)

15.2.1 Network Channel (NC) Codes (Cont'd)

(B) <u>Technical Specifications Packages - Telegraph Grade Service</u>

		Package		
	SD Code	TGC*	<u>TG1</u>	<u>TG2</u>
	NC Code	<u>NQ</u>	<u>NW</u>	<u>NY</u>
Parameter				
Telegraph Distortion		Χ	Х	Х
Optional Features and Functions				
and Functions				
Telegraph Bridging		х	Х	Х

The technical specifications are described in Technical Reference TR-NPL-000336.

* All parameters are available within ranges selected by the customer where technically feasible.

Issued: June 15, 2012

Amanda Molina Manager of Revenue Requirements 505 Plaza Circle, Suite 200 Orange Park, FL 32073

TL715 - Access Services Tariff FPSC Scan Verified 7/18/2015

ACCESS SERVICE

15. Access Service Interfaces and Transmission Specifications (Cont'd)

15.2 Special Access Service (Cont'd)

15.2.1 <u>Network Channel (NC) Codes</u> (Cont'd)

(C) Technical Specifications Packages - Voice Grade Service

		Package VG-												
SD Code NC Code	<u>C</u> * <u>LQ</u>	<u>1</u> <u>LB</u>	<u>2</u> <u>LC</u>	<u>3</u> LD	<u>4</u> <u>LE</u>	<u>5</u> LF	<u>6</u> LG	<u>7</u> <u>LH</u>	<u>8</u> LJ	<u>9</u> <u>LK</u>	<u>10</u> <u>LN</u>	<u>11</u> <u>LP</u>	<u>12</u> <u>LR</u>	<u>W</u> SE
Parameter														
Attenuation Distortion C-Message Noise Echo Control Envelope Delay Distortion Frequency Shift Impulse Noise Intermodulation Distortion Loss Deviation Phase Hits, Gain Hits,	X X X X X X X X X	x x x	X X X	X X X	X X X	x x x x x	X X X X X X X X	X X X X X X X X X	X X X X X X X X X	X X X X X X X X	X X X X X X X X	X X X X X X X X X	X X X X X X X	X X X X X X X X X
and Dropouts Phase Jitter Signal-to-C-Message Noise Signal-to-C-Notch Noise	X X X				X X	X	X X	X X	x x	x x	X X	X X	X	X X

The technical specifications for these parameters (except for dropouts, phase hits, and gain hits) are described in Technical References GR-334-CORE and TR-NWT-000335. The technical specifications for dropouts, phase hits, and gain hits are described in Technical Reference PUB 41004 (MDP-326-584), Table 4.

* The desired parameters are selected by the customer from the list of available parameters.

Issued: June 15, 2012

Amanda Molina Manager of Revenue Requirements 505 Plaza Circle, Suite 200 Orange Park, FL 32073

TL715 - Access Services Tariff FPSC Scan Verified 7/18/2015

ACCESS SERVICE

15. <u>Access Service Interfaces and Transmission Specifications</u> (Cont'd)

15.2 Special Access Service (Cont'd)

15.2.1 Network Channel (NC) Codes (Cont'd)

(C) <u>Technical Specifications Packages - Voice Grade Service</u> (Cont'd)

	<u></u>					P	ackag	<u>ge VG</u>	-					
SD Code NC Code	<u>C</u> LQ	<u>1</u> <u>LB</u>	<u>2</u> <u>LC</u>	<u>3</u> <u>LD</u>	<u>4</u> <u>LE</u>	<u>5</u> <u>LF</u>	<u>6</u> LG	<u>7</u> <u>LH</u>	<u>8</u> LJ	<u>9</u> <u>LK</u>	<u>10</u> LN	<u>11</u> <u>LP</u>	<u>12</u> <u>LR</u>	<u>W</u> <u>SE</u>
Optional Features and Functions														
Central Office														
Bridging Capability	Х		Х			Х	Х				Х	Х	Х	
Central Office Multiplexing	Х						Х							
Conditioning: - C-Type	х					х	х	х	Х	х	х			
- Improved Attenuation	Л					Λ	Λ	7 k	Λ	Λ	Λ			
Distortion	Х					Х	Х	Х	Х	Х	Х			
- Improved Envelope														
Delay Distortion	Х					Х	Х	Х	Х	Х	Х			
- Sealing Current	Х							Х						
- Data Capability	Х						Х	Х			Х			
- Telephoto Capability	Х											Х		
Customer Specified	• •			37				v	v	v				
Premises Receive Level	Х		Х	Х				Х	Х	Х				
Improved Return Loss														
- for Effective 4-Wire Transmission	х	х	Х	х	Х	х	X	х	Х	х	Х	х	х	
- for Effective 2-Wire	Л	л	Λ	л	л	л	Л	Λ	л	л	Л	Л	л	
Transmission	Х		х	х				Х						
Improved Two-Wire			21											
Voice Transmission														Х
PPSN Interface												1		
Arrangement	Х									Х				
Selective Signaling														
Arrangement	Х		Х			Х	Х				Х	Х	Х	
Signaling Capability	Х	Х	X	Х				X	X	X				
Transfer Arrangement	Х	Х	Х	Х	Х	Х	Х	Х	Х	X	Х	Х	Х	

Issued: June 15, 2012

Effective: June 19, 2012

Amanda Molina Manager of Revenue Requirements 505 Plaza Circle, Suite 200 Orange Park, FL 32073

15. <u>Access Service Interfaces and Transmission Specifications</u> (Cont'd)

15.2 Special Access Service (Cont'd)

15.2.1 <u>Network Channel (NC) Codes</u> (Cont'd)

(D) <u>Technical Specifications Packages - Program Audio Service</u>

	Package						
SD Code	<u>APC*</u>	<u>AP1</u>	<u>AP2</u>	<u>AP3</u>	<u>AP4</u>		
NC Code	<u>PQ</u>	<u>PE</u>	<u>PF</u>	<u>PJ</u>	<u>PK</u>		
Parameter							
Actual Measured Loss	X	Х	Х	Х	х		
Amplitude Tracking	X						
Crosstalk	X	X	Х	Х	Х		
Distortion Tracking	X	v	v	V	v		
Gain/Frequency Distortion	X X	Х	Х	Х	Х		
Group Delay Noise	л Х	x	X	х	х		
Phrase Tracking	X	Λ	Λ	Л	Л		
Short-Term Gain Stability	X						
Short-Term Loss	X						
Total Distortion	Х	Х	Х	Х	Х		
Optional Features and Functions							
Central Office Bridging							
Capability	Х	Х	Х	Х	Х		
Gain Conditioning	Х	Х	Х	Х	Х		
Stereo	Х				Х		

The technical specifications are described in Technical Reference GR-337-CORE and associated Addendum.

* The desired parameters are selected by the customer from the list of available parameters.

Issued: June 15, 2012

Effective: June 19, 2012

Amanda Molina Manager of Revenue Requirements 505 Plaza Circle, Suite 200 Orange Park, FL 32073

ACCESS SERVICE

15. <u>Access Service Interfaces and Transmission Specifications</u> (Cont'd)

15.2 Special Access Service (Cont'd)

15.2.1 <u>Network Channel (NC) Codes</u> (Cont'd)

(E) <u>Technical Specifications Packages - Video Service</u>

	F	Package	
SD Code	TVC*	<u>TV1</u>	TV2
NC Code	<u>TQ</u>	\underline{TV}	<u>TW</u>
Parameters			
Insertion Gain	Х	Х	Х
Field-Time Distortion	Х	Х	Х
Line-Time Distortion	Х	Х	Х
Short-Time Distortion	X	Х	Х
Chrominance-Luminance Gain Inequality	Х	Х	Х
Chrominance-Luminance Delay Inequality	Х	Х	Х
Amplitude/Frequency Characteristic	Х	Х	Х
Luminance Non-Linear Distortion	X	Х	Х
Chrominance Non-Linear Gain Distortion	Х	Х	Х
Chrominance Non-Linear Phase Distortion	Х	Х	Х
Transient Synchronizing Signal Non-Linearity	Х	Х	Х
Dynamic Gain Distortion			
- Picture Signal	Х	Х	Х
- Synchronizing Signal	Х	Х	Х
Differential Gain	Х	Х	Х
Differential Phase	Х	Х	Х
Chrominance-Luminance Intermodulation	Х	Х	Х
Audio Channel Parameters			
Associated with Video Service			
Insertion Gain	Х	Х	Х
Amplitude/Frequency Characteristic	Х	Х	Х
Total Harmonic Distortion & Noise	Х	Х	Х
Maximum Steady-State Test Levels	Х	Х	Х
Gain Differential Between Channels	Х	Х	
Phase Differential Between Channels	Х	Х	
Crosstalk	Х	Х	Х
Audio-To-Video Time Differential	Х	Х	Х

The technical specifications are described in Technical Reference GR-338-CORE.

* The desired parameters are selected by the customer from the list of available parameters.

Issued: June 15, 2012

Amanda Molina Manager of Revenue Requirements 505 Plaza Circle, Suite 200 Orange Park, FL 32073

TL715 - Access Services Tariff FPSC Scan Verified 7/18/2015

15. <u>Access Service Interfaces and Transmission Specifications</u> (Cont'd)

15.2 Special Access Service (Cont'd)

15.2.1 Network Channel (NC) Codes (Cont'd)

(F) <u>Technical Specifications Packages - Digital Data Service</u>

	Package		
<u>DA1</u> <u>XA</u>	<u>DA2</u> <u>XB</u>	DA3 XG	<u>DA4</u> <u>XH</u>
Х	х	X	Х
x	Х	X	x
x	Х	Х	х
Х	Х	Х	Х
	X X X X X	DA1 XADA2 XBXXXXXXXXXX	DA1 XADA2 XBDA3 XGXXXXXXXXXXXXXXX

The Telephone Company will provide a channel capable of meeting a monthly average performance equal to or greater than 99.875% error-free seconds (if provided through a Digital Data hub) while the channel is in service, if it is measured through a CSU equivalent which is designed, manufactured, and maintained to conform with the specifications contained in Technical Reference PUB 62310 (MDP-326-726).

Optional Features and Functions/Non-Hubbed

Public Packet Data Arrangement

Х

Voltages which are compatible with Digital Data Service are delineated in Technical Reference TR-NWT-000341.

Issued: June 15, 2012

Effective: June 19, 2012

Amanda Molina Manager of Revenue Requirements 505 Plaza Circle, Suite 200 Orange Park, FL 32073

15. <u>Access Service Interfaces and Transmission Specifications</u> (Cont'd)

15.2 Special Access Service (Cont'd)

15.2.1 Network Channel (NC) Codes (Cont'd)

(G) <u>Technical Specifications Packages - High Capacity Service</u>

		Pack	age		
DS0	DS1	DS1C	<u>DS2</u>	DS3	DS4
<u>H2</u>	<u>HC</u>	<u>HD</u>	HE	<u>Hr</u>	<u>HG</u>
	·				
	х				
Optional Features and Functions					
Automatic Loop Transfer					
lexing:					
					Х
			N Z	Х	
		v	Х		
	v	А			
x	Λ				
	х				
	X				
	HS	HS HC X sfer X lexing: X X X X X X	$ \begin{array}{cccccccccccccccccccccccccccccccccccc$	$\begin{array}{c ccccccccccccccccccccccccccccccccccc$	$\begin{array}{cccccccccccccccccccccccccccccccccccc$

A channel with technical specifications package DS1 will be capable of an error-free second performance of 98.75% over a continuous 24 hour period as measured at the 1.544 Mbps rate through a CSU equivalent which is designed, manufactured, and maintained to conform with the specifications contained in Technical Reference GR-342-CORE.

* Available only on a channel of 1.544 Mbps facility to a Telephone Company Hub.

Issued: June 15, 2012

Amanda Molina Manager of Revenue Requirements 505 Plaza Circle, Suite 200 Orange Park, FL 32073

TL715 - Access Services Tariff FPSC Scan Verified 7/18/2015

15. <u>Access Service Interfaces and Transmission Specifications</u> (Cont'd)

15.2 Special Access Service (Cont'd)

15.2.2 <u>Network Channel Interface (NCI) Codes</u>

The electrical interface with the Telephone Company for Special Access Services, is defined by an interface code. There are interface codes for both the customer designated premises and the point of termination. Three examples of NCI codes are found in Section 15.2, preceding.

(A) <u>Parameter Codes and Options</u>

Option Definition Code AB accepts 20 Hz ringing signal at customer's point of termination AC accepts 20 Hz ringing signal at customer's end user's point of termination analog high capacity interface AH -60 kHz to 108 kHz (12 channels) В 312 kHz to 552 kHz (60 channels) С _ D 564 kHz to 3084 kHz (600 channels) CS digital hierarchy interface at Digital Cross Connect System (DCS) 1.544 Mbps (DS1) ANSI Extended Superframe (ESF) 15 Format and B8ZS Clear Channel Capability 15A 1.544 Mbps (DS1) Superframe (SF) format 1.544 Mbps (DS1) Superframe (SF) format and B8ZS 15B _ Clear Channel Capability 15K 1.544 Mbps (DS1) Extended Superframe (ESF) Centrex Tie Trunk Termination CT data stream in VF frequency band at customer's end DA user's point of termination data stream in VF frequency band at customer's point of DB termination 10 VF for TG1 and TG2 VF for 43 Telegraph Carrier type signals, TG1 and TG2 43 direct current or voltage DC monitoring interface with series RC combination 1 (McCulloh format) Telephone Company energized alarm channel 2 Metallic facilities (DC continuity) for direct current/low 3 frequency control signals or slow speed data (30 baud)

Issued: June 15, 2012

Effective: June 19, 2012

Amanda Molina Manager of Revenue Requirements 505 Plaza Circle, Suite 200 Orange Park, FL 32073

ACCESS SERVICE

15. <u>Access Service Interfaces and Transmission Specifications</u> (Cont'd)

- 15.2 Special Access Service (Cont'd)
 - 15.2.2 <u>Network Channel Interface (NCI) Codes</u> (Cont'd)
 - (A) <u>Parameter Codes and Options</u> (Cont'd)

Code	<u>Option</u>	Definition
DD -		DATAPHONE Select-A-Station (and TABS) interface
		at customer's point of termination
DE -		DATAPHONE Select-A-Station (and TABS) interface
		at customer's end user's point of termination
DS -		digital hierarchy interface
-	15	1.544 Mbps (DS1) format per GR-342-CORE plus D4
-	15E	8-bit PCM encoded in one 64 kbps of the DS1 signal
-	15F	8-bit PCM encoded in two 64 kbps of the DS1 signal
-	15G	8-bit PCM encoded in three 64 kbps DS1 of the signal
-	15H	14/11-bit PCM encoded in six 64 kbps of the DS1 signal
-	15J	1.544 Mbps format per GR-342-CORE
-	15K	1.544 Mbps format per GR-342-CORE plus extended
		framing format
-	15L	1.544 Mpbs (DS1) with SF signaling
-	27	274.176 Mpbs (DS4)
-	27L	274.176 Mpbs (DS4) with SF signaling
-	31	3.152 Mbps (DS1C)
-	31L	3.152 Mbps (DS1C) with SF signaling
-	44	44.736 Mbps (DS3)
-	44L	44.736 Mbps (DS3) with SF signaling
-	63	6.312 Mbps (DS2)
-	63L	6.312 Mbps (DS2) with SF signaling
DU -		digital access interface
-	24	2.4 kbps
-	48	4.8 kbps
-	56	56.0 kbps
-	96	9.6 kbps
-	A	1.544 Mbps format per GR-342-CORE
-	B	1.544 Mbps format per GR-342-CORE plus D4
-	С	1.544 Mbps format per GR-342-CORE plus extended
		framing format

Issued: June 15, 2012

Effective: June 19, 2012

Amanda Molina Manager of Revenue Requirements 505 Plaza Circle, Suite 200 Orange Park, FL 32073

15. <u>Access Service Interfaces and Transmission Specifications</u> (Cont'd)

- 15.2 Special Access Service (Cont'd)
 - 15.2.2 <u>Network Channel Interface (NCI) Codes</u> (Cont'd)
 - (A) <u>Parameter Codes and Options</u> (Cont'd)

<u>Code</u>	<u>Option</u> 1KN	Definition
DU -	1KN	1.544 Mbps ANSI Extended Superframe (ESF) Format without line power
-	1SN	1.544 Mbps ANSI Extended Superframe (ESF) Format
		with B8ZS Clear Channel Capability and without line
	4.5.1	power
-	AN	1.544 Mbps free framing format without line power (only available to U.S. Govt. agencies)
_	BN	1.544 Mbps Superframe (SF) Format without line power
-	DN	1.544 Mbps Superframe (SF) Format with B8ZS Clear
		Channel Capability without line power
DX -		duplex signaling interface at customer's point of termination
DY -		duplex signaling interface at customer's end user's point
		of termination
EA -	E	Type I E&M Lead Signaling. Customer at POT or
-		customer's end user at POT originates on E Lead.
EA -	Μ	Type I E&M Lead Signaling. Customer at POT or
EB -	E	customer's end user at POT originates on M Lead. Type II E&M Lead Signaling. Customer at POT or
ED -	E	customer's end user at POT originates on E Lead.
EB -	М	Type II E&M Lead Signaling. Customer at POT or
22		customer's end user at POT originates on M Lead.
EC -		Type III E&M Signaling at customer POT
EX -	Α	tandem channel unit signaling for loop start or ground
		start and customer supplies open end (dial tone, etc.)
		functions
EX -	В	tandem channel unit signaling for loop start or ground
		start and customer supplies closed end (dial pulsing, etc.) functions
FC -		Fiber Optic Interface
гС - -	в	OC3, OC3c
-	D	OC12
GO -		ground start loop signaling - open end function by
		customer or customer's end user
GS -		ground start loop signaling - closed end function by
		customer or customer's end user

Issued: June 15, 2012

Effective: June 19, 2012

Amanda Molina Manager of Revenue Requirements 505 Plaza Circle, Suite 200 Orange Park, FL 32073

15. Access Service Interfaces and Transmission Specifications (Cont'd)

- 15.2 Special Access Service (Cont'd)
 - 15.2.2 Network Channel Interface (NCI) Codes (Cont'd)
 - (A) Parameter Codes and Options (Cont'd)

<u>Code</u>	<u>Option</u>	Definition				
IA - LA -		E.I.A. (25 pin RS-232) end user loop start loop signaling - Type A OPS registered port open end				
LB -		end user loop start loop signaling - Type B OPS registered port open end				
LC -		end user loop start loop signaling - Type C OPS registered port open end				
LO -		loop start loop signaling - open end function by customer or customer's end user				
LR -		20 Hz automatic ringdown interface at customer with Telephone Company provided PLAR				
LS -		loop start loop signaling - closed end function by customer or customer's end user				
NO -		no signaling interface, transmission only				
PG -		program transmission - no de signaling				
-	1	nominal frequency from 50 to 15000 Hz				
-	3	nominal frequency from 200 to 3500 Hz				
-	5	nominal frequency from 100 to 5000 Hz				
-	8	nominal frequency from 50 to 8000 Hz				
PR -		protective relaying*				
RV -	0	reverse battery signaling, one way operation, originate by customer				
_	Т	reverse battery signaling, one way operation, terminate				
-	1	function by customer's or customer's end user				
SF -		single frequency signaling with VF band at either customer POT or customer's end user POT				

Available only for the transmission of audio tone protective relaying signals used in the protection of * electric power systems during fault conditions.

Issued: June 15, 2012

Effective: June 19, 2012

Amanda Molina Manager of Revenue Requirements 505 Plaza Circle, Suite 200 Orange Park, FL 32073

15. <u>Access Service Interfaces and Transmission Specifications</u> (Cont'd)

15.2 Special Access Service (Cont'd)

15.2.2 <u>Network Channel Interface (NCI) Codes</u> (Cont'd)

(A) Parameter Codes and Options (Cont'd)

Code	e	<u>Option</u>	Definition
TF	-		telephotograph interface
TT	-		telegraph/teletypewriter interface at either customer POT
			or customer's end user POT
	-	2	20.0 milliamperes
	-	3	3.0 milliamperes
	-	6	62.5 milliamperes
ΤV	-		television interface
	-	1	combined (diplexed) video and one audio signal
	-	2	combined (diplexed) video and two audio signals
	-	5	video plus one (or two) audio 5 kHz signal(s) or one (or
			two) two wire
	-	15	video plus one (or two) audio 15 kHz signal(s)

(B) Impedance

The nominal reference impedance with which the channel will be terminated for the purpose of evaluating transmission performance:

Code(s)
0
1
2
3*
5
6
7
8
9
F
R

* For those interface codes with a 4-wire transmission path at the customer designated POT, rather than a standard 900 ohm impedance the code (3) denotes a customer provided transmission equipment termination.

Issued: June 15, 2012

Effective: June 19, 2012

Amanda Molina Manager of Revenue Requirements 505 Plaza Circle, Suite 200 Orange Park, FL 32073

15. <u>Access Service Interfaces and Transmission Specifications</u> (Cont'd)

- 15.2 Special Access Service (Cont'd)
 - 15.2.2 Network Channel Interface (NCI) Codes (Cont'd)
 - (C) <u>Compatible Network Channel Interfaces</u>

The following tables show the Network Channel Interface codes (NCI's) which are compatible:

(1) <u>Metallic</u>

Compatible NCIs

2DC8-1	2DC8-2
2DC8-3	2DC8-3
4DS8	2DC8-1 2DC8-2

(2) <u>Telegraph Grade</u>

Compatible NCIs		Compatible NCIs		
2DB2-10	10IA8 2TT2-2 4TT2-2	4DB2-10	10IA8 2TT2-2 4TT2-2	
2DB2-43*	10IA8 2TT2-2 2TT2-6 4TT2-2	4DB2-43*	10IA8 2TT2-6 4TT2-2	
2TT2-2 2TT2-3	2TT2-2 2TT2-2 4TT2-2	4DS8-	10IA8 2TT2-2 2TT2-6 4TT2-2 4TT2-6	
2TT2-6	2TT2-6 4TT2-6	4TT2-2 4TT2-6	4TT2-2 2TT2-6	

* Supplemental Channel Assignment information required.

Issued: June 15, 2012

Amanda Molina Manager of Revenue Requirements 505 Plaza Circle, Suite 200 Orange Park, FL 32073

TL715 - Access Services Tariff FPSC Scan Verified 7/18/2015

15. Access Service Interfaces and Transmission Specifications (Cont'd)

15.2 Special Access Service (Cont'd)

15.2.2 Network Channel Interface (NCI) Codes (Cont'd)

(C) <u>Compatible Network Channel Interfaces</u> (Cont'd)

(3) <u>Voice Grade</u>							
Compatible NCIs		Compatible NCIs		Compatible NCIs			
2AB2	2AC2	2DB2	2DA2	2LR2	2LR2		
2AB3	2AC2	2DB3	2DA2	2LR3	2LR2		
2CT3	2DY2 4DS8 4DX2 4DX3 4DY2	2DX3	2LA2 2LB2 2LC2 2LO3 2LS2	2LS	2GS 2LS 4GS 4LS		
	4EA2-E		2LS3	2LS2	2LA2		
	4EA2-M 4SF2 4SF3	2GO2	2GS2 2GS3		2LB2 2LC2		
	6DX2 6DY2 6DY3 6EA2-E	2GO3	2GS2 2GS3	2LS3	2LA2 2LB2 2LC2		
	6EA2-M 6EB2-E 6EB2-M	2GS	2GS 2LS 4GS	2NO2	2DA2 2NO2		
	6EB3-E 8EB2-E		4LS	2NO3	2NO2 2PR2		
	8EB2-M 8EC2 9DY2	2LO2	2LS2 2LS3	2TF3	2TF2		
	9DY3 9EA2 9EA3	2LO3	2LS2 2LS3				

Issued: June 15, 2012

Effective: June 19, 2012

Amanda Molina Manager of Revenue Requirements 505 Plaza Circle, Suite 200 Orange Park, FL 32073

ACCESS SERVICE

15. Access Service Interfaces and Transmission Specifications (Cont'd)

15.2 Special Access Service (Cont'd)

15.2.2 Network Channel Interface (NCI) Codes (Cont'd)

(C) <u>Compatible Network Channel Interfaces</u> (Cont'd)

(3) <u>Voice Grade</u> (Cont'd)

Compat	ible NCIs	_Compat	ible NCIs	Compati	ible NCIs
4AB2	2AC2 4AB2 4AC2 4SF2	4DS8	2AC2 2DA2 2DY2 2GO2	4DS8	4EA2-E 4EA2-M 4LR2 4LS2
4AB3	2AC2 4AC2 4SF2		2GO3 2GS2 2GS3 2LA2 2LB2		4NO2 4PR2 4RV2-T 4SF2 4SF3
4AC2	2AC2 4AC2		2LC2 2LO2 2LO3		4515 4TF2 6DA2 6DY2
4DA2	4DA2		2LR2 2LS2		6DY3 6EA2-E
4DB2	2DA2 2NO2 2PR2 4DA2 4DB2 4NO2 4PR2 6DA2		2LS3 2NO2 2PR2 2RV2-T 2TF2 4AC2 4DA2 4DA2 4DE2 4DG2		6EA2-M 6EB2-E 6EB2-M 6GS2 6LS2 8EB2-E 8EB2-M 9DY2 9DY3
4DD3	2DE2 4DE2		4DX2 4DX3 4DY2		9EA2 9EA3

Issued: June 15, 2012

Effective: June 19, 2012

Amanda Molina Manager of Revenue Requirements 505 Plaza Circle, Suite 200 Orange Park, FL 32073

15. Access Service Interfaces and Transmission Specifications (Cont'd)

15.2 Special Access Service (Cont'd)

15.2.2 Network Channel Interface (NCI) Codes (Cont'd)

(C) <u>Compatible Network Channel Interfaces</u> (Cont'd)

(3) <u>Voice Grade</u> (Cont'd)

Compatil	ole NCIs	_Compatil	ole NCIs	Compatib	le NCIs
4DX2	2DY2 2LA2 2LB2	4DX3	2DY2 2LA2 2LB2	4DY2	2DY2 4DY2
	2LB2 2LC2 2LO3 2LS2 2LS3 2RV2-T		2LB2 2LC2 2LO3 2LS2 2LS3 2RV2-T	4EA2-E	2DY2 4DY2 4EA2-E 4EA2-M 4SF2
	4DX2 4DY2 4EA2-E 4EA2-M 4LS2 4RV2-T 4SF2 4SF3		2KV2-1 4DX2 4DX3 4DY2 4EA2-E 4EA2-M 4LS2 4RV2-T 4SF2 4SF3		45F2 6DY2 6DY3 6EB2-E 6EB2-M 8EB2-E 8EB2-M 9DY2 9DY3
	6DY2 6DY3 6EA2-E 6EA2-M 6EB2-E 6EB2-M 6LS2 8EB2-E 8EB2-E 8EB2-M 9DY2 9DY3 9EA2 9EA3		43F3 6DY2 6DY3 6EA2-E 6EA2-M 6EB2-E 6EB2-M 6LS2 8EB2-E 8EB2-M 9DY2 9DY3 9EA2 9EA3	4EA2-M	2DY2 4DY2 4EA2-M 4SF2 6DY2 6DY3 6EB2-E 6EB2-M 8EB2-E 8EB2-M 9DY2 9DY3

Issued: June 15, 2012

Effective: June 19, 2012

Amanda Molina Manager of Revenue Requirements 505 Plaza Circle, Suite 200 Orange Park, FL 32073

ACCESS SERVICE

15. Access Service Interfaces and Transmission Specifications (Cont'd)

15.2 Special Access Service (Cont'd)

15.2.2 Network Channel Interface (NCI) Codes (Cont'd)

(C) <u>Compatible Network Channel Interfaces</u> (Cont'd)

(3) <u>Voice Grade</u> (Cont'd)

<u>Compatib</u>	ole NCIs	<u>Compati</u>	ble NCIs	Compatib	le NCIs
4EA3-E	2DY2 4DY2 4EA2-E 4EA2-M 4SF2	4GO3	2GO2 2GS2 2GS3 4GS2 4SF2	4LS	2GS 2LS 4GS 4LS
	6DY2 6DY3 6EA2-E 6EA2-M 6EB2-E 6EB2-M	4GS	6GS2 2GS 2LS 4GS 4LS	4LS2	2LA2 2LB2 2LC2 2LO2 2LO3
	8EB2-E 8EB2-M 9DY2 9DY3 9EA2 9EA3	4LO2	2LS2 2LS3 4LS2 4SF2 6LS2	4LS3	2LA2 2LB2 2LC2 2LO2 2LO3 4SF2
4GO2	2GO2 2GO3 2GS2 2GS3 4GS2 4SF2 6GS2	4LO3 4LR2	2LS2 2LS3 4LS2 4SF2 6LS2 2LR2	4NO2	2DA2 2DE2 2NO2 4DA2 4DE2 4NO2 6DA2
		4LR3	4LR2 4SF2 2LR2 4LR2 4SF2	4RV2-0	2RV2-T 4RV2-T 4SF2

Issued: June 15, 2012

Effective: June 19, 2012

Amanda Molina Manager of Revenue Requirements 505 Plaza Circle, Suite 200 Orange Park, FL 32073

ACCESS SERVICE

15. Access Service Interfaces and Transmission Specifications (Cont'd)

- 15.2 Special Access Service (Cont'd)
 - 15.2.2 Network Channel Interface (NCI) Codes (Cont'd)

(C) <u>Compatible Network Channel Interfaces</u> (Cont'd)

(3) <u>Voice Grade</u> (Cont'd)

Compatible NCIs		Compati	ible NCIs	Compatible NCIs	
<u>Compat</u> 4SF2	ible NCIs 2AC2 2DY2 2GS2 2GS3 2LA2 2LB2 2LC2 2LC3 2LC2 2LS3 2RV2-T 4AC2 4DY2 4LS2 4RV2-T 4SF2 6DY2 6DY3 6GS2 9DY2 9DY3	<u>Compati</u> 4SF3	ible NCIs 2DY2 2GO3 2GS2 2GS3 2LA2 2LB2 2LC2 2LC2 2LC3 2LR2 2LS2 2LS3 2RV2-T 4DY2 4EA2-E 4EA2-M 4GS2 4LR2 4LS2 4RV2-T 4SF2 4SF3 6DY2 6DY3 6EB2-E 6EB2-M 6GS2 6LS2 9DY2	<u>Compati</u> 4TF2	ble NCIs 2TF2 4TF2

Issued: June 15, 2012

Effective: June 19, 2012

Amanda Molina Manager of Revenue Requirements 505 Plaza Circle, Suite 200 Orange Park, FL 32073

ACCESS SERVICE

15. <u>Access Service Interfaces and Transmission Specifications</u> (Cont'd)

15.2 Special Access Service (Cont'd)

15.2.2 Network Channel Interface (NCI) Codes (Cont'd)

(C) <u>Compatible Network Channel Interfaces</u> (Cont'd)

(3) <u>Voice Grade</u> (Cont'd)

Compati	ble NCIs	Compatib	le NCIs	Compatib	le NCIs
6DA	4DA2 6DA2	6EA2-E	2AC2 2DY2 2LA2	6EA2-M	2AC2 2DY2 2LA2
6DX2	2DY2 4DY2 4EA2-E 4EA2-M 4SF2 6DY2 6DY3 6EA2-E 6EA2-M 6EB2-E 6EB2-M 8EB2-E 8EB2-M 9DY2 9DY3 9EA2 9EA3	•	2LB12 2LB2 2LC2 2LC3 2LS2 2LS3 2RV2-T 4AC2 4DY2 4EA2-E 4EA2-M 4LS2 4RV2-T 4SF2 4SF3 6DY2 6DY3 6EA2-E		2LB2 2LB2 2LC2 2LO3 2LS2 2LS3 2RV2-T 4AC2 4DY2 4EA2-E 4EA2-M 4LS2 4RV2-T 4SF2 4SF3 6DY2 6DY3 6EA2-M
6DY2 6DY3	2DY2 4DY2 6DY2 2DY2 4DY2 6DY2		6EA2-M 6EB2-E 6EB2-M 6LS2 8EB2-E 8EB2-M 9DY2 9DY3		6EB2-E 6EB2-M 6LS2 8EB2-E 8EB2-M 9DY2 9DY3
	6DY3				

Issued: June 15, 2012

Effective: June 19, 2012

Amanda Molina Manager of Revenue Requirements 505 Plaza Circle, Suite 200 Orange Park, FL 32073

ACCESS SERVICE

15. Access Service Interfaces and Transmission Specifications (Cont'd)

15.2 Special Access Service (Cont'd)

15.2.2 Network Channel Interface (NCI) Codes (Cont'd)

(C) <u>Compatible Network Channel Interfaces</u> (Cont'd)

(3) <u>Voice Grade</u> (Cont'd)

Compatib	le NCIs	Compatib	le NCIs	Compatib	le NCIs
6EB2-E	2DY2 4DY2 4SF2 6DY2 6DY3 6EB2-E 6EB2-M 9DY2 9DY3	6EB3-E	2DY2 4DY2 4EA2-E 4EA2-M 4SF2 6DY2 6DY3 6EA2-E 6EA2-M	6EX2-В	2GO3 2LA2 2LB2 2LC2 2LO2 2LO3 2LR2 4LR2 4SF2
6EB2-M	2DY2 4DY2 4SF2 6DY2 6DY3 6EB2-M 9DY2 9DY3	6EX2-A	8EB2-E 8EB2-M 9DY2 9DY3 9EA2 9EA3 2GS2 2GS3 2LS2 2LS3 4GS2	6GO2 6LO2	2GO2 2GS2 2GS3 4GS2 4SF2 6GS2 2LS2 2LS2 2LS3 4LS2 4SF2
			4LS2 4SF2 6GS2 6LS2	6LS2	6LS2 2LA2 2LB2 2LC2 2LC2 2LO2 2LO3 4SF2

Issued: June 15, 2012

Effective: June 19, 2012

Amanda Molina Manager of Revenue Requirements 505 Plaza Circle, Suite 200 Orange Park, FL 32073

ACCESS SERVICE

15. <u>Access Service Interfaces and Transmission Specifications</u> (Cont'd)

15.2 Special Access Service (Cont'd)

15.2.2 Network Channel Interface (NCI) Codes (Cont'd)

(C) <u>Compatible Network Channel Interfaces</u> (Cont'd)

(3) <u>Voice Grade</u> (Cont'd)

Compatible NCIs		Compatible NCIs		Compatible NCIs	
8EB2-E	2AC2 2DY2 2LA2 2LB2 2LC2 2LC2 2LC3 2LS2 2LS3 2RV2-T 4AC2 4DY2 4LS2 4RV2-T 4SF2 4SF3 6DY2 6DY3 6EB2-E 6EB2-M 6LS2 8EB2-E 8EB2-E 8EB2-M 9DY2 9DY3	8EB2-M	2AC2 2DY2 2LA2 2LB2 2LC2 2LC2 2LO3 2LS2 2LS3 2RV2-T 4AC2 4DY2 4LS2 4RV2-T 4SF2 4SF3 6DY2 6DY3 6EB2-E 6EB2-M 6LS2 8EB2-M 9DY2 9DY3	8EC2	2DY2 4DY2 4EA2-E 4EA2-M 4SF2 6DY2 6DY3 6EA2-E 6EA2-M 6EB2-E 6EB2-M 8EB2-E 8EB2-M 9DY2 9DY3 9EA2 9EA3

Issued: June 15, 2012

Effective: June 19, 2012

Amanda Molina Manager of Revenue Requirements 505 Plaza Circle, Suite 200 Orange Park, FL 32073

ACCESS SERVICE

15. Access Service Interfaces and Transmission Specifications (Cont'd)

- 15.2 Special Access Service (Cont'd)
 - 15.2.2 Network Channel Interface (NCI) Codes (Cont'd)
 - (C) <u>Compatible Network Channel Interfaces</u> (Cont'd)
 - (3) <u>Voice Grade</u> (Cont'd)

Compatible NCIs		Compatible NCIs		Compatible NCIs	
9DY2	2DY2 4DY2 6DY2 6DY3 9DY2	9EA2	2DY2 4DY2 4EA2-E 4EA2-M 6DY2 6DY3	9EA3	2DY2 4DY2 4EA2-E 4EA2-M 6DY2 6DY3
9DY3	2DY2 4DY2 6DY2 6DY3 9DY2 9DY3		6EA2-E 6EA2-M 6EB2-E 6EB2-M 8EB2-E 8EB2-M 9DY2 9DY3 9EA2 9EA3		6EA2-E 6EA2-M 6EB2-E 6EB2-M 8EB2-E 8EB2-M 9DY2 9DY3 9EA3

Issued: June 15, 2012

Effective: June 19, 2012

Amanda Molina Manager of Revenue Requirements 505 Plaza Circle, Suite 200 Orange Park, FL 32073

15. Access Service Interfaces and Transmission Specifications (Cont'd)

15.2 Special Access Service (Cont'd)

15.2.2 Network Channel Interface (NCI) Codes (Cont'd)

(C) <u>Compatible Network Channel Interfaces</u> (Cont'd)

(4) <u>Program Audio</u>

Compat	ible NCIs	Compatible NCIs
2PG2-1	2PG1-1 2PG2-1	4DS8-15E 2PG1-3 2PG2-3
2PG2-3	2PG1-3 2PG2-3	4DS8-15F 2PG1-5 2PG2-5
2PG2-5	2PG1-5 2PG2-5	4DS8-15G 2PG1-8 2PG2-8
2PG2-8	2PG1-8 2PG2-8	4DS8-15H 2PG1-1 2PG2-1

(5) <u>Video</u>

Compatib	le NCIs	Compatib	Compatible NCIs		
2TV6-1	4TV6-15 4TV7-15	4TV7-5	4TV6-5 4TV7-5		
2TV6-2	6TV6-15 6TV7-15	4TV7-15	4TV6-15 4TV7-15		
2TV7-1	4TV6-15 4TV7-15	6TV6-5	6TV6-5 6TV7-5		
2TV7-2	6TV6-15 6TV7-15	6TV6-15	6TV6-15 6TV7-15		
4TV6-5	4TV6-5 4TV7-5	6TV7-5	6TV6-5 6TV7-5		
4TV6-15	4TV6-15 4TV7-15	6TV7-15	6TV6-15 6TV7-15		

Issued: June 15, 2012

Amanda Molina Manager of Revenue Requirements 505 Plaza Circle, Suite 200 Orange Park, FL 32073

TL715 - Access Services Tariff FPSC Scan Verified 7/18/2015

15. Access Service Interfaces and Transmission Specifications (Cont'd)

- 15.2 Special Access Service (Cont'd)
 - 15.2.2 Network Channel Interface (NCI) Codes (Cont'd)

(C) <u>Compatible Network Channel Interfaces</u> (Cont'd)

(6) <u>Digital Data</u>

Compatible NCIs		Compatible NCIs	
4DS8-15	4DS8-15*	4DU5-24 4DU5-24	
	4DU5-24 4DU5-48	4DU5-48 4DU5-48	
	4DU5-56 4DU5-96	4DU5-96 4DU5-96	
	6DU5-24 6DU5-48	4DU8-56 4DU5-56	
	6DU5-96	6DU5-24 6DU5-24	
		6DU5-48 6DU5-48	
		6DU5-56 6DU5-56	
		6DU5-96 6DU5-96	

* Available only as a cross connect of two digital channels at appropriate digital speeds at a Telephone Company Hub.

Issued: June 15, 2012

Effective: June 19, 2012

Amanda Molina Manager of Revenue Requirements 505 Plaza Circle, Suite 200 Orange Park, FL 32073

ACCESS SERVICE

15. <u>Access Service Interfaces and Transmission Specifications</u> (Cont'd)

15.2 Special Access Service (Cont'd)

15.2.2 Network Channel Interface (NCI) Codes (Cont'd)

(C) <u>Compatible Network Channel Interfaces</u> (Cont'd)

(7) <u>High Capacity</u>

Compatible NCIs_		Compatib	ole NCIs
4DS0-63	4DS0-63 4DU8-A,B, or C 6DU8-A,B, or C	4DS8-15J	4DU8-A 6DU8-A
4DS6-27	4DS6-27 4DU8-A,B, or C 6DU8-A,B, or C	4DS8-15K	4DU8-B 4DU8-C 6DU8-B 6DU8-C
4DS6-44	4DS6-44 4DU8-A,B, or C 6DU8-A,B, or C	4DS8-31	4DS8-31 4DU8-A,B, or C 6DU8-A,B, or C
4DS8-15	4DS8-15* 4DU8-B 6DU8-8	4DU8- A,B,or C	4DU8- A,B, or C

* Available only as a cross connect of two individual channels of 1.544 Mbps facilities at a Telephone Company Hub.

Issued: June 15, 2012

Effective: June 19, 2012

Amanda Molina Manager of Revenue Requirements 505 Plaza Circle, Suite 200 Orange Park, FL 32073

ACCESS SERVICE

15. <u>Access Service Interfaces and Transmission Specifications</u> (Cont'd)

15.3 Directory Access Service

15.3.1 Interface Group and Premise Interface Codes

When Directory Access Service is combined with Feature Group B, C or D Switched Access Service, the Premises Interface Code for the combination will be the available Premises Interface Code provided for the Feature Group B, C or D Switched Access Service ordered by the customer. Premises Interface Codes are described in Section 15.1.1(F), preceding.

When Directory Access Service is provided as a separate trunk group (not in combination with Switched Access Service) Interface Groups 2 through 10 as set forth in Section 15.1.1, preceding, are available. Only the following Premises Interface Codes are available when Directory Access Service is provided as a separate trunk group:

4DS9-15	6EA2-E	4RV2-0
4DS9-31	6EA2-M	4AH5-B
4DS0-63	4SF3	4AH6-C
4DS6-44		4AH6-D
4DS6-27		

15.3.2 Standard Transmission Specifications

Following is a matrix illustrating the transmission specifications available with Directory Access Service. Descriptions of the Standard Transmission Specifications, Type A and B, are set forth respectively in Section 15.1.2 (E) and (F), preceding.

	Transm	ission
Directory Access Service Provided in	Specific	ations
Combination with Switched Access Service	Type A	<u>Type B</u>
- Feature Group B		X
(Interface Groups 2 through 10)		
- Feature Group C		Х
- Feature Group D	Х	
Directory Access Service Not		
Combined with Switched Access Service		
 Routed Direct to DA location 		Х
(Interface Groups 2 through 10)		
- Routed via an access tandem	Х	
(Interface Groups 2 through 10)		

Issued: June 15, 2012

Amanda Molina Manager of Revenue Requirements

TL715 - Access Services Tariff FPSC Scan Verified 7/18/2015

505 Plaza Circle, Suite 200 Orange Park, FL 32073

ACCESS SERVICE

16. Public Packet Data Network Service

The Telephone Company's Public Packet Data Network Service is provided under its Interstate Access Service Tariff.

Issued: June 15, 2012

Effective: June 19, 2012

Amanda Molina Manager of Revenue Requirements 505 Plaza Circle, Suite 200 Orange Park, FL 32073

17. <u>Rates and Charges</u>

17.1 Carrier Common Line Access Service

This page intentionally left blank.

Issued: June 15, 2012

Effective: June 19, 2012

Amanda Molina Manager of Revenue Requirements 505 Plaza Circle, Suite 200 Orange Park, FL 32073

17. <u>Rates and Charges</u> (Cont'd)

17.2 Switched Access Service

Regulations concerning Switched Access Service are set forth in Section 6, preceding.

17.2.1	Nonrec	urring Charges	Rate	
	(A)	<u>Local Transport - Installation,</u> Per Entrance Facility		
		 Voice Grade Two-Wire Voice Grade Four-Wire High Capacity DS1 High Capacity DS3 	\$ 488.17 \$ 488.17 \$ 358.01 \$ 482.75	(R) (R)
	(B)	Interim NXX Translation		
		- Per Order, Per LATA or Market Area	\$ 238.67	(R)
	(C)	FGC and FGD Conversion of Multifrequency Address Signaling to SS7 Signaling or SS7 Signaling to Multifrequency Address Signaling		
		 Per 24 Trunks Converted or Fraction thereof, on a Per Order Basis 	\$ 479.49	(R)
	(D)	Trunk Activation		
		- Per 24 Trunks Activated or Fraction thereof, on a Per Order Basis	\$ 497.93	(R)
	(E)	<u>Flexible Automatic Number</u> Identification (Flex ANI)		
		- Per End Office, Per CIC	None	

Chase Custer Director of Finance 120 E. 1st Street Lewisville, AR, 71845 Effective: July 2, 2019

17. <u>Rates and Charges</u> (Cont'd)

17.2 <u>Switched Access Service</u> (Cont'd)

17.2.2 Local Transport, Premium Rates

Local	Transport, riennum Kates	Monthly	
(A)	Entrance Facility Per Termination	<u>Rate</u>	
	Voice Grade (2-Wire) Voice Grade (4-Wire) High Capacity DS1 High Capacity DS3	\$ 30.51 \$ 48.83 \$ 148.75 \$ 1,358.18	(R) (R)
(B)	<u>Direct Trunked Transport</u> Per Mile		
	(1) <u>Direct Trunked Facility</u> Per Mile		
	Voice Grade High Capacity DS1 High Capacity DS3	\$ 2.16 \$10.17 \$ 88.76	(R) (R)
	(2) <u>Direct Trunked Termination</u> Per Termination		
	Voice Grade High Capacity DS1 High Capacity DS3	\$ 21.84 \$ 52.88 \$ 339.56	(R) (R)
	(3) <u>Multiplexing</u> Per Arrangement		
	DS3 to DS1 DS1 to Voice	\$ 309.80 \$ 119.61	(R) (R)

Issued: June 18, 2019

Effective: July 2, 2019

Chase Custer Director of Finance 120 E. 1st Street Lewisville, AR, 71845

17. <u>Rates and Charges</u> (Cont'd)

17.2 <u>Switched Access Service</u> (Cont'd)

17.2.2 Local Transport, Premium Rates (Cont'd)

(C)	Tande	andem Switched Transport Monthly						
			Rate					
	(1)	<u>Tandem Switched Facility</u> Per Access Minute, Per Mile						
		OriginatingTerminating	\$.000188 \$.000203	(R)				
	(2)	<u>Tandem Switched Termination</u> Per Access Minute, Per Termination						
		OriginatingTerminating	\$.000979 \$.001062	(R)				
	(3)	<u>Tandem Switching</u> Per Access Minute, Per Tandem						
		OriginatingTerminating	\$.002468 \$.002679	(R)				
(D)		ork Blocking locked Call, Applied to FGD Only	\$.0166	(R)				
(E)	(Rese	rved for Future Use)						
(F)	<u>800 E</u> Per Q	Data Base Access Service Queries uery						
		BasicVertical Feature	\$.0053 \$.0059					

Chase Custer Director of Finance 120 E. 1st Street Lewisville, AR, 71845 Effective: July 2, 2019

17.	Rates	and Charge	<u>es</u> (Co	nt'd)		
	17.2	Switched	d Acce	ess Service (Cont'd)		
		17.2.3 <u>I</u>	End O	ffice, Premium Rates	Dete	
		((A)	Local Switching, Per Access Minute	<u>Rate</u>	
				- Originating - Terminating	\$.043625 \$.000700	(R
		((B)	<u>Information Surcharge</u> , Per Access Minute		
				- Originating - Terminating	(1) (1)	
		((C)	<u>FCC Transitional Charge</u> Per Access Minute		
				-Terminating Only	\$.000000	
		((D)	Local Transport Residual Interconnection		
				- Per Access Minute	\$.00000000	
(1)	Iı	nformation	Surc	charge rate amount is included in Le	ocal Switching rate amount.	

Issued: June 18, 2019

Chase Custer Director of Finance 120 E. 1st Street Lewisville, AR, 71845 Effective: July 2, 2019

 $7\ensuremath{\,^{th}}$ Revised Page 17-5 Cancels 6 $^{\rm th}$ Revised Page 17-5

R)

17.

ACCESS SERVICE

Rates	and Chai	rges (Co	nt'd)	
17.2	Switch	ed Acce	ess Service (Cont'd)	
	17.2.4	(Reser	ved for Future Use)	
	17.2.5	Directo	ory Assistance Service	
		(Reserv	ved for Future Use)	
	17.2.6	<u>Assum</u>	ed Minutes of Use	Per Month Per Line <u>or Trunk</u>
		(A)	Feature Group A, Two Way Calling (1510 Originating, 2685 Terminating)	4,195
		(B)	Feature Group A, Originating Only	1,510
		(C)	Feature Group A, Terminating Only	2,685
		(D)	Feature Group B, Two Way Calling (3132 Originating, 5568 Terminating)	8,700
		(E)	Feature Group B, Originating Only	3,132
		(F)	Feature Group B, Terminating Only	5,568

17.2.7 Operator Transfer Service Per Call Transferred

(Reserved for Future Use)

Issued: June 15, 2012

Effective: June 19, 2012

Amanda Molina Manager of Revenue Requirements 505 Plaza Circle, Suite 200 Orange Park, FL 32073

17.

ACCESS SERVICE

<u>Rates a</u>	ind Char	<u>ges</u> (Cont ² d)	
17.3	Special	Access Service	
	17.3.1	Surcharge for Special Access Service	
			Monthly <u>Rate</u>
		Per Voice Grade Equivalent	\$ 25.00
	17.3.2	Metallic Service	
		(Reserved for Future Use.)	
	17.3.3	Telegraph Grade Service	
		(Reserved for Future Use.)	
	17.3.4	Voice Grade Service	
		(Reserved for Future Use.)	
	17.3.5	Program Audio Service	
		(Reserved for Future Use.)	
	17.3.6	Video Service	
		(Reserved for Future Use.)	
	17.3.7	Digital Data Service	
		(Reserved for Future Use.)	

Issued: June 15, 2012

Amanda Molina Manager of Revenue Requirements 505 Plaza Circle, Suite 200 Orange Park, FL 32073

TL715 - Access Services Tariff FPSC Scan Verified 7/18/2015

17. <u>Rates and Charges</u> (Cont'd)

17.3 Special Access Service (Cont'd)

17.3.8 High Capacity Service

Regulations concerning High Capacity Service are set forth in Section 7.9, preceding.

		Monthly <u>Rate</u>	Nonrecurring Charge
(A)	<u>Channel Termination</u> Per Termination		
	- 1.544 Mbps	\$ 145.00	
	First Additional		\$ 745.00 \$ 335.00
	- 3.152 Mbps - 6.312 Mbps	ICB ICB	ICB ICB
		Monthly <u>Rate</u>	Nonrecurring <u>Charge</u>
(B)	Optional Features and Functions		
	(1) <u>Multiplexing</u>		·
	Per Arrangement		

-	DS1 to Voice	\$ 210.00	\$ 135.00
-	DS1 to DS0	\$ 210.00	\$135.00

17.3.9 Individual Case Basis (ICB) Filings

Rates and charges for Special Access Service provided on an Individual Case Basis (ICB) are filed following:

(Reserved for Future Use.)

Issued: June 15, 2012

Effective: June 19, 2012

Amanda Molina Manager of Revenue Requirements 505 Plaza Circle, Suite 200 Orange Park, FL 32073

ACCESS SERVICE

17. <u>Rates and (</u>	<u>Charges</u>	(Cont'd)	
17.4	Other S	Services		
	17.4.1	Access	Ordering	Charge
			tions concerning Access Ordering forth in Section 5, preceding.	
		(A)	Access Order Charge, Per Order	
			(Reserved for Future Use)	
		(B)	<u>Service Date Change Charge,</u> Per Order	\$ 26.21
		(C)	<u>Design Change Charge,</u> Per Order	\$ 26.21
		(D)	<u>Miscellaneous Service Order Charge,</u> Per Occurrence	
			(Reserved for Future Use)	
		(E)	Expedited Order Charge	
			(Reserved for Future Use)	

Issued: June 15, 2012

Effective: June 19, 2012

Amanda Molina Manager of Revenue Requirements 505 Plaza Circle, Suite 200 Orange Park, FL 32073

ACCESS SERVICE

17. <u>Rates and Charges</u> (Cont'd)

17.4 Other Services (Cont'd)

17.4.2 Additional Engineering

Regulations concerning Additional Engineering are set forth in Section 13.1, preceding.

Each Half Hour	or Fraction	<u>Thereof</u>

<u>Additi</u>	onal Engineering Periods	First Half Hour	Each Additional <u>Half Hour</u>
(A)	Basic Time, (normally scheduled working hours) Per Engineer	\$ 66.00	\$ 39.79
(B)	<u>Overtime,</u> (outside of normally scheduled working hours) Per Engineer	\$ 73.41	\$ 47.20

Issued: June 15, 2012

Effective: June 19, 2012

Amanda Molina Manager of Revenue Requirements 505 Plaza Circle, Suite 200 Orange Park, FL 32073

- 17. <u>Rates and Charges</u> (Cont'd)
 - 17.4 Other Services (Cont'd)

17.4.3 <u>Additional Labor</u> Regulations concerning Additional Labor are set forth in Section 13.2, preceding.

			Each Half Hour or	Fraction Thereof
	Additio	nal Labor Periods	<u>First Half Hour</u>	Each Additional <u>Half Hour</u>
	(A)	Installation or Repair - <u>Overtime</u> , (outside of normally scheduled working hours on a scheduled work day) Per Technician	\$ 29.31	\$ 3.10
		 <u>Premium Time</u>, (outside of scheduled work day) Per Technician 	\$ 32.42	\$ 6.21
			Each Half Hou	r or Fraction Thereof
	(B)	Standby		Rate
		- <u>Basic time</u> , (normally scheduled wo Per Technician	orking hours)	\$ 17.91
		- <u>Overtime</u> , (outside of normally scl hours on a scheduled w Per Technician		\$ 21.01
		- <u>Premium Time</u> , (outside of scheduled w Per Technician	vork day)	\$ 24.12
Issued: June 15, 2012		Amanda Molin	a _	Effective: June 19, 2012

Amanda Molina Manager of Revenue Requirements 505 Plaza Circle, Suite 200 Orange Park, FL 32073

.

ACCESS SERVICE

17. <u>Rates and Charges</u> (Cont'd)

17.4 Other Services (Cont'd)

17.4.3 Additional Labor (Cont'd)

Each Half Hour or Fraction Thereof

<u>Additi</u>	onal Labor Periods	<u>First Half Hour</u>	Each Additional <u>Half Hour</u>
(C)	<u>Testing and Maintenance</u> with other Telephone Comp or Other Labor	anies.	
	- <u>Basic Time</u> , (normally scheduled working hours) Per Technician	\$ 44.12	\$ 17.91
	- <u>Overtime</u> , (outside of normally scheduled working hou on a scheduled work da Per Technician		\$ 21.01
	 <u>Premium Time</u>, (outside of scheduled work day) Per Technician 	\$ 50.33	\$ 24.12

Issued: June 15, 2012

Effective: June 19, 2012

Amanda Molina Manager of Revenue Requirements 505 Plaza Circle, Suite 200 Orange Park, FL 32073

ACCESS SERVICE

17. <u>Rates and Charges</u> (Cont'd)

17.4 Other Services (Cont'd)

17.4.4 Miscellaneous Services

Regulations concerning Miscellaneous Services are set forth in Section 13.3, preceding.

Each Half Hour or Fraction Thereof

Additional Labor Periods		<u>First Half Hour</u>	Each Additional <u>Half Hour</u>
(A)	Additional Cooperative Acceptance Testing – Switched Access		
	 <u>Basic Time</u>, (normally scheduled working hours) Per Technician 	\$ 43.75	\$ 17.54
	- <u>Overtime</u> , (outside of normally scheduled working hour on a scheduled work day Per Technician		\$ 20.81
	 <u>Premium Time</u>, (outside of scheduled work day) Per Technician 	\$ 50.29	\$ 24.08
(B)	(Reserved for Future Use.)		
(C)	(Reserved for Future Use.)		

Issued: June 15, 2012

Amanda Molina Manager of Revenue Requirements 505 Plaza Circle, Suite 200 Orange Park, FL 32073

TL715 - Access Services Tariff FPSC Scan Verified 7/18/2015

- 17. <u>Rates and Charges</u> (Cont'd)
 - 17.4 Other Services (Cont'd)
 - 17.4.4 Miscellaneous Services
 - (D) <u>Additional Cooperative Acceptance</u> <u>Testing – Special Access</u>

Testing Periods

Basic Time, Overtime and Premium Time See the rates in Section 17.4.3(C)

(E) <u>Additional Manual</u> <u>Testing - Special Access</u>

Each Half Hour or Fraction Thereof

Additional Labor Periods	<u>First Half Hour</u>	Each Additional <u>Half Hour</u>
- <u>Basic Time</u> , (normally scheduled working hours) Per Technician	\$ 43.93	\$ 17.72
 <u>Overtime</u>, (outside of normally scheduled working hours on a scheduled work day) Per Technician 		\$ 20.91
 Premium Time, (outside of scheduled work day) Per Technician 	\$ 50.31	\$ 24.10

Issued: June 15, 2012

Effective: June 19, 2012

Amanda Molina Manager of Revenue Requirements 505 Plaza Circle, Suite 200 Orange Park, FL 32073

17. <u>Rates and Charges</u> (Cont'd)

17.4 Other Services (Cont'd)

17.4.4 Miscellaneous Services

		<u>First Half Hour</u>	Each Additional <u>Half Hour</u>
(F)	Maintenance of Service		
	- <u>Basic Time</u> , (normally scheduled working hours) Per Technician	\$ 80.00	\$ 55.00
	 <u>Overtime</u>, (outside of normally scheduled working hours on a scheduled work day) Per Technician 	\$ 90.00	\$ 65.00
		Monthly Rate	Nonrecurring <u>Charge</u>
(G)	<u>Telecommunications Service</u> <u>Priority</u>		
	- Per service arranged		\$ 64.00
	- Administrative Maintenance Service	\$ 3.00	
(H)	Controller Arrangement		Monthly <u>Rate</u>
	- Per Arrangement		N/A

Issued: June 15, 2012

Amanda Molina Manager of Revenue Requirements 505 Plaza Circle, Suite 200 Orange Park, FL 32073

TL715 - Access Services Tariff FPSC Scan Verified 7/18/2015

17.

ACCESS SERVICE

Rates a	and Char	ges (Cont'd)		
17.4	Other Services (Cont'd)			
	17.4.4	Miscellaneou		
		(I) <u>Press</u>	ubscription Service	Nonrecurring Charge
		(1)	IntraLATA PIC change only	\$ 1.78
		(2)	IntraLATA PIC change with InterLATA PIC change	\$.54
		(3)	Unauthorized PIC Change Charge	\$ 1.78
	17.4.5	Special Feder	ral Government Access Services	
		(Reserved for	r Future Use)	
	17.4.6	6 Special Facilities Routing of Access Services		
		(Reserved for	r Future Use)	
	17.4.7	Specialized S	Service or Arrangements	

(Reserved for Future Use)

Issued: June 15, 2012

Amanda Molina Manager of Revenue Requirements 505 Plaza Circle, Suite 200 Orange Park, FL 32073

TL715 - Access Services Tariff FPSC Scan Verified 7/18/2015