## Case Nos. 1D98-0713 and 1D98-0727

Florida Water Services Corporation vs. Florida Public Service Commission ("PSC"); Sugarmill Woods Civic Association, Inc. vs. Southern States Utilities, Inc. and the PSC

vs. Joseph J. DeRouin, et al.

PSC Docket No. 920199-WS

Charles L. Sweat

Late File Exhibit #97

Docket No. 920199-WS

# Containing

Hartman & Associates Preliminary report on Putnman County Systems - 126 pages

13781 NOV 23 NOTE PROCERCORDS/REPORTING

# PRELIMINARY

Prepared for: Southern States Utilities, Inc. 1000 Color Place Apopka, Florida 32703

Prepared by:
Hartman & Associates, Inc.
201 East Pine Street, Suite 1000
Orlando, Florida 32801

October 1992

#### TABLE OF CONTENTS

Section No.		Title	<u>Page</u>	
1.0	INTRODUCTION			
	1.1	Objective	1-1	
	1.2	Background	1-1	
	1.3	Scope of Services	1-1	
2.0	EXIS			
	2.1	General	2-1	
	2.2	Service Area	2-1	
		2.2.1 Wootens	2-1	
		2.2.2 Silver Lake Oaks	2-2	
		2.2.3 St. Johns Highlands	2-2	
		2.2.4. Beechers Point	2-3	
		2.2.5 Pomona Park	2-4	
		2.2.6 Hermits Cove	2-5	
		2.2.7 River Park	2-6	
3.0	WAT			
	3.1	General	3-1	
	3.2	Water Quality	3-1	
	3.3	Water Treatment Alternatives	3-2	
		3.3.1 Theory	3-2	

### TABLE OF CONTENTS (CON'T)

Section No.			Title	Page
4.0	ALT			
	4.1	Genera	վ	4-1
		4.1.1	Wootens	4-1
		4.1.2	Silver Lake Oaks	4-2
		4.1.3	St. Johns Highlands	4-3
		4.1.4	Beechers Point	4-3
		4.1.5	Pomona Park	4-4
		4.1.6	Hermits Cove	4-5
		4.1.7	River Park #3	4-5
5.0	ELECTRICAL			
	5.1	Existin	g Facilities	5-1
		5.1.1	General	5-1
		5.1.2	Wooten	5-1
		5.1.3	Silver Lake Oaks	5-1
		5.1.4	Beechers Point	5-2
		5.1.5.	Pomona Park	5-3
		5.1.6	Hermits Cove	5-3
		5.1.7	River Park #3	5-3
	5.2	Alterna	5-4	
		5.2.1	Wootens	5-4
		5.2.3	St. Johns Highlands	5-4
		5.2.4	Beechers Point	5-4
		5.2.5	Pomona Park	5-4
		5.2.3	Hermits Cove	5-5
		5.2.4	River Park #3	5-5

### TABLE OF CONTENTS (CON'T)

Section No.		Title	Page_		
6.0	SUMMARY				
	6.1	General	6-1		
	6.2	Observations	6-1		
	6.3	Conclusions	6-1		
	6.4	Recommendations	6-1		
	APPI	ENDICES			
	Α -	Wootens			
	В -	- Silver Lake Oaks			
	С -	- St. Johns Highlands			
	Ъ -	- Beechers Point			
	Е -	- Pomona Park			
	F -	- Hermits Cove			
	G.	- River Park #3			



#### 1.1 OBJECTIVE

The purpose of this report is to provide Southern States Utilities (SSU), Inc. with a plan to construct facility improvements to the current water supply, storage and distribution system necessary to correct existing deficiencies, water quality violations to and serve existing and future demand.

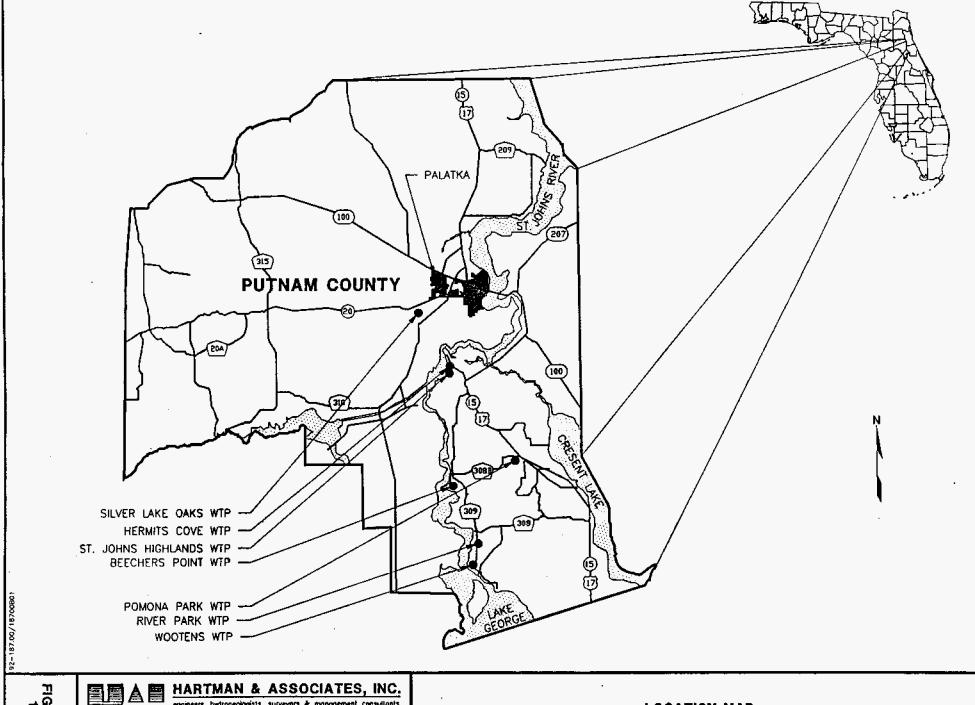
Many of the Putnam County drinking water systems currently have noted problems with water quality or other facility deficiencies. Recent discussions and correspondence with the local FDER office on correcting the above referenced problems has prompted the preparation of this report.

#### 1.2 BACKGROUND

Through the years, SSU has purchased or constructed water supply, storage, treatment and distribution systems for several small developments in Putnam County. SSU currently owns and operates thirteen (13) water supply, storage, treatment and distribution systems in Putnam County. However, seven (7) of these facilities have difficulties and were identified for inspection and planning. Figure 1-1 shows the approximate location of these systems. Many of these facilities currently have problems with water quality or other facility deficiencies. Unfortunately, many of these system serve less than 100 customers and therefore have a very small rate base. Due to the close proximity of these water supplies to the St. Johns River, many of the wells have had recent problems with water quality exceeding the FDER and Federal limits, such as high chlorides and total dissolved solids (TDS). In addition, many of the water supply wells are shallow in depth and have had problems with high levels of iron and manganese, typical of shallow wells.

#### 1.3 SCOPE OF SERVICES

The scope of services for this project considered the following five (5) tasks:



FIGURE



engineers, hydrogeologists, surveyors & management consultants

201 EAST PINE STREET - SUITE 1000 - ORLANDO, FL 32601 FELEPHONE (407) 839-3955 - FAX (407) 839-3790

**LOCATION MAP** 

- Collect and review all pertinent water system data.
- Perform site visits and inspections of each facility.
- Prepare a well illustrated draft report describing the findings and recommendations for improvements.
- Meet with SSU staff to review the draft report.
- Prepare final report.

# EXISTING FACILITIES PRELIMINARY

#### 2.1 **GENERAL**

This section will review the existing facilities at the water systems inspected during field inspections. This review will consist of describing each water treatment plant facilities, their respective service area, number of active customers and current mode of operation.

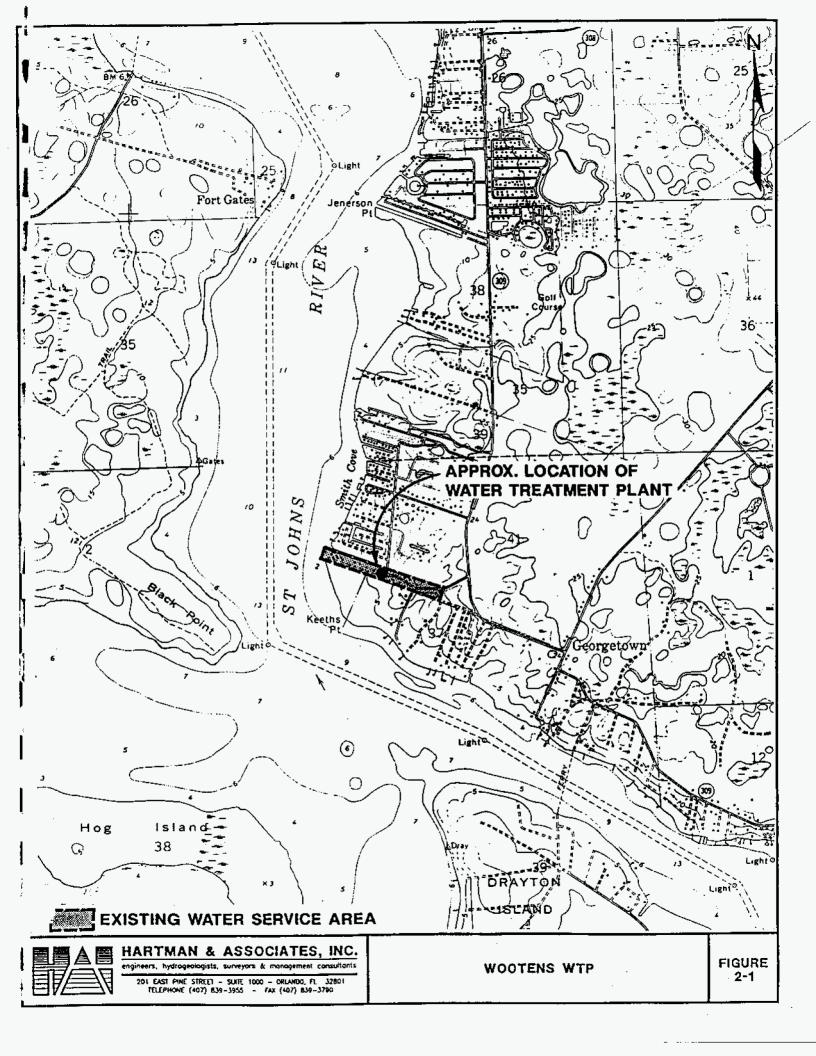
#### 2.2 WATER PLANT FACILITIES AND OPERATION DESCRIPTION

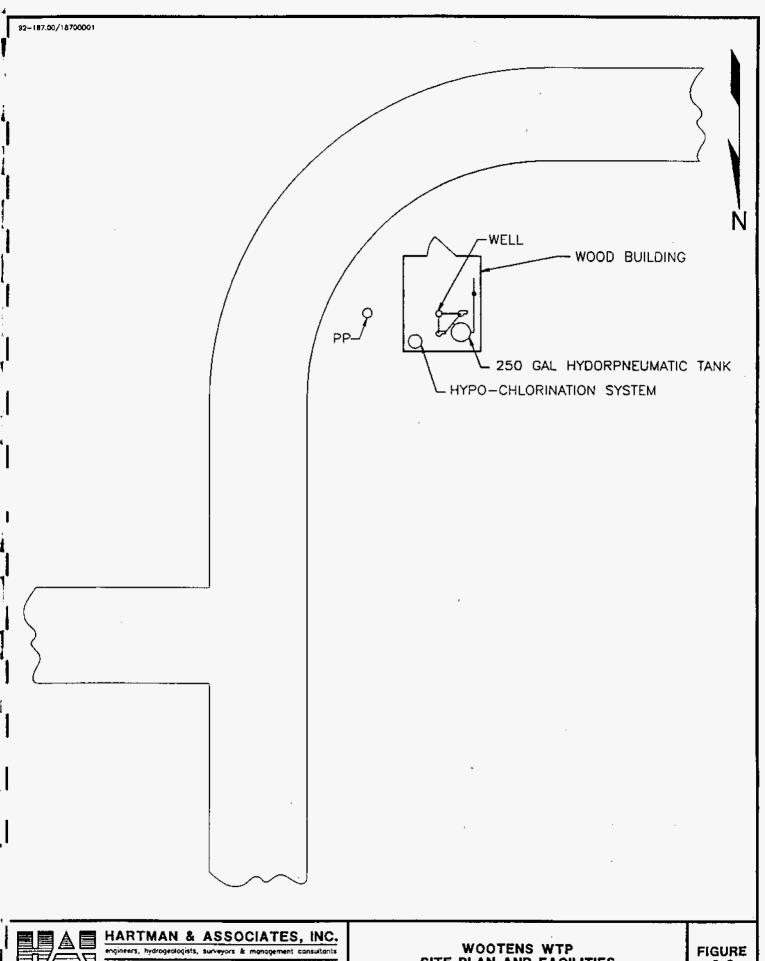
#### 2.2.1 Wootens

The Wootens water system is located in the southern part of Putnam County on the eastern banks of the St. Johns River just west of County Road 309. Figure 2-1 shows the general location of the Wootens water plant and the Wootens service area. The design flow for the Wootens water supply and distribution system is approximately 60,000 gpd. Recent records show that the average daily demand on this system is approximately 4,000 gpd and the system currently has 21 active customers.

The existing water supply, treatment and storage facilities consist of one (1) two-inch water supply well, two (2) well pumps and one (1) 250 gallon hydropneumatic pressure tank. The system currently operates by one of the two (2) well pumps drawing water supply from the well and pump directly into the hydropneumatic tank. The raw water is chlorinated prior to discharge into the tank. The distribution system is fed from the hydropneumatic tank. Figure 2-2 illustrates the existing facilities at the Wootens WTP.

Recent FDER inspections for water quality have noted levels in excess of the MCL's for Color, odor and turbidity. The laboratory results for water quality indicate that the turbidity levels average 16.8 NTU, the color levels average 26 CU and the odor levels average 5.75. A copy of the correspondence with FDER are provided in Appendix A.







201 EAST PINE STREET - SUITE 1000 - ORLANDO, FL 32801 TELEPHONE (407) 839-3955 - FAX (407) 839-3790

WOOTENS WTP SITE PLAN AND FACILITIES

2-2

#### 2.2.2 Silver Lake Oaks

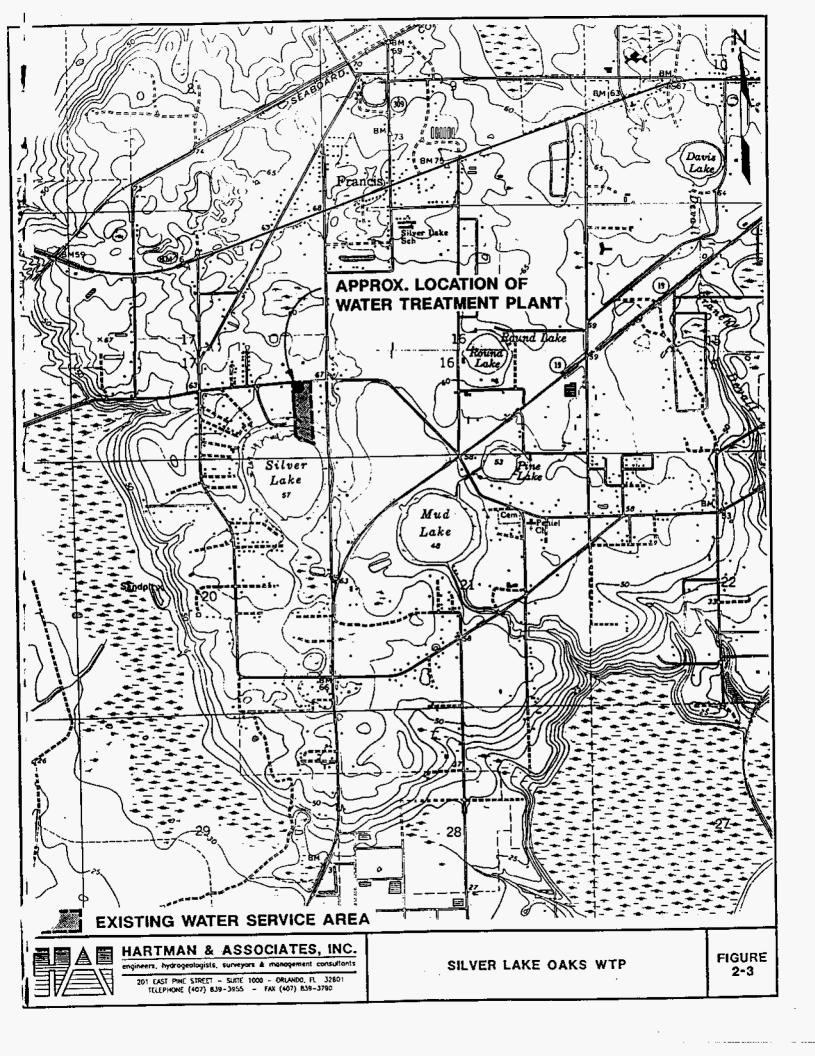
The Silver Lake Oaks water system is located in the central part of Putnam County, west of the City of Palatka on Newton Road. Figure 2-3 shows the general location of the Silver Lake Oaks water plant and the Silver Lake Oaks service area. The design flow for the Silver Lake Oaks water supply and distribution system is approximately 72,000 gpd. Recent records show that the average daily demand on this system is approximately 9,000 gpd, and the system currently has 30 active connections.

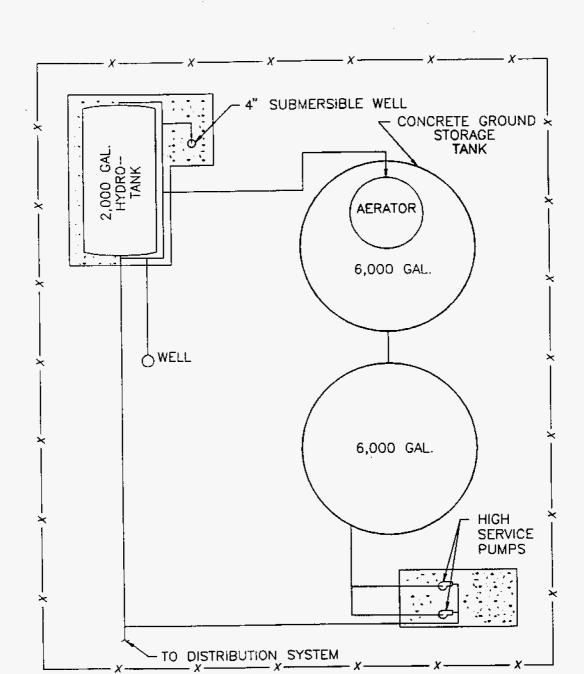
The existing water supply, treatment and storage facilities consist of two (2) four-inch water supply wells, two (2) submersible well pumps, two (2) 6,000 gallon storage tanks with an aerator, two (2) 5 hp high service pumps and one (1) 2,000 gallon hydropneumatic pressure tank. The system currently operates by one of the two (2) well pumps draw water supply from their respective well and pump directly into the ground storage tanks. The two (2) ground storage tanks are operated in series. The first tank has the aerator and receives the raw ground water. The second tank receives water from the first and is the source of water for the high service pumps. The raw water is chlorinated prior to discharge into the hydropneumatic tank. The distribution system is fed from the hydropneumatic tank. Figure 2-4 illustrates the existing facilities at the Silver Lake Oaks WTP.

The system is fairly new and in good condition. This system has had previous problems with high levels of iron and manganese in the raw water. Recent reinspection analysis of the raw water have cleared the system from noted FDER quality problems. A copy of the correspondence with FDER is provided in Appendix B.

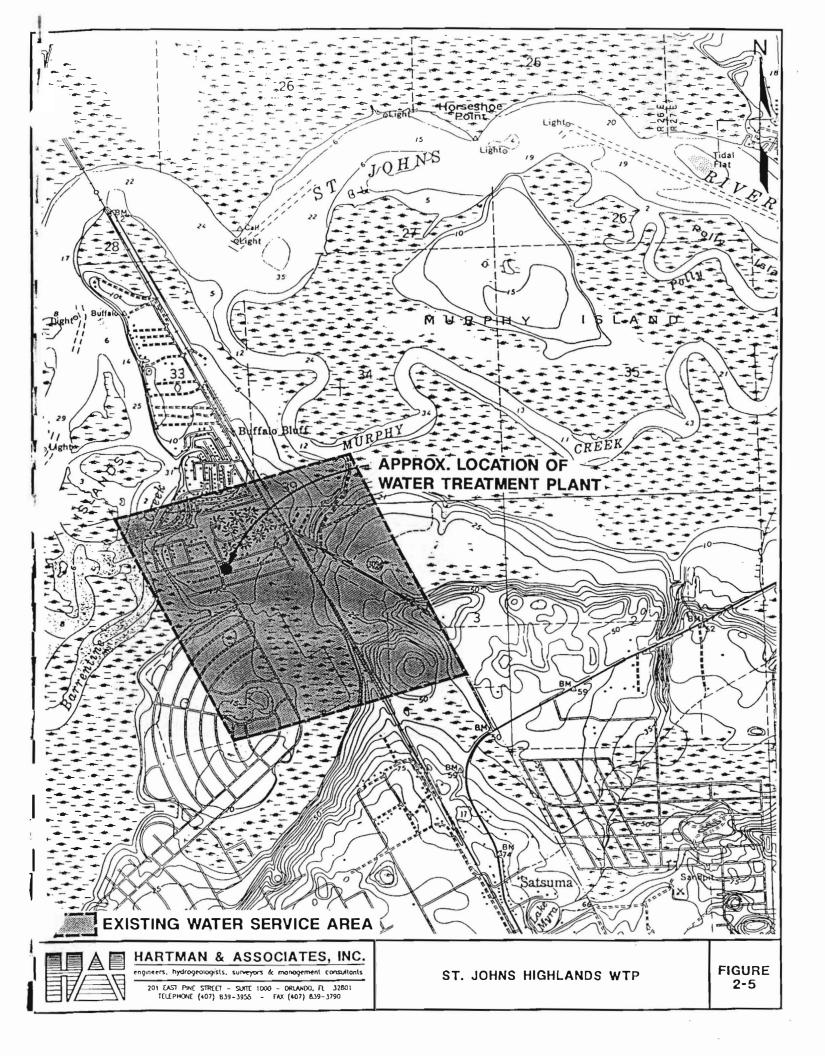
#### 2.2.3 St. Johns Highlands

The St. Johns Highlands water system is located in the central part of Putnam County, just south of Murphy Creek and east of the St. Johns River off State Road 309 C. Figure 2-5 shows the general location of the St. Johns Highlands water plant and the St. Johns Highlands service area. The design flow for the St. Johns Highlands water supply and distribution system is approximately 72,000 gpd. Recent records show that the average daily demand on this system is approximately 12,000 gpd and the system









currently has 81 active customers. Recently, the system has been receiving all of its water supply through an interconnect with the Hermits Cove water system.

The existing water supply, treatment and storage facilities consist of two (2) water supply wells, two (2) submersible well pumps, two (2) 6,000 gallon storage tanks with an aerator, two (2) 5 hp Peerless high service pumps and one (1) 2,000 gallon hydropneumatic pressure tank. The system currently operates by one of the two (2) well pumps draw water supply from their respective well and pump directly into the ground storage tanks. The two (2) ground storage tanks are operated in series. The first tank has the aerator and receives the raw ground water. The second tank receives water from the first and is the source of water for the high service pumps. The raw water is chlorinated prior to discharge into the hydropneumatic tank. The distribution system is fed from the hydropneumatic tank. Figure 2-6 illustrates the existing facilities at the St. Johns Highlands WTP.

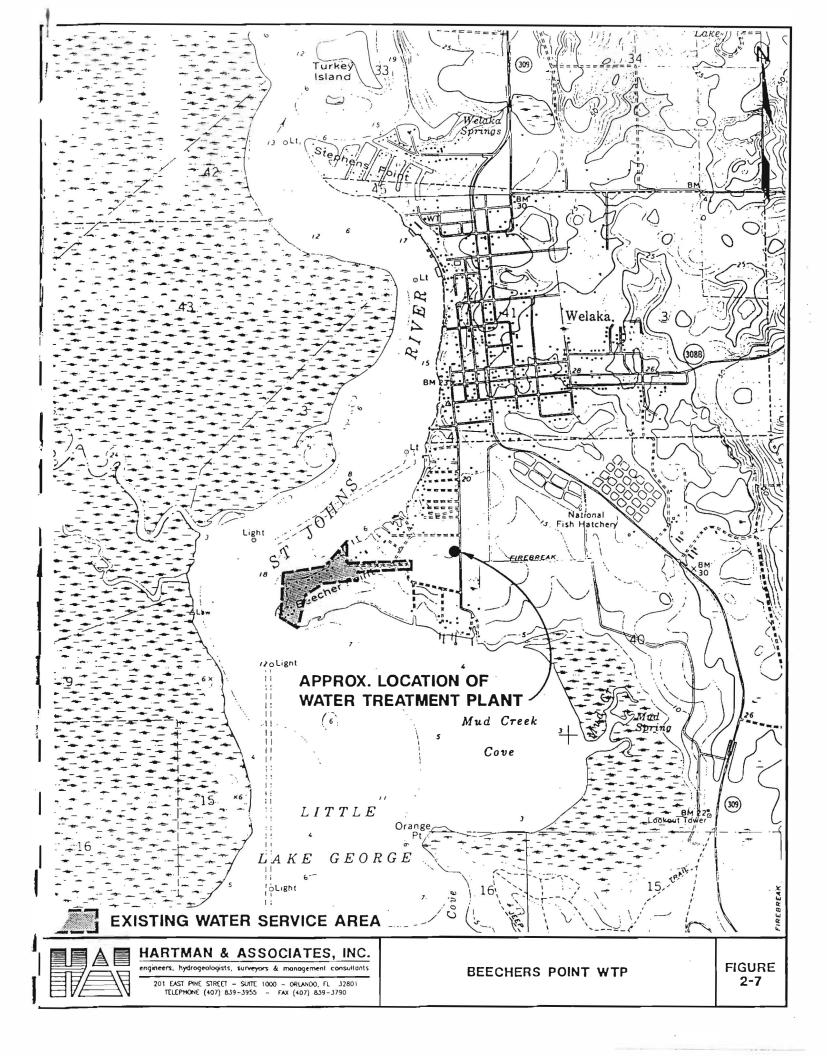
The system is old and in fair condition. This system has had previous problems with some household cleaning items, such as insects in the ground storage tank and an unsealed hatch on the storage tank noted in recent FDER inspection reports. Recent water quality data has shown levels in excess of the MCL's for both chlorides and TDS. These levels were noted from laboratory results only, not be FDER. The system is currently off-line until the seal around the storage tank hatch can be refurbished.

#### 2.2.4 Beechers Point

The Beechers Point water system is located in the southern part of Putnam County, just north of Little Lake George and east of the St. Johns River off Beechers Point Drive. Figure 2-7 shows the general location of the Beechers Point water plant and the Beechers Point service area. The design flow for the Beechers Point water supply and distribution system is approximately 122,000 gpd. Recent records show that the average daily demand on this system is approximately 24,000 gpd and the system currently has 37 active customers.

The existing water supply, treatment and storage facilities consist of two (2) four-inch water supply wells, two (2) submersible well pumps, one (1) 40,000 gallon storage





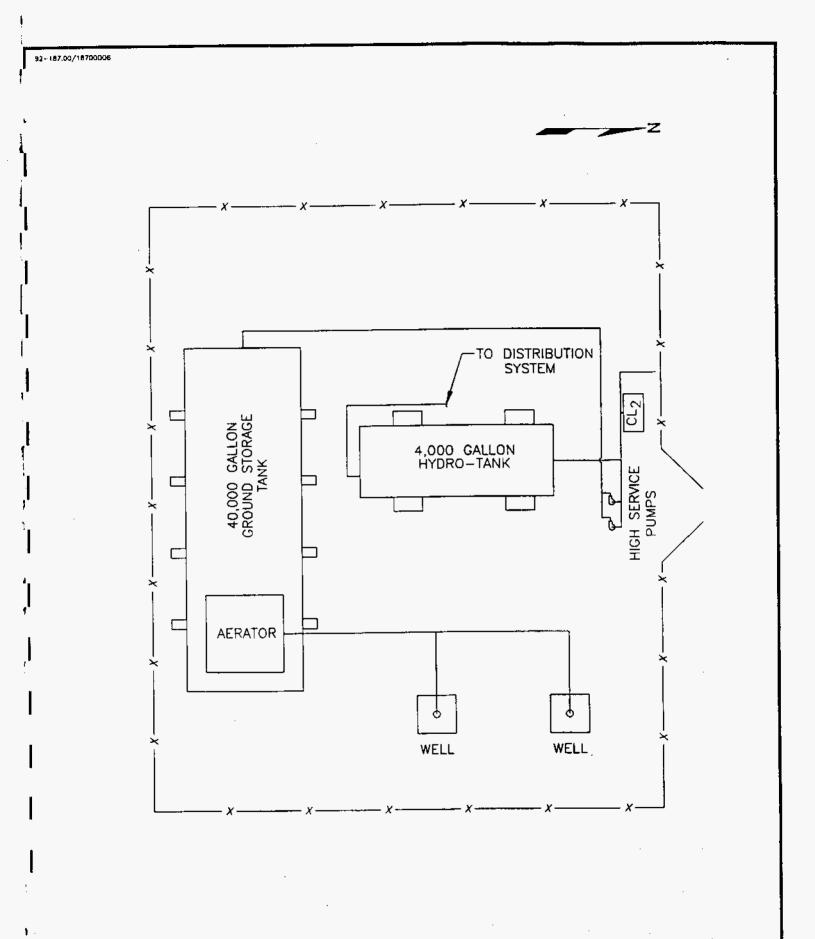
tank with an aerator, two (2) 7.5 hp high service pumps and one (1) 4,000 gallon hydropneumatic pressure tank. The system, when on-line operates by one of the two (2) well pumps draw water supply from their respective well and pump directly into the aerator at the ground storage tank. The high service pumps pull the raw water from the ground storage tank and pump into the hydropneumatic tank. The raw water is chlorinated prior to discharge into the hydropneumatic tank. The distribution system is fed from the hydropneumatic tank. Figure 2-8 illustrates the existing facilities at the Beechers Point WTP.

Overall, the plant is in good condition. This system has had previous problems with high levels of sodium (Na), chlorides (Cl) and total dissolved solids (TDS) in the raw water. The laboratory results for water quality indicate that the sodium levels average 190 mg/l, the chloride levels average 352 mg/l and the TDS levels average 904 mg/l. A copy of the correspondence with FDER is provided in Appendix D. In addition, several household items have been noted during the inspections by FDER staff. These items include; rust on the ground storage tank underneath the aerator and sulfur bacteria growth on the tank. Low chlorine residuals have also been noted in parts of the distribution system.

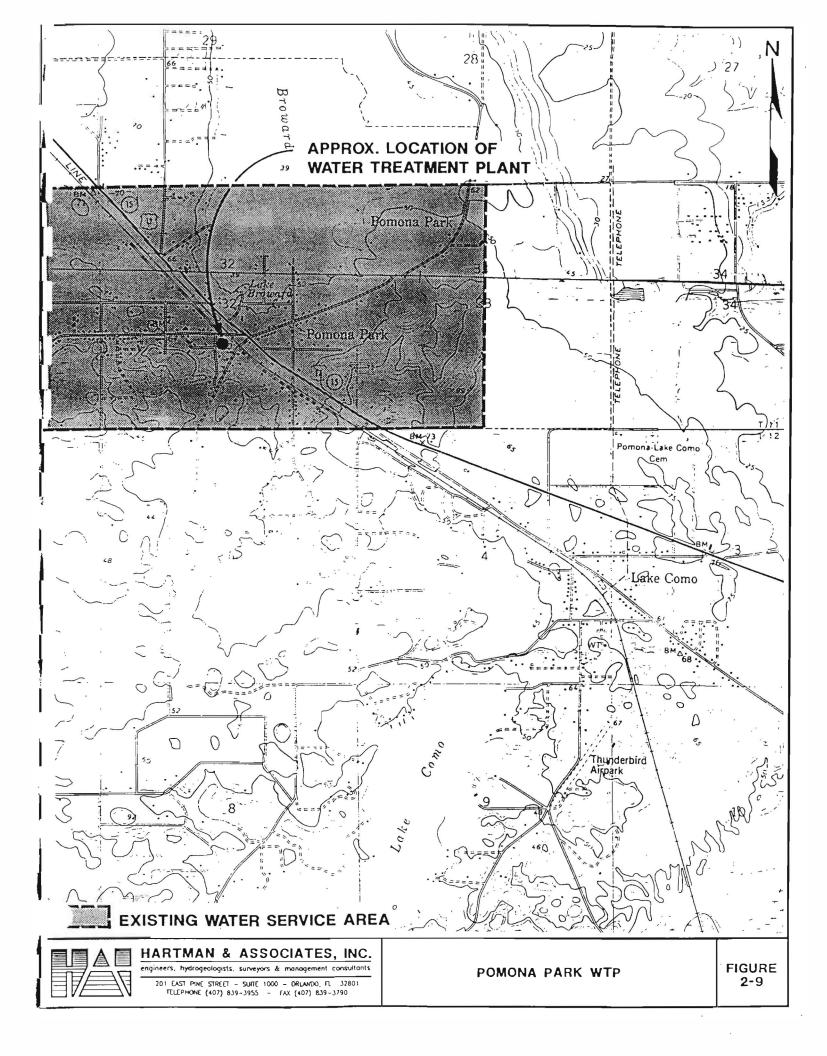
#### 2.2.5 Pomona Park

The Pomona Park water system is located in the south eastern part of Putnam County, south of Lake Broward off of State Road 17 in the City of Pomona Park. Figure 2-9 shows the general location of the Pomona Park water plant and the Pomona Park service area. The design flow for the Pomona Park water supply and distribution system is approximately 187,000 gpd. Recent records show that the average daily demand on this system is approximately 29,000 gpd and the system currently has 175 active customers.

The existing water supply, treatment and storage facilities consist of two (2) four-inch water supply wells, two (2) well pumps (one submersible and one vertical turbine) and one (1) 5,000 gallon hydropneumatic pressure tank. The system currently operates by one of the two (2) well pumps draw water supply from their respective well and pump directly into the hydropneumatic tank. The raw water is chlorinated prior to discharge







into the hydropneumatic tank. The distribution system is fed from the hydropneumatic tank. Figure 2-10 illustrates the existing facilities at the Pomona Park WTP.

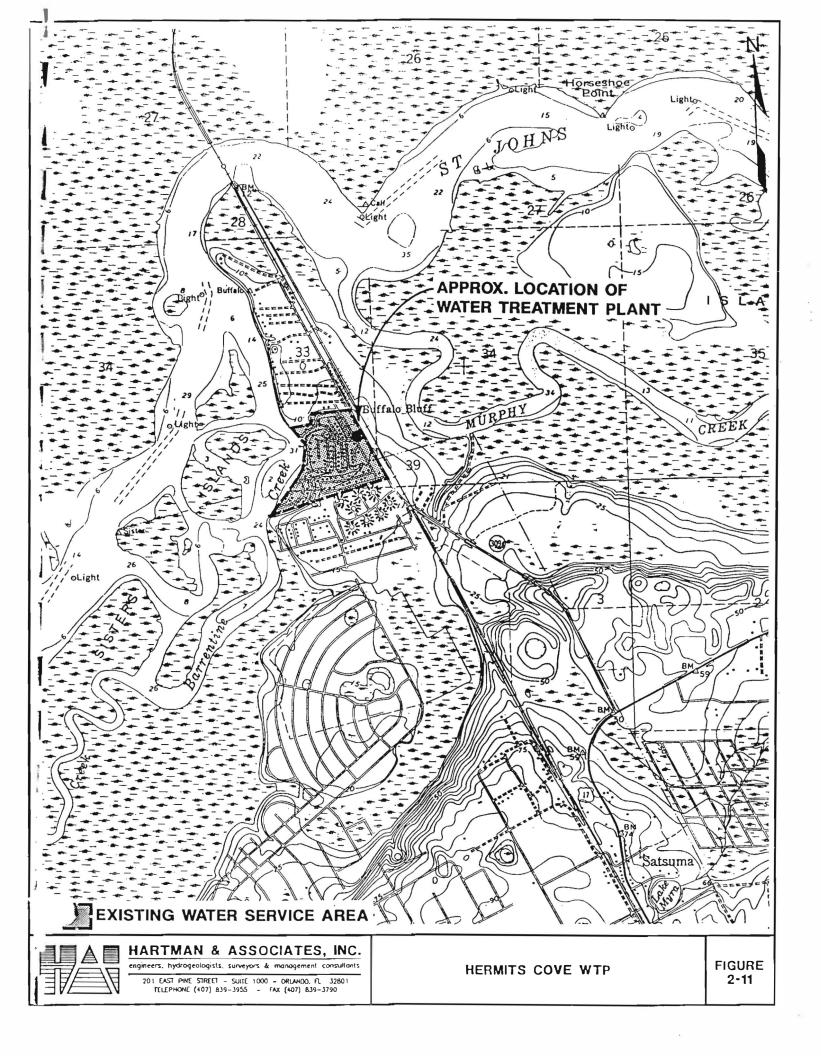
This system has had previous problems with high levels of Manganese (Mn) in the raw water. The laboratory results for water quality indicate that the manganese levels average 0.060 mg/l. A copy of the correspondence with FDER is provided in Appendix E.

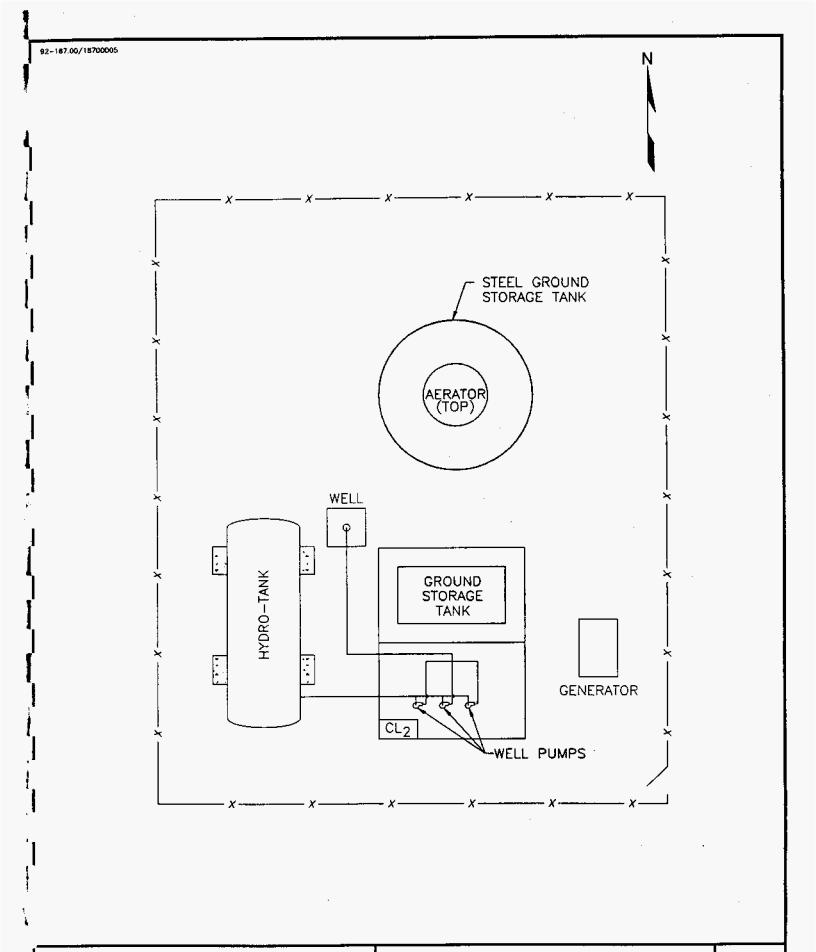
#### 2.2.6 Hermits Cove

The Hermits Cove water system is located in the central part of Putnam County, west of Murphy Creek and Murphy Island and east of the St. Johns River on County Road 309 B. Figure 2-11 shows the general location of the Hermits Cove water plant and the Hermits Cove service area. The design flow for the Hermits Cove water supply and distribution system is approximately 187,000 gpd. Recent records show that the average daily demand on this system is approximately 41,000 gpd and the system currently has 180 active customers.

The existing water supply, treatment and storage facilities consist of two (2) water supply wells, two (2) well pumps, one (1) 40,000 gallon storage tank, two (2) 7.5 hp high service pumps and one (1) 4,000 gallon hydropneumatic pressure tank. The system currently operates by one of the two (2) well pumps draw water supply from their respective well and pump directly into the ground storage tank. The high service pumps pull the raw water from the ground storage tank and pump into the hydropneumatic tank. The raw water is chlorinated prior to discharge into the hydropneumatic tank. The distribution system is fed from the hydropneumatic tank. Figure 2-12 illustrates the existing facilities at the Hermits Cove WTP.

The system is old and some plant components are in poor condition. A new emergency power generator was recently installed. This system has had previous problems with high levels of Manganese (Mn) and total dissolved solids (TDS) in the raw water. The water quality laboratory results indicate the manganese levels average 0.48 mg/l and the TDS levels average 731 mg/l.







HARTMAN & ASSOCIATES, INC.

engineers, hydrogeologists, aurveyors & monagement consultants
201 EAST PINE STREET - SUITE 1000 - ORLANDO, FL. 32801
TELEPHONE (407) 839-3955 -- FAX (407) 839-3790

HERMITS COVE SITE PLAN AND FACILITIES

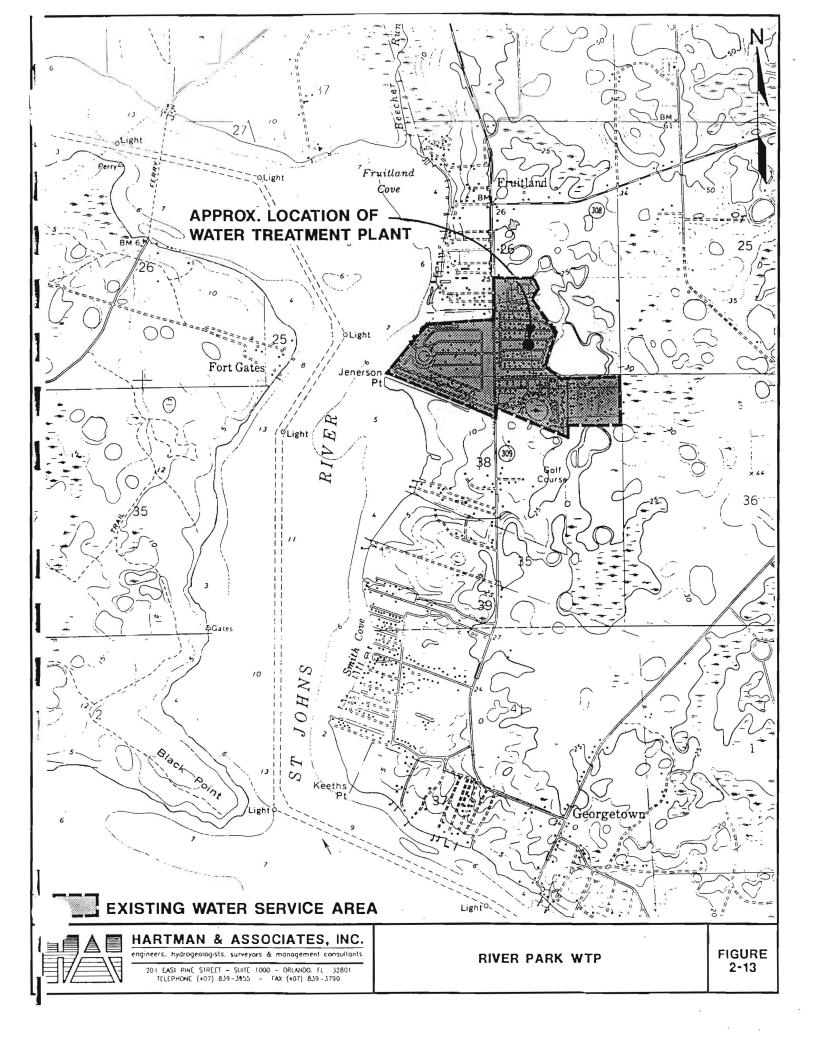
FIGURE 2-12

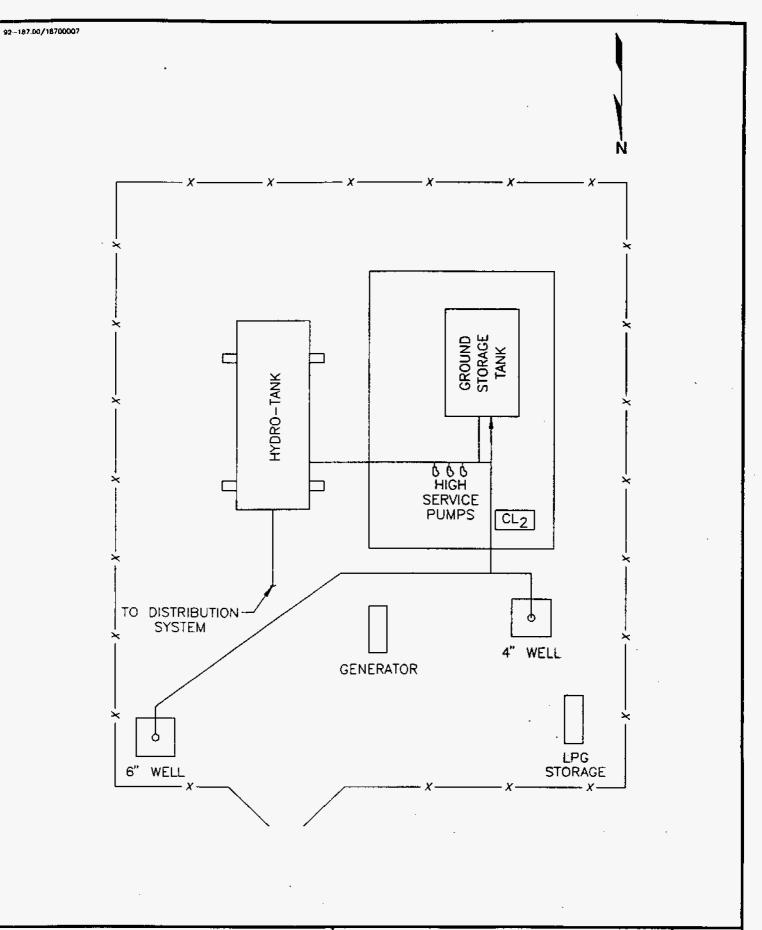
#### 2.2.7 River Park

The River Park water system is located in the southern part of Putnam County, west of Lake Maxine and east of the St. Johns River on County Road 309. Figure 2-13 shows the general location of the River Park water plant and the River Park service area. The design flow for the River Park water supply and distribution system is approximately 370,000 gpd. Recent records show that the average daily demand on this system is approximately 26,000 gpd and the system currently has 363 active customers.

The existing water supply, treatment and storage facilities consist of two (2) water supply wells, two (2) well pumps, one (1) 40,000 gallon storage tank with an aerator, two (2) 7.5 hp high service pumps and one (1) 4,000 gallon hydropneumatic pressure tank. The system currently operates by one of the two (2) well pumps draw water supply from their respective well and pump directly into the ground storage tank. The high service pumps pull the raw water from the ground storage tank and pump into the hydropneumatic tank. The raw water is chlorinated prior to discharge into the hydropneumatic tank. The distribution system is fed from the hydropneumatic tank. Figure 2-14 illustrates the existing facilities at the River Park #3 WTP

A new emergency power generator was recently installed. This system has had previous problems with high levels of Iron (Fe) in the raw water and several housekeeping cleaning items. The laboratory results for water quality indicate the iron levels average 0.575 mg/l. A copy of the correspondence with FDER is provided in Appendix G. These household items include; minor leaks at the piping manifold and iron settlement on the aerator.







HARTMAN & ASSOCIATES, INC.

engineers, hydrogeologists, surveyors & management consultants

201 EAST PINE STREET - SUITE 1000 - ORLANDO, FL 32801 TELEPHONE (407) 839-3555 - FAX (407) 839-3790 RIVER PARK SITE PLAN AND FACILITIES

FIGURE 2-14

# WATER QUALITY AND TREATMENT

#### 3.1 GENERAL

This section will review the water quality problems noted in the water systems in Putnam County and discuss some alternative methods of treatment. This section will only review the theoretical aspects of water quality and treatment. The subsequent section will discuss recommendations and construction cost estimates.

#### 3.2 WATER QUALITY REGULATIONS

This section will review the current state and federal water quality regulations and also review alternative methods of treating several specific water quality problems.

The water distribution and treatment facilities must meet the requirements of the FDER and United States Environmental Protection Agency (USEPA). The primary rules and regulations which apply to this facility are Chapters 17-550, 17-555 and 17-560, of the Florida Administrative Code (FAC), as well as the amendments to the Safe Drinking Water Act (SDWA). The purpose of these rules are to assure that public water systems supply drinking water which meets the minimum requirements of the SDWA (PL 93-523) and the Florida Safe Drinking Water Act (Sections 403.850-403.864 of the Florida Statutes). Generally, the state rules adopt the national primary and secondary drinking water standards of the federal government and otherwise create additional rules to fulfill state and federal requirements.

Chapter 17-550, Permitting and Construction of Public Water Systems, FAC, establishes the requirements for permitting, construction, and operation and maintenance of a public water system from collection through treatment, storage and distribution. In general, this rule establishes setback requirements for water supply wells, number of water supply wells required, the method of construction of the water supply wells, requirements of water treatment, storage and distribution facilities, cross-connection control, and water, field and other samples required for permitting. In addition, this rule sets forth the requirements for permitting various types of raw water supply, treatment, storage and distribution systems.

Chapter 17-550, Drinking Water Standards, Monitoring, and Reporting, FAC, set forth the water quality standards that must be met, the collection and analyses of water samples, monitoring frequency and reporting requirements. Summarized in Table 3-1 are the primary and secondary standards that must be met by the Putnam County water treatment facilities.

Chapter 17-560, Requirements for Public Water Systems Out of Compliance, FAC, sets forth the acts that are prohibited and therefore considered violations, requirements for public notification and requirements for variances, exemptions and waivers.

#### 3.3 WATER TREATMENT ALTERNATIVES

The following section will review the theoretical aspects of the specific water quality problems noted in the field inspection and engineering evaluation of the Putnam County Water Systems. The water treatment alternatives to be evaluated are the removal of manganese, iron, chlorides, TDS, sodium, turbidity, color and odor.

#### 3.3.1 Theory

#### Iron and Manganese

Removing high levels of iron and manganese can be evaluated in the same manner, due to the extreme similarities in these two elements. The most popular approach used involves oxidation of the more soluble iron (II) and manganese (II) sometimes encountered in natural water to the relatively insoluble iron (III) and manganese (IV) complexes. The removal of the precipitates is performed by subsequent filtration. Molecular oxygen (aeration), free available chlorine (chlorination) and potassium permanganate (chemical oxidation) have all been used successfully as oxidizing agents in the removal of these two elements. Both of these elements can be removed in the lime softening process, but this process is not generally used solely for the removal of iron and manganese.

Iron and manganese removal using "super" or "over"-chlorination is not usually recommended for small systems such as the Putnam County plants, where operator

TABLE 3-1
PRIMARY AND SECONDARY DRINKING WATER STANDARDS(1)

Contaminant	Concentration (mg/l)
Arsenic	0.05
Baricin	1
Cadmium	0.010
Chromium	0.05
Fluoride	4
Lead	0.05
Mercury	0.002
Nitrate (as N)	10
Selenium	0.01
Silver	0.05
Sodium	160
Endrin	0.0002
Lindane	0.004
Methoxychlor	0.1
Toxaphene	0.005
2,4 - dichlorophenoxyacetic acid	0.1
2,4,5 - trichlorophenoxypropionic acid	0.10
Total trihalomethanes	0.10
Trichloroethene	0.003
Tetrachloroethene	0.003
Carbon tetrachloride (Tetrachloromethane)	0.003
Vinyl chloride	0.001
1,1,1 - trichloroethane	0.2
1,2 - dichloroethane	0.003
Benzene	0.001
Ethylene dibromide	0.00002
p-dichlorobenzene	0.075
1,1 dichloroethene	0.007
Turbidity	1(2)
Coliform	4/100 ml <sup>(3)</sup>
Combined radium - 226 and radium - 228	5(4)
Gross alpha particle activity (including radium - 226 but excluding radon and uranium)	15(4)
Chloride	250

#### TABLE 3-1 (Continued)

#### PRIMARY AND SECONDARY DRINKING WATER STANDARDS(1)

Contaminant	Concentration (mg/l)
Color	15(5)
Copper	1
Corrosivity	(6)
Fluoride	2
Foaming agents	0.5
From Iron - 19 Manganese Color test on a address	0.3
Manganese Colc. Last 8	<u> </u>
Odor	(30)
pH (at collection point)	6.5 - 8.5 <sup>(8)</sup>
Sulfate	250
Total Dissolved Solids	500 <sup>(9)</sup>
Zinc	5

#### Notes:

- 1. Chapter 17-555, Drinking Water Standards, Monitoring, and Reporting, FAC.
- 2. Turbidity reported in NTU's.
- 3. Coliform reported in number of bacteria per 100 milliliter sample.
- 4. Reported as picocuries per liter.
- 5. Color reported in color units.
- 6. Noncorrosive.
- 7. Odor reported in threshold odor number.
- 8. pH reported in standard units.
- 9. The total dissolved solids concentration may be higher if no other contaminant is exceeded.

attention is not frequent. Recent studies into disinfection by-products has also limited this treatment practice.

Molecular oxygen addition is another method of removing iron and manganese. This process is generally performed by aerating the raw water, much as is done in stripping hydrogen sulfide (H<sub>2</sub>S). Diffused aeration systems may also be constructed in ground storage facilities, but this practice is seldom done. The aeration method is also not highly regarded due to the low rates of oxidation. The typical aeration processes of adding molecular oxygen to the raw water do not generally provide a strong enough oxidant to remove sufficient quantities of iron and manganese.

The most popular approach to remove iron and manganese is by adding a strong chemical oxidant to the raw water, such as potassium permanganate. Oxidation converts the iron and manganese from the soluble state to insoluble. The precipitate is then filtered out prior to storage and distribution. Special filters utilizing "green-sand" media are used to improve iron and manganese removal.

Another alternative with merit in this situation is the addition of a "masking" agent to the raw water. These masking agents or sequestering agents bond to the specific ion, such as iron, and prevent the ion from being oxidized and precipitating out as a compound. Typical sequestering agents include silicates and polyphosphates. Recent conversations with the local FDER office noted that he proposed revisions to the rules due out in January will allow this option for systems with iron levels under 1.0 mgd/l.

#### Chlorides and TDS

Chlorides and TDS have the same similarities in treatment and removal, much like the similarities between the removal of iron and manganese. Typically these parameters are removed by one method of treatment, reverse osmosis. Reverse osmosis is the passage of water through a membrane against the natural osmotic pressure to accomplish separation of water from a solution of dissolved salts. The rate of flow through a reverse osmosis membrane is directly proportional to the effective pressure applied.

#### Sodium

The need for sodium removal is rare in water supply systems. Sodium is generally used as the sacrificial ion in most ion exchange systems used for softening or other removal systems. Sodium levels can be decreased by utilizing membrane treatment processes, such as reverse osmosis.

## **Turbidity**

Turbidity is generally caused by colloidal dispersions in water consisting of small discrete particles. These discrete particles are similarly charged and therefore repulse each other. This repulsion prohibits flocculation or the lack of tendency to agglomerate. The removal of turbidity is typically accomplished first by destabilizing the charge on the colloids, then allowing the particles to aggregate. The two (2) basic mechanisms for this procedure are coagulation and flocculation. Coagulation refers to reducing the net electrical repulsive forces at particle surfaces by electrolytes in solution. Flocculation refers to the aggregation of the particles by forming chemical bridges between the particles. A coagulant is introduced into the raw water and allowed sufficient time to mix thoroughly. Typical coagulants include alum and polymers. Coagulation and flocculation are typically followed by sedimentation and filtration or in some cases simply filtration.

#### Taste and Odor

Taste and odor problems can be either naturally induced or man-made. Naturally occurring problems include those produced by microscopic organisms, notably algae and bacteria. Man-made taste and odor problems include those caused by contamination of the water supply by industrial chemicals, by compounds generated by certain water treatment processes or by substances that leach from linings of water pipes and storage facilities. Taste and odor problems in raw drinking water are usually treated by one of two methods, either oxidation or adsorption. The method selected for taste and odor removal depends greatly on the cause of the problem.

Aeration (oxidation) is the typical treatment for taste and odor problems caused by both organic compounds and dissolved volatile gases. The dissolved volatile gases can be easily removed by aeration or in other terms "air-stripping". Aeration is another method of oxidizing compounds, as previously discussed. Other methods of oxidation such as chlorination and permanganates, as discussed above, can also be used.

Another method of taste and odor removal is by granular activated carbon (GAC). Most organic compounds that cause taste and odor problems are typically difficult to remove by oxidation methods, but readily removed by adsorption on activated carbon beds. GAC on a large scale is more expensive than simple aeration, but may be the only solution. Smaller applications may use pressurized vessels with GAC cartridge units.

#### Color

Color problems are also caused by small or microscopic particles in the raw water. Color removal, much like taste and odor problems, depends on the chemical or compound causing the color problem. Typical treatment removal processes for color include both GAC and coagulation, flocculation and filtration.

#### **SECTION 4**





#### 4.1 FACILITY IMPROVEMENTS AND OPERATION ANALYSIS

The following section will review several alternative improvements scenarios for each of the seven (7) water facilities being evaluated. The evaluation will consider the water quality problems associated with each facility, water plant facility improvements and the number of active customers served (rate base). In addition, system consolidation will be considered on a case by case basis, depending on the distance between adjacent systems.

#### 4.1.1 Wootens

As noted in the previous section, the Wootens water plant has had noted MCL violations with color, odor and turbidity. The alternatives for correction or treatment of these quality problems include, construction/installation of a new water supply, installation of a polymer feed and filtration system and the installation of a carbon filter system.

The first alternative is the construction/installation of a new water well. In this case there is no guarantee that the new well will produce better quality water then the original well. Given the proximity of the site to the St. Johns River, SSU is fortunate that chlorides are not a problem at this site.

A second alternative would be to install specific water treatment equipment for the specific problem. In the case of the Wootens system, a carbon filtering system would remove the complexes causing the color and odor problems. This system may or may not solve the turbidity problem. The cost for a small carbon filter system for the Wootens water plant is estimated to cost approximately \$5,000. This unit can be installed in-line in the existing piping with some modifications.

The Wootens water plant is approximately 12,000 linear feet from the nearest water system (River Park). The cost to install an interconnect is estimated between \$100,000

to \$150,000. This assumes that the interconnect main size would be 6-inch PVC or 8-inch PVC C-900 water pipe. This cost is prohibitively high and justifies the on-site treatment alternative. In conversation with the operations staff, it appears that a possible cause of he color and taste problems may be due to the accumulation of sediment and rust over the years in the existing hydropneumatic tank. The tank is very old and no provisions for properly draining the entire tank. Due to the age, existing condition and probable cause of water quality problems, the tank should be replaced first prior to adding the filter.

Other noted facility improvements include some electrical system up-grades.

#### 4.1.2 Silver Lake Oaks

As noted in the previous section, the Silver Lake Oaks water plant has had noted MCL violations with iron and manganese, but has been subsequently cleared from any MCL violations. Given the plants records, water quality appears to vary. At some point in the future, SSU may be forced to implement a treatment system if the detection of high levels of iron and manganese reoccur.

Some facility improvements are recommended for the Silver Lake Oaks water plant. The existing hydropneumatic tank was observed to have pinhole leaks in the tank. It was also noted that previous leaks have been stopped by welding metal to the outside of the tank. Leaks found on a hydropneumatic tank are generally caused by corrosion of the tank. External corrosion is very easy to quantify, where as internal corrosion is not. It is highly recommended that a new hydropneumatic tank be installed immediately. The pinhole repairs are only temporary and lead to further corrosion. Tank explosions from corroding tanks are not uncommon. The cost to install a new hydropneumatic tank is estimated at approximately \$10,000 to \$20,000.

In the case of the Silver lake Oaks system, it appears that a potassium permanganate feed system followed by a filtering system would remove the iron and manganese if the MCL's were exceeded in the future. The cost for a small iron and manganese removal system for the Silver Lake Oaks water plant is estimated to cost approximately \$50,000.

The Silver Lake Oaks water plant is clearly too far from any nearby water system to consider system consolidation.

## 4.1.3 St. Johns Highlands

As noted in the previous section, the St. Johns Highlands water plant has been off-line recently and the system is currently being fed by the Hermits Cove system. The operations staff indicated that the ground storage tank is currently being repaired to maintain a proper seal around the tank hatch.

It should be noted again that high levels of TDS and chlorides have been detected. It is recommended that rechecks are performed for these two (2) parameters. If the concentration levels for these two (2) parameters persist, SSU should evaluate the following alternatives:

Alternative No. 1 would be to design, permit and install a R.O. treatment system. The cost for this system is estimated at \$75,000.

Alternative No. 2 would be to continue to feed the system with the water from the Hermits Cover system. Since this is the current practice, it would obviously cost no additional money to continue.

Alternative No. 3 would be to blend the water supply with the water from the Hermits Cove system. This alternative may be necessary if system capacity becomes a concern. As noted previously, the Hermits Cove system has also had high levels of TDS noted in water quality checks. Therefore, the blending may need to be tested prior to placing on-line. It appears that there would not be any additional cost of this alternative.

## 4.1.4 Beechers Point

The Beechers Point water plant has had noted MCL violations with sodium, chlorides and TDS.

One alternative would be to install specific water treatment equipment for the specific problems. In the case of the Beechers Point system, a reverse osmosis (R.O.) water treatment system would reduce the TDS and chloride levels. The cost for a R.O. system for the Beechers Point water plant is estimated to cost approximately \$75,000. At this time, this alternative does not appear to be feasible. Permits for discharge of R.O. reject water have become nearly impossible to obtain due to the "industrial waste" classification of reject. It is assumed that this alternative would be cost prohibitive due to both high capital and permitting costs.

Another alternative would be to connect to a nearby water system. Beechers Point is located just south of the City of Welaka's water system. This alternative has been previously discussed with Welaka's mayor and has received a favorable response. Copies of past correspondence on this subject is provided in the Appendix. It appears that this alternative would be the most cost effective solution. This alternative has been estimated to cost \$60,000. Water purchased from Welaka could be blended with the water supply for the WTP. This will help keep operating costs to a minimum.

#### 4.1.5 Pomona Park

As noted in the previous section, the Pomona Park water plant has had noted MCL violations with manganese.

One alternative would be to install specific water treatment equipment for the specific problems. In the case of the Pomona Park system, a potassium permanganate feed system followed by a filtering system would remove the manganese. The cost for a small manganese removal system for the Pomona Park water plant is estimated to cost approximately \$50,000.

The Pomona Park water plant is clearly to far from any nearby water system to consider system consolidation.

## 4.1.6 Hermits Cove

As noted in the previous section, the Hermits Cove water plant has had noted MCL violations with manganese and TDS. FDER a allows TDS levels in excess of 500 mg/l if no other MCL violations occur.

One alternative would be to install specific water treatment equipment for the specific problems. In the case of the Hermit Cove system, it appears that a reverse osmosis (R.O.) water treatment system would reduce the TDS and a potassium permanganate system would reduce the manganese levels. The cost for a R.O. system for the Hermits Cove water plant is estimated to cost approximately \$75,000. As noted in the previous section, this alternative is not feasible. The cost for a potassium permanganate system for the Hermits Cove water plant is estimated to cost approximately \$50,000. The plant could operate by removing the manganese to exceed 500 mg/l as allowed by the Department, if it is the only MCL exceeded.

The Hermits Cove water system is currently interconnected with the St. Johns Highland system.

## 4.1.7 River Park

As noted in the previous section, the River Park water plant has had noted MCL violations with iron.

Another alternative would be to install specific water treatment equipment for the specific problems. In the case of the Hermit Cove system, it appears that a potassium permanganate and green sand filtering system would reduce the iron levels. The cost for a potassium permanganate system for the River Park water plant is estimated to cost approximately \$50,000.

Some facility improvements are recommended for the River Park water plant. The existing aeration system for the ground storage tank was observed to be virtually non-existent. In addition, the ground storage volume appears to be grossly under-sized for the number of customers served. Typically, ground storage is designed to provide

storage between 50 to 100% of average day. The current ground storage tank volume is estimated at approximately 5,000 to 6,000 gallons. This is 15 to 20 percent of the average daily flow as opposed to 50 to 100 percent as desired. The cost to install a new ground storage tank with aeration is estimated at approximately \$75,000.

The River Park water plant is approximately 12,000 linear feet from the nearest water system (Wootens). The cost to install an interconnect is estimated between \$100,000 to \$150,000. This assumes that the interconnect main size would be 6-inch PVC or 8-inch PVC C-900 water pipe. This cost is prohibitively high and justifies the on-site treatment alternative.

#### **SECTION 5**

#### ELECTRICAL



#### 5.1 EXISTING FACILITIES

The existing electrical system with the service conductors exposed and suspended in air should be replaced with conductors installed in an underground raceway.

#### 5.1.1 General

The purpose of this portion of the report is to describe the existing electrical systems and ascertain their condition. The report will emphasize potential trouble areas and recommend a course of action.

Fault analysis was performed on each system to determine if a hazardous condition existed. A hazardous condition would be defined as electrical equipment that could not withstand a short circuit with the possibility of an explosion. Finally, Alternative analysis will depict each systems relative size and determine if expandability would be feasible.

#### 5.1.2 Wooten

The Wooten WTP utilizes a 120/240 volt, 1 phase, 3 weir overhead service. The service entrance main breaker is of the fuse clip style. The wiring system is open type (no conduit) on a number of feeders. The electrical equipment is old and does not have a fault rating. The system does not have stand-by power.

#### 5.1.3 Silver Lake Oaks

The Silver Lake Oaks WTP utilizes a 120/240 volt, 1 phase, 3 wire overhead open delta service. The service is rated for 150 ampere. A circuit breaker panel board is used to distribute power. A single control panel provides control of the two (2) high service pumps and one (1) well. The submersible well is fed directly from the power

panel. Fault analysis indicates a maximum fault current of 8,500 ampere available. The system is rated of 10,000 ampere therefore, it should be able to withstand a fault. The system does not have a stand-by generator.

The raw water pumps are controlled by probes mounted in a stilling well located on the side of the raw water tank. The high service pumps are pressured controlled. The hydropneumatic tank is monitored automatically by a small air-compressor mounted on the top of the tank.

Fault analysis indicates a maximum fault current of 6,000 ampere available. The system is rated for 10,000 ampere therefore, it should be able to withstand a fault.

The system high service pumps are controlled by pressure switches. The hydropneumatic tank air-blanket is monitored automatically by a small air-compressor mounted on top of the tank. There is no stand-by generator provided on this system.

#### 5.1.4 Beechers Point

The Beechers Point WTP utilizes a 120/240 volt, 3 phase, 4 wire open delta overhead service. The service is rated 150 ampere. Power is distributed by one (1) circuit breaker panel board.

A single control panel is used to control the wells, high service pumping and hydropneumatic tank. Fault analysis indicated a maximum fault current of 21,000 ampere available. The system is rated by 10,000 ampere. Therefore, it is doubtful that the system would withstand a bolted short-circuit. Stand-by generator is not utilized on this system.

The control panel houses all necessary controls for raw water and high service pumping. The raw water pumps are controlled by float switches in the storage in the hydropneumatic tank. The air-blanket in the hydropneumatic tank is manually controlled.

## 5.1.5. Pomona Park

The Pomona Park WTP utilizes a 120.240 volt, I phase, 3 wire service. The service is rated for the submersible and vertical turbine pumps. the submersible pump is automatically controlled by a pressure switch located in the hydropneumatic tank. Fault analysis indicates a maximum of 7,00 ampere available. The electrical service is rated for 10,000 ampere therefore, the system should be able to withstand a fault. Air blanket in the hydropneumatic tank is monitored manually. The system does not have a stand-by generator.

#### 5.1.6 Hermits Cove

The Hermit Cove WTP utilizes a 120/240 volt, 3 phase, 4 wire closed delta distribution system. the overhead service is rated for 150 ampere. The system is back-up by a standby-by generator rated 31.2KVA. Fault analysis indicated a maximum 4,800 ampere fault available. The system is rated for 10,000 ampere. Therefore, the system should be able to withstand a fault.

The system high service pumps are controlled by pressure switches, whereas, the wells are controlled by the float switches in the raw water storage tank.

#### 5.1.7 River Park #3

The River Park #3 WTP utilizes a 120/240 volt, 1 phase, 3 wire open delta distribution system. The service is rated for 200 ampere. However, the feeder conductor feeding the 200 ampere circuit breaker panel is rated only 60 ampere. The system is backed-up by a stand-by generator rated for 25KVA. However, at this time, it is not wired into the system .Fault analysis indicated a maximum of 5,200 ampere available. The system is rated for 10,000 ampere. Therefore, the system should be able to withstand a fault.

The system is controlled by pressure switches. The hydropneumatic tank air-blanket is maintained manually.

#### 5.2 ALTERNATIVE ANALYSIS

#### 5.2.1 Wootens

The electrical system is in poor condition and can not be used for any additional loads or any electrical system modifications. Modification to the electrical system will require a new service and service entrance and distribution equipment. The existing electrical system with the service conductors exposed and suspended in air should be replaced with conductors installed in an underground raceway. The approximate cost would be \$3,000.00.

## 5.2.2 Silver Lake Oaks

The electrical system is in good condition and can be utilized for an additional 15HP of motor loads.

## 5.2.3 St. Johns Highlands

The electrical system is in good condition and can be utilized for an additional 20HP of motor loads.

#### 5.2.4 Beechers Point

The electrical system is in good condition. However, the available fault current to the system is dangerously high. Therefore, we recommend adding some current limiting device ahead of the service so as to limit the fault current to an acceptable level. The electrical system as sized to date can be utilized for an additional 15HP of motor loads.

#### 5.2.5 Pomona Park

The electrical system is in poor condition and can not be used for any additional loads or any modifications. Modification to the electrical system will require a new service and service entrance equipment. The approximate cost would be \$3,000.00.

## 5.2.3 Hermits Cove

The electrical system is in good condition and can be utilized for an additional 15HP of motor loads. The stand-by generator was sized to maintain the high service and raw water pumping. Spare capacity is not available.

## 5.2.4 River Park #3

The electrical system improvements are currently being implemented at this time. When complete, the system should be in good condition and can be utilized for an additional 15HP of motor loads. The stand-by generator was sized to maintain the high service and raw water well pumping. Spare capacity is not available.

SECTION 6 SUMMARY

#### 6.1 GENERAL

This section provides a summary of the findings of the field investigation and review of the water quality data for several of the water plants in Putnam County. The observations, conclusion and recommendations of this investigation are described herein.

#### 6.2 OBSERVATIONS

Most of the water supply systems inspected have equipment at or nearing the end of their expected service life. It will be recommended later in this section that certain equipment be replaced in order to maintain the level of service expected from the overall system. The systems are currently being operated very well considering the facilities available. Several of the water plants inspected do not have any storage or treatment facilities. The raw water is chlorinated and discharge directly into the distribution system. Most of these systems are located in the vicinity of the St. Johns River and this might be the cause for some of the water quality problems encountered. The water quality violations noted have been either high levels of iron, manganese, TDS or chlorides. In some cases, more than one of these parameter's MCL's have been exceeded. The water quality problems noted in these systems can be attributed to shallow wells in the vicinity of the river. Most of these systems serve individual subdivisions or small communities and have a very small customer base. In addition these systems are located in remote areas which discourages interconnection with other local systems.

#### 6.3 CONCLUSIONS

As described in the previous sections, the specific water quality problems noted will require specific water treatment methods. The number of customers served by each system may make some of these treatment systems or alternative supply methods cost prohibitive. In the case of a private utility, the rate of return of investment must also be considered prior to initiating corrective action measures such as expensive water treatment facilities.

Iron and manganese water quality problems are typical of shallow well construction. Removal of high levels of iron or manganese requires specific treatment processes, such as an oxidation and filtration system. The addition of sequestering or masking agents may be a viable alternative for several of the small systems. This alternative must be first seriously considered, since it is analogous to just placing a band-aid on a wound as opposed to fully treating the wound. In that it is covered up, but not removed. Therefore, a full treatment system may be warranted.

Water quality problems requiring membrane treatment systems, such as high levels of chlorides and TDS, may be of a major concern. Designing, permitting and constructing these types of systems can be very costly. Recent FDER Regulations make the permitting process of reject water disposal systems long and costly. It is concluded that this alternative may be cost prohibitive under any circumstances for the Putnam County systems with high levels of chlorides and TDS.

#### 6.4 RECOMMENDATIONS

### 6.4.1 Wootens

It is recommended that SSU perform a two (2) stage approach to the problems at the Wootens water plant. The first step would be to replace the existing hydropneumatic tank at the WTP site. It has been noted based on conversation with the operations staff, that the tank may be the cause of the taste, color and odor problems noted in the water quality surveys. In addition, this tank is very old and needs to be replaced in the near future anyway. The building housing the tank may need to be modified for the new tank. Repairs and up-grades to the electrical system are also recommended. If replacing the tank proves to solve the problem with the water cause of the water quality problems then step No. 2 will not be necessary.

Step No. 2 would consist of installing an in-line carbon filter between the water supply well and the hydropneumatic tank. The chlorine feed would need to be modified to inject downstream of the carbon filter just prior to storage. This treatment unit should reduce or eliminate the organics causing taste, color and odor problems.

#### 6.4.2 Silver Lake Oaks

It is recommended that SSU perform rechecks of the water supply frequently to confirm or deny high levels of iron. Recent rechecks have cleared this system of iron MCL violations. It is recommended that split samples be taken to different laboratories to insure quality control. If the water supply continues to indicate high levels of iron, then it is recommended that a small iron removal system be installed. This system would consist of a potassium permanganate feed system, a "green-sand" filter, and a backwashing system. The backwashing system will consist of a small storage or clear well and backwash pumps and piping. Provisions need to be made to dispose of the backwash water. The provisions may either be a small percolation pond or discharge into the central sewer system, if available.

Also, the existing hydropneumatic tank located on this site was noted to have several pin-hole leaks. The leaks are indicators as to the corrosion occurring on and in this tank. Historically the tanks will continue to corrode even if the leaks are patched over. The tanks are operated under high pressures and can become dangerous if this situation continues. It is highly recommended that this tank be replaced as soon as possible to avoid any down time or operator injury due to a tank rupture.

## 6.4.3 St. Johns Highland

It is recommended that SSU continue to sample the water supply at St. Johns Highlands for high levels of TDS and chlorides. It appears from the FDER correspondence that the Department has not noted water quality violations for these parameters. Yet, recent water quality reports performed by SSU have indicated levels above the MCL for both of these parameters. It is recommended that SSU confirm or deny these levels in the raw water supply prior to pursuing a treatment system.

If the water quality rechecks confirm high levels of TDS and chlorides. It is recommended that SSU continue to supply water from the Hermits Cove system solely or blend with the St Johns Highlands water in order to meet the MCL's.

#### 6.4.4 Beecher Point

It is recommended that SSU pursue the option of an interconnect with the City of Welaka's water system. The cost to design, permit and construct a treatment system to remove TDS and chlorides to below the MCL's would be cost prohibitive for this system. In addition, the cost to interconnect appears less than the cost to construct a treatment system anyway. In addition, the interconnect provides back-up supply and system reliability.

#### 6.4.5 Pomona Park

It is recommended that SSU design, permit and construct a treatment system to remove the high levels of manganese. This system would consist of a potassium permanganate feed system, a "green-sand" filter, and backwashing system. The backwashing system will consist of a small storage or clear well and backwash pumps and piping. Provisions need to be made to dispose of the backwash water. The provisions may either be a small percolation pond or discharge into the central sewer system, if available.

#### 6.4.6 Hermits Cove

It appears that SSU may be able to first perform rechecks of the water quality for this WTP before initiating a recommended treatment system. If the rechecks confirm the initial checks of high levels of manganese and TDS, then a program of treatment must be performed. It is recommended that SSU install a system to lower the levels of manganese in the raw water supply. FDER will allow systems to distribute water with levels of TDS in excess of the MCL only if no other water quality violation occurs. In addition, the treatment alternative to remove high levels of manganese is much more cost effective than a system to remove high levels of TDS.

It is recommended that SSU design, permit and construct a treatment system to remove the high levels of manganese. This system would consist of a potassium permanganate feed system, a "green-sand" filter, and backwashing system. The backwashing system will consist of a small storage or clear well and backwash pumps and piping. Provisions need to be made to dispose of the backwash water. The provisions may

either be a small percolation pond or discharge into the central sewer system, if available.

## 6.4.7 River Park

It is recommended that SSU design, permit and construct a treatment system to remove the high levels of iron from the raw water supply. This system would consist of a potassium permanganate feed system, a "green-sand" filter, and backwashing system. The backwashing system will consist of a small storage or clear well and backwash pumps and piping. Provisions need to be made to dispose of the backwash water. The provisions may either be a small percolation pond or discharge into the central sewer system, if available. In addition, design and construct new ground water storage facilities. The existing ground storage tank is in poor condition and does not provide adequate storage capacity.

APPENDIX A



# Florida Department of Environmental Regulation

Northeast District • Suite B200, 7825 Baymeadows Way • Jacksonville, Florida 32256-7577

May 28, 1992

Carol M. Browner, Secretary

Mr. Bert Phillips SSU Services, Inc. 1000 Color Place Apopka, Florida 32703

Dear Mr. Phillips:

Putnam County - PW Wootens WTP PWS ID # 2541280

On May 26, 1992, I did an inspection of the referenced community public water system. The following items remain out of compliance with Florida Administrative Code (FAC):

Failure to meet quality standards for turbidity, color and odor. FAC Rules 17-550.510 and .520. The following original and recheck chemical analysis results were submitted:

<u>Date</u>	<u>Parameter</u>	Reported Value	MCL (units)
7/30/91 1/08/92 1/09/92 3/16/92 3/17/92	Turbidity Turbidity	2.8 NTU 40.0 NTU 19.1 NTU 18.0 NTU 4.2 NTU	1.0 NTU 5.0 NTU 5.0 NTU 5.0 NTU 5.0 NTU
Average	Turbidity	16.8 NTU	5.0 NTU
1/08/92 1/09/92 1/10/92 3/16/92 3/17/92		20 CU 40 CU 30 CU 30 CU 40 CU 10 CU 10 CU	15 CU 15 CU 15 CU 15 CU 15 CU 15 CU 15 CU
Average	Color	26 CU	15 CU
7/30/91 1/08/92 1/09/92 1/10/92	Odor Odor Odor Odor	4 2 1 16	3 3 3 3
Average	Odor ·	5.75	3



Fage 2 Mr. Phillips June 1, 1992

The average of the rechecks and the original results confirm that the Maximum Contaminant Level (MCL) has been exceeded for these parameters. Accordingly, you must install additional treatment or provide an alternative source. Either option must be properly permitted.

There was no chlorine in the water upon arrival for the inspection, but Paul Thompson, operator, was able to bring the residual above the minimum required by the end of the inspections. Enclosed is a copy of the inspection sheet. Please provide a written response as to your plans to correct these remaining deficiencies and within what time frame. If you have any questions I can be reached at (904) 448-4330 extension 305. Your past and continued cooperation with Florida's Safe Drinking Water Program is appreciated.

Sincerely

Names R. Maher Engineer IV Make

firm:/m /enclosure

cc:

Mr. Paul Thompson Mr. Robert Regalado Putnam County Health Department



## Florida Department of Environmental Regulation

Northeast District • Suite B200, 7825 Baymeadows Way • Jacksonville, Florida 32256-75

Lawton Chiles, Governor Carol M. Browner, Secret

## PUBLIC WATER PLANT INSPECTION

	mpliance [ ] Follow-Up >	Complaint [ ]	Insp Date	5/26/92
	stem WOOTELS			2541280
	er SSU SERVICES, INC.			649-8673
-	1000 COLOR PLACE	City Aporxa		32703
Operator _	THOMPSONS	Cert.	level & No.	<u>C 725/</u>
Community	Non-Transien	t Non-Community [ ]	Non-Commu	nity [ ]
		INSPECTION RESULTS		
	Selections -mark	ed with an "X" are unsat	tisfactory	
	Referenced sections are for			pter 17
Aerat	ion	555.350		
Auxil	iary Power	555.320(6)		
Bacte	riological Monitoring	550.510(6)		
	eriological Well Clearance	555.315(3)c		
	fied Operator	555.350(2)		
Check		555.330	•	
X Chemi	: Valve .cal Monitoring		ar Odar Tu	16 MCLS
	ine Test Kit (DPD)	555.330(3)		
	connection	555.360		
Disin	fection	555.350(1)	lor people	bilization
	int <u>[/S</u> mg/l; Remotemg			
	Meter	555.320(8)		
	Chlorination	555.320(5)	· · · · · · · · · · · · · · · · · · ·	
	enance of Facilities	555.350		
	aly Operational Reports	550.730(1)à		
	FlowMGD; MaxMG		-	
	er of Wells	555.315(1)		_
	ite Logs	602.360(1)e		
	Design	555.330		
	Sample Tap	555.315(2)f		
Ku Y	6' Concrete Well Pad	555.315(2)(b)5		
	tary Hazard	555.312		
	em Pressure	555.320(7)		
	- TESSUE			
				<u> </u>
	Control of the Contro			
	·			***************************************
This was		La manière en this offi	as within ten	(10) 6240 5052
anu uncat	fired that a written response isfactory results listed abo	De blocided to this offi	ce althin cen	(10) days regar
any unsac	islactory results listed and			1.100
Inch	ector Approx	MilMIN Dat	6	11/42
4	James R. Maher 448-	4330 ext 305		
( II )	games R. Ranel 446-	1330 EXC. 303		
ce 116 1162	( Resold Noit			
10000	yyon onic			· .



LABORATORIES

Recadived From:

SSU

Date Reported: Jun 8 1992

PO Number: B92234

P.O. Box 458 Pomona Pk.FL 32181 PO Number Wootens

**FDHRS** Lab# : 83139 Lab# : E83018 FDER

NCDEHNR Lab# : 296 SCDHEC Lab# : 96019

POF: WATER SAMPLE

Date Sampled:Jun 3 1992 Date Received:Jun 2 1992

Lab Number : 19792

REPORT OF ANALYSIS

Figureter	Unit	Method Detection	%ACC	%PRC	19792	
Turbidity	UTU	Limit 0.05	103	7.08	2.5	
Calcium	mg/L	0.1			-	
Chloride	mg/L	0.01			-	
Carbonate CaCO3	mg/L	0.1			•	
Hydroxide CaCO3	mg/L	0.1			-	
Copper	mg/L	0.005				
Bigarbonate CaCO3	mg/L	0.1			•	
Wighthonate HCO3	mg/L	0.1			-	
Bydrogen Sulfide	mg/L	0.5			-	
tron	ing/L	6.01			-	
Magnesiun	n mg/L	0.01			-	
Manganese	e mg/L	0.005			- ·	
Sulfate	e mg/L	0.2			· -	

Data Release Authorization

Sample integrity and reliability certified by Lab personnel prior to analysis. Medieds of analysis in accordance with FCL QA and EPA approved methodology.

Son S. Flowers, Ph.D.

Serving Your Analytical and Environmental Needs Since 1957

Page 1 of 3

Jefferson L. Flowers, Ph.D. Jefferson S. Flowers, Ph.D. 481 NEWBURYPORT P.O. BOX 150-597 ALTAMONTE SPRINGS FLORIDA 32715-0597 BUS: (407) 339-5984 FAX: (407) 260-6110



CHEMICAL LABORATORIES

Received From:

SSU

250

P.O. Box 458 Pomona Pk,FL 32181 Date Reported: Jun 8 1992

PO Number: B92234

PO Number Wootens

FDHRS Lab# : 83139

FDER Lab# : E83018 NCDEHNR Lab# : 296

SCDHEC Lab# : 96019

Fot: WATER SAMPLE

Date Sampled:Jun J 1992

Date Received:Jun 2 1992

Lab Number: 19792

REPORT OF ANALYSIS

					19792	
Paramover	Unit	Method Detection	*ACC	%PRC		
Zinc	mg/L	Limit 0.001			-	
Carbon_Dioxide	mg/L	0.1			-	
vlor (color units)	mg/L	5		.000	10	
Total_Hardness	mg/L	0.1			-	
NCH_as_CaCO3	ng/L	0.1			-	
Odor (total odor num	TON	1		.000	<1	
Field pH (units)	Нд	0.01			-	
tab pH (units)	На	0.01			-	
Freld Conductivity	umhos/c	0.1			-	
Total Alkalinity	mg/L	0,1			-	
'TDS	mg/L	2.5			-	
Chenolphthalein Alk.	mg/L	0.1			· -	
Field Temp. (C)	oC	1			· · · · · · · · · · · · · · · · · · ·	

Data Release Authorization
Cample integrity and reliability certified by Lab personnel prior to analysis.
Nethods of analysis in accordance with FCL QA and EPA approved methodology.

Jeffer S. Florers, Ph.D.

Serving Your Affail Near and Effvironmental Needs Since 1957

Page 2 of 3

Jefferson L. Flowers, Ph.D. Jefferson S. Flowers, Ph.D. 481 NEWBURYPORT P.O. BOX 150-597 ALTAMONTE SPRINGS FLORIDA 32715-0597 BUS: (407) 339-5984 FAX: (407) 260-6110



LABORATORIES

Perceived From:

Date Reported: Jun 9 1992

PO Number: B92234

SSU P.O. Box 458

**FDHRS** Lab#

PO Number Wootens : 83139

Pomona Pk,FL 32181

Lab# FDER

: E83018

: 296

NCDEHNR Lab#

SCDHEC Lab#

: 96019

For: WATER SAMPLE

Date Sampled:Jun 3 1992

Date Received: Jun 3 1992

Lab Number: 19805

REPORT OF ANALYSIS

Parameter	Unit	Method Detection Limit	%ACC	%PRC	19805	
Turbidity	NTU		103	8.23	11	
Color (color units)	mg/L	5		.000	30	
'or (total odor num	TON	1		.000	1	

Data Release Authorization

Sample integrity and reliability certified by Lab personnel prior to analysis. Methods of analysis in accordance with FCL QA and EPA approved methodology.

> son S. Flowers, Ph.D. hnical Director

> > Page 1 of 1



LABORATORIES

Received From:

SSU

Date Reported: Jun 9 1992

PO Number: B92234

P.O. Box 458 Pomona Pk,FL 32181

**FDHRS** Lab#

PO Number Wootens : 83139

FDER

Lab#

: E83018

NCDEHNR Lab#

: 296

SCDHEC Lab#

: 96019

For: DAY 3

Date Sampled: Jun 4 1992

Date Received: Jun 4 1992

Lab Number: 19818

REPORT OF ANALYSTS

19818 Method %ACC %PRC Parameter Unit Detection Limit Color (color units) mg/L .000 30 Odor (total odor num 1 .000 MOT < 1

Data Release Authorization the integrity and reliability certified by Lab personnel prior to analysis. thods of analysis in accordance with FCL QA and EPA approved methodology.

> Jaflierson S. Flowers, Ph.D. chnical Director

> > Page 1 of 1

Jefferson L. Flowers, Ph.D. Jefferson S. Flowers, Ph.D.

APPENDIX B



## Florida Department of Environmental Regulation

Northeast District • Suite B200, 7825 Baymeadows Way • Jacksonville, Florida 32256-7577 Lawton Chiles, Governor

Carol M. Browner, Secretary

June 18, 1992

Mr. Bert Phillips Southern States Utilities 1000 Color Place Apopka, FL 32703

RECEIVED

**JUN 2** 1 1992

Dear Mr. Phillips:

SSU ENGINEERING

Putnam County - PW Silver Lake Oaks WTP PWS ID: 2544258

On May 27, 1992, a reinspection was done of the referenced community public water system. No deficiencies were noted. Recent chemical recheck analyses have cleared the Manganese and Iron MCLs. This system currently meets or exceeds State and Federal drinking water standards.

Because the rechecks were erratic, additional iron tests have been requested. We'll have to keep an eye on the iron levels. With the current chemical rechecks, we can at this time formally clear the project under séparate correspondence.

If you have any questions, I can be reached at (904) 448-4330, extension 305. Your past cooperation with Florida's Safe Drinking Water Program is appreciated.

Sincerely,

mis RMahn ames R. Maher Engineer IV

Paul Thompson Joe Roberts

Robert Regalado

Putnam County Health Department



## Florida Department of Environmental Regulatio:

Northeast District • Suite B200, 7825 Baymeadows Way • Jacksonville, Florida 32256-75
Lawton Chiles, Governor Carol M. Browner, Secret

## PUBLIC WATER PLANT INSPECTION

Type: Compliance [ ] Follow-Up	Complaint [	] Insp Date	5/27/92
Name of System Suver LAKE Ooks	<del> </del>		25447228
System Owner SSU Secures, INC.	0.1.1.1.1	Phone No.	649.8673
Address 1000 Course PLACE	City AponeA	Zip	32703
Operator PAUL TNEMPEN	CE	ert. level & No.	(7451
Community M Non-Transient No	on-Community [ ]	Non-Commu	nity [ ]
INSE	PECTION RESULTS		
Selections marked v	with an "X" are u	nsatisfactory	
Referenced sections are from	Florida Administ	rative Code, Chap	ter 17
heration	555.350		
Auxiliary Power	555.320(6)		
Bacteriological Monitoring	550.510(6)		
Bacteriological Well Clearance	555.315(3)c		
Certified Operator	555.350(2)		
Check Valve	555.330		
OL Chemical Monitoring	550.510 & 520	Iron + Mn Mas	Claryod usth
Chlorine Test Kit (DFD)	555.330(3)	inchecks.	CTEGGTT CIT 171
Cross-connection	555.360	140.620.	
Disinfection	555.350(1)		
Plant mg/l; Remote mg/l	000.000(27		
Flow Meter	555.320(8)		
Gas Chlorination	555.320(5)		
Maintenance of Facilities	555.350		
Monthly Operational Reports	550.730(1)à		
Av. FlowMGD; MaxMGD	530.750(174		
Number of Wells	555.315(1)		
On Site Logs .	602.360(1)e	• • • • • • • • • • • • • • • • • • • •	
Plant Design	555.330	· · · · · · · · · · · · · · · · · · ·	
Par Comple Man	555.315(2)f	<del></del>	
Raw Sample Tap 6' X 6' Concrete Well Pad	555.315(2)(b)5	·	<del></del>
Sanitary Razard	555.312		
System Pressure	555.320(7)	•	
System Flessule	323.320(7)		
Corrent chems state all	parameters	incles mac	S
- CO VECTIFICAS	·		
Or to clear. Another man	dod chem	s concluded to	a become
It is required that a wrigten response be	provided to this	office within ten	(10) čavs reca
any unsatisfactory results listed above.	-0 1		/
Inspector James 801	Vahu	Date	192
L A A	0 ext. 305		
od:) foutty needth Unit			



LABODATORIES

Received From:

SSU

Date Reported: Jun12 1992

PO Number: 892234

P.O. Box 458

Lab#

PO Number Silver Lk.Oak : 83139

Pomona Pk,FL 32181

Lab# FDER

: E83018

**FDHRS** 

NCDEHNR Lab#

: 296

: 96019 SCDHEC Lab#

For: LOT#52

Date Sampled: Jun 2 1992

Date Received:Jun 2 1992

Lab Number: 19788

REPORT OF AMALYSIS

Parameter	Unit	Method Detection Limit	%ACC	%PRC	19788	
Turbidity	NTU		103	7.08	0.38	
Iron	mg/L	0.01	100	.036	0.419	
'rds	mg/L	2.5	96.7	.823	640	

Data Release Authorization

ample integrity and reliability certified by Lab personnel prior to analysis. Methods of analysis in accordance with FCL QA and EPA approved methodology.

> Andrew Harrison Laboratory Manager

> > Page 1 of 1



LABORATORIES

Received From:

Date Reported: Jun12 1992

PO Number: B92234

P.O. Box 458

SSU

PO Number Silver Lk.Oak

Pomona Pk,FL 32181

Lab# **FDHRS** 

: 83139 : E83018

FDER

Lab#

NCDEHNR Lab# : 296

SCDHEC Lab#

: 96019

For: DAY#2

Date Sampled:Jun 3 1992

Date Received: Jun 3 1992

Lab Number: 19801

REPORT OF ANALYSIS

				_			
Parameter		Unit	Method Detection	%ACC	% PRC	19801	
Turl	oidity	ntu	Limit 0.05	103	8.23	0.43	
	Iron	mg/L	0.001	112	.000	0.354	
	TDS	mg/L	2.5	96.7	.823	570	

Data Release Authorization Sample integrity and reliability certified by Lab personnel prior to analysis. Methods of analysis in accordance with FCL QA and EPA approved methodology.

> Andrew Harrison Laboratory Manager

> > Page 1 of 1



LABORATORIES NCOPPORALED

engived From:

330

Date Reported: Jun18 1992

PO Number: B92234

P.O. Box 458 Pomona Pk.FL 30181

PO Number Silver Lk.Oak **FDHRS** Lab#

: 83139

FDER

Lab# : E83018

NCDEHNR Lab#

: 296

SCDHEC Lab#

: 96019

or: DAY 3

Date Sampled:Jun 4 3392

Pare Received: Jun 4 1992

Lab Number : 19814

REPORT OF ANALYSIS

	Parzamet, er		Unit	Method Detection	%ACC	%PRC	19814	<del></del>	
		Iron	mg/L	Limit 0.001	112	.000	0.087		
i		TDS	ing/L	2.5	100	3.07	596		

Data Release Authorization

The integrity and reliability certified by Lab personnel prior to analysis. is of analysis in accordance with FCL QA and EPA approved methodology.

cal Director

Fage 1 of 1

APPENDIX C



## Florida Department of Environmental Regulation

Northeast District • Suite B200, 7825 Baymeadows Way • Jacksonville, Florida 32256-7577

Lawton Chiles, Governor

June 18, 1992

Carol M. Browner, Secretary

Mr. Bert Phillips Southern States Utilities 1000 Color Place Apopka, FL 32703

Dear Mr. Phillips:

Putnam County - PW St. Johns Highlands #5 PWS ID: 2540489

On May 27, 1992, a sanitary survey was done of the referenced community public water system. The system was idle and the distribution system was being fed by Hermit's Cove WTP. Recently permitted upgrades have yet to be cleared. following deficiencies are noted:

- The ground storage tank had bugs floating in it. tank must be dumped, flushed, disinfected and plant clearance bacteriological analysis done.
- The hatches were not sealed flush. A better gasket 2. seal must be obtained.

An Engineer's Certification of Completion and Request to Place Into Operation was received for this project. When we receive word that the storage tank problem is corrected and 2 days plant clearance bacts are received, we can clear the project.

Please confirm that the well has a check valve on the well pump discharge, and that the hydrotank has a bypass. If not, these items should be installed.

A copy of the sanitary survey is enclosed. Please respond in writing to the items above within 15 days of receipt of this letter. If you have any questions, I can be reached at (904) 448-4330, extension 305. Your cooperation with Florida's Safe Drinking Water Program is appreciated.

Sincerely,

Engineer IV

RECEIVED

JUN 24 1992

SSU ENGINEERING

JRM/lgb Enclosure 다) Paul Thompson Joe Roberts لي

Robert Regalado

48-Bootnam County Health Department

ite Management 448-4320

Administration

Water Facilities - Water Management 448-4340 448-4366

contaminent levels parameter(s) and co	analyses of treated suggestate exceeded: 1465 TOS AUC at 248 AUC	st that State of Federal maximum ( so, specify the chemical (660).
Do recent chemical regulations, sugges If so, specify.	analyses of raw and finished t the need for additional tr	reacment? Not you
Bacteriologics!     During the past six vater been conducte	(6) months, have bacteriold d as required by State and J	opical analyses of the finished federal regulations?
2. Do existing bacteri inadequate disinfer	ological analyses of the pastion program?	et six (6) months suggest an If so, specify,
VIII. SUMMARY AND PECO	MOTERIDED ACTION	
[ ] Arrached is supplem	or exceeds all State and Fe ental information concerning iencies are noted with recon	chis facility.
Deficiency	Referenced Regulations	Resourced Action
	mants 17-575250	
	well andad "	14 Test
2. Nameno 77071	and annual "	
<u></u>	· · · · · · · · · · · · · · · · · · ·	+ wen
<u>L</u>		
	<del>-77</del>	
Inspector's signature:	James & Mahu	Date: 6/17/92
7i:le:	EUGINESE IL	
Approved by: /	B. Modern	Date: 6/19/9
<i>[*</i>	, [	•
Q4 - 2		,
		- TAO
	<u> </u>	y TO 5157

[ ] Corrosion M Nachine f	y of distribut pecify units)	[ ] kepair [ ] Hote G [ ] Fan vo ds current ion line ion system	pp:	<b>.</b>	
oricenta poly 2000	14: mil. )	(1, ~e	271771 1,102.		
	Ground score		] Elevated : ] Eleat well		
Tank number	1 .		3	L	
Capactor	13 PC 55000 1			!	
Material	concrete 1		<u> </u>	1	
CHARLES CHEEK CROSCIES	1 300			<del>!</del>	
by-pass capacity	<del>  3/25  </del>			-	
Covered/streened openines Date of last cleaming	1 1992			1	
On off pressure, where and.	1 1992 1	-7.5 0 0	<u> </u>	<del> </del>	
Her. to bet. of El. tank	1 1			ī	
Agt, to mex. cank water level				1	
Comments	theel insects !			i	
	וייים ליו			1	
	Domos Flushil			ŀ	
Pump number Manufacturer's came	1 (FCGF9A)	00,00	3	<u></u>	
Date manufactured	1 3656	3656	!	<u>-</u>	
ADELIT	1 (60 1		i	!	
Maintenance Schedule	1 1			,	
last serviced (date)	1 WW 1	New	!	1	
Comment	į l		I	<u>i</u>	
VI. <u>DISTRIBUTION SYSTEM</u> :  Material of mains <u>PVC</u> Operation pressure <u>50</u>	<u> </u>	خن <u>ہ ن</u> ا <sup>ار</sup> دہ حصفہ <u>۱۷۷</u>	<u> </u>	pe čís <u>m. 3/u/</u> en Clushed)	
No. of fire hydrants(	<u> </u>			71 IL T	
Are there cross connections with private or other supplies Connected to them is Con					
Are there cross connections :	Are there any bloudif lines below grade in the system? NO				
Are there may blowedf lines i	oelow grade in				
Are there may blowdif lines in Are there may saminary hanny	chov grade in i next sources	of voter sur	7-77 NO	00	
Are there any blowoff lines in Are there any saminary hanny Are there any underwater eros	oelov grade in i newr sources seings. Which at	of voter sur e suspected	ply? <u>NO</u> of leaking?	no no	
Are there my blowdff lines i Are there my seminary manage Are there my underwater cro- If a sewer line is within 10	oelov grade il i next sources ssings. Vhich at ) feet, state t	of voter sur e suspected exterial and	ply? <u>NO</u> of leaking?	00 0/4	
Are there my blowoff lines i Are there my samitary banass Are there my underwater cro- If a sever line is within 100 When was the last water supp	pelov grade in i newr spurces ssings. which at ) feet, state t iy shortage?	of water sur te suspected external and	ply? <u>NO</u> of leaking?	00 V/C	
Are there my blowdif lines in Are there my saminary armany Are there my underwater crostif a sever line is within 100 When was the last water supplies there been a problem of a	pelov grade in i next sources ssings, which at ) feet, state t iy shortage? supply shortage	of vater sure suspected exterial and	ply? <u>NO</u> of leaking? jointing met	no	
Are there my blowdff lines in Are there my saminary hands Are there my underwater crost a sever line is within 100 When was the last water supplies there been a problem of a	pelov grade in i next sources ssings, which at ) feet, state t iy shortage? supply shortage	of vater sure suspected exterial and	ply? <u>NO</u> of leaking? jointing met	no	
Are there any bloudif lines in Are there any senitary manner. Are there any underwater troit if a smer line is within 100 then was the last water supplies there been a problem of flow off lines below grade. Observations:	pelov grade in i next sources ssings, which at ) feet, state t iy shortage? supply shortage	of vater sure suspected exterial and	ply? <u>NO</u> of leaking? jointing met	no. n/s	
Are there my bloudf lines if Are there my senitary house. Are there my underwater cro. If a sourt line is within 100 When was the last water supp. Has there been a problem of a blow off lines below grade. Observations:	pelov grade in i next sources ssings, which at ) feet, state t iy shortage? supply shortage	of vater sure suspected exterial and	ply? <u>NO</u> of leaking? jointing met	100 moc. 11/6.	
Are there may bloudif lines if Are there may senitary honor Are there may underwater troil if a sourt line is within 100 When was the last water supplies there been a problem of Elou off lines below grade Observations:  WHILL WATER OUALITY REVIEW:	pelov grade in i next sources ssings, which at ) feet, state t iy shortage? supply shortage	of vater sure suspected exterial and	ply? <u>NO</u> of leaking? jointing met	no noc. n/c.	
Are there any blowdif lines in Are there any sanitary house. Are there any undervator cross if a sever line is within 10 When was the last water supplies there been a problem of a blow off lines below grade. Observations:  WILL WATER OUALITY PEVIEW:  A. Chemical L. Las expeditory  [ ] pm	pelow grade in in mear sources ssings, which are i feet, state to by shortage?	of unter surperied surperied and wave in the control of the contro	ply? NO of lenking? jointing met ) numerous	noc. <u>n/c</u>	
Are there any bloudf lines   Are there any saminary manner Are there any underwater true If a smuer line is within 100 When was the last water supplies there been a problem of : Blow off lines below grade Observations:  VII. WALLS CUALITY REVIEW:  A. Chemical Lao capability  [ ] pi     [ ] Chemi-	pelow grade in i near sources ssings, which ar of feet, state a ity shortage?	of unter surpected exterial and over the company of	ply? NO of lenking? jointing met  jointing met  numerous  ogical sel (color, o	der, turbidity)	
Are there any bloudf lines   Are there any saminary manner Are there any underwater troi  If a smuch line is within 100  When was the last water supplies there been a problem of s  Blow off lines below grade  Observations:  VII. WAJER CUALITY PEVIEW:  A. Chemical 1. Descriptions  [ ] pH  [ ] Chemic [ ] Jan To	pelow grade in i near sources is near sources is feet, state t ity shortage?	of unter surprise suspected exterial and over the surprise of	ply? NO of lenking? jointing met  jointing met  numerous  ogical cal (color, o	noc. <u>n/c</u>	
Are there any bloudf lines   Are there any saminary manner Are there any underwater troi  If a smuch line is within 100  When was the last water supplies there been a problem of s  Blow off lines below grade  Observations:  VII. WAJER CUALITY PEVIEW:  A. Chemical 1. Descriptions  [ ] pH  [ ] Chemic [ ] Jan To	pelow grade in i near sources ssings, which ar of feet, state a ity shortage?	of unter surprise suspected exterial and over the surprise of	ply? NO of lenking? jointing met  jointing met  numerous  ogical sel (color, o	noc. <u>n/c</u>	

	WATERINEC; (h)	hocurrou of Turbke: (c) w	ources of waste above intake. Of hear
ı	it: (d) farm ho	onsez, brente tionver, ere	. and their distance from lake or
!	impounament.	. /	
	is attached (ch	neck) N/A	<b>_•</b>
	. a stream, indica	ite estimated low flow in	cry weather at intake.
ú	Name any pollution	sources above intake	<u> </u>
	ll a spring, charac Whot is vield in co	tter of formitton is neede om. 1: surine?	how is spring processed?
1	Does the height of	nearby surface water affe	tion is spring procedured?  ct height of water in spring?
ı	Turbidimeter at pla Other observations	in: Does c	Effluent meet EPA Turb. Sids?
_			
	(Check Where	DUESSES UTILITED AND PLANT ADDITIONAL	UNSURVA, 10K2
1			
_	A. General:	Acrazion [ ] Coagulation	[ ] Lime softening [ ] Recarbonation
l		] Iron removal   Taste-odor control	] heverse Osmosis
I		Taste-odor control   High-rate filtration	[ ] Chlorination—post
		Caletination-pre	[ ] Secoling
İ		[ ] Filtramion	[ ] pE adjustment
i			( ) Zeolite softening
_	L. Acretion:	[ ] Slimes of algae notes	Screens in good repair
1	มยู่เป	[ ] Iron deposits	[ ] Hydrogen sulfide odor
1	<del>-</del>	(include Chlorine):	and the second s
_	Commercial Population	ne-( 2) he 'energies   boss	nt of appl.   Furpose (Coasulation, etc.)
1	COLUMN TO THE	ut-	
	Chacine Konai	1 20 #   love	acrolo- 1 Disingulum
1	CY (OCINE BOE'S)	1 50 #   Dre	acration i Ossindordina
1	Therine page	1 50 #   Dre	acrate + Usinbortum
1		104c	acretic 4 Usinderdian
1	Chemical Feede	1 50 #   pre	acretic 4 Usindardina
•		TS:    O(1) on floor     Spare parts kept	[] Chemical spilled [) has remain manuals
i	<u>Chemical Feede</u>	SO #   pre	[ ] Chemical spilled [ ) Eas repair manuals [ ] Chemicals vell stocked
1		TS:    O(1) on floor     Spare parts kept	[ ] Chemical spilled [ ) Eas repair manuals [ ] Chemicals vell stocked . [ ] Feeders all work
	- Demicel Freede	SO ##   Ove	[ ] Chemical spilled [ ) Eas repair manuals [ ) Chemicals well stocked . [ ] Fenders all work [ ] Bags stored day
-	- Demicel Freede	SO ##   OA	[ ] Chemical spilled [ ) Eas repair manuals [ ] Chemicals well stocked [ ] Fenders all work [ ] Bags stored dry [ ] Them dose questionable [ ] Effluent maste & oder strong
	- Demicel Freede	SO ##   Ove	[ ] Chemical spilled [ ] Eas repair manuals [ ] Chemicals well stocked [ ] Feeders all work [ ] Bags stored dry [ ] Then dose questionable
	- Demicel Freede	SO ##   OAC	[ ] Chemical spilled [ ) Eas repair manuals [ ] Chemicals well stocked [ ] Fenders all work [ ] Bags stored dry [ ] Them dose questionable [ ] Effluent maste & oder strong
	Demical Frede	SO ##   OAC	[ ] Chemical spilled [ ] Eas repair manuals [ ] Chemicals well stocked [ ] Fenders all work [ ] Bags stored dry [ ] Them dose questionable [ ] Effluent maste & oder strong [ ] Color removal good [ ] Blanket wisible [ ] Settling good
	Demical Frede	SO ##   OA	[ ] Chemical spilled [ ] Eas repair manuals [ ] Chemicals well stocked [ ] Fenders all work [ ] Bags stored dry [ ] Uner dose questionable [ ] Effluent maste & oder strong [ ] Color removal good [ ] Blanket wisible [ ] Settling good [ ] Act. silies used
	Demical Frede	SO ##   OAC	[ ] Chemical spilled [ ] Eas repair manuals [ ] Chemicals well stocked [ ] Fenders all work [ ] Bags stored dry [ ] Uner dose questionable [ ] Effluent maste & oder strong [ ] Color removal good [ ] Blanket wisible [ ] Settling good [ ] Act. silies used
	- Demical Freede  N/P  - Cozenization:  N/P  - Softening:  N/P	South   One	Chemical spilled   District   D
	Demical Frede	South   One	Chemical spilled   Description
	L. Cozzulztion:  N/A  T. Softening:  N/A  C. Fluoridation:	SO III   OAC	[ ] Chemical spilled [ ] Eas repair manuals [ ] Chemicals well stocked [ ] Fenders all work [ ] Days stocked day [ ] Then dose questionable [ ] Tithuent taste is odor strong [ ] Color temoval good [ ] Blanket visible [ ] Settling good [ ] Ant. silies used [ ] Shudge return used [ ] No control of sludge level [ ] Feeder good condition [ ] Acid spilled [ ] Frequent shutdowns
	- Demical Freede  N/P  - Cozenization:  N/P  - Softening:  N/P	SO II   OAC	[ ] Chemical spilled [ ] East repair manuals [ ] Chemicals well stocked [ ] Feeders all work [ ] Days stored day [ ] Them dose questionable [ ] Tifluent master is odor strong [ ] Color removal good [ ] Blanket wisible [ ] Settling good [ ] Ant. siling used [ ] Shudge remum used [ ] Ro commod of shudge level [ ] Feeder good condition [ ] Acid spilled
	Demical Feede  N/P  L. Cozaulation:  N/P  T. Softenine:  N/P  C. Fluoridation:	SOUTH   OAC	Chemical spilled   Eas repair manuals   Commicals well stocked   Eas repair manuals   Commicals well stocked   Fenders all work   Easy stocked in the control of strong   Color removal good   Elankar visible   Settling good   Elankar visible   Settling good   Eath silica used   Elankar visible   Settling good   Eath silica used   Elankar visible   Settling good   Elankar visible   Eath silica used   Elankar visible   Elankar spood condition   Elankar spood condition   Elankar spood condition   Elankar spood condition   Elankar visible   Elankar
	E. Cozenization:  N/A  T. Softenina:  N/A  C. Fluoridation:	South   Ove	Chemical spilled   Description
	Demical Feede  N/P  L. Cozaulation:  N/P  T. Softenine:  N/P  C. Fluoridation:	SOUTH   OAC	Chemical spilled   Description
	E. Cozenization:  N/A  T. Softenina:  N/A  C. Fluoridation:	SOUTH   ONE	Chemical spilled   Eas repair manuals   Commicals well stocked   Feeders all work   Days stocked in the dose questionable   Effluent manual good   Elanker visible   Seculing good   Elanker visible   Elanker good condition

12. No. 0540459

tor Drinking Water Systems

Inspection date: 5/27/92

I. CINIRAL	^
Plane name ST Johns HIGHLANDS #5	County <u>PUTURN</u>
Plant owner SSI) SPOVICES INC. Person	CONTRACTED PAUL THOMPSON 7
Plant address 1000 Color PLACE Operat	tor certification no 7.25/
Cary Nanech 21p 32 >03 Phone	· · · · · · · · · · · · · · · · · · ·
Population Served 280 (PSL) No. of	
Type of Service Community Type	of meter at plant & capacity Tills
Percent or no. of meters /6570 Plant	designed by MARK MASDERER PE
Plant capacity (design) 115 MG-O Plant	output, average (NCD) 10.15
Storage capacity (design) 14,000 Maria	m hou= (1000 عامه m hou= (1000 عامه m
Approval no. and date (N.54 /1964 Energy	
patly maximum (MCD) +03] Standi	•
Emergency power source AT HERMITO COUL Capaci	
TYPE OF SERVICE DA Community [ ] N	on-commity "
Municipal Subdivision   Recreation area   Institution   Trailer park   College or     Restaurant   Industrial	school [ ] Other
	round: Number of wells [/]
• 1 •	urface; Furnhased [ ]
A. Ground supplies; (Attach sketch of well(s, separate sheet.)	•
A. Ground supplies: (Attach sketch of well(s, separate sheet.)  Well no. (if more than 5, attach extra sheets	) in relation to plant location on
A. Ground supplies: (Attach sketch of well(s, separate sheet.)  Well no. (if more than 5, attach extra sheets Year drilled	) in relation to plant location on ) 1 2 3 4 5
A. Ground supplies: (Attach sketch of well(s, separate sheet.)  Well no. (if more than 5, attach extra sheets Year drilled Depth drilled	) in relation to plant location on
A. Ground supplies: (Attach sketch of well(s separate sheet.)  Well no. (if more than 5, attach extra sheets Year drilled Depth drilled Length, outside taking	) in relation to plant location on ) 1 2 3 4 5   1971
A. Ground surplies: (Attach sketch of well(s separate sheet.)  Well no. (if more than 5, attach extra sheets Tear drilled Depth drilled Length, outside taxing Diameter, outside casing	) in relation to plant location on  ) 1 2 3 4 5  11971
A. Ground supplies: (Attach sketch of well(s separate sheet.)  Well no. (if more than 5, attach extra sheets Tear drilled Depth drilled Length, outside tasing Diameter, outside casing Material, ornside casing	) in relation to plant location on  ) 1 2 3 4 5  11971
A. Ground surplies: (Attach sketch of well(s, separate sheet.)  Well no. (if more than 5, attach extra sheets Tear drilled Depth drilled Length, outside taking Dismeter, outside casing Material, outside casing Depth to static water level	) in relation to plant location on  ) 1 2 3 4 5  [1971
A. Ground surplies: (Attach sketch of well(s, separate sheet.)  Well no. (if more than 5, attach extra sheets Tear drilled Depth drilled Length, ourside tasing Director, ourside casing Material, ourside casing Depth to static water level Normal surries 115 (working level)	) in relation to plant location on  ) 1 2 3 4 5  11971
A. Ground surplies: (Attach sketch of well(s separate sheet.)  Well no. (if more than 5, attach extra sheets lear drilled  Depth drilled  Length, outside tasting  Material, outside tasting  Mormal static water level  Mormal succion lift (working level)  Mormal yield in GPM	) in relation to plant location on  ) 1 2 3 4 5    1971
A. Ground surplies: (Attach sketch of well(s separate sheet.)  Well no. (if more than 5, attach extra sheets lear drilled  Depth drilled  Length, outside tasing  Mineral, outside tasing  Moreal, outside tasing  Depth to static water level  Normal yield in GPM  Text yield in GPM	) in relation to plant location on  ) 1 2 3 4 5    1971
A. Ground surplies: (Attach sketch of well(s, separate sheet.)  Well no. (if more than 5, attach extra sheets lear drilled Depth drilled Length, outside tasking Diameter, outside casking Material, outside casking Depth to static water level; Normal suction lift (working level) Normal yield in GPM Text yield in GPM Text yield in GPM	) in relation to plant location on  ) 1 2 3 4 5    1971
A. Ground surplies: (Attach sketch of well(s, separate sheet.)  Well no. (if more than 5, attach extra sheets lear drilled Depth drilled Length, outside taxing Diameter, outside casing Material, outside casing Depth to static water level' Bornal suction life (working level) Bornal pield in GPM Text yield in GPM Text yield in GPM Typewof-string used Depth to top of strainer Ls well subject to inundation?	) in relation to plant location on  ) 1 2 3 4 5    1971
A. Ground surplies: (Attach sketch of well(s, separate sheet.)  Well no. (if more than 5, attach extra sheets lear drilled Depth drilled Length, outside tasking Diameter, outside casing Material, outside casing Depth to static water level' Mornal surplied in GPM Test yield in GPM Typewof-strainer used Depth to top of strainer Is well subject to inundation? Is well protented against surface water?	) in relation to plant location on  ) 1 2 3 4 5    1971
A. Ground surplies: (Attach sketch of well(s, separate sheet.)  Well no. (if more than 5, attach extra sheets lear drilled Depth drilled Length, outside tasking Diameter, outside casing Material, outside casing Depth to static water level' Mornal suction lift (working level) Mornal yield in GPM Text yield in GPM Type-of-stringer used Depth to top of strainer Is well subject to inundation? Is well protected against surface water? Salt water infiltration problems in past?	) in relation to plant location on  ) 1 2 3 4 5  [1771
A. Ground surplies: (Attach sketch of well(s, separate sheet.)  Well no. (if more than I, attach extra sheets lear drilled  Depth drilled  Length, ourside taking  Diameter, ourside casing  Material, ourside casing  Depth to static water level'  Mortal suction lift (working level)  Mortal suction lift (working level)  Mortal yield in GPM  Text yield in GPM  Typewof-strings used  Depth to top of strainer  Is well subject to immdation?  Is well protented against surface water?  Exit water infiltration problems in past?	) in relation to plant location on  ) 1 2 3 4 5  [1771
A. Ground surplies: (Attach sketch of well(s, separate sheet.)  Well no. (if more than 5, attach extra sheets lear drilled  Depth drilled  Length, ourside taking  Dismeter, ourside casing  Depth to static water level'  Normal suction lift (working level)  Normal yield in GPM  Text yield in GPM  Typewof-strings used  Depth to top of strainer  Is well subject to inundation?  Is well protected against surface water?  Salt water infiltration problems in past?  Laritude  Longitude	) in relation to plant location on  ) 1 2 3 4 5    1971
A. Ground supplies: (Attach sketch of well(s, separate sheet.)  Well no. (if more than 5, attach extra sheets lear drilled Depth drilled Length, outside tasting Mineter, o	) in relation to plant location on  ) 1 2 3 4 5    1971
A. Ground surplies: (Attach sketch of well(s, separate sheet.)  Well no. (if more than I, attach extra sheets fear drilled Depth drilled Length, outside casing Mineral, ourside casing Mineral, ornside casing Depth to static water level Normal surrion lift (working level) Normal yield in GPM Text yield in GPM Text yield in GPM Typewof strainer used Depth to top of strainer Is well subject to inundation? Is well protected against surface water? Salt water infiltration problems in past? Longitude Deck valve Grouned	) in relation to plant location on  ) 1 2 3 4 5    1971
L. Ground sumplies: (Attach sketch of well(s separate sheet.)  Well no. (if more than 5, attach extra sheets lear drilled  Depth drilled  Length, outside tasking  Diameter, outside casing  Material, oriside casing  Depth to static water level;  Normal suction lift (working level)  Normal yield in GPM  Text yield in GPM  Typewof-strainer used  Depth to top of strainer  Is well subject to inundation;  Is well protected against surface water;  Salt water infiltration problems in past;  Laritude  Longitude  Check valve  Crouted  fias well ever peen contaminated;	) in relation to plant location on  ) 1 2 3 4 5    1971
L. Ground sumplies: (Attach sketch of well(s separate sheet.)  Well no. (if more than 5, attach extra sheets lear drilled  Depth drilled  Depth drilled  Length, outside taking  Mixterial, outside taking  Mixterial, outside taking  Depth to static water level;  Mornal suction lift (working level)  Mornal yield in GPM  Text yield in GPM  Typewof-striner used  Depth to top of strainer  Is well subject to inundation;  Is well subject to inundation;  Is well protected against surface water;  Salt water infiltration problems in past;  Laminude  Longitude  Check valve  Grouned  fias well ever peen contaminated;  Fump manufacturer's name	) in relation to plant location on  ) 1 2 3 4 5    1971
A. Ground supplies: (Attach sketch of well(s, separate sheet.)  Well no. (if more than 5, attach extra sheets lear drilled Depth drilled Depth drilled Depth, outside casing Diameter, outside casing Depth to static vater level' Normal suction lift (working level) Normal yield in GPM Text yield in GPM Text yield in GPM Typewof-strainer used Depth to top of strainer Is well subject to inundation? Is well protected against surface water? Salt water infiltration problems in past? Laminude Longitude Check valve Grounde Type manufacturer's name The manufacturer's name	) in relation to plant location on  ) 1 2 3 4 5  [1771
A. Ground supplies: (Attach sketch of well(s, separate sheet.)  Well no. (if more than 5, attach extra sheets lear drilled Depth drilled Length, outside taking Dismeter, outside casing Depth to statin water level' Normal sustion lift (working level) Normal yield in GPM Text yield in GPM Text yield in GPM Typewof-stringer used Depth to top of strainer Is well subject to inundation? Is well protected against surface water? Salt water infiltration problems in past? Lamitude Longitude Check valve Ground Firm manufactured's name its manufactured's name odel number	) in relation to plant location on  ) 1 2 3 4 5  [1971
A. Ground surplies: (Attach sketch of well(s, separate sheet.)  Well no. (if more than I, attach extra sheets lear drilled  Depth drilled  Length, outside taking  Diameter, outside casing  Material, outside casing  Depth to static water level  Normal sustion lift (working level)  Normal yield in GPM  Text yield in GPM  Text yield in GPM  Typewof-strings used  Depth to top of strainer  Is well subject to immdation?  Is well protected against surface water?  Exit water infiltration problems in past?  Laminude  Longitude  Check valve  Ground  firs well ever been contaminated?  Fump manufactured's name  str manufactured odel number  Capacity  (50 M)	) in relation to plant location on  ) 1 2 3 4 5  [1971
A. Ground supplies: (Attach sketch of well(s, separate sheet.)  Well no. (if more than I, attach extra sheets lear drilled  Depth drilled  Length, outside taking  Diameter, outside casing  Depth to static water level'  Normal sustion lift (working level)  Normal yield in GPM  Text yield in GPM  Text yield in GPM  Typewof strainer used  Depth to top of strainer  Is well subject to immediation?  Is well subject to immediate water?  Salt water infiltration problems in past?  Laminude  Longitude  Check valve  Crouned  fias well ever been contaminated?  Fump manufacturer's name  ste manufactured odel number  Capacity  Last serviced (case)	) in relation to plant location on  ) 1 2 3 4 5    1971
L. Ground surplies: (Attach sketch of well(s separate sheet.)  Well no. (if more than i, attach extra sheets lear drilled  Depth drilled  Length, outside taking  Diameter, outside taking  Material, outside taking  Depth to static water level  Normal succion life (working level)  Normal yield in GPM  Text yield in GPM  Typewof-string used  Depth to top of strainer  Is well subject to inundation?  Is well protented against surface water?  Salt water infiltration problems in past?  Lamitude  Longitude  Check valve  Crouted  Mas well ever been contaminated:  Fump manufactured  odel number  Expecity  Last serviced leare!	) in relation to plant location on  ) 1 2 3 4 5    1971



CHEMICAL

Received From:

SSU

Date Reported: Jun12 1992

PO Number: B92234

P.O. Box 458

FDHRS Lab#

PO Number St. Johns High

Pomona Pk,FL 32181

FDER Lab#

: 83139 : E83018

NCDEHNR Lab#

: 296

SCDHEC Lab#

: 96019

For: WATER SAMPLE

Date Sampled: Jun 3 1992

Date Received: Jun 3 1992

Lab Number : 19806

REPORT OF ANALYSIS

<del></del>					10006	·
Parameter	Unit	Method Detection	&ACC	%PRC	19806	
Chloride	mg/L	Limit 0.01	69.0	1.08	996	
TDS	mg/L	2.5	96.7	.823	530	·

Data Release Authorization apple integrity and reliability certified by Lab personnel prior to analysis. Methods of analysis in accordance with FCL QA and EPA approved methodology.

Andrew Harrison Laboratory Manager



INCORPORALE !

Received From:

SSU

Date Reported: Jun12 1992

PO Number: B92234

P.O. Box 458

Lab#

PO Number St.Johns High

Pomona Pk,FL 32181

**FDHRS** FDER

: 83139 Lab#

NCDEHNR Lab#

: E83018

SCDHEC Lab# : 296 : 96019

For: DAY#2

Date Sampled: Jun. 2 1992

Chloride

Date Received: Jun 3 1992

Lab Number: 19803

REPORT OF ANALYSIS

Parameter

Unit

Method %ACC %PRC

Detection

Limit 0.01 69.0 1.08

298

19803

TDS mg/L 2.5 96.7 .823

952

Data Release Authorization

mg/L

Sample integrity and reliability certified by Lab personnel prior to analysis. Methods of analysis in accordance with FCL QA and EPA approved methodology.

> Andrew Harrison Laboratory Manager



or the difference

P.O. Box 458

Pomona Pk, Fb 32181

Date Reported: Jun18 1992

TO Humber: 892234

PO Number St. Johns High

: 83139 **FDHRS** Lab# FDER Labil : E33018 NCDEHNR Lab# : 296

: 95019

SCDHEC Lab#

For: WATER SAMPLE

Date Mampled:Jun 4 1992

Date Received: Jun 4 1992

Lab Number: 19816

REPORT OF ANALYSIS

19816 Method %ACC %PRC i arranget e r Marite Detection Limit 0.01 97.9 .234 288 Chloride mg/L 2.5 100 3.07 838 TDS mq/L

Data Release Authorization

get- integrity and reliability certified by Lab personnel prior to analysis. santado of analysis in accordance with FCL QA and EPA approved methodology.

> on S. Floyers, Ph.D. onical Director

APPENDIX D



### Florida Department of Environmental Regulation

Northeast District • Suite B200, 7825 Baymeadows Way • Jacksonville, Florida 32256-7577

Lawton Chiles, Governor

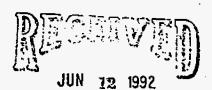
Carol M. Browner, Secretary

June 9, 1992

Mr. Bert Phillips SSU Services, Inc. 1000 Color Place Apopka, Florida 32703

Dear Mr. Phillips:

Putnam County - PW Beecher's Point WTP PWS ID # 2540070



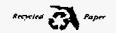
ENGINEERING DEPT.

On May 26, 1992, I did an inspection of the referenced community public water system. The following items remain out of compliance with Florida Administrative Code (FAC):

1. Failure to meet quality standards for sodium, chloride and TDS. FAC Rules 17-550.510 and .520. The following original and recheck chemical analysis results were submitted:

<u>Date</u>	<u>Parameter</u> <u>Rer</u>	ported Value	MCL (units)
9/25/91 1/08/92 1/30/92 1/30/92	Sodium Sodium Sodium (condos) Sodium (sunset)	170 mg/l 150 mg/l 251 mg/l 189 mg/l	160 mg/l 160 mg/l 160 mg/l 160 mg/l
Average	Sodium	190 mg/l	160 mg/l
1/10/92	Chloride Chloride Chloride Chloride Chloride (condos) Chloride (sunset)	373 mg/l	250 mg/l 250 mg/l 250 mg/l 250 mg/l 250 mg/l 250 mg/l
Average	Chloride	352 mg/l	250 mg/l
9/25/91 1/08/92 1/09/92 1/10/92 1/30/92 1/30/92	TDS TDS TDS TDS TDS (condos) TDS (sunset)	918 mg/l 856 mg/l 840 mg/l 844 mg/l 908 mg/l 1060 mg/l	500 mg/l 500 mg/l 500 mg/l 500 mg/l 500 mg/l 500 mg/l
Average	TDS	904 mg/l	500 mg/l

Administration 448-4300 Air 448-4310 Waste Management 448-4320



Water Facilities 448-4330 Water Management 448-4340 FAX 448-4366



# Florida Department of Environmental Regulation

Northeast District • Suite B200, 7825 Baymeadows Way • Jacksonville, Florida 32256-75
Lawton Chiles, Governor Carol M. Browner, Secret

#### PUBLIC WATER PLANT INSPECTION

Type	: Compliance [ ] Follow-Up D	¶ Complaint [		5 126 192
Name	of System BESCHERS POINT		ID No.	
Syste	em Owner SSO Seevices, INC.		Phone No.	649-8673
Addr	ess 1000 Colar Alaco	City ADDRA	<u> </u>	3&203
Oper:		Ce	ert. level & No.	C 725-1
•		•		è
Comm	unity [ ] Non-Transient	Non-Community [ ]	Non-Commu	nity [ ]
	<u>I</u>	NSPECTION RESULTS		
	Selections marke	d with an "X" are u	nsatistactory	
	Referenced sections are fr	om Florida Administ	rative code, Char	oter 17
20	_		محمد معام مال	91.10
<u>_X</u> _	heration	555.350	Uhobac gra	DAN.
<b>X</b>	Auxiliary Power	555.320(6)		
	Bacteriological Monitoring	550.510(6)		·
	Bacteriological Monitoring Bacteriological Well Clearance	555.315(3)c		
	Certified Operator	555.350(2)		
	Check Valve	555.330		
$\overline{\mathbf{x}}$	Chemical Monitoring	550.510 € 520	Mals, see	le Har.
7	Chlorine Test Kit (DPD)	555.330(3)		
	Cross-connection	555.360		···
$\nabla$	Disinfestion	555.350(1)		
<del>/</del>	Disinfection			
•	LIGHT 10 mg/1, Kemore 1, mg			
	Flow Neter	555.320(8)		
	Gas Chlorination	555.320(5)	757 -111 Au	1
	Maintenance of Facilities	555.350	657 21711 VAS	my crair alve
	Monthly Operational Reports	550.730(1)d		
	Av. FlowMGD; MaxMGD			
	Number of Wells	558.315(1)		
	On Site Logs .	602.360(1)e		
	Plant Design	555.330		
	Raw Sample Tap	555.315(2)f		
	6' X 6' Concrete Well Pad	555.315(2)(b)5		
	Sanitary Eazard	555.312		
	System Pressure	555.320(7)	•	
	olacem recoure	333.320(,,		
T+ :	s required that a written response	haidad ta thic	office within ten	(10) Eave ters
			PATTOR MICHINI CAN	(10) days rege
GIIY	unsatisfactory results listed abou			1
	( kanen///	10, 10,11	Date 6/9/	197
	Inspector	W.C. C.	Date//	· <u> </u>
1	James R. Maher 448-4	330 ext. 305		
Ì	5/liv//			
20:1	Gount Lineal var Unit			

Page 2 Mr. Phillips June 1, 1992

The average of the rechecks and the original results confirm that the Maximum Contaminant Level (MCL) has been exceeded for these parameters. Accordingly, you must install additional treatment or provide an alternative source. Either option must be properly permitted.

- The ground storage tank remains rusty under the aerator, and there
  was sulfur bacteria growth ont he aerator deck.
- 3. After much flushing at Wolfe's Camp a chlorine residual of 0.1 mg/l was measured. It was requested that the chlorine level be increased slightly.

Enclosed is a copy of the inspection sheet. Please provide a written response as to your plans to correct these remaining deficiencies and within what time frame. If you have any questions I can be reached at (904) 448-4330 extension 305. Your past and continued cooperation with Florida's Safe Drinking Water Program is appreciated.

Sincerely,

James R. Maher Engineer IV

Make

JRM:jm enclasure/

cc: Mr. Paul Thompson

Mr. Robert Regalado Putnam County Health Department LANCO LABURATORIES, INC. derived: 01/09/92

#### REPORT OF ANALYSIS Results by Sample

Work Order € 92-01-140

MP

Beechers Point TOTED 01/09/92 12:00:00 Secondary Chem. Analysis SAMPLE**#** MATRIX TEST CODE

<u>01A</u> WATER PWS031

### SECONDARY CHEMICAL ANALYSIS 17-550.320 (PWS031)

arameter	Sample	Location	Analysis	Analytical	Det. Lt.	Analysis
0 Name	Number	Code	Result(mg/l)	Method	Used	Date
016 Calcium			NOT ANALYZED			<del> </del>
01 Chloride			351	SM 407	1.0	01/15/92
01° Carbonate CaCO3	<u></u> ;	<del></del>	NOT ANALYZED			· · · · · · · · · · · · · · · · · · ·
021 Hydroxide CaCO3	<del></del>	<del></del>	NOT ANALYZED			
.02 Copper	<del></del>	<del></del>	NOT ANALYZED	<del></del>		<u> </u>
023 Bicarbonate CaCO3			NOT ANALYZED	<del></del>		<del></del>
.0ξ Fluoride			NOT ANALYZED			
.025 Parbonate HCU3			NOT ANALYZED	<del></del>		<del> </del>
_ Hydrogen Sulfide			NOT ANALYZED			<del></del>
.0% Iron			NOT ANALYZED	<del></del>		·
(031 Magnesium			NOT ANALYZED	<del></del>		<del></del>
to: Manganese			NOT ANALYZED			
1055 Sulfate			NOT ANALYZED	<del></del>		
1095 Zinc			NOT ANALYZED			<u></u>
19 Carbon Dioxide			NOT ANALYZED	-	<del></del>	
1905 Color (color units)			<u>NOT ANALYZED</u>		<del></del>	
19   Total Hardness		<del></del>	NOT ANALYZED	· 		<del></del>
1917 NCH as CaCO3			NOT ANALYZED			
19 <sub>2</sub> 0 Odor			NOT ANALYZED		<del></del> .	
19   Field pH (units)	·	<del></del>	NOT ANALYZED		<del></del>	
1' .ab pH (units)			NOT ANALYZED	**************************************		
19,5 Field Conductivity			NOT ANALYZED			. <u></u>

REPORT OF ANALYSIS Results by Sample

Work Order ≠ 92-01-163

TD.

Beachers Point LECTED 01/10/92 10:00:00 Secondary Chem. Analysis SAMPLE. MATRIX TEST CODE

<u>01A</u> WATER PWS031

#### SECONDARY CHEMICAL ANALYSIS 17-550.320 (PMS031)

Paramete IC Na		Sample Number	Location Code	Analysis Result(mg/l)	Analytical Method	Det. Lt. Vsed	Analysis Date
1016 Ca	lcium			NOT ANALYZED			<del></del>
10 7 Ch	loride			351	SM 407	1.0	01/15/92
1019 Ca	rbonate CaCO3			NOT ANALYZED			
10 L Hy	droxide CaCO3			NOT ANALYZED			
1072 Co	pper			NOT ANALYZED			
1023 Bi	carbonate CaCO3			NOT ANALYZED			
10 5 Ft	uoride	<del></del>		NOT ANALYZED			
1026 Bi	carbonate HCO3			NOT ANALYZED	-		
Ŋ	drogen Sulfide		<del></del>	NOT ANALYZED			
1028 Ir	ori			2.00	EPA 200.7	0.100	01/13/92
1051 Ma	ignesium		<del></del>	NOT ANALYZED	·		
10] / Ma	nganese			NUT ANALYZED			
1055 Su	ılfate	<del></del>		NOT ANALYZED			
10 5 Zi	nc ·			NOT ANALYZED			
1901 Ca	rbon Dioxide			NOT ANALYZED		<del></del>	
19uá Co	olor (color units)		·	NOT ANALYZED	·.	·	·
19 5 To	otal Hardness		<del></del>	NOT ANALYZED	<del></del>		
1917 NC	CH as CaCO3			NOT ANALYZED			
19 ) (3d	dor		<del></del>	NOT ANALYZED			
1974 Fi	ield pH (units)			NOT ANALYZED		<del></del>	
15 a	ab pH (units)			NOT ANALYZED			
e i	ield Conductivity			NOT ANALYZED		<u> </u>	<del></del>

AND LABORATORIES, INC. served: 01/10/92

1Pt

REPORT OF ANALYSIS Results by Sample Work Order ≠ 92-01-163 Continued From Above

ECTED Beechers Point

ECTED 01/10/92 10:00:00

Secondary Chem. Analysis

SAMPLE# MATRIX TEST CODE 01A WATER PWS031

\*\*\* Contined from above\*\*\*
SECONDARY CHEMICAL ANALYSIS
17-550.320
(PWS031)

arameter ) Name	Sample Number	Location Code	Analysis Result(mg/1)	Analytical Method	Det. Lt. Used	Analysis Date
327 Total Alkalinity		<del></del>	NOT ANALYZED			<del></del>
93( YOS			844	EPA 160.1	10	01/14/92
331 Phenoiphthalein AlK.			NOT ANALYZED			··
391 Field Temp. (C)			NOT ANALYZED			
337 Langtier Index pHs	<u> </u>	<del></del>	NOT_ANALYZED		<del></del>	
398 Saturation Index			NOT ANALYZED	<del></del>		
39 Stability Index			NOT_ANALYZED			<del></del>
309 Feating Agents			NOT ANALYZED			<del></del>
10 DB			NOT ANALYZED		<del></del>	
397 Field Chlorine			NOT ANALYZED	<del></del>		
omants:						

engineers, hydrogeologists, surveyors & management consultants

#### DICTATED BUT NOT READ

MEMORANDUM

HAI #90-014.00 SSU W.O. #None

TO:

Charles Sweat

FROM:

Mark Rynning TAIAKIA

DATE:

May 13, 1992

SUBJECT:

**Beechers Point Water System** 

Charles, last week I spoke with Mayor Dollar of Welaka, Florida. Welaka is the town just north of the Beechers Point Water Treatment Plant (WTP). The Mayor expressed a strong interest in purchasing the facility from Southern States Utilities, Inc. (SSU). The Mayor also mentioned that another entity in the area, by the name of River Park, has sent SSU some correspondence regarding possible purchase. He mentioned that no response has yet been received from SSU on that.

As you may know, Charles, the Welaka WTP has two (2) wells, one of which is over the MCL on chlorides. The number 2 well is very close to exceeding the MCL for chlorides. The Town of Welaka has just recently completed the installation of two (2) of their own wells two (2) miles east of the City. This was done because of the poor water quality along the river.

For your information, Mayor Dollar can be reached at (904) 467-9800.

End of memorandum.

MAR/ch C12/Sweat.mar

cc: Gerry Hartman

### HARTMAN & ASSOCIATES, INC.



engineers, hydrogeologists, surveyors & management consultants

May 11, 1992

HAI #90-014.00 SSU W.O. #183.022

Mr. Robert Regalado Southern States Utilities, Inc. 1000 Color Place Apopka, Florida 32703

Subject:

**Beechers Point Water Treatment Plant** 

Dear Mr. Regalado:

Pursuant to your request, we have evaluated the water supply situation at Beechers Point and recommend that Southern States Utilities, Inc. (SSU) connect to the Town of Welaka. Our analysis involved an evaluation of the following:

- 1. Construct advanced treatment system, i.e., membrane softening.
- 2. Drill new wells.
- 3. Connect to Town of Welaka.

Given the high chloride and total dissolved solids level of the water, membrane softening would be an appropriate application. However, for a system of this size (80 ERCs), both cost and permitability make the application of this technology unfeasible. If a membrane system were to be employed, the following would be required:

- 1. Chemical feed/conditioning system.
- 2. High pressure pumps/membranes.
- 3. Degasification.
- 4. Possible odor control.
- 5. Clearwell/storage.
- 6. Finished water chemical adjustment.
- 7. Concentrate disposal system.

This system assumes pretreatment is not required for iron or manganese. The cost alone for the high pressure pumps and membranes are estimated at \$75,000, based on a 30,000 gpd system.

Even if cost were not a problem, concentrate disposal is. Concentrate is classified as industrial waste by the Florida Department of Environmental Regulation (FDER). Without an injection well or intracoastal waterway, it is virtually impossible to permit concentrate disposal through FDER. Therefore, this option should not be given further attention.

The second alternative is to drill new wells. Water quality along the St. Johns River is typically high in chlorides and sulfates. Recently, the Town of Welaka constructed new water treatment facilities two (2) miles east of town. Their engineers, along with the water management district, determined that was the only location where a reliable high quality water supply was available.

SSU would not have an option of going to the east with a wellfield. A large U.S. Government tract is located directly east of the Water Treatment Plant (WTP). Due to the documented poor water quality in the area and inability to even move the wells east, this option should not be considered. If new wells were installed in the same vicinity, there is a high probability that water quality would deteriorate even if acceptable water is initially found.

Finally, SSU should seriously consider connecting to the Welaka water system. Welaka has completed their WTP and will be constructing potable water mains throughout the Town this year. An eight-inch water main is proposed to be installed at the City limit and Front Street, which is approximately 2,800 feet north of the Beechers Point WTP.

Welaka charges \$250 per connection and does not currently have impact fees. Thus, the cost of constructing an eight-inch water line and connecting would be approximately \$53,600 (based on 80 ERCs). Welaka's proposed water rate is \$11.00 for first 5,000 gallons.

I spoke with Mayor Dollar concerning the system and he would like SSU to connect to his system. In addition, he expressed his interest in purchasing the Beechers Point system.

I think this letter addresses your concerns. If I can be of further assistance or if you have any questions, please call.

Very truly yours,

Hartman & Associates, Inc.

Mark A. Rynning P.E. Project Manager

MAR/ch C12/Regalado.mar

cc: Chuck Drake, P.G., HAI

### HARTMAN & ASSOCIATES, INC.



engineers, hydrogeologists, surveyors & management consultants

May 11, 1992

HAI #90-014.00 SSU W.O. #183.022

Mr. Robert Regalado Southern States Utilities, Inc. 1000 Color Place Apopka, Florida 32703

Subject:

**Beechers Point Water Treatment Plant** 

Dear Mr. Regalado:

Pursuant to your request, we have evaluated the water supply situation at Beechers Point and recommend that Southern States Utilities, Inc. (SSU) connect to the Town of Welaka. Our analysis involved an evaluation of the following:

- 1. Construct advanced treatment system, i.e., membrane softening.
- Drill new wells.
- Connect to Town of Welaka.

Given the high chloride and total dissolved solids level of the water, membrane softening would be an appropriate application. However, for a system of this size (80 ERCs), both cost and permitability make the application of this technology unfeasible. If a membrane system were to be employed, the following would be required:

- 1. Chemical feed/conditioning system.
- 2. High pressure pumps/membranes.
- Degasification.
- Possible odor control.
- Clearwell/storage.
- Finished water chemical adjustment.
- 7. Concentrate disposal system.

This system assumes pretreatment is not required for iron or manganese. The cost alone for the high pressure pumps and membranes are estimated at \$75,000, based on a 30,000 gpd system.

Even if cost were not a problem, concentrate disposal is. Concentrate is classified as industrial waste by the Florida Department of Environmental Regulation (FDER). Without an injection well or intracoastal waterway, it is virtually impossible to permit concentrate disposal through FDER. Therefore, this option should not be given further attention.

The second alternative is to drill new wells. Water quality along the St. Johns River is typically high in chlorides and sulfates. Recently, the Town of Welaka constructed new water treatment facilities two (2) miles east of town. Their engineers, along with the water management district, determined that was the only location where a reliable high quality water supply was available.

SSU would not have an option of going to the east with a wellfield. A large U.S. Government tract is located directly east of the Water Treatment Plant (WTP). Due to the documented poor water quality in the area and inability to even move the wells east, this option should not be considered. If new wells were installed in the same vicinity, there is a high probability that water quality would deteriorate even if acceptable water is initially found.

Finally, SSU should seriously consider connecting to the Welaka water system. Welaka has completed their WTP and will be constructing potable water mains throughout the Town this year. An eight-inch water main is proposed to be installed at the City limit and Front Street, which is approximately 2,800 feet north of the Beechers Point WTP.

Welaka charges \$250 per connection and does not currently have impact fees. Thus, the cost of constructing an eight-inch water line and connecting would be approximately \$53,600 (based on 80 ERCs). Welaka's proposed water rate is \$11.00 for first 5,000 gallons.

I spoke with Mayor Dollar concerning the system and he would like SSU to connect to his system. In addition, he expressed his interest in purchasing the Beechers Point system.

I think this letter addresses your concerns. If I can be of further assistance or if you have any questions, please call.

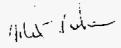
Very truly yours,

Hartman & Associates, Inc.

Mark A. Rynning P.E. Project Manager

MAR/ch C12/Regalado.mar

cc: Chuck Drake, P.G., HAI





# Florida Department of Environmental Regulation

Northeast District • Suite B200, 7825 Baymeadows Way • Jacksonville, Florida 32256-7577

Lawton Chiles, Governor

May 28, 1992

Carol M. Browner, Secretary

Mr. Bert Phillips SSU Services, Inc. 1000 Color Place Apopka, Florida 32703

JUN

Dear Mr. Phillips:

ENGREERING BEPT. Putnam County - PW

ROJERT KEGALADO

FRAUK SHAVERSON

KHLYH TENKERIC

Pomona Park WTP PWS ID # 2540905

Karca OCom Tender On May 26, 1992, I did an inspection of the referenced community public water system. The operation and maintenance deficiencies listed on my last sanitary survey report have been corrected. However, the following items remain out of compliance with Florida Administrative Code (FAC):

Failure to meet quality standards for manganese. FAC Rule 17-1. 550.520. The following original and recheck chemical analysis results were submitted:

<u>Date</u>	<u>Parameter</u>	Reported Value (mg/l)	MCL (mg/1)
1/22/92	Manganese	0.096	0.050
3/16/92	Manganese	<0.005	0.050
3/17/92	Manganese	0.0062	0.050
3/18/92	Manganese	0.136	0.050
Average	Manganese	0.060	0.050

The average of the rechecks and the original result confirm that the Maximum Contaminant Level (MCL) has been Accordingly, you must install additional treatment or provide an alternative source. Either option must be properly permitted.

Failure to provide auxilliary power. Florida Administrative Code 2. (FAC) Rule 17-555.320(6). This deficiency was included in my last survey report dated January 6, 1992. On January 22, 1992 Mel Fisher, SSU's Environmental Compliance Coordinator, wrote that an Emergency Capital Authorization Request for funds was being prepared. During my field inspection, I was told that a permit application for the generator had been applied for. This office has received no permit application for auxilliary power for Pomona In order to avoid enforcement, steps must be taken to address this violations soon.

448-4366

Page 2 Mr. Phillips May 28, 1992

3. The loss of chlorination alarm is still pending approval of the permit. The permit cannot be approved until your engineers sign and seal the design. The application is being held in abeyance until such certification is received.

Enclosed is a copy of the inspection sheet. Please provide a written response as to your plans to correct these remaining deficiencies and within what time frame. If you have any questions I can be reached at (904) 448-4330 extension 305. Your past nad continued cooperation with Florida's Safe Drinking Water Program is appreciated.

Sincerely

James R. Maher Engineer IV

JRM: jm, enclosure

cc:

Mr. Paul Thompson Mr. Robert Regalado

Putnam County Health Department



# Florida Department of Environmental Regulatic

Northeast District • Suite B200, 7825 Baymeadows Way • Jacksonville, Florida 32256-\*
Lawton Chiles, Governor Carol M. Browner, Secre

#### PUBLIC WATER PLANT INSPECTION

Name of System System Owner Address (200	Ince [X Fo]low-Up []  Fomour Park Wi SSU SERVICES INC.  Couce Place  Thompson	TP Beet Phicues I City <u>Deior</u>	ID No. 2546905 Prs.S Phone No. 649-8673
Community M	Non-Transient 1	Non-Community [ ]	Non-Community [ ]
• / •		•	
	IN	SPECTION RESULTS	
Re	Selections marked ferenced sections are from		
keration		555.350	
X Auxiliary	Power	555.320(6)	no aux power no pumits
	ogical Monitoring	550.510(6)	
Bacteriol	ogical Well Clearance	555.315(3)c	<del></del>
Certified	Operator	555.350(2)	
Check Valv	7e	555.330	-
X Chemical h		550.510 € 520	Mo MCL exceeded
Chlorine 1	Test Kit (DPD)	555.330(3)	
Cross-con	nection	555.360	
Disinfect		555.350(1)	
	mg/l; Remotemg/l		
Flow Meter		555.320(8)	
Gas Chlor:	ination	555.320(5)	need 1005 Cira alarm
Kaintenan	ce of Facilities	555.350	111213
	perational Reports	550.730(1)a	
	wMGD; MaxMGD		
Number of		555.315(1)	
On Site L		602.360(1)e	
Plant Des	ian	555.330	
Raw Sampi	e Tan	555.315(2)f	
6' X 6' C	e Tap oncrete Well Pag	555.315(2)(b)5	
Sanitary	Rezard	555.312	
System Pr		555.320(7)	•
-1			
	<u> </u>		
	that a written response be		office within ten (10) days regard
County 5	James R. Kaher 448-43	30 ext. 305	vate <u>J/3/3//~</u>



INCOPPORATEO

Received From:

SSU

Date Reported: Jan31 1992

PO Number: HOLD REPORT

PO Box 458

**FDHRS** Lab#

PO Number Pomona Pk. : 83139

PomonaPk, FL 32181

FDER Lab#

: E83018

NCDEHNR Lab#

: 296

SCDHEC Lab#

::96019

For: DIST.

Date Received:

Jan22 1092

Lab Number: 18742

REPORT OF ANALYSIS

					18742
Parameter	Unit	Method	<b>%ACC</b>	%PRC	
		Detection.			
		Limit			
Iron	mg/L	0.01		.283	0.241
Magnesium	mg/L		93.8		2.85
Manganese	mg/i	0.005		.775	0.096
Sulfate	mg/L		99.9		4.39
Zinc	mg/L	0.001	104	.726	0.002
Carbon_Dioxide	mg/L	0.1			9.3
Color (color units)	mg/L	5	-	.000	9
Total_Hardness	mg/L	0.1			108.4
NCH_as_CaCO3	mg/L	0.1			11.8
Odor (total odor num	TON	1	-	.000	<1
Field pH (units)	рн	0.01			-
Lab pH (units)	pн	0.01	100	3.04	7.32
Field Conductivity	umhos/c	0.1			-
Total Alkalinity	mg/L		95.3		96.6
TDS	mg/L		92.4	.328	170
Phonolphthalein Alk.	mg/L	0.1			<u>-</u>
Field Temp. (C)	oC	1			25
Langelier Index pHs	pHs	0.01			7.73
Saturation Index	ŁX	0.01			-0.41
Stability_Index	рН	0.01			8.14
Foaming_Agents	mg/L	0.1		2.67	<0.1
Field DO	mg/L	0.1			-
Field Chlorine	mg/L	0.1			<del>-</del> '

Data Release Authorization

Sample integrity and reliability certified by Lab personnel prior to analysis. Methods of analysis in accordance with FCL QA and EPA approved methodology.

> son Sy Elemers, chnical Director

> > Page 2 of 2

461 NEWBURYPORT P.O. BOX 150:507 ALIMACNIE: SPRINGS RORDA 32715-0597 BUS: (407) 339-5984 FAX: (407) 260-6110



LABORATORIES

Received From:

SSU

Date Reported: Mar24 1992

PO Number: B92217

PO Box 705

KeystoneHqt.FL 32656

Lab#

PO Number Pomona Pk. : 83139

**FDHRS** FDER

Lab#

: E83018

NCDEHNR Lab#

: 296

SCDHEC Lab#

: 96019

For: DIST.

Date Sampled:Mar16 1992

Date Received: Mar16 1992

Lab Number: 19185

REPORT OF ANALYSIS

19185

Parameter

Unit

mg/L

Method %ACC %PRC

Detection

Limit

Manganese

0.005 98.4 .090

< 0.005

Data Release Authorization

Sample integrity and reliability certified by Lab personnel prior to analysis. hods of analysis in accordance with FCL QA and EPA approved methodology.

> `Fiowers. Ph.D. hnical Director



Received From:

SSU

Date Reported: Mar23 1992

PO Number: B92217

PO Box 705

KeystoneHgt,FL 32656

**FDHRS** Lab#

PO Number Pomona Pk. : 83139

FDER

Lab# : E83018

NCDEHNR Lab#

: 296

SCDHEC Lab#

: 96019

For: DIST.

Date Sampled:Mar17 1992

Date Received: Mar17 1992

Lab Number: 19199

REPORT OF ANALYSIS

19199

Parameter

Unit

Method %ACC %PRC

Detection

Limit

Manganese mg/L 0.005 98.4 .089

0.0062

Data Release Authorization

Sample integrity and reliability certified by Lab personnel prior to analysis. hods of analysis in accordance with FCL QA and EPA approved methodology.

> rson S. Flowers, Ph.D. chnical Director



LABORATORIES

Received From:

SSU

Date Reported: Mar23 1992

PO Number: B92217

PO Box 705

KeystoneHgt,FL 32656

Lab#

PO Number Pomona Pk. : 83139

**FDHRS** FDER

Lab#

: E83018

NCDEHNR Lab#

: 296

SCDHEC Lab#

: 96019

For: DIST.

Date Sampled:Mar18 1992

Date Received: Mar18 1992

Lab Number: 19235

REPORT OF ANALYSIS

Parameter

Unit

mg/L

Method %ACC %PRC

Detection

Limit

Manganese

0.005 98.4 .089

0.136

19235

Data Release Authorization

Sample integrity and reliability certified by Lab personnel prior to analysis. thods of analysis in accordance with FCL QA and EPA approved methodology.

> rson S( Flowers, Ph.D.

chnical Difector



### Florida Department of Environmental Regulation

Northeast District • Suite B200, 7825 Baymeadows Way • Jacksonville, Florida 32256-7577

Lawton Chiles, Governor

Carol M. Browner, Secretary

June 17, 1992

Mr. Bert Phillips SSU Services, Inc. 1000 Color Place Apopka, FL 32703

Dear Mr. Phillips:

Putnam County - PW Hermits Cove WTP PWS ID: 2540482

On May 27, 1992, a reinspection was done of the referenced community public water system. Many of the deficiencies listed in the last sanitary survey have been corrected, however, the following items remain out of compliance.

- 1. There was no auxiliary power capability as the natural gas hookup for the generator was still pending.
- 2. The ground storage tank hatch needs to be sealed better, and the electrical connection for the float valve should be properly enclosed in the connection box.
- 3. The recent chemical analysis had MCL violation for Manganese and TDS. Three days rechecks within 30 days are required for these parameters.

Please provide a written response within 15 days to your plans to correct the remaining deficiencies and within what time frame. If you have any question, please contact me at (904) 448-4330, 305. Your continued cooperation with Florida's Safe Drinking Water Program is appreciated.

Sincerely

James R. Maher Engineer IV

Maker

agul haga

Paul Thompson Joe Roberts Robert Regalado

Putnam County Health Department



# Florida Department of Environmental Regulation

Northeast District • Suite 8200, 7825-Baymeadows Way • Jacksonville, Fiorida 32256-751

Lawton Chiles, Governor

Carol M. Browner, Secreti-

	PHRITC	TATER	PLANT	INSPECTION
--	--------	-------	-------	------------

ystem Owner SSU Seevices INC		Phone No.	644-5623
ddress 1000 Cour PLACE	City HPOPKA	<u>- Zip</u>	32703
perator PAUL THOMPSON	Ce	rt. level & No.	C 7251
ommunity M Non-Transient N	on-Community [ ]	Non-Commu	nity [ ]
<u>ins</u>	PECTION RESULTS		
Selections marked	with an "X" are u	nsatisfactory	
Referenced sections are from	Florida Administ	rative Code, Cha	pter 17
keration	555.350		
X Auxiliary Power		westing uas	HOCKUD.
<pre>Auxiliary Power Bacteriological Monitoring</pre>	550.510(6)		······································
Bacteriological Well Clearance Certified Operator	555.315(3)c		
Certified Operator	555.350(2)		
Check Value	555.330		
X Chemical Monitoring	550.510 & 520 (	Juzitas MAC	<u>i TOS Nec he</u>
Chlorine Test Kit (DPD)	555.330(3)		
Cross-connection	555.360		
Disinfection	555.350(1)		
Plant / mg/l; Remotemg/l			
Flow Meter	555.320(8)		
Gas Chlorination	555.320(5)		
X Maintenance of Facilities	555.350	(157 court be sec	ico he ries.
Monthly Operational Reports	550.730(1)6		
Av. FlowMGD; MaxMGD			
Number of Wells	555.315(1)	·	
On Site Logs	602.360(1)e		
On Site Logs . Plant Design	555.330		
Raw Sample Tap 6' X 6' Concrete Well Pad	555.315(2)f		
6' X 6' Concrete Well Pad	555.315(2)(b)5		
Sanitary Hazard	555.312		
System Pressure	555.320(7)	·	
		·	
It is required that a written response be	provided to this	office within te	n (10) čavs re
any unsatisfactory results listed above			
chi diseristectory results lister above	7	. /	<i>ا</i> - ا
Inspector Somo K///W	ra	Date 6/17/9	12
James R. Kaher 448-43	30 ext. 305		
/ Tames N. 114121 440 45			



LABORATORIES

Foreived From:

SSU

P.O. Box 458 Pomona Pk.FL 32181 Date Reported: Juni2 1992

PO Number: B92234

PO Number Hermit's Cove

**FDHRS** Lab# : 83139 FDER Lab# : E83018 : 296 NCDEHNR Lab# : 96019 SCDHEC Lab#

For: WATER SAMPLE

Date Sampled:Jun 3 1992

Date Received: Jun 2 1992

Lab Number: 19789

REPORT OF ANALYSIS

				19789	<u> </u>
Parameter	Unit	Method Detection Limit	%ACC %PRC		
Calcium	mg/L	0.1		-	
Chloride	mg/L	0.01		~	
Carbonate CaCO3	mg/L	0.1		-	
Hydroxide CaCO3	mg/L	0.1			
Copper	mg/L	0.005		-	
Nicarbonate CaCO3	mg/L	0.1		-	
Ricarbonate HCO3	mg/L	0.1		-	
Hydrogen Sulfide	mg/L	0.5		-	
Iron	mg/L	0.01		-	
Magnesium	mg/L	0.01		-	
Manganese	mg/L	0.005	112 4.99	0.689	
Sulfate	e mg/L	0.2		· <b>_</b>	
Zinc	mg/L	0.001		-	

Data Release Authorization Sample integrity and reliability certified by Lab personnel prior to analysis. Methods of analysis in accordance with FCL QA and EPA approved methodology.

Andrew Harrison

Serving Your Arralighta Manuferivironmental Needs Since 1957

Page 1 of 3

Jellerson L. Flowers, Ph.D. Jefferson S. Flowers, Ph.D. 481 NEWBURYPORT P.O. BOX 150-597 ALTAMONTE SPRINGS FLORIDA 32715 0597 BUS: (407) 339-5984 FAX: (407) 260-6110



CHEMICAL LABORATODIES

Received From:

SSU

Date Reported: Jun12 1992

PO Number: B92234

P.O. Box 458 Pomona Pk,FL 32181

FDHRS

PO Number Hermit's Cove Lab# : 83139

FDER

Lab#

: E83018

NCDEHNR Lab#

: 296

SCDHEC Lab#

: 96019

For: WATER SAMPLE

Date Sampled:Jun 3 1992

Date Received:Jun 2 1992

Lab Number: 19789

REPORT OF ANALYSIS

					<del></del>	19789	
ſ	Parameter	Unit	Method Detection Limit	*ACC	%PRC		
	Carbon_Dioxide	mg/L	0.1			-	
	Color (color units)	mg/L	5		.000	20	
	Total_Hardness	mg/L	0.1			-	
	NCH_as_CaCO3	mg/L	0.1			-	
	Odor (total odor num	TON	1			-	
	Field pH (units)	рн	0.01				
	Lab pH (units)	pН	0.01			-	
ı	Field Conductivity	umhos/c	0.1			-	
	Total Alkalinity	mg/L	0.1			-	
	TDS	mg/L	2.5	96.7	, 823	688	
	Fhenolphthalein Alk.	mg/L	0.1			-	
	Field Temp. (C)	oC	1			· -	
	Langelier Index pHs	pHs	0.01			-	

Data Release Authorization Sample integrity and reliability certified by Lab personnel prior to analysis. Methods of analysis in accordance with FCL QA and EPA approved methodology.

Andrew Harrison

Serving Your Analytical allo Environmental Needs Since 1957

Page 2 of 3

Jetterson L. Flowers, Ph.O. Jetterson S. Flowers, Ph.D. 481 NEWBURYPORT P.O. BOX 150-597 ALTAMONTE SPRINGS FLORIDA 32715 0597 BUS: (407) 339-5984 FAX: (407) 260-6110



CHEMICAL

Received From:

SSU

Date Reported: Jun12 1992

PO Number: B92234

P.O. Box 458

FDHRS Lab#

PO Number Hermit's Cove

Pomona Pk,FL 32181

R Lab#

: 83139

FDER

: E83018

NCDEHNR Lab#

: 296

SCDHEC Lab#

: 96019

For: DAY#2

Date Sampled: Jun 3 1992

Date Received: Jun. 3 1992

Lab Number: 19802

REPORT OF ANALYSIS

•	Parameter	Unit	Method Detection	₹ACC	%PRC	19802
1	Manganese	mg/L	Limit 0.00004	112	4.99	0.389
4	Color (color units)	mg/L	5		.000	10
	TDS	mg/L	2.5	96.7	.823	768

Data Release Authorization

Sample integrity and reliability certified by Lab personnel prior to analysis. ethods of analysis in accordance with FCL QA and EPA approved methodology.

Andrew Harrison Laboratory Manager



CHEMICAL LABORATORIES

Record Vol. Proper

SSH

T.O. Box 458

Pemoria Pk.Fb 32181

Date Reported: Jun18 1992

PO Number: B92234

PO Number Hermith Cove

FDHRS Lab# : 83139

FDER Lab# : E83018 NCDEHNR Lab# : 296

SCDHEC Lab# : 96019

cor: PAY 3

Date Sampled:Jun 4 1992

Date Received: Jun 4 1992

Lab Number : 19815

REPORT OF ANALYSIS

•						19815		
1	Parametes	Unit	Method Detection Limit	\$ACC	%PRC		ı	
1	Manganese	mq/L	0.00004	112	4.99	0.361		
l	Color (color units)	mg/L	. 5		.000	10		
	TDS	ing/L	2.5	100	3.07	738		

Data Release Authorization

Sample integrity and reliability certified by Lab personnel prior to analysis. Methods of analysis in accordance with FCL QA and EPA approved methodology.

ical Director

Page 1 of 1

APPENDIX G



### Florida Department of Environmental Regulation

Northeast District • Suite B200, 7825 Baymeadows Way • Jacksonville, Florida 32256-7577

Lawton Chiles, Governor May 28, 1992

Carol M. Browner, Secretary

Mr. Bert Phillips SSU Services, Inc. 1000 Color Place Apopka, Florida 32703

Dear Mr. Phillips:

Putnam County - PW River Park # 3 PWS ID # 2540964

On May 26, 1992, I did an inspection of the referenced community public water system. Many of the deficiencies listed on my last sanitary survey report have been corrected. However, the following items remain out of compliance with Florida Administrative Code (FAC):

1. Failure to meet quality standards for iron. FAC Rule 17-550.520. The following original and recheck chemical analysis results were submitted:

<u>Date</u>	Parameter	Reported Value (mg/1)	MCL (mg/l)
8/29/91 1/08/92 1/09/92 1/10/92	Iron Iron Iron Iron	0.54 0.57 0.52 0.67	0.30 0.30 0.30 0.30
Average	īron	0.575	0.30

The average of the rechecks and the original result confirm that the Maximum Contaminant Level (MCL) has been exceeded. Accordingly, you must install additional treatment or provide an alternative source. Either option must be properly permitted.

- 2. Failure to provide auxiliary power. Florida Administrative Code (FAC) Rule 17-555.320(6). The permit for this was issued 5/14/92.
- There were minor leaks at the piping manifold, particularly noticed where PVC and brass fittings met.
- 4. The aerator looked better but should be blown down for accumulated iron settlement on a regular basis.
- 5. The loss of chlorination alarm is still pending approval of the permit. The permit cannot be approved until your engineers sign and seal the design. The application is being held in abeyance until such certification is received.

Iministration 448-4300 r 448-4310 aste Management 448-4320



Page 2 Mr. Phillips May 28, 1992

Enclosed is a copy of the inspection sheet. Please provide a written response as to your plans to correct these remaining deficiencies and within what time frame. If you have any questions I can be reached at (904) 448-4330 extension 305. Your past and continued cooperation with Florida's Safe Drinking Water Program is appreciated.

Sincerely,

dames R. Maher Engineer IV

JRM: jm enclosure

> Mr. Paul Thompson Mr. Robert Regalado

Putnam County Health Department



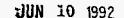
## Florida Department of Environmental Regulatio.

Northeast District • Suite B200, 7825 Baymeadows Way • Jacksonville, Florida 32256-75

Lawton Chiles, Governor Carol M. Browner, Secret

#### PUBLIC WATER PLANT INSPECTION

Type: Compliance [ ] Follow-Up [>]	Complaint	[]	Insp Date	5/26/92
Name of System Live Pore # 3	.=		ID No.	3540964
System Owner 55 U Services INC			_ Phone No.	644-8673
Address 1000 Couch PLACE	City _ <i>1)00P</i>		Zip	32703
Operator PAUL THOMPSON		Cert.	level & No.	C 725/
Community Non-Transient Non-Tr	on-Community [		Non-Commu	nity [ ]
Selections marked	with an "Y" are		iefactory	
Referenced sections are from				
Keletended Sections are from	STOTICE MEMILIT			
mk keration	555.350	noc	nd da bo	Hom blow
X Auxiliary Power	555.320(6)		seemin	
Bacteriological Monitoring	550.510(6)	· <u>\ \ \ \ . \ \ . \ \ . \ \ \ \ \ \ \ \ </u>	3 CON 1111	<u> </u>
Bacteriological Well Clearance	555.315(3)c	********		<del></del>
Certified Operator	555.350(2)		<del></del>	
	555.330		<del></del> .	<del></del> -
Check Valve Chemical Monitoring	550.510 & 520	Ta	- Oder M	YCLS
Chlorine Test Kit (DPD)	555.330(3)	75	<del>4 000 11</del>	<u>~_~S</u>
Cross-connection	555.360			<del></del>
Disinfection	555.350(1)			
Plant _ G mg/l; Remotemg/l				<del></del>
Flow Meter	555.320(8)			
X Gas Chlorination	555.320(5)	(7.10)	1 m 1 /05 1	chaalasm
X Kaintenance of Pacilities	555.350	** <u>C(1)/C</u>	10 man Lo	del lacks
Monthly Operational Reports	550.730(1)d	727.7	100120	· · · · · · · · · · · · · · · · · · ·
Av. FlowMGD; MaxMGD	JJ0.750(1)Q			
Number of Wells	555.315(1)			
On Site Logs	602.360(1)e		·	
Plant Design	555.330	*		
Raw Sample Tap	555.315(2)f		· · · · · · · · · · · · · · · · · · ·	
6' X 6' Concrete Well Pad	555.315(2)(b)			<del></del>
Sanitary Hazard	555.312			
System Pressure	555.320(7)		·	<del> · · · · · · · · · · · · · · · · · ·</del>
•	**			· · · · · · · · · · · · · · · · · · ·
				•
It is required that a written response be any unsatisfactory results listed above.		s offi.	ce within ten	(10) čays regard
Inchactor		Dat		
Inspector	0 ext 305	Jat	e	
Change of the services of the	0676. 303			
CC: Coulded need to their			•	
7 7 7 7 7 7 7 7 7 7 7 7 7 7 7 7 7 7 7 7				





# Florida Department of Environmental Regulation

Northeast District • Suite B200, 7825 Baymeadows Way • Jacksonville, Florida 32256-7577

Lawton Chiles, Governor

May 28, 1992

Carol M. Browner, Secretary

Vaker

Mr. Bert Phillips SSU Services, Inc. 1000 Color Place Apopka, Florida 32703

Dear Mr. Phillips:

Putnam County - PW River Park # 1 PWS ID # 2540962

On May 26, 1992, I did an inspection of the referenced community public water system. The operation and maintenance deficiencies listed on my last sanitary survey report have been corrected. Chemical rechecks have cleared earlier MCL violations, the chlorine residual was satisfactorily stabilized by the end of the inspection, and no deficiencies were noted.

This system meets or exceeds all State and Federal requirements for community public water systems at this time.

Enclosed is a copy of the inspection sheet. Your past and continued cooperation with Florida's Safe Drinking Water Program is appreciated.

Sincerely,

James R. Maher Engineer IV

JRM: jm en/2 losure

٠..

Mr. Paul Thompson Mr. Robert Regalado

Putnam County Health Department



### Florida Department of Environmental Regulatio

Northeast District • Suite B200, 7825 Baymeadows Way • Jacksonville, Florida 32256-75 Lawton Chiles, Governor Carol M. Browner, Secret

Type: Compliance [] Follow-Up [A] Name of System Ruse Pack 5/0 [ System Owner 550 Services Inc. Address 1000 Cocca Peace Operator Pack Thompson	City	ID No. Phone No.	
·	Non-Community [ ]	Non-Commu	nity [ ]
Selections marked Referenced sections are fro	l with an "X" are unso om Florida Administra		pter 17
Aeration Auxiliary Power Bacteriological Monitoring Bacteriological Well Clearance Certified Operator Check Valve Chemical Monitoring Chlorine Test Kit (DPD) Cross-connection Disinfection Plantmg/l; Remotemg/ Flow Meter Gas Chlorination Maintenance of Facilities Monthly Operational Reports Av. FlowMGD; MaxMGD Number of Wells On Site Logs Plant Design Raw Sample Tap 6' X 6' Concrete Well Pad Sanitary Hazard System Pressure	555.330(3) 555.360 555.350(1)	echecks cu	zored ou mei
It is required that a written response be any unsatisfactory results listed above Inspector James R. Kaher 448-41	e provided to this off	ice within ten	

APPENDIX H

"LLIGAN WATER CONDITIONING, INC.  BOX 1889  PALATKA, FL 32178-1889	NUMBER (904) 328-9433
FBOX 1889 PALATKA, FL 32178-1889	(004) 220 0422
	DATE .
CUBMITTED TO	OCTOBER 26, 1992
GARY REVOIR	SHEET NO. OF
HARTMAN & ASSOCIATES	1 1
201 E. PINE STREET, SUITE 1000	
ORLANDO, FL 32801	ARCHITECT
·	BETTY D. GORDON
	DATE OF PLANS
TELEPHONE (407) 839-3955	
ORK TO BE PERFORMED AT HWY 308~B, POMONA PARK FLORIDA	
We propose to furnish all the materials and perform all the labor necessary for the completion of	of .
INSTALLATION OF ONE CULLIGAN COMMERC	TAL MATER COPTINED TO
REMOVE MANGANESE FROM WATER SUPPLY AND P	
AT A CONTINUAL FLOW RATE OF 60gallons PE	
CUSTOMER TO PROVIDE, ELECTRIC, DRAIN	& 3-VALVE BYPASS.
\$4,000.00 SOFTENER	
\$ 70.00 SALT	NOTE: PLUS ANY APPLICABLE
\$ 250.00 SET UP	SALES TAX
\$4,320.00	
44,320.00	
Il material is guaranteed to be as specified, and the above work to be performed in accordance v	with the drawings
and specifications submitted for above work and completed in a substantial workmanlike manner FOUR THOUSAND THREE HUNDRED TWENTY DOLLARS AND NO CENTS	
/ith payments to be made as follows: HALF DOWN & HALF U	Dollars (\$ <u>4.320.00</u> ).
Attribution of made as follows:	TON INDIGIDALION
ny alteration or deviation from above specifications involving extra	
extra charge over and above the estimate. All agreements contingent pon strikes, accidents or delays beyond our control. Owner to carry	
re, tornado and other necessary insurance upon above work.  Vorkmen's Compensation and Public Liability Insurance on above  Respectfully Submitted	ted CULLIGAN WATER CONDITIONING, I
work taken out by	
Per BETTY D.	GORDON, MANAGER
	in days
NOTE: This proposal may be withdrawn by us if not accepted with	·
NOTE This proposal may be withdrawn by us If not accepted with	,
ACCEPTANCE	· · · · · · · · · · · · · · · · · · ·
ACCEPTANCE OF PROPOSAL	
ACCEPTANCE OF PROPOSAL The above prices, specifications and predictions are satisfactory and are	Signature.

fire, tornado and other necessary insurance upon above work.

The strength of the strength of rk taken out by

Respectfully SubmittedCULLICAN WATER CONDITIONING INC

Per BETTY D. CORDON, MANAGER

NOTE: This proposal may be withdrawn by us if not accepted within \_\_30\_\_

#### CEPTANCE **₩F PROPOSAL**

The above prices, specifications and conditions are satisfactory and are eby accepted. You are authorized to d the work as specified. Payment will be made as outlined above.

cepled	Signature

Signature



W	PROPOSAL
TLLIGAN WATER CONDITIONING, INC.	NUMBER
O BOX 1889	(904) 328-9433
PALATKA, FL 32178-1889	
	DATE OCTORER 36 1003
SUBMITTED TO	OCTOBER 26, 1992
GARY REVOIR	SHEET NO. OF
HARTMAN & ASSOCIATES	<b>l</b> 1
201 E. PINE STREET, SUITE 1000	
ORLANDO, FL 32801	ARCHITECT
·	BETTY D. GORDON
	DATE OF PLANS
TELEPHONE (407) 839-3955	
NORK TO BE PERFORMED AT STREET/CITY/STATE	FLORIDA
We propose to furnish all the materials and perform all the labor necessary for the com	npletion of
TMCTATY ATTOM OF OME OUT T	GAN COMMERCIAL WATER SOFTENER
TO PROVIDE TREATED WATER AT A C	CONTINUAL FLOW RATE OF 60gallons
PER MINUTE.	The state of the s
CUSTOMER TO PROVIDE ELECT	RIC, DRAIN & 3-VALVE BYPASS.
\$4,000.00 S	OFTENER
	SALT
\$ 250.00 S	SET UP NOTE: PLUS ANY APPLIC
\$4,320.00	
All material is guaranteed to be as specified, and the above work to be performed in acc	rendance with the during
nd specifications submitted for above work and completed in a substantial workmanlike	e manner for the sum of
FOUR THOUSAND THREE HUNDRED TWENTY DOLLARS AND NO CE	NTS Dollars (\$_4,320,00 ).
with payments to be made as follows:  HALF DOWN & HALF UPO	
- IMIL DOWN & IMIL 010	M INSTALLATION
1	·
Any alteration or deviation from above specifications involving extra costs will be executed only upon written orders, and will become an extra charge over and above the estimate. All agreements contingent upon strikes, accidents or delays beyond our control. Owner to carry	CILLICAN WATER CONDITTIONING
ire, tornado and other necessary insurance upon above work.  Norkmen's Compensation and Public Liability Insurance on above Respectfully	y Submitted CULLIGAN WATER CONDITIONING,
ire, tornado and other necessary insurance upon above work. Norkmen's Compensation and Public Liability Insurance on above Respectfull work taken out by	
ire, tornado and other necessary insurance upon above work.  Norkmen's Compensation and Public Liability Insurance on above  Mork taken out by  Respectfully	TY D. GORDON, MANAGER
ire, tornado and other necessary insurance upon above work.  Norkmen's Compensation and Public Liability Insurance on above work taken out by  Per BET	TY D. GORDON, MANAGER
ire, tornado and other necessary insurance upon above work.  Workmen's Compensation and Public Liability Insurance on above Respectfull work taken out by	TY D. GORDON, MANAGER
ire, tornado and other necessary insurance upon above work.  Norkmen's Compensation and Public Liability Insurance on above work taken out by  Per BET	TY D. GORDON, MANAGER

The above prices, specifications and conditions are satisfactory and are hereby accepted. You are authorized to do the work as specified. Payment will

Accepted\_ Signature\_

The above prices, specifications and conditions are satisfactory and are

hereby accepted. You are authorized to

Accepted.

CULLIGAN WATER CONDITIONING, INC. PO BOX 1889 PALATKA, FL 32178-1889	PROPOSAL NUMBER (904) 328-9433
UBMITTED TO	OCTOBER 26, 1992
GARY REVOIR HARTMAN & ASSOCIATES 201 E. PINE STREET, SUITE 1000 ORLANDO, FL 32801	SHEET NO. OF  1 1 ARCHITECT BETTY D. GORDON
TELEPHONE(407) 839~3955	DATE OF PLANS
NORK TO BE PERFORMED AT RIVER PARK, (	GEORGETOWN FLORIDA
SPREEFACTY/STATE	
We propose to furnish all the materials and perform all the labor necessa	ry for the completion of
INSTALLATION OF ONE FOR REMOVAL OF HARDNESS A OF 140gallons PER MINUTE	CULLIGAN INDUSTRIAL WATER SOFTENER AND SOME IRON AT A CONTINUAL FLOW RATE
CUSTOMER TO PROVIDE	ELECTRIC, DRAIN & 3-VALVE BYPASS.
\$6,900.00	SOFTENER
\$ 100.00 • \$ 500.00	SALT FILL NOTE: PLUS ANY APPLIC- SET UP ABLE SALES TAX
\$7,500.00	
All material is guaranteed to be as specified, and the above work to be per and specifications submitted for above work and completed in a substantia	I workmanlike manner for the sum of
SEVEN THOUSAND FIVE HUNDRED DOLLARS AND NO Cowith payments to be made as follows:  H	VLF DOWN & HALF UPON INSTALLATION
Any alteration or deviation from above specifications involving extra costs will be executed only upon written orders, and will become an extra charge over and above the estimate. All agreements contingent upon strikes, accidents or delays beyond our control. Owner to carry fire, tornado and other necessary insurance upon above work. Workmen's Compensation and Public Liability Insurance on above work taken out by	Respectfully Submitted CULLIGAN WATER CONDITIONING, I
ACCEPTANCE OF PROPOSAL	

Signature\_

TLIGAN WATER CONDITIONING, INC.  BOX 1889  PALATKA, FL 32178-1889  DATE		PROPOSAL
JBMITTED TO  GARY REVOIR  HARTMAN & ASSOCIATES  201 E. PINE STREET, SUITE 1000  ORLANDO, FL. 32801  MOOTEN'S WATER PLANT, GRORGETOWN FLORIDA  WE propose to furnish all the materials and perform all the labor necessary for the completion of  REPLACEMENT OF ONE 480ga 11on GALVANIZED RETENTION TANK AND  INSTALLATION OF A COMMERCIAL CILILIGAN AUTOMATIC PITERZATION INTT  THAT HILL YIELD 25ga 11ons PER MINITE CONTINUAL, FLOR RATE  CUSTOMER TO PROVIDE ELECTRIC, DRAIN & 3-VALVE RYPASS.  \$5,700,00 FILTE  \$1,250,00 TANK NOTE: PLUS ANY APPLICABLE.  \$46,950.00  Imaterial is guaranteed to be as specified, and the above work to be performed in accordance with the drawings of specifications submitted for above work and completed in a substantial workmanishe manner for the sum of the su		NUMBER
GARY REVOIR  HARTMAN & ASSOCIATES  201 E. PINE STREET, SHITE 1000  ORLANDO, FL. 12801  ARCHITECT BETTY D. GORDON  DATE OF FLANS  SEPHONE (A07). 839-3955  ORK TO BE PERFORMED AT  WE propose to furnish all the materials and perform all the labor necessary for the completion of  REFLACEMENT OF ONE 480gallon GALVANTZER RETENTION TANK AND  INSTALLATION OF A COMMERICAL CHILLIGAN AUTOMATIC PITERZATION INSTITUTED THAT WILL YIELD 25gallons PER MINIUTE CONTINUAL FLOW RATE.  CUSTOMER TO PROVIDE ELECTRIC, DRAIN & 3-VALVE RYPASS.  \$51,700.00 FILTER \$1.250.00 TANK NOTE: PLUS ANY APPLICABLE \$46,950.00  ARLES TAX  A6,950.00  THAT HOUSAND NINE HUNDED FIFTEY DOLLARS AND NO CENT Dollary (S. 6,950.00 the parments to be made as follows: HALF DOWN & HALF UPON INSTALLATION  WE affect the second only upon written orders, and will become an traching over and above specifications involving extra size will be second only upon written control. Owner to carry ordered from the control of the sum of the parments to be made as follows:  We prefer and a document of the sum of the parments to be made as follows:  HALF DOWN & HALF UPON INSTALLATION  We prefer and and book the estimate. All agreements configent to a substantial workmanks manner for the sum of the parments to be made as follows:  HALF DOWN & HALF UPON INSTALLATION  We prefer and a document of the sum of the parments to be made as follows:  HALF DOWN & HALF UPON INSTALLATION  Respectfully Submitted GULLIGAN MATER CONDITIONING. IT was the country to the parment of the sum of the parments of the sum of the parment of the sum of the parments of the sum of the p		(904) 328-9433
GARY REVOIR  HARTMAN & ASSOCIATES  201 F. PTHE STEET, SILTE 1000  ORLANDO, FL. 32801  DATE OF PLANS  BETTY D. GORDON  DATE OF PLANS  WE propose to furnish all the materials and perform all the labor necessary for the completion of  REPLACEMENT OF ONE 480gg 11 on GALVANIZED RETENTION TANK AND INSTALLATION OF A COMMERCIAL CILLIGAN AUTOMATIC PITERATION INSTITUTED A COMMERCIAL CILLIGAN AUTOMATICAL COMMENTS COMMERCIAL AUTOMATICAL CILLIGAN AUTOMATICAL CILLIGAN AUTOMATICAL CILLIGAN AUTOMATICAL COMMENTS AUTOMATICAL CILLIGAN AUTOMATICAL COMMENTS COMMENTS COMMENTS COMMENTS COMMENTS COMMENTS AUTOMATICAL CILLIGAN AUTOMATICAL COMMENTS COMMENTS COMMENTS AUTOMATICAL CILLIGAN AUTOMATICAL COMMENTS AUTOMATICAL CILLIGAN AUTOMATICAL COMMENTS AUTOMATICAL COMMENTS AUTOM	1ALATA, FL 32170-1009	DATE
HARTMAN 6. ASSOCIATES  201 E. PINE RTREET, SUITE 1000  ORLANDO, FL. 32801  DATE OF PLANS  BETTY D. CORDON  DATE OF PLANS  BETTY D. CORDON  DATE OF PLANS  REPLACEMENT OF ONE 480gallon GALVANIZED RETENTION TANK AND  INSTALLATION OF A COMMERCIAL CILLIGAN AUTOMATIC PITERATION INST.  THAT WILL YIELD 25gallons PER MINITE CONTINUAL FLOW RATE  CUSTOMER TO PROVIDE ELECTRIC, DRAIN & 3-VALVE RYPASS.  \$5,700.00 FILTER  \$1,250.00 TANK NOTE: PLUS ANY APPLICABLE  \$6,950.00  Imaterial is guaranteed to be as specified, and the above work to be performed in accordance with the drawings and specifications submitted for above work and completed in a substantial workmandike manner for the sum of SIX. THOUSAND NITHE HUNDRED FIFTEY DOLLARS AND NO CENT Dollars (5,6,950.00 in payments to be made as follows BALF DOWN A HALF UPON INSTALLATION  The payments to be made as follows BALF DOWN A HALF UPON INSTALLATION Respectfully submitted CILLIGAN HATER CONDITIONING, I on taken out by  PerRETTY_D. GORDON, MANAGER  FETTY D. GORDON, MANAGER	JBMITTED TO	OCTOBER 26, 1992
HARTMAN E. ASSOCIATES 201 E. PINE STEEPT, SUITE 1000 ORLANDO, FL. 32801  DATE OF PLANS  LEPHONE (407) 839–3955  ORK TO BE PERFORMED AT STRUCTURED IN HIGH STATES PLANT, GEORGETOWN FLORIDA  We propose to furnish all the materials and perform all the labor necessary for the completion of  REPLACEMENT OF ONE 480gallon GALVANIZED RETENTION TANK AND INSTALLATION OF A COMMERCIAL CITALIGAN AUTOMATIC ETTERATION INTO THAT WILL VIELD 25gallona PER MINITE CONTINUAL PLOR RATE.  CUSTOMER TO PROVIDE ELECTRIC, DRAIN & 3-VALVE RYPASS.  \$5,700.00 FILTER \$1,250.00 FANK NOTE: PLUS ANY APPLICABLE.  \$6,950.00  SALES TAX  \$6,950.00  Imaterial is guaranteed to be as specified, and the above work to be performed in accordance with the drawings at specifications submitted for above work and completed in a substantial workmaniske manner for the sum of SIX. THOUSAND NINE FUNDED FIFTEY DOLLARS AND NO CENT Dollars (6,6,950.00)  Imaterial is guaranteed to be as specifications involving extra state will be executed only upon written orders, and will become an including order of the sum of above the existing of the sum of above the existence of the sum of the payments to be made as follows:  HALF DOWN & HALF UPON INSTALLATION  Respectfully submitted CULLIGAN MATER CONDITIONING. In the content of the sum of the payments to be made as follows:  Respectfully submitted CULLIGAN MATER CONDITIONING. In the content of the sum of the payments of the first proposal may be withdrawn by us it not accepted within 30 days.  **CCEPTANCE**  **CCEPTANCE**  **CCEPTANCE**  **COLOR TO SUMMER	CARY REVOIR	SHEET NO. OF
ARCHITECT BETTY D. CORDON  DATE OF PLANS  DEPHONE (A02) 839–3955  ORK TO BE PERFORMED AT  WE PROPOSE to furnish all the materials and perform all the labor necessary for the completion of  REPLACEMENT OF ONE 480gs11on GALVANIZED RETENTION TANK AND  INSTALLATION OF A COMMERCICAL CILLILIGAN AUTOMATIC PTTERZATION INITT  THAT WILL YIELD 25ga11ons PER MINITE CONTINUAL FLOW RATE  CUSTOMER TO PROVIDE ELECTRIC, DRAIN & 3-VALVE RYPASS.  \$5,700.00 FILTER  \$1,250.00 TANK NOTE: PLUS ANY APPLICABLE \$1,250.00 TANK NOTE: PLUS ANY APPLICABLE \$6,950.00  SALES TAX  \$6,950.00  We propose to furnish all the materials and perform all the labor necessary for the completion of  REPLACEMENT OF ONE 480gs11on GALVANIZED RETENTION TANK AND  INSTALLATION OF A COMMERCICAL CILLILIGAN AUTOMATIC PTTERZATION INITT  CUSTOMER TO PROVIDE ELECTRIC, DRAIN & 3-VALVE RYPASS.  \$5,700.00 FILTER  \$1,250.00 TANK NOTE: PLUS ANY APPLICABLE \$1,250.00 TANK NOTE: PLUS ANY APPLICABLE \$6,950.00 TANK NOTE: PLUS ANY APPLICABLE  \$6,95		l1
BETTY D. GORDON  DATE OF PLANS  LEPHONE (407) 839-3955  ORK TO BE PERFORMED AT WOOTEN'S WATER PLANT, GEORGETOWN FLORIDA  We propose to furnish all the materials and perform all the labor necessary for the completion of  REPLACEMENT OF ONE 4ROGALION GALVANIZED RETENTION TANK AND INSTALLATION OF A COMMERICAL CUILINGAN AUTOMATIC PITERZATION INITED THAT WILL YIELD ZSGALIONS PER HINDITE CONTINUAL BLOCK RATE.  CUSTOMER TO PROVIDE ELECTRIC, DRAIN & 3-VALVE RYPASS.  \$5,700,00 FILTER \$1,250.00 TANK NOTE: PLUS ANY APPLICABLE SALES TAX  \$6,950.00  SALES TAX  \$6,950.00  Imaterial is guaranteed to be as specified, and the above work to be performed in accordance with the drawings of specifications submitted for above work and completed in a substantial workmanilke manner for the sum of the payments to be made as follows:  HALF DOWN & HALF LIPON INSTALLATION  Any afterstation or deviation from above specifications involving extra six will be executed only upon written orders, and will become a nator charge over and above the estimate. All agreements contingent on strikes, accidents or delays beyond our control. Owner to carry, to strikes, accidents or delays beyond our control. Owner to carry, to consensation and Public Liability insurance on above work taken out by  Per BETTY. D. GORDON, MANAGER  **CEPTANCE**  FROPOSAL**  **CEPTANCE**  *	201 E. PINE STREET, SHITE 1000	ARCHITECT
DORK TO BE PERFORMED AT SUBSTRUCTION SHAPER PLANT, GEORGETOWN FLORIDA  We propose to furnish all the materials and perform all the labor necessary for the completion of  REPLACEMENT OF ONE 480gallon GALVANIZED RETENTION TANK AND INSTALLATION OF A COMMERICAL CILLIGAN AUTOMATIC PITERZATION IDNYT THAY WILL YIELD 25gallons PER MINITE CONTINUIAL FLOW RATE.  CUSTOMER TO PROVIDE ELECTRIC, DRATN & 3-VALVE BYPASS.  \$5,700.00 FILTER \$1,250.00 TANK NOTE: PLUS ANY APPLICABLE SALES TAX  \$6,950.00  SALES TAX  \$6,950.00 SALES TAX  \$1,950.00 LOCAL PROVIDE BURGATION OF THE SALES TAX  \$1,250.00 TANK NOTE: PLUS ANY APPLICABLE SALES TAX  \$6,950.00 LOCAL PROVIDE BURGATION OF THE SUM	URLANIN, FL 32801	
We propose to furnish all the materials and perform all the labor necessary for the completion of  REPLACEMENT OF ONE 480gallon GALVANIZED RETENTION TANK AND INSTALLATION OF A COMMERICAL CILILIGAN AUTOMATIC PITERZATION INSTALLATION OF A COMMERICAL CILILIGAN AUTOMATIC PITERZATION INSTITUTED.  CUSTOMER TO PROVIDE ELECTRIC, DRAIN & 3-VALVE BYPASS.  \$5,700.00 FILTER \$1,250.00 TANK NOTE: PLUS ANY APPLICABLE, SALES TAX  \$6,950.00 FILTER \$1,250.00 TANK NOTE: PLUS ANY APPLICABLE, SALES TAX  \$6,950.00 FILTER  \$1,250.00 TANK NOTE: PLUS ANY APPLICABLE, SALES TAX  \$6,950.00 FILTER  \$1,250.00 TANK NOTE: PLUS ANY APPLICABLE, SALES TAX  \$6,950.00 TANK NOTE: This proposal may be withdrawn by us li not accepted within 30 days.  **CCEPTANCE**  OF PROPOSAL  **EMPLICATION OF THIS proposal may be withdrawn by us li not accepted within 30 days.  **CCEPTANCE**  **CCEPTANCE**  **COMPANY TARGET THIS proposal may be withdrawn by us li not accepted within 30 days.		DATE OF PLANS
REPLACEMENT OF ONE 480gallon GALVANIZED RETENTION TANK AND INSTALLATION OF A COMMERICAL CIII.IGAN ANTOMATIC PTOPRATION UNIT THAT WILL YIELD 25gallons PER MINUTE CONTINUAL PLOW RATE.  CUSTOMER TO PROVIDE ELECTRIC, DRAIN & 3-VALVE RYPASS.  \$5,700.00 FILTER \$1,250.00 TANK NOTE: PLUS ANY APPLICABLE SALES TAX  \$6,950.00  Imaterial is guaranteed to be as specified, and the above work to be performed in accordance with the drawings and specifications submitted for above work and completed in a substantial workmanike manner for the sum of STX THOUSAND NINE HUNDRED FIFTEY DOLLARS AND NO CENT Dollars (6.6,950.00 HALF DOWN & HALF UPON INSTALLATION  The payments to be made as follows:  HALF DOWN & HALF UPON INSTALLATION  The payments to delays beyond our control. Owner to carry e, corrado and other necessary insurance upon above work of the service of the servi	LEPHONE (407) 839-3955	
REPLACEMENT OF ONE 480gallon GALVANIZED RETENTION TANK AND INSTALLATION OF A COMMERICAL CIII.IGAN ANTOMATIC PTOPRATION UNIT THAT WILL YIELD 25gallons PER MINUTE CONTINUAL PLOW RATE.  CUSTOMER TO PROVIDE ELECTRIC, DRAIN & 3-VALVE RYPASS.  \$5,700.00 FILTER \$1,250.00 TANK NOTE: PLUS ANY APPLICABLE SALES TAX  \$6,950.00  Imaterial is guaranteed to be as specified, and the above work to be performed in accordance with the drawings and specifications submitted for above work and completed in a substantial workmanike manner for the sum of STX THOUSAND NINE HUNDRED FIFTEY DOLLARS AND NO CENT Dollars (6.6,950.00 HALF DOWN & HALF UPON INSTALLATION  The payments to be made as follows:  HALF DOWN & HALF UPON INSTALLATION  The payments to delays beyond our control. Owner to carry e, corrado and other necessary insurance upon above work of the service of the servi	ORK TO BE PERFORMED ATWOOTEN'S WATER PLANT	T, GEORGETOWN FLORIDA
REPLACEMENT OF ONE 480gallon GALVANIZED RETENTION TANK AND INSTALLATION OF A COMMERICAL CUILIGAN AUTOMATIC PITERZATION INIT THAT WILL YIELD 25gallons PER MINUTE CONTINUAL ELOW RATE.  CUSTOMER TO PROVIDE ELECTRIC, DRAIN & 3-VALVE BYPASS.  \$5,700.00 FILTER \$1,250.00 TANK NOTE: PLUS ANY APPLICABLE SALES TAX  \$6,950.00  I material is guaranteed to be as specified, and the above work to be performed in accordance with the drawings of specifications submitted for above work and completed in a substantial workmanifike manner for the sum of 13X THOUSAND NINE HUNDRED FIFTEY DOLLARS AND NO CENT Dollars (\$6,950.00 In the payments to be made as follows: HALF DOWN & HALF UPON INSTALLATION  The payments to be made as follows: HALF DOWN & HALF UPON INSTALLATION  The payments to be made as follows: Respectfully Submitted CULLIGAN WATER CONDITIONING. In strikes, accidents one the settinate All agreements confuser, to train of the recessary insurance upon above work, corresponded to the recessary insurance upon above work.  Respectfully Submitted CULLIGAN WATER CONDITIONING. In the proposal may be withdrawn by us if not accepted within 30 days.  **CCEPTANCE**  **PROPOSAL**  **BOTTO ONE ABOVE THE PROPOSAL**  **BOTTO ONE ABOVE THE	STREETACTY/STATE	
INSTALLATION OF A COMMERICAL CUILIGAN AUTOMATIC PITERZATION INTETTHAT WILL YIELD 25gallons PER MINITE CONTINUAL FLOW RATE  CUSTOMER TO PROVIDE ELECTRIC, DRAIN & 3-VALVE BYPAGS.  \$5,700,00 FILTER \$1,250.00 TANK NOTE: PLUS ANY APPLICABLE SALES TAX  \$6,950.00 SALES TAX  \$6,950.00 SALES TAX  Insterial is guaranteed to be as specified, and the above work to be performed in accordance with the drawings of specifications submitted for above work and completed in a substantial workmanlike manner for the sum of SIX THOUSAND NINE HUNDRED FIFTEY DOLLARS AND NO CENT Dollars (\$6,950.00 Interpretation or deviation from above specifications involving extrasts will be executed only upon written orders, and will become an artic charge over and above the estimate. All agreements contingent sists will be executed only upon written orders, and will become an artic charge over and above the estimate. All agreements contingent on strikes, accidents or delays beyond our control. Owner to carry e, tornado and other necessary insurance upon above work.  Respectfully Submitted CULLIGAN WATER CONDITIONING, I ovice taken out by  Per BETTY D, GORDON, MANAGER  **COEPTANCE**  OF PROPOSAL  **BORDON A COUNTY OF THE STATE OF THE	We propose to furnish all the materials and perform all the labor neces	essary for the completion of
INSTALLATION OF A COMMERICAL CUILIGAN AUTOMATIC PTERZATION INTT THAT WILL YIELD 25gallons PER MINITE CONTINUAL FLOW RATE  CUSTOMER TO PROVIDE ELECTRIC, DRAIN & 3-VALVE BYPAGS.  \$5,700.00 FILTER \$1,250.00 TANK NOTE: PLUS ANY APPLICABLE SALES TAX  \$6,950.00 SALES TAX  \$6,950.00 SALES TAX  \$1,950.00 SALES TAX  \$6,950.00 SALES TAX  \$1,000 SALES TAX  \$1,000 SALES TAX  \$2,000 SALES TAX  \$2,000 SALES TAX  \$3,000 SALES TAX  \$4,950.00 SALES TAX  \$4,950.00 SALES TAX  \$5,000 SALES TAX  \$5,000 SALES TAX  \$6,950.00 SALES TAX  \$1,000 SALES TA		
THAT WILL YIELD 25gallons PER MINIUTE CONTINUAL FLOW RATE.  CUSTOMER TO PROVIDE ELECTRIC, DRATN & 3-VALVE BYPASS.  \$5,700.00 FILTER \$1.250.00 TANK NOTE: PLUS ANY APPLICABLE SALES TAX  \$6,950.00  I material is guaranteed to be as specified, and the above work to be performed in accordance with the drawings dispecifications submitted for above work and completed in a substantial workmantike manner for the sum of LIX THOUSAND NINE HUNDRED FIFTEY DOLLARS AND NO CENT Dollars (\$_6,950.00 ). The payments to be made as follows:  HALF DOWN & HALF UPON INSTALLATION  In alteration or deviation from above specifications involving extra size will be executed only upon written orders, and will become an tracharge over and above the estimate. All agreements contingent on strikes, accidents or delays beyond our control. Owner to carry, correctly compensation and Public Liability insurance on above ork taken out by  Per BETTY D. GORDON, MANAGER  RESPECTIVITY Submitted CULLIGAN WATER CONDITIONING. I was a strict of the sum of the proposal may be withdrawn by us it not accepted within _30 days.  **CCEPTANCE**  PROPOSAL**  **RESPECTIVE D. GORDON, MANAGER**  **COMMENTAL STRIPLY D. GORDON D. MANAGER**  **COMMENTAL STRIPLY D. GORDON, MANAGER**  **COMMENTAL STRIPLY D. GORDON D. MANAGER**  **COMMENTAL ST		
\$5,700.00 FILTER \$1,250.00 TANK NOTE: PLIIS ANY APPLICABLE \$6,950.00  material is guaranteed to be as specified, and the above work to be performed in accordance with the drawings dispecifications submitted for above work and completed in a substantial workmantike manner for the sum of LIX THOUSAND NINE HUNDRED FIFTEY DOLLARS AND NO CENT Dollars (\$ 6,950.00 HALF DOWN & HALF LIPON INSTALLATION  where the payments to be made as follows:  HALF DOWN & HALF LIPON INSTALLATION  y alteration or deviation from above specifications involving extra sts will be executed only upon written orders, and will become an rar charge over and above the estimate. All agreements contingent on strikes, accidents or delays beyond our control. Owner to carry, orkmen's Compensation and Public Liability Insurance on above work, orkmen's Compensation and Public Liability Insurance on above work asked on the proposal may be withdrawn by us if not accepted within 30 days.  **CCEPTANCE**  Per BETTY D. GORDON, MANAGER  **COMPANCE**  **COMPA		
\$5,700.00 FILTER \$11.250.00 TANK NOTE: PLUS ANY APPLICABLE SALES TAX \$6,950.00  material is guaranteed to be as specified, and the above work to be performed in accordance with the drawings of specifications submitted for above work and completed in a substantial workmanlike manner for the sum of IX THOUSAND NINE HUNDRED FIFTEY DOLLARS AND NO CENT Dollars (\$_6,950.00 ). The payments to be made as follows:  HALF DOWN & HALF UPON INSTALLATION  y alteration or deviation from above specifications involving extrasts will be executed only upon written orders, and will become an transcharge over and above the estimate. All agreements contingent on strikes, accidents or delays beyond our control. Owner to carry corrected only upon written orders, and will become an transcharge over and above the estimate. All agreements contingent on strikes, accidents or delays beyond our control. Owner to carry corrected only upon written orders, and will become an transcharge over and above the estimate. All agreements contingent on strikes, accidents or delays beyond our control. Owner to carry corrected only upon written orders, and will become an transcharge over and above the estimate. All agreements contingent on strikes, accidents or delays beyond our control. Owner to carry corrected within and other necessary insurance upon above work.  Respectfully Submitted CULLIGAN WATER CONDITIONING. I Respectfully Submitted CULLIGAN WATER CONDITIONING. I Per BETTY D. GORDON. MANAGER  **CCEPTANCE**  **POPOSAL**  **Accepted**  **Accepted**  **Accepted**  **Accepted**  **Separation**  **Accepted**  **Accepted**  **Accepted**  **Separation**  **Accepted**	THAT WILL YIELD 25gallons PF	ER MINUTE CONTINUAL FLOW RATE
\$1,250.00 TANK NOTE: PLUS ANY APPLICABLE SALES TAX  \$6,950.00  Imaterial is guaranteed to be as specified, and the above work to be performed in accordance with the drawings dispecifications submitted for above work and completed in a substantial workmanlike manner for the sum of LIX THOUSAND NINE HUNDRED FIFTEY DOLLARS AND NO CENT Dollars (\$6,950.00 HALF DOWN & HALF UPON INSTALLATION  It payments to be made as follows: HALF DOWN & HALF UPON INSTALLATION  It payments to be made as follows: HALF DOWN & HALF UPON INSTALLATION  It is a secured only upon written orders, and will become an transpersor of the sum of the secured only upon written orders, and will become an transpersor and show the estimate. All agreements contingent on strikes, accidents or delays beyond our control. Owner to carry, tornado and other necessary insurance upon above work, orkmen's Compensation and Public Liability Insurance on above with taken out by  Per BETTY D. GORDON, MANAGER  **CCEPTANCE**  Per BETTY D. GORDON, MANAGER  **CCEPTANCE**  Per BETTY D. GORDON, MANAGER  **COMMITTED TO THE PROPOSAL  **Expected Within 30 days.**  **CCEPTANCE**  **DESCRIPTION OF THE PROPOSAL  **Expected Within 30 days.**  **CCEPTANCE**  **DESCRIPTION OF THE PROPOSAL  **Expected Within 30 days.**  **CCEPTANCE**  **DESCRIPTION OF THE PROPOSAL  **Expected Within 30 days.**  **CEPTANCE**  **DESCRIPTION OF THE PROPOSAL  **Expected Within 30 days.**  **CEPTANCE**  **DESCRIPTION OF THE PROPOSAL  **EXPERIENCE OF THE PROPOSAL days of the proposal may be withdrawn by us if not accepted Within 30 days.**  **CEPTANCE**  **DESCRIPTION OF THE PROPOSAL days of the proposal may be withdrawn by us if not accepted Within 30 days.**  **CEPTANCE**  **PROPOSAL**  **EXPERIENCE OF THE PROPOSAL days of the proposal may be withdrawn by us if not accepted Within 30 days.**  **EXPERIENCE OF THE PROPOSAL days of the proposal may be withdrawn by us if not accepted Within 30 days.**	CUSTOMER TO PROVIDE ELF	ECTRIC, DRAIN & 3-VALVE BYPASS.
\$1,250.00 TANK NOTE: PLUS ANY APPLICABLE SALES TAX  \$6,950.00  material is guaranteed to be as specified, and the above work to be performed in accordance with the drawings dispecifications submitted for above work and completed in a substantial workmanlike manner for the sum of LIX THOUSAND NINE HUNDRED FIFTEY DOLLARS AND NO CENT Dollars (\$ 6,950.00 HALF DOWN & HALF UPON INSTALLATION  the payments to be made as follows:  HALF DOWN & HALF UPON INSTALLATION  y alteration or deviation from above specifications involving extrasts will be executed only upon written orders, and will become an rancharge over and above the estimate. All agreements contingent on strikes, accidents or delays beyond our control. Owner to carry promato and other necessary insurance upon above work, promator and other necessary insurance upon above work.  Respectfully Submitted CILLIGAN WATER CONDITIONING. I RESPECTIVE This proposal may be withdrawn by us if not accepted within 30 days.  ACCEPTANCE  DE PROPOSAL  above prices, specifications and deficions are statisfactory and are	\$5,700.00 F	FILTER
## Accepted  ## Ac		
I material is guaranteed to be as specified, and the above work to be performed in accordance with the drawings and specifications submitted for above work and completed in a substantial workmanlike manner for the sum of SIX THOUSAND NINE HUNDRED FIFTEY DOLLARS AND NO CENT Dollars (\$6,950_00	#C 050 00	SALES TAX
into payments to be made as follows:  HALF DOWN & HALF UPON INSTALLATION  The executed only upon written orders, and will become an otra charge over and above the estimate. All agreements contingent toors trikes, accidents or delays beyond our control. Owner to carry is, tornado and other necessary insurance upon above work. Forkmen's Compensation and Public Liability Insurance on above ork taken out by  Per BETTY D. GORDON. MANAGER  CCEPTANCE  OF PROPOSAL  The above prices, specifications and are accepted.  Accepted.  Accepted.	<b>≱</b> 6,950.00	
in payments to be made as follows:  HALF DOWN & HALF UPON INSTALLATION  The executed only upon written orders, and will become an otra charge over and above the estimate. All agreements contingent toon strikes, accidents or delays beyond our control. Owner to carry et, tornado and other necessary insurance upon above work. Torkmen's Compensation and Public Liability Insurance on above bork taken out by  Per BETTY D. GORDON. MANAGER  Respectfully Submitted CULLIGAN WATER CONDITIONING. I ork taken out by  Per BETTY D. GORDON. MANAGER  CCEPTANCE  OF PROPOSAL  The above prices, specifications and order are above prices, specifications and are above prices, specifications and are assistance on a specifications and submitted constitutions are satisfactory and are		
in payments to be made as follows:  HALF DOWN & HALF UPON INSTALLATION  The executed only upon written orders, and will become an otra charge over and above the estimate. All agreements contingent toon strikes, accidents or delays beyond our control. Owner to carry et, tornado and other necessary insurance upon above work. Torkmen's Compensation and Public Liability Insurance on above bork taken out by  Per BETTY D. GORDON. MANAGER  Respectfully Submitted CULLIGAN WATER CONDITIONING. I ork taken out by  Per BETTY D. GORDON. MANAGER  CCEPTANCE  OF PROPOSAL  The above prices, specifications and order are above prices, specifications and are above prices, specifications and are assistance on a specifications and submitted constitutions are satisfactory and are		
d specifications submitted for above work and completed in a substantial workmanlike manner for the sum of SIX THOUSAND NINE HUNDRED FIFTEY DOLLARS AND NO CENT Dollars (\$_6,950,00 ). The payments to be made as follows:  HALF DOWN & HALF UPON INSTALLATION  The payments to be made as follows:  HALF DOWN & HALF UPON INSTALLATION  The payments to be made as follows:  HALF DOWN & HALF UPON INSTALLATION  The payments to be made as follows:  HALF DOWN & HALF UPON INSTALLATION  The payments to be made as follows:  HALF DOWN & HALF UPON INSTALLATION  The payments to be made as follows:  HALF DOWN & HALF UPON INSTALLATION  The payments to be made as follows:  HALF DOWN & HALF UPON INSTALLATION  The payments to be made as follows:  HALF DOWN & HALF UPON INSTALLATION  The payments to be made as follows:  HALF DOWN & HALF UPON INSTALLATION  The payments to be made as follows:  HALF DOWN & HALF UPON INSTALLATION  The payments to be made as follows:  HALF DOWN & HALF UPON INSTALLATION  The payments to be made as follows:  HALF DOWN & HALF UPON INSTALLATION  The payments to be made as follows:  HALF DOWN & HALF UPON INSTALLATION  The payments to be made as follows:  HALF DOWN & HALF UPON INSTALLATION  The payments to be made as follows:  HALF DOWN & HALF UPON INSTALLATION  The payments to be made as follows:  HALF DOWN & HALF UPON INSTALLATION  The payments to be made as follows:  HALF UPON INSTALLATION  The payments to be made as follows:  HALF UPON INSTALLATION  The payments to be made as follows:  HALF UPON INSTALLATION  The payments to be made as follows:  HALF UPON INSTALLATION  The payments to be made as follows:  HALF UPON INSTALLATION  The payments to be made as follows:  HALF UPON INSTALLATION  The payments to be made as follows:  HALF UPON INSTALLATION  The payments to be made as follows:  HALF UPON INSTALLATION  The payments to be made as follows:  HALF UPON INSTALLATION  The payments to be made as follows:  HALF UPON INSTALLATION  The payments to be made as follows:  HALF UPON INSTALLATION  The payments to be made		
in a specifications submitted for above work and completed in a substantial workmanlike manner for the sum of SIX THOUSAND NINE HUNDRED FIFTEY DOLLARS AND NO CENT Dollars (\$_6,950,00 ). The payments to be made as follows:    HALF DOWN & HALF UPON INSTALLATION		
th payments to be made as follows:	d specifications submitted for above work and completed in a substan	ntial workmanlike manner for the sum of
y alteration or deviation from above specifications involving extra sts will be executed only upon written orders, and will become an tra charge over and above the estimate. All agreements contingent ton strikes, accidents or delays beyond our control. Owner to carry e, tornado and other necessary insurance upon above work, orkmen's Compensation and Public Liability Insurance on above bork taken out by  Per		
y alteration or deviation from above specifications involving extra sts will be executed only upon written orders, and will become an tra charge over and above the estimate. All agreements contingent con strikes, accidents or delays beyond our control. Owner to carry e, tornado and other necessary insurance upon above work.  Torkmen's Compensation and Public Liability Insurance on above brik taken out by  PerBETTY_DGORDONMANAGER  TOTE This proposal may be withdrawn by us if not accepted within30 days.  TOTE This proposal may be withdrawn by us if not accepted within30 days.  TOTE This proposal may be withdrawn by us if not accepted within30 days.	th payments to be made as follows:	DOWN & HALF UPON INSTALLATION
sts will be executed only upon written orders, and will become an tra charge over and above the estimate. All agreements contingent toon strikes, accidents or delays beyond our control. Owner to carry e, tornado and other necessary insurance upon above work. Orkmen's Compensation and Public Liability Insurance on above bork taken out by  Respectfully Submitted CULLIGAN WATER CONDITIONING. I Per BETTY D. GORDON. MANAGER  Per BETTY D. GORDON. MANAGER  CCEPTANCE  OF PROPOSAL  e above prices, specifications and notitions are satisfactory and are  Accepted.		
tra charge over and above the estimate. All agreements contingent bon strikes, accidents or delays beyond our control. Owner to carry se, tornado and other necessary insurance upon above work, orkmen's Compensation and Public Liability Insurance on above bork taken out by  Respectfully Submitted CULLIGAN WATER CONDITIONING. I Per BETTY D. GORDON. MANAGER  Per BETTY D. GORDON. MANAGER  CCEPTANCE  OF PROPOSAL  The above prices, specifications and orditions are satisfactory and are  Accepted.  Signature	ny alteration or deviation from above specifications involving extra	
Respectfully Submitted CULLIGAN WATER CONDITIONING. I per BETTY D. GORDON. MANAGER  Per BETTY D. GORDON. MANAGER  CCEPTANCE  OF PROPOSAL  The above prices, specifications and enditions are satisfactory and are  Accorded.	tra charge over and above the estimate. All agreements contingent	
respectfully Submitted CIDLIGAN WATER CONDITIONING. I Per BETTY D. GORDON. MANAGER  Per BETTY D. GORDON. MANAGER  CCEPTANCE  OF PROPOSAL  The above prices, specifications and enditions are satisfactory and are  Accepted.  Signature	on strikes, accidents or delays beyond our control. Owner to carry e, tornado and other necessary insurance upon above work.	
Per	orkmen's Compensation and Public Liability Insurance on above	Respectfully Submitted CULLIGAN WATER CONDITIONING.
NOTE: This proposal may be withdrawn by us if not accepted within 30 days.  CCEPTANCE  OF PROPOSAL  is above prices, specifications and inditions are satisfactory and are	ork taken out by	Per BETTY D. GORDON, MANAGER
CCEPTANCE DE PROPOSAL  le above prices, specifications and nditions are satisfactory and are  Accepted Signature	NOTE: This proposal may be withdrawn	
OF PROPOSAL e above prices, specifications and nditions are satisfactory and are  Accepted Signature	S - S - S - S - S - S - S - S - S - S -	of work that acceptate ments udys.
DE PROPOSAL  ne above prices, specifications and solutions are satisfactory and are Accepted Signature	ACCEPTANCE	•
e above prices, specifications and ndirions are satisfactory and are Accepted Signature		
	e above prices, specifications and	
	inditions are satisfactory and are	

#### HUNGERFORD & TERRY, INC.

Manufacturers of Water Conditioning Plants

P.O. BOX 650 CLAYTON, NEW JERSEY 08312-0650 609-881-3200 Fax 609-881-6859



October 8, 1992

Hartman & Associates 201 E. Pine St., Suite 1000 Orlando, Florida 32801

Attn:

Mr. Gary Revoir

Ref:

Iron & Manganese Removal Systems

Dear Mr. Revoir:

In keeping with your request, I am pleased to enclose our catalog to acquaint you with our capabilities. Hungerford & Terry, Inc. has specialized in the design, manufacture and service of custom-built water treatment systems since 1909.

Our recommendation for removal of iron (.6 ppm) and manganese (.1 ppm) from ground water at a rate of 75 GPM would be as follows:

One (1) 54" dia. Ferrosand Filtration System, rated at 100 psi. ASME Code construction, complete with all internal distributors, one (1) filter media bed consisting of 24 cu.ft. Ferrosand and 24 cu.ft. Ferrofilt, hydropneumatic valve nest and water system, interconnecting pipe and fittings, pressure gauges and sample cocks, chemical feed equipment, and control panel, skid mounted and shop assembled.

A budget price for the system described above would be approxi-mately: THIRTY-EIGHT THOUSAND FIVE HUNDRED DOLLARS (\$38,500.00)

A system of this kind would have the advantage of an extended (approximately 48 hrs.) run time between backwashes.

We recommend backwashing at a rate of 12 GPM/sq. ft. for 8 to 10 minutes. This system would subsequently require a backwash flow of 200 GPM of filtered water, for the recommended time period. If an adequate reserve of filtered water is not readily available for backwashing, we can supply a backwash storage tank equipped with the necessary pump and valves. A budget price for this addition would be approximately SEVEN THOUSAND DOLLARS (\$7,000.00).

This budgetary information is given in good faith and is based upon information available at this time. The actual equipment design and pricing may vary when the actual design



Page 2 Hartman & Associates October 8, 1992

criteria is established. Hungerford & Terry, Inc. would be happy to provide you with a firm price and complete equipment design at your request.

I appreciate this opportunity to assist you and hope the information provided meets with your requirements. Should you have any questions or need for additional information, please feel free to contact our local Representative at the address and telephone number listed below, or myself.

Very truly yours,

HUNGERFORD & TERRY, INC.

Frank J. Caligiuri Sales Representative

FJC:bjc Enclosure

REPRESENTATIVE

Mr. Robert L. Soles, Jr. R. L. Soles Associates, Inc. PO Box 4426

Winter Park, FL 32793

Telephone No.: 407 671-6449

Fax No.: 407 657-8002