


RECEIVED-FPSC

Legal Department

MARY JO PEED General Attorney

BellSouth Telecommunications, Inc. 150 South Monroe Street Room 400 Tallahassee, Florida 32301 (404) 335-0763



March 9, 2000

Mrs. Blanca S. Bayó Director, Division of Records and Reporting Florida Public Service Commission 2540 Shumard Oak Boulevard Tallahassee, FL 32399-0850

Re: Docket No. 990691-TP (ICG Arbitration)

Dear Ms. Bayó:

AFA APP GAE

> GTR EAG LEG MAS OPC

CMUTAL

ROR

eec VVAIV OTH Enclosed please find an original and fifteen copies of BELLSOUTH TELECOMMUNICATIONS, INC.'S SUBMISSION OF FINAL INTERCONNECTION AGREEMENT BETWEEN ITSELF AND ICG TELECOM GROUP, INC. AND ITS BEST AND FINAL LANGUAGE FOR PROVISIONS IN DISPUTE, which we ask that you file in the captioned docket. The Final Interconnection Agreement has not been executed, contains all of the agreed upon provisions and shows the two provisions where the Parties still have disagreement. The two provisions are section 1.9 of Attachment 2 and section 6.1.1 of Attachment 3.

A copy of this letter is enclosed. Please mark it to indicate that the original was filed and return the copy to me. Copies have been served to the parties shown on the attached Certificate of Service.

Sincerely. Mary Jo Poed

cc: All Parties of Record Nancy B. White

DOCUMENT NUMPER-DATE

03091 MAR -98

CERTIFICATE OF SERVICE Docket No. 990691-TP

I HEREBY CERTIFY that a true and correct copy of the foregoing was served via

U.S. Mail this 9th day of March, 2000 to the following:

C. Lee Fordham Staff Counsel Florida Public Service Commission Division of Legal Services 2540 Shumard Oak Boulevard Tallahassee, FL 32399-0850

McWhirter Law Firm Joseph McGlothlin Vicki Gordon Kaufman 117 South Gadsden Street Tallahassee, FL 32301 Tel. No. (850) 222-2525 Fax. No. (850) 222-5606 Represents ICG

Michael A. Gross VP - Regulatory Affairs & Regulatory Counsel Florida Cable Telecommunications Association, Inc. 310 North Monroe Street Tallahassee, FL 32301 Tel. No. (850) 681-1990 Fax. No. (850) 681-9676

Kitchings

BEFORE THE FLORIDA PUBLIC SERVICE COMMISSION RIGINAL

)

In the Matter of:

Petition by ICG TELECOM GROUP, INC. For Arbitration of an Interconnection Agreement with BELLSOUTH TELECOMMUNICATIONS, INC. Pursuant to Section 252(b) of the Telecommunications Act of 1996. Docket No. 990691-TP

File Date: March 9, 2000

BELLSOUTH TELECOMMUNICATIONS, INC.'S SUBMISSION OF FINAL INTERCONNECTION AGREEMENT BETWEEN ITSELF AND ICG TELECOM GROUP, INC. AND ITS BEST AND FINAL LANGUAGE FOR PROVISIONS IN DISPUTE

Pursuant to 47 U.S.C. § 25 of the Telecommunications Act of 1996 ("1996 Act"), BellSouth Telecommunications, Inc. ("BellSouth") and ICG Telecom Group, Inc. ("ICG") have negotiated and interconnection agreement and submitted to arbitration those issues that could not be resolved between the Parties. On January 14, 2000, the Florida Public Service Commission ("Commission") issued its arbitration order in the above styled case and instructed the Parties to incorporate the findings of the Commission into the agreed upon provisions of the interconnection agreement. Since January 14, 2000, the Parties have been negotiating in good faith with the intent of submitting to the Commission a final agreement for its approval. BellSouth has submitted with this filing the final agreement with all the agreed upon provisions.

Unfortunately the Parties were unable to reach agreement on two provisions to the final interconnection agreement. Section 1.9 of Attachment 2 concerns the provision of an Enhanced Extended Loop ("EEL"). The Parties have attempted to negotiate language that is consistent with BellSouth's obligation to provide the EEL

DOCUMENT NUMBER-DATE

03091 MAR-98 EPSC-RECORDS/REFORTING

Exhibit A Page 1 of 6

pursuant to the FCC's Third Report and Order. The second provision, Attachment 3, section 6.1.1, relates to the Commission's decision regarding reciprocal compensation for ISP bound traffic.

Included within this pleading as Exhibit "A" is BellSouth's best and final proposed language for both sections and its rationale in support of its proposal. ICG will be submitting a similar filing to the Commission. Both Parties respectfully request that the Commission determine which Parties' language is the appropriate language for inclusion within the final interconnection agreement.

Respectfully submitted this 9th day of March 2000.

MICHAEL P. GOGGIN BellSouth Telecommunications, Inc. 150 South Monroe Street Suite 400 Tallahassee, Florida 32301 (305) 347-5558

thing

A. LANGLEY KITCHKYGS MARY JO PEED R. DOUGLAS LACKEY

BellSouth Telecommunications, Inc. Suite 4300, BellSouth Center 675 W. Peachtree Street, N.E. Atlanta, Georgia 30375 (404) 335-0711

Treatment of ISP-bound Traffic Providers For Purposes of Reciprocal Compensation (Issue 1)

Issue: Until the FCC and the FPSC adopt a rule with prospective application, should dial-up access to the Internet through Internet Service Providers (ISPs) be treated as if it were a local call for purposes of reciprocal compensation?

Contract Provision in Dispute--

Attachment 3, section 6.1.1

BellSouth's Proposed Language—(It is only the BOLD language that is in dispute)

6.1.1 Local Traffic is defined as any telephone call that originates in one exchange and terminates in either the same exchange, or a corresponding Extended Area Service ("EAS") exchange.

The Parties shall continue to operate under the terms of their current contract until the FCC issues its final ruling on whether ISP-bound traffic should be defined as local and whether reciprocal compensation is due for this traffic. As such section 8 of Attachment 3 of the Interconnection Agreement between BellSouth Telecommunications, Inc. and ICG Telecom Group, Inc., effective October 7, 1997 and that certain Amendment, the subject matter of which was the treatment of enhanced service provider and information provider traffic, executed by ICG on May 8, 1998 and by BellSouth on May 11, 1998. Said provision and Amendment are by this reference incorporated herein by this reference.

BellSouth's Rationale for Position--

In the Commission's January 14, 2000 Order, PSC-00-0128-FOF-TP, the Commission stated very clearly that "the parties should continue to operate under the terms of their current contract until the FCC issues its final ruling on whether ISP-bound traffic should be defined as local and whether reciprocal compensation is due for this traffic." Order at pg. 5. Its decision was based upon the Commission's previous decision in the MediaOne arbitration, Docket No. 990149-TP, Order No. PSC-99-2009-FOF-TP, issued October 14, 1999. BellSouth and MediaOne have agreed to incorporate, into their new agreement, the appropriate provisions, see section 8 of Attachment 3, from the old agreement. Section 22 of the General Terms and Conditions of the new interconnection agreement between BellSouth and ICG states that the new agreement "supersedes prior agreements between the Parties relating to the subject matter contained herein." Therefore, when the new agreement is executed, the provisions of the old agreement are no longer in effect or binding between the Parties unless specifically referenced in the new agreement. As a matter of contract law, it is important that the Parties understand and agree as to what specific provisions of the old agreement. (See, <u>St. Augustine Pools, Inc. v. James M. Barker, Inc.</u>, 687 So.2d 957 (5th DCA, 1997). Incorporating the appropriate sections by reference, as proposed by BellSouth, legally and clearly implements the decision of the Commission.

Provision of Enhanced Extended Link Loops to ICG (Issue 3)

Issue: Under the Telecommunication Act of 1996, should "Enhanced Extended Link" Loops (EELs) be made available to ICG in the interconnection agreement as UNEs?

Contract Provision in Dispute--

Attachment 2, sections 1.9.7.2 and 1.9.7.3

- 1.9.7.2 EEL combinations for DS1 level and above will be available only when ICG provides and handles at least one third of the end user's local traffic over the facility provided. In addition, on the DS1 loop portion of the combination, at least fifty (50) percent of the activated channels must have at least five (5) percent local voice traffic individually and, for the entire DS1 facility, at least ten (10) percent of the traffic must be local voice traffic.
- 1.9.7.3 When combinations of loop and transport network elements include multiplexing, each of the individual DS1 circuits must meet the above criteria.

BellSouth's Rationale for Position-

Although the Commission did not direct BellSouth to provide EELs to ICG, the Commission did encourage the Parties to negotiate such an arrangement. The Parties have successfully negotiated all terms and conditions related to the provision of an EEL to ICG, except for incorporating the restrictions on use contemplated by the FCC in the Third Report and Order and its subsequent Supplemental Order dated November 24, 1999. The language is important because of the ability of any telecommunications carrier, including any interexchange carrier, to adopt a BellSouth interconnection agreement pursuant to 47 U.S.C. § 252(i) as well as to address situations where ICG may not be providing a significant amount of local exchange service to the end user but rather providing primarily interexchange service.

In the Supplemental Order, the FCC imposed a restriction that does not authorize interexchange carriers to convert special access services to combinations of unbundled loops and transport network elements, whether or not the IXCs self-provide entrance facilities or obtain them from third parties. The restriction is temporary until the resolution of the FCC's Fourth Further Notice of Proposed Rulemaking in the same docket. The FCC stated further that the restriction did not apply "if the IXC uses combinations of unbundled network elments to provide a significant amount of local exchange service, in addition to exchange access service, to a particular customer." In footnote 9 of the Supplemental Order, the FCC references an joint Ex Parte submitted by Intermedia to the FCC, as an appropriate definition of "significant amount of local exchange service." BellSouth's proposed language for sections 1.9.7.2 and 1.9.7.3, restates the language of the Joint Ex Parte. If BellSouth's language is not adopted then there will be a significant ambiguity as there will be no definition of "significant ." The language, found to be satisfactory to Intermedia, BellAtlantic, Alleginace Telecom, and Time Warner, the sponsors of the Exparte, is satisfactory to BellSouth.

BellSouth has included, for the Commission's ease, a copy of the Supplemental Order of the FCC and the Joint Ex Parte, as well as a copy of the terms and conditions that are not at issue regarding the EEL. The conditions set forth in BellSouth's proposed language is found on page 2 of 3 of the letter to the FCC from Intermedia, BellAtlantic, Allegiance Telecom, and Time Warner.

ж

For ICG Florida Interconnection Agreement <u>3-09-00</u>

1.9 Enhanced Extended Link

- 1.9.1 Definitions
- 1.9.1.1 For Enhanced Extended Links (EEL), "Currently Combined" network elements shall mean that such network elements are in fact already combined by BellSouth in the BellSouth network to provide service to a particular end user at a particular location.
- 1.9.2 The Parties shall devise and implement a means to extend the unbundled loop sufficient to allow ICG to use a collocation arrangement at any BellSouth location per LATA (e.g., tandem switch) to obtain access to the unbundled loop(s) at any other BellSouth serving central office within the LATA. The means of extending the unbundled loop, hereinafter collectively referred to as "EEL", shall include, to the extent necessary, the loop, cross connects at the serving central office, aggregating, multiplexing, and routing at the serving central office, and transport to ICG's switch or an ICG collocation site and otherwise shall be in accordance with the parameters established by the FCC in its November 5, 1999 UNE Order.
- 1.9.3 BellSouth shall make available to ICG those EEL combinations and transport only to the extent such combinations of loop and transport network elements are Currently Combined. BellSouth will make available new, not Currently Combined EELs, combinations of loops and transport network elements in density Zone 1 of the Atlanta, Miami, Orlando, Fort Lauderdale, Charlotte, New Orleans, Greensboro and Nashville MSAs to ICG.
- 1.9.4 The total price charged by BellSouth for the currently combined EEL and new, not Currently Combined EELs described in section 1.9.3, shall be precisely the sum of the Commission-based TELRIC rates for: (1) an unbundled loop, (2) a cross connect of appropriate capacity, and (3) unbundled interoffice dedicated transport.
- 1.9.5 Although not required to provide EELs which are not Currently Combined in the network, BellSouth agrees to combine loop and transport network elements and provide such elements at rates mutually agreed upon by the Parties.
- 1.9.6 There may be instances wherein ICG will require multiplexing functionality. Multiplexing will be provided pursuant to the interconnection agreement at TELRIC rates when unbundled network elements are used for interoffice transport.

- 1.9.7 Special Access Service Conversions
- 1.9.7.1 ICG may not convert special access services to combinations of loop and transport network elements, whether or not ICG self-provides its entrance facilities (or obtains entrance facilities from a third party), unless ICG uses the combination to provide a significant amount of local exchange service, in addition to exchange access service, to a particular customer. To the extent ICG converts its Special Access Services to combinations of loop and transport network elements at UNE prices, ICG hereby certifies that it is providing a significant amount of local exchange traffic over the combinations of loop and transport network elements at ICG is not providing a significant amount of local exchange traffic over the combinations of loop and transport network elements, BellSouth may file a complaint with the appropriate Commission, pursuant to the dispute resolution process as set forth in the Interconnection Agreement. In the event that BellSouth prevails, BellSouth may convert such combinations of loop and transport network elements to special access services and may seek appropriate retroactive reimbursement from ICG.

1.9.7.2 DISAGREE

1.9.7.3 DISAGREE

FCC 99-370

Before the{PRIVATE } Federal Communications Commission Washington, D.C. 20554

In the Matter of)	
Implementation of the)	CC Docket No. 96-98
Local Competition Provisions)	
of the Telecommunications Act of 1996)	

SUPPLEMENTAL ORDER

Adopted: November 24, 1999 Released: November 24, 1999

By the Commission: Commissioner Furchtgott-Roth dissenting and issuing a statement.

I. INTRODUCTION

1. On September 15, 1999, we adopted the Third Report and Order and Fourth Further Notice of Proposed Rulemaking in this docket responding to the Supreme Court's January 1999 decision that directed us to reevaluate the unbundling obligations of section 251 of the Telecommunications Act of 1996. (1996 Act).¹ We hereby modify that Order with regard to the use of unbundled network elements to provide exchange access services.²

2. We conclude that, until resolution of our Fourth FNPRM, which will occur on or before June 30, 2000, interexchange carriers (IXCs) may not convert special access services to combinations of unbundled loops and transport network elements, whether or not the IXCs selfprovide entrance facilities (or obtain them from third parties). This constraint does not apply if an IXC uses combinations of unbundled network elements to provide a significant amount of local exchange service, in addition to exchange access service, to a particular customer.

II. DISCUSSION

3. In the *Third Report and Order and Fourth FNPRM*, we concluded that we would address in the Fourth FNPRM whether there were any legal or policy ramifications of applying

Implementation of the Local Competition Provisions of the Telecommunications Act of 1996, CC Docket No. 96-98, Third Report and Order and Fourth Further Notice of Proposed Rulemaking, FCC 99-238 (rel. Nov. 5, 1999) (Third Report and Order and Fourth FNPRM) (citing AT& T v. Iowa Utils. Bd., 119 S. Ct. 721 (1999)).

² *Id.* at paras. 483-89.

FCC 99-370

our unbundling rules in a way that could "cause a significant reduction of the incumbent LECs' special access revenues prior to full implementation of access charge and universal service reform."³ We also concluded, in paragraph 486, that any requesting carrier is entitled to obtain existing combinations of loops and transport between the end user and the incumbent LEC's serving wire center on an unrestricted basis at unbundled network element prices, and that a carrier that is collocated in a serving wire center is free to order combinations of loops and dedicated transport to that serving wire center as unbundled network elements as a substitute for the incumbent LEC's regulated special access services.⁴

4. Since the release of the *Third Report and Order and Fourth FNPRM*, several incumbent LECs have claimed that we did not sufficiently preserve the special access issue in the Fourth FNPRM. Specifically, they contend that paragraph 486 allows collocated IXCs that self-provision entrance facilities (or obtain them from third parties) to convert the remaining portions of their special access circuits to unbundled network elements, even though the IXCs are not using the facilities to provide local exchange service. They contend that this would have significant effects in the competitive local exchange market as had been asserted previously to the Commission by BellSouth.³ We intended to compile a complete record in the Fourth FNPRM prior to determining whether IXCs may employ unbundled network elements solely to provide exchange access service.⁶ Accordingly, in order to preserve this issue in the Fourth FNPRM as we intended, we modify our conclusion in paragraph 486 to now allow incumbent LECs to constrain the use of combinations of unbundled loops and transport network elements as a substitute for special access service subject to the requirements in this Order.⁷ We also modify our conclusion in paragraph 489 to the extent that it limited our concerns to entrance facilities.⁸ We now conclude that, until

³ *id.* at para. 489.

4 Id. at para. 486.

⁵ See Letter from Michael Kellogg, on behalf of SBC, to Magalie Salas, Secretary, Federal Communications Commission, CC Docket No. 96-98 (filed Nov. 18, 1999); Letter from Dee May, Director, Federal Regulatory Affairs, Bell Atlantic, to Magalie Roman Salas, Secretary, Federal Communications Commission, CC Docket No. 96-98 (filed Nov. 17, 1999); Letter from William B. Barfield, Associated General Counsel, BellSouth Corporation, to Lawrence E. Strickling, Chief, Common Carrier Bureau, Federal Communications Commission, CC Docket No. 96-98 (filed Aug. 9, 1999) (*BellSouth Aug. 9, 1999 Ex Parte*). BellSouth's Aug. 9, 1999 Ex Parte indicated that the use of combinations of unbundled loops and transport solely for exchange access service would either increase the incumbent's local rates or undermine universal service, or both. *BellSouth Aug. 9, 1999 Ex Parte* at 1. We underestimated the extent of the policy implications associated with temporarily constraining IXCs only from substituting entrance facilities for the incumbent LEC's special access service, and we therefore now, as explained herein, include combinations of unbundled loops and transport network elements within the scope of this temporary constraint.

See Third Report and Order and Fourth FNPRM at para. 496.

⁷ Id. at para. 486 (stating that it would be impermissible for incumbent LECs to require that a requesting carrier provide a certain amount of local service over combinations of unbundled loop and transport facilities).

^{*} Id. at para. 489 (stating that we will consider in the Fourth FNPRM the "discrete situation involving the use of dedicated transport links between the incumbent LEC's serving wire center and an interexchange carrier's switch or point of presence (or 'entrance facilities')."

FCC 99-370

resolution of our Fourth FNPRM, which will occur on or before June 30, 2000, IXCs may not convert special access services to combinations of unbundled loops and transport network elements, whether or not the IXCs self-provide entrance facilities (or obtain them from third parties). This will give us sufficient time to issue an order addressing the Fourth FNPRM.

5. This constraint does not apply if an IXC uses combinations of unbundled loop and transport network elements to provide a significant amount of local exchange service, in addition to exchange access service, to a particular customer.⁹ It therefore does not affect the ability of competitive LECs to use combinations of loops and transport (referred to as the enhanced extended link) to provide local exchange service. It also does not affect the ability of competitive LECs that are collocated and have self-provided transport (or obtained it from third parties), but are purchasing unbundled loops, to provide exchange access service. As we stated in paragraph 487 of the *Third Report and Order and Fourth FNPRM*, such a competitive carrier is entitled to purchase unbundled loops in order to provide advanced services (*e.g.*, interstate special access xDSL service).¹⁰ Finally, the constraint will have no effect on competitive LECs using long distance switches to provide local exchange service.

6. We also expand the scope of the Fourth FNPRM to seek comment on whether there is any basis in the statute or our rules under which incumbent LECs could decline to provide combinations of loops and transport network elements at unbundled network element prices. We also seek comment on the argument that the "just and reasonable" terms of section 251(c) or section 251(g) permit the Commission to establish a usage restriction on combinations of unbundled loops and transport network elements. Parties should also address whether there is any other statutory basis for limiting an incumbent LEC's obligation to provide combinations of loops and transport facilities as unbundled network elements. As we stated in the *Third Report and Order and Fourth FNPRM*, in light of the fact that it is not clear that the 1996 Act permits any restrictions to be placed on the use of unbundled network elements, ¹¹ we particularly urge parties to consider and address what long term solutions may be necessary to avoid adverse effects on any special access revenues that support universal service.

10

Third Report and Order and Fourth FNPRM at para. 487.

¹¹ *Id.* at para. 484.

⁹ For example, we would consider the local service component as described in a joint Ex Parte submitted by Intermedia to be significant. See Letter from Edward D. Young, III, Senior Vice President and Deputy General Counsel, Bell Atlantic; Heather B. Gold, Vice President-Industry Policy, Intermedia Communications; Robert W. McCausland, Vice President-Regulatory and Interconnection, Allegiance Telecom; Don Shepheard, Vice President, Federal Regulatory Affairs, Time Warner Telecom, to Chairman Kennard and Commissioners, Federal Communications Commission, CC Docket No. 96-98, at 1-2 (filed Sept. 2, 1999). In addition, we will presume that the requesting carrier is providing significant local exchange service if the requesting carrier is providing all of the end user's local exchange service. Because we intend the constraint we identify in this Order to be limited in duration, we do not find it to be necessary for incumbent LECs and requesting carriers to undertake auditing processes to monitor whether or not requesting carriers are using unbundled network elements solely to provide exchange access service. We expect that allowing requesting carriers to self-certify that they are providing a significant amount of local exchange service over combinations of unbundled loops and transport network elements will not delay their ability to convert these facilities to unbundled network element pricing, and we will take swift enforcement action if we become aware that any incumbent LEC is unreasonably delaying the ability of a requesting carrier to make such conversions.

FCC 99-370

7. This temporary constraint on the use of combinations of unbundled loops and transport network elements to provide exchange access service is consistent with the Commission's finding in the Local Competition First Report and Order, that we may, where necessary, establish a temporary transitional mechanism to help complete all of the steps toward the pro-competitive goals of 1996 Act, including the full implementation of a competitively-neutral system to fund universal service and a completed transition to cost-based access charges.¹² We believe that this short-term constraint will avoid disturbing the status quo while we consider the legal and economic implication of allowing carriers to substitute combinations of unbundled loops and transport network elements for the incumbent LECs' special access services. As we did in the Local Competition First Report and Order, we emphasize that this constraint will apply only as an interim measure.¹³

III. FINAL REGULATORY FLEXIBILITY ANALYSIS

8. In the *Third Report and Order and Fourth FNPRM*, we conducted a Final Regulatory Flexibility Analysis, as required by section 603 of the Regulatory Flexibility Act, 5 U.S.C. § 603. The changes we adopt in this Order do not affect that analysis.

IV. ORDERING CLAUSES

9. Accordingly, IT IS ORDERED that pursuant to authority contained in sections 1, 3, 4, 201-205, 251, 256, 271, and 303(r) of the Communications Act of 1934, as amended, 47 U.S.C. §§ 151, 153, 154, 201-205, 251, 252, 256, 271, 303(r), the Commission amends paragraph 486, 489, and 494-96 in the *Third Report and Order and Fourth FNPRM* to be consistent with the discussion set out above. Thus, the constraint on the use of unbundled network elements as a substitute for special access service and the scope of the corresponding inquiry in the Fourth FNPRM are not limited to entrance facilities, but instead include combinations of unbundled loops and transport network elements. This constraint does not apply if an IXC uses combinations of unbundled network elements to provide a significant amount of local exchange service, in addition to exchange access service, to a particular customer.

FEDERAL COMMUNICATIONS COMMISSION

Magalie Roman Salas Secretary

13 Id. at 15866, para. 725.

¹² Implementation of the Local Competition Provisions of the Telecommunications Act of 1996, CC Docket No. 96-98, First Report and Order, 11 FCC Rcd at 15499, 15862-69, paras. 716-32 (1996) (Local Competition First Report and Order).

FCC 99-370

		404020000
03/09/00	15:32	BST LEGAL DEPT \rightarrow 18506819012

4045055700

٤

NOV-29-99 15:40 Fram:BELLSOUTH

2024634198

EX PARTE OR LA

T-249 P 02 Job-488

ORIGINAL

MIL cost in

Lange B

Bell Arlantic

13001 Street, Suite 40033 Washington, DC 20005 202336-7888 Fax 202386-7922 F-Mail: susannela guyer@HellAtlance.com Susanne Geyer Assistant Vice President Feileral Ragidatury

September 3, 1999

Ex Parte

Ms. Magalie Roman Salar Secretary Federal Communications Commission The Portals 445 12th Street, SW Washington, DC 20554

RECEIVED SEP 0 3 1999 t con

Re: <u>CC Docket 96-98: Sucond Further Notice of Proposed Rulemaking in the</u> <u>Matter of the Local Competition Provisions in the Telecommunications Act</u> of 1996

Dear Ms. Salas:

Today, Mr. E. Young III, Mr. M. Glover, and I, representing Bell Atlantic, met with Commissioner Furchtgon-Roth and Mr. W. Bailey, Advisor to Commissioner Furchtgott-Roth. The purpose of the meeting was to discuss Bell Atlantic's positions in the above referenced proceeding.

The attached materials were used as a basis for discussion during the meeting.

In accordance with Section 1.1206(a)(1) of the Commission's rules, an original and one copy of this notice are being submitted to the Secretary.


Sincerely,

turan engen Susanne Guyer

-

Attachment

cc: Commissioner Furchtgott-Roth W. Bailey



NOV-29-99 15:41 From:BELLSOUTH

Δ

2024634198

T-249 P 03 Job-495

September 2, 1999

The Honorable William E. Kennard, Chairman Federal Communications Commission 445 12th Street, S.W. Room 8-B-201 Washington, DC 20554

The Honorable Susan Ness, Commissioner Federal Communications Commission 445 12th Street, S.W. Room 8-B-115 Washington, DC 20554

The Honorable Harold W. Furchtgott-Roth, Commissioner Federal Communications Commission 445 12th Street, S.W., Room 8-A-302 Washington, DC 20554

The Honorable Michael K. Powell, Commissioner Federal Communications Commission 445 12th Street, S.W., Room 8-A-204 Washington, DC 20554

The Honorable Gloria Tristani, Commissioner Federal Communications Commission 445 12th Street, S.W. Room 8-C-032 Washington, DC 20554

RE: <u>CC Docket 96-98: Second Further Notice of Proposed Rulemaking in the</u> Matter of the Local Competition Provisions in the Telecommunications Act of 1996

Dear Chairman Kennard and Commissioners:

Bell Atlantic, Intermedia, Allegiance and Time Warner understand that certain long distance carriers are urging the Commission to adopt unbundling rules that would allow them to substitute combinations of unbundled network elements for the special access services they purchase from incumbent carriers. The effect of such substitutions would be to reduce significantly the prices long distance carriers pay today for special access services under the Commission's access regime and to discourage competitors from investing in alternative special access facilities. These substitutions would also undermine the investments that facilities-based carriers have already made in competing facilities.

We agree that combinations of network elements should not be available to substitute for special access services carrying interexchange traffic under the standards of

NO.831 P009/036

2024634198

NOV-29-88 15:41 From:BELLSOUTH

2024634188

September 2, 1999 Page 2 of 3

section 251(d)(2). Any requirement to provide combinations of unbundled loop and transport network elements, as defined by the Commission, should be subject to the following conditions:

1. Loop/transport combinations (extended links) for DS1 level and above should be available only when the competitive local exchange carrier (CLEC) provides an integrated local/tell service to the customer and handles at least one third of the customer's local traffic. In addition, on the DS1 loop portion of the combination, at least 50 percent of the activated channels have at least 5 percent local voice traffic individually and, for the entire DS1 facility, at least 10 percent of the traffic is local voice traffic.

When loop/transport combinations include multiplexing (DS1 multiplexed to DS3 level), each of the individual DS1 circuits must most the above criteria.

- Since the purpose of loop/transport combinations is to provide a capability for a collocated CLEC to reach customers in other offices where it is not collocated, such combinations should be available only where they terminate at a collocation arrangement in the LATA. This means that loop/transport combinations should not be available for termination at other places, such as a carrier's switch or point of presence.
- 4 In order to ensure that carriers do not circumvent the conditious listed above, no carrier should be able to connect unbundled loops to the ILECs' special access multiplexing or transport services.

We also understand that certain long distance carriers are urging the Commission to adopt unbundling rules that would allow them to obtain preassembled combinations of all the network elements (the UNE Platform) without any restrictions. The availability of unrestricted UNE Platforms would undermine the investments that facilities-based carriers have already made and discourage further investment in local facilities.

We agree that if UNE Platforms are made available, they should be restricted to residential customers and should sunset within two years. If the Commission decides to extend the availability of UNE Platforms to business customers, they should be subject to the following restrictions:

- 1. UNE Platforms should be available only for POTS business services. This means that UNE Platforms should not be available for other business services, such as Centrex and PBX services.
- UNE Platforms should be available only in central offices with fewer than two facilities-based collocators.
- UNE Platforms should not be available for more than two years.

NOV-28-89 15:41 Fram: BELLSOUTH

2024834198

T-248 P 06 John485

September 2, 1999 Page 3 of 3

We would be happy to address any questions you might have regarding our proposal.

/s/ Edward D. Young, III Associate General Counsel - Regulatory Bell Adaptic

/s/ Heather B. Gold

Vice President - Industry Policy Intermedia Communications Inc.

9 Caroland W.Y.

/s/ Robert W. McCausland Vice President - Regulatory and Interconnection Allegiance Telecom, Inc.

/s/ Don Shephcard Vice President, Federal Regulatory Affairs Time Warner Telecom

CC: Ms. Kathryn Brown Dr. Robert Pepper Mr. Christopher Wright Ms. Dorothy Attwood Mr. William Bailey Mr. Kyle Dixon Ms. Linda Kinney Ms. Sarah Whitesell Mr. Larry Strickling Mr. Robert Atkinson Ms. Carol Mattey Mr. Jake Jennings Ms. Jane Jackson

ND.831 P011/036

202463419#

September 2, 1999 Page 3 of 3

We would be happy to address any questions you might have regarding our proposal.

/s/ Edward D. Young, III Schior Vice President and Deputy General Counsel Bell Atlantic

Vice President - Regulatory and Interconnection

/s/ Robert W. McCausland

Allegiance Telecom, Inc.

/s/ Heather B. Gold Vice President - Industry Policy-Intermedia Communications Inc.

/s/ Don Shephward Vice President, Federal Regulatory Affairs Time Warner Telecom

CC: Ms. Kathryn Brown Dr. Robert Pepper Mr. Christopher Wright Ms. Dorothy Attwood Mr. William Bailey Mr. Kyle Dixon Ms. Linda Kinney Ms. Sarah Whitesell Mr. Larry Strickling Mr. Robert Atkinson Ms. Carol Mattey Mr. Jake Jennings Ms. Jane Jackson

September 2, 1999 Page 3 of 3

We would be happy to address any quantions you might have regarding our proposal.

Samiar Vice President and Deputy Orneral Coupse! Bell Atlantic /a/ Heather B. Gold Vice President - Industry Policy Internedia Computations Inc.

/s/ Robert W. McCausland Vice President - Regulatory and Interconnection Allegianostelecom, Inc.

/s/ Don Shepheard Vice President, Federal Regulatory Affairs Time Warney Telecom

cc: Ms. Kathryn Brown Dr. Robert Pepper Mr. Christopher Wright Ms. Dorothy Attwood Mr. William Bailey Mr. Kyle Dixon Ms. Linda Kinney Ms. Sarah Whitesell Mr. Larry Strickling Mr. Robert Atkinson Ms. Carol Mattey Mr. Jake Jennings Ms. Jane Jackson

08/25/99

White Paper on the Substitution of Unbundled Network Elements For Special Access Services

Executive Summary

Competing carriers have offered special access transport services on a competitive basis for at least 14 years. Since this competitive activity developed well before the Telecommunications Act, these carriers provide their transport services without using any of the incumbent's unbundled network elements. Instead, they invested in their own fiber optic facilities and collocated their own equipment in the incumbents' central offices.

Competing certiers have already demonstrated that they are not impaired in their ability to provide special access services without using the incumbents' network elements on an unbundled basis. Since the statutory impairment test is not met for carriers that seek network elements to provide (or to substitute for) special access services, incumbent carriers cannot be required to provide network elements on an unbundled basis to competing certiers in order for them to provide special access services.

In addition, Congress expressly preserved the Commission's pre-existing system of access charges. Section 251(i) provides that "[n]othing in this section shall be construed to limit or otherwise affect the Commission's authority under section 201" – the provision under which the Commission sets interstate access charges. And, Section 251(g) states that "each local exchange carrier... shall provide exchange access ... to interexchange carriers ... in accordance with the same equal access and nondiscriminatory interconnection restrictions and

03/09/00 15:33

2024834198

obligations (including receipt of compensation) that apply to such carrier on the date immediately preceding the date of enactment " By incorporating the language "including receipt of compensation," Congress preserved incumbent LECs' existing rights, under Commission "regulation[s], order[s], or polic[ies]," to collect access charges from interexchange carriers.

The plain language Section 251(c)(3) does not require a different result. That section only addresses where access to unbundled network elements may occur. It does not address what elements must be unbundled. There is therefore no basis for allowing carriers to obtain access to unbundled network elements to provide (or to substitute for) special access services.

 Competing Carriers Have Provided Special Access Services On A Competitive Basis For Many Years Without Using Unbundled Network Elements.

Section 251(d)(2) provides for unbundling of network elements only where "the failure to provide access to such network elements would impair the ability of the telecommunications carrier seeking access to provide the services that it seeks to offer." 47 U.S.C. § 251(d)(2)(B). This statutory test must be applied to the specific service that the requesting carrier is plenning to provide.¹ And where compating carriers are already providing particular telecommunications services (here, special access) without using the incumbents' network elements, this statutory threshold for unbundling is not mat.².

Competing carriers have provided special access services on a competitive basis for many years without access to the incumbents' network elements on an unbundled basis. In fact, competing carriers began providing special access services long before Congress ever created the unbundling obligation in the 1956 Act.

Competing carriers began offering competitive transport services in the mid-1980s. The New York Public Service Commission authorized interoffice competition in 1985 and Teleport began building transport facilities in lower

¹ Of course, as the Commission and the 8th Circuit have pointed out, where a carrier seeks to substitute unbundled network elements for special access services, it is not "providing" a service at all – it is *purchasing* one.

² Because the necessary and impair standard must be applied on a service by service basis, access to unbundled network elements can't be made available for special access regardless of whether competing carriers have access to unbundled transport network elements to provide purely local services.

Manhattan, one of the most densely populated business centers in the world. By 1990, competing carriers had deployed 20 networks in 15 cities. U.S. Department of Commerce, U.S. Industrial Outlook at 33-37 (1990). The following year, the Commission found that "[r]ecent changes" – "most importantly, fiber optic technology" – "have facilitated the development of competition in the provision of [local access] facilities." Expanded Interconnection with Local Telephone Company Facilities, Notice of Proposed Rulemaking and Notice of Inguiry, 6 FCC Rcd 3259 (1991).

In 1994, in its *Expanded Interconnection* proceedings, the Commission again recognized both the feasibility and the reality of competition in the local market for interoffice transport: "Interconnectors now are able to provide special access and switched transport transmission services in competition with the LECs." *Expanded Interconnection with Local Telephone Company Facilities*, Third Report and Order, 9 FCC Rod 2718, at ¶ 4 (1994). In fact, the Commission predicted that competition in the interoffice transport market "could develop more rapidly than" it previously had in the long distance markets. *Expanded Interconnection with Local Telephone Company Facilities*, Report and Order and Notice of Proposed Rulemaking, 7 FCC Rod 7369, 7380 n.37 (1992). By 1995, 29 competing carriers had deployed fiber optic networks in 104 cities. In 1998, the Commission again expressly found that "there are alternative suppliers of interoffice facilities in certain areas." *Implementation of the Local Competition Provisions in the Telecommunications Act of 1996*, First Report and Order, 11 FCC Rod 15499, ¶ 441 (1995).

ų,

2024634198

In fact, the level of competition for interstate special access services has grown to the point that the Commission has decided to allow "competition, rather than regulation, to determine prices for interstate access services, thus providing customers more choices among services, carriers, and rates." FCC Press Release, Commission Adopts Pricing Flexibility and Other Access Charge Reforms (Aug. 5, 1999).

4045255360

Since this competitive activity occurred long before the 1996 Act became law, it developed without any access to unbundled network elements. The Commission's *Expanded Interconnection* regime gave competitors what they needed to compete in this market and provided the appropriate incentives for competitors to build their own competing transmission facilities and to deploy their own transmission equipment in collocation errangements. In fact, the Commission's *Expanded Interconnection* regime made collocation available to "all parties who wish to *terminate their own special access transmission facilities* at LEC central offices." *Expanded Interconnection with Local Telephone Company Facilities*, 7 FCC Rcd 7369, ¶65 (1992) (emphasis supplied).

2. The Fact That Competing Carriers Have Successfully Provided Spacial Access Services For Many Years Without Using Unbundled Network Elements Establishes That They Are Not Impaired And That The Statutory Test For Unbundling Has Not Been Met.

Competitive carriers have provided competitive special access services either by building their own facilities or by leasing facilities from other carriers. They have not used the incumbents' unbundled network elements to provide their services.

NOV-29-99 15:43 From:BELLSOUTH

2024534198

T-248 P 13/21 Job-495

In the Bell Atlantic region, for example, competitors have over 725,000 miles of fiber that they can and do use to provide their special access services. In the New York City MSA area alone, AT&T has 580 route miles of fiber, e.spire has 182 miles, MCI WorldCom has 172 miles, Time Warner has 157 miles and Local Fiber has 40 miles. UNE Fact Report, FCC Docket No. 96-98, Appendix B. Another 7 competing carriers also have their own fiber networks in New York City, but they have not revealed the number of miles covered by their networks. Id.

Similarly, in Philadelphia, AT&T has 565 route miles of fiber, NEXTLINK has 500 miles, and e.spire has 12 miles. *Id.* Another 7 carriers have fiber networks of unknown length. *Id.* In Washington, DC, 3 competing carriers have a total of 639 route miles, while another 8 competing carriers have fiber networks of unknown length. *Id.*, in addition, Boston, Baltimore, Bulfalo, Providence, Pittsburgh and many other cities in the Bell Atlantic region have alternative fiber networks.

Competitors have connected their networks to over 625 Bell Atlantic central offices through over 2,300 collocation arrangements. They have also connected their networks to interaxchange carrier points-of-presence and to hundreds of office buildings in each major metropolitan area. In fact, the Commission noted in the Bell Atlantic-NYNEX merger proceeding that "there are already a number of competitors offering [transport] services, and individual interaxchange carriers (including MCI) often choose particular providers to carry large amounts of traffic on a dedicated basis." *Applications of NYNEX*

2024634188

i

T-249 P 14/31 Job-495

Corporation Transferor, and Ball Atlantic Corporation Transferee, For Consent to Transfer Control of NYNEX Corporation and Its Subsidiaries, Memorandum Opinion and Order, 12 FCC Rcd 19,985, at f[111 (1997).

Moreover, competing certiers are not limited to providing special access services only through the facilities they build. There is a wholesale market developing for transport facilities and services that competing carriers can use to provide special access services. For example, Metromedia Fiber Networks "la a competitive optical provider ('COP') of local, exchange access, and interexchange private line services throughout the nation. MFN's business is focused on providing high-bandwidth, fiber optic communications infrastructure and services to communications carriers and corporate government customers." Co. .ments of Matromadia Fiber Network Services, Inc., FCC Docket CC 98-141 (July 19, 1999). It recently "announced it will provide Time Warner Telecom with high-speed, high capacity dark fiber infrastructure in New York City and the New Jersey metropolitan area for a period of 20 years." Salomon Smith Barney Report, MFN - 1099 Better Than Expected (May 12, 1999). Metromedia also announced that it "would provide (Allegiance) with dark fiber in the New York metropolitan area." Id.

Another wholesale provider of transport services is e.spire. Last April, it announced a deal to provide transport facilities to another CLEC, GST Telecommunications, Inc., in Houston, Texas. E.spire Press Release, April 22, 1999. In fact, the availability of wholesale transport facilities is the basis for at least one competing local carrier's business plan:

202483419#

The rise of competition in the local telecommunications market has created an unprecedented opportunity for CLECs in the form of excess available capacity. The availability of dark fiber – i.e., unused, state-ofthe-art fiber optic networks built by various third parties – on the open market is the factor driving Phase 2 of Allegiance's Smart Build Strategy. 1998 Allegiance Telecommunications, Inc. Annual Report, p. 15.

With these facilities, competing carriers can provide special access service to just about any customer that wants the service. For example, competing networks can now serve approximately 90 percent of Bell Atlantic's special access transport customers. Bell Atlantic Petition for Forbearance at 1. And they can do so without using any unbundled network elements.

There is also no question that carriers are, in fact, successfully providing special access services without using unbundled network elements. In the Bell Atlantic region, for example, by the beginning of 1998, competitors were using their own networks to provide approximately 30 percent of the high capacity special access services and up to 50 percent in key business centers. Id.

Plainly, competing carriers are not be impaired in their ability to provide special access services without having access to incumbents' network elements on an unbundled basis. The statutory unbundling test is therefore not met with respect to any network elements to which a competing carrier seeks access for the purpose of providing (or to substitute for) special access services.

NOV-29-98 15:43 From:BELLSOUTH

2024634198

T-249 P 16/31 Job-498

3. The 1998 Act Did Not Replace the Commission's Access Charge Regime with Unbundled Network Elements.

Congress expressly preserved the Commission's pre-existing system of

access charges and did not replace it with an unbundling regime. Section 251(i)

provides that "[n]othing in this section shall be construed to limit or otherwise

affect the Commission's authority under section 201" - the provision under which

the Commission sets interstate access charges. See MTS and WATS Market-

Structure, 93 F.C.C.2d 241, 255 ¶ 41 (1983). And, Section 251(g) provides:

On and after the date of enactment of the Telecommunications Act of 1995, each local exchange carrier ... shall provide exchange access ... to interexchange carriers ... in accordance with the same equal access and nondiscriminatory interconnection restrictions and obligations (including receipt of compensation) that apply to such carrier on the date immediately preceding the date of enactment ... Under any ... regulation, order or policy of the Commission, until such restrictions and obligations are explicitly superseded by regulations prescribed by the Commission after such date of enactment.

By incorporating the language "Including receipt of compensation," Congress preserved incumbent LECs' existing rights, under Commission "regulation[s], order[s], or polic[iss]," to collect access charges from interexchange carriers. *Competitive Telecom. Assn. v. FCC*, 117 F.3d 1068, 1072 (1997).

Had Congress not acted to maintain the Commission's access charge system, both incumbent LECs and new entrants would have suffered. Incumbent LECs would suffer a reduction in revenues without any reduction in costs, since they would continue to provide similar, if not the same, services to interexchange carriers, but at what in many instances will be greatly reduced rates. These revenue losses would undermine the ability of incumbent local

exchange carriers to deploy and maintain ubiquitous, high quality networks to the detriment of consumers and wholesale customers alike.

Competing local carriers would also suffer if Congress had not distinguished network elements from the Commission access charge system. They would have a much smaller revenue opportunity in competing with incumbents in providing special access services to long distance carriers when long distance carriers can simply purchase those same network elements directly from the incumbent in lieu of any exchange access services offered by the new entrant. This loss of revenue opportunity would discourage new carriers from building their own network facilities for special access services.

4. The Plain Language of Section 251(c)(3) Does Not Require a Different Result.

Section 251(c)(3) of the Act does not give carriers the unrestricted right to use any network element for any telecommunications service. As the 8th Circuit explained, that section simply describes where access to unbundled network elements should occur, not which network elements should be unbundled.

[S]ubsection 251(c)(3) places a duty on incumbent LECs to provide "access to network elements on an unbundled basis at any technically feasible point." By its very terms, this provision only indicates where unbundled access may occur, not which elements must be unbundled. Subsection 251(d)(2) establishes the standards to determine which elements must be unbundled, and this subsection makes no reference to technical feasibility.

Iowa, 120 F.3d 753, 810 (8th Cir. 1997), affd in part, rev'd in pert sub nom. Af&T v. Iowa Utils. Bd., 119 S. Ct. 721 (1999). It is the "necessary and Impair" standard of Section 251(d)(2) that must be met before an interexchange carrier can obtain a

NOV-Z9-99 15:44 Fram:BELLSOUTH

2024634188

T-249 P 18/31 Job-485

network element on an unbundled basis for the service it seeks to provide. And as explained above, that standard is not met for special access services.

CONCLUSION

Given the extensive development of compatitive transport services over a period of more than 14 years, incumbent carriers cannot and should not be required to unbundle interoffice transport facilities. Competitors have already demonstrated their ability provide these services by investing in their own facilities or by obtaining them from third parties on a wholesale basis. They don't need to use the incumbents' network elements and are not impaired without access to them. Nor do they need the windfail that would occur through a "repricing" of the special access services they receive today to unbundled notwork element rates.

4045255360 BST LEGAL DEPT → 18506819012 2024534199

NOV-29-99 15:44 From:BELLSOUTH

03/09/00 15:36

2024634198

. .

T-248 P 18/31 Job-488

UNE Remand Proceeding

Docket No. 96-98

Bell Atlantic September 3, 1999

۰.

T-248 P 20/31 Job-495

Much has changed since the Commission first established unbundling rules

- More than \$30 billion has been invested in local competitors.
- Local competitors have deployed hundreds of switches and millions of miles of fiber optic networks in major metropolitan areas
- Local competition is growing faster than long distance competition.

The impact of this competitive activity is evident in the Bell Atlantic region

- There are more than 650,000 interconnection trunks running between Bell Atlantic's switches and its competitors' switches.
- Bell Atlantic exchanged over 31.2 billion minutes of traffic with competing carriers last year and is now averaging over 4.3 billion minutes of traffic each month.
- Local competitors have more than 1,500 physical and virtual collocation nodes in Bell Atlantic's central offices.
- Competing certiers have over 725,000 fiber miles
- Competing carriers are serving nearly 1,700,000 lines dispersed throughout the region -- including approximately 900.000 served entirely over their own facilities, more than 700,000 served through reale, and approximately 100.000 served using loops and other network elements.

T-248 P 21/31 Job-495

In light of the substantial investment focal competitors have already made in competing facilities, the Commission needs to take a balanced approach.

4045255360

Too much unbundling can harm compatition just as much as too little unbundling.

- The availability of network elements at TELRIC prices will discourage new entrants from investing in their own facilities and retard innovation.
- The requirement to make network elements available at TELRIC prices will discourage incumbent carriers from investing in and upgrading their existing networks.
- Requiring incumbents to unbundle network elements that competitors have already deployed will undermine those competitors' ability to compete.

The Commission only should require unbundling of elements that competitors truly need in order to compete; it should not require unbundling of network elements that competitors don't need.

At a minimum, where competing carriers have already deployed a particular network element or can obtain it from other sources, incumbent carriers should not be required to unbundle that element.

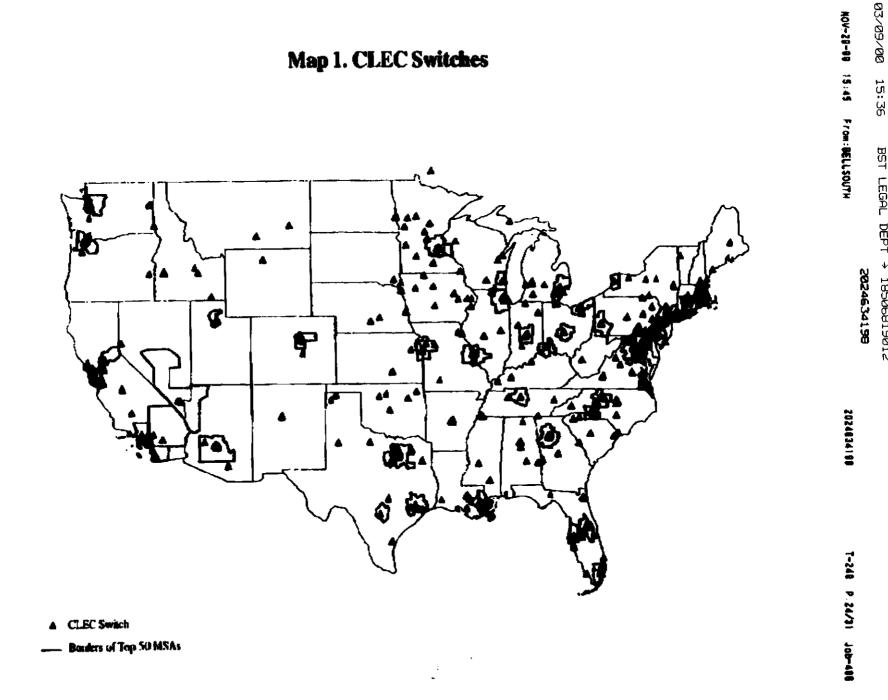
Where elements are already deployed by competing carriers, they should not be unbundled either individually or in combination with other elements (particularly as part of a so-called UNE-Platform).

The UNE-Platform Damages Investment and Competition

- ALTS told the Supreme Court that "the availability of [UNE Platform] at the lower prices usually generated by section 251(c)(3)'s pricing standard would lessen the incentive for new entrants to build their own facilities." Brief of ALTS, No. 97-266, p. 8 (May 15, 1998).
- Intermedia explained that "[i]f a competing carrier can obtain an entire platform [of preassembled network elements] at Incremental cost that effectively replaces a tartified service, it will have no incentive to invest in deploying its own facilities in the local network." Reply Comments of Intermedia Communications, Case No. 97-C-1963, at 5 (N.Y. P.S.C. Dec. 12, 1997).
- Time Warner opposed a recommended state commission decision because "the ALJ failed to address adequately the negative impact on investment in new facilities that would result if a rebundling platform, priced at TELRIC prices, is made available to new entrants." Brief on Exceptions of Time Warner Communications Holdings, Inc., Case No. 98-C-0690, at 4 (N.Y. P.S.C. Aug. 18, 1998).

The Markets Where Local Switching Should Not Be Unbundled

- Over 160 competing carriers have already deployed over 700 of their own local switches, and more than 150 of these switches are located in the Bell Atlantic region.
- Competing carriers' switches can serve customers at least 600 miles away.
- Competing carriers have not had a problem raising capital for switches. "Focal was a start-up company with almost no business three years ago, yet Focal has been able to raise almost two hundred million dollars from venture capital and high-yield markets, and now provides metropolitan Chicago. New York. Boston, Washington, Los Angeles, San Francisco, and Philadelphia with services from seven operating switches, with additional facilities planned for the near future." Focal Comments, FCC Docket No. 96-98 at 4.
- Competing carriers have already obtained more than 4,500 NXX codes for their switches.
- Nearly 60 percent of rate exchange areas in the Sell Atlantic region have at least one competing carrier with its own switch and NXX code.
- At least 38 percent of Bell Atlantic's rate exchange areas have at least two carriers with their own switch and NXX codes.



NO.831 P029/036

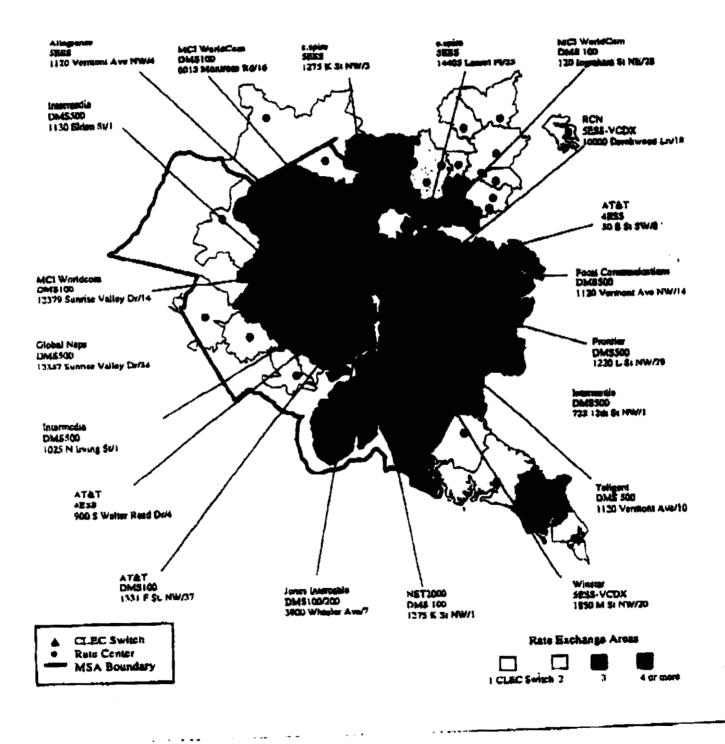
4045255360 BST LEGAL DEPT + 18506819012

NOV-29-39 15:45 Fram:BELLSOUTH

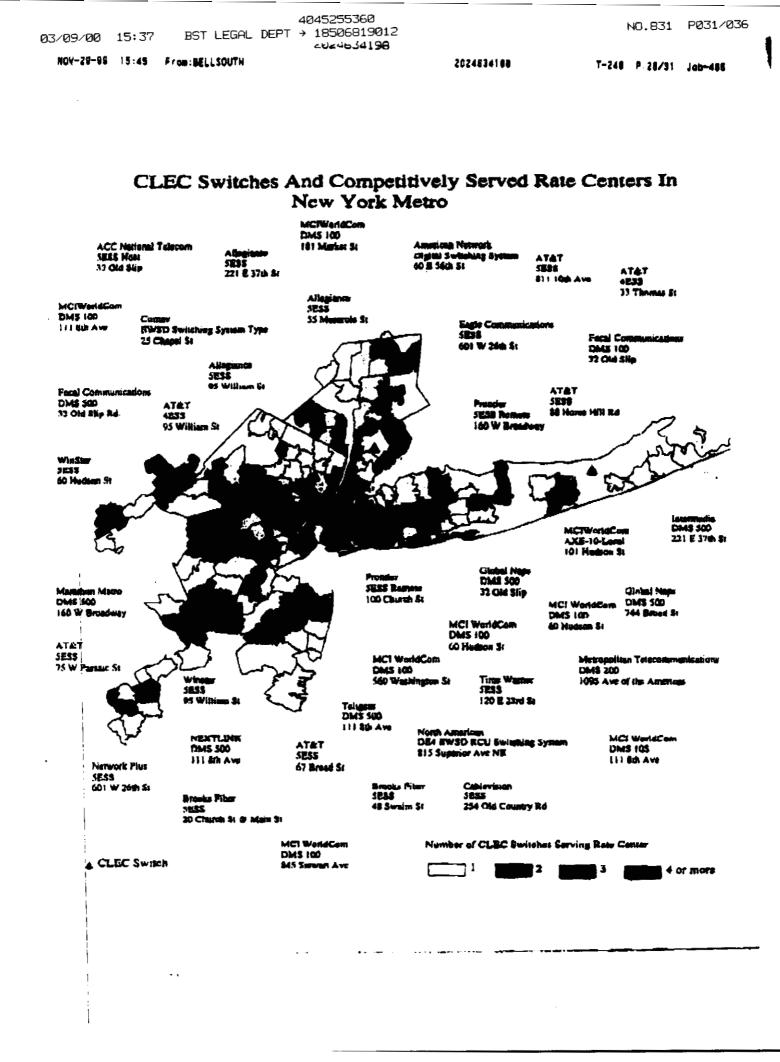
۰.

Map 2. CLEC Switches and Competitively Served Rate Centers Washington, DC MSA

2024634198



T-248 P 25/31 Jab-488



NOV-29-89 15:46 From:BELLSOUTH

2024534198

Carriers Are Not Entitled to Unbundled Network Elements To Substitute For Access Services

- Section 251(d)(2) provides for unbundling of network elements only where "the failure to provide access to such network elements would impair the ability of the telecommunications carrier seeking access to provide the services that it seeks to offer." 47 U.S.C. § 251(d)(2)(B)(emphasis added). This provision allows the FCC to draw service-based distinctions on the availability of unbundled network elements. Since competing carriers have been successfully providing special access services on a competitive basis for many years without using unbundled network elements, the failure to provide access to network elements on an unbundled basis would not impair their ability to provide special access services.
- Congress expressly preserved the Commission's pre-existing system of access charges and did not replace it with an unbundling system.
 - Section 251 (i) provides that "[n]othing in this section shall be construed to limit or otherwise affect the Commission's authority under section 201" - the provision under which the Commission sets interstate access charges. See MTS and WATS Market-Structure, 93 F.C.C.2d 241, 255 & 41 (1983).
 - Section 251(g) provides "[o]n and after the date of enactment of the Telecommunications Act of 1995, each local exchange carriers...shall provide exchange access...to interexchange carriers...in accordance with the same equal access and nondiscriminatory interconnection restrictions and obligations (including receipt of compensation) that apply to such carrier on the date immediately preceding the date of enactment...under any... regulation, order or policy of the Commission, until such restrictions and obligations are explicitly superseded by regulations prescribed by the Commission after such date of enactment."
 - The 8th Circuit upheld the Commission's authority to distinguish between the rules for local and access traffic. By incorporating the language "including receipt of compensation," Congress preserved incumbent LECe' existing rights, under Commission "regulation[s], order[s], or polic[les]," to collect access charges from interexchange carriers. CompTel, 117 F.3d 1068 (6th Cir 1997).
 - Section 251(c)(3) allows telecommunications carriers to obtain nondiscriminatory access to unbundled network elements "for the provision of a telecommunications service . . ." A carrier that seeks to use

NOV-29-99 15:48 From:BELLSOUTH

2024534198

unbundled network elements solely to originate or terminate its own long distance traffic is not providing an exchange access service of its own, it is merely purchasing an access service. As the Commission explained, "an IXC that seeks to interconnect solely for the purpose of originating or terminating its own interexchange traffic is not offering access, but rather is only obtaining access for its own traffic." *Implementation of the Local Competition Provisions in the Telecommunications Act of 1998*, First Report and Order, 11 FCC Rcd 15489, § 191 (1996). Traditional Interexchange carriers will only be deemed to be "providing" a service where they "offer access services to other carriers as well as to themselves." *Id.*

There is no reason for the Commission to allow carriers to replace their existing special access services with unbundled local transport and "reprice" the access services they receive today with unbundled element rates.

۰.

2024634198

The Markets Where Local Transport Facilities Should Not Be Unbundled

- > Competitors have over 725,000 miles of fiber in the Bell Atlantic region.
- Competitors have connected their networks to Bell Atlantic wire centers through over 1,500 collocation arrangements.
- Competitors have also connected their networks to interexchange carrier points-of-presence and hundreds of office buildings in each major metropolitan.
- Competing networks can now service approximately 90 percent of the Bell Atlantic's special access transport oustomers in Bell Atlantic's 12 most densely populated jurisdictions.
- By the beginning of 1998, competitors were using their own networks to provide approximately 30 percent of the high capacity special access services in these jurisdictions and up to 50 percent in key business centers.

T-248 P 30/31 Job

4045255360 BST LEGAL DEPT → 18506819012 2024004138

2024834188

۰.

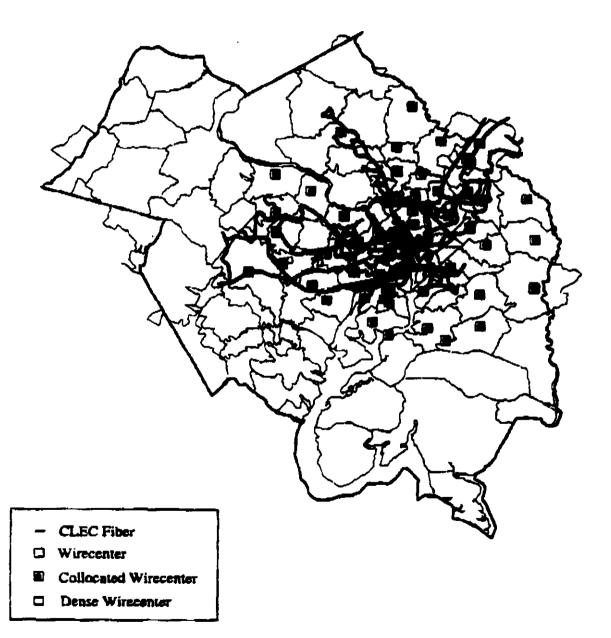
NOV-29-00 15:46 Fram:BELLSOUTH

۰.

03/09/00 15:38

.

Map 3. CLEC Fiber And Collocation Washington, DC MSA



NON-29-00 15:47 From: BELLSOUTH

٠.

03/09/00 15:38

2024534198

Advanced Services Equipment Should Not Be Unbundled Anywhere

- Advances services equipment is not a carryover from a public utility era; it is a risky investment made by Bell Atlantic in a competitive market with absolutely no assurance that those investments will be successful or profitable.
- The Commission has already determined that the market for advanced services is a competitive one. "[C]onsumers currently can obtain highspeed internet access from a wide array of providers using various technologies: cable operators, wireline telephone companies, providers of wireless telecommunications service, and a satellite communications firm." AT&T Corp. v. City of Portland, 9th Circuit Case No. CV 99-65 PA, FCC Brief.
- Bell Atlantic does not have a headstart over competing carriers with respect to advanced services technology.
- Bell Atlantic and competing carriers are subject to advanced services competition from alternative media, such as cable moderns and wireless.
- Imposing an unbundling obligation on advanced services equipment would discourage investment in that equipment.

AGREEMENT BETWEEN BELLSOUTH TELECOMMUNICATIONS INC. AND ICG TELCOM GROUP, INC. der als

TABLE OF CONTENTS

麗日

General Terms and Conditions Part A

- 1. Purpose
- 2. Term of the Agreement
- 3. Ordering Procedures
- 4. Parity
- 5. White Pages Listings
- 6. Bona Fide Request/New Business Request Process for Further Unbundling
- 7. Liability and Indemnification
- 8. Intellectual Property Rights and Indemnification
- 9. Treatment of Proprietary and Confidential Information
- 10. Assignments
- 11. Resolution of Disputes
- 12. Taxes
- 13. Force Majeure
- 14. Modification of Agreement
- 15. Waivers
- 16. Governing Law
- 17. Arm's Length Negotiations
- 18. Notices
- 19. Rule of Construction
- 20. Headings of No Force or Effect
- 21. Multiple Counterparts
- 22. Entire Agreement

Part B - Definitions

- Attachment 1 Resale
- Attachment 2 Network Elements and Other Services
- Attachment 3 Network Interconnection
- Attachment 4 Physical Collocation
- Attachment 5 Access to Numbers and Number Portability
- Attachment 6 Ordering and Provisioning
- Attachment 7 Billing and Billing Accuracy Certification
- Attachment 8 Rights-of-Way, Conduits and Pole Attachments
- Attachment 9 Performance Measurements

AGREEMENT

THIS AGREEMENT is made by and between BellSouth Telecommunications, Inc., ("BellSouth"), a Georgia corporation, and ICG Telecom Group, Inc. ("ICG"), a Colorado corporation, and shall be deemed effective as of the date that the Florida Public Service Commission ("FLPSC") approves this Agreement. This agreement may refer to either BellSouth or ICG or both as a "Party" or "Parties. "

WITNESSETH

WHEREAS, BellSouth is a local exchange telecommunications company authorized to provide telecommunications services in the states of Alabama, Florida, Georgia, Kentucky, Louisiana, Mississippi, North Carolina, South Carolina, and Tennessee; and

WHEREAS, ICG is an alternative local exchange telecommunications company ("ALEC") authorized to provide telecommunications services in the state of Florida; and

WHEREAS, the Parties wish to interconnect their facilities, purchase unbundled elements, and exchange traffic specifically for the purposes of fulfilling their obligations pursuant to sections 251 and 252 of the Telecommunications Act of 1996.

NOW THEREFORE, in consideration of the mutual agreements contained herein, BellSouth and ICG agree as follows:

1. Purpose

.

The Parties agree that the rates, terms and conditions contained within this Agreement, including all Attachments, comply and conform with each Parties' obligations under sections 251 and 252 of the Act. The access and interconnection obligations contained herein enable ICG to provide competing telephone exchange service to residential and business subscribers within the territory of BellSouth. The Parties agree that ICG will not be considered to have offered interconnection in any state within BellSouth's region until such time as it has ordered interconnection facilities for the purposes of providing business and/or residential local exchange service to customers

2. Term of the Agreement

2.1 The term of this Agreement shall be two years, beginning on the date that the Florida Public Service Commission approves this Agreement.

ş

- 2.2 The Parties agree that by no later than one hundred and eighty (180) days prior to the expiration of this Agreement, they shall commence negotiations with regard to the terms, conditions and prices of local interconnection to be effective beginning on the expiration date of this Agreement ("Subsequent Agreement"). The Parties further agree that any such Subsequent Agreement shall be for a term of no less than six (6) months unless the Parties agree otherwise.
- 2.3 If, within one hundred and thirty-five (135) days of commencing the negotiation referred to in Section 2.2, above, the Parties are unable to satisfactorily negotiate new local interconnection terms, conditions and prices, either Party may petition the Commission to establish appropriate local interconnection arrangements pursuant to 47 USC 252. The Parties agree that, in such event, they shall encourage the Commission to issue its order regarding the appropriate local interconnection arrangements no later than the expiration date of this Agreement. The Parties further agree that in the event the Commission does not issue its order prior to the expiration date of this Agreement, or if the Parties continue beyond the expiration date of this Agreement to negotiate the local interconnection arrangements without Commission intervention, the terms, conditions and prices ultimately ordered by the Commission, or negotiated by the Parties, will be effective retroactive to the day following the expiration date of this Agreement. Until the Subsequent Agreement becomes effective, the Parties shall continue to exchange traffic pursuant to the terms and conditions of this Agreement.

3. Ordering Procedures

3.1 Detailed procedures for ordering and provisioning BellSouth services are set forth in BellSouth's Local Interconnection and Facility Based Ordering Guide and Resale Ordering Guide, as appropriate.

4. Parity

The services and service provisioning that BellSouth provides ICG for resale will be at least equal in quality to that provided to BellSouth, or any BellSouth subsidiary, affiliate or end user. In connection with resale, BellSouth will provide ICG with pre-ordering, ordering, maintenance and trouble reporting, and daily usage data functionality that will enable ICG to provide equivalent levels of customer service to their local exchange customers as BellSouth provides to its own end users. BellSouth shall also provide ICG with unbundled network elements, and access to those elements, that is at least equal in quality to that which BellSouth provides BellSouth, or any BellSouth subsidiary, affiliate or other ALEC. BellSouth

will provide number portability to ICG and their customers with minimum impairment of functionality, quality, reliability and convenience.

5. White Pages Listings

BellSouth shall provide ICG and their customers access to white pages directory listings under the following terms:

- 5.1 <u>Listings</u>. BellSouth or its agent will include ICG residential and business customer listings in the appropriate White Pages (residential and business) or alphabetical directories. Directory listings will make no distinction between ICG and BellSouth subscribers.
- 5.2 <u>Rates</u>. Subscriber primary listing information in the White Pages shall be provided at no recurring charge to ICG or its subscribers provided that ICG provides subscriber listing information to BellSouth at no charge.
- 5.3 <u>Procedures for Submitting ICG Subscriber Information</u>. BellSouth will provide to ICG a magnetic tape or computer disk containing the proper format for submitting subscriber listings. ICG will be required to provide BellSouth with directory listings and daily updates to those listings, including new, changed, and deleted listings, in an industry-accepted format. These procedures are detailed in the OLEC-to-BellSouth Ordering Guidelines (Facilities Based).
- 5.4 <u>Unlisted Subscribers</u>. ICG will be required to provide to BellSouth the names, addresses and telephone numbers of all ICG customers that wish to be omitted from directories.
- 5.5 Inclusion of ICG Customers in Directory Assistance Database. BellSouth will include and maintain ICG subscriber listings in BellSouth's directory assistance databases at no charge. BellSouth and ICG will formulate appropriate procedures regarding lead time, timeliness, format and content of listing information.
- 5.6 <u>Listing Information Confidentiality</u>. BellSouth will accord ICG's directory listing information the same level of confidentiality that BellSouth accords its own directory listing information, and BellSouth shall limit access to ICG's customer proprietary confidential directory information to those BellSouth employees who are involved in the preparation of listings.
- 5.7 <u>Optional Listings</u>. Additional listings and optional listings will be offered by BellSouth at tariffed rates as set forth in the General Subscriber Services Tariff.

5.8 <u>Delivery</u>. BellSouth or its agent shall deliver White Pages directories to ICG subscribers at no charge.

6. Bona Fide Request/New Business Request Process for Further Unbundling

If ICG is a facilities based provider or a facilities based and resale provider, this section shall apply. BellSouth shall, upon request of ICG, provide to ICG access to its network elements at any technically feasible point for the provision of ICG's telecommunications service where such access is necessary and failure to provide access would impair the ability of ICG to provide services that it seeks to offer. Any request by ICG for access to a network element, interconnection option, or for the provisioning of any service or product that is not already available shall be treated as a BFR/NBR, and shall be submitted to BellSouth pursuant to the BFR/NBR process set forth following.

6.1 A BFR/NBR shall be submitted in writing to ICG's Account Manager by ICG and shall specifically identify the requested service date, technical requirements, space requirements and/or such specifications that clearly define the request such that BellSouth has sufficient information to analyze and prepare a response. Such a request also shall include ICG's designation of the request as being (i) pursuant to the Telecommunications Act of 1996 or (ii) pursuant to the needs of the business.

7. Liability and Indemnification

- 7.1 <u>BellSouth Liability</u>. BellSouth shall take financial responsibility for its own actions in causing, or its lack of action in preventing, unbillable or uncollectible ICG revenues.
- 7.2 <u>Liability for Acts or Omissions of Third Parties</u>. Neither BellSouth nor ICG shall be liable for any act or omission of another telecommunications company providing a portion of the services provided under this Agreement.
- 7.3 Limitation of Liability.
- 7.3.1 Each Party's liability to the other for any loss, cost, claim, injury or liability or expense, including reasonable attorney's fees relating to or arising out of any negligent act or omission in its performance of this Agreement

de distante

whether in contract or in tort, shall be limited to a credit for the actual cost of the services or functions not performed or improperly performed.

- Limitations in Tariffs. A Party may, in its sole discretion, provide in its 7.3.2 tariffs and contracts with its Customer and third parties that relate to any service, product or function provided or contemplated under this Agreement, that to the maximum extent permitted by Applicable Law, such Party shall not be liable to Customer or third for (I) any Loss relating to or arising out of this Agreement, whether in contract, tort or otherwise, that exceeds the amount such party would have charged that applicable person for the service, product or function that gave rise to such Loss and (ii) Consequential Damages. To the extent that a Party elects not to place in its tariffs or contracts such limitations of liability, and the other Party incurs a Loss as a result thereof, such Party shall indemnify and reimburse the other Party for that portion of the Loss that would have been limited had the first Party included in its tariffs and contracts the limitations of liability that such other Party included in its own tariffs at the time of such Loss.
- 7.3.3 Neither BellSouth nor ICG shall be liable for damages to the other's terminal location, POI or other company's customers' premises resulting from the furnishing of a service, including, but not limited to, the installation and removal of equipment or associated wiring, except to the extent caused by a company's negligence or willful misconduct or by a company's failure to properly ground a local loop after disconnection.
- 7.3.4 Under no circumstance shall a Party be responsible or liable for indirect, incidental, or consequential damages, including, but not limited to, economic loss or lost business or profits, damages arising from the use or performance of equipment or software, or the loss of use of software or equipment, or accessories attached thereto, delay, error, or loss of data. In connection with this limitation of liability, each Party recognizes that the other Party may, from time to time, provide advice, make recommendations, or supply other analyses related to the Services, or facilities described in this Agreement, and, while each Party shall use diligent efforts in this regard, the Parties acknowledge and agree that this limitation of liability shall apply to provision of such advice, recommendations, and analyses.
- 7.4 <u>Indemnification for Certain Claims</u>. BellSouth and ICG providing services, their affiliates and their parent company, shall be indemnified, defended and held harmless by each other against any claim, loss or damage arising from the receiving company's use of the services provided under this Agreement pertaining to (1) claims for libel, slander, invasion of

privacy or copyright infringement arising from the content of the receiving company's own communications, or (2) any claim, loss or damage claimed by the other company's customer arising from one company's use or reliance on the other company's services, actions, duties, or obligations arising out of this Agreement.

- 7.5 <u>No liability for Certain Inaccurate Data</u>. Neither BellSouth nor ICG assumes any liability for the accuracy of data provided by one Party to the other and each Party agrees to indemnify and hold harmless the other for any claim, action, cause of action, damage, or injury that might result from the supply of inaccurate data in conjunction with the provision of any service provided pursuant to this Agreement.
- 7.6 Disclaimer. EXCEPT AS SPECIFICALLY PROVIDED TO THE CONTRARY IN THIS AGREEMENT, NEITHER PARTY MAKES ANY REPRESENTATIONS OR WARRANTIES TO THE OTHER PARTY CONCERNING THE SPECIFIC QUALITY OF ANY SERVICES, OR FACILITIES PROVIDED UNDER THIS AGREEMENT. THE PARTIES DISCLAIM, WITHOUT LIMITATION, ANY WARRANTY OR GUARANTEE OF MERCHANTABILITY OR FITNESS FOR A PARTICULAR PURPOSE, ARISING FROM COURSE OF PERFORMANCE, COURSE OF DEALING, OR FROM USAGES OF TRADE.

8. Intellectual Property Rights and Indemnification

- 8.1 <u>No License</u>. No patent, copyright, trademark or other proprietary right is licensed, granted or otherwise transferred by this Agreement. ICG is strictly prohibited from any use, including but not limited to in sales, in marketing or advertising of telecommunications services, of any BellSouth name, service mark or trademark.
- 8.2 <u>Ownership of Intellectual Property</u>. Any intellectual property which originates from or is developed by a Party shall remain in the exclusive ownership of that Party. Except for a limited license to use patents or copyrights to the extent necessary for the Parties to use any facilities or equipment (including software) or to receive any service solely as provided under this Agreement, no license in patent, copyright, trademark or trade secret, or other proprietary or intellectual property right now or hereafter owned, controlled or licensable by a Party, is granted to the other Party or shall be implied or arise by estoppel. It is the responsibility of each Party to ensure at no additional cost to the other Party that it has obtained any necessary licenses in relation to intellectual property of third Parties used in its network that may be required to enable the other Party

to use any facilities or equipment (including software), to receive any service, or to perform its respective obligations under this Agreement.

- 8.3 Indemnification. The Party providing a service pursuant to this Agreement will defend the Party receiving such service or data provided as a result of such service against claims of infringement arising solely from the use by the receiving Party of such service and will indemnify the receiving Party for any damages awarded based solely on such claims in accordance with Section 7 of this Agreement.
- 8.4 <u>Claim of Infringement</u>. In the event that use of any facilities or equipment (including software), becomes, or in reasonable judgment of the Party who owns the affected network is likely to become, the subject of a claim, action, suit, or proceeding based on intellectual property infringement, then said Party shall promptly and at its sole expense, but subject to the limitations of liability set forth below:
- 8.4.1 modify or replace the applicable facilities or equipment (including software) while maintaining form and function, or
- 8.4.2 obtain a license sufficient to allow such use to continue.
- 8.4.3 In the event 8.4.1 or 8.4.2 are commercially unreasonable, then said Party may, terminate, upon reasonable notice, this contract with respect to use of, or services provided through use of, the affected facilities or equipment (including software), but solely to the extent required to avoid the infringement claim.
- 8.5 <u>Exception to Obligations</u>. Neither Party's obligations under this Section shall apply to the extent the infringement is caused by: (i) modification of the facilities or equipment (including software) by the indemnitee; (ii) use by the indemnitee of the facilities or equipment (including software) in combination with equipment or facilities (including software) not provided or authorized by the indemnitor provided the facilities or equipment (including software) would not be infringing if used alone; (iii) conformance to specifications of the indemnitee which would necessarily result in infringement; or (iv) continued use by the indemnitee of the affected facilities or equipment (including software) after being placed on notice to discontinue use as set forth herein.
- 8.6 <u>Exclusive Remedy</u>. The foregoing shall constitute the Parties' sole and exclusive remedies and obligations with respect to a third party claim of intellectual property infringement arising out of the conduct of business under this agreement.

9. Treatment of Proprietary and Confidential Information

- 9.1 Confidential Information. It may be necessary for BellSouth and ICG to provide each other with certain confidential information, including trade secret information, including but not limited to, technical and business plans, technical information, proposals, specifications, drawings, procedures, customer account data, call detail records and like information (hereinafter collectively referred to as "Information"). All Information shall be in writing or other tangible form and clearly marked with a confidential, private or proprietary legend and that the Information will be returned to the owner within a reasonable time. The Information shall not be copied or reproduced in any form. BellSouth and ICG shall receive such Information and not disclose such Information. BellSouth and ICG shall protect the Information received from distribution, disclosure or dissemination to anyone except employees of BellSouth and ICG with a need to know such Information and which employees agree to be bound by the terms of this Section. BellSouth and ICG will use the same standard of care to protect Information received as they would use to protect their own confidential and proprietary Information.
- 9.2 Exception to Obligation. Notwithstanding the foregoing, there will be no obligation on BellSouth or ICG to protect any portion of the Information that is: (1) made publicly available by the owner of the Information or lawfully disclosed by a Party other than BellSouth or ICG; (2) lawfully obtained from any source other than the owner of the Information; or (3) previously known to the receiving Party without an obligation to keep it confidential.

10. Assignments

Any assignment by either Party to any non-affiliated entity of any right, obligation or duty, or of any other interest hereunder, in whole or in part, without the prior written consent of the other Party shall be void. A Party may assign this Agreement or any right, obligation, duty or other interest hereunder to an Affiliate company of the Party without the consent of the other Party. All obligations and duties of any Party under this Agreement shall be binding on all successors in interest and assigns of such Party. No assignment of delegation hereof shall relieve the assigner of its obligations under this Agreement in the event that the assignee fails to perform such obligations.

11. Resolution of Disputes

Except as otherwise stated in this Agreement, the Parties agree that if any dispute arises as to the interpretation of any provision of this Agreement or as to the proper implementation of this Agreement, the Parties will petition the Commission for a resolution of the dispute. However, each Party reserves any rights it may have to seek judicial review of any ruling made by the Commission concerning this Agreement.

12. Taxes

- 12.1 <u>Definition</u>. For purposes of this Section12, the terms "taxes" and "fees" shall include but not limited to federal, state or local sales, use, excise, gross receipts or other taxes or tax-like fees of whatever nature and however designated (including tariff surcharges and any fees, charges or other payments, contractual or otherwise, for the use of public streets or rights of way, whether designated as franchise fees or otherwise) imposed, or sought to be imposed, on or with respect to the services furnished hereunder or measured by the charges or payments therefore, excluding any taxes levied on income.
- 12.2 Taxes and Fees Imposed Directly On Either Seller or Purchaser.
- 12.2.1 Taxes and fees imposed on the providing Party, which are not permitted or required to be passed on by the providing Party to its customer, shall be borne and paid by the providing Party.
- 12.2.2 Taxes and fees imposed on the purchasing Party, which are not required to be collected and/or remitted by the providing Party, shall be borne and paid by the purchasing Party.
- 12.3 <u>Taxes and Fees Imposed on Purchaser But Collected And Remitted By</u> Seller.
- 12.3.1 Taxes and fees imposed on the purchasing Party shall be borne by the purchasing Party, even if the obligation to collect and/or remit such taxes or fees is placed on the providing Party.
- 12.3.2 To the extent permitted by applicable law, any such taxes and/or fees shall be shown as separate items on applicable billing documents between the Parties. Notwithstanding the foregoing, the purchasing Party remain liable for any such taxes and fees regardless of whether they are actually billed by the providing Party at the time that the respective service is billed.

- 12.3.3 If the purchasing Party determines that in its opinion any such taxes or fees are not payable, the providing Party shall not bill such taxes or fees to the purchasing Party if the purchasing Party provides written certification, reasonably satisfactory to the providing Party, stating that it is exempt or otherwise not subject to the tax or fee, setting forth the basis therefor, and satisfying any other requirements under applicable law. If any authority seeks to collect any such tax or fee that the purchasing Party has determined and certified not to be payable, or any such tax or fee that was not billed by the providing Party, the purchasing Party may contest the same in good faith, at its own expense. In any such contest, the purchasing Party shall promptly furnish the providing Party with copies of all filings in any proceeding, protest, or legal challenge, all rulings issued in connection therewith, and all correspondence between the purchasing Party and the taxing authority.
- 12.3.4 In the event that all or any portion of an amount sought to be collected must be paid in order to contest the imposition of any such tax or fee, or to avoid the existence of a lien on the assets of the providing Party during the pendency of such contest, the purchasing Party shall be responsible for such payment and shall be entitled to the benefit of any refund or recovery.
- 12.3.5 If it is ultimately determined that any additional amount of such a tax or fee is due to the imposing authority, the purchasing Party shall pay such additional amount, including any interest and penalties thereon.
- 12.3.6 Notwithstanding any provision to the contrary, the purchasing Party shall protect, indemnify and hold harmless (and defend at the purchasing Party's expense) the providing Party from and against any such tax or fee, interest or penalties thereon, or other charges or payable expenses (including reasonable attorney fees) with respect thereto, which are incurred by the providing Party in connection with any claim for or contest of any such tax or fee.
- 12.3.7 Each Party shall notify the other Party in writing of any assessment, proposed assessment or other claim for any additional amount of such a tax or fee by a taxing authority; such notice to be provided, if possible, at least ten (10) days prior to the date by which a response, protest or other appeal must be filed, but in no event later than thirty (30) days after receipt of such assessment, proposed assessment or claim.
- 12.4 Taxes and Fees Imposed on Seller But Passed On To Purchaser.

- 12.4.1 Taxes and fees imposed on the providing Party, which are permitted or required to be passed on by the providing Party to its customer, shall be borne by the purchasing Party.
- 12.4.2 To the extent permitted by applicable law, any such taxes and/or fees shall be shown as separate items on applicable billing documents between the Parties. Notwithstanding the foregoing, the purchasing Party shall remain liable for any such taxes and fees regardless of whether they are actually billed by the providing Party at the time that the respective service is billed.
- 12.4.3 If the purchasing Party disagrees with the providing Party's determination as to the application or basis for any such tax or fee, the Parties shall consult with respect to the imposition and billing of such tax or fee, the Parties shall consult with respect to the imposition and billing of such tax or fee. Notwithstanding the foregoing, the providing Party shall retain ultimate responsibility for determining whether and to what extent any such taxes or fees are applicable, and the purchasing Party shall abide by such determination and pay such taxes or fees to the providing Party. The providing Party shall further retain ultimate responsibility for determining whether and how to contest the imposition of such taxes and fees; provided, however, that any such contest undertaken at the request of the purchasing Party shall be at the purchasing Party's expense.
- 12.4.4 In the event that all or any portion of an amount sought to be collected must be paid in order to contest the imposition of any such tax or fee, or to avoid the existence of a lien on the assets of the providing Party during the pendency of such contest, the purchasing Party shall be responsible for such payment and shall be entitled to the benefit of any refund or recovery.
- 12.4.5 If it is ultimately determined that any additional amount of such a tax or fee is due to the imposing authority, the purchasing Party shall pay such additional amount, including any interest and penalties thereon.
- 12.4.6 Notwithstanding any provision to the contrary, the purchasing Party shall protect indemnify and hold harmless (and defend at the purchasing Party's expense) the providing Party from and against any such tax or fee, interest or penalties thereon, or other reasonable charges or payable expenses (including reasonable attorney fees) with respect thereto, which are incurred by the providing Party in connection with any claim for or contest of any such tax or fee.

- 12.4.7 Each Party shall notify the other Party in writing of any assessment, proposed assessment or other claim for any additional amount of such a tax or fee by a taxing authority; such notice to be provided, if possible, at least ten (10) days prior to the date by which a response, protest or other appeal must be filed, but in no event later than thirty (30) days after receipt of such assessment, proposed assessment or claim.
- 12.5 <u>Mutual Cooperation</u>. In any contest of a tax or fee by one Party, the other Party shall cooperate fully by providing records, testimony and such additional information or assistance as may reasonably be necessary to pursue the contest. Further, the other Party shall be reimbursed for any reasonable and necessary out-of-pocket copying and travel expenses incurred in assisting in such contest.

13. Force Majeure

In the event performance of this Agreement, or any obligation hereunder, is either directly or indirectly prevented, restricted, or interfered with by reason of fire, flood, earthquake or like acts of God, wars, revolution, civil commotion, explosion, acts of public enemy, embargo, acts of the government in its sovereign capacity, labor difficulties, including without limitation, strikes, slowdowns, picketing, or boycotts, unavailability of equipment from vendor, changes requested by Customer, or any other circumstances beyond the reasonable control and without the fault or negligence of the Party affected, the Party affected, upon giving prompt notice to the other Party, shall be excused from such performance on a day-to-day basis to the extent of such prevention, restriction, or interference (and the other Party shall likewise be excused from performance of its obligations on a day-to-day basis until the delay, restriction or interference has ceased); provided however, that the Party so affected shall use diligent efforts to avoid or remove such causes of non-performance and both Parties shall proceed whenever such causes are removed or cease.

14. Modification of Agreement

14.1 BellSouth shall make available, pursuant to 47 USC § 252 and the FCC rules and regulations regarding such availability, to ICG any interconnection, service, or network element provided under any other agreement filed and approved pursuant to 47 USC § 252. The Parties shall adopt all rates, terms and conditions concerning such other interconnection, service or network element and any other rates, terms and conditions that are interrelated or were negotiated in exchange for or in conjunction with the interconnection, service or network element being

adopted. The adopted interconnection, service, or network element and agreement shall apply to the same states as such other agreement and for the identical term of such other agreement.

- 14.2 If either Party changes its name or makes changes to its company structure or identity due to a merger, acquisition, transfer or any other reason, it is the responsibility of the Party to notify the other Party of said change and request that an amendment to this Agreement, if necessary, be executed to reflect said change.
- 14.3 No modification, amendment, supplement to, or waiver of the Agreement or any of its provisions shall be effective and binding upon the Parties unless it is made in writing and duly signed by the Parties.
- **14.4** Execution of this Agreement by either Party does not confirm or infer that the executing Party agrees with any decision(s) issued pursuant to the Telecommunications Act of 1996 and the consequences of those decisions on specific language in this Agreement. Neither Party waives its rights to appeal or otherwise challenge any such decision(s) and each Party reserves all of its rights to pursue any and all legal and/or equitable remedies, including appeals of any such decision(s).
- 14.5 In the event that any final legislative, regulatory, judicial or other legal action materially affects any material terms of this Agreement, or the ability of ICG or BellSouth to perform any material terms of this Agreement, ICG or BellSouth may, on thirty (30) days' written notice require that such terms be renegotiated, and the Parties shall renegotiate in good faith such mutually acceptable new terms as may be required. In the event that such new terms are not renegotiated within ninety (90) days after such notice, the Dispute shall be referred to the Dispute Resolution procedure set forth in Section 11.
- 14.6 If any provision of this Agreement, or the application of such provision to either Party or circumstance, shall be held invalid, the remainder of the Agreement, or the application of any such provision to the Parties or circumstances other than those to which it is held invalid, shall not be effective thereby, provided that the Parties shall attempt to reformulate such invalid provision to give effect to such portions thereof as may be valid without defeating the intent of such provision.

15. Waivers

A failure or delay of either Party to enforce any of the provisions hereof, to exercise any option which is herein provided, or to require performance of

any of the provisions hereof shall in no way be construed to be a waiver of such provisions or options, and each Party, notwithstanding such failure, shall have the right thereafter to insist upon the specific performance of any and all of the provisions of this Agreement.

16. Governing Law

This Agreement shall be governed by, and construed and enforced in accordance with, the laws of the State of Georgia, without regard to its conflict of laws principles.

17. Arm's Length Negotiations

This Agreement was executed after arm's length negotiations between the undersigned Parties and reflects the conclusion of the undersigned that this Agreement is in the best interests of all Parties.

18. Notices

18.1 Every notice, consent, approval, or other communications required or contemplated by this Agreement shall be in writing and shall be delivered in person or given by postage prepaid mail, address to:

BellSouth Telecommunications, Inc.

CLEC Account Team 9th Floor 600 North 19th Street Birmingham, Alabama 35203

and

General Attorney - COU Suite 4300 675 W. Peachtree St. Atlanta, GA 30375

ICG Telecom Group, Inc

Executive Vice President Government & External Affairs ICG Communications, Inc. 161 Inverness Drive West Englewood, Colorado 80112

General Terms and Conditions - Part A Page 15

With a copy to:

General Counsel ICG Communications, Inc. 161 Inverness Drive West Englewood, Colorado 80112

or at such other address as the intended recipient previously shall have designated by written notice to the other Party.

18.2 Where specifically required, notices shall be by certified or registered mail. Unless otherwise provided in this Agreement, notice by mail shall be effective on the date it is officially recorded as delivered by return receipt or equivalent, and in the absence of such record of delivery, it shall be presumed to have been delivered the fifth day, or next business day after the fifth day, after it was deposited in the mails.

19. Rule of Construction

No rule of construction requiring interpretation against the drafting Party hereof shall apply in the interpretation of this Agreement.

20. Headings of No Force or Effect

The headings of Articles and Sections of this Agreement are for convenience of reference only, and shall in no way define, modify or restrict the meaning or interpretation of the terms or provisions of this Agreement.

21. Multiple Counterparts

This Agreement may be executed multiple counterparts, each of which shall be deemed an original, but all of which shall together constitute but one and the same document.

22. Entire Agreement

This Agreement and its Attachments, incorporated herein by this reference, sets forth the entire understanding and supersedes prior agreements between the Parties relating to the subject matter contained herein and merges all prior discussions between them, and neither Party shall be bound by any definition, condition, provision, representation, warranty, covenant or promise other than as expressly stated in this Agreement or as is contemporaneously or subsequently set forth in writing and executed by a duly authorized officer or representative of the Party to be bound thereby.

IN WITNESS WHEREOF, the Parties have executed this Agreement the day and year above first written.

BellSouth Telecommunications, Inc.

ICG Telecom Group, Inc.

Signature

Title

Title

Signature

Date

Date

Definitions

Affiliate is defined as a person that (directly or indirectly) owns or controls, is owned or controlled by, or is under common ownership or control with, another person. For purposes of this paragraph, the term "own" means to own an equity interest (or equivalent thereof) of more than 10 percent.

Centralized Message Distribution System is the BellCore administered national system, based in Kansas City, Missouri, used to exchange Exchange Message Record (EMR) formatted data among host companies.

Commission is defined as the appropriate regulatory agency in Florida.

Daily Usage File is the compilation of messages or copies of messages in standard Exchange Message Record (EMR) format exchanged from BellSouth to an OLEC.

Exchange Message Record is the nationally administered standard format for the exchange of data among Exchange Carriers within the telecommunications industry.

Intercompany Settlements (ICS) is the revenue associated with charges billed by a company other than the company in whose service area such charges were incurred. ICS on a national level includes third number and credit card calls and is administered by BellCore's Credit Card and Third Number Settlement System (CATS). Included is traffic that originates in one Regional Bell Operating Company's (RBOC) territory and bills in another RBOC's territory.

Intermediary function is defined as the delivery of local traffic from a local exchange carrier other than BellSouth; an ALEC other than ICG; another telecommunications company such as a wireless telecommunications provider through the network of BellSouth or ICG to an end user of BellSouth or ICG.

Local Interconnection is defined as 1) the delivery of local traffic to be terminated on each Party's local network so that end users of either Party have the ability to reach end users of the other Party without the use of any access code or substantial delay in the processing of the call; 2) the LEC unbundled network features, functions, and capabilities set forth in this Agreement; and 3) Service Provider Number Portability sometimes referred to as temporary telephone number portability to be implemented pursuant to the terms of this Agreement.

Local Traffic is defined as any telephone call that originates in one exchange and terminates in either the same exchange, or a corresponding Extended Area Service ("EAS") exchange. The terms Exchange, and EAS exchanges are defined and specified in Section A3. of BellSouth's General Subscriber Service Tariff.

Message Distribution is routing determination and subsequent delivery of message data from one company to another. Also included is the interface function with CMDS, where appropriate.

Multiple Exchange Carrier Access Billing ("MECAB") means the document prepared by the Billing Committee of the Ordering and Billing Forum ("OBF:), which functions under the auspices of the Carrier Liaison Committee of the Alliance for Telecommunications Industry Solutions ("ATIS") and by Bellcore as Special Report SR-BDS-000983, Containing the recommended guidelines for the billing of Exchange Service access provided by two or more LECs and/or ALECs or by one LEC in two or more states within a single LATA.

Non-Intercompany Settlement System (NICS) is the BellCore system that calculates non-intercompany settlements amounts due from one company to another within the same RBOC region. It includes credit card, third number and collect messages.

Percent of Interstate Usage (PIU) is defined as a factor to be applied to terminating access services minutes of use to obtain those minutes that should be rated as interstate access services minutes of use. The numerator includes all interstate "non-intermediary" minutes of use, including interstate minutes of use that are forwarded due to service provider number portability less any interstate minutes of use for Terminating Party Pays services, such as 800 Services. The denominator includes all "non-intermediary", local, interstate, intrastate, toll and access minutes of use adjusted for service provider number portability less all minutes attributable to terminating Party pays services.

Percent Local Usage (PLU) is defined as a factor to be applied to intrastate terminating minutes of use. The numerator shall include all "non-intermediary" local minutes of use adjusted for those minutes of use that only apply local due to Service Provider Number Portability. The denominator is the total intrastate minutes of use including local, intrastate toll, and access, adjusted for Service Provider Number Portability less intrastate terminating Party pays minutes of use.

Revenue Accounting Office (RAO) Status Company is a local exchange company/alternate local exchange company that has been assigned a unique RAO code. Message data exchanged among RAO status companies is grouped (i.e. packed) according to From/To/Bill RAO combinations.

Service Control Points ("SCPs") are defined as databases that store information and have the ability to manipulate data required to offer particular services.

Signal Transfer Points ("STPs") are signaling message switches that interconnect Signaling Links to route signaling messages between switches and databases. STPs enable the exchange of Signaling System 7 ("SS7") messages between switching

elements, database elements and STPs. STPs provide access to various BellSouth and third party network elements such as local switching and databases.

Signaling links are dedicated transmission paths carrying signaling messages between carrier switches and signaling networks. Signal Link Transport is a set of two or four dedicated 56 kbps transmission paths between ICG designated Signaling Points of Interconnection that provide a diverse transmission path and cross connect to a BellSouth Signal Transfer Point.

Telecommunications Act of 1996 ("Act") means Public Law 104-104 of the United States Congress effective February 8, 1996. The Act amended the Communications Act of 1934 (47 USC Section 1 et. seq.).

ŝ

Attachment 1 Page 1 Exhibit B

Attachment 1

-

) {

.

Resale

.

and the second se

TABLE OF CONTENTS

1.	Discount Rates
2.	Definition of Terms
3.	General Provisions
4.	Bellsouth's Provision of Services To ICG
5.	Maintenance of Services
6.	Establishment of Service
7.	Payment and Billing Arrangements11
8.	Discontinuance of Service
9.	Line Information Database (LIDB) 15
10.	RAO Hosting 15
11.	Optional Daily Usage File (ODUF) 15
12.	Enhanced Optional Daily Usage File (EODUF)15
13.	Calling Name Delivery (CNAM) Database Service16
Exhib	it A – Applicable Discounts/OSS Rates17
Exhib	it B – Resale Restrictions20
Exhib	it C – Line Information Database (LIDB) Storage Agreement
Exhibit D – CMDS/ROA Hosting	
Exhib	it E – Optional Daily Usage File ODUF)33
Exhib	it F – Enhanced Option Daily Usage File (EODUF)37
Exhib	it G – Calling Name Delivery (CNAM) Database Services40
Exhib	it H – ODUF/EODUF/CMDS RatesRate Table

ı

.

RESALE

1. Discount Rates

The rates pursuant by which ICG is to purchase services from BellSouth for resale shall be at a discount rate off of the retail rate for the telecommunications service. The discount rates shall be as set forth in Exhibit A, attached hereto and incorporated herein by this reference. Such discount shall reflect the costs avoided by BellSouth when selling a service for wholesale purposes.

2. Definition of Terms

- 2.1 CUSTOMER OF RECORD means the entity responsible for placing application for service; requesting additions, rearrangements, maintenance or discontinuance of service; payment in full of charges incurred such as non-recurring, monthly recurring, toll, directory assistance, etc.
- 2.2 DEPOSIT means assurance provided by a customer in the form of cash, surety bond or bank letter of credit to be held by BellSouth.
- 2.3 END USER means the ultimate user of the telecommunications services.
- 2.4 END USER CUSTOMER LOCATION means the physical location of the premises where an end user makes use of the telecommunications services.
- 2.5 NEW SERVICES means functions, features or capabilities that are not currently offered by BellSouth. This includes packaging of existing services or combining a new function, feature or capability with an existing service.
- 2.6 OTHER/COMPETITIVE LOCAL EXCHANGE COMPANY (OLEC/CLEC) means a telephone company certificated by the public service commissions of BellSouth's franchised area to provide local exchange service within BellSouth's franchised area.
- 2.7 RESALE means an activity wherein a certificated CLEC, such as ICG subscribes to the telecommunications services of BellSouth and then reoffers those telecommunications services to the public (with or without "adding value").
- 2.8 RESALE SERVICE AREA means the area, as defined in a public service commission approved certificate of operation, within which a CLEC, such as ICG, may offer resold local exchange telecommunications service.

ġ

3. General Provisions

- 3.1 ICG may resell the tariffed local exchange and toll telecommunications services of BellSouth contained in the General Subscriber Service Tariff and Private Line Service Tariff subject to the terms, and conditions specifically set forth herein.
 Notwithstanding the foregoing, the exclusions and limitations on services available for resale will be as set forth in Exhibit B, attached hereto and incorporated herein by this reference.
- 3.2 All of the negotiated rates, terms and conditions set forth in this Attachment pertain to the resale of BellSouth's retail telecommunications services and other services specified in this Attachment. BellSouth shall make available telecommunications services for resale at the rates set forth in Exhibit A to this Agreement and subject to the exclusions and limitations set forth in Exhibit B to this Agreement. BellSouth does not however waive its rights to appeal or otherwise challenge any decision regarding resale that resulted in the discount rates contained in Exhibit A or the exclusions and limitations contained in Exhibit B. BellSouth reserves the right to pursue any and all legal and/or equitable remedies, including appeals of any decisions. If such appeals or challenges result in changes in the discount rates or exclusions and limitations, the parties agree that appropriate modifications to this Agreement will be made promptly to make its terms consistent with the outcome of the appeal.
- 3.3 ICG may purchase resale services from BellSouth for their own use in operating their business. The resale discount will apply to those services under the following conditions:
- 3.3.1 ICG must resell services to other end users.
- 3.3.2 ICG must order services through resale interfaces, i.e., the Local Carrier Service Center (LCSC) and/or appropriate Resale Account Teams pursuant to Section 3 of the General Terms and Conditions.
- 3.3.3 ICG cannot be an alternative local exchange telecommunications company for the single purpose of selling to themselves.
- 3.4 The provision of services by BellSouth to ICG does not constitute a joint undertaking for the furnishing of any service.
- 3.5 ICG will be the customer of record for all services purchased from BellSouth. Except as specified herein, BellSouth will take orders from, bill and expect payment from ICG for all services.

- 3.6 ICG will be BellSouth's single point of contact for all services purchased pursuant to this Agreement. BellSouth shall have no contact with the end user except to the extent provided for herein.
- 3.7 BellSouth will continue to bill the end user for any services that the end user specifies it wishes to receive directly from BellSouth.
- 3.8 BellSouth maintains the right to serve directly any end user within the service area of ICG. BellSouth will continue to directly market its own telecommunications products and services and in doing so may establish independent relationships with end users of ICG.
- 3.9 Neither Party shall interfere with the right of any person or entity to obtain service directly from the other Party.
- 3.10 Current telephone numbers may normally be retained by the end user. However, telephone numbers are the property of BellSouth and are assigned to the service furnished. ICG has no property right to the telephone number or any other call number designation associated with services furnished by BellSouth, and no right to the continuance of service through any particular central office. BellSouth reserves the right to change such numbers, or the central office designation associated with such numbers, or both, whenever BellSouth deems it necessary to do so in the conduct of its business.
- 3.11 For the purpose of the resale of BellSouth's telecommunications services by ICG, BellSouth will provide ICG with an on line access to telephone numbers for reservation on a first come first serve basis. Such reservations of telephone numbers, on a pre-ordering basis shall be for a period of nine (9) days. ICG acknowledges that there may be instances where there is a shortage of telephone numbers in a particular Common Language Location Identifier Code (CLLIC) and in such instances BellSouth may request that ICG cancel its reservations of numbers. ICG shall comply with such request.
- 3.12 Further, upon ICG's request, and for the purpose of the resale of BellSouth's telecommunications services by ICG, BellSouth will reserve up to 100 telephone numbers per CLLIC, for ICG's sole use. Such telephone number reservations shall be valid for ninety (90) days from the reservation date. ICG acknowledges that there may be instances where there is a shortage of telephone numbers in a particular CLLIC and in such instances BellSouth shall use its best efforts to reserve for a ninety (90) day period a sufficient quantity of ICG's reasonable need in that particular CLLIC.
- 3.13 BellSouth may provide any service or facility for which a charge is not established herein, as long as it is offered on the same terms to ICG.

- 3.14 Service is furnished subject to the condition that it will not be used for any unlawful purpose.
- 3.15 Service will be discontinued if any law enforcement agency advises that the service being used is in violation of the law.
- 3.16 BellSouth can refuse service when it has grounds to believe that service will be used in violation of the law.
- 3.17 BellSouth accepts no responsibility to any person for any unlawful act committed by ICG or its end users as part of providing service to ICG for purposes of resale or otherwise.
- 3.18 BellSouth will cooperate fully with law enforcement agencies with subpoenas and court orders for assistance with BellSouth's end users. Law enforcement agency subpoenas and court orders regarding end users of ICG will be directed to ICG. BellSouth will bill ICG for implementing any requests by law enforcement agencies regarding ICG end users.
- 3.19 The characteristics and methods of operation of any circuits, facilities or equipment provided by any person or entity other than BellSouth shall not:
- 3.19.1 Interfere with or impair service over any facilities of BellSouth, its affiliates, or its connecting and concurring carriers involved in its service;
- 3.19.2 Cause damage to BellSouth's plant;
- 3.19.3 Impair the privacy of any communications; or
- 3.19.4 Create hazards to any BellSouth employees or the public.
- 3.20 ICG assumes the responsibility of notifying BellSouth regarding less than standard operations with respect to services provided by ICG.
- 3.21 Facilities and/or equipment utilized by BellSouth to provide service to ICG remain the property of BellSouth.
- 3.22 White page directory listings will be provided in accordance with regulations set forth in Section A6 of the General Subscriber Services Tariff and will be available for resale.
- 3.23 BellSouth provides electronic access to customer record information. Access is provided through the Local Exchange Navigation System (LENS) and the Telecommunications Access Gateway (TAG). Customer Record Information includes but is not limited to, customer specific information in CRIS and RSAG. In addition,

ICG shall provide to BellSouth access to customer record information including electronic access where available. Otherwise, ICG shall provide paper copies of customer record information within a reasonable period of time upon request by BellSouth. Customer Record Information is equivalent to but not limited to the type of customer specific information contained in CRIS and RSAG. The Parties agree not to view, copy, or otherwise obtain access to the customer record information of any customer without that customer's permission, and further agrees that ICG and BellSouth will obtain access to customer record information only in strict compliance with applicable laws, rules, or regulations of the State in which the service is provided.

- 3.24 All costs incurred by BellSouth to develop and implement operational interfaces shall be recovered from Resellers who utilize the services. Charges for use of Operational Support Systems (OSS) shall be as set forth in Exhibit A of this Attachment.
- 3.25 Where available to BellSouth's end users, BellSouth shall provide the following telecommunications services at a discount to allow for voice mail services:
 - Simplified Message Desk Interface Enhanced ("SMDI-E")
 - Simplified Message Desk Interface ("SMDI") Message Waiting Indicator ("MWI") stutter dial tone and message waiting light feature capabilities
 - Call Forward on Busy/Don't Answer ("CF-B/DA")
 - Call Forward on Busy ("CF/B")
 - Call Forward Don't Answer ("CF/DA")

Further, BellSouth messaging services set forth in BellSouth's Messaging Service Information Package shall be made available for resale without the wholesale discount.

- 3.26 BellSouth's Inside Wire Maintenance Service Plan may be made available for resale at rates, terms and conditions as set forth by BellSouth and without the wholesale discount.
- 3.27 All costs incurred by BellSouth for providing services requested by ICG that are not covered in the BellSouth tariffs shall be recovered from ICG if ICG utilizes those services.
- 3.28 Recovery of charges associated with implementing Number Portability through monthly charges assessed to end users has been authorized by the FCC. This end user line charge will be billed to Resellers of BellSouth's telecommunications services and will be as filed in FCC No. 1. This charge will not be discounted.

đ,

4. BellSouth's Provision of Services to ICG

- 4.1 ICG agrees that its resale of BellSouth services shall be as follows:
- 4.1.1 The resale of telecommunications services shall be limited to users and uses conforming to the class of service restrictions.
- 4.1.2 Hotel and Hospital PBX services are the only telecommunications services available for resale to Hotel/Motel and Hospital end users, respectively. Similarly, Access Line Service for Customer Provided Coin Telephones is the only local service available for resale to Independent Payphone Provider (IPP) customers. Shared Tenant Service customers can only be sold those local exchange access services available in BellSouth's A23 Shared Tenant Service Tariff in the states of Florida, Georgia, North Carolina and South Carolina, and in A27 in the states of Alabama, Kentucky, Louisiana, Mississippi and Tennessee.
- 4.1.3 BellSouth reserves the right to periodically audit services purchased by ICG to establish authenticity of use. Such audit shall not occur more than once in a calendar year. ICG shall make any and all records and data available to BellSouth or BellSouth's auditors on a reasonable basis. BellSouth shall bear the cost of said audit.
- 4.2 Resold services can only be used in the same manner as specified in BellSouth's Tariffs. Resold services are subject to the same terms and conditions as are specified for such services when furnished to an individual end user of BellSouth in the appropriate section of BellSouth's Tariffs. Specific tariff features (e.g. a usage allowance per month) shall not be aggregated across multiple resold services.
- 4.3 ICG may resell services only within the specific resale service area as defined in its certificate.
- 4.4 Telephone numbers transmitted via any resold service feature are intended solely for the use of the end user of the feature. Resale of this information is prohibited.

5. Maintenance of Services

- 5.1 ICG will adopt and adhere to the standards contained in the applicable CLEC Work Center Operational Understanding Agreement regarding maintenance and installation of service.
- 5.2 Services resold under BellSouth's Tariffs and facilities and equipment provided by BellSouth shall be maintained by BellSouth.

- 5.3 ICG or its end users may not rearrange, move, disconnect, remove or attempt to repair any facilities owned by BellSouth, other than by connection or disconnection to any interface means used, except with the written consent of BellSouth.
- 5.4 ICG accepts responsibility to notify BellSouth of situations that arise that may result in a service problem.
- 5.5 ICG will be BellSouth's single point of contact for all repair calls on behalf of ICG's end users. The parties agree to provide one another with toll-free contact numbers for such purposes.
- 5.6 ICG will contact the appropriate repair centers in accordance with procedures established by BellSouth.
- 5.7 For all repair requests, ICG accepts responsibility for adhering to BellSouth's prescreening guidelines prior to referring the trouble to BellSouth.
- 5.8 BellSouth will bill ICG for handling troubles that are found not to be in BellSouth's network pursuant to its standard time and material charges. The standard time and material charges will be no more than what BellSouth charges to its retail customers for the same services.
- 5.9 BellSouth reserves the right to contact ICG's end users, if deemed necessary, for maintenance purposes.

6. Establishment of Service

- 6.1 After receiving certification as a local exchange company from the appropriate regulatory agency, ICG will provide the appropriate BellSouth service center the necessary documentation to enable BellSouth to establish a master account for ICG's resold services. Such documentation shall include the Application for Master Account, proof of authority to provide telecommunications services, an Operating Company Number ("OCN") assigned by the National Exchange Carriers Association ("NECA") and a tax exemption certificate, if applicable. When necessary deposit requirements are met, BellSouth will begin taking orders for the resale of service.
- 6.2 Service orders will be in a standard format designated by BellSouth.
- 6.3 When notification is received from ICG that a current end user of BellSouth will subscribe to ICG's service, standard service order intervals for the appropriate class of service will apply.

- 6.4 BellSouth will not require end user confirmation prior to establishing service for ICG's end user customer. ICG must, however, be able to demonstrate end user authorization upon request.
- 6.5 ICG will be the single point of contact with BellSouth for all subsequent ordering activity resulting in additions or changes to resold services except that BellSouth will accept a request directly from the end user for conversion of the end user's service from ICG to BellSouth or will accept a request from another CLEC for conversion of the end user's service from ICG to the other LEC. BellSouth will notify ICG that such a request has been processed.
- 6.6 If BellSouth determines that an unauthorized change in local service to ICG has occurred, BellSouth will reestablish service with the appropriate local service provider and will assess ICG as the CLEC initiating the unauthorized change, the unauthorized change charge described in FCC Tariff No. 1, Section 13 or applicable state tariff. Appropriate nonrecurring charges, as set forth in Section A4 of the General Subscriber Service Tariff, will also be assessed to ICG. These charges can be adjusted if ICG provides satisfactory proof of authorization.
- 6.7 In order to safeguard its interest, BellSouth reserves the right to secure the account with a suitable form of security deposit, unless satisfactory credit has already been established.
- 6.7.1 Such security deposit shall take the form of an irrevocable Letter of Credit or other forms of security acceptable to BellSouth. Any such security deposit may be held during the continuance of the service as security for the payment of any and all amounts accruing for the service.
- 6.7.2 If a security deposit is required, such security deposit shall be made prior to the inauguration of service.
- 6.7.3 Such security deposit may not exceed two months' estimated billing.
- 6.7.4 The fact that a security deposit has been made in no way relieves ICG from complying with BellSouth's regulations as to advance payments and the prompt payment of bills on presentation nor does it constitute a waiver or modification of the regular practices of BellSouth providing for the discontinuance of service for nonpayment of any sums due BellSouth.
- 6.7.5 BellSouth reserves the right to increase the security deposit requirements when, in its sole judgment, circumstances so warrant and/or gross monthly billing has increased beyond the level initially used to determine the security deposit.

- 6.7.6 In the event that ICG defaults on its account, service to ICG will be terminated and any security deposits held will be applied to its account.
- 6.7.7 Interest on a security deposit shall accrue and be paid in accordance with the terms in the appropriate BellSouth tariff.

7. Payment And Billing Arrangements

- 7.1 Prior to submitting orders to BellSouth for local service, a master account must be established for ICG. ICG is required to provide the following before a master account is established: proof of PSC/PUC certification, the Application for Master Account, an Operating Company Number ("OCN") assigned by the National Exchange Carriers Association ("NECA") and a tax exemption certificate, if applicable.
- 7.2 BellSouth shall bill ICG on a current basis all applicable charges and credits.
- 7.3 Payment of all charges will be the responsibility of ICG. ICG shall make payment to BellSouth for all services billed. BellSouth is not responsible for payments not received by ICG from ICG's end user. BellSouth will not become involved in billing disputes that may arise between ICG and its end user. Payments made to BellSouth as payment on account will be credited to an accounts receivable master account and not to an end user's account.
- 7.4 BellSouth will render bills each month on established bill days for each of ICG's accounts.
- 7.5 BellSouth will bill ICG in advance charges for all services to be provided during the ensuing billing period except charges associated with service usage, which will be billed in arrears. Charges will be calculated on an individual end user account level, including, if applicable, any charge for usage or usage allowances. BellSouth will also bill ICG, and ICG will be responsible for and remit to BellSouth, all charges applicable to resold services including but not limited to 911 and E911 charges, telecommunications relay charges (TRS), and franchise fees.
- 7.6 The payment will be due by the next bill date (i.e., same date in the following month as the bill date) and is payable in immediately available funds. Payment is considered to have been made when received by BellSouth.
- 7.6.1 If the payment due date falls on a Sunday or on a Holiday which is observed on a Monday, the payment due date shall be the first non-Holiday day following such Sunday or Holiday. If the payment due date falls on a Saturday or on a Holiday which is observed on Tuesday, Wednesday, Thursday, or Friday, the payment due date shall be the last non-Holiday day preceding such Saturday or Holiday. If

payment is not received by the payment due date, a late payment penalty, as set forth in section 7.8 following, shall apply.

7.6.2 If ICG requests multiple billing media or additional copies of bills, BellSouth will provide these at an appropriate charge to ICG.

7.6.3 Billing Disputes

- 7.6.3.1 Each Party agrees to notify the other Party upon the discovery of a billing dispute. In the event of a billing dispute, the Parties will endeavor to resolve the dispute within sixty (60) calendar days of the Bill Date on which such disputed charges appear. Resolution of the dispute is expected to occur at the first level of management resulting in a recommendation for settlement of the dispute and closure of a specific billing period. If the issues are not resolved within the allotted time frame, the following resolution procedure will begin:
- 7.6.3.2 If the dispute is not resolved within sixty (60) days of the Bill Date, the dispute will be escalated to the second level of management for each of the respective Parties for resolution. If the dispute is not resolved within ninety (90) days of the Bill Date, the dispute will be escalated to the third level of management for each of the respective Parties for resolution.
- 7.6.3.3 If the dispute is not resolved within one hundred and twenty (120) days of the Bill Date, the dispute will be escalated to the fourth level of management for each of the respective Parties for resolution.
- 7.6.3.4 If a Party disputes a charge and does not pay such charge by the payment due date, such charges shall be subject to late payment charges as set forth in the Late Payment Charges provision of this Attachment. If a Party disputes charges and the dispute is resolved in favor of such Party, the other Party shall credit the bill of the disputing Party for the amount of the disputed charges along with any late payment charges assessed no later than the second Bill Date after the resolution of the dispute. Accordingly, if a Party disputes charges and the dispute is resolved in favor of the other Party shall pay the other Party the amount of the disputed charges and any associated late payment charges assessed no later than the second bill payment due date after the resolution of the dispute. BellSouth shall only assess interest on previously assessed late payment charges in a state where it has authority pursuant to its tariffs.
- 7.7 Upon proof of tax exempt certification from ICG, the total amount billed to ICG will not include any taxes due from the end user to reflect the tax exempt certification and

local tax laws. ICG will be solely responsible for the computation, tracking, reporting, and payment of taxes applicable to ICG's end user.

- 7.8 If any portion of the payment is received by BellSouth after the payment due date as set forth preceding, or if any portion of the payment is received by BellSouth in funds that are not immediately available to BellSouth, then a late payment penalty shall be due to BellSouth. The late payment penalty shall be the portion of the payment not received by the payment due date times a late factor and will be applied on a per bill basis. The late factor shall be as set forth in Section A2 of the General Subscriber Services Tariff and Section B2 of the Private Line Service Tariff. ICG will be charged a fee for all returned checks as set forth in Section to A2 of the General Subscriber Subscriber Services Tariff or in applicable state law.
- 7.9 Any switched access charges associated with interexchange carrier access to the resold local exchange lines will be billed by, and due to, BellSouth. No additional charges are to be assessed to ICG.
- 7.10 BellSouth will not perform billing and collection services for ICG as a result of the execution of this Agreement. All requests for billing services should be referred to the appropriate entity or operational group within BellSouth.
- 7.11 Pursuant to 47 CFR Section 51.617, BellSouth will bill ICG end user common line charges identical to the end user common line charges BellSouth bills its end users.
- 7.12 In general, BellSouth will not become involved in disputes between ICG and ICG's end user customers over resold services. If a dispute does arise that cannot be settled without the involvement of BellSouth, ICG shall contact the designated Service Center for resolution. BellSouth will make every effort to assist in the resolution of the dispute and will work with ICG to resolve the matter in as timely a manner as possible. ICG may be required to submit documentation to substantiate the claim.

8. Discontinuance of Service

- 8.1 The procedures for discontinuing service to an end user are as follows:
- 8.1.1 Where possible, BellSouth will deny service to ICG's end user on behalf of, and at the request of, ICG. Upon restoration of the end user's service, restoral charges will apply and will be the responsibility of ICG.
- 8.1.2 At the request of ICG, BellSouth will disconnect an ICG end user customer.
- 8.1.3 All requests by ICG for denial or disconnection of an end user for nonpayment must be in writing.

- 8.1.4 ICG will be made solely responsible for notifying the end user of the proposed disconnection of the service.
- 8.1.5 BellSouth will continue to process calls made to the Annoyance Call Center and will advise ICG when it is determined that annoyance calls are originated from one of their end user's locations. BellSouth shall be indemnified, defended and held harmless by ICG and/or the end user against any claim, loss or damage arising from providing this information to ICG. It is the responsibility of ICG to take the corrective action necessary with its end users who make annoying calls. Failure to do so will result in BellSouth's disconnecting the end user's service.
- 8.1.6 BellSouth may disconnect and reuse facilities when the facility is in a denied state and BellSouth has received an order to establish new service or transfer of service from an end user or an end user's CLEC at the same address served by the denied facility.
- 8.2 The procedures for discontinuing service to ICG are as follows:
- 8.2.1 BellSouth reserves the right to suspend or terminate service for nonpayment or in the event of prohibited, unlawful or improper use of the facilities or service, abuse of the facilities, or any other violation or noncompliance by ICG of the rules and regulations of BellSouth's Tariffs.
- 8.2.2 If payment of account is not received by the bill day in the month after the original bill day, BellSouth may provide written notice to ICG, that additional applications for service will be refused and that any pending orders for service will not be completed if payment is not received by the fifteenth day following the date of the notice. In addition BellSouth may, at the same time, give thirty days notice to the person designated by ICG to receive notices of noncompliance, and discontinue the provision of existing services to ICG at any time thereafter.
- 8.2.3 In the case of such discontinuance, all billed charges, as well as applicable termination charges, shall become due.
- 8.2.4 If BellSouth does not discontinue the provision of the services involved on the date specified in the thirty days notice and ICG's noncompliance continues, nothing contained herein shall preclude BellSouth's right to discontinue the provision of the services to ICG without further notice.
- 8.2.5 If payment is not received or arrangements made for payment by the date given in the written notification, ICG's services will be discontinued. Upon discontinuance of service on a ICG's account, service to ICG's end users will be denied. BellSouth will also reestablish service at the request of the end user or ICG upon payment of the appropriate connection fee and subject to BellSouth's normal application procedures.

ICG is solely responsible for notifying the end user of the proposed disconnection of the service.

8.2.6 If within fifteen days after an end user's service has been denied no contact has been made in reference to restoring service, the end user's service will be disconnected.

9. Line Information Database (LIDB)

- 9.1 BellSouth will store in its Line Information Database (LIDB) records relating to service only in the BellSouth region. The LIDB Storage Agreement is included in this Attachment as Exhibit C.
- 9.2 BellSouth will provide LIDB Storage upon written request to ICG Account Manager stating requested activation date.

10. RAO Hosting

- 10.1 The RAO Hosting Agreement is included in this Attachment as Exhibit D. Rates for BellSouth's Centralized Message Distribution System (CMDS) are as set forth in Exhibit H of this Attachment.
- 10.2 BellSouth will provide RAO Hosting upon written request to its Account Manager stating requested activation date.

11. Optional Daily Usage File (ODUF)

- 11.1 The Optional Daily Usage File (ODUF) Agreement with terms and conditions is included in this Attachment as Exhibit E. Rates for ODUF are as set forth in Exhibit H of this Attachment.
- 11.2 BellSouth will provide Optional Daily Usage File (ODUF) service upon written request to its Account Manager stating requested activation date.

12. Enhanced Optional Daily Usage File (EODUF)

- 12.1 The Enhanced Optional Daily Usage File (EODUF) service Agreement with terms and conditions is included in this Attachment as Exhibit F. Rates for EODUF are as set forth in Exhibit H of this Attachment.
- 12.2 BellSouth will provide Enhanced Optional Daily Usage File (EODUF) service upon written request to its Account Manager stating requested activation date.

13. Calling Name Delivery (CNAM) Database Service

- 13.1 Calling Name Delivery (CNAM) Database Service Agreement is included in this Attachment as Exhibit G. Rates for CNAM are as set forth in Exhibit H of this Attachment.
- 13.2 BellSouth will provide Calling Name Delivery (CNAM) Database service upon written request to its Account Manager stating requested activation date.

EXHIBIT A Page 1

APPLICABLE DISCOUNTS

The telecommunications services available for purchase by ICG for the purposes of resale to ICG end users shall be available at the following discount off of the retail rate.

STATE	RESIDENCE	BUSINESS	CSAs***
ALABAMA	16.3%	16.3%	
FLORIDA	21.83%	16.81%	
GEORGIA	20.3%	17.3%	
KENTUCKY	16.79%	15.54%	
LOUISIANA	20.72%	20.72%	9.05%
MISSISSIPPI	15.75%	15.75%	
NORTH CAROLINA	21.5%	17.6%	
SOUTH CAROLINA	14.8%	14.8%	8.98%
TENNESSEE**	16%	16%	

DISCOUNT*

- * When a CLEC provides Resale service in a cross boundary area (areas that are part of the local serving area of another state's exchange) the rates, regulations and discounts for the tariffing state will apply. Billing will be from the serving state.
- ** In Tennessee, if a CLEC provides its own operator services and directory services, the discount shall be 21.56%. CLEC must provide written notification to BellSouth within 30 days prior to providing its own operator services and directory services to qualify for the higher discount rate of 21.56%.
- *** Unless noted in this column, the discount for Business will be the applicable discount rate for CSAs.

Attachment 1 Page 17 Exhibit B

EXHIBIT A Page 2

OPERATIONAL SUPPORT SYSTEMS (OSS) RATES

BellSouth has developed and made available the following mechanized systems by which ICG may submit LSRs electronically.

LENS	Local Exchange Navigation System
EDI	Electronic Data Interface
EDI-PC	Electronic Data Interface – Personal Computer
TAG	Telecommunications Access Gateway

LSRs submitted by means of one of these interactive interfaces will incur an OSS electronic ordering charge as specified in the Table below. An individual LSR will be identified for billing purposes by its Purchase Order Number (PON). LSRs submitted by means other than one of these interactive interfaces (mail, fax, courier, etc.) will incur a manual order charge as specified in the table below:

OPERATIONAL SUPPORT SYSTEMS (OSS) RATES	<u>Electronic</u> Per LSR received from the CLEC by one of the OSS interactive interfaces	<u>Manual</u> Per LSR received from the CLEC by means other than one of the OSS interactive interfaces
OSS LSR Charge	\$3.50	\$19.99
USOC	SOMEC	SOMAN

Note: In addition to the OSS charges, applicable discounted service order and related discounted charges apply per the tariff.

Denial/Restoral OSS Charge

In the event ICG provides a list of customers to be denied and restored, rather than an LSR, each location on the list will require a separate PON and, therefore will be billed as one LSR per location.

Cancellation OSS Charge

ICG will incur an OSS charge for an accepted LSR that is later canceled by ICG.

Note: Supplements or clarifications to a previously billed LSR will not incur another OSS charge.

Attachment 1 Page 18 Exhibit B

EXHIBIT A Page 3

Threshold Billing Plan

The Parties agree that ICG will incur the mechanized rate for all LSRs, both mechanized and manual, if the percentage of mechanized LSRs to total LSRs **meets or** exceeds the threshold percentages shown below:

Year	Ratio: Mechanized/Total LSRs
1999	70%
2000	80%
2001	90%

The threshold plan will be discontinued in 2002.

BellSouth will track the total LSR volume for each CLEC for each quarter. At the end of that time period, a Percent Electronic LSR calculation will be made for that quarter based on the LSR data tracked in the LCSC. If this percentage exceeds the threshold volume, all of that CLEC's future manual LSRs will be billed at the mechanized LSR rate. To allow time for obtaining and analyzing the data and updating the billing system, this billing change will take place on the first day of the second month following the end of the quarter (e.g. May 1 for 1Q, Aug 1 for 2Q, etc.). There will be no adjustments to the amount billed for previously billed LSRs.

EXCLUSIONS AND LIMITATIONS ON SERVICES AVAILABLE FOR RESALE

Type of		FL	
	Service	Resale?	Discount?
1	Grandfathered Services (Note 1)	Yes	Yes
2	Contract Service Arrangements	Yes	Yes
3	Promotions - > 90 Days (Note3)	Yes	Yes
4	Promotions - < 90 Days (Note 3)	Yes	No
5	Lifeline/Link Up Services (Note 4)	Yes	Yes
6	911/E911 Services	Yes	Yes
7	N11 Services	Yes	Yes
8	AdWatchSM Svc (See Note 5)	Yes	No
9	MemoryCall [®] Service	Yes	No
10	Mobile Services	Yes	No
11	Federal Subscriber Line Charges	Yes	No
12	Non-Recurring Charges	Yes	Yes
13	Customer Line Charge – Number Portability	Yes	No

Applicable Notes:

5

- 1 Grandfathered services can be resold only to existing subscribers of the grandfathered service.
- 3 Where available for resale, **promotions** will be made available only to customers who would have qualified for the promotion had it been provided by BellSouth directly.
- 4 Lifeline/Link Up services may be offered only to those subscribers who meet the criteria that BellSouth currently applies to subscribers of these services. ICG is responsible for recovering the Subscriber Line Charge from the National Exchange Carriers Association interstate toll settlement pool just as BellSouth does today. The maximum rate that ICG may charge for Lifeline Service shall be capped at the flat retail rate offered by BellSouth.
- 5 AdWatchSM Service is tariffed as BellSouth[®] AIN Virtual Number Call Detail Service.

LINE INFORMATION DATA BASE (LIDB) STORAGE AGREEMENT

I. SCOPE

- A. This Agreement sets forth the terms and conditions pursuant to which BellSouth agrees to store in its LIDB certain information at the request of ICG and pursuant to which BellSouth, its LIDB customers and ICG shall have access to such information. ICG understands that BellSouth provides access to information in its LIDB to various telecommunications service providers pursuant to applicable tariffs and agrees that information stored at the request of ICG, pursuant to this Agreement, shall be available to those telecommunications service providers. The terms and conditions contained in the attached Addendum(s) are hereby made a part of this Agreement as if fully incorporated herein.
- B. LIDB is accessed for the following purposes:
 - 1. Billed Number Screening
 - 2. Calling Card Validation
 - 3. Fraud Control
- C. BellSouth will provide seven days per week, 24-hours per day, fraud monitoring on Calling Cards, bill-to-third and collect calls made to numbers in BellSouth's LIDB, provided that such information is included in the LIDB query. BellSouth will establish fraud alert thresholds and will notify ICG of fraud alerts so that ICG may take action it deems appropriate. ICG understands and agrees BellSouth will administer all data stored in the LIDB, including the data provided by ICG pursuant to this Agreement, in the same manner as BellSouth's data for BellSouth's end user customers. BellSouth shall not be responsible to ICG for any lost revenue which may result from BellSouth's administration of the LIDB pursuant to its established practices and procedures as they exist and as they may be changed by BellSouth in its sole discretion from time to time.

ICG understands that BellSouth currently has in effect numerous billing and collection agreements with various interexchange carriers and billing clearing houses. ICG further understands that these billing and collection customers of BellSouth query BellSouth's LIDB to determine whether to accept various billing options from end users. Additionally, ICG understands that presently BellSouth has no method to differentiate between BellSouth's own billing and line data in the LIDB and such data which it includes in the LIDB on ICG's behalf pursuant to this Agreement. Therefore, until such time as BellSouth can and does implement in its LIDB and its supporting systems the means to differentiate ICG's data from BellSouth's data and

the Parties to this Agreement execute appropriate amendments hereto, the following terms and conditions shall apply:

- (a) ICG agrees that it will accept responsibility for telecommunications services billed by BellSouth for its billing and collection customers for ICG's end user accounts which are resident in LIDB pursuant to this Agreement. ICG authorizes BellSouth to place such charges on ICG's bill from BellSouth and agrees that it shall pay all such charges. Charges for which ICG hereby takes responsibility include, but are not limited to, collect and third number calls.
- (b) Charges for such services shall appear on a separate BellSouth bill page identified with the name of the entity for which BellSouth is billing the charge.
- (c) ICG shall have the responsibility to render a billing statement to its end users for these charges, but ICG's obligation to pay BellSouth for the charges billed shall be independent of whether ICG is able or not to collect from ICG's end users.
- (d) BellSouth shall not become involved in any disputes between ICG and the entities for which BellSouth performs billing and collection. BellSouth will not issue adjustments for charges billed on behalf of an entity to ICG. It shall be the responsibility of ICG and the other entity to negotiate and arrange for any appropriate adjustments.

II. TERM

This Agreement will be effective as of the date that the entire Interconnection Agreement is approved by the NCUC and will continue in effect for one year, and thereafter may be continued until terminated by either Party upon thirty (30) days written notice to the other Party.

III. FEES FOR SERVICE AND TAXES

- A. ICG will not be charged a fee for storage services provided by BellSouth to ICG, as described in Section I of this Agreement.
- B. Sales, use and all other taxes (excluding taxes on BellSouth's income) determined by BellSouth or any taxing authority to be due to any federal, state or local taxing jurisdiction with respect to the provision of the service set forth herein will be paid by ICG. ICG shall have the right to have BellSouth contest with the imposing jurisdiction, at ICG's expense, any such taxes that ICG deems are improperly levied.

IV. INDEMNIFICATION

To the extent not prohibited by law, each Party will indemnify the other and hold the other harmless against any loss, cost, claim, injury, or liability relating to or arising out of negligence or willful misconduct by the indemnifying Party or its agents or contractors in connection with the indemnifying Party's provision of services, provided, however, that any indemnity for any loss, cost, claim, injury or liability arising out of or relating to errors or omissions in the provision of services under this Agreement shall be limited as otherwise specified in this Agreement. The indemnifying Party under this Section agrees to defend any suit brought against the other Party for any such loss, cost, claim, injury or liability. The indemnified Party agrees to notify the other Party promptly, in writing, of any written claims, lawsuits. or demands for which the other Party is responsible under this Section and to cooperate in every reasonable way to facilitate defense or settlement of claims. The indemnifying Party shall not be liable under this Section for settlement by the indemnified Party of any claim, lawsuit, or demand unless the defense of the claim, lawsuit, or demand has been tendered to it in writing and the indemnifying Party has unreasonably failed to assume such defense.

V. LIMITATION OF LIABILITY

Neither Party shall be liable to the other Party for any lost profits or revenues or for any indirect, incidental or consequential damages incurred by the other Party arising from this Agreement or the services performed or not performed hereunder, regardless of the cause of such loss or damage.

VI. MISCELLANEOUS

- A. It is understood and agreed to by the Parties that BellSouth may provide similar services to other companies.
- B. All terms, conditions and operations under this Agreement shall be performed in accordance with, and subject to, all applicable local, state or federal legal and regulatory tariffs, rulings, and other requirements of the federal courts, the U. S. Department of Justice and state and federal regulatory agencies. Nothing in this Agreement shall be construed to cause either Party to violate any such legal or regulatory requirement and either Party's obligation to perform shall be subject to all such requirements.
- C. ICG agrees to submit to BellSouth all advertising, sales promotion, press releases, and other publicity matters relating to this Agreement wherein BellSouth's corporate or trade names, logos, trademarks or service marks or those of BellSouth's affiliated companies are mentioned or language from which the connection of said names or trademarks therewith may be inferred or implied; and ICG further agrees not to

Attachment 1 Page 23 Exhibit C

publish or use advertising, sales promotions, press releases, or publicity matters without BellSouth's prior written approval.

- D. This Agreement constitutes the entire Agreement between ICG and BellSouth which supersedes all prior Agreements or contracts, oral or written representations, statements, negotiations, understandings, proposals and undertakings with respect to the subject matter hereof.
- E. Except as expressly provided in this Agreement, if any part of this Agreement is held or construed to be invalid or unenforceable, the validity of any other Section of this Agreement shall remain in full force and effect to the extent permissible or appropriate in furtherance of the intent of this Agreement.
- F. Neither Party shall be held liable for any delay or failure in performance of any part of this Agreement for any cause beyond its control and without its fault or negligence, such as acts of God, acts of civil or military authority, government regulations, embargoes, epidemics, war, terrorist acts, riots, insurrections, fires, explosions, earthquakes, nuclear accidents, floods, strikes, power blackouts, volcanic action, other major environmental disturbances, unusually severe weather conditions, inability to secure products or services of other persons or transportation facilities, or acts or omissions of transportation common carriers.
- G. This Agreement shall be deemed to be a contract made under the laws of the State of Georgia, and the construction, interpretation and performance of this Agreement and all transactions hereunder shall be governed by the domestic law of such State.

Attachment 1 Page 24 Exhibit C

RESALE ADDENDUM TO LINE INFORMATION DATA BASE (LIDB) STORAGE AGREEMENT

This is a Resale Addendum to the Line Information Data Base Storage Agreement dated _______, 199 ___, between BellSouth Telecommunications, Inc. ("BellSouth"), and ICG ("ICG"), effective the _____ day of ______, 199 __.

I. GENERAL

This Addendum sets forth the terms and conditions for ICG's provision of billing number information to BellSouth for inclusion in BellSouth's LIDB. BellSouth will store in its LIDB the billing number information provided by ICG, and BellSouth will provide responses to on-line, call-by-call queries to this information for purposes specified in Section I.B. of the Agreement.

II. DEFINITIONS

- A. Billing number a number used by BellSouth for the purpose of identifying an account liable for charges. This number may be a line or a special billing number.
- B. Line number a ten digit number assigned by BellSouth that identifies a telephone line associated with a resold local exchange service, or with a SPNP arrangement.
- B. Special billing number a ten digit number that identifies a billing account established by BellSouth in connection with a resold local exchange service or with a SPNP arrangement.
- D. Calling Card number a billing number plus PIN number assigned by BellSouth.
- E. PIN number a four digit security code assigned by BellSouth which is added to a billing number to compose a fourteen digit calling card number.
- F. Toll billing exception indicator associated with a billing number to indicate that it is considered invalid for billing of collect calls or third number calls or both, by the ICG.
- F. Billed Number Screening refers to the activity of determining whether a toll billing exception indicator is present for a particular billing number.

Attachment 1 Page 25 Exhibit C

- H. Calling Card Validation refers to the activity of determining whether a particular calling card number exists as stated or otherwise provided by a caller.
- J. Billing number information information about billing number or Calling Card number as assigned by BellSouth and toll billing exception indicator provided to BellSouth by the ICG.

III. RESPONSIBILITIES OF PARTIES

- A. BellSouth will include billing number information associated with resold exchange lines or SPNP arrangements in its LIDB. The ICG will request any toll billing exceptions via the Local Service Request (LSR) form used to order resold exchange lines, or the SPNP service request form used to order SPNP arrangements.
- B. Under normal operating conditions, BellSouth shall include the billing number information in its LIDB upon completion of the service order establishing either the resold local exchange service or the SPNP arrangement, provided that BellSouth shall not be held responsible for any delay or failure in performance to the extent such delay or failure is caused by circumstances or conditions beyond BellSouth's reasonable control. BellSouth will store in its LIDB an unlimited volume of the working telephone numbers associated with either the resold local exchange lines or the SPNP arrangements. For resold local exchange lines or for SPNP arrangements, BellSouth will issue line-based calling cards only in the name of ICG. BellSouth will not issue line-based calling cards in the name of ICG's individual end users. In the event that ICG wants to include calling card numbers assigned by the ICG in the BellSouth LIDB, a separate agreement is required.
- C. BellSouth will provide responses to on-line, call-by-call queries to the stored information for the specific purposes listed in the next paragraph.
- D. BellSouth is authorized to use the billing number information to perform the following functions for authorized users on an on-line basis:
- 1. Validate a 14 digit Calling Card number where the first 10 digits are a line number or special billing number assigned by BellSouth, and where the last four digits (PIN) are a security code assigned by BellSouth.
- 2. Determine whether the ICG has identified the billing number as one which should not be billed for collect or third number calls, or both.

Attachment 1 Page 26 EXHIBIT D

RAO Hosting

- 1. RAO Hosting, Calling Card and Third Number Settlement System (CATS) and Non-Intercompany Settlement System (NICS) services provided to ICG by BellSouth will be in accordance with the methods and practices regularly adopted and applied by BellSouth to its own operations during the term of this Agreement, including such revisions as may be made from time to time by BellSouth.
- 2. ICG shall furnish all relevant information required by BellSouth for the provision of RAO Hosting, CATS and NICS.
- 3. Applicable compensation amounts will be billed by BellSouth to ICG on a monthly basis in arrears. Amounts due from one Party to the other (excluding adjustments) are payable within thirty (30) days of receipt of the billing statement.
- 4. ICG must have its own unique RAO code. Requests for establishment of RAO status where BellSouth is the selected Centralized Message Distribution System (CMDS) interfacing host, require written notification from ICG to the BellSouth RAO Hosting coordinator at least eight (8) weeks prior to the proposed effective date. The proposed effective date will be mutually agreed upon between the Parties with consideration given to time necessary for the completion of required Telcordia (formerly BellCore) functions. BellSouth will request the assignment of an RAO code from its connecting contractor, currently Telcordia (formerly BellCore), on behalf of ICG and will coordinate all associated conversion activities.
- 5. BellSouth will receive messages from ICG that are to be processed by BellSouth, another LEC or CLEC in the BellSouth region or a LEC outside the BellSouth region.
- 6. BellSouth will perform invoice sequence checking, standard EMI format editing, and balancing of message data with the EMI trailer record counts on all data received from ICG.
- 7. All data received from ICG that is to be processed or billed by another LEC or CLEC within the BellSouth region will be distributed to that LEC or CLEC in accordance with the agreement(s) which may be in effect between BellSouth and the involved LEC or CLEC.
- 8. All data received from ICG that is to be placed on the CMDS network for distribution outside the BellSouth region will be handled in accordance with the agreement(s) which may be in effect between BellSouth and its connecting contractor (currently Telcordia (formerly BellCore)).

Attachment 1 Page 27 EXHIBIT D

- 9. BellSouth will receive messages from the CMDS network that are destined to be processed by ICG and will forward them to ICG on a daily basis.
- 10. Transmission of message data between BellSouth and ICG will be via CONNECT: Direct.
- 11. All messages and related data exchanged between BellSouth and ICG will be formatted in accordance with accepted industry standards for EMI formatted records and packed between appropriate EMI header and trailer records, also in accordance with accepted industry standards.
- 12. ICG will ensure that the recorded message detail necessary to recreate files provided to BellSouth will be maintained for back-up purposes for a period of three (3) calendar months beyond the related message dates.
- 13. Should it become necessary for ICG to send data to BellSouth more than sixty (60) days past the message date(s), ICG will notify BellSouth in advance of the transmission of the data. If there will be impacts outside the BellSouth region, BellSouth will work with its connecting contractor and ICG to notify all affected Parties.
- 14. In the event that data to be exchanged between the two Parties should become lost or destroyed, both Parties will work together to determine the source of the problem. Once the cause of the problem has been jointly determined and the responsible Party (BellSouth or ICG) identified and agreed to, the company responsible for creating the data (BellSouth or ICG) will make every effort to have the affected data restored and retransmitted. If the data cannot be retrieved, the responsible Party will be liable to the other Party for any resulting lost revenue. Lost revenue may be a combination of revenues that could not be billed to the end users and associated access revenues. Both Parties will work together to estimate the revenue amount based upon historical data through a method mutually agreed upon. The resulting estimated revenue loss will be paid by the responsible Party to the other Party within three (3) calendar months of the date of problem resolution, or as mutually agreed upon by the Parties.
- 15. Should an error be detected by the EMI format edits performed by BellSouth on data received from ICG, the entire pack containing the affected data will not be processed by BellSouth. BellSouth will notify ICG of the error condition. ICG will correct the error(s) and will resend the entire pack to BellSouth for processing. In the event that an out-of-sequence condition occurs on subsequent packs, ICG will resend these

packs to BellSouth after the pack containing the error has been successfully reprocessed by BellSouth.

- 16. In association with message distribution service, BellSouth will provide ICG with associated intercompany settlements reports (CATS and NICS) as appropriate.
- 17. In no case shall either Party be liable to the other for any direct or consequential damages incurred as a result of the obligations set out in this agreement.
- 18. RAO Compensation
- 18.1 Rates for message distribution service provided by BellSouth for ICG are as set forth in Exhibit A to this Attachment.
- 18.2 Rates for data transmission associated with message distribution service are as set forth in Exhibit A to this Attachment.
- 18.3 Data circuits (private line or dial-up) will be required between BellSouth and ICG for the purpose of data transmission. Where a dedicated line is required, ICG will be responsible for ordering the circuit, overseeing its installation and coordinating the installation with BellSouth. ICG will also be responsible for any charges associated with this line. Equipment required on the BellSouth end to attach the line to the mainframe computer and to transmit successfully ongoing will be negotiated on a case by case basis. Where a dial-up facility is required, dial circuits will be installed in the BellSouth data center by BellSouth and the associated charges assessed to ICG. Additionally, all message toll charges associated with the use of the dial circuit by ICG will be the responsibility of ICG. Associated equipment on the BellSouth end, including a modem, will be negotiated on a case by case basis between the Parties.
- 18.4 All equipment, including modems and software, that is required on the ICG end for the purpose of data transmission will be the responsibility of ICG.
- 19. Intercompany Settlements Messages
- 19.1 This Section addresses the settlement of revenues associated with traffic originated from or billed by ICG as a facilities based provider of local exchange telecommunications services outside the BellSouth region. Only traffic that originates in one Bell operating territory and bills in another Bell operating territory is included. Traffic that originates and bills within the same Bell operating territory will be settled on a local basis between ICG and the involved company(ies), unless that company is participating in NICS.

Attachment 1 Page 29 EXHIBIT D

- 19.2 Both traffic that originates outside the BellSouth region by ICG and is billed within the BellSouth region, and traffic that originates within the BellSouth region and is billed outside the BellSouth region by ICG, is covered by this Agreement (CATS). Also covered is traffic that either is originated by or billed by ICG, involves a company other than ICG, qualifies for inclusion in the CATS settlement, and is not originated or billed within the BellSouth region (NICS).
- 19.3 Once ICG is operating within the BellSouth territory, revenues associated with calls originated and billed within the BellSouth region will be settled via Telcordia (formerly BellCore)'s, its successor or assign, NICS system.
- 19.4 BellSouth will receive the monthly NICS reports from Telcordia (formerly BellCore), its successor or assign, on behalf of ICG. BellSouth will distribute copies of these reports to ICG on a monthly basis.
- 19.5 BellSouth will receive the monthly Calling Card and Third Number Settlement System (CATS) reports from Telcordia (formerly BellCore), its successor or assign, on behalf of ICG. BellSouth will distribute copies of these reports to ICG on a monthly basis.
- 19.6 BellSouth will collect the revenue earned by ICG from the Bell operating company in whose territory the messages are billed (CATS), less a per message billing and collection fee of five cents (\$0.05), on behalf of ICG. BellSouth will remit the revenue billed by ICG to the Bell operating company in whose territory the messages originated, less a per message billing and collection fee of five cents (\$0.05), on behalf on ICG. These two amounts will be netted together by BellSouth and the resulting charge or credit issued to ICG via a monthly Carrier Access Billing System (CABS) miscellaneous bill.
- 19.7 BellSouth will collect the revenue earned by ICG within the BellSouth territory from another CLEC also within the BellSouth territory (NICS) where the messages are billed, less a per message billing and collection fee of five cents (\$0.05), on behalf of ICG. BellSouth will remit the revenue billed by ICG within the BellSouth region to the CLEC also within the BellSouth region, where the messages originated, less a per message billing and collection fee of five cents (\$0.05). These two amounts will be netted together by BellSouth and the resulting charge or credit issued to ICG via a monthly Carrier Access Billing System (CABS) miscellaneous bill.

BellSouth and ICG agree that monthly netted amounts of less than fifty dollars (\$50.00) will not be settled.

Optional Daily Usage File

- 1. Upon written request from ICG, BellSouth will provide the Optional Daily Usage File (ODUF) service to ICG pursuant to the terms and conditions set forth in this section.
- 2. ICG shall furnish all relevant information required by BellSouth for the provision of the Optional Daily Usage File.
- 3. The Optional Daily Usage Feed will contain billable messages that were carried over the BellSouth Network and processed in the BellSouth Billing System, but billed to a ICG customer.

Charges for delivery of the Optional Daily Usage File will appear on ICGs' monthly bills. The charges are as set forth in Exhibit A to this Attachment.

- 4. The Optional Daily Usage Feed will contain both rated and unrated messages. All messages will be in the standard Alliance for Telecommunications Industry Solutions (ATIS) EMI record format.
- 5. Messages that error in ICG's billing system will be the responsibility of ICG. If, however, ICG should encounter significant volumes of errored messages that prevent processing by ICG within its systems, BellSouth will work with the to determine the source of the errors and the appropriate resolution.
- 6. The following specifications shall apply to the Optional Daily Usage Feed.

6.1 Usage To Be Transmitted

- 6.1.1 The following messages recorded by BellSouth will be transmitted to ICG:
 - Message recording for per use/per activation type services (examples: Three Way Calling, Verify, Interrupt, Call Return, ETC.)
 - Measured billable Local
 - Directory Assistance messages
 - IntraLATA Toll
 - WATS & 800 Service
 - N11
 - Information Service Provider Messages

- Operator Services Messages
- Operator Services Message Attempted Calls (UNE only)
- Credit/Cancel Records
- Usage for Voice Mail Message Service
- 6.1.2 Rated Incollects (originated in BellSouth and from other companies) can also be on Optional Daily Usage File. Rated Incollects will be intermingled with BellSouth recorded rated and unrated usage. Rated Incollects will not be packed separately.
- 6.1.3 BellSouth will perform duplicate record checks on records processed to Optional Daily Usage File. Any duplicate messages detected will be deleted and not sent to ICG.
- 6.1.4 In the event that ICG detects a duplicate on Optional Daily Usage File they receive from BellSouth, ICG will drop the duplicate message (ICG will not return the duplicate to BellSouth).
- 6.2 Physical File Characteristics
- 6.2.1 The Optional Daily Usage File will be distributed to ICG via an agreed medium with CONNECT:Direct being the preferred transport method. The Daily Usage Feed will be a variable block format (2476) with an LRECL of 2472. The data on the Daily Usage Feed will be in a non-compacted EMI format (175 byte format plus modules). It will be created on a daily basis (Monday through Friday except holidays). Details such as dataset name and delivery schedule will be addressed during negotiations of the distribution medium. There will be a maximum of one dataset per workday per OCN.
- 6.2.2 Data circuits (private line or dial-up) may be required between BellSouth and ICG for the purpose of data transmission. Where a dedicated line is required, ICG will be responsible for ordering the circuit, overseeing its installation and coordinating the installation with BellSouth. ICG will also be responsible for any charges associated with this line. Equipment required on the BellSouth end to attach the line to the mainframe computer and to transmit successfully ongoing will be negotiated on a case by case basis. Where a dial-up facility is required, dial circuits will be installed in the BellSouth data center by BellSouth and the associated charges assessed to ICG. Additionally, all message toll charges associated with the use of the dial circuit by ICG will be the responsibility of ICG. Associated equipment on the BellSouth end, including a modem, will be negotiated on a case by case basis between the parties.

All equipment, including modems and software, that is required on ICG end for the purpose of data transmission will be the responsibility of ICG.

6.3 Packing Specifications

- 6.3.1 A pack will contain a minimum of one message record or a maximum of 99,999 message records plus a pack header record and a pack trailer record. One transmission can contain a maximum of 99 packs and a minimum of one pack.
- 6.3.2 The OCN, From RAO, and Invoice Number will control the invoice sequencing. The From RAO will be used to identify to ICG which BellSouth RAO that is sending the message. BellSouth and ICG will use the invoice sequencing to control data exchange. BellSouth will be notified of sequence failures identified by ICG and resend the data as appropriate.

THE DATA WILL BE PACKED USING ATIS EMI RECORDS.

- 6.4 Pack Rejection
- 6.4.1 ICG will notify BellSouth within one business day of rejected packs (via the mutually agreed medium). Packs could be rejected because of pack sequencing discrepancies or a critical edit failure on the Pack Header or Pack Trailer records (i.e. out-of-balance condition on grand totals, invalid data populated). Standard ATIS EMI Error Codes will be used. ICG will not be required to return the actual rejected data to BellSouth. Rejected packs will be corrected and retransmitted to ICG by BellSouth.

6.5 <u>Control Data</u>

ICG will send one confirmation record per pack that is received from BellSouth. This confirmation record will indicate ICG received the pack and the acceptance or rejection of the pack. Pack Status Code(s) will be populated using standard ATIS EMI error codes for packs that were rejected by ICG for reasons stated in the above section.

- 6.6 Testing
- 6.6.1 Upon request from ICG, BellSouth shall send test files to ICG for the Optional Daily Usage File. The parties agree to review and discuss the file's content and/or format. For testing of usage results, BellSouth shall request that ICG set up a production (LIVE) file. The live test may consist of ICG's employees making test calls for the types of services ICG requests on the Optional Daily Usage File. These test calls are logged by ICG, and the logs are provided to BellSouth. These logs will be used to verify the files. Testing will be completed within 30 calendar days from the date on which the initial test file was sent.

Attachment 1 Page 33 EXHIBIT F

Enhanced Optional Daily Usage File

- 1. Upon written request from ICG, BellSouth will provide the Enhanced Optional Daily Usage File (EODUF) service to ICG pursuant to the terms and conditions set forth in this section. EODUF will only be sent to existing ODUF subscribers who request the EODUF option.
- 2. The ICG shall furnish all relevant information required by BellSouth for the provision of the Enhanced Optional Daily Usage File.
- 3. The Enhanced Optional Daily Usage File (EODUF) will provide usage data for local calls originating from resold Flat Rate Business and Residential Lines.
- 4. Charges for delivery of the Enhanced Optional Daily Usage File will appear on ICGs' monthly bills. The charges are as set forth in Exhibit A to this Attachment.
- 5. All messages will be in the standard Alliance for Telecommunications Industry Solutions (ATIS) EMI record format.
- 6. Messages that error in the billing system of ICG will be the responsibility of ICG. If, however, ICG should encounter significant volumes of errored messages that prevent processing by ICG within its systems, BellSouth will work with ICG to determine the source of the errors and the appropriate resolution.
- 7. The following specifications shall apply to the Optional Daily Usage Feed.
- 7.1 Usage To Be Transmitted
- 7.1.1 The following messages recorded by BellSouth will be transmitted to ICG:

Customer usage data for flat rated local call originating from ICG's end user lines (1FB or 1FR). The EODUF record for flat rate messages will include:

Date of Call From Number To Number Connect Time Conversation Time Method of Recording From RAO Rate Class

Attachment 1 Page 34 EXHIBIT F

Message Type Billing Indicators Bill to Number

- 7.1.2 BellSouth will perform duplicate record checks on EODUF records processed to Optional Daily Usage File. Any duplicate messages detected will be deleted and not sent to ICG.
- 7.1.3 In the event that ICG detects a duplicate on Enhanced Optional Daily Usage File they receive from BellSouth, ICG will drop the duplicate message (ICG will not return the duplicate to BellSouth).

7.2 Physical File Characteristics

- 7.2.1 The Enhanced Optional Daily Usage Feed will be distributed to ICG over their existing Optional Daily Usage File (ODUF) feed. The EODUF messages will be intermingled among ICG's Optional Daily Usage File (ODUF) messages. The EODUF will be a variable block format (2476) with an LRECL of 2472. The data on the EODUF will be in a non-compacted EMI format (175 byte format plus modules). It will be created on a daily basis (Monday through Friday except holidays).
- 7.2.2 Data circuits (private line or dial-up) may be required between BellSouth and ICG for the purpose of data transmission. Where a dedicated line is required, ICG will be responsible for ordering the circuit, overseeing its installation and coordinating the installation with BellSouth. ICG will also be responsible for any charges associated with this line. Equipment required on the BellSouth end to attach the line to the mainframe computer and to transmit successfully ongoing will be negotiated on a case by case basis. Where a dial-up facility is required, dial circuits will be installed in the BellSouth data center by BellSouth and the associated charges assessed to ICG. Additionally, all message toll charges associated with the use of the dial circuit by ICG will be the responsibility of ICG. Associated equipment on the BellSouth end, including a modem, will be negotiated on a case by case basis between the parties. All equipment, including modems and software, that is required on ICG's end for the purpose of data transmission will be the responsibility of ICG.

7.3 Packing Specifications

7.3.1 A pack will contain a minimum of one message record or a maximum of 99,999 message records plus a pack header record and a pack trailer record. One transmission can contain a maximum of 99 packs and a minimum of one pack.

Attachment 1 Page 35 EXHIBIT F

7.3.2 The Operating Company Number (OCN), From Revenue Accounting Office (RAO), and Invoice Number will control the invoice sequencing. The From RAO will be used to identify to ICG which BellSouth RAO that is sending the message. BellSouth and ICG will use the invoice sequencing to control data exchange. BellSouth will be notified of sequence failures identified by ICG and resend the data as appropriate.

THE DATA WILL BE PACKED USING ATIS EMI RECORDS.

CALLING NAME DELIVERY (CNAM) DATABASE SERVICES

1. **DEFINITIONS**

For the purpose of this Attachment, the following terms shall be defined as:

CALLING NAME DELIVERY DATABASE SERVICE (CNAM) - The ability to associate a name with the calling party number, allowing the end user subscriber (to which a call is being terminated) to view the calling party's name before the call is answered. This service also provides ICG the opportunity to load and store its subscriber names in the BeilSouth CNAM SCPs.

CALLING PARTY NUMBER (CPN) - The number of the calling party that is delivered to the terminating switch using common channel signaling system 7 (CCS7) technology, and that is contained in the Initial Address Message (IAM) portion of the CCS7 call setup.

COMMON CHANNEL SIGNALING SYSTEM 7 (CCS7) - A network signaling technology in which all signaling information between two or more nodes is transmitted over high-speed data links, rather than over voice circuits.

SERVICE CONTROL POINTs (SCPs) - The real-time data base systems that contain the names to be provided in response to queries received from CNAM SSPs.

SERVICE MANAGEMENT SYSTEM (SMS) - The main operations support system of CNAM DATABASE SERVICE. CNAM records are loaded into the SMS, which in turn downloads into the CNAM SCP.

SERVICE SWITCHING POINTs (SSPs) - Features of computerized switches in the telephone network that determine that a terminating line has subscribed to CNAM service, and then communicate with CNAM SCPs in order to provide the name associated with the calling party number.

SUBSYSTEM NUMBER (SSN) - The address used in the Signaling Connection Control Part (SCCP) layer of the SS7 protocol to designate an application at an end signaling point. A SSN for CNAM at the end office designates the CNAM application within the end office. BellSouth uses the CNAM SSN of 232.

2. ATTACHMENT

2.1 This Attachment contains the terms and conditions where BellSouth will provide to ICG access to the BellSouth CNAM SCP for query or record storage purposes.

ICG shall submit to BellSouth a notice of its intent to access and utilize BellSouth CNAM Database Services pursuant to the terms and conditions of this Attachment. Said notice shall be in writing, no less than 60 days prior to ICG's access to BellSouth's CNAM Database Services and shall be addressed to ICG's Account Manager.

3. PHYSICAL CONNECTION AND COMPENSATION

- 3.1 BellSouth's provision of CNAM Database Services to ICG requires interconnection from ICG to BellSouth CNAM Service Control Points (SCPs). Such interconnections shall be established pursuant to Attachment 3 of this Agreement. The appropriate charge for access to and use of the BellSouth CNAM Database service shall be as set forth in this Attachment.
- 3.2 In order to formulate a CNAM query to be sent to the BellSouth CNAM SCP, ICG shall provide its own CNAM SSP. ICG's CNAM SSPs must be compliant with TR-NWT-001188, "CLASS Calling Name Delivery Generic Requirements".
- 3.3 If ICG elects to access the BellSouth CNAM SCP via a third party CCS7 transport provider, the third party CCS7 provider shall interconnect with the BellSouth CCS7 network according to BellSouth's Common Channel Signaling Interconnection Guidelines and Telcordia (formerly BellCore)'s CCS Network Interface Specification document, TR-TSV-000905. In addition, the third party provider shall establish CCS7 interconnection at the BellSouth Local Signal Transfer Points (LSTPs) serving the BellSouth CNAM SCPs that ICG desires to query.
- 3.4 <u>Out-Of-Region Customers.</u> If the customer queries the BellSouth CNAM SCP via a third party national SS7 transport provider, the third party SS7 provider shall interconnect with the BellSouth CCS7 network according to BellSouth's Common Channel Signaling Interconnection Guidelines and Bellcore's CCS Network Interface Specification document, TR-TSV-000905. In addition, the third party provider shall establish SS7 interconnection at one or more of the BellSouth Gateway Signal Transfer Points (STPs). The payment of all costs associated with the transport of SS7 signals via a third party will be established by mutual agreement of the parties and writing shall, by this reference become an integral part of this Agreement.

4. CNAM RECORD INITIAL LOAD AND UPDATES

4.1 The mechanism to be used by ICG for initial CNAM record load and/or updates shall be determined by mutual agreement. The initial load and all updates shall be provided by ICG in the BellSouth specified format and shall contain records for every working telephone number that can originate phone calls. It is the responsibility of ICG to provide accurate information to BellSouth on a current basis.

Version3Q99:12/01/99

Attachment 1 Page 38 EXHIBIT G

- 4.2 Updates to the SMS shall occur no less than once a week, reflect service order activity affecting either name or telephone number, and involve only record additions, deletions or changes.
- 4.3 ICG CNAM records provided for storage in the BellSouth CNAM SCP shall be available, on a SCP query basis only, to all parties querying the BellSouth CNAM SCP. Further, CNAM service shall be provided by each party consistent with state and/or federal regulation.

.) 4

Attachment 1 Exhibit H Rates - Page 1 Č.

BELLSOUTH/ICG RATES ODUF/EDOUF/CMDS/CNAM

RATES		
DESCRIPTION	USOC	FL
	n an	
ODUF: Recording, per message	N/A	\$0.008
ODUF: Message Processing, per message	N/A	\$0.004
EODUF: Message Processing, per message	N/A	\$0.004
CMDS: Message Processing, per message	N/A	\$0.004
ODUF: Message Processing, per magnetic tape provisioned	N/A	\$54.95
EODUF: Message Processing, per magnetic tape provisioned	N/A	\$47.30
ODUF: Data Transmission (CONNECT:DIRECT), per message	N/A	\$0.001
EODUF: Data Transmission (CONNECT:DIRECT), per message	N/A	\$0.0000364
CMDS: Data Transmission (CONNECT:DIRECT), per message	N/A	\$0.001
OTHER OF THE OWNER OWNER OWNER OWNER OWNER OWN	A STATE OF STATES	
CNAM (Database Owner), Per Query	N/A	\$0.016
CNAM (Non-Database Owner), Per Query *	N/A	\$0.01
NRC, applicable when ICG uses the Character Based User Interface (CHUI) method to transmit the		
names to the BellSouth CNAM database	N/A	\$595.00
* Volume and term arrangements are also available.		

NOTES:

If no rate is identified in the contract, the rate for the specific service or function will be as set forth in applicable BellSouth tariff or as negotiated by the parties upon request of either party

.

ېر د

.

Attachment 2

Network Elements and Other Services

2

-

•

TABLE OF CONTENTS

-

1.	Introduction
2.	Unbundled Loops, Integrated Digital Loop Carriers, Network Interfaces Device, Unbundled Loop Concentration (ULC) System, Sub Loops And Dark Fiber5
3.	Switching18
4.	Transport And Dark Fiber29
5.	BellSouth SWA 8XX Toll Free Dialing Ten Digit Screening Service
6.	Line Information Database (LIDB)41
7.	Signaling44
8.	Operator Call Processing, Inward Operator Services And Directory Assistance Services
9.	Calling Name (CNAM) Database Service63
10.	Basic 911 And E91165
LII	DB Storage AgreementExhibit A
CN	AM Database ServicesExhibit B
Rat	tesExhibit C

, ²

ACCESS TO NETWORK ELEMENTS AND OTHER SERVICES

1. Introduction

- 1.1 Network Element is defined to mean a facility or equipment used in the provision of a telecommunications service. Such term may include, but is not limited to, features, functions, and capabilities that are provided by means of such facility or equipment, including but not limited to, subscriber numbers, databases, signaling systems, and information sufficient for billing and collection or used in the transmission, routing, or other provision of a telecommunications service. BellSouth offers access to the Network Elements, unbundled loops; network interface device; sub-loop elements; local switching; transport; tandem switching; operator systems; signaling; access to call-related databases; dark fiber as set forth in this Attachment.
- 1.2 BellSouth shall, upon request of ICG, and to the extent technically feasible, provide to ICG access to its network elements for the provision of ICG's telecommunications service. If no rate is identified in the contract, the rate for the specific service or function will be as set forth in applicable BellSouth tariff or as negotiated by the Parties upon request by either Party.
- 1.3 ICG may purchase network elements and other services from BellSouth for the purpose of combining such network elements in any manner ICG chooses to provide telecommunication services to its intended users, including recreating existing BellSouth services. With the exception of the sub-loop elements which are located outside of the central office, BellSouth shall deliver the network elements purchased by ICG for combining to the designated ICG collocation space. The network elements shall be provided as set forth in this Attachment.
- 1.4 BellSouth will provide the following combined network elements for purchase by ICG. The rate of the following combined network elements is the sum of the individual element prices as set forth in this Attachment. Order Coordination as defined in Section 2 of Attachment 2 of this Agreement is available for each of these combinations:
 - SL2 loop and cross connect
 - Port and cross connect
 - Port and cross connect and common (shared) transport
 - Port and vertical features
 - SL2 Loop with loop concentration
 - Port and common (shared) transport
 - SL2 Loop and LNP

Attachment 2

Network Elements and Other Services

- - --

2 1 .

Attachment 2 Page 2

TABLE OF CONTENTS

1.	Introduction
2.	Unbundled Loops, Integrated Digital Loop Carriers, Network Interfaces Device, Unbundled Loop Concentration (ULC) System, Sub Loops And Dark Fiber4
3.	Switching17
4.	Transport And Dark Fiber28
5.	BellSouth SWA 8XX Toll Free Dialing Ten Digit Screening Service
6.	Line Information Database (LIDB)40
7.	Signaling43
8.	Operator Call Processing, Inward Operator Services And Directory Assistance Services
9.	Calling Name (CNAM) Database Service62
10.	Basic 911 And E91164
LII)B Storage AgreementExhibit A
CN	AM Database ServicesExhibit B
Rat	tesExhibit C

.....

;

Attachment 2 Page 3

ACCESS TO NETWORK ELEMENTS AND OTHER SERVICES

1. Introduction

- 1.1 Network Element is defined to mean a facility or equipment used in the provision of a telecommunications service. Such term may include, but is not limited to, features, functions, and capabilities that are provided by means of such facility or equipment, including but not limited to, subscriber numbers, databases, signaling systems, and information sufficient for billing and collection or used in the transmission, routing, or other provision of a telecommunications service. BellSouth offers access to the Network Elements, unbundled loops; network interface device; sub-loop elements; local switching; transport; tandem switching; operator systems; signaling; access to call-related databases; dark fiber as set forth in this Attachment.
- 1.2 BellSouth shall, upon request of ICG, and to the extent technically feasible, provide to ICG access to its network elements for the provision of ICG's telecommunications service. If no rate is identified in the contract, the rate for the specific service or function will be as set forth in applicable BellSouth tariff or as negotiated by the Parties upon request by either Party.
- 1.3 ICG may purchase network elements and other services from BellSouth for the purpose of combining such network elements in any manner ICG chooses to provide telecommunication services to its intended users, including recreating existing BellSouth services. With the exception of the sub-loop elements which are located outside of the central office, BellSouth shall deliver the network elements purchased by ICG for combining to the designated ICG collocation space. The network elements shall be provided as set forth in this Attachment.
- 1.4 BellSouth will provide the following combined network elements for purchase by ICG. The rate of the following combined network elements is the sum of the individual element prices as set forth in this Attachment. Order Coordination as defined in Section 2 of Attachment 2 of this Agreement is available for each of these combinations:
 - SL2 loop and cross connect
 - Port and cross connect
 - Port and cross connect and common (shared) transport
 - Port and vertical features
 - SL2 Loop with loop concentration
 - Port and common (shared) transport
 - SL2 Loop and LNP

- 1.5 BellSouth shall comply with the requirements as set forth in the technical references within Attachment 2 to the extent that they are consistent with the greater of BellSouth's actual performance or applicable industry standards.
- 1.6 In the event that any final legislative, regulatory, judicial or other legal action modifies or redefines the "Network Elements" in a manner which materially affects the terms of this Attachment or the Network Elements and/or prices set forth herein, either Party may, on thirty (30) days written notice, require renegotiation of such terms, and the Parties shall renegotiate in good faith such new terms in accordance with such legislative, regulatory, judicial or other legal action. In the event such new terms are not renegotiated within ninety (90) days after the notice for renegotiation, either Party may petition the Commission for resolution of the dispute between the Parties. Each Party reserves the right to seek judicial review of any Commission ruling concerning this Attachment.
- 1.7 ICG will adopt and adhere to the standards contained in the applicable CLEC Work Center Operational Understanding Agreement regarding maintenance and installation of service.
- 1.8 Upon request by ICG, and pursuant and in accordance with the guidelines set forth by the Federal Communication Commission in CC Docket No. 96-98 UNE Remand Order dated November 5, 1999 and November 24, 1999, BellSouth will convert the provision of special access services to UNEs to the extent possible on a mechanized basis. The costs associated with the conversion will be the costs for converting a service where no physical change to the network is required (i.e. a record change charge) and will be pursuant to procedures mutually agreed upon by the Parties.

1.9 DISAGREE - SEE EACH PARTY'S FILING ON THE ISSUE

Unbundled Loops, Integrated Digital Loop Carriers, Network Interfaces Device, Unbundled Loop Concentration (ULC) System, Sub loops and Dark Fiber

- All of the negotiated rates, terms and conditions set forth in this Section pertain to the provision of unbundled loops.
- 2.1 Unbundled Loops
- 2.1.1 Definition
- 2.1.2 The loop is the physical medium or functional path on which a subscriber's traffic is carried from the MDF or similar terminating device in a central office up to the termination at the NID at the customer's premise. Each loop will be provisioned with a NID.

- 2.1.3 The provisioning of service to a CLEC will require cross-office cabling and crossconnections within the central office to connect the loop to a local switch or to other transmission equipment in collocation space. These cross-connects are a separate element and are not considered a part of the loop.
- 2.1.4 BellSouth Order Coordination referenced in Attachment 2 includes two types: "Order Coordination" and "Order Coordination - Time Specific."
- 2.1.5 "Order Coordination" refers to standard BellSouth service order coordination involving SL2 voice loops and all digital loops. Order coordination for physical conversions will be scheduled at BellSouth's discretion during normal working hours on the committed due date and ICG advised.
- 2.1.6 "Order Coordination Time Specific" refers to service order coordination in which ICG requests a specific time for a service order conversion to take place. Loops on a single service order of 14 or more loops will be provisioned on a project basis. This is a chargeable option for any coordinated order and is billed in addition to the OC charge. ICG may specify a time between 9:00 a.m. and 4:00 p.m. (location time) Monday through Friday (excluding holidays). If ICG specifies a time outside this window, or selects a time or quantity of loops that requires BellSouth technicians to work outside normal work hours, overtime charges will apply in addition to the OC and OC-TS charges. Overtime charges will be applied according to actual costs based on type of force group required to perform the work, overtime hours worked and any special circumstances.
- 2.1.7 Where facilities are available, BellSouth will install loops within a 5-7 business days interval. For orders of 14 or more loops, the installation will be handled on a project basis and the intervals will be set by the BellSouth project manager for that order. Some loops require a Service Inquiry (SI) to determine if facilities are available prior to issuing the order. The interval for the SI process is separate from the installation interval. For expedite requests by ICG, expedite charges will apply for intervals less than 5 days. The charges outlined in BellSouth's FCC # 1 Tariff, Section 5.1.1, will apply. If ICG cancels an order for network elements and other services, any costs incurred by BellSouth in conjunction with the provisioning of that order will be recovered in accordance with FCC #1 Tariff, Section 5.4.
- 2.1.8 If ICG modifies an order after being sent a Firm Order Confirmation (FOC) from BellSouth, any costs incurred by BellSouth to accommodate the modification will be reimbursed by ICG.
- 2.1.9 BellSouth will offer Unbundled Voice Loops (UVL) in two different service levels - Service Level One (SL1) and Service Level Two (SL2). SL1 loops will be non-designed, will not have test points, and will not come with any Order

A. M. A.M. W. W.

Coordination (OC) or engineering information/circuit make-up data. Upon issuance of an order in the service order system, SL1 loops will be activated on the due date in the same manner and time frames that BellSouth normally activates POTS-type loops for its customers. If ICG requests work to be done for SL1s that requires BellSouth technicians to work outside normal work hours, overtime charges will be applied according to actual costs based on type of force group required to perform the work, overtime hours worked and any special circumstances.

- 2.1.10 SL2 loops shall have test points, will be designed with a Design Layout Record provided to ICG, and will be provided with Order Coordination. The OC feature will allow ICG to coordinate the installation of the loop with the disconnect of an existing customer's service and/or number portability service. In these cases, BellSouth will perform the order conversion with standard order coordination at its discretion during normal work hours.
- 2.1.11 BellSouth will also offer Unbundled Digital Loops (UDL). They will be designed, will be provisioned with test points (where appropriate), and will come standard with Order Coordination and a Design Layout Record (DLR).
- 2.1.12 As a chargeable option on all loops except UVL-SL1 and UCL, BellSouth will offer Order Coordination - Time Specific (OC-TS). This will allow ICG the ability to specify the time that the coordinated conversion takes place. The OC-TS charge for orders due on the same day at the same location will be applied on a per Local Service Request (LSR) basis.
- 2.1.13 ICG will be responsible for testing and isolating troubles on the loops. Once ICG has isolated a trouble to the BellSouth provided loop, ICG will issue a trouble to BellSouth on the loop. BellSouth will take the actions necessary to repair the loop if a trouble actually exists. BellSouth will repair these loops in the same time frames that BellSouth repairs similarly situated loops to its customers.
- 2.1.14 If ICG reports a trouble on SL1 loops and no trouble actually exists, BellSouth will charge ICG for any dispatching and testing (both inside and outside the CO) required by BellSouth in order to confirm the loop's working status.
- 2.1.15 If ICG reports a trouble on SL2 loops and no trouble actually exists, BellSouth will charge ICG for any dispatching and testing, (outside the CO) required by BellSouth in order to confirm the loop's working status.
- 2.1.15.1 In addition to the UVLs and UDLs, BellSouth shall make available an Unbundled Copper Loop (UCL). The UCL will be a copper twisted pair loop up to eighteen (18) kilofeet in length that is unencumbered by any intervening equipment (e.g., filters, load coils, range extenders, digital loop carrier, or repeaters). The UCL may contain up to 6,000 ft of bridge tap in addition to the loop itself.

- 2.1.15.2 The UCL loop will be a designed circuit, provisioned with a test point and come standard with a DLR. Order Coordination (OC) will be offered as a chargeable option on all UCL loops. Order Coordination Time Specific (OC-TS) will not be offered on UCLs.
- 2.1.15.3 The UCL is a dry cooper loop and is not intended to support any particular telecommunications service. CLEC may use the UCL loop for a variety of services, including xDSL (e.g., ADSL and HDSL) services, by attaching appropriate terminal equipment of CLEC's choosing. CLEC will determine the type of service that will be provided over the loop.
- 2.1.15.4 Because the UCL loop shall be an unbundled loop offering that is separate and distinct from BellSouth's ADSL and HDSL capable loop offerings, CLEC agrees that BellSouth's UCL loop will not be held to the service level and performance expectations that apply to its ADSL and HDSL unbundled loop offerings. BellSouth shall only be obligated to maintain copper continuity and provide balance relative to tip and ring on UCL loops.
- 2.1.15.5 The UCL loop shall be provided to CLEC in accordance with BellSouth's Technical Reference 73600.

2.1.2 Technical Requirements

- 2.1.3 To the extent available within BellSouth's Network at a particular location, BellSouth will offer loops capable of supporting telecommunications services such as: POTS, Centrex, basic rate ISDN, analog PBX, voice grade private line, ADSL, HDSL, DS1 and digital data (up to 64 kb/s). If a requested loop type is not available, then the CLEC can use the Special Construction process to request that BellSouth place facilities or otherwise modify facilities in order to meet the CLEC's request.
- 2.1.3.1 ICG will be responsible for providing BellSouth with a Service Profile Identifier (SPID) associated with a particular ISDN-capable loop and end user. With the SPID, BellSouth will be able to adequately test the circuit and ensure that it properly supports ISDN service.
- 2.1.3.2 The loop will support the transmission, signaling, performance and interface requirements of the services described in 2.1.3 above. It is recognized that the requirements of different services are different, and that a number of types or grades of loops are required to support these services. Services provided over the loop by ICG will be consistent with industry standards and BellSouth's TR73600.
- 2.1.3.3 ICG may utilize the unbundled loops to provide any telecommunication service it wishes. However, BellSouth will only provision, maintain and repair the loops to the standards that are consistent with the type of loop ordered. For example, if

ICG orders an ISDN-capable loop but wants to use the loop for a service other than ISDN, BellSouth will only support that the loop is capable of providing ISDN service. For non-service specific loops (e.g. UCL, loops modified by ICG using the Special Construction process), BellSouth will only support that the loop has copper continuity and balanced tip-and-ring.

- 2.1.3.4 In some instances, ICG will require access to a copper twisted pair loop unfettered by any intervening equipment (e.g., filters, load coils, range extenders, etc.), so that ICG can use the loop for a variety of services by attaching appropriate terminal equipment at the ends. ICG will determine the type of service that will be provided over the loop. In some cases, ICG may be required to pay additional charges for the removal of certain types of equipment. BellSouth's Special Construction process will be used to determine the costs and feasibility of these activities.
- 2.1.3.5 In cases in which ICG has requested that BellSouth remove equipment from the BellSouth loop, BellSouth will no longer be expected to maintain and repair the loop to the standards specified for that loop type in the TR73600 and other standards referenced in this Agreement. BellSouth will only support that these loops provide electrical continuity and balance relative to tip-and-ring.
- 2.1.3.6 ICG, in performance of its obligations pursuant to the preceding Section, shall maintain records that will reflect that pursuant to ICG's request BellSouth has removed certain equipment from BellSouth provided loops and as such the loop may not perform within the technical specifications associated with that loop type. ICG will not report to BellSouth troubles on said loops where the loops are not performing within the technical specifications of that loop type.
- 2.1.3.7 In addition, ICG recognizes there may be instances where a loop modified in this manner may be subjected to normal network configuration changes that may cause the circuit characteristics to be changed and may create an outage of the service that ICG has placed on the loop. If this occurs, BellSouth will work cooperatively with ICG to restore the circuit to its previous modified status as quickly as possible. ICG will pay the Time and Materials costs associated with BellSouth's work efforts needed to bring the loop back to its previous modified status.
- 2.1.4 The loop shall be provided to ICG in accordance with the following Technical References:
- 2.1.4.1 BellSouth's TR73600, Unbundled Local Loop Technical Specification
- 2.1.4.2 Telcordia (formerly BellCore) TR-NWT-000057, Functional Criteria for Digital Loop Carrier Systems, Issue 2, January 1993.

のない

- 2.1.4.3 Telcordia (formerly BellCore) TR-NWT-000393, Generic Requirements for ISDN Basic Access Digital Subscriber Lines.
- 2.1.4.4 ANSI T1.102 1993, American National Standard for Telecommunications -Digital Hierarchy - Electrical Interfaces.
- 2.1.4.5 ANSI T1.403 1989, American National Standard for Telecommunications -Carrier to Customer Installation, DS1 Metallic Interface Specification.

2.2 Integrated Digital Loop Carriers

2.2.1 Where BellSouth uses Integrated Digital Loop Carrier (IDLC) systems to provide the local loop and BellSouth has a suitable alternate facility available, BellSouth will make arrangements to permit ICG to order a contiguous local loop. To the extent it is technically feasible, these arrangements will provide ICG with the capability to serve end users at a level that is at parity with the level of service BellSouth provides its customers. If no alternate facility is available, BellSouth will utilize its Special Construction (SC) process to determine the additional costs required to provision the loop facilities. ICG will then have the option of paying the one-time SC rates to place the loop facilities or ICG may chose some other method of providing service to the end-user (e.g., Resale, private facilities, etc.).

2.3 Network Interface Device

2.3.1 Definition

2.3.1.1 The Network Interface Device (NID) is a single-line termination device or that portion of a multiple-line termination device required to terminate a single line or circuit at the end user customer's premises. The fundamental function of the NID is to establish the official network demarcation point between a carrier and its end-user customer. The NID features two independent chambers or divisions which separate the service provider's network from the end user customer's inside wiring. Each chamber or division contains the appropriate connection points or posts to which the service provider, and the end-user customer each make their connections. The NID provides a protective ground connection, and is capable of terminating cables such as twisted pair cable.

2.3.2 Technical Requirements

- 2.3.2.1 The Network Interface Device shall provide a clean, accessible point of connection for the inside wiring and for the Distribution Media and shall maintain a connection to ground that meets the requirements set forth below.
- 2.3.2.2 The NID shall be capable of transferring electrical analog or digital signals between the end user customer's inside wiring and the Distribution Media.

- 2.3.2.3 All NID posts or connecting points shall be in place, secure, usable and free of any rust or corrosion. The protective ground connection shall exist and be properly installed. The ground wire will also be free of rust or corrosion and have continuity relative to ground.
- 2.3.2.4 The NID shall be capable of withstanding all normal local environmental variations.
- 2.3.2.5 Where feasible, the NID shall be physically accessible to ICG designated personnel. In cases where entrance to the end user's premises is required to give access to the NID, ICG shall obtain entrance permission directly from the end user.
- 2.3.2.6 BellSouth shall offer the NID as a stand-alone component. Additionally, ICG may connect its loop to any spare capacity on the BellSouth NID. Where necessary to comply with an effective Commission order, BellSouth will allow ICG to disconnect the BellSouth loop from the BellSouth NID in order to connect ICG's loop to the BellSouth NID. In these cases, ICG accepts all liability associated with this process and it is ICG's responsibility to make sure the disconnected BellSouth loop is properly grounded.
- 2.3.3 Interface Requirements
- 2.3.3.1 The NID shall be equal to or better than all of the requirements for NIDs set forth in the following technical references:
- 2.3.3.1.1 Telcordia (formerly BellCore) Technical Advisory TA-TSY-000120 "Customer Premises or Network Ground Wire";
- 2.3.3.1.2 Telcordia (formerly BellCore) Generic Requirement GR-49-CORE "Generic Requirements for Outdoor Telephone Network Interface Devices";
- 2.3.3.1.3 Telcordia (formerly BellCore) Technical Requirement TR-NWT-00239 "Indoor Telephone Network Interfaces";
- 2.3.3.1.4 Telcordia (formerly BellCore) Technical Requirement TR-NWT-000937 "Generic Requirements for Outdoor and Indoor Building Entrance."

2.4 Unbundled Loop Concentration (ULC) System

2.4.1 BellSouth will provide to ICG Unbundled Loop Concentration (ULC). Loop concentration systems in the central office concentrate the signals transmitted over local loops onto a digital loop carrier system. The concentration device is placed inside a BellSouth central office. BellSouth will offer ULC with a TR008 interface or a TR303 interface. 2.4.2 ULC will be offered in two sizes. System A will allow up to 96 BellSouth loops to be concentrated onto multiple DS1s. The high speed connection from the concentrator will be at the electrical DS1 level and may connect to ICG at ICG's collocation site. System B will allow up to 192 BellSouth loops to be concentrated onto multiple DS1s. System A may be upgraded to a System B. A minimum of two DS1s is required for each system (i.e., System A requires two DS1s and System B would require an additional two DS1s or four in total). All DS1 interfaces will terminate to the CLEC's collocation space. ULC service is offered with or without concentration and with or without protection. A Line Interface element will be required for each loop that is terminated onto the ULC system. Rates for ULC are as set forth in this Attachment.

2.5 Sub-loop Elements

- 2.5.1 Where facilities permit and where necessary to comply with an effective Commission order, BellSouth shall offer access to its voice grade Unbundled Sub-Loop (USL), Unbundled Sub-Loop Concentration (USLC) System and Unbundled Network Terminating Wire (UNTW) elements.
- 2.5.2 Unbundled Sub-Loop (USL)

2.5.2.1 Definition

- 2.5.2.1.1 The voice grade Unbundled Sub-Loop provides connectivity between the NID component of the sub-loop and the terminal block on the customer-side of a Feeder Distribution Interface (FDI). This termination and cross-connect field may be in the form of an outside plant distribution closure or remote terminal. Riser cable that extends from BellSouth's point-of-entry into a building (e.g., equipment closet, terminal room, etc.) to the NID on a particular floor or office space in a multi-tenant building is also classified as a USL. Unbundled Sub-Loops will be provisioned as voice grade 2-wire or 4-wire circuits and will include a NID.
- 2.5.2.1.2 The Unbundled Sub-Loop will consist of a copper twisted pair. In areas with fiber distribution, Unbundled Sub-Loops cannot be provided.
- 2.5.3 Requirements for All Unbundled Sub-Loops
- 2.5.3.1 Voice grade Unbundled Sub-Loops were originally built as part of the entire voice grade loop from the BellSouth central office to the customer network interface. Therefore, the voice grade Unbundled Sub-Loop may have load coils which are necessary for transmission of voice grade services. The voice grade Unbundled Sub-Loops will be provided in accordance with technical reference TR73600.
- 2.5.3.2 Unbundled Sub-Loop shall support functions associated with provisioning, maintenance and testing of the Unbundled Sub-Loop. In a scenario that involves connection at a BellSouth cross-box located in the field, ICG would be required to

deliver a cable to the BellSouth remote terminal or cross-box to provide continuity to ICG's feeder facilities. This cable would be connected, by a BellSouth technician, to a cross-connect panel within the BellSouth RT/cross-box. ICG's cable pairs can then be connected to BellSouth's USL within the BellSouth cross-box by the BellSouth technician. In a scenario that requires connection in a building equipment room, BellSouth will install a cross connect panel on which access to the requested sub-loops will be connected. The CLEC's cable pairs can then be connected to the Unbundled Sub-Loop pairs on this cross-connect panel by the BellSouth technician.

- 2.5.3.3 BellSouth will provide Unbundled Sub-Loops where possible. Through the firm order Service Inquiry (SI) process, BellSouth will determine if it is feasible to place the required facilities where ICG has requested access to Unbundled Sub-Loops. If existing capacity is sufficient to meet the CLEC demand, then BellSouth will perform the set-up work as described in section 2.5.3.4. If any work must be done to modify existing BellSouth facilities or add new facilities (other than adding the cross-connect panel in a building equipment room as noted in 2.5.3.4) to accommodate ICG's request for Unbundled Sub-Loops, BellSouth will use its Special Construction (SC) process to determine the additional costs required to provision the Unbundled Sub-Loops. ICG will then have the option of paying the one-time SC charge to modify the facilities to meet ICG's request.
- 2.5.3.4 During the initial set-up in a BellSouth cross-connect box in the field, the BellSouth technician will perform the necessary work to splice the CLEC's cable into the cross-connect box. For the set-up inside a building equipment room, BellSouth will perform the necessary work to install the cross-connect panel that will be used to provide access to the requested USLs. Once the set-up is complete, the CLEC requested sub-loop pairs would be provisioned through the service order process based on the submission of a LSR to the LCSC.
- 2.5.4 Interface Requirements
- 2.5.4.1 Unbundled Sub-Loop shall be equal to or better than each of the applicable interface requirements set forth in the following technical reference:
- 2.5.4.1.1 Telcordia (formerly BellCore) TR-NWT-000049, "Generic Requirements for Outdoor Telephone Network Interface Devices," Issued December 1,1994;
- 2.5.5 Unbundled Sub-Loop Concentration System (USLC)
- 2.5.5.1 Where facilities permit and where necessary to comply with an effective Commission order, BellSouth will provide to ICG with the ability to concentrate its sub-loops onto multiple DS1s back to the BellSouth Central Office. The DS1s will then be terminated into ICG's collocation space, TR-008 and TR303 interface standards are available.

- 2.5.5.2 USLC, using the Lucent Series 5 equipment, will be offered in two different systems. System A will allow up to 96 of ICG's sub-loops to be concentrated onto multiple DS1s. System B will allow an additional 96 of ICG's sub-loops to be concentrated onto multiple DS1s. One System A may be supplemented with one System B and they both must be physically located in a single Series 5 dual channel bank. A minimum of two DS1s is required for each system (i.e., System A requires two DS1s and System B would require an additional two DS1s or four in total). The DS1 level facility that connects the RT site with the serving wire center is known as a Feeder Interface. All DS1 Feeder Interfaces will terminate to the CLEC's collocation space within the SWC that serves the RT where the CLEC's sub-loops are connected. USLC service is offered with or without concentration and with or without a protection DS1.
- 2.5.5.3 In these scenarios ICG would be required to place a cross-box, remote terminal (RT), or other similar device and deliver a cable to the BellSouth remote terminal. This cable would be connected, by a BellSouth technician, to a cross-connect panel within the BellSouth RT/cross-box and would allow ICG's sub-loops to then be placed on the ULSC and transported to their collocation space at a DS1 level.
- 2.5.6 Unbundled Network Terminating Wire (UNTW)
- 2.5.6.1 BellSouth agrees to offer its Unbundled Network Terminating Wire (UNTW) to ICG pursuant to the following terms and conditions at rates as set forth in this Attachment.
- 2.5.6.2 Definition
- 2.5.7 UNTW is twisted copper wire that extends from BellSouth's point-of-entry into a multi-dwelling unit (MDU) complex or multi-tenant unit (MTU) complex to the point of demarcation at the end-users location. The UNTW will not include a Network Interface Device (NID).

2.5.8 Requirements

2.5.8.1 BellSouth will retain the first pair of NTW going into each end user premises. BellSouth will offer spare pairs that are available to an end users premises to ICG. Available spare pairs are defined as pairs that are not being utilized by BellSouth or by a third party to provide an end user with working service at the time of ICG's request for UNTW. If no spare pairs are available and the end user is no longer using BellSouth's local service, BellSouth will relinquish the first pair to ICG. If after BellSouth has relinquished the first pair to ICG and the end user decides to change local service providers to BellSouth, ICG will relinquish the first pair back to BellSouth.

- 2.5.8.2 Notwithstanding the foregoing, should BellSouth subsequently require the use of additional pair(s) to provide for the activation of additional lines in an end users premises in response to a request from such end user, ICG agrees to surrender their spare pair(s) upon request by BellSouth.
- 2.5.8.3 If an end user of ICG desires to receive local exchange service from a service provider who is not a Party to this Agreement, and such third party service provider needs access to the BellSouth UNTW to provide local exchange service to the end user, then ICG agrees to surrender the requisite number of its inactive spare pair(s) if no other spare pair is available and upon request by BellSouth.
- 2.5.8.4 If ICG has placed NTW at a location and an end user desires to receive local exchange service from BellSouth and BellSouth needs access to ICG's NTW to provide local exchange service to the end user, then ICG agrees to surrender the requisite number of its spare pair(s) upon request by BellSouth.
- 2.5.8.5 In new construction, where possible, both Parties may at their option and with the property owner's agreement install their own NTW. In existing construction, BellSouth shall not be required to install new or additional NTW beyond existing NTW to provision the services of the CLEC.

2.5.9 Technical Requirements

2.5.9.1 In these scenarios, BellSouth will connect the requested UNTW pairs to a crossconnect panel designed for CLEC access to BellSouth's NTW. ICG will be required to place a cross-box, terminal, or other similar device and deliver a cable to this cross-connect panel. ICG will then connect their cable to the cross-connect panel to access the requested UNTW pairs.

2.6 Dark Fiber

- 2.6.1 BellSouth agrees to offer access to Dark Fiber pursuant to the terms and conditions following and at the rates set forth in this Attachment. In Georgia, BellSouth is not required to construct the fiber if it is not available. In Kentucky, if BellSouth has plans to use the fiber in a three year planning period, there is no requirement to provide it. In all other states, BellSouth is not required to place the fibers if there are no fibers available. The Parties agree that Dark Fiber will be used in the provisioning of local service.
- 2.6.2 Dark Fiber is unused strands of optical fiber. It may be strands of optical fiber existing in aerial or underground structure. No line terminating elements terminated to such strands to operationalize its transmission capabilities will be available. No regeneration or optical amplification will be included with this element.

2.6.3 Requirements

- 2.6.3.1 BellSouth shall make available Dark Fiber where it exists in BellSouth's network and where, as a result of future building or deployment, it becomes available. BellSouth shall offer all Dark Fiber to ICG pursuant to the prices set forth in this Attachment.
- 2.6.3.2 ICG may test the quality of the Dark Fiber to confirm its usability and performance specifications.
- 2.6.3.3 BellSouth shall use its best efforts to provide to ICG information regarding the location, availability and performance of Dark Fiber within ten (10) business days for a records based answer and twenty (20) business days for a field based answer, after receiving a request from ICG ("Request"). Within such time period, BellSouth shall send written confirmation of availability of the Dark Fiber ("Confirmation").
- 2.6.3.4 BellSouth shall use its best efforts to make Dark Fiber available to ICG within thirty (30) business days after it receives written confirmation from ICG that the Dark Fiber previously deemed available by BellSouth is wanted for use by ICG. This includes identification of appropriate connection points (e.g., Light Guide Interconnection (LGX) or splice points) to enable ICG to connect or splice ICG provided transmission media (e.g., optical fiber) or equipment to the Dark Fiber.

2.7 Rates

The prices that ICG shall pay to BellSouth for Network Elements and Other Services are set forth in Exhibit C to this Attachment.

2.8 Operational Support Systems (OSS)

BellSouth has developed and made available the following mechanized systems by which ICG may submit LSRs electronically.

LENS	Local Exchange Navigation System
EDI	Electronic Data Interface
EDI-PC	Electronic Data Interface – Personal Computer
TAG	Telecommunications Access Gateway

LSRs submitted by means of one of these interactive interfaces will incur an OSS electronic ordering charge as specified in the table below. An individual LSR will be identified for billing purposes by its Purchase Order Number (PON). LSRs submitted by means other than one of these interactive interfaces (mail, fax, courier, etc.) will incur a manual order charge as specified in the table below:

And in the local distance

OPERATIONAL SUPPORT SYSTEMS	FL
OSS LSR charge, per LSR received from the CLEC by one of the OSS interactive interfaces	\$3.50
Interactive interfaces	SOMEC
Incremental charge per LSR received from the CLEC by means other than one of the OSS interactive interfaces	\$19.99
	SOMAN

Note: In addition to the OSS charges, applicable discounted service order and related discounted charges apply per the tariff.

2.8.1 Denial/Restoral OSS Charge

In the event ICG provides a list of customers to be denied and restored, rather than an LSR, each location on the list will require a separate PON and, therefore will be billed as one LSR per location.

2.8.2 Cancellation OSS Charge

ICG will incur an OSS charge for an accepted LSR that is later canceled by ICG.

Note: Supplements or clarifications to a previously billed LSR will not incur another OSS charge.

2.8.3 Threshold Billing Plan

The Parties agree that ICG will incur the mechanized rate for all LSRs, both mechanized and manual, if the percentage of mechanized LSRs to total LSRs **meets or** exceeds the threshold percentages shown below:

Year	Ratio: Mechanized/Total LSRs
1999	70%
2000	80%
2001	90%

The threshold plan will be discontinued in 2002.

BellSouth will track the total LSR volume for each CLEC for each quarter. At the end of that time period, a Percent Electronic LSR calculation will be made for that quarter based on the LSR data tracked in the LCSC. If this percentage exceeds the threshold volume, all of that CLECs' future manual LSRs will be billed at the mechanized LSR rate. To allow time for obtaining and analyzing the data and updating the billing system, this billing change will take place on the first day of the second month following the end of the quarter (e.g. May 1 for 1Q, Aug 1 for 2Q, etc.). There will be no adjustments to the amount billed for previously billed LSRs.

3. Switching

All of the negotiated rates, terms and conditions set forth in this Section pertain to the provision of local and tandem switching.

3.1 Local Switching

3.1.1 Definition

Local Switching is the Network Element that provides the functionality required to connect the appropriate originating lines or trunks wired to the Main Distributing Frame (MDF) or Digital Cross Connect (DSX) panel to a desired terminating line or trunk. Such functionality shall include access to all of the features, functions, and capabilities that the underlying BellSouth switch that is providing such Local Switching function is then capable of providing, including but not limited to: line signaling and signaling software, digit reception, dialed number translations, call screening, routing, recording, call supervision, dial tone, switching, telephone number provisioning, announcements, calling features and capabilities (including call processing), CENTREX, Automatic Call Distributor (ACD), Carrier pre-subscription (e.g. long distance carrier, intraLATA toll), Carrier Identification Code (CIC) portability capabilities, testing and other operational features inherent to the switch and switch software. It also provides access to transport, signaling (ISDN User Part (ISUP)) and Transaction Capabilities Application Part (TCAP), and platforms such as adjuncts, Public Safety Systems (911), operator services, Directory Assistance Services and Advanced Intelligent Network (AIN). Remote Switching Module functionality is included in the Local Switching function. The switching capabilities used will be based on the line side features they support. Local Switching will also be capable of routing local, intraLATA, interLATA, and calls to international customer's preferred carrier; call features (e.g., call forwarding) and CENTREX capabilities. Where required to do so in order to comply with an effective Commission order, Local Switching, including the ability to route to ICG's transport facilities, dedicated facilities and systems, shall be unbundled from all other Network Elements and other services, i.e., Operator Systems, Common (Shared) Transport, and Dedicated Transport. BellSouth and ICG shall continue to work with the appropriate industry groups to develop a long-term solution for selective routing.

3.1.1.1 A featureless port is one that has a line port, switching functionality, and an interoffice port. A featured port is a port that includes all features then capable or a number of then capable features specifically requested by ICG. Any features that are not currently then capable but are technically feasible through the switch can be requested through the BFR process.

- 3.1.1.2 Where required to do so in order to comply with an effective Commission order, BellSouth will provide to ICG purchasing local BellSouth switching and reselling BellSouth local exchange service under Attachment 1, selective routing of calls to a requested directory assistance services platform or operator services platform. ICG customers may use the same dialing arrangements as BellSouth customers, but obtain a ICG branded service.
- 3.1.2 Technical Requirements
- 3.1.2.1 The requirements set forth in this Section apply to Local Switching, but not to the Data Switching function of Local Switching.
- 3.1.2.2 Local Switching shall be equal to or better than the requirements for Local Switching set forth in Telcordia (formerly BellCore)'s Local Switching Systems General Requirements (FR-NWT-000064).
- 3.1.2.3 When applicable, BellSouth shall route calls to the appropriate trunk or lines for call origination or termination.
- 3.1.2.4 Subject to this section, BellSouth shall route calls on a per line or per screening class basis to (1) BellSouth platforms providing Network Elements or additional requirements (2) Operator Services platforms, (3) Directory Assistance platforms, and (4) Repair Centers. Any other routing requests by ICG will be made pursuant to the Bona Fide Request/ New Business Request Process as set forth in General Terms and Conditions.
- 3.1.2.5 BellSouth shall provide unbranded recorded announcements and call progress tones to alert callers of call progress and disposition.
- 3.1.2.6 BellSouth shall activate service for an ICG customer or network interconnection on any of the Local Switching interfaces. This includes provisioning changes to change a customer from BellSouth's services to ICG's services without loss of switch feature functionality as defined in this Agreement.
- 3.1.2.7 BellSouth shall perform routine testing (e.g., Mechanized Loop Tests (MLT) and test calls such as 105, 107 and 108 type calls) and fault isolation on a mutually agreed upon schedule.
- 3.1.2.8 BellSouth shall repair and restore any equipment or any other maintainable component that may adversely impact Local Switching.
- 3.1.2.9 BellSouth shall control congestion points such as those caused by radio station call-ins, and network routing abnormalities. All traffic shall be restricted in a non discriminatory manner.

- 3.1.2.10 BellSouth shall perform manual call trace and permit customer originated call trace.
- 3.1.2.11 Special Services provided by BellSouth will include the following:
- 3.1.2.11.1 Telephone Service Prioritization;
- 3.1.2.11.2 Related services for handicapped;
- 3.1.2.11.3 Soft dial tone where required by law; and
- 3.1.2.11.4 Any other service required by law.
- 3.1.2.12 BellSouth shall provide Switching Service Point (SSP) capabilities and signaling software to interconnect the signaling links destined to the Signaling Transfer Point Switch (STP). These capabilities shall adhere to Telcordia (formerly BellCore) specifications TCAP (GR-1432-CORE), ISUP(GR-905-CORE), Call Management (GR-1429-CORE), Switched Fractional DS1 (GR-1357-CORE), Toll Free Service (GR-1428-CORE), Calling Name (GR-1597-CORE), Line Information Database (GR-954-CORE), and Advanced Intelligent Network (GR-2863-CORE).
- 3.1.2.13 BellSouth shall provide interfaces to adjuncts through Telcordia (formerly BellCore) standard interfaces. These adjuncts can include, but are not limited to, the Service Circuit Node and Automatic Call Distributors.
- 3.1.2.14 BellSouth shall provide performance data regarding a customer line, traffic characteristics or other measurable elements to ICG, upon a reasonable request from ICG. CLEC will pay BellSouth for all costs incurred to provide such performance data through the Business Opportunity Request process.
- 3.1.2.15 BellSouth shall offer Local Switching that provides feature offerings at parity to those provided by BellSouth to itself or any other Party. Such feature offerings shall include but are not limited to:
- 3.1.2.15.1 Basic and primary rate ISDN;
- 3.1.2.15.2 Residential features;
- 3.1.2.15.3 Customer Local Area Signaling Services (CLASS/LASS);
- 3.1.2.15.4 CENTREX (including equivalent administrative capabilities, such as customer accessible reconfiguration and detailed message recording); and
- 3.1.2.15.5 Advanced intelligent network triggers supporting ICG and BellSouth service applications.

- 3.1.3 BellSouth shall offer to ICG all AIN triggers in connection with its SMS/SCE offering which are supported by BellSouth for offering AIN-based services. Triggers that are currently available are:
- 3.1.3.1.1.1 Off-Hook Immediate
- 3.1.3.1.1.2 Off-Hook Delay
- 3.1.3.1.1.3 Termination Attempt
- 3.1.3.1.1.4 6/10 Public Office Dialing Plan
- 3.1.3.1.1.5 Feature Code Dialing
- 3.1.3.1.1.6 Customer Dialing Plan
- 3.1.3.1.2 When the following triggers are supported by BellSouth, BellSouth will make these triggers available to ICG:
- 3.1.3.1.2.1 Private EAMF Trunk
- 3.1.3.1.2.2 Shared Interoffice Trunk (EAMF, SS7)
- 3.1.3.1.2.3 N11
- 3.1.3.1.2.4 Automatic Route Selection
- 3.1.3.2 Where capacity exists, BellSouth shall assign each ICG customer line the class of service designated by ICG (e.g., using line class codes or other switch specific provisioning methods), and shall route directory assistance calls from ICG customers to ICG directory assistance operators at ICG's option.
- 3.1.3.3 Where capacity exists, BellSouth shall assign each ICG customer line the class of services designated by ICG (e.g., using line class codes or other switch specific provisioning methods) and shall route operator calls from ICG customers to ICG operators at ICG's option. For example, BellSouth may translate 0- and 0+ intraLATA traffic, and route the call through appropriate trunks to an ICG Operator Services Position System (OSPS). Calls from Local Switching must pass the ANI-II digits unchanged.
- 3.1.3.4 Local Switching shall be offered in accordance with the requirements of the following technical references:
- 3.1.3.4.1 Telcordia (formerly BellCore) GR-1298-CORE, AIN Switching System Generic Requirements, as implemented in BellSouth's switching equipment;

- 3.1.3.4.2 Telcordia (formerly BellCore) GR-1299-CORE, AIN Switch-Service Control Point (SCP)/Adjunct Interface Generic Requirements;
- 3.1.3.4.3 Telcordia (formerly BellCore) TR-NWT-001284, AIN 0.1 Switching System Generic Requirements;
- 3.1.3.4.4 Telcordia (formerly BellCore) SR-NWT-002247, AIN Release 1 Update.
- 3.1.4 Interface Requirements
- 3.1.4.1 BellSouth shall provide the following interfaces to loops:
- 3.1.4.2 Standard Tip/Ring interface including loopstart or groundstart, on-hook signaling (e.g., for calling number, calling name and message waiting lamp);
- 3.1.4.3 Coin phone signaling;
- 3.1.4.4 Basic Rate Interface ISDN adhering to appropriate Telcordia (formerly BellCore) Technical Requirements;
- 3.1.4.5 Two-wire analog interface to PBX;
- 3.1.4.5.1 Four-wire analog interface to PBX;
- 3.1.4.6 Four-wire DS1 interface to PBX or customer provided equipment (e.g. computers and voice response systems);
- 3.1.4.7 Primary Rate ISDN to PBX adhering to ANSI standards Q.931, Q.932 and appropriate Telcordia (formerly BellCore) Technical Requirements;
- 3.1.4.8 Switched Fractional DS1 with capabilities to configure Nx64 channels (where N = 1 to 24); and
- 3.1.4.9 Loops adhering to Telcordia (formerly BellCore) TR-NWT-08 and TR-NWT-303 specifications to interconnect Digital Loop Carriers.
- 3.1.4.10 BellSouth shall provide access to the following but not limited to:
- 3.1.4.11 SS7 Signaling Network or Multi-Frequency trunking if requested by ICG;
- 3.1.4.12 Interface to ICG operator services systems or Operator Services through appropriate trunk interconnections for the system; and
- 3.1.4.13 Interface to ICG Directory Assistance Services through the ICG switched network or to Directory Assistance Services through the appropriate trunk interconnections for the system; and 950 access or other ICG required access to interexchange carriers as requested through appropriate trunk interfaces.

3.2 Tandem Switching

3.2.1 Definition

Tandem Switching is the function that establishes a communications path between two switching offices through a third switching office (the Tandem switch).

3.2.2 Technical Requirements

- 3.2.2.1 Tandem Switching shall have the same capabilities or equivalent capabilities as those described in Bell Communications Research TR-TSY-000540 Issue 2R2, Tandem Supplement, 6/1/90. The requirements for Tandem Switching include, but are not limited to the following:
- 3.2.2.1.1 Tandem Switching shall provide signaling to establish a tandem connection;
- 3.2.2.1.2 Tandem Switching will provide screening as jointly agreed to by ICG and BellSouth;
- 3.2.2.1.3 Tandem Switching shall provide Advanced Intelligent Network triggers supporting AIN features where such routing is not available from the originating end office switch, to the extent such Tandem switch has such capability;
- 3.2.2.1.4 Tandem Switching shall provide access to Toll Free number portability database as designated by ICG;
- 3.2.2.1.5 Tandem Switching shall provide all trunk interconnections discussed under the "Network Interconnection" section (e.g., SS7, MF, DTMF, DialPulse, PRI-ISDN, DID, and CAMA-ANI (if appropriate for 911));
- 3.2.2.1.5.1 Tandem Switching shall provide connectivity to PSAPs where 911 solutions are deployed and the tandem is used for 911; and
- 3.2.2.1.5.2 Where appropriate, Tandem Switching shall provide connectivity to transit traffic to and from other carriers.
- 3.2.2.1.6 Tandem Switching shall accept connections (including the necessary signaling and trunking interconnections) between end offices, other tandems, IXCs, ICOs, CAPs and CLEC switches.
- 3.2.2.1.7 Tandem Switching shall provide local tandeming functionality between two end offices including two offices belonging to different CLEC's (e.g., between a CLEC end office and the end office of another CLEC).
- 3.2.2.1.8 Tandem Switching shall preserve CLASS/LASS features and Caller ID as traffic is processed.

- 3.2.2.1.9 Tandem Switching shall record billable events and send them to the area billing centers designated by ICG. Tandem Switching will provide recording of all billable events as jointly agreed to by ICG and BellSouth.
- 3.2.2.1.10 Upon a reasonable request from ICG, BellSouth shall perform routine testing and fault isolation on the underlying switch that is providing Tandem Switching and all its interconnections. The results and reports of the testing shall be made immediately available to ICG.
- 3.2.2.1.11 BellSouth shall maintain ICG's trunks and interconnections associated with Tandem Switching at least at parity to its own trunks and interconnections.
- 3.2.2.1.12 BellSouth shall control congestion points and network abnormalities. All traffic will be restricted in a non discriminatory manner.
- 3.2.2.1.13 Selective Call Routing through the use of line class codes is not available through the use of tandem switching. Selective Call Routing through the use of line class codes is an end office capability only. Detailed primary and overflow routing plans for all interfaces available within BellSouth's switching network shall be mutually agreed to by ICG and BellSouth.
- 3.2.2.1.14 Tandem Switching shall process originating toll-free traffic received from ICG's local switch.
- 3.2.2.1.15 In support of AIN triggers and features, Tandem Switching shall provide SSP capabilities when these capabilities are not available from the Local Switching Network Element, to the extent such Tandem Switch has such capability.
- 3.2.2.2 Interface Requirements
- 3.2.2.2.1 Tandem Switching shall provide interconnection to the E911 PSAP where the underlying Tandem is acting as the E911 Tandem.
- 3.2.2.2.2 Tandem Switching shall interconnect, with direct trunks, to all carriers with which BellSouth interconnects.
- 3.2.2.2.3 BellSouth shall provide all signaling necessary to provide Tandem Switching with no loss of feature functionality.
- 3.2.2.4 Tandem Switching shall interconnect with ICG's switch, using two-way trunks, for traffic that is transiting via BellSouth's network to interLATA or intraLATA carriers. At ICG's request, Tandem Switching shall record and keep records of traffic for billing.
- 3.2.2.2.5 Tandem Switching shall provide an alternate final routing pattern for ICG's traffic overflowing from direct end office high usage trunk groups.

- 3.2.2.3 Tandem Switching shall meet or exceed (i.e., be more favorable to ICG) each of the requirements for Tandem Switching set forth in the following technical references:
- 3.2.2.3.1 Bell Communications Research TR-TSY-000540 Issue 2R2, Tandem Supplement, 6/1/90;
- 3.2.2.3.2 GR-905-CORE covering CCSNIS;
- 3.2.2.4 GR-1429-CORE for call management features; and GR-2863-CORE and Telcordia (formerly BellCore) GR-2902-CORE covering CCS AIN interconnection.
- 3.3 Packet Switching: BellSouth will provide to ICG unbundled access to its packet switching pursuant to the terms and conditions contained in this section 3.3 and only in those instances when the conditions set forth in 47 C.F.R. §51.319(c)(3) are satisfied
- 3.3.2 Description
- 3.3.2.1 Frame Relay is a connection oriented packet mode service consisting of four basic elements: the User Network Interface (UNI); the Network-Network Interface (NNI); the Data Link Connection Identifier (DLCI); and Committed Information Rate (CIR).
- 3.3.2.2 Frame Relay provides the end user interface to the BellSouth frame relay switch network. Frame Relay NNI provides the interface between the BellSouth frame relay switch network and the other carrier's frame relay switch network. UNI and NNI switch ports are available at line rate of 56 and 64 kbps (DSO), 1.536 Mbps (DS1) and 44.210 Mbps (DS3).
- 3.3.2.3 Frame Relay offers one version of service, Permanent Virtual Connection (PVC). A PVC is created when two DLCIs are mapped together. A DLCI is a logical address that is locally significant to a UNI or NNI port interface on the switch. Each DLCI represents a PVC segment across the network. PVC Frame Relay service allows the customer to set up point-to-point virtual circuits through the network.
- 3.3.2.4 A PVC is provisioned via a service order when service is established and taken down when service is discontinued.
- 3.3.2.5 The DLCIs reflected on a service order to establish a PVC may reside on UNI or NNI ports that are on the same or different switches located within the same central office.

3.3.2.6 Frame Relay Committed Information Rate (CIR) is an element associated with a PVC that is designed to provide the customer with a sustained throughput under normal conditions. CIR is offered at the following speeds:

0 Bps	Over 0 thru 32 Kbps	
Over 32 thru 56 Kbps	Over 56 thru 64 Kbps	
Over 64 thru 128 Kbps	Over 128 thru 256 Kbps	
Over 256 thru 384 Kbps	Over 384 thru 512 Kbps	
Over 512 thru 768 Kbps	Over 768 thru 1.536 Mbps	
Over 1.536 thru 4 Mbps	Over 4 thru 10 Mbps	
Over 10 thru 16 Mbps	Over 16 thru 34 Mbps	
Over 34 thru 44.210 Mbps		

- 3.3.2.7 A CIR must be selected for each DLCI. A CIR selected with a value greater than zero has a separate charge from the DLCI charge. Two DLCIs that are mapped together to form a PVC must have the same CIR.
- 3.3.2.8 Frames submitted at a rate above the subscribed CIR will be marked as "discard eligible" (DE) and if network congestion occurs, are subject to being dropped by the network.
- 3.3.2.9 If CIR is set as equal to zero, then all frames will be marked DE, however, in the absence of network congestion, DE marked frames will be transported with the same reliability as frames not marked DE.
- 3.3.2.10 CIR value selected cannot exceed the minimum transmission speed of the link at either end of the PVC.
- 3.3.2.11 Miscellaneous Service Features
- 3.3.2.11.1 A Feature Change Charge applies whenever a change is made (at the customer's request) to a PVC within a single network configuration at a central office. If multiple changes may be caused by such actions, only one Feature Change Charge will apply.
- 3.3.2.11.2 Transfer of Service. When a change to the customer of record is requested, Transfer of Service charges will apply. Charges are applied on a Billing Account Number (BAN).
- 3.3.2.12 Technical Interface Requirements and Specifications
- 3.3.2.12.1 Frame Relay is in compliance with various industry standards as follows:

- 3.3.2.12.1.1 ANSI T1.617-1991, "Integrated Services Digital Network (ISDN) –Digital Subscriber Signaling System No. 1 (DSS1) – Signaling Specification for Frame Relay Service", and
- 3.3.2.12.1.2 ANSI T1.618-1991, "Integrated Services Digital Network (ISDN) –Core Aspects of Frame Relay Bearer Service";
- 3.3.2.12.1.3 Document No. 001-208966, "Frame Relay Specification with Extension Based on Proposed T1S1 Standards", Digital Equipment Corporation, Northern Telecom, Inc., and StrataCom, Inc.; and
- 3.3.2.12.1.4 Frame Relay Forum Document FRF.2, Frame Relay Network-to-Network Phase 1 Implementation Agreement.
- 3.3.2.12.1.5 All UNI local channel facilities must be in conformance with ANSI standards T1.617-1991, T1.618-1991.
- 3.3.2.12.1.6 All NNI local channel facilities must be in conformance with ANSI standards and Bellcore Technical Reference TR-TSV-001370.
- 3.3.2.12.1.7 Performance specifications for BellSouth FRS are contained in: BellSouth Technical Reference 73587, Frame Relay Service Interface and Performance Specifications.

3.4 Rates

The prices that ICG shall pay to BellSouth for Network Elements and Other Services are set forth in Exhibit C to this Attachment.

3.4 **Operational Support Systems (OSS)**

BellSouth has developed and made available the following mechanized systems by which ICG may submit LSRs electronically.

LENS	Local Exchange Navigation System
EDI	Electronic Data Interface
EDI-PC	Electronic Data Interface – Personal Computer
TAG	Telecommunications Access Gateway

LSRs submitted by means of one of these interactive interfaces will incur an OSS electronic ordering charge as specified in the table below. An individual LSR will be identified for billing purposes by its Purchase Order Number (PON). LSRs submitted by means other than one of these interactive interfaces (mail, fax, courier, etc.) will incur a manual order charge as specified in the table below:

Attachment 2 Page 27

OPERATIONAL SUPPORT SYSTEMS	AL, GA, LA, MS, SC	FL, KY, NC, TN
OSS LSR charge, per LSR received from the CLEC by one of the OSS interactive interfaces	\$3.50	\$3.50
	SOMEC	SOMEC
Incremental charge per LSR received from the CLEC by means other than one of the OSS	See applicable rate element	\$19.99
interactive interfaces		SOMAN

Note: In addition to the OSS charges, applicable discounted service order and related discounted charges apply per the tariff.

3.4.1	Denial/Restoral OSS Charge
	In the event ICG provides a list of customers to be denied and restored, rather than an LSR, each location on the list will require a separate PON and, therefore will be billed as one LSR per location.
3.4.2	Cancellation OSS Charge
	ICG will incur an OSS charge for an accepted LSR that is later canceled by ICG.
	Note: Supplements or clarifications to a previously billed LSR will not incur another OSS charge.
3.4.3	Network Elements and Other Services Manual Additive
3.4.3.4	The Commissions in Alabama, Georgia, Louisiana, Mississippi and South Carolina have ordered incremental manual non-recurring charges (NRC) for Network Elements and Other Services ordered by means other than one of the interactive interfaces. These ordered Network Elements and Other Services manual additive NRCs will apply in these states, rather than the charge per LSR.
3.4.4	Threshold Billing Plan
	The Parties agree that ICG will incur the mechanized rate for all LSRs, both

The Parties agree that ICG will incur the mechanized rate for all LSRs, both mechanized and manual, if the percentage of mechanized LSRs to total LSRs **meets or** exceeds the threshold percentages shown below:

Year	Ratio: Mechanized/Total LSRs
1999	70%
2000	80%
2001	90%
2001	90%

The threshold plan will be discontinued in 2002.

BellSouth will track the total LSR volume for each CLEC for each quarter. At the end of that time period, a Percent Electronic LSR calculation will be made for that

quarter based on the LSR data tracked in the LCSC. If this percentage exceeds the threshold volume, all of that CLECs' future manual LSRs will be billed at the mechanized LSR rate. To allow time for obtaining and analyzing the data and updating the billing system, this billing change will take place on the first day of the second month following the end of the quarter (e.g. May 1 for 1Q, Aug 1 for 2Q, etc.). There will be no adjustments to the amount billed for previously billed LSRs.

4. Transport and Dark Fiber

All of the negotiated rates, terms and conditions set forth in this Section pertain to the provision of unbundled transport and dark fiber.

4.1 Transport

4.1.1 Definition of Common (Shared) Transport

Common (Shared) Transport is an interoffice transmission path between two BellSouth end-offices, BellSouth end-office and a local tandem, or between two local tandems. Where BellSouth Network Elements are connected by intra-office wiring, such wiring is provided as a part of the Network Elements and is not Common (Shared) Transport. Common (Shared) Transport consists of BellSouth inter-office transport facilities and is unbundled from local switching.

- 4.1.2 Technical Requirements of Common (Shared) Transport
- 4.1.2.1 Common (Shared) Transport provided on DS1 or VT1.5 circuits, shall, at a minimum, meet the performance, availability, jitter, and delay requirements specified for Central Office to Central Office ("CO to CO") connections in the appropriate industry standards.
- 4.1.2.2 Common (Shared) Transport provided on DS3 circuits, STS-1 circuits, and higher transmission bit rate circuits, shall, at a minimum, meet the performance, availability, jitter, and delay requirements specified for CO to CO connections in the appropriate industry standards.
- 4.1.2.3 BellSouth shall be responsible for the engineering, provisioning, and maintenance of the underlying equipment and facilities that are used to provide Common (Shared) Transport.
- 4.1.2.4 At a minimum, Common (Shared) Transport shall meet all of the requirements set forth in the following technical references (as applicable for the transport technology being used):

4.1.2.4.1	ANSI T1.101-1994, American National Standard for Telecommunications - Synchronization Interface Standard Performance and Availability;
4.1.2.5	ANSI T1.102-1993, American National Standard for Telecommunications - Digital Hierarchy - Electrical Interfaces;
4.1.2.6	ANSI T1.102.01-199x, American National Standard for Telecommunications - Digital Hierarchy - VT1.5;
4.1.2.7	ANSI T1.105-1995, American National Standard for Telecommunications - Synchronous Optical Network (SONET) - Basic Description including Multiplex Structure, Rates and Formats;
4.1.2.8	ANSI T1.105.01-1995, American National Standard for Telecommunications - Synchronous Optical Network (SONET) - Automatic Protection Switching;
4.1.2.9	ANSI T1.105.02-1995, American National Standard for Telecommunications - Synchronous Optical Network (SONET) - Payload Mappings;
4.1.2.10	ANSI T1.105.03-1994, American National Standard for Telecommunications - Synchronous Optical Network (SONET) - Jitter at Network Interfaces;
4.1.2.11	ANSI T1.105.03a-1995, American National Standard for Telecommunications - Synchronous Optical Network (SONET): Jitter at Network Interfaces - DS1 Supplement;
4.1.2.12	ANSI T1.105.05-1994, American National Standard for Telecommunications - Synchronous Optical Network (SONET) - Tandem Connection;
4.1.2.13	ANSI T1.105.06-199x, American National Standard for Telecommunications - Synchronous Optical Network (SONET) - Physical Layer Specifications;
41214	ANSI T1 105 07-199x American National Standard for Telecommunications -

- ANSI 11.105.07-199x, American National Standard for Telecommunications 4.1.2.14 Synchronous Optical Network (SONET) - Sub STS-1 Interface Rates and ŕ Formats:
- 4.1.2.15 ANSI T1.105.09-199x, American National Standard for Telecommunications -Synchronous Optical Network (SONET) - Network Element Timing and Synchronization;
- ANSI T1.106-1988, American National Standard for Telecommunications -4.1.2.16 Digital Hierarchy - Optical Interface Specifications (Single Mode);
- ANSI T1.107-1988, American National Standard for Telecommunications -4.1.2.17 Digital Hierarchy - Formats Specifications;

4.1.2.18	ANSI T1.107a-1990 - American National Standard for Telecommunications -
	Digital Hierarchy - Supplement to Formats Specifications (DS3 Format
	Applications);

- 4.1.2.19 ANSI T1.107b-1991 American National Standard for Telecommunications -Digital Hierarchy - Supplement to Formats Specifications;
- 4.1.2.20 ANSI T1.117-1991, American National Standard for Telecommunications -Digital Hierarchy - Optical Interface Specifications (SONET) (Single Mode -Short Reach);
- 4.1.2.21 ANSI T1.403-1989, Carrier to Customer Installation, DS1 Metallic Interface Specification;
- 4.1.2.22 ANSI T1.404-1994, Network-to-Customer Installation DS3 Metallic Interface Specification;
- 4.1.2.23 ITU Recommendation G.707, Network node interface for the synchronous digital hierarchy (SDH);
- 4.1.2.24 ITU Recommendation G.704, Synchronous frame structures used at 1544, 6312, 2048, 8488 and 44736 kbit/s hierarchical levels;
- 4.1.2.25 Telcordia (formerly BellCore) FR-440 and TR-NWT-000499, Transport Systems Generic Requirements (TSGR): Common Requirements;
- 4.1.2.26 Telcordia (formerly BellCore) GR-820-CORE, Generic Transmission Surveillance: DS1 & DS3 Performance;
- 4.1.2.27 Telcordia (formerly BellCore) GR-253-CORE, Synchronous Optical Network Systems (SONET); Common Generic Criteria;
- 4.1.2.28 Telcordia (formerly BellCore) TR-NWT 000507, Transmission, Section 7, Issue 5 (Telcordia (formerly BellCore), December 1993). (A module of LSSGR, FR-NWT-000064.);
- 4.1.2.29 Telcordia (formerly BellCore) TR-NWT-000776, Network Interface Description for ISDN Customer Access;
- 4.1.2.30 Telcordia (formerly BellCore) TR-INS-000342, High-Capacity Digital Special Access Service-Transmission Parameter Limits and Interface Combinations, Issue 1 February 1991;
- 4.1.2.31 Telcordia (formerly BellCore) ST-TEC 000052, Telecommunications Transmission Engineering Textbook, Volume 2: Facilities, Third Edition, Issue I May 1989;

「「「

4.1.2.32 Telcordia (formerly BellCore) ST-TEC-000051, Telecommunications Transmission Engineering Textbook Volume 1: Principles, Third Edition. Issue 1 August 1987.

4.2 **Dedicated Transport**

- 4.2.1 Definitions
- 4.2.2 Dedicated Transport is defined as BellSouth transmission facilities dedicated to a particular customer or carrier that provide telecommunications between wire centers owned by BellSouth or requesting telecommunications carriers, or between switches owned by BellSouth or requesting telecommunications carriers.
- 4.2.3 Unbundled Local Channel
- 4.2.4 Unbundled Local Channel is the dedicated transmission path between ICG's Point of Presence and the BellSouth Serving Wire Center's collocation.
- 4.2.5 Unbundled Interoffice Channel.
- 4.2.6 Unbundled Interoffice Channel is the dedicated transmission path that provides telecommunication between BellSouth's Serving Wire Centers' collocations.
- **4.2.7** BellSouth shall offer Dedicated Transport in each of the following ways:
- 4.2.7.1 As capacity on a shared UNE facility.
- 4.2.7.2 As a circuit (e.g., DS0, DS1, DS3) dedicated to ICG. This circuit shall consist of an Unbundled Local Channel or an Unbundled Interoffice Channel or both.
- 4.2.8 When Dedicated Transport is provided it shall include:
- 4.2.8.1 Transmission equipment such as, line terminating equipment, amplifiers, and regenerators;
- 4.2.8.2 Inter-office transmission facilities such as optical fiber, copper twisted pair, and coaxial cable.
- 4.2.9 Rates for Dedicated Transport are listed in this Attachment. For those states that do not contain rates in this Attachment the rates in the applicable State Access Tariff will apply as interim rates. When final rates are developed, these interim rates will be subject to true-up, and the Parties will amend the Agreement to reflect the new rates.
- 4.2.10 Technical Requirements

a.

4.2.10.1	This Section sets forth technical requirements for all Dedicated Transport.
4.2.10.2	When BellSouth provides Dedicated Transport, the entire designated transmission service (e.g., DS0, DS1, DS3) shall be dedicated to ICG designated traffic.
4.2.10.3	BellSouth shall offer Dedicated Transport in all technologies that become available including, but not limited to, (1) DS0, DS1 and DS3 transport services, and (2) SONET at available transmission bit rates.
4.2.10.4	For DS1 or VT1.5 circuits, Dedicated Transport shall, at a minimum, meet the performance, availability, jitter, and delay requirements specified for Customer Interface to Central Office ("CI to CO") connections in the appropriate industry standards.
4.2.10.5	Where applicable, for DS3, Dedicated Transport shall, at a minimum, meet the performance, availability, jitter, and delay requirements specified for CI to CO connections in the appropriate industry standards.
4.2.10.6	BellSouth shall offer the following interface transmission rates for Dedicated Transport:
4.2.10.6.1	DS0 Equivalent;
4.2.10.6.2	DS1 (Extended SuperFrame - ESF);
4.2.10.6.3	DS3 (signal must be framed);
4.2.10.6.4	SDH (Synchronous Digital Hierarchy) Standard interface rates in accordance with International Telecommunications Union (ITU) Recommendation G.707 and Plesiochronous Digital Hierarchy (PDH) rates per ITU Recommendation G.704.
4.2.10.6.5	When Dedicated Transport is provided, BellSouth shall design it according to BellSouth's network infrastructure to allow for the termination points specified by ICG.
4.2.11	National References:
4.2.11.1	ANSI T1.101-1994 American National Standard for Telecommunications – Synchronization Interface for Digital Networks;
4.2.11.2	ANSI T1.105-1995 American National Standard for Telecommunications – Synchronous Optical Network (SONET) – Basic Description including Multiplex Structure, Rates, and Formats;
4.2.11.3	ANSI T1.105.01-1995 American National Standard for Telecommunications – Synchronous Optical Network (SONET) – Automatic Protection Switching;

.

4.2.11.4	ANSI T1.105.02-1995 American National Standard for Telecommunications – Synchronous Optical Network (SONET) – Payload Mappings;
4.2.11.5	ANSI T1.105.03-1994 American National Standard for Telecommunications – Synchronous Optical Network (SONET) – Jitter at Network Interfaces;
4.2.11.6	ANSI T1.105.03a-1995 American National Standard for Telecommunications – Synchronous Optical Network (SONET) – Jitter at Network Interfaces – DS1 Supplement;
4.2.11.7	ANSI T1.107-1995 American National Standard for Telecommunications – Digital Hierarchy – Formats Specifications;
4.2.11.8	ANSI T1.403-1995 American National Standard for Telecommunications – Network-to-Customer Installation – DS1 Metallic Interface;
4.2.11.9	ANSI T1.404-1994 American National Standard for Telecommunications – Network-to-Customer Installation – DS3 Metallic Interface Specification;
4.2.11.10	ANSI T1.404a-1996 American National Standard for Telecommunications – Network-to-Customer Installation – DS3 Metallic Interface Specification (supplement);
4.2.11.11	IEC 825-1 Safety of Laser Products, Part 1: Equipment classifications, requirements and user's guide, First Edition, 1999-11;
4.2.11.12	IEC 825-2 Safety of Laser Products, Part 2: Safety of optical fiber communication systems, First Edition, 1993-09;
4.2.11.13	ANSI T1.102-1993, American National Standard for Telecommunications – Digital Hierarchy – Electrical Interfaces;
4.2.11.14	ANSI T1.107-1995, American National Standard for Telecommunications – Digital Hierarchy – Formats Specifications;
4.2.11.15	Telecordia (formerly Bellcore) Technical Documents:
4.2.11.15.1	GR-20-CORE Generic Requirements for Optical Fiber and Optical Fiber Cables, Issue 1, December 1994;
4.2.11.15.2	GR-253-CORE Synchronous Optical Network (SONET) Transport Systems: Common Criteria Physical Layer, Issue 1, December 1994;

- 4.2.11.15.3 GR-342-CORE High-Capacity Digital Special Access Service Transmission Parameter Limits and Interface Combination, Issue 1, December 1995;
- 4.2.11.15.4 GR-436-CORE Digital Network Synchronization Plan, Issue 1, June 1994
- 4.2.11.15.5 GR-1365-CORE SONET Private Line Service Interface Generic Criteria for End Users, Issue 1, December 1994;
- 4.2.11.15.6 Telecordia (formerly Bellcore) FR-440 and TR-NWT-000499, Transport Systems Generic Requirements (TSGR): Common Requirements;
- 4.2.11.15.7 Telecordia (formerly Bellcore) GR-820-CORE, Generic Transmission Surveillance; DS1 & DS3 Performance;
- 4.2.11.15.8 Telecordia (formerly Bellcore) TR-NWT 000507, Transmission, Section 7, Issue 5 (Telecordia (formerly BellCore), December 1993). (A module of LSSGR, FR-NWT-000064.);
- 4.2.11.15.9 Telecordia (formerly Bellcore) GR-342-CORE, High-Capacity Digital Special Access Service-Transmission Parameter Limits and Interface Combinations, Issue 1 December 1995;
- 4.2.11.15.10 Telecordia (formerly Bellcore) ST-TEC 000052, Telecommunications Transmission Engineering Textbook, Volume 2: Facilities, Third Edition, Issue 1 May 1989;
- 4.2.11.15.11 Telecorida (formerly Bellcore) ST-TEC-000051, Telecommunications Transmission Engineering Textbook Volume 1: Principles, Third Edition. Issue 1, August 1987;
- 4.2.11.15.12 BellSouth Technical References:
- 4.2.11.15.13 TR-TSY-000191 Alarm Indication Signals Requirements and Objectives, Issue 1, May 1986.
- 4.2.11.15.14 TR 73501 LightGate[®]Service Interface and Performance Specifications, Issue D, June 1995.
- 4.2.11.15.15 TR 73525 MegaLink[®]Service, MegaLink Channel Service & MegaLink Plus Service Interface and Performance Specifications, Issue C, May 1996.
- 4.3 Dark Fiber
- 4.3.1 BellSouth agrees to offer access to Dark Fiber pursuant to the terms and conditions following and at the rates set forth in this Attachment. In Georgia,

State of the second sec

BellSouth is not required to construct the fiber if it is not available. In Kentucky, if BellSouth has plans to use the fiber in a three year planning period, there is no requirement to provide it. In all other states, BellSouth is not required to place the fibers if there are no fibers available. The Parties agree that Dark Fiber will be used in the provisioning of local service.

4.3.2 Dark Fiber is unused strands of optical fiber. It may be strands of optical fiber existing in aerial or underground structure. No line terminating elements terminated to such strands to operationalize its transmission capabilities will be available. No regeneration or optical amplification will be included with this element.

4.3.3 Requirements

- 4.3.3.1 BellSouth shall make available Dark Fiber where it exists in BellSouth's network and where, as a result of future building or deployment, it becomes available.
 BellSouth shall offer all Dark Fiber to ICG pursuant to the prices set forth in this Attachment.
- 4.3.3.2 ICG may test the quality of the Dark Fiber to confirm its usability and performance specifications.
- 4.3.3.3 BellSouth shall use its best efforts to provide to ICG information regarding the location, availability and performance of Dark Fiber within ten (10) business days for a records based answer and twenty (20) business days for a field based answer, after receiving a request from ICG ("Request"). Within such time period, BellSouth shall sendwritten confirmation of availability of the Dark Fiber ("Confirmation").
- 4.3.3.4 BellSouth shall use its best efforts to make Dark Fiber available to ICG within thirty (30) business days after it receives written confirmation from ICG that the Dark Fiber previously deemed available by BellSouth is wanted for use by ICG. This includes identification of appropriate connection points (e.g., Light Guide Interconnection (LGX) or splice points) to enable ICG to connect or splice ICG provided transmission media (e.g., optical fiber) or equipment to the Dark Fiber.

4.4 Rates

The prices that ICG shall pay to BellSouth for Network Elements and Other Services are set forth in Exhibit C to this Attachment.

4.5 **Operational Support Systems (OSS)**

BellSouth has developed and made available the following mechanized systems by which ICG may submit LSRs electronically.

LENS Local Exchange Navigation System

EDI	Electronic Data Interface
EDI-PC	Electronic Data Interface – Personal Computer
TAG	Telecommunications Access Gateway

4.5.1 LSRs submitted by means of one of these interactive interfaces will incur an OSS electronic ordering charge as specified in the table below. An individual LSR will be identified for billing purposes by its Purchase Order Number (PON). LSRs submitted by means other than one of these interactive interfaces (mail, fax, courier, etc.) will incur a manual order charge as specified in the table below:

OPERATIONAL SUPPORT SYSTEMS	AL, GA, LA, MS, SC	FL, KY, NC, TN
OSS LSR charge, per LSR received from the CLEC by one of the OSS interactive interfaces	\$3.50	\$3.50
	SOMEC	SOMEC
Incremental charge per LSR received from the CLEC by means other than one of the OSS	See applicable rate element	\$19.99
interactive interfaces		SOMAN

Note: In addition to the OSS charges, applicable discounted service order and related discounted charges apply per the tariff.

4.5.2	Denial/Restoral OSS Charge
	In the event ICG provides a list of customers to be denied and restored, rather than an LSR, each location on the list will require a separate PON and, therefore will be billed as one LSR per location.
4.5.3	Cancellation OSS Charge

ICG will incur an OSS charge for an accepted LSR that is later canceled by ICG.

Note: Supplements or clarifications to a previously billed LSR will not incur another OSS charge.

4.5.4 Network Elements and Other Services Manual Additive

The Commissions in Alabama, Georgia, Louisiana, Mississippi and South Carolina have ordered incremental manual non-recurring charges (NRC) for Network Elements and Other Services ordered by means other than one of the interactive interfaces. These ordered Network Elements and Other Services manual additive NRCs will apply in these states, rather than the charge per LSR.

4.5.5 Threshold Billing Plan

The Parties agree that ICG will incur the mechanized rate for all LSRs, both mechanized and manual, if the percentage of mechanized LSRs to total LSRs **meets or** exceeds the threshold percentages shown below:

Year	Ratio: Mechanized/Total LSRs
1999	70%
2000	80%
2001	90%

The threshold plan will be discontinued in 2002.

.

BellSouth will track the total LSR volume for each CLEC for each quarter. At the end of that time period, a Percent Electronic LSR calculation will be made for that quarter based on the LSR data tracked in the LCSC. If this percentage exceeds the threshold volume, all of that CLECs' future manual LSRs will be billed at the mechanized LSR rate. To allow time for obtaining and analyzing the data and updating the billing system, this billing change will take place on the first day of the second month following the end of the quarter (e.g. May 1 for 1Q, Aug 1 for 2Q, etc.). There will be no adjustments to the amount billed for previously billed LSRs.

) ;

5. BellSouth SWA 8XX Toll Free Dialing Ten Digit Screening Service

All of the negotiated rates, terms and conditions set forth in this Section pertain to the provision of 8XX Access Ten Digit Screening Services.

5.1 BellSouth SWA 8XX Toll Free Dialing Ten Digit Screening Service database

- 5.1.1 The BellSouth SWA 8XX Toll Free Dialing Ten Digit Screening Service database (herein known as 8XX SCP) is a SCP that contains customer record information and functionality to provide call-handling instructions for 8XX calls. The 8XX SCP IN software stores data downloaded from the national SMS and provides the routing instructions in response to queries from the SSP or tandem. The BellSouth SWA 8XX Toll Free Dialing Ten Digit Screening Service (herein know as 8XX TFD), utilizes the 8XX SCP to provide identification and routing of the 8XX calls, based on the ten digits dialed. 8XX TFD is provided with or without POTS number delivery, dialing number delivery, and other optional complex features as selected by ICG. BellSouth shall provide 8XX TFD in accordance with the following:
- 5.1.2 Technical Requirements
- 5.1.2.1 BellSouth shall provide ICG with access to the 8XX record information located in the 8XX SCP. The 8XX SCP contains current records as received from the national SMS and will provide for routing 8XX originating calls based on the dialed ten digit 8XX number.
- 5.1.2.2 The 8XX SCP is designated to receive and respond to queries using the American National Standard Specification of Signaling System Seven (SS7) protocol. The 8XX SCP shall determine the carrier identification based on all ten digits of the dialed number and route calls to the carrier, POTS number, dialing number and/or other optional feature selected by ICG.
- 5.1.2.3 The SCP shall also provide, at ICG's option, such additional feature as described in SR-TSV-002275 (BOC Notes on BellSouth Networks, SR-TSV-002275, Issue 2, (Telcordia (formerly BellCore), April 1994)) as are available to BellSouth. These may include but are not limited to:
- 5.1.2.3.1 Network Management;
- 5.1.2.3.2 Customer Sample Collection; and
- 5.1.2.3.3 Service Maintenance.
- 5.2 Automatic Location Identification/Data Management System (ALI/DMS)

5.2.1 The ALI/DMS Database contains end user information (including name, address, telephone information, and sometimes special information from the local service provider or end user) used to determine to which Public Safety Answering Point (PSAP) to route the call. The ALI/DMS database is used to provide more routing flexibility for E911 calls than Basic 911. BellSouth shall provide the Emergency Services Database in accordance with the following:

5.1 Rates

The prices that ICG shall pay to BellSouth for Network Elements and Other Services are set forth in Exhibit C to this Attachment.

6. Line Information Database (LIDB)

All of the negotiated rates, terms and conditions set forth in this Section pertain to the provision of LIDB.

6.1 BellSouth will store in its LIDB only records relating to service in the BellSouth region. The LIDB Storage Agreement is included in this Attachment.

6.1.1 Definition

6.1.2 The Line Information Database (LIDB) is a transaction-oriented database accessible through Common Channel Signaling (CCS) networks. It contains records associated with end user Line Numbers and Special Billing Numbers. LIDB accepts queries from other Network Elements and provides appropriate responses. The query originator need not be the owner of LIDB data. LIDB queries include functions such as screening billed numbers that provides the ability to accept Collect or Third Number Billing calls and validation of Telephone Line Number based non-proprietary calling cards. The interface for the LIDB functionality is the interface between BellSouth's CCS network and other CCS networks. LIDB also interfaces to administrative systems.

6.1.3 Technical Requirements

- 6.1.4 BellSouth will offer to ICG any additional capabilities that are developed for LIDB during the life of this Agreement.
- 6.1.4.1 BellSouth shall process ICG's Customer records in LIDB at least at parity with BellSouth customer records, with respect to other LIDB functions. BellSouth shall indicate to ICG what additional functions (if any) are performed by LIDB in the BellSouth network.
- 6.1.4.2 Within two (2) weeks after a request by ICG, BellSouth shall provide ICG with a list of the customer data items which ICG would have to provide in order to support each required LIDB function. The list shall indicate which data items are essential to LIDB function, and which are required only to support certain services. For each data item, the list shall show the data formats, the acceptable values of the data item and the meaning of those values.
- 6.1.4.3 BellSouth shall provide LIDB systems for which operating deficiencies that would result in calls being blocked, shall not exceed 30 minutes per year.
- 6.1.4.4 BellSouth shall provide LIDB systems for which operating deficiencies that would not result in calls being blocked shall not exceed 12 hours per year.

- 6.1.4.5 BellSouth shall provide LIDB systems for which the LIDB function shall be in overload no more than 12 hours per year.
- 6.1.4.6 All additions, updates and deletions of ICG data to the LIDB shall be solely at the direction of ICG. Such direction from ICG will not be required where the addition, update or deletion is necessary to perform standard fraud control measures (e.g., calling card auto-deactivation).
- 6.1.4.7 BellSouth shall provide priority updates to LIDB for ICG data upon ICG's request (e.g., to support fraud detection), via password-protected telephone card, facsimile, or electronic mail within one hour of notice from the established BellSouth contact.
- 6.1.4.8 BellSouth shall provide LIDB systems such that no more than 0.01% of ICG customer records will be missing from LIDB, as measured by ICG audits. BellSouth will audit ICG records in LIDB against DBAS to identify record mismatches and provide this data to a designated ICG contact person to resolve the status of the records and BellSouth will update system appropriately. BellSouth will refer record of mis-matches to ICG within one business day of audit. Once reconciled records are received back from ICG, BellSouth will update LIDB the same business day if less than 500 records are received before 1:00PM Central Time. If more than 500 records are received, BellSouth will contact ICG to negotiate a time frame for the updates, not to exceed three business days.
- 6.1.4.9 BellSouth shall perform backup and recovery of all of ICG's data in LIDB including sending to LIDB all changes made since the date of the most recent backup copy, in at least the same time frame BellSouth performs backup and recovery of BellSouth data in LIDB for itself. Currently, BellSouth performs backups of the LIDB for itself on a weekly basis and when a new software release is scheduled, a backup is performed prior to loading the new release.
- 6.1.4.10 BellSouth shall provide ICG with LIDB reports of data which are missing or contain errors, as well as any misrouted errors, within a reasonable time period as negotiated between ICG and BellSouth.
- 6.1.4.11 BellSouth shall prevent any access to or use of ICG data in LIDB by BellSouth personnel that are outside of established administrative and fraud control personnel, or by any other Party that is not authorized by ICG in writing.
- 6.1.4.12 BellSouth shall provide ICG performance of the LIDB Data Screening function, which allows a LIDB to completely or partially deny specific query originators access to LIDB data owned by specific data owners, for Customer Data that is part of an NPA-NXX or RAO-0/1XX wholly or partially owned by ICG at least at parity with BellSouth Customer Data. BellSouth shall obtain from ICG the

screening information associated with LIDB Data Screening of ICG data in accordance with this requirement. BellSouth currently does not have LIDB Data Screening capabilities. When such capability is available, BellSouth shall offer it to ICG under the Bona Fide Request/New Business Process as set forth in General Terms and Conditions.

- 6.1.4.13 BellSouth shall accept queries to LIDB associated with ICG customer records, and shall return responses in accordance with industry standards.
- 6.1.4.14 BellSouth shall provide mean processing time at the LIDB within 0.50 seconds under normal conditions as defined in industry standards.
- 6.1.4.15 BellSouth shall provide processing time at the LIDB within 1 second for 99% of all messages under normal conditions as defined in industry standards.
- 6.1.5 Interface Requirements
- 6.1.6 BellSouth shall offer LIDB in accordance with the requirements of this subsection.
- 6.1.6.1 The interface to LIDB shall be in accordance with the technical references contained within.
- 6.1.6.2 The CCS interface to LIDB shall be the standard interface described herein.
- 6.1.6.3 The LIDB Data Base interpretation of the ANSI-TCAP messages shall comply with the technical reference herein. Global Title Translation shall be maintained in the signaling network in order to support signaling network routing to the LIDB.

6.2 Rates

The prices that ICG shall pay to BellSouth for Network Elements and Other Services are set forth in Exhibit C to this Attachment.

7. Signaling

All of the negotiated rates, terms and conditions set forth in this Section pertain to the provision of Signaling Transport Services.

BellSouth agrees to offer access to signaling and access to BellSouth's signaling databases subject to compatibility testing and at the rates set forth in this Attachment. BellSouth may provide mediated access to BellSouth signaling systems and databases. Available signaling elements include signaling links, signal transfer points and service control points. Signaling functionality will be available with both A-link and B-link connectivity.

7.1 Signaling Link Transport

7.1.1 Definition Signaling Link Transport is a set of two or four dedicated 56 Kbps. transmission paths between CLEC-designated Signaling Points of Interconnection (SPOI) that provides appropriate physical diversity.

7.1.2 Technical Requirements

- 7.1.2.1 Signaling Link Transport shall consist of full duplex mode 56 kbps transmission paths.
- 7.1.3 Of the various options available, Signaling Link Transport shall perform in the following two ways:
- 7.1.3.1 As an "A-link" which is a connection between a switch or SCP and a home Signaling Transfer Point Switch (STP) pair; and
- 7.1.3.2 As a "B-link" which is a connection between two STP pairs in different company networks (e.g., between two STP pairs for two Competitive Local Exchange Carriers (CLECs)).
- 7.1.4 Signaling Link Transport shall consist of two or more signaling link layers as follows:
- 7.1.4.1 An A-link layer shall consist of two links.
- 7.1.4.2 A B-link layer shall consist of four links.
- 7.1.5 A signaling link layer shall satisfy a performance objective such that:
- 7.1.5.1 There shall be no more than two minutes down time per year for an A-link layer; and

- 7.1.5.2 There shall be negligible (less than 2 seconds) down time per year for a B-link layer.
- 7.1.6 A signaling link layer shall satisfy interoffice and intraoffice diversity of facilities and equipment, such that:
- 7.1.6.1 No single failure of facilities or equipment causes the failure of both links in an A-link layer (i.e., the links should be provided on a minimum of two separate physical paths end-to-end); and
- 7.1.6.2 No two concurrent failures of facilities or equipment shall cause the failure of all four links in a B-link layer (i.e., the links should be provided on a minimum of three separate physical paths end-to-end).
- 7.1.7 Interface Requirements
- 7.1.7.1 There shall be a DS1 (1.544 Mbps) interface at the ICG designated SPOIs. Each 56 kbps transmission path shall appear as a DS0 channel within the DS1 interface.

7.2 Signaling Transfer Points (STPs)

- 7.2.1 Definition Signaling Transfer Points is a signaling network function that includes all of the capabilities provided by the signaling transfer point switches (STPs) and their associated signaling links which enable the exchange of SS7 messages among and between switching elements, database elements and signaling transfer point switches.
- 7.2.2 Technical Requirements
- 7.2.2.1 STPs shall provide access to Network Elements connected to BellSouth SS7 network. These include:
- 7.2.2.1.1 BellSouth Local Switching or Tandem Switching;
- 7.2.2.1.2 BellSouth Service Control Points/DataBases;
- 7.2.2.1.3 Third-party local or tandem switching;
- 7.2.2.1.4 Third-party-provided STPs.
- 7.2.2.2 The connectivity provided by STPs shall fully support the functions of all other Network Elements connected to the BellSouth SS7 network. This explicitly includes the use of the BellSouth SS7 network to convey messages which neither originate nor terminate at a signaling end point directly connected to the BellSouth SS7 network (i.e., transient messages). When the BellSouth SS7 network is used to convey transient messages, there shall be no alteration of the Integrated Services Digital Network User Part (ISDNUP) or Transaction

Capabilities Application Part (TCAP) user data that constitutes the content of the message.

- 7.2.2.3 If a BellSouth tandem switch routes calling traffic, based on dialed or translated digits, on SS7 trunks between an ICG local switch and third party local switch, the BellSouth SS7 network shall convey the TCAP messages that are necessary to provide Call Management features (Automatic Callback, Automatic Recall, and Screening List Editing) between ICG local STPs and the STPs that provide connectivity with the third party local switch, even if the third party local switch is not directly connected to BellSouth STPs.
- 7.2.2.4 STPs shall provide all functions of the MTP as defined in Telcordia (formerly BellCore) ANSI Interconnection Requirements. This includes:
- 7.2.2.4.1 Signaling Data Link functions, as defined in Telcordia (formerly BellCore) ANSI Interconnection Requirements;
- 7.2.2.4.2 Signaling Link functions, as defined in Telcordia (formerly BellCore) ANSI Interconnection Requirements; and
- 7.2.2.4.3 Signaling Network Management functions, as defined in Telcordia (formerly BellCore) ANSI Interconnection Requirements.
- 7.2.2.5 STPs shall provide all functions of the SCCP necessary for Class 0 (basic connectionless) service, as defined in Telcordia (formerly BellCore) ANSI Interconnection Requirements. In particular, this includes Global Title Translation (GTT) and SCCP Management procedures, as specified in T1.112.4. In cases where the destination signaling point is a ICG or third party local or tandem switching system directly connected to BellSouth SS7 network, BellSouth shall perform final GTT of messages to the destination and SCCP Subsystem Management of the destination. In all other cases, BellSouth shall perform intermediate GTT of messages to a gateway pair of STPs in an SS7 network connected with BellSouth SS7 network, and shall not perform SCCP Subsystem Management of the destination. If BellSouth performs final GTT to a ICG database, then ICG agrees to provide BellSouth with the Destination Point Code for the ICG database.
- 7.2.2.6 STPs shall provide on a non-discriminatory basis all functions of the OMAP commonly provided by STPs, as specified in the reference in Section 12.4.5 of this Attachment. All OMAP functions will be on a "where available" basis and can include:
- 7.2.2.6.1 MTP Routing Verification Test (MRVT); and
- 7.2.2.6.2 SCCP Routing Verification Test (SRVT).

- 7.2.2.7 In cases where the destination signaling point is a BellSouth local or tandem switching system or database, or is an ICG or third party local or tandem switching system directly connected to the BellSouth SS7 network, STPs shall perform MRVT and SRVT to the destination signaling point. In all other cases, STPs shall perform MRVT and SRVT to a gateway pair of STPs in an SS7 network connected with the BellSouth SS7 network. This requirement shall be superseded by the specifications for Internetwork MRVT and SRVT if and when these become approved ANSI standards and available capabilities of BellSouth STPs, and if mutually agreed upon by ICG and BellSouth.
- 7.2.2.8 STPs shall be on parity with BellSouth.

7.2.2.9 SS7 Advanced Intelligent Network (AIN) Access

- 7.2.2.9.1 When technically feasible and upon request by ICG, SS7 Access shall be made available in association with switching. SS7 AIN Access is the provisioning of AIN 0.1 triggers in an equipped BellSouth local switch and interconnection of the BellSouth SS7 network with the ICG SS7 network to exchange TCAP queries and responses with an ICG SCP.
- 7.2.2.9.2 SS7 AIN Access shall provide ICG SCP access to BellSouth local switch in association with switching via interconnection of BellSouth SS7 and ICG SS7 Networks. BellSouth shall offer SS7 access through its STPs. If BellSouth requires a mediation device on any part of its network specific to this form of access, BellSouth must route its messages in the same manner. The interconnection arrangement shall result in the BellSouth local switch recognizing the ICG SCP as at least at parity with BellSouth's SCP's in terms of interfaces, performance and capabilities.
- 7.2.3 Interface Requirements
- 7.2.3.1 BellSouth shall provide the following STPs options to connect ICG or ICGdesignated local switching systems or STPs to the BellSouth SS7 network:
- 7.2.3.1.1 An A-link interface from ICG local switching systems; and,
- 7.2.3.1.2 A B-link interface from ICG local STPs.
- 7.2.3.2 Each type of interface shall be provided by one or more sets (layers) of signaling links.
- 7.2.3.3 The Signaling Point of Interconnection (SPOI) for each link shall be located at a cross-connect element, such as a DSX-1, in the Central Office (CO) where BellSouth STP is located. There shall be a DS1 or higher rate transport interface at each of the SPOIs. Each signaling link shall appear as a DS0 channel within the DS1 or higher rate interface. BellSouth shall offer higher rate DS1 signaling

for interconnecting ICG local switching systems or STPs with BellSouth STPs as soon as these become approved ANSI standards and available capabilities of BellSouth STPs. BellSouth and ICG will work jointly to establish mutually acceptable SPOIs.

- 7.2.3.4 BellSouth CO shall provide intraoffice diversity between the SPOIs and BellSouth STPs, so that no single failure of intraoffice facilities or equipment shall cause the failure of both B-links in a layer connecting to a BellSouth STP. BellSouth and ICG will work jointly to establish mutually acceptable SPOIs.
- 7.2.3.5 BellSouth shall provide MTP and SCCP protocol interfaces that shall conform to all sections relevant to the MTP or SCCP in the following specifications:
- 7.2.3.5.1 Telcordia (formerly BellCore) GR-905-CORE, Common Channel Signaling Network Interface Specification (CCSNIS) Supporting Network Interconnection, Message Transfer Part (MTP), and Integrated Services Digital Network User Part (ISDNUP);
- 7.2.3.5.2 Telcordia (formerly BellCore) GR-1432-CORE, CCS Network Interface Specification (CCSNIS) Supporting Signaling Connection Control Part (SCCP) and Transaction Capabilities Application Part (TCAP).
- 7.2.3.6 Message Screening
- 7.2.3.6.1 BellSouth shall set message screening parameters so as to accept valid messages from ICG local or tandem switching systems destined to any signaling point within BellSouth's SS7 network where the ICG switching system has a legitimate signaling relation.
- 7.2.3.6.2 BellSouth shall set message screening parameters so as to pass valid messages from ICG local or tandem switching systems destined to any signaling point or network accessed through BellSouth's SS7 network where the ICG switching system has a legitimate signaling relation.
- 7.2.3.6.3 BellSouth shall set message screening parameters so as to accept and pass/send valid messages destined to and from ICG from any signaling point or network interconnected through BellSouth's SS7 network where the ICG SCP has a legitimate signaling relation.
- 7.2.4 STPs shall be equal to or better than all of the requirements for STPs set forth in the following technical references:
- 7.2.4.1 ANSI T1.111-1992 American National Standard for Telecommunications -Signaling System Number 7 (SS7) - Message Transfer Part (MTP);

- 7.2.4.2 ANSI T1.111A-1994 American National Standard for Telecommunications -Signaling System Number 7 (SS7) - Message Transfer Part (MTP) Supplement;
- 7.2.4.3 ANSI T1.112-1992 American National Standard for Telecommunications -Signaling System Number 7 (SS7) - Signaling Connection Control Part (SCCP);
- 7.2.4.4 ANSI T1.115-1990 American National Standard for Telecommunications -Signaling System Number 7 (SS7) - Monitoring and Measurements for Networks;
- 7.2.4.5 ANSI T1.116-1990 American National Standard for Telecommunications -Signaling System Number 7 (SS7) - Operations, Maintenance and Administration Part (OMAP);
- 7.2.4.6 ANSI T1.118-1992 American National Standard for Telecommunications -Signaling System Number 7 (SS7) - Intermediate Signaling Network Identification (ISNI);
- 7.2.4.7 Telcordia (formerly BellCore) GR-905-CORE, Common Channel Signaling Network Interface Specification (CCSNIS) Supporting Network Interconnection, Message Transfer Part (MTP), and Integrated Services Digital Network User Part (ISDNUP); and
- 7.2.4.8 Telcordia (formerly BellCore) GR-1432-CORE, CCS Network Interface Specification (CCSNIS) Supporting Signaling Connection Control Part (SCCP) and Transaction Capabilities Application Part (TCAP).

7.3 Service Control Points/Databases

7.3.1 Definition

7.3.1.1 Databases are the Network Elements that provide the functionality for storage of, access to, and manipulation of information required to offer a particular service and/or capability. Databases include, but are not limited to: Local Number Portability, LIDB, Toll Free Number Database, Automatic Location

Identification/Data Management System, Calling Name Database, access to Service Creation Environment and Service Management System (SCE/SMS) application databases and Directory Assistance.

- 7.3.2 A Service Control Point (SCP) is a specific type of Database functionality deployed in a Signaling System 7 (SS7) network that executes service application logic in response to SS7 queries sent to it by a switching system also connected to the SS7 network. Service Management Systems provide operational interfaces to allow for provisioning, administration and maintenance of subscriber data and service application data stored in SCPs.
- 7.3.3 Technical Requirements for SCPs/Databases

7.3.3.1	Requirements for SCPs/Databases within this section address storage of
	information, access to information (e.g. signaling protocols, response times), and
	administration of information (e.g., provisioning, administration, and
	maintenance). All SCPs/Databases shall be provided to ICG in accordance with
	the following requirements.

- 7.3.3.2 BellSouth shall provide physical access to SCPs through the SS7 network and protocols with TCAP as the application layer protocol.
- 7.3.3.3 BellSouth shall provide physical interconnection to databases via industry standard interfaces and protocols (e.g. SS7, ISDN and X.25).
- 7.3.3.4 The reliability of interconnection options shall be consistent with requirements for diversity and survivability.
- 7.3.4 Database Availability
- 7.3.4.1 Call processing databases shall have a maximum unscheduled availability of 30 minutes per year. Unavailability due to software and hardware upgrades shall be scheduled during minimal usage periods and only be undertaken upon proper notification to providers which might be impacted. Any downtime associated with the provision of call processing related databases will impact all service providers, including BellSouth, equally.
- 7.3.4.2 The operational interface provided by BellSouth shall complete Database transactions (i.e., add, modify, delete) for ICG customer records stored in BellSouth databases within 3 days, or sooner where BellSouth provisions its own customer records within a shorter interval.

7.4 Local Number Portability Database

7.4.1 Definition

The Permanent Number Portability (PNP) database supplies routing numbers for calls involving numbers that have been ported from one local service provider to another. PNP is currently being worked in industry forums. The results of these forums will dictate the industry direction of PNP. BellSouth agrees to provide access to the PNP database at rates, terms and conditions as set forth by BellSouth and in accordance with an effective FCC or Commission directive.

7.5 SS7 Network Interconnection

7.5.1 Definition. SS7 Network Interconnection is the interconnection of ICG local Signaling Transfer Point Switches (STP) and ICG local or tandem switching systems with BellSouth STPs. This interconnection provides connectivity that enables the exchange of SS7 messages among BellSouth switching systems and databases (DBs), ICG local or tandem switching systems, and other third-party switching systems directly connected to the BellSouth SS7 network.

- 7.5.2 Technical Requirements
- 7.5.2.1 SS7 Network Interconnection shall provide connectivity to all components of the BellSouth SS7 network. These include:
- 7.5.2.1.1 BellSouth local or tandem switching systems;
- 7.5.2.1.2 BellSouth DBs; and
- 7.5.2.1.3 Other third-party local or tandem switching systems.
- 7.5.3 The connectivity provided by SS7 Network Interconnection shall fully support the functions of BellSouth switching systems and DBs and ICG or other third-party switching systems with A-link access to the BellSouth SS7 network.
- 7.5.4 If traffic is routed based on dialed or translated digits between an ICG local switching system and a BellSouth or other third-party local switching system, either directly or via a BellSouth tandem switching system, then it is a requirement that the BellSouth SS7 network convey via SS7 Network Interconnection the TCAP messages that are necessary to provide Call Management services (Automatic Callback, Automatic Recall, and Screening List Editing) between the ICG local STPs and BellSouth or other third-party local switch.
- 7.5.5 When the capability to route messages based on Intermediate Signaling Network Identifier (ISNI) is generally available on BellSouth STPs, the BellSouth SS7 Network shall also convey TCAP messages using SS7 Network Interconnection in similar circumstances where the BellSouth switch routes traffic based on a Carrier Identification Code (CIC).
- 7.5.6 SS7 Network Interconnection shall provide all functions of the MTP as specified in ANSI T1.111. This includes:
- 7.5.6.1 Signaling Data Link functions, as specified in ANSI T1.111.2;
- 7.5.6.2 Signaling Link functions, as specified in ANSI T1.111.3; and
- 7.5.6.3 Signaling Network Management functions, as specified in ANSI T1.111.4.
- 7.5.7 SS7 Network Interconnection shall provide all functions of the SCCP necessary for Class 0 (basic connectionless) service, as specified in ANSI T1.112. In particular, this includes Global Title Translation (GTT) and SCCP Management procedures, as specified in T1.112.4. Where the destination signaling point is a BellSouth switching system or DB, or is another third-party local or tandem

switching system directly connected to the BellSouth SS7 network, SS7 Network Interconnection shall include final GTT of messages to the destination and SCCP Subsystem Management of the destination. Where the destination signaling point is an ICG local or tandem switching system, SS7 Network Interconnection shall include intermediate GTT of messages to a gateway pair of ICG local STPs, and shall not include SCCP Subsystem Management of the destination.

- 7.5.8 SS7 Network Interconnection shall provide all functions of the Integrated Services Digital Network User Part (ISDNUP), as specified in ANSI T1.113.
- 7.5.9 SS7 Network Interconnection shall provide all functions of the TCAP, as specified in ANSI T1.114.
- 7.5.10 If and when Internetwork MTP Routing Verification Test (MRVT) and SCCP Routing Verification Test (SRVT) become approved ANSI standards and available capabilities of BellSouth STPs, SS7 Network Interconnection shall provide these functions of the OMAP.
- 7.5.11 SS7 Network Interconnection shall be equal to or better than the following performance requirements:
- 7.5.11.1 MTP Performance, as specified in ANSI T1.111.6;
- 7.5.11.2 SCCP Performance, as specified in ANSI T1.112.5; and
- 7.5.11.3 ISDNUP Performance, as specified in ANSI T1.113.5.
- 7.5.12 Interface Requirements
- 7.5.12.1 BellSouth shall offer the following SS7 Network Interconnection options to connect ICG or ICG-designated local or tandem switching systems or STPs to the BellSouth SS7 network:
- 7.5.12.1.1 A-link interface from ICG local or tandem switching systems; and
- 7.5.12.1.2 B-link interface from ICG STPs.
- 7.5.12.2 The Signaling Point of Interconnection (SPOI) for each link shall be located at a cross-connect element, such as a DSX-1, in the Central Office (CO) where the BellSouth STP is located. There shall be a DS1 or higher rate transport interface at each of the SPOIs. Each signaling link shall appear as a DS0 channel within the DS1 or higher rate interface. BellSouth shall offer higher rate DS1 signaling links for interconnecting ICG local switching systems or STPs with BellSouth STPs as soon as these become approved ANSI standards and available capabilities of BellSouth STPs. BellSouth and ICG will work jointly to establish mutually acceptable SPOI.

「「「あちょう」

7.5.12.3	BellSouth CO shall provide intraoffice diversity between the SPOIs and the BellSouth STP, so that no single failure of intraoffice facilities or equipment shall cause the failure of both B-links in a layer connecting to a BellSouth STP. BellSouth and ICG will work jointly to establish mutually acceptable SPOI.
7.5.12.4	The protocol interface requirements for SS7 Network Interconnection include the MTP, ISDNUP, SCCP, and TCAP. These protocol interfaces shall conform to the following specifications:
7.5.12.4.1	Telcordia (formerly BellCore) GR-905-CORE, Common Channel Signaling Network Interface Specification (CCSNIS) Supporting Network Interconnection, Message Transfer Part (MTP), and Integrated Services Digital Network User Part (ISDNUP);
7.5.12.4.2	Telcordia (formerly BellCore) GR-1428-CORE, CCS Network Interface Specification (CCSNIS) Supporting Toll Free Service;
7.5.12.4.3	Telcordia (formerly BellCore) GR-1429-CORE, CCS Network Interface Specification (CCSNIS) Supporting Call Management Services; and
7.5.12.4.4	Telcordia (formerly BellCore) GR-1432-CORE, CCS Network Interface Specification (CCSNIS) Supporting Signaling Connection Control Part (SCCP) and Transaction Capabilities Application Part (TCAP).
7.5.12.5	BellSouth shall set message screening parameters to block accept messages from ICG local or tandem switching systems destined to any signaling point in the BellSouth SS7 network with which the ICG switching system has a legitimate signaling relation.
7.5.12.6	SS7 Network Interconnection shall be equal to or better than all of the requirements for SS7 Network Interconnection set forth in the following technical references:
7.5.12.6.1	ANSI T1.110-1992 American National Standard Telecommunications - Signaling System Number 7 (SS7) - General Information;
7.5.12.6.2	ANSI T1.111-1992 American National Standard for Telecommunications - Signaling System Number 7 (SS7) - Message Transfer Part (MTP);
7.5.12.6.3	ANSI T1.111A-1994 American National Standard for Telecommunications - Signaling System Number 7 (SS7) - Message Transfer Part (MTP) Supplement;
7.5.12.6.4	ANSI T1.112-1992 American National Standard for Telecommunications - Signaling System Number 7 (SS7) - Signaling Connection Control Part (SCCP);

.

- 7.5.12.6.5 ANSI T1.113-1995 American National Standard for Telecommunications -Signaling System Number 7 (SS7) - Integrated Services Digital Network (ISDN) User Part;
- 7.5.12.6.6 ANSI T1.114-1992 American National Standard for Telecommunications -Signaling System Number 7 (SS7) - Transaction Capabilities Application Part (TCAP);
- 7.5.12.6.7 ANSI T1.115-1990 American National Standard for Telecommunications -Signaling System Number 7 (SS7) - Monitoring and Measurements for Networks;
- 7.5.12.6.8 ANSI T1.116-1990 American National Standard for Telecommunications -Signaling System Number 7 (SS7) - Operations, Maintenance and Administration Part (OMAP);
- 7.5.12.6.9 ANSI T1.118-1992 American National Standard for Telecommunications -Signaling System Number 7 (SS7) - Intermediate Signaling Network Identification (ISNI);
- 7.5.12.6.10 Telcordia (formerly BellCore) GR-905-CORE, Common Channel Signaling Network Interface Specification (CCSNIS) Supporting Network Interconnection, Message Transfer Part (MTP), and Integrated Services Digital Network User Part (ISDNUP);
- 7.5.12.6.11 Telcordia (formerly BellCore) GR-954-CORE, CCS Network Interface Specification (CCSNIS) Supporting Line Information Database (LIDB) Service;
- 7.5.12.6.12 Telcordia (formerly BellCore) GR-1428-CORE, CCS Network Interface Specification (CCSNIS) Supporting Toll Free Service;
- 7.5.12.6.13 Telcordia (formerly BellCore) GR-1429-CORE, CCS Network Interface Specification (CCSNIS) Supporting Call Management Services; and,
- 7.5.12.6.14 Telcordia (formerly BellCore) GR-1432-CORE, CCS Network Interface Specification (CCSNIS) Supporting Signaling Connection Control Part (SCCP) and Transaction Capabilities Application Part (TCAP).

7.6 Rates

The prices that ICG shall pay to BellSouth for Network Elements and Other Services are set forth in Exhibit C to this Attachment.

Attachment 2 Page 54

8. Operator Call Processing, Inward Operator Services and Directory Assistance Services

All of the negotiated rates, terms and conditions set forth in this Section pertain to the provision of Operator Call Processing, Inward Operator Services and Directory Assistance Services.

8.1 **Operator Systems**

8.1.1 Definition. Operator Systems is the Network Element that provides operator and automated call handling and billing, special services, end user telephone listings and optional call completion services. The Operator Systems, Network Element provides two types of functions: Operator Service functions and Directory Assistance Service functions, each of which are described in detail below.

8.2 **Operator Service**

8.2.1 Definition. Operator Service provides: (1) operator handling for call completion (for example, collect, third number billing, and manual credit card calls), (2) operator or automated assistance for billing after the end user has dialed the called number (for example, credit card calls); and (3) special services including but not limited to Busy Line Verification and Emergency Line Interrupt (ELI), Emergency Agency Call, Operator-assisted Directory Assistance, and Rate Quotes.

8.2.2 Requirements

- 8.2.2.1 When ICG requests BellSouth to provide Operator Services, the following requirements apply:
- 8.2.2.1.1 BellSouth shall complete 0+ and 0- dialed local calls.
- 8.2.2.1.2 BellSouth shall complete 0+ intraLATA toll calls.
- 8.2.2.1.3 BellSouth shall process calls that are billed to ICG end user's calling card that can be validated by BellSouth.
- 8.2.2.1.4 BellSouth shall complete person-to-person calls.
- 8.2.2.1.5 BellSouth shall complete collect calls.
- 8.2.2.1.6 BellSouth shall provide the capability for callers to bill to a third party and complete such calls.
- 8.2.2.1.7 BellSouth shall complete station-to-station calls.

- 8.2.2.1.8 BellSouth shall process emergency calls.
- 8.2.2.1.9 BellSouth shall process Busy Line Verify and Emergency Line Interrupt requests.
- 8.2.2.1.10 BellSouth shall process emergency call trace, as they do for their End users prior to the Effective Date. Call must originate from a 911 provider.
- 8.2.2.1.11 BellSouth shall process operator-assisted directory assistance calls.
- 8.2.2.1.12 BellSouth shall adhere to equal access requirements, providing ICG local end users the same IXC access as provided to BellSouth end users.
- 8.2.2.1.13 BellSouth shall exercise at least the same level of fraud control in providing Operator Service to ICG that BellSouth provides for its own operator service.
- 8.2.2.1.14 BellSouth shall perform Billed Number Screening when handling Collect, Personto-Person, and Billed-to-Third-Party calls.
- 8.2.2.1.15 BellSouth shall direct customer account and other similar inquiries to the customer service center designated by ICG.
- 8.2.2.1.16 BellSouth shall provide a feed of customer call records in "EMI" format to ICG in accordance with CLEC ODUF standards specified in Attachment 7.

8.2.3 Interface Requirements

8.2.3.1 With respect to Operator Services for calls that originate on local switching capability provided by or on behalf of ICG, the interface requirements shall conform to the then current established system interface specifications for the platform used to provide Operator Service and the interface shall conform to industry standards.

8.3 Directory Assistance Service

8.3.1 <u>Definition.</u> Directory Assistance Service provides local end user telephone number listings with the option to complete the call at the callers direction separate and distinct from local switching.

8.3.2 Requirements

8.3.3 Directory Assistance Service shall provide up to two listing requests per call. If available and if requested by ICG's end user, BellSouth shall provide calleroptional directory assistance call completion service at rates contained in this Attachment to one of the provided listings, equal to that which BellSouth provides its end users. If not available, ICG may request such requirement pursuant to the Bona Fide Request/New Business Process as set forth in General Terms and Conditions.

8.3.4 Directory Assistance Service Updates

- 8.3.4.1 BellSouth shall update end user listings changes daily. These changes include:
- 8.3.4.1.1 New end user connections: BellSouth will provide service to ICG that is equal to the service it provides to itself and its end users;
- 8.3.4.1.2 End user disconnections: BellSouth will provide service to ICG that is equal to the service it provides to itself and its end users; and
- 8.3.4.1.3 End user address changes: BellSouth will provide service to ICG that is equal to the service it provides to itself and its end users;
- 8.3.4.1.4 These updates shall also be provided for non-listed and non-published numbers for use in emergencies.
- 8.3.5 Branding for Operator Call Processing and Directory Assistance
- 8.3.5.1 The BellSouth Operator Systems Branding Feature provides a definable announcement to ICG end users using Directory Assistance (DA)/Operator Call Processing (OCP) prior to placing them in queue or connecting them to an available operator or automated operator system. This feature allows ICG to have its calls custom branded with ICG's name on whose behalf BellSouth is providing Directory Assistance and/or Operator Call Processing. Rates for Custom Branding, Operator Call Process and Directory Assistance are set forth in this Attachment.
- 8.3.5.2 BellSouth offers four service levels of branding to ICG when ordering Directory Assistance and/or Operator Call Processing.
- 8.3.5.2.1 Service Level 1 BellSouth Branding
- 8.3.5.2.2 Service Level 2 Unbranded
- 8.3.5.2.3 Service Level 3 Custom Branding
- 8.3.5.2.4 Service Level 4 Self Branding (applicable only to ICG for Resale or use with an Unbundled Port when routing to an operator service provider other than BellSouth).
- 8.3.6 For Resellers and Use with an Unbundled Port
- 8.3.6.1 BellSouth Branding is the Default Service Level.
- 8.3.6.2 Unbranding, Custom Branding, and Self Branding require ICG to order selective routing for each originating BellSouth end office identified by ICG. Rates for Selective Routing are set forth in this Attachment.

	Customer Branding and Self Branding require ICG to order dedicated trunking from each BellSouth end office identified by ICG, to either the BellSouth Traffic
	Operator Position System (TOPS) or ICG Operator Service Provider. Rates for trunks are set forth in applicable BellSouth tariffs.

- 8.3.6.4 Unbranding Unbranded Directory Assistance and/or Operator Call Processing calls ride common trunk groups provisioned by BellSouth from those end offices identified by ICG to the BellSouth TOPS. These calls are routed to "No Announcement."
- 8.3.7 For Facilities Based Carriers

. . . .

- 8.3.7.1 All Service Levels require ICG to order dedicated trunking from their end office(s) point of interface to the BellSouth TOPS Switches. Rates for trunks are set forth in applicable BellSouth tariffs.
- 8.3.7.2 Customized Branding includes charges for the recording of the branding announcement and the loading of the audio units in each TOPS Switch, IVS and NAV equipment for which ICG requires service.
- 8.3.8 Directory Assistance customized branding uses:
- 8.3.8.1 the recording of the name;
- 8.3.8.2 the front-end loading of the Digital Recorded Announcement Machine (DRAM) in each TOPS switch.
- 8.3.9 Operator Call Processing customized branding uses:
- 8.3.9.1 the recording of the name;
- 8.3.9.2 the front-end loading of the DRAM in the TOPS Switch;
- 8.3.9.3 the back-end loading in the audio units in the Automated Alternate Billing System (AABS) in the Interactive Voice Subsystem (IVS);
- 8.3.9.4 the 0- automation loading for the audio units in the Enhanced Billing and Access Service (EBAS) in the Network Applications Vehicle (NAV).
- 8.3.9.5 BellSouth will provide to ICG purchasing local BellSouth switching and reselling BellSouth local exchange service, selective routing of calls to a requested directory assistance services platform or operator services platform. ICG end users may use the same dialing arrangements as BellSouth end users, but obtain a ICG branded service.

8.4 Directory Assistance Database Service (DADS)

- 8.4.1 BellSouth shall make its Directory Assistance Database Service (DADS) available solely for the expressed purpose of providing Directory Assistance type services to ICG end users. The term "end user" denotes any entity which obtains Directory Assistance type services for its own use from a DADS customer. Directory Assistance type service is defined as Voice Directory Assistance (DA Operator assisted and Electronic Directory Assistance (DADS) will not be used for any purpose which violates federal or state laws, statutes, regulatory orders or tariffs. Except for the permitted users, ICG agrees not to disclose DADS to others and shall provide due care in providing for the security and confidentiality of DADS. Further, ICG authorizes the inclusion of ICG Directory Assistance listings in the BellSouth Directory Assistance products.
- 8.4.2 BellSouth shall provide ICG initially with a base file of subscriber listings which reflect all listing change activity occurring since ICG's most recent update via magnetic tape, and subsequently using electronic connectivity such as Network Data Mover to be developed mutually by ICG and BellSouth. ICG agrees to assume the costs associated with CONNECT: Direct [™] connectivity, which will vary depending upon volume and mileage.
- 8.4.3 BellSouth will require approximately one month after receiving an order to prepare the Base File. BellSouth will provide daily updates which will reflect all listing change activity occurring since CLEC's most recent update. BellSouth shall provide updates to ICG on a Business, Residence, or combined Business and Residence basis. ICG agrees that the updates shall be used solely to keep the information current. Delivery of Daily Updates will commence the day after ICG receives the Base File.
- 8.4.4 BellSouth is authorized to include ICG Directory Assistance Listing Information in its Directory Assistance Database Service (DADS). Any other use by BellSouth of ICG Directory Assistance Listing Information is not authorized and with the exception of a request for DADS, BellSouth shall refer any request for such information to ICG.
- 8.4.5 Rates for DADS are as set forth in this Attachment.

8.5 Direct Access to Directory Assistance Service

8.5.1 Direct Access to Directory Assistance Service (DADAS) will provide ICG's directory assistance operators with the ability to search all available BellSouth's subscriber listings using the Directory Assistance search format. Subscription to

i

DADAS will allow ICG to utilize its own switch, operator workstations and optional audio subsystems.

- 8.5.2 BellSouth will provide DADAS from its DA location. ICG will access the DADAS system via a telephone company provided point of availability. ICG has the responsibility of providing the physical links required to connect to the point of availability. These facilities may be purchased from the telephone company as rates and charges billed separately from the charges associated with this offering.
- 8.5.3 A specified interface to each ICG subsystem will be provided by BellSouth. Interconnection between ICG's system and a specified BellSouth location will be pursuant to the use of ICG owned or ICG leased facilities and shall be appropriate sized based upon the volume of queries being generated by ICG.
- 8.5.4 The specifications for the three interfaces necessary for interconnection are available in the following documents:
- 8.5.4.1 DADAS to Subscriber Operator Position System—Northern Telecom Document CSI-2300-07; Universal Gateway/ Position Message Interface Format Specification;
- 8.5.4.2 DADAS to Subscriber Switch—Northern Telecom Document Q210-1 Version A107; NTDMS/CCIDAS System Application Protocol; and AT&T Document 250-900-535 Operator Services Position System Listing Service and Application Call Processing Data Link Interface Specification;
- 8.5.4.3 DADAS to Audio Subsystem (Optional)—Directory One Call Control to Audio Response Unit system interface specifications are available through Northern Telecom as a licensed access protocol—Northern Telecom Document 355-004424 and Gateway/Interactive Voice subsystem Protocol Specification.
- 8.5.5 Rates for DADAS are as set forth in this Attachment.
- 8.6 Automatic Location Identification/Data Management System (ALI/DMS)

The ALI/DMS Database contains end user information (including name, address, telephone information, and sometimes special information from the local service provider or end user) used to determine to which Public Safety Answering Point (PSAP) to route the call. The ALI/DMS database is used to provide more routing flexibility for E911 calls than Basic 911. BellSouth shall provide the Emergency Services Database in accordance with the following:

- 8.6.1 Technical Requirements
- 8.6.1.1 BellSouth shall offer ICG a data link to the ALI/DMS database or permit ICG to provide its own data link to the ALI/DMS database. BellSouth shall provide error

Attachment 2 Page 60 の一日日の

reports from the ALI/DMS database to ICG immediately after ICG inputs information into the ALI/DMS database. Alternately, ICG may utilize BellSouth, to enter end user information into the data base on a demand basis, and validate end user information on a demand basis.

- 8.6.1.2 The ALI/DMS database shall contain the following end user information:
- 8.6.1.2.1 Name;
- 8.6.1.2.2 Address;
- 8.6.1.2.3 Telephone number; and
- 8.6.1.2.4 Other information as appropriate (e.g., whether a end user is blind or deaf or has another disability).
- 8.6.1.3 When BellSouth is responsible for administering the ALI/DMS database in its entirety, ported number NXXs entries for the ported numbers should be maintained unless ICG requests otherwise and shall be updated if ICG requests, provided ICG supplies BellSouth with the updates.
- 8.6.1.4 When Remote Call Forwarding (RCF) is used to provide number portability to the local end user and a remark or other appropriate field information is available in the database, the shadow or "forwarded-to" number and an indication that the number is ported shall be added to the customer record.
- 8.6.1.5 If BellSouth is responsible for configuring PSAP features (for cases when the PSAP or BellSouth supports an ISDN interface) it shall ensure that CLASS Automatic Recall (Call Return) is not used to call back to the ported number. Although BellSouth currently does not have ISDN interface, BellSouth agrees to comply with this requirement once ISDN interfaces are in place.

8.6.2 Interface Requirements

The interface between the E911 Switch or Tandem and the ALI/DMS database for ICG end users shall meet industry standards.

8.7 Directory Assistance Database

BellSouth shall make its directory assistance database available to ICG in order to allow ICG to provide its end users with the same directory assistance telecommunications services BellSouth provides to BellSouth end users. BellSouth shall provide ICG with an initial feed via magnetic tape and daily update initially via magnetic tape and subsequently via an electronic gateway to be developed mutually by ICG and BellSouth of end user address and number changes. Directory Assistance Services must provide both the ported and ICG telephone numbers to the extent available in BellSouth's database assigned to a

化氯化化 计选

end user. Privacy indicators must be properly identified to assure the nonpublished numbers are accurately identified.

8.8 Rates

_

The prices that ICG shall pay to BellSouth for Network Elements and Other Services are set forth in Exhibit C to this Attachment.

9.	Calling Name (CNAM) Database Service
	All of the negotiated rates, terms and conditions set forth in this Section pertain to the provision of CNAM.
	The Agreement for Calling Name (CNAM) with standard pricing is included as Exhibit B to this Attachment. ICG must provide to its account manager a written request with a requested activation date to activate this service. If ICG is interested in requesting CNAM with volume and term pricing, ICG must contact its account manager to request a separate CNAM volume and term Agreement.
9.1	SCPs/Databases shall be equal to or better than all of the requirements for SCPs/Databases set forth in the following technical references:
9.1.1	GR-246-CORE, Bell Communications Research Specification of Signaling System Number 7, ISSUE 1 (Telcordia (formerly BellCore), December 199);
9.1.2	GR-1432-CORE, CCS Network Interface Specification (CCSNIS) Supporting Signaling Connection Control Part (SCCP) and Transaction Capabilities Application Part (TCAP). (Telcordia (formerly BellCore), March 1994);
9.1.3	GR-954-CORE, CCS Network Interface Specification (CCSNIS) Supporting Line Information Database (LIDB) Service 6, Issue 1, Rev. 1 (Telcordia (formerly BellCore), October 1995);
9.1.4	GR-1149-CORE, OSSGR Section 10: System Interfaces, Issue 1 (Telcordia (formerly BellCore), October 1995) (Replaces TR-NWT-001149);
9.1.5	Telcordia (formerly BellCore) GR-1158-CORE, OSSGR Section 22.3: Line Information Database 6, Issue (Telcordia (formerly BellCore), October 1995);
9.1.6	Telcordia (formerly BellCore) GR-1428-CORE, CCS Network Interface Specification (CCSNIS) Supporting Toll Free Service (Telcordia (formerly BellCore), May 1995); and
9.1.7	BOC Notes on BellSouth Networks, SR-TSV-002275, ISSUE 2, (Telcordia (formerly BellCore), April 1994).
9.2	Service Creation Environment and Service Management System (SCE/SMS) Advanced Intelligent Network (AIN) Access
9.2.1	BellSouth's Service Creation Environment and Service Management System (SCE/SMS) Advanced Intelligent Network (AIN) Access shall provide ICG the capability that will allow ICG and other third parties to create service applications in a BellSouth Service Creation Environment and deploy those applications in a

.

BellSouth SMS to a BellSouth SCP. The third party service applications interact with AIN triggers provisioned on a BellSouth SSP.

- 9.2.2 BellSouth's SCE/SMS AIN Access shall provide access to SCE hardware, software, testing and technical support (e.g., help desk, system administrator) resources available to ICG. Scheduling procedures shall provide ICG equivalent priority to these resources.
- 9.2.3 BellSouth SCP shall partition and protect ICG service logic and data from unauthorized access, execution or other types of compromise.
- 9.2.4 When ICG selects SCE/SMS AIN Access, BellSouth shall provide training, documentation, and technical support to enable ICG to use BellSouth's SCE/SMS AIN Access to create and administer applications. Training, documentation, and technical support will address use of SCE and SMS access and administrative functions, but will not include support for the creation of a specific service application.
- 9.2.5 When ICG selects SCE/SMS AIN Access, BellSouth shall provide for a secure, controlled access environment in association with its internal use of AIN components. ICG access will be provided via remote data connection (e.g., dial-in, ISDN).
- 9.2.6 When ICG selects SCE/SMS AIN Access, BellSouth shall allow ICG to download data forms and/or tables to BellSouth SCP via BellSouth SMS without intervention from BellSouth (e.g., service customization and end user subscription).

9.3 Rates

The prices that ICG shall pay to BellSouth for Network Elements and Other Services are set forth in Exhibit C to this Attachment.

10. Basic 911 and E911

All of the negotiated terms and conditions set forth in this Section pertain to the provision of Basic 911 and E911.

If ICG orders network elements and other services, then ICG is also responsible for providing E911 to its end users. BellSouth agrees to offer access to the 911/E911 network pursuant to the following terms and conditions set forth in this Attachment.

10.1 Definition

Basic 911 and E911 is an additional requirement that provides a caller access to the applicable emergency service bureau by dialing a 3-digit universal telephone number (911).

10.2 Requirements

- 10.2.1 Basic 911 Service Provisioning. For Basic 911 service, BellSouth will provide to ICG a list consisting of each municipality that subscribes to Basic 911 service. The list will also provide, if known, the E911 conversion date for each municipality and, for network routing purposes, a ten-digit directory number representing the appropriate emergency answering position for each municipality subscribing to 911. ICG will be required to arrange to accept 911 calls from its end users in municipalities that subscribe to Basic 911 service and translate the 911 call to the appropriate 10-digit directory number as stated on the list provided by BellSouth. ICG will be required to route that call to BellSouth at the appropriate tandem or end office. When a municipality converts to E911 service, ICG will be required to discontinue the Basic 911 procedures and being using E911 procedures.
- 10.2.2 E911 Service Provisioning. For E911 service, ICG will be required to install a minimum of two dedicated trunks originating from the ICG serving wire center and terminating to the appropriate E911 tandem. The dedicated trunks shall be, at a minimum, DS-0 level trunks configured either as a 2-wire analog interface or as part of a digital (1.544 Mb/s) interface. Either configuration shall use CAMA-type signaling with multifrequency ("MF") pulsing that will deliver automatic number identification ("ANI") with the voice portion of the call. If the user interface is digital, MF pulses, as well as other AC signals, shall be encoded per the u-255 Law convention. ICG will be required to provide BellSouth daily updates to the E911 database. ICG will be required to forward 911 calls to the appropriate E911 tandem, along with ANI, based upon the current E911 end office to tandem homing arrangement as provided by BellSouth. If the E911 tandem trunks are not available, ICG will be required to route the call to a

designated 7-digit local number residing in the appropriate Public Service Answering Point ("PSAP"). This call will be transported over BellSouth's interoffice network and will not carry the ANI of the calling party. ICG shall be responsible for providing BellSouth with complete and accurate data for submission to the 911/E911 database for the purpose of providing 911/E911 to its end users.

- 10.2.3 Rates. Charges for 911/E911 service are borne by the municipality purchasing the service. BellSouth will impose no charge on ICG beyond applicable charges for BellSouth trunking arrangements.
- 16.1.1 Basic 911 and E911 functions provided to ICG shall be at least at parity with the support and services that BellSouth provides to its end users for such similar functionality.
- 10.2.5 Detailed Practices and Procedures. The detailed practices and procedures contained in the E911 Local Exchange Carrier Guide For Facility-Based Providers as amended from time to time during the term of this Agreement will determine the appropriate practices and procedures for BellSouth and ICG to follow in providing 911/E911 services.

Attachment 2 Page 66

EXHIBIT A

LINE INFORMATION DATA BASE (LIDB) STORAGE AGREEMENT

I. SCOPE

- A. This Agreement sets forth the terms and conditions pursuant to which BellSouth agrees to store in its LIDB certain information at the request of ICG and pursuant to which BellSouth, its LIDB customers and ICG shall have access to such information. ICG understands that BellSouth provides access to information in its LIDB to various telecommunications service providers pursuant to applicable tariffs and agrees that information stored at the request of ICG, pursuant to this Agreement, shall be available to those telecommunications service providers. The terms and conditions contained in the attached Addendum(s) are hereby made a part of this Agreement as if fully incorporated herein.
- B. LIDB is accessed for the following purposes:
 - 1. Billed Number Screening
 - 2. Calling Card Validation
 - 3. Fraud Control
- C. BellSouth will provide seven days per week, 24-hours per day, fraud monitoring on Calling Cards, bill-to-third and collect calls made to numbers in BellSouth's LIDB, provided that such information is included in the LIDB query. BellSouth will establish fraud alert thresholds and will notify ICG of fraud alerts so that ICG may take action it deems appropriate. ICG understands and agrees BellSouth will administer all data stored in the LIDB, including the data provided by ICG pursuant to this Agreement, in the same manner as BellSouth's data for BellSouth's end user customers. BellSouth shall not be responsible to ICG for any lost revenue which may result from BellSouth's administration of the LIDB pursuant to its established practices and procedures as they exist and as they may be changed by BellSouth in its sole discretion from time to time.

ICG understands that BellSouth currently has in effect numerous billing and collection agreements with various interexchange carriers and billing clearing houses. ICG further understands that these billing and collection customers of BellSouth query BellSouth's LIDB to determine whether to accept various billing options from end users. Additionally, ICG understands that presently BellSouth has no method to differentiate between BellSouth's own billing and line data in the LIDB and such data which it includes in the LIDB on ICG's behalf pursuant to this Agreement. Therefore, until such time as BellSouth can and does implement in its LIDB and its supporting systems the means to differentiate ICG's data from BellSouth's data and

the Parties to this Agreement execute appropriate amendments hereto, the following terms and conditions shall apply:

- (a) ICG agrees that it will accept responsibility for telecommunications services billed by BellSouth for its billing and collection customers for ICG's end user accounts which are resident in LIDB pursuant to this Agreement. ICG authorizes BellSouth to place such charges on ICG's bill from BellSouth and agrees that it shall pay all such charges. Charges for which ICG hereby takes responsibility include, but are not limited to, collect and third number calls.
- (b) Charges for such services shall appear on a separate BellSouth bill page identified with the name of the entity for which BellSouth is billing the charge.
- (c) ICG shall have the responsibility to render a billing statement to its end users for these charges, but ICG's obligation to pay BellSouth for the charges billed shall be independent of whether ICG is able or not to collect from ICG's end users.
- (d) BellSouth shall not become involved in any disputes between ICG and the entities for which BellSouth performs billing and collection. BellSouth will not issue adjustments for charges billed on behalf of an entity to ICG. It shall be the responsibility of ICG and the other entity to negotiate and arrange for any appropriate adjustments.

II. TERM

This Agreement will be effective as of ______, and will continue in effect for one year, and thereafter may be continued until terminated by either Party upon thirty (30) days written notice to the other Party.

III. FEES FOR SERVICE AND TAXES

- A. ICG will not be charged a fee for storage services provided by BellSouth to ICG, as described in Section I of this Agreement.
- B. Sales, use and all other taxes (excluding taxes on BellSouth's income) determined by BellSouth or any taxing authority to be due to any federal, state or local taxing jurisdiction with respect to the provision of the service set forth herein will be paid by ICG. ICG shall have the right to have BellSouth contest with the imposing jurisdiction, at ICG's expense, any such taxes that ICG deems are improperly levied.

IV. INDEMNIFICATION

To the extent not prohibited by law, each Party will indemnify the other and hold the other harmless against any loss, cost, claim, injury, or liability relating to or arising out of negligence or willful misconduct by the indemnifying Party or its agents or contractors in connection with the indemnifying Party's provision of services, provided, however, that any indemnity for any loss, cost, claim, injury or liability arising out of or relating to errors or omissions in the provision of services under this Agreement shall be limited as otherwise specified in this Agreement. The indemnifying Party under this Section agrees to defend any suit brought against the other Party for any such loss, cost, claim, injury or liability. The indemnified Party agrees to notify the other Party promptly, in writing, of any written claims, lawsuits, or demands for which the other Party is responsible under this Section and to cooperate in every reasonable way to facilitate defense or settlement of claims. The indemnifying Party shall not be liable under this Section for settlement by the indemnified Party of any claim, lawsuit, or demand unless the defense of the claim, lawsuit, or demand has been tendered to it in writing and the indemnifying Party has unreasonably failed to assume such defense.

V. LIMITATION OF LIABILITY

Neither Party shall be liable to the other Party for any lost profits or revenues or for any indirect, incidental or consequential damages incurred by the other Party arising from this Agreement or the services performed or not performed hereunder, regardless of the cause of such loss or damage.

VI. MISCELLANEOUS

- A. It is understood and agreed to by the Parties that BellSouth may provide similar services to other companies.
- B. All terms, conditions and operations under this Agreement shall be performed in accordance with, and subject to, all applicable local, state or federal legal and regulatory tariffs, rulings, and other requirements of the federal courts, the U. S. Department of Justice and state and federal regulatory agencies. Nothing in this Agreement shall be construed to cause either Party to violate any such legal or regulatory requirement and either Party's obligation to perform shall be subject to all such requirements.
- C. ICG agrees to submit to BellSouth all advertising, sales promotion, press releases, and other publicity matters relating to this Agreement wherein BellSouth's corporate or trade names, logos, trademarks or service marks or those of BellSouth's affiliated companies are mentioned or language from which the connection of said names or trademarks therewith may be inferred or implied; and ICG further agrees not to publish or use advertising, sales promotions, press releases, or publicity matters without BellSouth's prior written approval.

- D. This Agreement constitutes the entire Agreement between ICG and BellSouth which supersedes all prior Agreements or contracts, oral or written representations, statements, negotiations, understandings, proposals and undertakings with respect to the subject matter hereof.
- E. Except as expressly provided in this Agreement, if any part of this Agreement is held or construed to be invalid or unenforceable, the validity of any other Section of this Agreement shall remain in full force and effect to the extent permissible or appropriate in furtherance of the intent of this Agreement.
- F. Neither Party shall be held liable for any delay or failure in performance of any part of this Agreement for any cause beyond its control and without its fault or negligence, such as acts of God, acts of civil or military authority, government regulations, embargoes, epidemics, war, terrorist acts, riots, insurrections, fires, explosions, earthquakes, nuclear accidents, floods, strikes, power blackouts, volcanic action, other major environmental disturbances, unusually severe weather conditions, inability to secure products or services of other persons or transportation facilities, or acts or omissions of transportation common carriers.
- G. This Agreement shall be deemed to be a contract made under the laws of the State of Georgia, and the construction, interpretation and performance of this Agreement and all transactions hereunder shall be governed by the domestic law of such State.

FACILITIES BASED ADDENDUM TO LINE INFORMATION DATA BASE (LIDB) STORAGE AGREEMENT

This is a Facilities Based Addendum to the Line Information Data Base Storage
Agreement dated ______, between BellSouth
Telecommunications, Inc. ("BellSouth"), and _____("ICG"),
effective the _____ day of _____.

I. GENERAL

This Addendum sets forth the terms and conditions for ICG's provision of billing number information to BellSouth for inclusion in BellSouth's LIDB. BellSouth will store in its LIDB the billing number information provided by ICG, and BellSouth will provide responses to on-line, call-by-call queries to this information for purposes specified in Section I.B. of the Agreement.

II. **DEFINITIONS**

- A. Billing number a number that ICG creates for the purpose of identifying an account liable for charges. This number may be a line or a special billing number.
- B. Line number a ten digit number that identifies a telephone line administered by ICG.
- C. Special billing number a ten digit number that identifies a billing account established by ICG.
- D. Calling Card number a billing number plus PIN number.
- E. PIN number a four digit security code assigned by ICG which is added to a billing number to compose a fourteen digit calling card number.
- F. Toll billing exception indicator associated with a billing number to indicate that it is considered invalid for billing of collect calls or third number calls or both, by ICG.
- G. Billed Number Screening refers to the activity of determining whether a toll billing exception indicator is present for a particular billing number.
- H. Calling Card Validation refers to the activity of determining whether a particular calling card number exists as stated or otherwise provided by a caller.

I. Billing number information - information about billing number, Calling Card number and toll billing exception indicator provided to BellSouth by ICG.

III. **RESPONSIBILITIES OF PARTIES**

- A. ICG will provide its billing number information to BellSouth's LIDB each business day by a method that has been mutually agreed upon by both Parties.
- B. BellSouth will store in its LIDB the billing number information provided by ICG. Under normal operating conditions, BellSouth shall include ICG's billing number information in its LIDB no later than two business days following BellSouth's receipt of such billing number information, provided that BellSouth shall not be held responsible for any delay or failure in performance to the extent such delay or failure is caused by circumstances or conditions beyond BellSouth's reasonable control. BellSouth will store in its LIDB an unlimited volume of ICG's working telephone numbers.
- C. BellSouth will provide responses to on-line, call-by-call queries to the stored information for the specific purposes listed in the next paragraph.
- D. BellSouth is authorized to use the billing number information provided by ICG to perform the following functions for authorized users on an on-line basis:
 - 1. Validate a 14 digit Calling Card number where the first 10 digits are a line number or special billing number assigned by ICG, and where the last four digits (PIN) are a security code assigned by ICG.
 - 2. Determine whether ICG or the subscriber has identified the billing number as one which should not be billed for collect or third number calls, or both.
- E. ICG will provide its own billing number information to BellSouth for storage and to be used for Billed Number Screening and Calling Card Validation. ICG will arrange and pay for transport of updates to BellSouth.

IV. COMPLIANCE

Unless expressly authorized in writing by ICG, all billing number information provided pursuant to this Addendum shall be used for no purposes other than those set forth in this Addendum.

Attachment 2 Page 72

EXHIBIT B

CALLING NAME DELIVERY (CNAM) DATABASE SERVICES

1. Definitions.

For the purpose of this Attachment, the following terms shall be defined as:

CALLING NAME DELIVERY DATABASE SERVICE (CNAM) - The ability to associate a name with the calling party number, allowing the end user subscriber (to which a call is being terminated) to view the calling party's name before the call is answered. This service also provides ICG the opportunity to load and store its subscriber names in the BellSouth CNAM SCPs.

CALLING PARTY NUMBER (CPN) - The number of the calling party that is delivered to the terminating switch using common channel signaling system 7 (CCS7) technology, and that is contained in the Initial Address Message (IAM) portion of the CCS7 call setup.

COMMON CHANNEL SIGNALING SYSTEM 7 (CCS7) - A network signaling technology in which all signaling information between two or more nodes is transmitted over high-speed data links, rather than over voice circuits.

SERVICE CONTROL POINTs (SCPs) - The real-time data base systems that contain the names to be provided in response to queries received from CNAM SSPs.

SERVICE MANAGEMENT SYSTEM (SMS) - The main operations support system of CNAM DATABASE SERVICE. CNAM records are loaded into the SMS, which in turn downloads into the CNAM SCP.

SERVICE SWITCHING POINTs (SSPs) - Features of computerized switches in the telephone network that determine that a terminating line has subscribed to CNAM service, and then communicate with CNAM SCPs in order to provide the name associated with the calling party number.

SUBSYSTEM NUMBER (SSN) - The address used in the Signaling Connection Control Part (SCCP) layer of the SS7 protocol to designate an application at an end signaling point. A SSN for CNAM at the end office designates the CNAM application within the end office. BellSouth uses the CNAM SSN of 232.

2. Attachment

2.1 This Attachment contains the terms and conditions where BellSouth will provide to the ICG access to the BellSouth CNAM SCP for query or record storage purposes.

Version 3Q99:10/29/99

100 C

2.2 ICG shall submit to BellSouth a notice of its intent to access and utilize BellSouth CNAM Database Services pursuant to the terms and conditions of this Attachment. Said notice shall be in writing, no less than 60 days prior to ICG's access to BellSouth's CNAM Database Services and shall be addressed to ICG's Account Manager.

3. Physical Connection and Compensation

- 3.1 BellSouth's provision of CNAM Database Services to ICG requires interconnection from ICG to BellSouth CNAM Service Control Points (SCPs). Such interconnections shall be established pursuant to Attachment 3 of this Agreement. The appropriate charge for access to and use of the BellSouth CNAM Database service shall be as set forth in this Attachment.
- 3.2 In order to formulate a CNAM query to be sent to the BellSouth CNAM SCP, ICG shall provide its own CNAM SSP. ICG's CNAM SSPs must be compliant with TR-NWT-001188, "CLASS Calling Name Delivery Generic Requirements".
- 3.3 If ICG elects to access the BellSouth CNAM SCP via a third party CCS7 transport provider, the third party CCS7 provider shall interconnect with the BellSouth CCS7 network according to BellSouth's Common Channel Signaling Interconnection Guidelines and Telcordia (formerly BellCore)'s CCS Network Interface Specification document, TR-TSV-000905. In addition, the third party provider shall establish CCS7 interconnection at the BellSouth Local Signal Transfer Points (LSTPs) serving the BellSouth CNAM SCPs that ICG desires to query.

3.4 Out-Of-Region Customers

If the customer queries the BellSouth CNAM SCP via a third party national SS7 transport provider, the third party SS7 provider shall interconnect with the BellSouth CCS7 network according to BellSouth's Common Channel Signaling Interconnection Guidelines and Telcordia's (formerly BellCore's) CCS Network Interface Specification document, TR-TSV-000905. In addition, the third party provider shall establish SS7 interconnection at one or more of the BellSouth Gateway Signal Transfer Points (STPs). The payment of all costs associated with the transport of SS7 signals via a third party will be established by mutual agreement of the Parties in writing and shall, by this reference become an integral part of this Agreement.

4. CNAM Record Initial Load and Updates

4.1 The mechanism to be used by ICG for initial CNAM record load and/or updates shall be determined by mutual agreement. The initial load and all updates shall be provided by ICG in the BellSouth specified format and shall contain records for every working telephone number that can originate phone calls. It is the responsibility of ICG to provide accurate information to BellSouth on a current basis.

 $I_{\rm eff}$

- 4.2 Updates to the SMS shall occur no less than once a week, reflect service order activity affecting either name or telephone number, and involve only record additions, deletions or changes.
- 4.3 ICG CNAM records provided for storage in the BellSouth CNAM SCP shall be available, on a SCP query basis only, to all Parties querying the BellSouth CNAM SCP. Further, CNAM service shall be provided by each Party consistent with state and/or federal regulation.

2 5

,

.

BELLSOUTHICG RATES NETWORK ELEMENTS AND OTHER SERVICES

		RATES
	USOC	F
SCRIPTION		\$1.08
DsD (all types), per month		<u>\$1.00</u>
Stallation of 2-Wire/4Wire CLEC ND		\$70.32
NRC - 1st	UNDAX	\$54.35
NRC - Add'l	UNDC2	\$6.15
D to NID Cross Connect, 2-Wire or 4-Wire, NRC	UNDAX	NA
D per 2-Wire Analog VG Loop, Per Month	UNDAX	NA
NRC 1st		NA
NRC - Add'l NRC - Disconnect Charge - 1st		<u>NA</u>
NRC - Disconnect Charge - Add'l	UNDAX	NA NA
INDC Incremental Charge - Manual Service Order - 1st	SOMAN	NA NA
NDC lagramental Charge - Manual Service Order - Add I	SOMAN SOMAN	NA NA
NRC - Incremental Charge - Manual Service Order - Disconnect		NA NA
ID per 4-Wire Analog VG Loop, Per Month		NA
INRC - 1st		NA
NRC - Add'1		NA
NRC - Disconnect Charge - 1st		NA
NRC - Disconnect Charge - Add'l	SOMAN	NA
NRC - Incremental Charge - Manual Service Order - 1st	SOMAN	NA
NRC - Incremental Charge - Manual Service Order - Add't	SOMAN	NA
NRC - Incremental Charge - Manual Service Order - Disconnect	UNDAX	NA
VID per 2-Wire ISDN Digital VG Loop, Per Month	UNDAX	NA
NRC - 1st	UNDAX	NA
NRC - Disconnect Charge - 1st	UNDAX	NA
NRC - Disconnect Charge - Add	UNDAX	NA
NPC - Incremental Charge - Manual Service Order - 1st	SOMAN	
INRC - Incremental Charpe - Manual Service Order - Add1	SOMAN_	NA NA
INRC - Incremental Charge - Manual Service Order - Disconnect	SOMAN UNDAX	NA NA
NID per 2-Wire Asymmetrical Dig Subscriber Line (ADSL) Loop, Per Mo.		
NRC - 1st		NA NA
NRC - Add'l	UNDAX	NA
NRC - Disconnect Charge - 1st	UNDAX	NA NA
NRC - Disconnect Charge - Add'l NRC - Incremental Charge - Manual Service Order - 1st	SOMAN	NA
NRC - Incremental Charge - Manual Service Order - Ist	SOMAN	NA _
NRC - Incremental Charge - Manual Service Order - Disconnect	SOMAN_	NA
NID per 2-Wire High Bit Rate Dig Subscriber Line (HDSL) Loop	UNDAX	NA
NRC - 1st		NA_
NRC - Add'i	UNDAX	NA NA
NRC - Disconnect Charge - 1st	UNDAX	
NRC - Disconnect Charge - Add'l		NA
INRC - Incremental Charge - Manual Service Order - 1st	SOMAN SOMAN	NA NA
NRC - Incremental Charge - Manual Service Order - Add'l	SOMAN	
NRC - Incremental Charge - Manual Service Order - Disconnect	UNDAX	NA NA
NID per 4-Wire High Bit Rate Dig Subscriber Line (HDSL) Loop		- NA
NRC - 1st	UNDAX	NA
NRC - Add'l NRC - Disconnect Charge - 1st	UNDAX	NA
NRC - Disconnect Charge - 1st NRC - Disconnect Charge - Add'l	UNDAX	NA
NRC - Disconnect Charge - Adult NRC - Incremental Charge - Manual Service Order - 1st	SOMAN	NA
INRC - Incremental Charge - Manual Service Order - Add'	SOMAN	NA
NRC - Incremental Charge - Manual Service Order - Disconnect	SOMAN	NA_
NID per 4-Wire 56 Kbps Dig Grade Loop		NA_
NRC - 1st		NA NA
NRC - Add'l		
NRC - Disconnect Charge - 1st		NA
NRC - Disconnect Charge - Add'l	SOMAN	NA
NRC - Incremental Charge - Manual Service Order - 1st	SOMAN	NA
NRC - Incremental Charge - Manual Service Order - Add't NRC - Incremental Charge - Manual Service Order - Disconnect	SOMAN	NA
INKU - Incremental Unarge - Manual Service Order - Disconnect	UNDAX	NA
NID per 4-Wire 64 Kbps Dig Grade Loop	UNDAX	NA
NRC - 1st	UNDAX	NA
NRC - Add 1	UNDAX	NA
NRC - Disconnect Charge - Add'l	UNDAX	NA
NRC - Incremental Charge - Manual Svc Ord - 1st	SOMAN	
INRC - Incremental Charge - Manual Svc Ord - Add	SOMAN	NA
NRC - Incremental Charge - Manual Svc Ord - Disconnect	SOMAN	NA

.

BELLSOUTHICG RATES NETWORK ELEMENTS AND OTHER SERVICES

		RATES
USOC		
ESCRIPTION ID per 2-Wire Unbundled Copper Loop, per month	UNDAX	\$1.55
INRC - 1st	UNDAX	\$5.60
NRC - Add1	UNDAX	\$5.60 NA
NRC - Disconnect Charge - 1st	UNDAX	
INRC - Disconnect Charge - Add'l	SOMAN	\$47.00
NRC - Incremental Charge - Manual Svc. Ord - 1st	SOMAN	\$21.00
NRC - Incremental Charge - Manual Svc. Ord - Addil	SOMAN	NA NA
NRC - Incremental Charge - Manual Svc. Ord Disconnect onrecurring Charge - customer transfer, feature additions, changes (1)		NA
Wire Analog VG Loop (Standard), per month	780	NA
INRC - 1st		NA
NRC - Add'i		NA NA
Wire Analog VG Loop (Customized), per month	TBD	NA NA
NRC - 1st		
NRC - Add'l		- NA
Wire Analog VG Loop (Standard), per month		1 NA
NRC - 1st	╾╾┽┄╌╌╴╴	1
NRC - Add'l Wire ISDN Digital Grade Loop (Standard), per month	TBD	NA
Nire ISDN Digital Grade Loop (Standard), per monun		NA
		NA
Wire ADSL Loop (Standard), per month	TBD	NA
NRC - 1st		NA
NRC - Add'l		NA NA
Wire HDSL Loop (Standard), per month	TBD	
NRC - 1st		
NRC - Add1	TBD	
Wire HDSL Loop (Standard), per month [NRC - 1st		NA
		NA
OOP INCLUDING NID		
Wire Analog VG Loop, per month	UEAL2	\$17.00
NRC - 1st	UEAL2	\$140.00
NRC - Add'l	UEAL2 OCOSL	\$42.00
NRC - Incremental Charge - Order Coordination - Time Specific (per LSR)	UEAL2	\$17.00
NRC - 1st	UEAL2	\$80.00
NRC - Add']	UEAL2	\$55.00
NRC - Disconnect Charge - 1st	UEAL2	NA NA
NRC - Disconnect Charge - Add'i	UEAL2	NA
NRC - Incremental Charge - Manual Service Order - 1st	SOMAN	NA NA
NRC - Incremental Charge - Manual Service Order - Add'l	SOMAN	NA
NRC - Incremental Charge - Manual Service Order - Disconnect	SOMAN	NA TBD
NRC - Loop Make-Up	UEAL2	\$17.00
Wire Analog VG Loop-SL2 w/loop or ground start signaling, per month INRC - 1st	UEAL2	\$140.00
	UEAL2	\$42.00
NRC - Disconnect Charge - 1st	UEAL2	NA
NRC - Disconnect Charge - Add'l	UEAL2	NA
NRC - Incremental Charge - Manual Service Order - 1st	SOMAN	NA
NRC - Incremental Gharge - Manual Service Order - Add'I	SOMAN	NA_
NRC - Incremental Charge - Manual Service Order - Disconnect	SOMAN	NA
NRC - Incremental Charge - Order Coordination - Time Specific (per LSR)	UEAR2	\$55.00
Wire Analog VG Loop-SL2 w/ reverse battery signaling, per month	UEAR2	\$140.00
NRC - Add'l	UEAR2	\$42.00
NRC - Disconnect Charge - 1st	UEAR2	NA
NRC - Disconnect Charge - Add'l	UEAR2	NA
NRC - Incremental Charge - Manual Service Order - 1st	SOMAN	NA
NRC - Incremental Charge - Manual Service Order - Add'l	SOMAN	NA
NRC - Incremental Charge - Manual Service Order - Disconnect	SOMAN	NA
NRC - Incremental Charge - Order Coordination - Time Specific (per LSR)	UEAL2	\$55.00 NA
t-Wire Anelog VG Loop (Standard), per month	UEAL2	NA NA
NRC - 1st	UEAL2	
NRC - Loop Make-up	UEANM	- NA
NRC - Manual Order Coordination	UEAMC	NA
NRC - Incremental Charge - Order Coordination - Time Specific (per LSR)	OCOSL	NA NA

,

BELLSOUTHING RATES NETWORK ELEMENTS AND OTHER SERVICES

		RATES
	USOC	FL
ESCRIPTION Wire Analog VG Loop (Customized), w/ loop or ground start signaling, per month	UEAL2	NA
	UEAL2	NA
NRC - 1st NRC - Add'l	UEAL2	NA
NGC Incremental Charge - Order Coordination - Time Specific (per LSR)	OCOSI.	NA
Wire Analog VG Loop (Customized), w/ reverse battery signaling, per month	UEAR2	NA
INRC - 1st	UEAR2	NA
NEC Add1	UEAR2	NA NA
NRC - Incremental Charge - Order Coordination - Time Specific (per LSR)	OCOSL	
Wire Analog VG Loop, per month	UEAL4	\$30.00
	UEAL4	\$141.00
NRC - Add'l	UEAL4	\$43.00
NRC - Disconnect Charge - 1st	UEAL4	
NRC - Disconnect Charge - Add'l	UEAL4	- <u>NA</u> -
INRC - Incremental Charge - Manual Service Order - 1st	SOMAN	
INRC - Incremental Charge - Manual Service Order - Add'i	SOMAN	NA NA
NRC - Incremental Charge - Manual Service Order - Disconnect	SOMAN	\$55.00
INRC - Incremental Charge - Order Coordination - Time Specific (per LSR)	OCOSL	<u></u>
Wire Analog VG Loop (Standard), per month	UEAL4	
NRC - 1st	UEAL4	
NRC - Add'l	UEAL4	NA NA
NRC - Incremental Charge - Order Coordination - Time Specific (per LSR)		\$40.00
Wire ISDN Digital Grade Loop, per month		\$306.00
NRC - 1st		\$283.00
NRC - Add'l		\$203.00 NA
NRC - Disconnect Charge - 1st		NA NA
NRC - Disconnect Charge - Add'l		- NA
NRC - Incremental Charge - Manual Service Order - 1st	SOMAN	NA NA
NRC - Incremental Charge - Manual Service Order - Add1	SOMAN	- NA
NRC - Incremental Charge - Manual Service Order - Disconnect	OCOSL	\$55.00
NRC - Incremental Charge - Order Coordination - Time Specific (per LSR)	UIL2X	NA
-Wire ISDN Digital Grade Loop (Standard), per month		NA
	U1L2X	NA
NRC - Add'1 NRC - Incremental Charge - Order Coordination - Time Specific (per LSR)	OCOSL	NA
2-Wire Asymmetrical Dig Subscriber Line (ADSL) Compatible Loop, per month	UAL2X	\$15.81
INRC - 1st	UAL2X	\$113.85
NRC - Add'l	UAL2X	\$99.61
NRC - Disconnect Charge - 1st	UAL2X	NA_
NRC - Disconnect Charge - Add')	SOMAN	NA_
NRC - Incremental Charge - Manual Service Order - 1st	SOMAN	NA
NRC - Incremental Charge - Manual Service Order - Add')	SOMAN	NA
NRC - Incremental Charge - Manual Service Order - Disconnect	SOMAN	NA
NRC - Incremental Charge - Order Coordination - Time Specific (per LSR)	OCOSL	\$55.00
2-Wire ADSL Loop (Standard), per month	UAL2X	NA
NRC - 1st	UAL2X	NA_
NRC - Add'i	UAL2X	NA NA
NRC - Incremental Charge - Order Coordination - Time Specific (per LSR)	OCOSL	NA
2-Wire High Bit Rate Dig Subscriber Line (HDSL) Compatible Loop, per month	UHL2X	\$12.12
NRC - 1st		\$113.85 \$99.61
NRC - Add1	UHL2X	NA
NRC - Disconnect Charge - 1st	UHL2X	NA NA
NRC - Disconnect Charge - Add'l	SOMAN	
NRC - Incremental Charge - Manual Service Order - 1st	SOMAN	NA NA
NRC - Incremental Charge - Manual Service Order - Add1	SOMAN	NA NA
NRC - Incremental Charge - Manual Service Order - Disconnect	OCOSL	\$55.00
NRC - Incremental Charge - Order Coordination - Time Specific (per LSR)	UHL2X	NA
2-Wire HDSL Loop (Standard), per month		
NRC - Add'i	UHL2X	NA
NRC - Add T	OCOSL	- NA
4-Wire High Bit Rate Dig Subscriber Line (HDSL) Compatible Loop, per month	UHL4X	\$18.24
NRC - 1st	UHL4X	\$116.91
(NRC - Add'l	UHL4X	\$101.71
NRC - Disconnect Charge - 1st	UHL4X	NA
NRC - Disconnect Charge - Add'l	UHL4X	NA
NRC - Incremental Charge - Manual Service Order - 1st	SOMAN	NA
NRC - Incremental Charge - Manual Service Order - Add'i	SOMAN	NA
INRC - Incremental Charge - Manual Service Order - Disconnect	SOMAN	NA
NRC - Incremental Charge - Order Coordination - Time Specific (per LSR)	OCOSL	\$55.00
4-Wire HDSL Loop (Standard), per month	UHL4X	NA
		NA NA
NRC - 1st		- NA

7

,

BELLSOUTHICG RATES NETWORK ELEMENTS AND OTHER SERVICES

		RATES
	USOC	FL
ESCRIPTION	USLXX	\$80.00
Wire DS1 Digital Loop, per month	USLXX	\$540.00
NRC - 1st	USLXX	\$465.00
NRC - Disconnect Charge - 1st	USLXX	NA
NPC Disconnect Charge - Add'	USLXX	NA
NRC - Incremental Charge - Manual Service Order - 1st	SOMAN	NA
NRC - Incremental Charge - Manual Service Order - Add'l	SOMAN	NA
Autor Incremental Charge - Manual Service Order - Disconnect	SOMAN	NA
NRC - Incremental Charge - Order Coordination - Time Specific (per LSR)	OCOSL	\$55.00
LWire 56 Kbps Dig Grade Loop, per month	UDL56	\$48.33
INRC - 1st	UDL56	\$654.72
NRC - Add'l	UDL56	\$428.45
NRC - Disconnect Charge - 1st	UDL56	NA_
NRC - Disconnect Charge - Add'l	UDL56	NA NA
NEC - Incremental Charge - Manual Service Order - 1st	SOMAN	NA NA
NRC - Incremental Charge - Manual Service Order - Add'	SOMAN	NA
INPC - Incremental Charge - Manual Service Order - Disconnect	SOMAN	<u>NA</u>
NRC - Incremental Charge - Order Coordination - Time Specific (per LSR)		\$55.00
4-Wire 64 Kbps Dig Grade Loop, per month	UDL64	\$48.33
NRC - 1st	UDL64	\$654.72
NRC - Add'l	UDL64	\$428.45
NRC - Disconnect Charge - 1st	UDL64	NA
NRC - Disconnect Charge - Add'i	UDL64	NA
NRC - Incremental Charge - Manual Service Order - 1st	SOMAN	NA
NRC - Incremental Charge - Manual Service Order - Add'I	SOMAN	NA
NRC - Incremental Charge - Manual Service Order - Disconnect	SOMAN	
NRC - Incremental Charge - Order Coordination - Time Specific (per LSR)	OCOSL	\$55.00
2-Wire Unbundled Copper Loop, per month	UCLPB	\$23.00
INRC - 1st	UCLPB	\$560.00
NRC - Add'l	UCLPB	\$460.00
NRC - Disconnect Charge - 1st	UCLPB	NA NA
NRC - Disconnect Charge - Add'l	UCLPB	NA
NRC - Incremental Charge - Manual Service Order - 1st	SOMAN	\$47.00
NRC - Incremental Charge - Manual Service Order - Add'	SOMAN	\$21.00
NRC - Incremental Charge - Manual Service Order - Disconnect	SOMAN	\$16,00
NRC - Incremental Charge - Manual Order Coordination - per loop	UCLMC	\$16.00
SUB-LOOPS		
Sub-Loop 2-Wire Analog		
Loop Distribution per 2-Wire Analog VG Loop (Including NID), per month	USBN2	\$8.57
NRC - Set-Up per Cross Box location - CLEC Feeder Facility set-up	TBD	TBD
NRC - Set-Up per Cross Box location - per 25 pair panel set-up	TBD	TBD
NRC - Set-Up per Building Equipment Room - CLEC Feeder Facility set-up	TBD	TBD
NRC - Set-Up per Building Equipment Room - per 25 pair panel set-up	TBD	TBD
NRC - 1st	USBN2	\$78.28
NRC - Add'l	USBN2	\$58.33
NRC - Disconnect Charge - 1st	USBN2	NA
NRC - Disconnect Charge - Add'l	USBN2	NA
NRC - Incremental Charge - Manual Service Order - 1st	SOMAN	NA
NRC - Incremental Charge - Manual Service Order - Add'l	SOMAN	NA
NRC - Incremental Charge - Manual Service Order - Disconnect	SOMAN	NA
NRC - Incremental Charge - Manual Order Coordination - per loop		TBD
Loop Distribution per 2-Wire Analog VG Loop (Excluding NID), per month	TBD	NA NA
NRC - Set-Up per Cross Box location - CLEC Feeder Facility set-up	TBD	NA
NRC - Set-Up per Cross Box location - per 25 pair panel set-up	TBD	NA
NRC - Set-Up per Building Equipment Room - CLEC Feeder Facility set-up	TBD	NA
NRC - Set-Up per Building Equipment Room - per 25 pair panel set-up	TBD	NA
NRC - 1st	TBD	NA
NRC - Add'l	TBD	NA.
NRC - Incremental Charge - Manual Order Coordination - per loop	USBMC	TBD
Loop Distribution per 4-Wire Analog VG Loop (Incl NID), per month	USBN4	\$11.29
NRC - Set-Up per Cross Box location - CLEC Feeder Facility set-up	TBD	TBD
NRC - Set-Up per Cross Box location - per 25 pair panel set-up	TBD	TBD
NRC - Set-Up per Building Equipment Room - CLEC Feeder Facility set-up	TBD	TBD
NRC - Set-Up per Building Equipment Room - per 25 pair panel set-up	TBD	TBD
NRC - 1st	USBN4	\$112.0
NRC - Add'I	USBN4	\$92.11
	USBMC	TBD

x

2

BELLSOUTHVICG RATES NETWORK ELEMENTS AND OTHER SERVICES

		RATES
USOC		
Inbundled Network Terminating Wire	UENPP	\$0.67
UNTW Pair, per pair, per month	UENVS	\$225.00
Site Visit Survey, per MDU/MTU Complex, NRC Site Visit Set-Up ~ Terminal Preparation, per terminal		
Site Visit Set-Op - Terminal Preparation, per terminal	UENSS	\$98.00
NRC - Add'I terminal	UENSS	\$65.00
Access Terminal Provisioning & 1st 25 pair panel, per terminal, NRC	UEN1T	\$110.00
Existing Access Terminal Provisioning, 2nd 25 pair panel, per terminal, NRC	UEN2T	\$35.00
INTW Pair Provisioning per pair NRC	UENPP	\$9.00
Service Visit for Provisioning, per request, per premises, NRC	MOCLA	\$55.00 \$45.00
Manual Service Order, NRC		343.00
Sub-Loop Concentration - Channelization Sys (Outside CO)	SOMAN	TBD
NRC - Incremental Charge - Manual Service Order - 1st	SOMAN	
NRC - Incremental Charge - Manual Service Order - Add'l TR008 - System A (96 channel capacity - channels 1-96), per month	UCT8A	\$792.49
	UCT8A	\$640.93
NRC - 1st NRC - Add'l	UCT8A	\$315.03
TR008 - System B (96 channel capacity - channels 97-192), per month	UCT8B	\$155.32
INRC - 1st	UCT8B	\$640.93
NRC - Add'l	UCT6B	\$315.03
TR303 - System A (96 channel capacity - channels 1-96), per month	UCT3A	\$835.72
NRC - 1st	UCT3A	\$640.93
NRC - Add'i	UCT3A	\$315.03
TR303 - System B (96 channel capacity - channels 97-192), per month	UCT38	\$198.55
NRC - 1st	UCT3B	\$640.93
NRC - Add'l	UCT3B	\$315.03
DS1 Feeder Interface, per month	UCTFS	\$78.43 \$422.74
NRC 1st	UCTFS	\$200.74
NRC Add'l Channel Interface - 2 Wire Voice - Loop Start , per month	TBD	\$2.62
NRC 1st		\$42.39
NRC 16L	TBD	\$42.15
Channel Interface - 2 Wire ISDN, per month	ULCC1	\$10.49
NRC 1st	ULCC1	\$42.39
NRC Add'l	ULCC1	\$42.15
Channel Interface - 2 Wire Voice - Ground Start or Reverse Battery, per month	TBD	\$15.59
NRC 1st	TBD	\$42.39
NRC Add')	TBD	<u>\$42.15</u>
Channel Interface - 4 Wire Voice, per month	ULCC4	\$9.30
NRC 1st	ULCC4	\$42.39
		\$42.15 \$45.46
Test Circuit, per month		\$45.46
NRC 1st		\$42.15
Channel Interface - Digital 56Kbps, per month	- ULCCS	\$13.78
NRC 1st	ULCCS	\$42.39
NRC Add'		\$42.15
Channel Interface - Digital 64Kbps, per month	ULCOS	\$13.78
NRC 1st	ULCO6	\$42.39
NRC Add'I	ULCCS	\$42.15
Loop Concentration System (Inside C.O.)		
NRC - Incremental Charge - Manual Service Order - 1st	SOMAN	TBD
NRC - Incremental Charge - Manual Service Order - Add'I	SOMAN	TBD
TR008 -System A (96 channel capacity - channels 1-96), per month	UCT8A	\$400.33
	UCTBA	\$1,128.75
NRC - Add'l	UCT8A UCT8B	NA \$70.48
TR008 -System B (96 channel capacity - channels 97-192), per month NRC - 1st	UCT6B	\$470.41
NRC - Add'I	UCT8B	
TR303 - System A (96 channel capacity - channels 1-96), per month	UCT3A	\$450.24
NRC - 1st	UCT3A	\$1,128.75
NRC - Add1	UCT3A	NA
TR303 - System B (96 channel capacity - channels 97-192), per month	UCT3B	\$118.76
NRC - 1st	UCT3B	\$470.41
NRC - Add'l	UCT3B	NA
DS1 Interface, per month		\$6.47
NRC 1st		\$372.32
		\$133.69
Channel Interface - 2 Wire Voice - Loop Start , per month	TBD	\$2.66
	1 100	φ 30,23

.

٦

BELLSOUTHICG RATES NETWORK ELEMENTS AND OTHER SERVICES

	- 	RATES
	usoc	FL
SCRIPTION	ULCC1	\$10.67
Channel Interface - 2 Wire ISDN, per month	ULCC1	\$36.23
NRC 1st	ULCC1	\$36.02
NRC Add1 Channel Interface - 2 Wire Voice - Ground Start or Reverse Battery, per month	TBD	\$15.85
	TBD	\$36.23
NRC 1st	TBD	\$36.02
NRC Add'I	ULCCA	\$9.44
Channel Interface - 4 Wirs Voice, per month	ULOC4	\$36.23
NRC 1st	ULCC4	\$36.02
NRC Add')	UCTTC	\$46.14
Test Circuit, per month	UCTTC	\$36.23
NRC 1st	UCTTC	\$36.02
NRC Add'l	ULCCS	TBD
Channel Interface - Digital 56Kbps, per month	ULCCS	TBD
NRC 1st	ULCCS	TBD
NRC Add'l		TBD
Channel Interface - Digital 64Kbps, per month	ULCOS	TBD
NRC 1st		TBD
NRC Add'I		
ARK FIBER	UBNAX	\$55.35
r four fiber strands, per route mile or fraction thereof, per month		\$1,715.61
INRC - Per each four-fiber dry fiber arrangement - 1st		\$622.68
NRC - Per each four-fiber dry fiber arrangement - Add1	UBNAX	3022.06
OCAL EXCHANGE SWITCHING (PORTS)		<u> </u>
	(++) Bus = TNPBL	en no
Wire Analog Line Port (Res., Bus.), per month	Res = TNPRL	\$2.00
INRC - 1st (Residence)	UEPRL	\$38.00
NRC - Add'I (Residence)	UEPRL	\$15.00
NRC - 1st (Business)	UEPBL	\$38.00
NRC - Add'I (Business)	UEPBL	\$15.00
NRC - Disconnect Charge - 1st	UEPBL	NA
NRC - Disconnect Charge - Add'l	UEPBL	NA
NRC - Incremental Charge - Manual Service Order - 1st	SOMAN	NA
NRC - Incremental Charge - Manual Service Order - Add'I	SOMAN	NA
NRC - Incremental Charge - Manual Service Order - Disconnect - 1st	SOMAN	NA
NRC - Incremental Charge - Manual Service Order - Disconnect - Add'l	SOMAN	NA
Wire Analog Line Port (Res., Bus.) including all available features, per month	UEP++	- NA
NRC - 1st (all types)	UEP++	NA
NRC - Add'I (all types)	UEP++	NA_
NRC - Disconnect Charge - 1st	UEP++	NA
NRC - Disconnect Charge - Add'l	UEP++	ŇA
NRC - Incremental Charge - Manual Service Order - 1st	SOMAN	NA
NRC - Incremental Charge - Manual Service Order - Add'l	SOMAN	NA
NRC - Incremental Charge - Manual Service Order - Nor NRC - Incremental Charge - Manual Service Order - Disconnect - 1st	SOMAN	NA
NRC - Incremental Charge - Manual Service Order - Disconnect - Add'	SOMAN	NA
2-Wire Analog Line Port (Res., Bus.) including three available feature, per month	UEP++	NA
wire Analog Line Port (res., bus.) including unee available readire, par month	UEP++	NA
NRC - 1st (all types)	UEP++	NA
NRC - Add'l (all types)	UEP++	NA
NRC - Disconnect Charge - 1st	UEP++	NA NA
NRC - Disconnect Charge - Add'l	SOMAN	NA
NRC - Incremental Charge - Manual Service Order - 1st	SOMAN	NA
NRC - Incremental Charge - Manual Service Order - Add'i	SOMAN	NA NA
NRC - Incremental Charge - Manual Service Order - Disconnect - 1st	SOMAN	NA
NRC - Incremental Charge - Manual Service Order - Disconnect - Add'l	UEP4A	\$9.14
-Wire Analog VG Port, per month	UEP4A	\$5.86
NRC - 1st	UEP4A	\$5.86
NRC - Add'i	BFR	NA
NRC - Disconnect Charge - 1st	BFR	NA NA
NRC - Disconnect Charge - Add'I	SOMAN	NA
NRC - Incremental Charge - Manual Service Order - 1st	SOMAN	NA
NRC - Incremental Charge - Manual Service Order - Add'I	SOMAN	NA
NRC - Incremental Charge - Manual Service Order - Disconnect - 1st	UEPP2	TBD
-Wire DID Port, per month		TBD
NRC - 1st	UEPP2	TBD
NRC - Add'l	UEPP2	
NRC - Disconnect Charge - 1st	UEPP2	NA
NRC - Disconnect Charge - Add'l	UEPP2	NA
NRC - Incremental Charge - Manual Service Order - 1st	SOMAN	NA NA
NRC - Incremental Charge - Manual Service Order - Add'l	SOMAN	NA NA

٦

BELLSOUTHICG RATES NETWORK ELEMENTS AND OTHER SERVICES

			RATES
	USOC		
ESCR	PTION	UEPDD	\$125.00
	DS1 Port w/DID capability, per month	UEPDD	\$112.00
	NRC - 1st	UEPDO	\$91.00
	NRC - Add'l	UEPDD	NA
!	NRC - Disconnect Charge - 1st NRC - Disconnect Charge - Add'l	UEPDD	
	NRC - Incremental Charge - Manual Service Order - 1st	SOMAN	<u>NA</u>
	VEIC Incremental Charge - Manual Service Order - Add I	SOMAN	NA NA
·	NRC - Incremental Charge - Manual Service Order - Disconnect - 1st	SOMAN	
18/7-0	(SDN Port(2) (3), per month	U1PMA	\$13.00
	NRC - 1st	U1PMA	\$88.00
	NRC - Add'i	U1PMA	\$66.00
	NRC - Disconnect Charge - 1st	UIPMA	NA
	NRC - Disconnect Charge - Add'l	UIPMA	NA
	NRC - Incremental Charge - Manual Service Order - 1st	SOMAN	NA
_	NRC - incremental Charge - Manual Service Order - Add'	SOMAN	NA
_	NPC - Incremental Charge - Manual Service Order - Disconnect - 1st	SOMAN	NA NA
	NRC - Incremental Charge - Manual Service Order - Disconnect - Add'	SOMAN	NA
	NBC - User Profile per B Channel (4)	UIUMA	NA
2.14/17.0	ISDN Port(2) (3) including all available features, per month	U1PMA	NA
	INRC - 1st	UIPMA	NA
	NRC - Add'l	UIPMA	
	NRC - Incremental Charge - Manual Service Order - 1st	SOMAN	NA
	INRC - Incremental Charge - Manual Service Order - Add'l	SOMAN	
2-Wir	ISDN Port(2) (3) including three available features, per month	UIPMA	NA
	INRC - 1st	U1PMA	NA
	NRC - Add'i	UIPMA	NA
	NRC - Incremental Charge - Manual Service Order - 1st	SOMAN	NA
	NRC - Incremental Charge - Manual Service Order - Add'l	SOMAN	NA
4-Win	ISDN DS1 Port, per month	UEPEX	<u>NA</u>
	NRC - 1st	UEPEX	NA NA
	NRC - Add'i	UEPEX	NA NA
	NRC - Disconnect Charge - 1st	UEPEX	
	NRC - Disconnect Charge - Add'l	UEPEX	NA_
	NRC - Incremental Charge - Manual Service Order - 1st	SOMAN	
_	NRC - Incremental Charge - Manual Service Order - Add'l	SOMAN	NA NA
	NRC - Incremental Charge - Manual Service Order - Disconnect - 1st	SOMAN	NA
	NRC - Incremental Charge - Manual Service Order - Disconnect - Add'l	SOMAN	NA NA
4-Wir	e ISON OS1 Port including all available features, per month	UEPEX	NA NA
	NRC - 1st	UEPEX	<u>NA</u>
	NRC - Add'i	SOMAN	
	NRC - Incremental Charge - Manual Service Order - 1st	SOMAN	NA NA
	NRC - Incremental Charge - Manual Service Order - Add'l	UEPPC	
2-Win	e Analog Line Port (PBX), per month	UEPPC	\$38.00
	NRC - 1st		\$15.00
	NRC - Add'l	UEPPC	\$15.00 NA
	NRC - Disconnect Charge - 1st	UEPPC	- NA
	NRC - Disconnect Charge - Add'l	SOMAN	NA NA
	NRC - Incremental Charge - Manual Service Order - 1st		
	NRC - Incremental Charge - Manual Service Order - Add'l	SOMAN	
	NRC - Incremental Charge - Manual Service Order - Disconnect - 1st	SOMAN	
	NRC - Incremental Charge - Manual Service Order - Disconnect - Add'	SOMAN UEPPC	
2-Wi	re Analog Line Port (PBX) including all available features, per month	UEPPC	NA NA
	NRC - 1st		
	NRC - Add'I	SOMAN	NA NA
	NRC - Incremental Charge - Manual Service Order - 1st	SOMAN	NA
	NRC - Incremental Charge - Manual Service Order - Add'	UEPPC	NA NA
2-W1	re Analog Line Port (PBX) including three available features, per month	UEPPC	
	NRC - 1st	UEPPC	NA
	NRC - Add'l NRC - Incremental Charge - Manual Service Order - 1st	SOMAN	NA
	NRC - Incremental Charge - Manual Service Order - 1st	SOMAN	NA NA
9 140-	re Analog Hunting, per line per month	HTGUX	NA
6-971	NRC - 1st	HTGUX	NA NA
	NRC - Add'l	HTGUX	- NA
Cai-	Port, per month		- NA
COIN	NRC - 1st		NA
	NRC - Add'l		NA
	NRC - Add I		NA
	NRC - Disconnect Charge - Add'l		NA
	NRC - Incremental Charge - Manual Service Order - 1st	SOMAN	NA
	NRC - Incremental Charge - Manual Service Order - Ist	SOMAN	NA NA
		SOMAN	NA NA
	NRC - Incremental Charge - Manual Service Order - Disconnect - 1st	JONNAN	

•

1

BELLSOUTHICG RATES NETWORK ELEMENTS AND OTHER SERVICES

....

. .

	USOC	<u> </u>
Local Switching Features offered with Port, Per month (5)	N/A	No add'i charge NA
Three-Way Calling, per month		NA
INRC		
NRC - Disconnect	_ <u></u>	NA
Customer Changeable Speed Calling, per month		NA
NRC		NA
NRC - Disconnect		NA
ali Waiting		NA
NRC		NA
INRC - Disconnect		NA
temote Activation of Call Fordwarding, per month	<u> </u>	NA
NRC	······	NA
NRC - Disconnect		NA
Zancel Call Walting, per month		NA
NRC - Disconnect		NA
Automatic Caliback, per month		NA
INRC		NA _
NRC - Disconnect		NA
Automatic Recall, per month		NA
INRC		NA
NRC - Disconnect		NA
Calling Number Delivery, per month		NA
NRC		NA
NRC - Disconnect		NA
Calling Number Delivery Blocking, per month		NA NA
NRC		NA
NRC - Disconnect		NA_
Customer Originated Trace, per month		NA NA
NRC		NA
NRC - Disconnect		NA NA
Selective Call Rejection, per month	- <u></u>	NA NA
NRC		
NRC - Disconnect		NA NA
Selective Call Forwarding, per month		
NRC NRC		- NA
Selective Call Acceptance, per month		NA NA
NRC	· <u> </u>	NA
NRC - Disconnect		NA NA
Multiline Hunt Service (Rotary)		
Service per line, (in addition to port) , per month	·	NA
INRC		NA
NRC - Disconnect		NA
Cail Forwarding Variable, per month		NA
INRC		NA
NRC - Disconnect		NA
Call Forwarding Busy Line, per month		NA
		NA
NRC - Disconnect		NA
Call Forwarding Don't Answer All Calls, per month		NA
INRC		NA
NRC - Disconnect		NA NA
Remote Call Forwarding, per month		NA
NRC		NA
NRC - Disconnect		NA_
Call Transfer, per month		NA
NRC		NA
NRC - Disconnect		NA
Call Hold, per month		NA
		NA
NRC - Disconnect		NA NA
Toll Restricted Service, per month		NA
		NA NA
NRC - Disconnect		NA

BELLSOUTHICG RATES NETWORK ELEMENTS AND OTHER SERVICES

		RATES
		FL FL
ESCRIPTION		NA
essage Waiting Indicator - Stutter Dial Tone, per month		NA
NRC		NA
NRC - Disconnect		NA
nonymous Call Rejection, per month		
NRC - Disconnect		NA
hared Call Appearances of a DN, per month		NA NA
INRC		NA
NRC - Disconnect		NA NA
luttiple Call Appearances, per month		
INRC		
NRC - Disconnect		NA NA
SDN Bridged Call Exclusion, per month		NA NA
		NA NA
NRC - Disconnect		
all by Call Access, per month		NA NA
NRC		
NRC - Disconnect		
rivacy Release, per month		
NRC		- NA
NRC - Disconnect	<u> </u>	NA
Nutti Appearance Directory Number Calls, per month		NA
NRC		NA
NRC - Disconnect		NA
INRC		NA
NRC - Disconnect		NA
Teen Service (Res. Dist. Alerting Service), per month		NA_
		NA
NRC - Disconnect		NA
Code Restriction and Diversion, per month		NA
		NA NA
NRC - Disconnect		NA NA
Call Park, per month		
NRC	<u></u>	
NRC - Disconnect		- NA
Automatic Line, per month		NA
NRC		NA
ISDN Message Waiting Indication-Lamp, per month		NA
INRC		NA
NRC - Disconnect		NA
ISDN Feature Function Buttons		NA
		<u>NA</u>
NRC - Disconnect		NA
Subsequent Ordering Charge - (per order, per line)		NA
NRC - Electronic - 1st		NA
NRC - Electronic - Add'i		NA
NRC - Manual - 1st		
NRC - Manual - Add'l		NA
NRC - Disconnect		NA
End Office Switching (Port Usage)	N/A	\$0.01750
End Office Switching Function, per mou		\$0.00500
End Office Switching Function, add1 mou (5) End Office Interoffice Trunk Port—Shared, per mou		NA
Tandem Switching (Port Usage) (Local or Access Tandem)		
Tandem Switching Function per mou		\$0.00029
Tandem Interoffice Trunk Port - Shared per mou	<u></u>	NA
INTEROFFICE TRANSPORT		
Common (Shared) Transport		
Common (Shared) Transport per mile per mou	N/A	\$0.00001
Common (Shared) Transport Facilities Termination per mou	N/A	\$0.00050
Interoffice Transport - Dedicated - VG		
Interoffice Transport - Dedicated - 2-Wire VG - per mile	1L5XX	NA
Interoffice Transport - Dedicated - 2-Wire VG - facilities termination per month	1L5XX	NA
NRC - 1st	1L5XX	NA
NRC - Add'I	1L5XX SOMAC	NA NA
NRC - Incremental Charge - Manual Service Order - 1st		

BELLSOUTHICG RATES NETWORK ELEMENTS AND OTHER SERVICES

		RATES
	USOC	R
DESCRIPTION		\$0,025200
Interoffice Transport - Dedicated - DS0 - per mile per month	1L5XX	\$21.33
Interoffice Transport - Dedicated - DS0 - facilities termination per month	1L5XX	\$137.15
INRC - 1st	1L5XX	\$64.45
	1L5XX	
NIPC - Incremental Charge - Manual Service Order - 1st	SOMAC	
INRC - Incremental Charge - Manual Service Order - Add'	SOMAC	NA
Internetion Transport - Dedicated - DS1		\$0.601300
Interrifice Transport - Dedicated - DS1 - per mile per month	1L5XX	\$99,79
Interoffice Transport - Dedicated - DS1 - facilities termination per month	U1TF1	\$45.91
INRC - 1st	U1TF1	
INRC - Add'l	UITF1	\$44.18
NRC - Incremental Charge - Manual Service Order - 1st	SOMAC	NA
NRC - Incremental Charge - Manual Service Order - Add'i	SOMAC	NA
Interoffice Transport - Dedicated - DS3		
Interoffice Transport - Dedicated - DS3 - per mile per month	1L5XX	\$10.25
Interoffice Transport - Dedicated - DS3 - facilities termination per month	U1TF3	\$994.83
NRC - 1st	U1TF3	\$884.71
NRC - Add'i	U1TF3	\$552.81
NRC - Incremental Charge - Manual Service Order - 1st	SOMAC	NA
NRC - Incremental Charge - Manual Service Order - Add'l	SOMAC	NA
Local Channel - Dedicated		
Local Channel - Dedicated - 2-Wire VG		
Monthly Recurring	N/A	\$18.02
NRC - 1st	N/A	\$477.33
NRC - Add'l	N/A	NA
NRC - Incremental Charge - Manual Service Order - 1st	SOMAC	
NRC - Incremental Charge - Manual Service Order - Add'l	SOMAC	<u>NA</u>
Local Channel - Dedicated - 4-Wire VG		
Monthly Recurring	N/A	\$19.01
NRC - 1st	N/A	\$77.33
NRC - Add'l	N/A	\$124.32
NRC - Incremental Charge - Manual Service Order - 1st	SOMAC	
NRC - Incremental Charge - Manual Service Order - Add'l	SOMAC	NA
Local Channel - Dedicated - DS1		
Monthly Recurring	TMECS	\$44.35
NRC - 1st	TMECS	\$246.50
NRC - Add'l	TMECS	\$230.49 NA
NRC - Incremental Charge - Manual Service Order - 1st	SOMAC	
NRC - Incremental Charge - Manual Service Order - Add'	SOMAC	NA NA
Local Channel - Dedicated - DS3		
Monthly Recurring	TMECS	NA_
NRC - 1st	TMECS	
NRC - Add1		NA
NRC - Incremental Charge - Manual Service Order - 1st	SOMAC	NA
NRC - Incremental Charge - Manual Service Order - Add'i	SOMAC	NA

•

2 ţ

BELLSOUTHICG RATES NETWORK ELEMENTS AND OTHER SERVICES

.

		RATES
	USOC	<u>FL</u>
SCRIPTION		456.05
RK FIBER r four fiber strands, per route mile or fraction thereof, per month	UBNAX	\$55.35 \$1.715.61
NRC - Per each four-fiber dry fiber arrangement - 1st	UBNAX	
NRC - Per each four-fiber dry fiber arrangement - Add1	UBNAX	\$622.68
NRC - Per each toor hoer on most an and the second		TBD
NA 8XX Toll Free Dialing Ten Digit Screening Service (6)		
(V Bases Tan Digit Screening (all Wes), Der Call (/)	N/A	
X Access Ten Digit Screening Svc. W/SXX No. Delivery		NA
	N/A	
Key and Numbers with Ontional Complex Features, per query	N/A	
KX Access Ten Digit Screening Svc. W/POTS No. Delivery		NA
per query	N/A	NA NA
with Optional Complex Features, per query	N/A	NA
XX Access Ten Digit Screening Svc. W/800 No. Delivery		NĀ
per message	N/A	
for 8XX Numbers, w/Optional Complex Features, per message	N/A	NA
XX Access Ten Digit Screening Svc. W/POTS No. Delivery		<u> </u>
per message	N/A	NA
with Optional Complex Features, per message	N/A	NA
leservation Charge per 8XX number reserved		
INRC - 1st	N8R1X	NA
INRC - Addi'i	N8R1X	NA NA
NPC - Incremental Charge - Manual Service Order - 1st	SOMAN	NA NA
NIPC - Locremental Charge - Manual Service Order - Add'	SOMAN	NA
Per 8XX # Established w/o POTS (w/8XX No.) Translations		
NRC - 1st		NA NA
NRC - Addi'i		NA NA
NRC - Disconnect Charge - 1st	N/A	
NRC - Disconnect Charge - Add1	N/A	NA NA
NRC - Incremental Charge - Manual Service Order - 1st	SOMAN	
INRC - Incremental Charge - Manual Service Order - Add1	SOMAN	
INRC - Incremental Charge - Manual Service Order - Disconnect	SOMAN	NA
Per 8XX # Established with POTS Translations		
NRC - 1st	N8FTX	NA
NRC - Additi	N8FTX	NA
NRC - Disconnect Charge - 1st	NEFTX	NA NA
NRC - Disconnect Charge - Add'l	N8FTX	NA NA
NRC - Incremental Charge - Manual Service Order - 1st	SOMAN	
NRC - Incremental Charge - Manual Service Order - Add'I	SOMAN	
NRC - Incremental Charge - Manual Service Order - Disconnect	SOMAN	
Customized Area of Service per 8XX Number	NBFCX	NA
NRC - 1st		
NRC - Addi'i		
NRC - Incremental Charge - Manual Service Order - 1st		- NA
INRC - Incremental Charge - Manual Service Order - Add	SOMAN	
Multiple Inter LATA Carrier Routing per Carrier Requested per 8XX #		
NRC - 1st	N8FMX	
NRC - Addi"		NA NA
NRC - Incremental Charge - Manual Service Order - 1st	SOMAN SOMAN	1 NA
NRC - Incremental Charge - Manual Service Order - Add	SOMAN	
Change Charge per request	N8FAX	- NA
NRC - 1st	N8FAX	
NRC - Addři	SOMAN	NA NA
NRC - Incremental Charge - Manual Service Order - 1st	SOMAN SOMAN	NA NA
NRC - Incremental Charge - Manual Service Order - Add'		
Call Handling and Destination Features	N8FDX	NA
NRC - 1st	N8FDX	
NRC - Add'I		+
	<u></u>	
LINE INFORMATION DATABASE ACCESS (LIDB)		\$0.0003
LIDB Common Transport per query		\$0.041003
LIDB Validation per query	N/A	NA
LIDB Originating Point Code Establishment or Change - NRC	SOMAN	NA
NRC - Incremental Charge - Manual Service Order - 1st		NA
NRC - Incremental Charge - Manual Service Order - Add'i		-1
CCS7 Signaling Connection, per link (A link) per month	<u>}</u> _	\$5.00
CCS7 Signaling Connection, per mix (A bits) per month		\$400.00
NRC - Disconnect		NA_
NRC - Disconnect NRC - Incremental Charge - Manual Service Order	SOMAN_	NA
NRC - Incremental Charge - Manual Service Order - Disconnect	SOMAN	NA

.

BELLSOUTHICG RATES NETWORK ELEMENTS AND OTHER SERVICES

		RATES
	USOC	FL_
ESCRIPTION		\$5.00
CS7 Signaling Connection, per link (B link) (also known as D link) per month		\$400.00
NRC		NA
NRC - Disconnect	SOMAN	NA
NRC - Incremental Charge - Manual Service Order NRC - Incremental Charge - Manual Service Order - Disconnect	SOMAN	NA
INRC - Incremental Charge - Manual Service Order - Closennes-		\$113.00
CS7 Signaling Termination, per STP por por month.		\$0.00001
(applicable when measurement and billing capability exists.)		
CE7 Elension Linnes per TCAP message		\$0.00004
(applicable when measurement and billing capability exists.)		\$64.00
C27 Vigosling Lisson Surjogate, per link per LATA per mo		
CS7 Signaling Point Code, Establishment or Change, per STP affected		\$62.00
NRC		+
PERATOR CALL PROCESSING		\$1.00
Operator Provided Call Handling per min - Using BST LIDB	NA	NA
Call Completion Access Termination Charge per call attempt Operator Provided Call Handling per min - Using Foreign LIDB	N/A	\$1.00
Call Completion Access Termination Charge per call attempt	N/A	NA
Derator Provided Call Handling, per call	N/A	NA
uliv Automated Call Handling per call - Using BST LIDB	N/A	\$0.10
Fully Automated Call Handling per call - Using Foreign LIDB	N/A	\$0.10
Professional recording of name (OCP alone)	USOD1	\$4,500.00
Professional recording of name (DA and OCP alone)	USOD1	\$4,500.00
DRAM or front-end loading, per TOPS switch	USOD2 USOD2	\$250.00
AABS or back-end loading, per IVS	USOD2	\$270.00
EBAS or 0- automation loading, per NAV shelf	N/A	NA NA
Recording Charge per Branded Announcement – Disconnect – Initial Recording Charge per Branded Announcement – Disconnect – Subsequent	N/A	NA
Recording Charge per Branded Announcement - Disconnect - Subsequent		
Verification, per minute	N/A	NA
Verification and Emergency Interrupt, per minute	N/A	NA
Verification, per call	VIL	\$0.80
Verification and Emergency Interrupt, per call	N/A	\$1.00
DIRECTORY ASSISTANCE SERVICES		
Directory Assist Call Completion Access Svc (DACC), per call attempt	N/A	\$0.03
Call Completion Access Term charge per completed call	N/A	NA
Number Services Intercept per query	N/A	\$0.01 NA
Number Services Intercept per Intercept Query Update	<u>N/A</u>	\$0.25
Directory Assistance Access Service Calls, per call		\$2,500.00
Professional recording of name (DA atone) Professional recording of name (DA and OCP atone)		\$4,500.00
DRAM or front-end loading, per TOPS switch		\$250.00
AABS or back-end loading, per IVS		\$225.00
EBAS or 0- automation loading, per NAV shelf		\$270.00
Recording Charge per Branded Announcement – Disconnect – Initial	N/A	NA
Recording Charge per Branded Announcement – Disconnect – Subsequent	N/A	NA
Directory Transport		
Directory Transport - Local Channel DS1, per month	N/A	\$43.64
NRC - 1st	N/A	\$242.45
NRC - Add'l	N/A N/A	\$226.44 NA
NRC - Disconnect Charge - 1st	<u></u>	NA NA
NRC - Disconnect Charge - Add1 NRC - Incremental Charge-Manual Svc Order - NRC	SOMAN	NA
NRC - Incremental Charge-Manual Svc Order - NRC NRC - Incremental Charge-Manual Svc Order - NRC-Disconnect	SOMAN	
Directory Transport - Dedicated DS1 Level Interoffice per mile per mo	N/A	\$0.6013
Directory Transport - Dedicated DS1 Level Interoffice per facility termination per mo	N/A	\$99.79
INRC - 1st	N/A	\$45.91
NRC - Add'l	N/A	\$44.18
NRC - Disconnect Charge - 1st	N/A	NA
NRC - Disconnect Charge - Add'l	N/A	NA
NRC - Incremental Charge - Manual Service Order - 1st	SOMAN	NA
NRC - Incremental Charge - Manual Service Order - Add'i	SOMAN	NA NA
NRC - Incremental Charge - Manual Service Order - Disconnect - 1st	SOMAN SOMAN	
NRC - Incremental Charge - Manual Service Order - Disconnect - Add1	N/A	\$0,0003
Switched Common Transport per DA Access Service per call Switched Common Transport per DA Access Service per call per mile		\$0.0000
Switched Common Transport per DA Access Service per call per mile Access Tandem Switching per DA Access Service per call		\$0.0005
Access Tandem Switching per DA Access Service per call DA Interconnection, per DA Access Service Call		NA

٦

BELLSOUTHICG RATES NETWORK ELEMENTS AND OTHER SERVICES

		RATES
	USOC	<u>FL</u>
ESCRIPTION irectory Transport-Installation NRC, per trunk or signaling connection	N/A	\$206.06
	N/A	\$4.71
		NA
INRC - Disconnect Charge - 1st		NA NA
INDC Disconnect Charge - Add'	SOMAN	NA
INPC - Incremental Charge - Manual Service Order - 1st	SOMAN	NA NA
INRC - Incremental Charge - Manual Service Order - Add I		+
irenteny Assistance Database Service (DADS)	<u>N/A</u>	\$0.001
irentony Assistance Database Service charge per lisung	DBSOF	\$100.00
instant Assistance Database Service, per month		
irest Access to Directory Assistance Service (DADAS)	OBSDS	\$5,000.00
iract Access to Directory Assistance Service, per monun	DBSDA	\$0.01
Areast Access to Directory Assistance Service, Der QUETY	DBSDE	
Inect Access to Directory Assistance Service, svc estab charge		\$820,00
	Desde	NA
NRC - Disconnect	SOMAN	
NRC - Incremental Charge Manual Service Order - 1st	SUMAIN	
		\$0.00004 (interim
UN, per message	CAM	
UN - BellSouth AIN SMS Access Service	CAM	·
Service Establishment Charge, per state, initial set-up		
INRC	CAMSE	
NRC - Disconnect	CAMSE	
Port Connection - Dial/Shared Access		-
	CAMDP	- <u>NA</u>
NRC - Disconnect	CAMOP	NA
Port Connection - ISDN Access		
	CAM1P	NA
NRC - Disconnect	CAMIP	NA
User ID Codes - per User ID Code		
	CÁMAU	NA
NRC - Disconnect	CAMAU	NA
Security Card per User ID Code, initial or replacement		
	CAMRC	NA
NRC - Disconnect	CÂMRC	NA
Storage, per unit (100Kb)	N/A	NA
Session per minute		NA
C0. Performed Session, per minute	N/A	NA
AIN - BellSouth AIN Toolkit Service		
AIN - Bensouri Aire receipt German	CAMBP	TBD
Service Establishment Charge, per state, initial set-up		
INRC	BAPSC	NA
NRC - Disconnect	BAPSC	NA
Training Session, per customer		
InRC	BAPVX	NA
NRC - Disconnect	BAPVX	NA
Trigger Access Charge, per trigger, per DN, Term. Attempt		
	BAPTT	NA
NRC	BAPTT	NA
NRC - Disconnect		
Trigger Access Charge, per trigger per DN, Off-Hook Delay	BAPTD	NA
	BAPTD	NA
NRC - Disconnect		
Trigger Access Charge, per trigger, per DN, Off-Hook Immediate	BAPTM	NA
	BAPTM	NA
NRC - Disconnect		
Trigger Access Charge, per trigger, per DN, 10-Digit PODP	BAPTO	NA
	BAPTO	NA
NRC - Disconnect	·	
Trigger Access Charge, per trigger, per DN, CDP	BAPTC	NA
	BAPTC	NA_
NRC - Disconnect		
Trigger Access Charge, per trigger, per DN, Feature Code	BAPTE	NA
NRC	BAPTF	NA
NRC - Disconnect	N/A	NA
Query Charge, per query	N/A	NA
guery charge, and a set		
Type 1 Node Charge, per AIN Toolkit Subscription, per node, per query	N/A	
Type 1 Node Charge, per AIN Toolkit Subscription, per node, per query SCP Storage Charge, per SMS Access Acct, per 100 Kb	N/A BAPMS	
Type 1 Node Charge, per AIN Toolkit Subscription, per node, per query	BAPMS	

1

BELLSOUTHICG RATES NETWORK ELEMENTS AND OTHER SERVICES

a.

		RATES
	USOC	FL FL
DESCRIPTION pecial Study - per AIN Toolkit Service Subscription	BAPLS	NA
	BAPLS	NA
INRC - Disconnect	BAPLS	NA
Call Event Report - per AIN Toolkit Service Subscription	BAPDS	NA
	BAPDS	NA
NRC - Disconnect	BAPDS	NĂ
Call Event special Study - per AIN Toolkit Service Subscription	BAPES	NA
	BAPES	NA
NRC	BAPES	NA
	N/A	\$0.016
NAM (Database Owner), Per Query		\$0.01
CNAM (Non-Database Owner), Per Query * [NRC, applicable when ICG uses the Character Based User Interface (CHUI) method to		1
InRC, applicable when ICG uses the Character based user interface (Chior) method to	N/A	\$595.00
Volume and term arrangements are also available.	<u>+</u>	1
	<u> </u>	<u> </u>
SELECTIVE ROUTING	┟━────────	NA
	<u>├</u>	NA
NRC		<u> </u>
Customized routing per unique line class code, per request, per switch	USRCR	\$229.65
NRC		NA
NRC - Incremental Charge - Manual Service Order		<u> </u>
VIRTUAL COLLOCATION		
2-wire Cross-Connect	UEAC2	\$0.524
	UEAC2	\$11.57
NRC - 1st	UEAC2	\$11.57
NRC - Add'l	UEAC2	NA
NRC - Disconnect - 1st	UEAC2	NA
NRC - Disconnect - Add'l		
4-wire Cross-Connect	UEAC4	\$0.524
	UEAC4	\$11.57
NRC - 1st	UEAC4	\$11.57
NRC - Add'l NRC - Disconnect - 1st	UEAC4	NA
	UEAC4	NA
NRC - Disconnect - Add'l		+
2-fiber Cross-Connect	CNC2F	NA NA
	CNC2F	
NRC - 1st	CNC2F	
NRC - Add'i	CNC2F	NA NA
NRC - Disconnect - 1st	CNC2F	
NRC - Disconnect - Add'l		+*^^
4-fiber Cross-Connect	CNC4F	NA NA
	CNC4F	NA NA
NRC - 1st	CNC4F	
NRC - Add'l	CNC4F	NA NA
		1 144

\$

BELLSOUTH/ICG RATES NETWORK ELEMENTS AND OTHER SERVICES

···· ----- ··· -----

......

		RATES
DESCRIPTION	USOC	FL.
IOTES: f no rate is identified in the contract, the rate for the specific service or function will be as set for regotiated by the parties upon request by either party.		n <mark>ff or as</mark>
 In states where a specific NRC for customer transfer, feature additions and changes is r stated, the applicable NRC from the appropriate tariff applies. 		
2 Transmission/usage charges associated with POTS circuit switched usage will also appl circuit switched voice and/or circuit switched data transmission by B-Channels associate 2-wire ISDN ports.		
³ Access to B Channel or D Channel Packet capabilities will be available only through BFI Process. Rates for the packet capabilities will be determined via the BFR/NBR Process		
⁴ This rate element is for those states which have a specific rate for User Profile per B Ch	annel.	
5 This rate element is for use in those states with a different rate for additional minutes of	use.	
6 BellSouth and OLEC shall negotiate rates for this offering. If agreement is not reached sixty (60) days of the Effective Date, either party may petition the Florida PSC to settle t disputed charge or charges.	the	
7 This rate element is for those states w/o separate rates for 800 calls with 800 No. Deliver POTS No. Delivery and calls with Optional Complex Features vs. w/o Optional Complex Features.		

.* í

Attachment 3 Page 1

Attachment 3

Network Interconnection

Version3Q99:10/29/99 1112000<u>v</u>1:N%0W010DOC

,* 4

1

N.

TABLE OF CONTENTS

1	Network Interconnection	.3
	Interconnection Trunking And Routing	
3.	Network Design And Management For Interconnection	,.9
4.	Parity In Ordering And Provisioning	12
5.	Local Dialing Parity	12
6.	Interconnection Compensation	12
7.	Frame Relay Service	17
8.	Operational Support Systems (OSS) Rates	20
Ra	tesExhibit	A

) {

Network Interconnection: Call Transport and Termination

The Parties shall provide interconnection with each other's networks for the transmission and routing of telephone exchange service (local) and exchange access (intraLATA toll and switched access) on the following terms:

1. Network Interconnection

All negotiated rates, terms and conditions set forth in this Attachment pertain to the provision of network interconnection.

- 1.1 Interconnection is available to both Parties through: (1) delivery of a Party's facilities to a collocation arrangement or Fiber Meet arrangement as defined in this Agreement; or (2) interconnection via purchase of facilities from the other Party. Interconnection may be provided by the Parties at any other technically feasible point. Requests to BellSouth for interconnection at other points may be made through the Bona Fide Request/New Business Request process set out in General Terms and Conditions.
- 1.2 ICG must establish, at a minimum, a single Point of Presence, Interface, and Interconnection with BellSouth within the LATA for the delivery of ICG's originated local, intraLATA toll and transit traffic. If ICG chooses to interconnect at a single Point of Interconnection within a LATA, the interconnection must be at a BellSouth Access Tandem. Furthermore, ICG must establish Points of Interconnection at all BellSouth access and local tandems where ICG NXXs are "homed." A "Homing" arrangement is defined by a "Final" Trunk Group between the BellSouth Tandem and ICG End Office switch. A "Final" Trunk Group is the last choice telecommunications path between the Tandem and End Office switch. It is ICG's responsibility to enter its own NPA/NXX access and/or local tandem "homing" arrangements into the national Local Exchange Routing Guide (LERG).
- 1.2.1 In order for ICG to home its NPA/NXX(s) on a BellSouth Tandem, ICG's NPA/NXX(s) must be assigned to an Exchange Rate Center Area served by that BellSouth Tandem and as specified by BellSouth. The specified association between BellSouth Tandems and Exchange Rate Center Areas is defined in the BellSouth Call Transport & Termination Service For Facility Based CLECs section of the Facility Based CLEC Activation Requirements Customer Guide as it is revised from time to time.
- 1.3

A **Point of Presence (POP)** is the physical location (a structure where the environmental, power, air conditioning, etc. specifications for a Party's terminating equipment can be met) at which a Party establishes itself for obtaining

access to the other Party's network. The POP is the physical location within which the Point of Interfaces occur.

- 1.4 A **Point of Interface** is the physical telecommunications interface between BellSouth and ICG's interconnection functions. It establishes the technical interface and point of operational responsibility. The primary function of the Point of Interface is to serve as the terminus for the interconnection service. The Point of Interface has the following main characteristics:
 - 1. It is a cross-connect point to allow connection, disconnection, transfer or restoration of service.
 - 2. It is a point where BellSouth and ICG can verify and maintain specific performance objectives.
 - 3. It is specified according to the interface offered in the tariff or local interconnection agreement (for example: for DS1 service the FCC # 1 tariff specifies that the interface meets the technical specifications detailed in Generic Requirements GR-342-CORE, Issue 1, December 1995.)
 - 4. The Parties provide their own equipment (CPE) to interface with the DS0, DS1, DS3, STS1 and/or OCn circuits on the customer premises.
- 1.5 The **Point of Interconnection** is the point at which the originating Party delivers its originated traffic to the terminating Party's first point of switching on the terminating Party's common (shared) network for call transport and termination. Points of Interconnection are available at either Access Tandems, Local Tandems, or End Offices as described in this Agreement. ICG's requested Point of Interconnection will also be used for the receipt and delivery of transit traffic at BellSouth Access and Local Tandems. Points of Interconnection established at the BellSouth Local Tandem apply only to ICG-originated local and local originating and terminating transit traffic.
- 1.6 ICG, at its option, shall establish Points of Presence and Points of Interface for the delivery of its originated local and intraLATA toll traffic to BellSouth. The Point of Interface may not necessarily be established at the Point of Interconnection.
- 1.7 BellSouth, at its option, shall designate the Points of Presence and Points of Interface for the delivery of its originated local and intraLATA toll traffic to ICG for call transport and termination by ICG. The Point of Interface may not necessarily be established at the Point of Interconnection. BellSouth may designate a Point of Interface in each BellSouth flat rated local calling area.
- 1.8 Interconnection via Purchase of Facilities
- 1.8.1 The originating Party may purchase Local Channel facilities from the terminating Party from the originating Party's specified Point of Interface to its serving wire center. The Parties agree that charges for such Local Channel facilities are as set forth in Exhibit A to this Attachment. If a nonrecurring or recurring rate is not

identified in Exhibit A for a Local Channel, the rate shall be as set forth in the appropriate BellSouth intrastate or interstate tariff for switched access services.

- 1.8.2 Additionally, either Party may purchase Dedicated Transport facilities from its designated serving wire center to the other Party's first point of switching. The Parties agree that charges for such Dedicated Transport facilities are as set forth in Exhibit A to this Attachment. If a nonrecurring or recurring rate is not identified in Exhibit A for Dedicated Transport, the rate shall be as set forth in the appropriate BellSouth intrastate or interstate tariff for switched access services.
- 1.8.3 For the purposes of this Attachment, Local Channel is defined as a switch transport facility between a Party's Point of Presence and its designated serving wire center.
- 1.8.4 For the purposes of this Attachment, Serving Wire Center is defined as the wire center owned by one Party from which the other Party would normally obtain dial tone for its Point of Presence.
- 1.8.5 For the purposes of this Attachment, Dedicated Transport is defined as a switch transport facility between a Party's designated serving wire center and the first point of switching on the other Party's common (shared) network.
- 1.9 BellSouth Multiple Tandem Access (MTA) provides for LATA wide BellSouth transport and termination of ICG-originated intraLATA toll and local traffic, that is transported by BellSouth, by establishing a Point of Interconnection at a BellSouth access tandem with routing through multiple BellSouth access tandems as required. However, ICG must still establish Points of Interconnection at all BellSouth access tandems where ICG NXXs are "homed". If ICG does not have NXXs homed at a BellSouth access tandem within a LATA and elects not to establish Points of Interconnection at such BellSouth access tandem, ICG can order MTA in each BellSouth access tandem within the LATA where it does have a Point of Interconnection and BellSouth will terminate traffic to end-users served through those BellSouth access tandems where ICG does not have a Point of Interconnection. MTA shall be provisioned in accordance with BellSouth's Ordering Guidelines.
- 1.9.1 MTA does not include switched access traffic that transits the BellSouth network to an Interexchange Carrier (IXC). Switched Access traffic will be delivered to and by IXCs based on ICG's NXX Access Tandem homing arrangement as specified by ICG in the national Local Exchange Routing Guide (LERG).
- 1.9.2 For ICG-originated local and intraLATA toll traffic that BellSouth transports but is destined for termination by a third Party network (transit traffic), BellSouth MTA is required if multiple BellSouth access tandems are necessary to deliver the call to the third Party network.

- 1.9.3 The Parties agree that compensation for the BellSouth transport and/or termination of ICG's local and intraLATA toll traffic will be billed on a statewide basis at the applicable rates specified in Exhibit A to this Attachment for local traffic and at the BellSouth intrastate switched access tariff rates for intraLATA toll traffic.
- 1.9.4 To the extent ICG does not purchase MTA in a calling area that has multiple access tandems serving the calling area as defined by BellSouth, ICG must establish Points of Interconnection to every access tandem in the calling area in order to serve the entire calling area. To the extent ICG does not purchase MTA and provides intraLATA toll service to its customers, it may be necessary for it to establish a Point of Interconnection to additional BellSouth access tandems that serve end offices outside the local calling area. To the extent ICG routes its traffic in such a way that utilizes BellSouth's MTA service without properly ordering MTA service, ICG agrees to pay BellSouth the associated transport and termination charges.
- 1.10 Local Tandem Interconnection.
- 1.10.1 This interconnection arrangement allows ICG to establish a Point of Interconnection at BellSouth local tandems for: (1) the delivery of ICG-originated local traffic transported and terminated by BellSouth to BellSouth end offices within the local calling area as defined in BellSouth's GSST, section A3 served by those BellSouth local tandems, and (2) for local transit traffic transported by BellSouth for third party network providers who have also established Points of Interconnection at those BellSouth local tandems.
- 1.10.2 When a specified local calling area is served by more than one BellSouth local tandem, ICG must designate a "home" local tandem for each of its assigned NPA/NXXs and establish trunk connections to such local tandems. Additionally, ICG may choose to establish a Point of Interconnection at the BellSouth local tandems where it has no codes homing but is not required to do so. ICG may deliver local traffic to a "home" BellSouth local tandem that is destined for other BellSouth or third party network provider end offices subtending other BellSouth local tandems in the same local calling area where ICG does not choose to establish a Point of Interconnection. It is ICG's responsibility to enter its own NPA/NXX local tandem homing arrangements into the Local Exchange Routing Guide (LERG) either directly or via a vendor in order for other third party network providers to determine appropriate traffic routing to ICG's codes. Likewise, ICG shall obtain its routing information from the LERG.
- 1.10.3 Notwithstanding establishing Points of Interconnection to BellSouth's local tandems, ICG must also establish Points of Interconnection to BellSouth access tandems within the LATA on which ICG has NPA/NXX's homed for the delivery of Interexchange Carrier Switched Access (SWA) and toll traffic, and traffic to Type 2A CMRS connections located at the access tandems. BellSouth cannot

switch SWA traffic through more than one BellSouth access tandem. SWA, Type 2A CMRS or toll traffic routed to the local tandem in error will not be backhauled to the BellSouth access tandem for completion. (Type 2A CMRS interconnection is defined in BellSouth's A35 General Subscriber Services Tariff.)

- 1.10.4 BellSouth's provisioning of local tandem interconnection assumes that ICG has executed the necessary local interconnection agreements with the other third party network providers subtending those local tandems as required by the Act.
- 1.11 Fiber Meet
- 1.11.1 "Fiber-Meet" is an interconnection arrangement whereby the Parties physically interconnect their networks via an optical fiber interface (as opposed to an electrical interface) at which one Party's facilities, provisioning, and maintenance responsibility begins and the other Party's responsibility ends (i.e. Point Of Interface).
- 1.11.2 If ICG elects to interconnect with BellSouth pursuant to a Fiber Meet, ICG and BellSouth shall jointly engineer and operate a Synchronous Optical Network ("SONET") transmission system by which they shall interconnect their transmission and routing of local traffic via a Local Channel facility at either the DS0, DS1, or DS3 level. The Parties shall work jointly to determine the specific transmission system. However, ICG's SONET transmission must be compatible with BellSouth's equipment in the BellSouth Interconnection Wire Center. The same vendor's equipment and software version must be used, and the Data Communications Channel (DCC) must be turned off.
- 1.11.3 BellSouth shall, wholly at its own expense, procure, install and maintain the agreed upon SONET equipment in the BellSouth Interconnection Wire Center ("BIWC").
- 1.11.4 ICG shall, wholly at its own expense, procure, install and maintain the agreed upon SONET equipment in the ICG Interconnection Wire Center ("ICG Wire Center").
- 1.11.5 BellSouth shall designate a Point of Interface outside the BIWC as a Fiber Meet point, and shall make all necessary preparations to receive, and to allow and enable ICG to deliver, fiber optic facilities into the Point of Interface with sufficient spare length to reach the fusion splice point at the Point of Interface. BellSouth shall, wholly at its own expense, procure, install, and maintain the fusion splicing point in the Point of Interface. A Common Language Location Identification ("CLLI") code will be established for each Point of Interface. The code established must be a building type code. All orders shall originate from the Point of Interface (i.e., Point of Interface to ICG, Point of Interface to BellSouth).

- 1.11.6 ICG shall deliver and maintain such strands wholly at its own expense. Upon verbal request by ICG, BellSouth shall allow ICG access to the Fiber Meet entry point for maintenance purposes as promptly as possible.
- 1.11.7 The Parties shall jointly coordinate and undertake maintenance of the SONET transmission system. Each Party shall be responsible for maintaining the components of their own SONET transmission system.
- 1.11.8 Each Party will be responsible for (i) providing its own transport facilities to the Fiber Meet, and (ii) the cost to build-out its facilities to such Fiber Meet.
- 1.11.9 Neither Party shall charge the other for its portion of the Fiber Meet facility used exclusively for non-transit local traffic (i.e. the Local Channel). Charges incurred for other services including dedicated transport facilities to the Point of Interconnection if applicable will apply. Charges for Switched and Special Access Services shall be billed in accordance with the applicable Access Service tariff (i.e. the BellSouth Interstate or Intrastate Access Services Tariff).

2. Interconnection Trunking And Routing

- 2.1 BellSouth and ICG shall establish interconnecting trunk groups and trunking configurations between networks including the establishment of one-way or twoway trunks in accordance with the BellSouth Call Transport & Termination Service For Facility Based CLECs section of the Facility Based CLEC Activation Requirements Customer Guide as it is revised from time to time.
- 2.2 Any ICG interconnection request that deviates from the standard trunking configurations as described in the *BellSouth Call Transport & Termination Service For Facility Based CLECs section of the Facility Based CLEC Activation Requirements Customer Guide* that affects traffic delivered to ICG from a BellSouth switch that requires special BellSouth switch translations and other network modifications will require ICG to submit a Bona Fide Request/New Business Request via the Bona Fide Request/New Business Request Process set forth in General Terms and Conditions.
- 2.3 All terms and conditions, as well as charges, both non-recurring and recurring, associated with interconnecting trunk groups between BellSouth and ICG not addressed in Exhibit A shall be as set forth in the appropriate BellSouth intrastate or interstate tariff for switched access services. For two-way trunking that carries the Parties' local and intraLATA toll traffic, excluding transit traffic, the Parties shall be compensated for the nonrecurring and recurring charges for trunks and DS1 facilities at 50% of the applicable contractual or tariff rates for the services provided by each Party. ICG shall be responsible for ordering and paying for any two-way trunks carrying transit traffic.

S. S. S. S.

2.4 The Parties shall utilize direct end office trunking under the following conditions:

(1) Tandem Exhaust - If a tandem through which the Parties are interconnected is unable to, or is forecasted to be unable to support additional traffic loads for any period of time, the Parties will mutually agree on an end office trunking plan that will alleviate the tandem capacity shortage and ensure completion of traffic between ICG and BellSouth's subscribers.

(2) Traffic Volume –To the extent either Party has the capability to measure the amount of traffic between a ICG switching center and a BellSouth end office, either Party shall install and retain direct end office trunking sufficient to handle actual or reasonably forecasted traffic volumes, whichever is greater, between a ICG switching center and a BellSouth end office where the traffic exceeds or is forecasted to exceed a single DS1 of local traffic per month. Either Party will install additional capacity between such points when overflow traffic between ICG's switching center and BellSouth's end office exceeds or is forecasted to exceed a single DS1 of local traffic per month. In the case of one way trunking, additional trunking shall only be required by the Party whose trunking has achieved the preceding usage threshold.

- 2.4.1 Mutual Agreement The Parties may install direct end office trunking upon mutual agreement in the absence of the conditions (1) or (2) above and agreement will not unreasonably be withheld.
- 2.5 Switched Access traffic will be delivered to and by IXCs based on ICG's NXX Access Tandem homing arrangement as specified by ICG in the national Local Exchange Routing Guide (LERG).
- 2.6 All trunk groups will be provisioned as Signaling System 7 (SS7) capable where technically feasible.
- 3. Network Design And Management For Interconnection
- 3.1 <u>Network Management and Changes</u>. Both Parties will work cooperatively with each other to install and maintain the most effective and reliable interconnected telecommunications networks, including but not limited to, the exchange of tollfree maintenance contact numbers and escalation procedures. Both Parties agree to provide public notice of changes in the information necessary for the transmission and routing of services using its local exchange facilities or networks, as well as of any other changes that would affect the interoperability of those facilities and networks.

3.2 Interconnection Technical Standards. The interconnection of all networks will be based upon accepted industry/national guidelines for transmission standards and traffic blocking criteria. Interconnecting facilities shall conform, at a minimum, to the telecommunications industry standard of DS-1 pursuant to Bellcore Standard No. TR-NWT-00499. Signal transfer point, Signaling System 7 ("SS7") connectivity is required at each interconnection point. BellSouth will provide outof-band signaling using Common Channel Signaling Access Capability where technically and economically feasible, in accordance with the technical specifications set forth in the BellSouth Guidelines to Technical Publication, TR-TSV-000905. Facilities of each Party shall provide the necessary on-hook, offhook answer and disconnect supervision and shall hand off calling number ID (Calling Party Number) when technically feasible.

- 3.3 Quality of Interconnection. The local interconnection for the transmission and routing of telephone exchange service and exchange access that each Party provides to each other will be at least equal in quality to what it provides to itself and any subsidiary or affiliate, where technically feasible, or to any other Party to which each Party provides local interconnection.
- 3.4 <u>Network Management Controls</u>. Both Parties will work cooperatively with each other to apply sound network management principles by invoking appropriate network management controls (e.g., call gapping) to alleviate or prevent network congestion.
- 3.5 <u>Common Channel Signaling</u>. Both Parties will provide LEC-to-LEC Common Channel Signaling ("CCS") to each other, where available, in conjunction with all traffic in order to enable full interoperability of CLASS features and functions except for call return. All CCS signaling parameters will be provided, including automatic number identification ("ANI"), originating line information ("OLI") calling company category, charge number, etc. All privacy indicators will be honored, and each Party will cooperate with each other on the exchange of Transactional Capabilities Application Part ("TCAP") messages to facilitate full interoperability of CCS-based features between the respective networks.
- 3.6 <u>Forecasting Requirements</u>. The Parties shall exchange technical descriptions and forecasts of their interconnection and traffic requirements in sufficient detail necessary to establish the interconnections required to assure traffic completion to and from all customers in their respective designated service areas. In order for BellSouth to provide as accurate reciprocal trunking forecasts as possible to ICG, ICG must timely inform BellSouth of any known or anticipated events that may affect BellSouth reciprocal trunking requirements. If ICG refuses to provide such information, BellSouth shall provide reciprocal trunking forecasts based only on existing trunk group growth and BellSouth's annual estimated percentage of BellSouth subscriber line growth.

- 3.6.1 The Parties shall exchange technical descriptions and forecasts of their interconnection and traffic requirements in sufficient detail necessary to establish the interconnections required to assure traffic completion to and from all customers in their respective designated service areas. In order for BellSouth to provide as accurate reciprocal trunking forecasts as possible to ICG, ICG must timely inform BellSouth of any known or anticipated events that may affect BellSouth reciprocal trunking requirements. If ICG refuses to provide such information, BellSouth shall provide reciprocal trunking forecasts based only on existing trunk group growth and BellSouth's annual estimated percentage of BellSouth subscriber line growth.
- 3.6.2 Both Parties shall meet every six months or at otherwise mutually agreeable intervals for the purpose of exchanging non-binding forecast of its traffic and volume requirements for the interconnection and network elements provided under this Agreement, in the form and in such detail as agreed by the Parties. The Parties agree that each forecast provided under this Section shall be deemed "Confidential Information" in the General Terms and Conditions – Part A of this Agreement.
- The trunk forecast should include trunk requirements for all of the interconnecting 3.6.3 trunk groups for the current year plus the next two future years. The forecast meeting between the two companies may be a face-to-face meeting, video conference or audio conference. It may be held regionally or geographically. Ideally, these forecast meetings should be held at least semi-annually, or more often if the forecast is no longer usable. Updates to a forecast or portions thereof should be made whenever the Party providing the forecast deems that the latest trunk requirements exceed the original quantities by 24 trunks or 10%, whichever is greater. Either Party should notify the other Party if they have measurements indicating that a trunk group is exceeding its designed call carrying capacity and is impacting other trunk groups in the network. Also, either Party should notify the other Party if they know of situations in which the traffic load is expected to increase significantly and thus affect the interconnecting trunk requirements as well as the trunk requirements within the other Party's network. The Parties agree that the forecast information provided under this Section shall be deemed "Confidential Information" as set forth in the General Terms and Conditions of this Agreement.
- 3.6.4 Any Party this is required pursuant to this Agreement to provide a forecast (the "Forecast Provider") or the Party that is entitled pursuant to this Agreement to receive a forecast (the "Forecast Recipient") with respect to traffic and volume requirements for the services and Network Elements provided under this Agreement may request in addition to non-binding forecasts, that the other enter into negotiations to establish a forecast (a "Binding Forecast") that commits such Forecast Provider to purchase, and such Forecast Recipient to provide, a specified volume to be utilized as set forth in such Binding Forecast. The Forecast Provider and Forecast Recipient shall negotiate the terms of such Binding Forecast in good

faith and shall include in such Binding Forecast provisions regarding price, quantity, liability for failure to perform under a Binding Forecast and any other terms desired by such Forecast Provider and Forecast Recipient. The Parties agree that each forecast provided under this section shall be deemed "Proprietary Information" under the General Terms and Conditions of this Agreement.

- 3.6.5 For a non-binding trunk forecast, agreement between the two Parties on the trunk quantities and the timeframe of those trunks does not imply any liability for failure to perform if the trunks are not available for use at the required time.
- 3.6.6 Signaling Call Information. BellSouth and ICG will send and receive 10 digits for local traffic. Additionally, BellSouth and ICG will exchange the proper call information, i.e. originated call company number and destination call company number, CIC, and OZZ, including all proper translations for routing between networks and any information necessary for billing.

4. Parity In Ordering And Provisioning

Each Party shall provide interconnection ordering and provisioning services to the other Party that are equal to the ordering and provisioning services the Parties provide themselves. Detailed procedures for ordering and provisioning BellSouth interconnection services are set forth in the *BellSouth Call Transport & Termination Service For Facility Based CLECs section of the Facility Based CLEC Activation Requirements Customer Guide*.

5. Local Dialing Parity

Each Party shall provide local dialing parity, meaning that each Party's customers will not have to dial any greater number of digits than the other Party's customers to complete the same call. In addition, under equivalent interconnection arrangements, ICG local service customers will experience at least the same quality as BellSouth local service customers regarding post-dial delay, call completion rate and transmission quality.

6. Interconnection Compensation

- 6.1 Compensation for Call Transportation and Termination for Local Traffic
- 6.1.1 DISAGREE SEE EACH PARTY'S PROPOSAL
- 6.1.2 The Parties shall provide for the mutual and reciprocal recovery of the costs for the elemental functions performed in transporting and terminating local traffic on

1

each other's network. The Parties agree that charges for transport and termination of calls on its respective networks are as set forth in Exhibit A to this Attachment.

- 6.1.3 For the purposes of this Attachment, Common (Shared) Transport is defined as the transport of one Party's traffic by the other Party over the other Party's common (shared) facilities between the other Party's tandem switch and end office switch and/or between the other Party's tandem switches.
- 6.1.4 For the purposes of this Attachment, Tandem Switching is defined as the function that establishes a communications path between two switching offices through a third switching office (the Tandem switch).
- 6.1.5 For the purposes of this Attachment, End Office Switching is defined as the function that establishes a communications path between the trunk side and line side of the End Office switch.
- 6.1.6 If ICG utilizes a switch outside the LATA and BellSouth chooses to purchase dedicated or common (shared) transport from ICG for transport and termination of BellSouth originated traffic, BellSouth will pay ICG no more than the airline miles between the V & H coordinates of the Point of Interface within the LATA where ICG receives the BellSouth-originated traffic and the V & H coordinates of the BellSouth Exchange Rate Center Area that the ICG terminating NPA/NXX is associated in the same LATA. For these situations, BellSouth will compensate ICG at either dedicated or common (shared) transport rates specified in Exhibit A and based upon the functions provided by ICG as defined in this Attachment.
- 6.1.7 Neither Party shall represent access services traffic (e.g. FGA, FGB, etc.) as Local Traffic for purposes of payment of reciprocal compensation.
- 6.2 Unidentifiable traffic. ICG shall utilize its NPA/NXXs in such a way and will provide the necessary information so that BellSouth shall be able to distinguish Local from IntraLATA Toll traffic for BellSouth originated traffic. ICG end users' assigned NPA/NXX line numbers shall be physically located in the BellSouth rate center with which the NPA/NXX has been associated. Whenever BellSouth delivers traffic to ICG for termination on the ICG's network, if BellSouth cannot determine, because of the manner in which ICG has utilized its NXX codes whether the traffic is local or toll, BellSouth will charge the applicable rates for originating intrastate network access service as reflected in BellSouth's Intrastate Access Service Tariff. BellSouth will make appropriate billing adjustments if ICG can provide sufficient information for BellSouth to determine whether said traffic is local or toll.

6.3 **Reporting Jurisdiction of Traffic.**

6.3.1 <u>Percent Local Use.</u> Each Party will report to the other a Percentage Local Usage ("PLU"). The application of the PLU will determine the amount of local minutes

to be billed to the other Party. For purposes of developing the PLU, each Party shall consider every local call and every long distance call, excluding intermediary traffic. By the first of January, April, July and October of each year, BellSouth and ICG shall provide a positive report updating the PLU. Detailed requirements associated with PLU reporting shall be as set forth in BellSouth's Standard Percent Local Use Reporting Platform for Interconnection Purchasers, as it is amended from time to time during this Agreement. Notwithstanding the foregoing, where the terminating Party has message recording technology that identifies the jurisdiction of traffic terminated as defined in this Agreement, such information, in lieu of the PLU factor, shall at the terminating Party's option be utilized to determine the appropriate local usage compensation to be paid.

- 6.3.2 <u>Percentage Interstate Usage.</u> For combined interstate and intrastate ICG traffic terminated by BellSouth over the same facilities, ICG will be required to provide a projected Percentage Interstate Usage ("PIU") to BellSouth. All jurisdictional report requirements, rules and regulations for Interexchange Carriers specified in BellSouth's Intrastate Access Services Tariff will apply to ICG. After interstate and intrastate traffic percentages have been determined by use of PIU procedures, the PLU factor will be used for application and billing of local interconnection. Notwithstanding the foregoing, where the terminating Party has message recording technology that identifies the jurisdiction of traffic terminated as defined in this Agreement, such information, in lieu of the PIU and PLU factor, shall at the terminating Party's option be utilized to determine the appropriate local usage compensation to be paid.
- 6.3.3 Treatment of ICG Traffic
- 6.3.3.1 ICG will carry intrastate toll and all local traffic on one type of trunk ("Intrastate Trunk"). ICG will carry all interLATA traffic on a separate type of trunk ("InterLATA Trunk"). BellSouth will bill ICG separately for the actual traffic carried on each type of trunk or in accordance with 6.3.3.2 and 6.3.3.3.
- 6.3.3.2 Any interstate traffic carried by ICG will be carried only on the InterLATA Trunk. BellSouth shall apply the percent interstate usage ("PIU") only to the InterLATA Trunk for the purpose of separating interstate InterLATA traffic and intrastate InterLATA traffic. BellSouth shall not apply the PIU to any traffic carried on the Intrastate Trunk.
- 6.3.3.3 Any local traffic carrier by ICG will be carried only on the Intrastate Trunk. BellSouth shall apply the percent local usage ("PLU") only to the Intrastate Trunk for the purpose of separating local traffic and intrastate toll traffic. BellSouth shall not apply the PLU to any traffic carried on the InterLATA Trunk.
- 6.4 <u>Audits</u>. On thirty (30) days written notice, each Party must provide the other the ability and opportunity to conduct an annual audit to ensure the proper billing of traffic. BellSouth and ICG shall retain records of call detail for a minimum of

nine months from which a PLU and/or PIU can be ascertained. The audit shall be accomplished during normal business hours at an office designated by the Party being audited. Audit requests shall not be submitted more frequently than one (1) time per calendar year. Audits shall be performed by a mutually acceptable independent auditory paid for by the Party requesting the audit. The PLU and/or PIU shall be adjusted based upon the audit results and shall apply to the usage for the quarter the audit, and to the usage for the quarter prior to the completion of the audit. If, as a result of an audit, either Party is found to have overstated the PLU and/or PIU by twenty percentage points (20%) or more, that Party shall reimburse the auditing Party for the cost of the audit.

- 6.5 Compensation for IntraLATA Toll Traffic
- 6.5.1 IntraLATA Toll Traffic. IntraLATA Toll Traffic is defined as any telephone call that is not local or switched access per this Agreement.
- 6.5.2 <u>Compensation for intraLATA toll traffic</u>. For terminating its intraLATA toll traffic on the other company's network, the originating Party will pay the terminating Party BellSouth's current intrastate or interstate, whichever is appropriate, terminating switched access tariff rates as set forth in BellSouth's Intrastate or Interstate Access Services Tariff. The appropriate charges will be determined by the routing of the call. If ICG is the BellSouth end user's presubscribed interexchange carrier or if the BellSouth will charge ICG the appropriate BellSouth tariff charges for originating switched access services.
- 6.5.3 <u>Compensation for 8XX Traffic</u>. Each Party shall compensate the other pursuant to the appropriate switched access charges, including the database query charge as set forth in the BellSouth intrastate or interstate switched access tariffs.
- 6.5.4 <u>Records for 8XX Billing</u>. Each Party will provide to the other the appropriate records necessary for billing intraLATA 8XX customers. The records provided will be in a standard EMI format for a fee of \$0.013 per record.
- 6.5.5 <u>8XX Access Screening</u>. BellSouth's provision of 8XX TFD to ICG requires interconnection from ICG to BellSouth 8XX SCP. Such interconnections shall be established pursuant to BellSouth's Common Channel Signaling Interconnection Guidelines and Bellcore's CCS Network Interface Specification document, TR-TSV-000905. ICG shall establish CCS7 interconnection at the BellSouth Local Signal Transfer Points serving the BellSouth 8XX SCPs that ICG desires to query. The terms and conditions for 8XX TFD are set out in BellSouth's Intrastate Access Services Tariff as amended.
- 6.6 Mutual Provision of Switched Access Service

- 6.6.1 <u>Switched Access Traffic</u>. Switched Access Traffic is as defined in the BellSouth Access Tariff. Additionally, IP Telephony traffic will be considered switched access traffic.
- 6.6.2 When BellSouth and ICG provide an access service connection between an interexchange carrier ("IXC") and each other, each Party will provide its own access services to the IXC on a multi-bill, multi-tariff meet-point basis. Each Party will bill its own access services rates to the IXC with the exception of the interconnection charge. The interconnection charge will be billed by the Party providing the end office function. Each party will use the Multiple Exchange Carrier Access Billing (MECAB) system to establish meet point billing for all applicable traffic. Thirty (30)-day billing periods will be employed for these arrangements. The recording Party agrees to provide to the initial billing Party, at no charge, the switched access detailed usage data within no more than sixty (60) days after the recording date. The initial billing Party will provide the switched access summary usage data to all subsequent billing Parties within 10 days of rendering the initial bill to the IXC. Each Party will notify the other when it is not feasible to meet these requirements so that the customers may be notified for any necessary revenue accrual associated with the significantly delayed recording or billing. As business requirements change data reporting requirements may be modified as necessary.
- 6.6.3 Where either Party has been notified that the other Party has a Billing Guarantee Practice, each Party so notified (the Initial Billing Party or the recording Party) will be held liable for any access revenues which it has caused to be determined unbillable under the guidelines of such Billing Guarantee Practice of the other Party. Each Party will provide complete documentation to the other to substantiate any claim of unbillable access revenues. A negotiated settlement will be agreed upon between the Parties.
- 6.6.4 Each Party will retain for a minimum period of sixty (60) days, access message detail sufficient to recreate any data which is lost or damaged by their company or any third party involved in processing or transporting data.
- 6.6.5 Each Party agrees to recreate the lost or damaged data within forty-eight (48) hours of notification by the other or by an authorized third party handling the data.
- 6.6.6 Each Party also agrees to process the recreated data within forty-eight (48) hours of receipt at its data processing center.
- 6.6.7 All claims should be filed with the other Party within 120 days of the receipt of the date of the unbillable usage.
- 6.6.8 The Initial Billing Party shall keep records of its billing activities relating to jointly-provided Intrastate and Interstate access services in sufficient detail to permit the Subsequent Billing Party to, by formal or informal review or audit, to

verify the accuracy and reasonableness of the jointly-provided access billing data provided by the Initial Billing Party. Each Party agrees to cooperate in such formal or informal reviews or audits and further agrees to jointly review the findings of such reviews or audits in order to resolve any differences concerning the findings thereof.

Transit Traffic Service. Each Party shall provide tandem switching and transport services for the other's transit traffic. Transit traffic is traffic originating on one Party's network that is switched and transported by the other Party and delivered to a third party's network. Rates for local transit traffic shall be the applicable call transport and termination charges as set forth in Exhibit A to this Attachment. Rates for intraLATA toll and Switched Access transit traffic shall be the applicable call transport and termination charges as set forth in BellSouth Interstate or Intrastate Switched Access tariffs. Billing associated with all transit traffic shall be pursuant to MECAB procedures. Wireless Type 1 traffic shall not be treated as transit traffic from a routing or billing perspective. Wireless Type 2A traffic shall not be treated as transit traffic from a routing or billing perspective until BellSouth and the Wireless carrier have the capability to properly meetpoint-bill in accordance with MECAB guidelines.

6.7.1 The delivery of traffic which transits the BellSouth network and is transported to another carrier's network is excluded from nay BellSouth billing guarantees and will be delivered at the rates stipulated in this Agreement to a terminating carrier. BellSouth agrees to deliver this traffic to the terminating carrier: provided. however, that ICG is solely responsible for negotiating and executing any appropriate contractual agreements with the terminating carrier for the receipt of this traffic through the BellSouth network. BellSouth will not be liable for any compensation to the terminating carrier or to ICG. ICG agrees to compensate BellSouth for any charges or costs for the delivery of transit traffic to a connecting carrier on behalf of ICG. Additionally, the Parties agree that any billing to a third party or other telecommunications carrier under this section shall be pursuant to MECAB procedures.

7. **Frame Relay Service**

ŗ

7.1 In addition to the Local Interconnection services set forth above, BellSouth will offer a network to network Interconnection arrangement between BellSouth's and ICG's frame relay switches as set forth below. The following provisions will apply only to Frame Relay Service and Exchange Access Frame Relay Service in those states in which ICG is certified and providing Frame Relay Service as a Local Exchange Carrier and where traffic is being exchanged between ICG and BellSouth Frame Relay Switches in the same LATA.

6.7

- 7.2 The Parties agree to establish two-way Frame Relay facilities between their respective Frame Relay Switches to the mutually agreed upon Frame Relay Service point(s) of interconnection ("POI(s)") within the LATA. All POIs shall be within the same Frame Relay Network Serving Areas as defined in Section A40 of BellSouth's General Subscriber Service Tariff except as set forth in this Attachment.
- 7.3 Upon the request of either Party, such interconnection will be established where BellSouth and ICG have Frame Relay Switches in the same LATA. Where there are multiple Frame Relay switches in one central office, an interconnection with any one of the switches will be considered an interconnection with all of the switches at that central office for purposes of routing packet traffic.
- 7.4 The Parties agree to provision local and IntraLATA Frame Relay Service and Exchange Access Frame Relay Service (both intrastate and interstate) over Frame Relay interconnection facilities between the respective Frame Relay switches and the POIs.
- 7.5 The Parties agree to assess each other reciprocal charges for the facilities that each provides to the other according to the Percent Local Circuit Use Factor (PLCU), determined as follows:
- 7.5.1 If the data packets originate and terminate in locations in the same LATA, and consistent with the local definitions of the Agreement, the traffic is considered local. Frame Relay framed packet data is transported within Virtual Circuits (VC). For the purposes of this Agreement, if all the data packets transported within a VC remain within the LATA, then consistent with the local definitions in this Agreement, the traffic on that VC is local ("Local VC").
- 7.5.2 If the originating and terminating locations of the two way packet data traffic are not in the same LATA, the traffic on that VC is interLATA ("InterLATA VC").
- 7.5.3 The PLCU is determined by dividing the total number of Local VCs, by the total number of VCs on each Frame Relay facility. To facilitate implementation, ICG may determine its PLCU in aggregate, by dividing the total number of Local VCs in a given LATA by the total number VCs in that LATA. The Parties agree to renegotiate the method for determining PLCU, at BellSouth's request, and within 90 days, if BellSouth notifies ICG that it has found that this method does not adequately represent the PLCU.
- 7.5.4 If there are no VCs on a facility when it is billed, the PLCU will be zero.
- 7.5.5 BellSouth will provide the circuit between the Parties' respective Frame Relay Switches. The Parties will be compensated as follows: BellSouth will invoice, and ICG will pay, the total non-recurring and recurring charges for the circuit based upon the rates set forth in BellSouth's Interstate Access Tariff, FCC No. 1.

ICG will then invoice, and BellSouth will pay, an amount calculated by multiplying the BellSouth billed charges for the circuit by one-half of ICG's PLCU.

- 7.6 The Parties agree to compensate each other for Frame Relay network-to-network interface (NNI) ports based upon the NNI rates set forth in BellSouth's Interstate Access Tariff, FCC No. 1. Compensation for each pair of NNI ports will be calculated as follows: BellSouth will invoice, and ICG will pay, the total non-recurring and recurring charges for the NNI port. ICG will then invoice, and BellSouth will pay, an amount calculated by multiplying the BellSouth billed non-recurring and recurring charges for the NNI port by ICG's PLCU.
- 7.7 Each Party agrees that there will be no charges to the other Party for its own subscriber's Permanent Virtual Circuit (PVC) rate elements for the local PVC segment from its Frame Relay switch to its own subscriber's premises. PVC rate elements include the Data Link Connection Identifier (DLCI) and Committed Information Rate (CIR).
- 7.8 For the PVC segment between the ICG and BellSouth Frame Relay switches, compensation for the PVC charges is based upon the rates in BellSouth's Interstate Access Tariff, FCC No. 1.
- 7.9 Compensation for PVC rate elements will be calculated as follows:
- 7.9.1 If ICG orders a VC connection between a BellSouth subscriber's PVC segment and a PVC segment from the BellSouth Frame Relay switch to the ICG Frame Relay switch, BellSouth will invoice, and ICG will pay, the total non-recurring and recurring PVC charges for the PVC segment between the BellSouth and ICG Frame Relay switches. If the VC is a Local VC, ICG will then invoice and BellSouth will pay, the total nonrecurring and recurring PVC charges billed for that segment. If the VC is not local, no compensation will be paid to ICG for the PVC segment.
- 7.9.2 If BellSouth orders a Local VC connection between a ICG subscriber's PVC segment and a PVC segment from the ICG Frame Relay switch to the BellSouth Frame Relay switch, BellSouth will invoice, and ICG will pay, the total non-recurring and recurring PVC and CIR charges for the PVC segment between the BellSouth and ICG Frame Relay switches. If the VC is a Local VC, ICG will then invoice and BellSouth will pay the total non-recurring and recurring PVC and CIR charges billed for that segment. If the VC is not local, no compensation will be paid to ICG for the PVC segment.
- 7.9.3 The Parties agree to compensate each other for requests to change a PVC segment or PVC service order record, according to the Feature Change charge as set forth in the BellSouth access tariff BellSouth Tariff FCC No. 1.

- 7.9.4 If ICG requests a change, BellSouth will invoice and ICG will pay a Feature Change charge for each affected PVC segment.
- 7.9.4.1 If BellSouth requests a change to a Local VC, ICG will invoice and BellSouth will pay a Feature Change charge for each affected PVC segment.
- 7.9.5 The Parties agree to limit the sum of the CIR for the VCs on a DS1 NNI port to not more than three times the port speed, or not more than six times the port speed on a DS3 NNI port.
- 7.9.6 Except as expressly provided herein, this Agreement does not address or alter in any way either Party's provision of Exchange Access Frame Relay Service or interLATA Frame Relay Service. All charges by each Party to the other for carriage of Exchange Access Frame Relay Service or interLATA Frame Relay Service are included in the BellSouth access tariff BellSouth Tariff FCC No. 1.
- 7.10 ICG will identify and report quarterly to BellSouth the PLCU of the Frame Relay facilities it uses, per section 7.5.3 above.
- 7.11 Either Party may request a review or audit of the various service components, consistent with the provisions of section E2 of the BellSouth State Access Services tariffs or Section 2 of the BellSouth FCC No.1 Tariff.
- 7.12 If during the term of this Agreement, BellSouth obtains authority to provide interLATA Frame Relay in any State, the Parties agree to renegotiate this arrangement for the exchange of Frame Relay Service Traffic within one hundred eighty (180) days of the date BellSouth receives interLATA authority. In the event the Parties fail to renegotiate this Section 7 within the one hundred eighty day period, they will submit this matter to the appropriate State commission(s) for resolution.

8.

Operational Support Systems (OSS) Rates

BellSouth has developed and made available the following mechanized systems by which ICG may submit LSRs electronically.

LENSLocal Exchange Navigation SystemEDIElectronic Data InterfaceEDI-PCElectronic Data Interface – Personal ComputerTAGTelecommunications Access Gateway

LSRs submitted by means of one of these interactive interfaces will incur an OSS electronic ordering charge as specified in the table below. An individual LSR will

be identified for billing purposes by its Purchase Order Number (PON). LSRs submitted by means other than one of these interactive interfaces (mail, fax, courier, etc.) will incur a manual order charge as specified in the table below:

OPERATIONAL SUPPORT SYSTEMS	NC
OSS LSR charge, per LSR received from the CLEC by one of the OSS interactive interfaces	\$3.50 SOMEC
Incremental charge per LSR received from the CLEC by means other than one of the OSS interactive interfaces	\$19.99 SOMAN

Note: In addition to the OSS charges, applicable discounted service order and related discounted charges apply per the tariff.

8.1 Denial/Restoral OSS Charge

In the event ICG provides a list of customers to be denied and restored, rather than an LSR, each location on the list will require a separate PON and, therefore will be billed as one LSR per location.

8.2 Cancellation OSS Charge

ICG will incur an OSS charge for an accepted LSR that is later canceled by ICG.

Note: Supplements or clarifications to a previously billed LSR will not incur another OSS charge.

8.3 Threshold Billing Plan

The Parties agree that ICG will incur the mechanized rate for all LSRs, both mechanized and manual, if the percentage of mechanized LSRs to total LSRs **meets or** exceeds the threshold percentages shown below:

Year	Ratio: Mechanized/Total LSRs
1999	70%
2000	80%
2001	90%

The threshold plan will be discontinued in 2002.

BellSouth will track the total LSR volume for each CLEC for each quarter. At the end of that time period, a Percent Electronic LSR calculation will be made for that quarter based on the LSR data tracked in the LCSC. If this percentage exceeds the threshold volume, all of that CLECs' future manual LSRs will be billed at the mechanized LSR rate. To allow time for obtaining and analyzing the data and updating the billing system, this billing change will take place on the first day of the second month following the end of the quarter (e.g. May 1 for 1Q, Aug 1 for 2Q, etc.). There will be no adjustments to the amount billed for previously billed LSRs.

BELLSOUTH/ICG RATES SERVICE PROVIDER NUMBER PORTABILITY

Rates		
DESCRIPTION	USOC	FL
NTERIM SERVICE PROVIDER NUMBER BOR (ABRUT ARCEA)		weiter and her had
RCF, per number ported (Business Line), 10 paths	TNPBL	NA
RCF, per number ported (Residence Line), 6 paths	TNPRL	NA
RCF, per number ported (Business Line)	TNPBL	NA
INRC	TNPBL	NA
NRC - Disconnect Charge	TNPBL	NA
RCF, per number ported (Residence Line)	TNPRL	NA
INRC	TNPRL	NA
NRC - Disconnect Charge	TNPRL	NA
RCF, add'l capacity for simultaneous call forwarding, per additional path	N/A	NA
	(++) Bus = TNPBD	
RCF, per service order, per location	Res = TNPRD	
NRC - 1st	TNP++	NA
NRC - Add'i	TNP++	NA
NRC - Disconnect - 1st	TNP++	NA
NRC - Disconnect - Add'i	TNP++	NA
NRC - Incremental Charge - Manual Service Order - 1st	SOMAN	NA
NRC - Incremental Charge - Manual Service Order - Add'I	SOMAN	NA
NRC - Incremental Charge - Manual Service Order - Disconnect - 1st	SOMAN	NA
NRC - Incremental Charge - Manual Service Order - Disconnect - Add'l	SOMAN	NA
INTERIM SERVICE PROVIDER NUMBER PORTABILITY OID	Sector and the sector of the	
DID per number ported, Residence - NRC	TNPDR	NA
DID per number ported, Residence - NRC - Disconnect	TNPDR	NA
DID per number ported, Business - NRC	TNPDB	NA
DID per number ported, Business - NRC - Disconnect	TNPDB	NA
DID per service order, per location		
INRC - 1st	TNPRD	NA
NRC - Add'i	TNPRD	NA
NRC - Disconnect - 1st	TNPRD	NA
NRC - Disconnect - Add'l	TNPRD	NA
NRC - Incremental Charge - Manual Service Order - 1st	SOMAN	NA
NRC - Incremental Charge - Manual Service Order - Add'i	SOMAN	NA
NRC - Incremental Charge - Manual Service Order - Disconnect - 1st	SOMAN	NA
NRC - Incremental Charge - Manual Service Order - Disconnect - Add'l	SOMAN	NA
DID, per trunk termination, Initial	TNPT2	NA
DiD, per trunk termination, Initial - NRC	TNPT2	NA
DID, per trunk termination, initial - Disconnect	TNPT2	NA
DID, per trunk termination, Subsequent	TNPT2	NA
DID, per trunk termination, Subsequent - NRC	TNPT2	NA
DID, per trunk termination, Subsequent - Disconnect	TNPT2	NA

NOTES:

ŝ

If no rate is identified in the contract, the rate for the specific service or function will be as set forth in applicable BellSouth tariff or as negotiated by the upon request of either Party. 1 BellSouth and ICG will each bear their own costs of providing RCF as an interim number portability option.

Version 3099:10/29/99

•

Attachment 4

Physical Collocation

Version2Q99:06/08/99 1110816 v1; NT40011.DOC 1110816 v1; NT40011.DOC

,* E .

BELLSOUTH PHYSICAL COLLOCATION

1. SCOPE OF ATTACHMENT

1.1 <u>Scope of Attachment</u>. The rates, terms, and conditions contained within this Attachment shall only apply when ICG is occupying the collocation space as a sole occupant or as a Host pursuant to Section 4.

1.2 <u>Right to occupy</u>. Subject to Section 4 of this Attachment, BellSouth hereby grants to ICG a right to occupy that certain area designated by BellSouth within a BellSouth central office premises, of a size which is specified by ICG and agreed to by BellSouth (hereinafter "Collocation Space"). Notwithstanding the foregoing, BellSouth shall consider in its designation for cageless collocation any unused space within the BellSouth central office premises. The size specified by ICG may contemplate a request for space sufficient to accommodate ICG's growth within a two year period unless otherwise agreed to by the Parties.

1.2.1 <u>Space Reclamation</u>. In the event of space exhaust within a central office premises, ICG may be required to release space to BellSouth to be allocated to other physical collocation applicants when a minimum of fifty percent of the total amount of space in ICG's collocation arrangement is not being utilized within the first year of operation, or 100% of the total amount of space by the end of the second year of operation.

1.3 <u>Use of Space</u>. ICG shall use the Collocation Space for the purposes of installing, maintaining and operating ICG's equipment (to include testing and monitoring equipment) used or useful primarily to interconnect with BellSouth services and facilities, including access to unbundled network elements, for the provision of telecommunications services. Pursuant to Section 5 following, ICG may at its option, place ICG-owned fiber entrance facilities to the Collocation Space. In addition to, and not in lieu of, interconnection to BellSouth services and facilities, ICG may connect to other interconnectors within the designated BellSouth Central Office (including to its other virtual or physical collocated arrangements) through co-carrier cross connect facilities designated by ICG pursuant to section 5.6 following. The Collocation Space may be used for no other purposes except as specifically described herein or authorized in writing by BellSouth.

1.4 <u>Rates and charges</u>. ICG agrees to pay the rates and charges identified at Exhibit A attached hereto.

Version2Q99:06/08/99 <u>1110816 v1; NT40011.DOC</u> <u>1110816 v1; NT40011.DOC</u>

2. SPACE NOTIFICATION

2.1 <u>Availability of Space</u>. Upon submission of an application pursuant to Section 6, BellSouth will permit ICG to physically collocate, pursuant to the terms of this Attachment, at any BellSouth central office premises, unless BellSouth has determined that there is no space available due to space limitations or no space available due to technical infeasibility. BellSouth will respond to an application within ten (10) business days as to whether space is available or not available within a BellSouth central office premises.

2.2 <u>Reporting</u>. Upon request from ICG, BellSouth will provide a written report specifying the amount of collocation space available at the central office premises requested, the number of collocators present at the central office premises, any modifications in the use of the space since the last report or the central office premises requested and the measures BellSouth is taking to make additional space available for collocation arrangements.

2.2.1 The request from ICG must be written and must include the central office premises and Common Language Location Identification (CLLI) code of the central office premises. Such information regarding central office premises and CLLI code is located in the National Exchange Carriers Association (NECA) Tariff FCC No. 4.

2.2.2 BellSouth will respond to a request for a particular Central Office location within ten (10) business days of receipt of such request. BellSouth will make best efforts to respond in ten (10) business days to such a request when the request includes up to and including five (5) Central Office locations within the same state. The response time for requests of more than five (5) shall be negotiated between the Parties. If BellSouth cannot meet theten business day response time, BellSouth shall notify ICG and inform ICG of the time frame under which it can respond.

2.3 <u>Denial of Application</u>. After notifying ICG that BellSouth has no available space in the requested Central Office ("Denial of Application"), BellSouth will allow ICG, upon request, to tour the entire Central Office within ten (10) business days of such Denial of Application. In order to schedule said tour within ten (10) business days, the request for a tour of the Central Office must be received by BellSouth within five (5) business days of the Denial of Application.

2.4 Filing of Petition for Waiver. Upon Denial of Application BellSouth will timely file a petition with the Commission pursuant to 47 U.S.C. § 251(c)(6).

2.5 <u>Waiting List</u>. On a first come first served basis, BellSouth will maintain a waiting list of requesting carriers who have either received a Denial of Application or, where it is publicly known that the central office premises is out of space, have submitted a Letter of Intent to collocate. BellSouth will notify the telecommunications carriers on the waiting list when space becomes available according to how much space becomes available and the position of telecommunications carrier on said waiting list. Upon request BellSouth will advise ICG as to its position on the list.

2.6 <u>Public Notification</u>. BellSouth will maintain on its Interconnection Services website a notification document that will indicate all central office premises that are without available space. BellSouth shall update such document within ten (10) business days of the Denial of Application date. BellSouth will also post a document on its Interconnection Services

website that contains a general notice where space has become available in a Central Office previously on the space exhaust list. BellSouth shall allocate said available space pursuant to the waiting list referenced in Section 2.5.

2.7 <u>State Agency Procedures</u>. Notwithstanding the foregoing, should any state regulatory agency impose a procedure different than procedures set forth in this section, that procedure shall supersede the requirements set forth herein.

3. COLLOCATION OPTIONS

3.1 <u>Cageless</u>. Except where local building code does not allow cageless collocation, BellSouth shall allow ICG to collocate ICG's equipment and facilities without requiring the construction of a cage or similar structure and without requiring the creation of a separate entrance to the Collocation Space. BellSouth shall allow ICG to have direct access to its equipment and facilities but may require ICG to use a central entrance to the BellSouth Central Office. BellSouth shall make cageless collocation available in single bay increments pursuant to Section 7. Except where ICG's equipment requires special technical considerations (e.g., special cable racking, isolated ground plane), BellSouth shall assign cageless Collocation Space in conventional equipment rack lineups where feasible. For equipment requiring special technical considerations, ICG must provide the equipment layout, including spatial dimensions for such equipment pursuant to generic requirements contained in BellCore (Telcordia) GR-63-Core and shall be responsible for constructing all special technical requirements associated with such equipment pursuant to Section 6.5 following.

3.2 <u>Cages and Adjacent Arrangement Enclosures</u>. BellSouth shall authorize the enclosure of ICG's equipment and facilities at ICG's option or if required by local building code. ICG must arrange with a BellSouth certified contractor to construct a collocation arrangement enclosure in accordance with BellSouth's guidelines and specifications and at its sole expense. BellSouth will provide guidelines and specifications upon request. Where local building codes require enclosure specifications more stringent than BellSouth's standard enclosure specification, ICG and ICG's BellSouth certified contractor must comply with local building code requirements. ICG's BellSouth certified contractor shall be responsible for filing and receiving any and all necessary permits and/or licenses for such construction. The Certified Vendor shall bill ICG directly for all work performed for ICG pursuant to this Attachment and BellSouth shall have no liability for nor responsibility to pay such charges imposed by the Certified Vendor. ICG must provide the local BellSouth building contact with two Access Keys used to enter the locked enclosure. Except in case of emergency, BellSouth will not access ICG's locked enclosure prior to notifying ICG.

3.2.1 BellSouth has the right to review ICG's plans and specifications prior to allowing construction to start. BellSouth has the right to inspect the enclosure after construction to make sure it is designed and constructed according to BellSouth's guidelines and specifications and to require ICG to remove or correct at ICG's cost any structure that does not meet these standards.

3.3 <u>Shared (Subleased) Caged Collocation</u>. ICG may allow other telecommunications carriers to share ICG's caged collocation arrangement pursuant to terms and conditions agreed to by ICG ("Host") and other telecommunications carriers ("Guests") and pursuant to this section with the following exceptions: (1) where local building code does not

Version2Q99:06/08/99 1110816 v1: NT40011.DOC 1110816 v1: NT40011.DOC allow Shared (Subleased) Caged Collocation and (2) where the BellSouth central office premises is located within a leased space and BellSouth is prohibited by said lease from offering such an option. ICG will provide to BellSouth a certified or notarized statement from the Guest that its use of the BellSouth space is subject to the terms of the Interconnection Agreement between BellSouth and ICG. Further, said agreement shall incorporate by reference the rates, terms, and conditions of this Attachment between BellSouth and ICG.

3.3.1 ICG shall be the sole interface and responsible party to BellSouth for the purpose of submitting applications for initial and additional equipment placements of Guest; for assessment of rates and charges contained within this Attachment; and for the purposes of ensuring that the safety and security requirements of this Attachment are fully complied with by the Guest, its employees and agents. The initial Guest application shall require the assessment of an Application Fee, as set forth in Exhibit A. Notwithstanding the foregoing, Guest may arrange directly with BellSouth for the provision of the interconnecting facilities between BellSouth and Guest and for the provisions of the services and access to unbundled network elements.

3.3.2 ICG shall indemnify and hold harmless BellSouth from any and all claims, actions, causes of action, of whatever kind or nature arising out of the presence of ICG's Guests in the Collocation Space.

3.4 <u>Adjacent Collocation</u>. BellSouth will provide adjacent collocation arrangements ("Adjacent Arrangement") where space within the Central Office is legitimately exhausted, subject to technical feasibility, where the Adjacent Arrangement does not interfere with access to existing or planned structures or facilities on the Central Office property and where permitted by zoning and other applicable state and local regulations. The Adjacent Arrangement shall be constructed or procured by ICG and in conformance with BellSouth's design and construction specifications. Further, ICG shall construct, procure, maintain and operate said Adjacent Arrangement(s) pursuant to all of the terms and conditions set forth in this Attachment. Rates shall be negotiated at the time of the request for Adjacent Collocation.

3.4.1 Should ICG elect such option, ICG must arrange with a BellSouth certified contractor to construct an Adjacent Arrangement structure in accordance with BellSouth's guidelines and specifications. BellSouth will provide guidelines and specifications upon request. Where local building codes require enclosure specifications more stringent than BellSouth's standard specification, ICG and ICG's contractor must comply with local building code requirements. ICG's contractor shall be responsible for filing and receiving any and all necessary zoning, permits and/or licenses for such construction. ICG's BellSouth Certified Vendor shall bill ICG directly for all work performed for ICG pursuant to this Attachment and BellSouth shall have no liability for nor responsibility to pay such charges imposed by the Certified Vendor. ICG must provide the local BellSouth building contact with two cards, keys or other access device used to enter the locked enclosure. Except in cases of emergency, BellSouth shall not access ICG's locked enclosure prior to notifying ICG.

3.4.2 BellSouth maintains the right to review ICG's plans and specifications prior to construction of an Adjacent Arrangement(s). BellSouth may inspect the Adjacent Arrangement(s) following construction and prior to commencement, as defined in Section 4.1 following, to ensure the design and construction comply with BellSouth's guidelines and specifications. BellSouth may require ICG, at ICG's sole cost, to correct any deviations from

Version2Q99:06/08/99 <u>1110816 v1; NT4001! DOC</u> <u>1110816 v1; NT4001! DOC</u> BellSouth's guidelines and specifications found during such inspection(s), up to and including removal of the Adjacent Arrangement, within five (5) business days of BellSouth's inspection, unless the Parties mutually agree to an alternative time frame.

3.4.3 ICG shall provide a concrete pad, the structure housing the arrangement, HVAC, lighting, and all facilities that connect the structure (i.e. racking, conduits, etc.) to the BellSouth point of interconnection. At ICG's option, BellSouth shall provide an AC power source and access to physical collocation services and facilities subject to the same nondiscriminatory requirements as applicable to any other physical collocation arrangement.

3.4.4 BellSouth shall allow Shared (Subleased) Caged Collocation within an Adjacent Arrangement pursuant to the terms and conditions set forth in Section 3.3 proceeding.

3.5 Shared (Subleased) Cageless Collocation. ICG may allow other telecommunications carriers to share ICG's cageless collocation arrangement as well as to lease the equipment located within the cageless arrangement pursuant to the terms and conditions of this section and section 3.3 of this Attachment. Notwithstanding the forgoing, sharing of cageless space or leasing of equipment within the cageless arrangement shall not be authorized (1) where Icoal building codes do not allow shared cageless collocation; or (2) where the BellSouth central office premises is located within a leased space and BellSouth is prohibited by that lease from offering shared cageless collocation or (3) where the only remaining space of ICG's cageless collocation arrangement requires ICG's equipment to be commingled with BellSouth equipment. For purposes of this section, commingled means that the location of the ICG cageless arrangement in the BellSouth equipment lineup is such that BellSouth is not able to enclose BellSouth's equipment.

3.5.1 ICG shall coordinate with its Guest and BellSouth to limit the number of parties working within the shared cageless collocation arrangement at the same time. BellSouth agrees to waive this provision in the event a specific project requires the presence of multiple parties all at the same time.

4. OCCUPANCY

4.1 <u>Commencement Date</u>. The "Commencement Date" shall be the day ICG's equipment becomes operational as described in Article 4.2, following.

4.2 <u>Occupancy</u>. BellSouth will notify ICG in writing that the Collocation Space is ready for occupancy. ICG must place operational telecommunications equipment in the Collocation Space and connect with BellSouth's network within one hundred eighty (180) days after receipt of such notice. ICG must notify BellSouth in writing that collocation equipment installation is complete and is operational with BellSouth's network. BellSouth may, at its option, not accept orders for interconnected service until receipt of such notice. If ICG fails to place operational telecommunications equipment in the Collocation Space within 180 calendar days and such failure continues for a period of thirty (30) days after receipt of written notice from BellSouth, then and in that event ICG's right to occupy the Collocation Space terminates and BellSouth shall have no further obligations to ICG with respect to said Collocation Space. Termination of ICG's rights to the Collocation Space pursuant to this paragraph shall not operate to release ICG from its obligation to reimburse BellSouth for all costs reasonably incurred by BellSouth in preparing the Collocation Space, but rather such obligation shall survive this

Version2Q99:06/08/99 <u>1110816 v1; NT4001LDOC</u> <u>1110816 v1; NT4001LDOC</u> Attachment. For purposes of this paragraph, ICG's telecommunications equipment will be deemed operational when cross-connected to BellSouth's network for the purpose of service provision.

Except where otherwise agreed to by the Parties, ICG may 4.3 Termination. terminate occupancy in a particular Collocation Space upon thirty (30) days prior written notice to BellSouth. Upon termination of such occupancy, ICG at its expense shall remove its equipment and other property from the Collocation Space. ICG shall have thirty (30) days from the termination date to complete such removal, including the removal of all equipment and facilities of ICG's Guests; provided, however, that ICG shall continue payment of monthly fees to BellSouth until such date as ICG has fully vacated the Collocation Space. Should ICG fail to vacate the Collocation Space within thirty (30) days from the termination date, BellSouth shall have the right to remove the equipment and other property of ICG at ICG's expense and with no liability for damage or injury to ICG's property unless caused by the gross negligence or intentional misconduct of BellSouth. Upon expiration of this Attachment, ICG shall surrender the Collocation Space to BellSouth in the same condition as when first occupied by the ICG except for ordinary wear and tear. ICG shall be responsible for the cost of removing any enclosure, together with all support structures (e.g., racking, conduits), of an Adjacent Collocation arrangement at the termination of occupancy and restoring the grounds to their original condition.

5. USE OF COLLOCATION SPACE

5.1 <u>Equipment Type</u>. BellSouth permits the collocation of any type of equipment used or useful for interconnection to BellSouth's network or for access to unbundled network elements in the provision of telecommunications services. Such equipment used or useful for interconnection and access to unbundled network elements includes, but is not limited to transmission equipment including, but not limited to, optical terminating equipment and multiplexers, and digital subscriber line access multiplexers, routers, asyncronous transfer mode multiplexers, and remote switching modules. Nothing in this section requires BellSouth to permit collocation of equipment used solely to provide enhanced services; provided, however, that BellSouth may not place any limitations on the ability of requesting carriers to use all the features, functions, and capabilities of equipment collocated pursuant to this section.

5.1.1 Such equipment must at a minimum meet the following BellCore (Telcordia) Network Equipment Building Systems (NEBS) General Equipment Requirements: Criteria Level 1 requirements as outlined in the BellCore (Telcordia) Special Report SR-3580, Issue 1; equipment design spatial requirements per GR-63-CORE, Section 2; thermal heat dissipation per GR-063-CORE, Section 4, Criteria 77-79; acoustic noise per GR-063-CORE, Section 4, Criterion 128, and National Electric Code standards.

5.1.2 ICG shall not use the Collocation Space for marketing purposes nor shall it place any identifying signs or markings in the area surrounding the Collocation Space or on the grounds of the central office premises.

5.1.3 ICG shall place a plaque or other identification affixed to ICG's equipment necessary to identify ICG's equipment, including a list of emergency contacts with telephone numbers.

Version2Q99:06/08/99 <u>1110816 v1; NT4001!.DOC</u> <u>1110816 v1; NT4001!.DOC</u> 5.2 Entrance Facilities. ICG may elect to place ICG-owned or ICG-leased fiber entrance facilities into the Collocation Space. BellSouth will designate the point of interconnection in close proximity to the Central Office building housing the Collocation Space, such as an entrance manhole or a cable vault which are physically accessible by both parties. ICG will provide and place fiber cable at the point of interconnection of sufficient length to be pulled through conduit and into the splice location. ICG will provide and installa sufficient length of fire retardant riser cable, to which the entrance cable will be spliced, which will extend from the splice location to the ICG's equipment in the Collocation Space. In the event ICG utilizes a non-metallic, riser-type entrance facility, a splice will not be required. ICG must contact BellSouth for instructions prior to placing the entrance facility cable in the manhole. ICG is responsible for maintenance of the entrance facilities At ICG's option BellSouth will accommodate where technically feasible a microwave entrance facility pursuant to separately negotiated terms and conditions.

5.2.1 <u>Dual Entrance</u>. BellSouth will provide at least two interconnection points at each central office premises where there are at least two such interconnection points available and where capacity exists. Upon receipt of a request for physical collocation under this Attachment, BellSouth shall provide ICG with information regarding BellSouth's capacity to accommodate dual entrance facilities. If conduit in the serving manhole(s) is available and is not reserved for another purpose for utilization within 12 months of the receipt of an application for collocation, BellSouth will make the requested conduit space available for installing a second entrance facility to ICG's arrangement. The location of the serving manhole(s) will be determined at the sole discretion of BellSouth. Where dual entrance is not available due to lack of capacity, BellSouth will so state in the Application Response.

5.2.2 <u>Shared Use</u>. ICG may utilize spare capacity on an existing Interconnector entrance facility for the purpose of providing an entrance facility to another ICG collocation arrangement within the same BellSouth Central Office. ICG must arrange with BellSouth for BellSouth to splice the utilized entrance facility capacity to ICG-provided riser cable.

5.3 <u>Splicing in the Entrance Manhole</u>. Although not generally permitted, should ICG request a splice to occur in the entrance manhole(s), BellSouth, at its sole discretion, may grant such a request, provided that BellSouth will not unreasonably withhold approval of requests to make such a splice. When the request for a splice is granted to ICG by BellSouth, ICG shall ensure its employees or agents entering and/or performing work in the entrance manhole(s) are trained and comply with BellSouth procedures and OSHA requirements regarding access to manholes and that BellSouth personnel are notified and present for all entrances and work performed in the entrance manhole(s). Manhole covers shall be properly closed and secured at the conclusion of entry and/or work. Advance notification to BellSouth shall occur at a minimum of 48 hours prior to desired entry for normal work activities and at a minimum of 2 hours prior to desired entry in an out of service condition.

5.4 <u>Demarcation Point</u>. BellSouth will designate the point(s) of interconnection between ICG's equipment and/or network and BellSouth's network. Each party will be responsible for maintenance and operation of all equipment/facilities on its side of the demarcation point. For 2-wire and 4-wire connections to BellSouth's network, the demarcation point shall be a common block on the BellSouth designated conventional distributing frame. ICG shall be responsible for providing, and ICG's BellSouth Certified Vendor shall be responsible for installing and properly labeling/stenciling, the common block, and necessary cabling pursuant to

Version2Q99:06/08/99 1110816 v1; NT40011.DOC 1110816 v1; NT40011.DOC Section 6.4. For all other terminations BellSouth shall designate a demarcation point on a per arrangement basis. ICG or its agent must perform all required maintenance to equipment/facilities on its side of the demarcation point, pursuant to subsection 5.5, following, and may self-provision cross-connects that may be required within the collocation space to activate service requests. At ICG's option, a Point of Termination (POT) bay or frame may be placed in the Collocation Space.

5.5 <u>ICG's Equipment and Facilities</u>. ICG, or if required by this Attachment, ICG's BellSouth certified vendor, is solely responsible for the design, engineering, installation, testing, provisioning, performance, monitoring, maintenance and repair of the equipment and facilities used by ICG. Such equipment and facilities may include but are not limited to cable(s); equipment; and point of termination connections.

5.6 <u>Co-Carrier Cross-connect</u>. In addition to, and not in lieu of, obtaining interconnection with, or access to, BellSouth telecommunications services, unbundled network elements, and facilities, ICG may directly connect to other Interconnectors within the designated BellSouth Central Office (including to its other virtual or physical collocated arrangements) through facilities owned by ICG or through BellSouth facilities designated by ICG, at ICG's option. Such connections to other carriers may be made using either optical or electrical facilities. ICG may deploy such optical or electrical connections directly between its own facilities and the facilities of other Interconnector(s) without being routed through BellSouth equipment.

5.6.1 If ICG requests a co-Carrier cross-connect after the initial installation, ICG must submit an application with a Subsequent Application Fee. ICG must use a Certified Vendor to place the co-Carrier cross connect, except in cases where the ICG equipment and the equipment of the other Interconnector are located within contiguous collocation spaces. In cases where ICG's equipment and the equipment of the other Interconnector are located in contiguous collocation spaces, ICG will have the option to deploy the co-Carrier cross connects between the sets of equipment. Where cable support structure exists for such connection there will be a recurring charge per linear foot of support structure used. When cable support structures do not exist and must be constructed a non-recurring charge for the individual case will be assessed.

5.7 <u>Easement Space</u>. From time to time BellSouth may require access to the Collocation Space. BellSouth retains the right to access such space for the purpose of making BellSouth equipment and building modifications (e.g., running, altering or removing racking, ducts, electrical wiring, HVAC, and cables). BellSouth will give reasonable notice to ICG when access to the Collocation Space is required. ICG may elect to be present whenever BellSouth performs work in the Collocation Space. The Parties agree that ICG will not bear any of the expense associated with this work.

5.8 Access. Pursuant to Section 11, ICG shall have access to the Collocation Space twenty-four (24) hours a day, seven (7) days a week. ICG agrees to provide the name, date of birth, and state driver's license number of each employee, contractor, or agents provided with Access Keys or cards ("Access Keys") prior to the issuance of said Access Keys. Access Keys shall not be duplicated under any circumstances. ICG agrees to be responsible for all Access Keys and for the return of all said Access Keys in the possession of ICG employees, contractors, Guests, or agents after termination of the employment relationship, contractual

Version2Q99:06/08/99 <u>1110816 v1; NT4001! DOC</u> <u>1110816 v1; NT4001! DOC</u> obligation with ICG or upon the termination of this Attachment or the termination of occupancy of an individual collocation arrangement.

5.8.1 Lost or Stolen Access Keys. ICG shall notify BellSouth in writing immediately in the case of lost or stolen Access Keys. ICG will pay BellSouth \$250.00 per Access Key(s) lost-or stolen. Should it become necessary for BellSouth to re-key buildings as a result of a lost Access Key(s) or for failure to return an Access Key(s), ICG shall pay for all reasonable costs associated with the re-keying.

Notwithstanding any other provisions of this 5.9 Interference or Impairment. Attachment, equipment and facilities placed in the Collocation Space shall not interfere with or impair service provided by BellSouth or by any other Interconnector located in the Central Office; shall not endanger or damage the facilities of BellSouth or of any other Interconnector, the Collocation Space, or the Central Office; shall not compromise the privacy of any communications carried in, from, or through the Central Office; and shall not create an unreasonable risk of injury or death to any individual or to the public. If BellSouth reasonably determines that any equipment or facilities of ICG violates the provisions of this paragraph. BellSouth shall give written notice to ICG, which notice shall direct ICG to cure the violation within forty-eight (48) hours of ICG's actual receipt of written notice or, at a minimum, to commence curative measures within 24 hours and to exercise reasonable diligence to complete such measures as soon as possible thereafter. After receipt of the notice, the parties agree to consult immediately and, if necessary, to inspect the arrangement. If ICG fails to take curative action within 48 hours or if the violation is of a character which poses an immediate and substantial threat of damage to property, injury or death to any person, interference/impairment of the services provided by BellSouth or any other interconnector, then and only in that event BellSouth may take such action as it deems appropriate to correct the violation, including without limitation the interruption of electrical power to ICG's equipment. BellSouth will endeavor, but is not required, to provide notice to ICG prior to taking such action and shall have no liability to ICG for any damages arising from such action, except to the extent that such action by BellSouth constitutes willful misconduct.

5.10 <u>Personalty and its Removal</u>. Subject to requirements of this Attachment, ICG may place or install in or on the Collocation Space such facilities and equipment, including storage for and spare equipment, as it deems desirable for the conduct of business; Provided that such equipment is telecommunications equipment, does not violate floor loading requirements, imposes or could impose or contains or could contain environmental conditions or hazards. Personal property, facilities and equipment placed by ICG in the Collocation Space shall not become a part of the Collocation Space, even if nailed, screwed or otherwise fastened to the Collocation Space, but shall retain their status as personalty and may be removed by ICG at any time. Any damage caused to the Collocation Space by ICG's employees, agents or representatives during the removal of such property shall be promptly repaired by ICG at its expense.

5.11 <u>Alterations</u>. In no case shall ICG or any person acting on behalf of ICG make any rearrangement, modification, improvement, addition, repair, or other alteration to the Collocation Space or the BellSouth Central Office without the written consent of BellSouth, which consent shall not be unreasonably withheld. The cost of any such specialized alterations shall be paid by ICG.

Version2Q99:06/08/99 <u>1110816 v1; NT4001!.DOC</u> <u>1110816 v1; NT4001!.DOC</u> 5.12 <u>Janitorial Service</u>. ICG shall be responsible for the general upkeep and cleaning of the Caged Collocation Space and shall arrange directly with a BellSouth certified contractor for janitorial services. BellSouth shall provide a list of such contractors on a site-specific basis upon request.

6. ORDERING AND PREPARATION OF COLLOCATION SPACE

6.1 <u>Application for Space</u>. ICG shall submit an application document when ICG or ICG's Guest(s), as defined in Section 3.3, desires to request or modify the use of the Collocation Space.

6.1.1 <u>Initial Application</u>. For ICG or ICG's Guest(s) initial equipment placement, ICG shall submit to BellSouth a complete and accurate Application and Inquiry document (Bona Fide Application), together with payment of the Application Fee as stated in Exhibit A. The Bona Fide Application shall contain a detailed description and schematic drawing of the equipment to be placed in ICG's Collocation Space(s) and an estimate of the amount of square footage required.

6.1.2 Subsequent Application Fee. In the event ICG or ICG's Guest(s) desire to modify the use of the Collocation Space, ICG shall complete an Application document detailing all information regarding the modification to the Collocation Space together with payment of the minimum Subsequent Application Fee as stated in Exhibit A. Said minimum Subsequent Application Fee shall be considered a partial payment of the applicable Subsequent Application Fee which shall be calculated as set forth below. BellSouth shall determine what modifications. if any, to the Central Office premises are required to accommodate the change requested by ICG in the Application. Such necessary modifications to the Central Office premises may include but are not limited to, floor loading changes, changes necessary to meet HVAC requirements, changes to power plant requirements, and equipment additions. The fee paid by ICG for its request to modify the use of the Collocation Space shall be dependent upon the modification requested. Where the subsequent application does not require provisioning or construction work by BellSouth, no Subsequent Application Fee will be required and the prepaid fee shall be refunded to ICG. The fee for an application where the modification requested has limited effect (e.g., does not require capital expenditure by BellSouth) shall be the Subsequent Application Fee as set forth in Exhibit A. All other modifications shall require a Subsequent Application Fee assessed at the applicable application fee. In the event such modifications require the assessment of a full Application Fee as set forth in Exhibit A, the outstanding balance shall be due by ICG within 30 calendar days following ICG's receipt of a bill or invoice from BellSouth.

6.2 <u>Application Response.</u> In addition to the notice of space availability pursuant to Section 2.1, BellSouth will respond within ten (10) business days of receipt of an Application whether the Application is Bona Fide, and if it is not Bona Fide, the items necessary to cause the Application to become Bona Fide. When space has been determined to be available, BellSouth will provide a comprehensive written response within thirty (30) business days of receipt of a complete application. When multiple applications are submitted within a fifteen business day window, BellSouth will respond to the applications as soon as possible, but no later than the following: within thirty (30) business days for applications 1-5; within thirty-six (36) business days for applications 6-10; within forty-two (42) business days for applications 11-15. Response intervals for multiple applications submitted within the same timeframe for the same

Version2Q99:06/08/99 1110816 v1; NT40011.DOC 1110816 v1; NT40011.DQC state in excess of 15 must be negotiated. All negotiations shall consider the total volume from all requests from telecommunications companies for collocation. The Application Response will detail whether the amount of space requested is available or if the amount of space requested is not available, the amount of space that is available. The response will also include the configuration of the space. When BellSouth's response includes an amount of space less than that requested by ICG or differently configured, ICG must amend its application to reflect the actual space available prior to submitting a Bona Fide Firm Order.

Bona Fide Firm Order. ICG shall indicate its intent to proceed with equipment 6.3 installation in a BellSouth Central Office by submitting a Bona Fide Firm Order to BellSouth. A Bona Fide Firm Order requires ICG to complete the Application/Inquiry process described in Subsection 6.1, preceding, and submit the Expanded Interconnection Bona Fide Firm Order document (BSTEI-1P-F) indicating acceptance of the written application response provided by BellSouth ("Bona Fide Firm Order") and all appropriate fees. The Bona Fide Firm Order must be received by BellSouth no later than thirty (30) calendar days after BellSouth's response to ICG's Application/Inquiry. If ICG makes changes to its application in light of BellSouth's written Application Response, BellSouth will be required to re-evaluate and respond to the change(s). In this event, BellSouth's provisioning interval will not start until the re-evaluation and response to the change(s) is complete and the Bona Fide Firm Order is received by BellSouth and all appropriate fees and duties have been executed. If BellSouth needs to reevaluate ICG's application as a result of changes requested by ICG to ICG's original application, then BellSouth will charge ICG a fee based upon the additional engineering hours required to do the Major changes such as requesting additional space or adding additional reassessment. equipment may require ICG to resubmit the application with an application fee.

6.3.1 BellSouth will establish a firm order date, per request, based upon the date BellSouth is in receipt of a Bona Fide Firm Order. BellSouth will acknowledge the receipt of ICG's Bona Fide Firm Order within five (5) business days of receipt indicating that the Bona Fide Firm Order has been received. A BellSouth response to a Bona Fide Firm Order will include a Firm Order Confirmation containing the firm order date.

6.3.2 BellSouth will permit one accompanied site visit to ICG's designated collocation arrangement location after receipt of the Bona Fide Firm Order without charge to ICG.

6.3.3 Space preparation for the Collocation Space will not begin until BellSouth receives the Bona Fide Firm Order and all applicable fees.

6.3.4 ICG must submit to BellSouth the completed Access Control Request Form (RF-2906-A) for all employees or agents requiring access to the BellSouth Central Office a minimum of 30 calendar days prior to the date ICG desires access to the Collocation Space.

6.4 <u>Construction and Provisioning Interval</u>. BellSouth will negotiate construction and provisioning intervals per request on an individual case basis. Excluding the time interval required to secure the appropriate government licenses and permits, BellSouth will use best efforts to complete construction for collocation arrangements under ordinary conditions as soon as possible and within a maximum of 90 business days from receipt of a complete and accurate Bona Fide Firm Order. Ordinary conditions are defined as space available with only minor changes to support systems required, such as but not limited to, HVAC, cabling and the power

1. A. S.

plant(s). Excluding the time interval required to secure the appropriate government licenses and permits, BellSouth will use best efforts to complete construction of all other collocation space ("extraordinary conditions") within 130 business days of the receipt of a complete and accurate Bona Fide Firm Order. Extraordinary conditions are defined to include but are not limited to major BellSouth equipment rearrangement or addition; power plant addition or upgrade; major mechanical addition or upgrade; major upgrade for ADA compliance; environmental hazard or hazardous materials abatement.

6.4.1 <u>Joint Planning Meeting</u>. Unless otherwise agreed to by the Parties, a joint planning meeting or other method of joint planning between BellSouth and ICG will commence within a maximum of 15 business days from BellSouth's receipt of a Bona Fide Firm Order and the payment of agreed upon fees. At such meeting, the Parties will agree to the preliminary design of the Collocation Space and the equipment configuration requirements as reflected in the Application and affirmed in the Bona Fide Firm Order. The Collocation Space Completion time period will be provided to ICG during the joint planning meeting or as soon as possible thereafter. BellSouth will complete all design work following the joint planning meeting.

6.4.2 <u>Permits</u>. Each Party or its agents will diligently pursue filing for the permits required for the scope of work to be performed by that Party or its agents within 7 business days of the completion of finalized construction designs and specifications.

6.4.3 <u>Acceptance Walk Through</u>. ICG and BellSouth will complete an acceptance walk through of each Collocation Space requested from BellSouth by ICG. BellSouth will correct any deviations to ICG's original or jointly amended requirements within five (5) business days after the walk through, unless the Parties jointly agree upon a different time frame. Prior to the time ICG is approved as a BellSouth Certified Vendor, BellSouth will allow ICG an additional visit, as a field trial at a security escort charge, to the collocation arrangement before the time ICG begins installation of the equipment.

6.5 Use of Certified Vendor. ICG shall select a vendor which has been approved as a BellSouth Certified Vendor to perform all engineering and installation work required in the Collocation Space. In some cases, ICG must select separate BellSouth Certified Vendors for transmission equipment, switching equipment and power equipment. BellSouth shall provide ICG with a list of Certified Vendors upon request. The Certified Vendor(s) shall be responsible for installing ICG's equipment and components, installing co-carrier cross connects, extending power cabling to the BellSouth power distribution frame, performing operational tests after installation is complete, and notifying BellSouth's equipment engineers and ICG upon successful completion of installation. The Certified Vendor shall bill ICG directly for all work performed for ICG pursuant to this Attachment and BellSouth shall have no liability for nor responsibility to pay such charges imposed by the Certified Vendor. BellSouth shall consider certifying ICG or any vendor proposed by ICG. When ICG applies to BellSouth to become a BellSouth certified vendor, the process of BellSouth certification shall be non-discriminatory and pursuant to procedures mutually agreed to by the Parties. Said procedures shall be incorporated herein by this reference.

6.6 <u>Alarm and Monitoring</u>. BellSouth shall place environmental alarms in the Central Office for the protection of BellSouth equipment and facilities. ICG shall be responsible for placement, monitoring and removal of environmental and equipment alarms used to service ICG's Collocation Space. Upon request, BellSouth will provide ICG with applicable tariffed

service(s) to facilitate remote monitoring of collocated equipment by ICG. Both parties shall use best efforts to notify the other of any verified environmental hazard known to that party. The parties agree to utilize and adhere to the Environmental Hazard Guidelines identified as Exhibit B attached hereto.

6.7 <u>Basic Telephone Service</u>. Upon request of ICG, BellSouth will provide basic telephone service to the Collocation Space under the rates, terms and conditions of the current tariff offering for the service requested.

6.8 <u>Space Preparation</u>. BellSouth shall pro rate the costs of any renovation or upgrade to Central Office space or support mechanisms which is required to accommodate physical collocation. ICG's pro rated share will be calculated by multiplying such cost by a percentage equal to the amount of square footage occupied by ICG divided by the total Central Office square footage receiving renovation or upgrade. For this section, support mechanisms provided by BellSouth may include, but not be limited to heating/ventilation/air conditioning (HVAC) equipment, HVAC duct work, cable support structure, fire wall(s), mechanical upgrade, asbestos abatement, or ground plane addition. Such renovation or upgrade will be evaluated and the charges assessed on a per Central Office basis. BellSouth will reimburse ICG in an amount equal to ICG reasonable, demonstrative and mitigated expenditures incurred as a direct result of delays to the completion and turnover dates caused by BellSouth.

6.9 <u>Virtual Collocation Transition</u>. BellSouth offers Virtual Collocation pursuant to the rates, terms and conditions set forth in its FCC Tariff No. 1. For the interconnection to BellSouth's network and access to BellSouth unbundled network elements, ICG may purchase 2-wire and 4-wire Cross-Connects as set forth in Exhibit A, and ICG may place within its Virtual Collocation arrangements the telecommunications equipment set forth in Section 5.1.

6.9.1 Upon ICG's submission of a physical collocation Application requesting the conversion of an ICG virtual collocation arrangement to a physical collocation arrangement ("Conversion Application"), BellSouth will evaluate each request and will advise ICG of its conversion options and the location of the physical collocation arrangement in BellSouth's written Application Response. The conversion will either change ICG's virtual collocation arrangement to a cageless physical collocation arrangement without the relocation of the arrangement ("V to P in place") or the conversion will require the relocation of the equipment arrangement to another location within the BellSouth Central Office premises ("V to P move").

6.9.2 The V to P in place conversion option will not be unreasonably withheld by BellSouth provided however that said option will not available where local building codes do not allow cageless collocation; or where the BellSouth central office premises is located within a leased space and BellSouth is prohibited by lease from offering cageless collocation; or where ICG's virtual collocation arrangement is commingled with BellSouth equipment and adequate space is available for physical collocation elsewhere within the BellSouth central office premises; or where ICG requires an arrangement enclosure that cannot be accommodated in the existing virtual collocation arrangement space. For purposes of this subsection, commingled means that the location of the ICG virtual arrangement bay(s) in the BellSouth lineup are such that BellSouth is not able to enclose its own equipment.

6.9.3 Concurrent with the submission of the Conversion Application, ICG will submit a fee of one-half of the full Application Fee set forth in Exhibit A. Said fee shall be interim

Version2Q99:06/08/99 <u>1110816 v1; NT40011.DOC</u> <u>1110816 v1; NT40011.DOC</u> and shall recover the costs associated with assessing the feasibility of an V to P in place conversion. BellSouth shall, within 90 days of the execution of this Agreement, develop and file with the appropriate state regulatory agency a TELRIC cost study to determine the Conversion Application Fee. Once the Conversion Application fee is determined by the state regulatory agency or otherwise agreed upon between the Parties, the Parties will amend this Agreement to incorporate the Conversion Application fee. If, after evaluation of the Conversion Application, BellSouth determines that ICG's request requires a V to P move, BellSouth shall so advise ICG in BellSouth's Application Response. The difference between the Conversion Application Fee and the full Application Fee set forth in Exhibit A and the other agreed upon fees required pursuant to section 6.3 shall be due from ICG upon its Bona Fide Firm Order of the V to P move conversion.

6.9.4 In regards to V to P in place conversions, ICG will arrange directly with its BellSouth certified vendor for any physical changes required to bring the virtual collocation arrangement into conformance with the cageless collocation requirements of this Attachment. BellSouth will charge ICG an administrative change charge equal to the TELRIC costs BellSouth actually incurs to complete administrative and billing records changes. ICG shall work cooperatively with BellSouth in completing any rearrangements or administrative changes required to execute the V to P in place conversion.

6.9.5 In regards to V to P move conversions, ICG will arrange directly with a BellSouth Certified Vendor to install the new physical collocation arrangement in the location designated by BellSouth and, once the cutover is complete, the BellSouth Certified Vendor will remove the ICG virtual collocation arrangement.

6.9.6 The provisioning interval for all V to P in place conversions as well as all V to P move conversions will be determined on a case-by-case basis. At the joint planning meeting required by section 6.4.1, BellSouth will provide an estimated timeline for the interval and work with ICG to coordinate the activities associated with the conversion. BellSouth will work cooperatively with ICG and will use its best efforts to implement the conversion as soon as possible within the intervals contained within section 6.4 of this Attachment.

6.9.7 Any work done prior to the appropriate state regulatory agency setting permanent rates for the rates marked as interim on Exhibit A will be trued up upon the establishment of permanent rates pursuant to section 7.7 of this Attachment.

6.10ⁱ <u>Cancellation</u>. If, at anytime, ICG cancels its order for the Collocation Space(s), ICG will reimburse BellSouth for any expenses incurred up to the date that written notice of the cancellation is received. In no event will the level of reimbursement under this paragraph exceed the maximum amount ICG would have otherwise paid for work undertaken by BellSouth if no cancellation of the order had occurred.

6.11 <u>Licenses.</u> ICG, at its own expense, will be solely responsible for obtaining from governmental authorities, and any other appropriate agency, entity, or person, all rights, privileges, and licenses necessary or required to operate as a provider of telecommunications services to the public or to occupy the Collocation Space.

7. RATES AND CHARGES

7.1 <u>Non-recurring Fees</u>. In addition to the Application Fee referenced in Section 6, preceding, ICG shall remit payment of a Cable Installation Fee and one-half (1/2) of the estimated Space Preparation Fee, as applicable, coincident with submission of a Bona Fide Firm Order. The outstanding balance of the actual Space Preparation Fee shall be due thirty (30) calendar days following ICG's receipt of a bill or invoice from BellSouth. Once the installation of the initial equipment arrangement is complete, a subsequent application fee may apply (as described in Subsection 7.4, when ICG requests a modification to the arrangement.

7.2 <u>Documentation</u>. BellSouth shall provide documentation to establish the actual Space Preparation Fee. The Space Preparation Fee will be pro rated as prescribed in Section 6, preceding.

7.3 <u>Cable Installation</u>. Cable Installation Fee(s) are assessed per entrance fiber placed.

Floor Space. The floor space charge includes reasonable charges for lighting, 7.4 heat, air conditioning, ventilation and other allocated expenses associated with maintenance of the Central Office but does not include amperage necessary to power ICG's equipment. When the Collocation Space is enclosed, ICG shall pay floor space charges based upon the number of square feet so enclosed. When the Collocation Space is not enclosed, ICG shall pay floor space charges based upon the following floor space calculation: [(depth of the equipment lineup in which the rack is placed) + (0.5 x maintenance aisle depth) + (0.5 x wiring aisle depth)] X (width of rack and spacers). For purposes of this calculation, the depth of the equipment lineup shall consider the footprint of equipment racks plus any equipment overhang. BellSouth will assign unenclosed Collocation Space in conventional equipment rack lineups where feasible. In the event ICG's collocated equipment requires special cable racking, isolated grounding or other treatment which prevents placement within conventional equipment rack lineups, ICG shall be required to request an amount of floor space sufficient to accommodate the total equipment arrangement. Floor space charges are due beginning with the date on which BellSouth releases the Collocation Space for occupancy or on the date ICG first occupies the Collocation Space. whichever is sooner.

7.5 <u>Power</u>. BellSouth shall supply –48 Volt (-48V) DC power for ICG's Collocation Space within the central office premises and shall make available AC power at ICG's option for Adjacent Arrangement collocation.

7.5.1 Charges for -48V DC power will be assessed per ampere per month based upon the certified vendor engineered and installed power feed fused ampere capacity. Rates include redundant feeder fuse positions (A&B) and cable rack to ICG's equipment or space enclosure. When obtaining power from a BellSouth Battery Distribution Fuse Bay, fuses and power cables (A&B) must be engineered (sized), and installed by ICG's certified vendor. When obtaining power from a BellSouth Power Board, power cables (A&B) must be engineered (sized), and installed by ICG's certified vendor. When obtaining power from a BellSouth Power Board, power cables (A&B) must be engineered (sized), and installed by ICG's certified power vendor. ICG's certified vendor must also provide a copy of the engineering power specification prior to the Commencement Date. In the event BellSouth shall be required to construct additional DC power plant or upgrade the existing DC power plant in a Central Office as a result of ICG's request to collocate in that Central Office ("Power Plant Construction"), ICG shall pay its pro-rata share of costs associated with the Power

Version2Q99:06/08/99 1110816 v1; NT4001!.DOC 1110816 v1; NT4001!.DOC

199

Plant Construction. The determination of whether Power Plant Construction is necessary shall be within BellSouth's sole, but reasonable, discretion. BellSouth shall comply with all BellCore (Telcordia) and ANSI Standards regarding power cabling, including BellCore (Telcordia) Network Equipment Building System (NEBS) StandardGR-63-CORE. BellSouth will notify ICG of the need for the Power Plant Construction and will estimate the costs associated with the Power Plant Construction if BellSouth were to perform the Power Plant Construction. The costs of power plant construction shall be pro-rated and shared among all who benefit from that construction. ICG shall pay BellSouth one-half of its pro rata share of the estimated Power Plant Construction costs prior to commencement of the work. ICG shall pay BellSouth the balance due (actual cost less one-half of the estimated cost) within thirty (30) days of completion of the Power Plant Construction. ICG has the option to perform the Power Plant Construction itself; provided, however, that such work shall be performed by a BellSouth certified contractor and such contractor shall comply with BellSouth's guidelines and specifications. Where the Power Plant Construction results in construction of a new power plant room, upon termination of this Attachment ICG shall have the right to remove its equipment from the power plant room, but shall otherwise leave the room intact. Where the Power Plant Construction results in an upgrade to BellSouth's existing power plant, upon termination of this Attachment, such upgrades shall become the property of BellSouth.

7.5.2 Charges for AC power will be assessed per breaker ampere per month based upon the certified vendor engineered and installed power feed fused ampere capacity. Rates include the provision of commercial and standby AC power. When obtaining power from a BellSouth Service Panel, fuses and power cables must be engineered (sized), and installed by ICG's certified vendor. ICG's certified vendor must also provide a copy of the engineering power specification prior to the Commencement Date. Charges for AC power shall be assessed pursuant to the rates specified in Exhibit A. AC power voltage and phase ratings shall be determined on a per location basis.

7.6 <u>Security Escort</u>. A security escort will be required whenever ICG or its approved agent desires access to the entrance manhole or must have access to the Central Office Premises after the one accompanied site visit allowed pursuant to subsection 6.2.2 prior to completing BellSouth's Security Training requirements and/or prior to Space Acceptance. Rates for a security escort are assessed in one-half (1/2) hour increments according to the schedule appended hereto as Exhibit A. Security escorts are not required for ICG when ICG acts in its capacity as a certified vendor and upon ICG's compliance with the security requirements found in Sections 5.8 and 11 of Attachment.

7.7 <u>Rate "True-Up."</u> The Parties agree that the prices reflected as interim herein shall be "trued-up" (up or down) based on final prices either determined by further agreement or by final order, including any appeals, in a proceeding involving BellSouth before the regulatory authority for the state in which the services are being performed or any other body having jurisdiction over this agreement (hereinafter "Commission"). Under the "true-up" process, the interim price for each service shall be multiplied by the volume of that service purchased to arrive at the total interim amount paid for that service ("Total Interim Price"). The final price for that service shall be multiplied by the volume purchased to arrive at the total final amount due ("Total Final Price"). The Total Interim Price shall be compared with the Total Final Price. If the Total Final Price is more than the Total Interim Price, ICG shall pay the difference to BellSouth. If the Total Final Price is less than the Total Interim Price, BellSouth shall pay the difference to ICG. Each party shall keep its own records upon which a "true-up" can be based and any final

Version2Q99:06/08/99 1110816 v1; NT4001!.DOC 1110816 v1; NT4001!.DOC

payment from one party to the other shall be in an amount agreed upon by the Parties based on such records. In the event of any disagreement as between the records or the Parties regarding the amount of such "true-up," the Parties agree that the Commission shall be called upon to resolve such differences.

7.8 Other. If no rate is identified in the contract, the rate for the specific service or function will be negotiated by the parties upon request by either party. Payment of all other charges under this Attachment shall be due thirty (30) days after receipt of the bill (payment due date). ICG will pay a late payment charge of one and one-half percent (1-1/2%) assessed monthly on any balance which remains unpaid after the payment due date.

8. INSURANCE

8.1 ICG shall, at its sole cost and expense, procure, maintain, and keep in force insurance as specified in this Article VI and underwritten by insurance companies licensed to do business in the states applicable under this Attachment and having a BEST Insurance Rating of B + + X (B ++ ten).

8.2 ICG shall maintain the following specific coverage:

8.2.1 Commercial General Liability coverage in the amount of ten million dollars (\$10,000,000.00) or a combination of Commercial General Liability and Excess/Umbrella coverage totaling not less than ten million dollars (\$10,000,000.00). BellSouth shall be named as an ADDITIONAL INSURED on ALL applicable policies as specified herein.

8.2.2 Statutory Workers Compensation coverage and Employers Liability coverage in the amount of one hundred thousand dollars (\$100,000.00) each accident, one hundred thousand dollars (\$100,000.00) each employee by disease, and five hundred thousand dollars (\$500,000.00) policy limit by disease.

8.2.3 ICG may elect to purchase business interruption and contingent business interruption insurance, having been advised that BellSouth assumes no liability for loss of profit or revenues should an interruption of service occur.

8.3 The limits set forth in Subsection 6.2 above may be increased by BellSouth from time to time during the term of this Attachment upon thirty (30) days notice to ICG to at least such minimum limits as shall then be customary with respect to comparable occupancy of BellSouth structures.

8.4 All policies purchased by ICG shall be deemed to be primary and not contributing to or in excess of any similar coverage purchased by BellSouth. All insurance must be in effect on or before the date equipment is delivered to BellSouth's Central Office and shall remain in effect for the term of this Attachment or until all ICG's property has been removed from BellSouth's Central Office, whichever period is longer. If ICG fails to maintain required coverage, BellSouth may pay the premiums thereon and seek reimbursement of same from ICG.

8.5 ICG shall submit certificates of insurance reflecting the coverage required pursuant to this Section a minimum of ten (10) days prior to the commencement of any work in the Collocation Space. Failure to meet this interval may result in construction and equipment installation delays. ICG shall arrange for BellSouth to receive thirty (30) days advance notice of cancellation from ICG's insurance company. ICG shall forward a certificate of insurance and notice of cancellation to BellSouth at the following address:

BellSouth Telecommunications, Inc. Attn.: Risk Management Coordinator 600 N. 19th Street, 18B3 Birmingham, Alabama 35203

8.6 ICG must conform to recommendations made by BellSouth's fire insurance company to the extent BellSouth has agreed to, or shall hereafter agree to, such recommendations.

8.7 Failure to comply with the provisions of this Section will be deemed a material breach of this Attachment.

9. MECHANICS LIENS

9.1 If any mechanics lien or other liens shall be filed against property of either party (BellSouth or ICG), or any improvement thereon by reason of or arising out of any labor or materials furnished or alleged to have been furnished or to be furnished to or for the other party or by reason of any changes, or additions to said property made at the request or under the direction of the other party, the other party directing or requesting those changes shall, within thirty (30) days after receipt of written notice from the party against whose property said lien has been filed, either pay such lien or cause the same to be bonded off the affected property in the manner provided by law. The party causing said lien to be placed against the property of the other shall also defend, at its sole cost and expense, on behalf of the other, any action, suit or proceeding which may be brought for the enforcement of such liens and shall pay any damage and discharge any judgment entered thereon.

10. INSPECTIONS

10.1 BellSouth shall conduct an inspection of ICG's equipment and facilities in the Collocation Space(s) prior to the activation of facilities between ICG's equipment and equipment of BellSouth. BellSouth may conduct an inspection if ICG adds equipment and may otherwise conduct routine inspections at reasonable intervals mutually agreed upon by the Parties. BellSouth shall provide ICG with a minimum of forty-eight (48) hours or two (2) business days, whichever is greater, advance notice of all such inspections. All costs of such inspection shall be borne by BellSouth.

11. SECURITY AND SAFETY REQUIREMENTS

11.1 Only BellSouth employees, BellSouth certified vendors and authorized employees, authorized Guests, pursuant to Section 3.3, preceding, or authorized agents of ICG will be permitted in the BellSouth Central Office. ICG shall provide its employees and agents with picture identification which must be worn and visible at all times while in the Collocation

Version2Q99:06/08/99 <u>1110816 v1; NT40011.DOC</u> <u>1110816 v1; NT40011.DOC</u>

Space or other areas in or around the Central Office. The photo Identification card shall bear, at a minimum, the employee's name and photo, and the ICG name. BellSouth reserves the right to remove from its premises any employee of ICG not possessing identification issued by ICG. ICG shall hold BellSouth harmless for any damages resulting from such removal of its personnel from BellSouth premises. ICG shall be solely responsible for ensuring that any Guest of ICG is in compliance with all subsections of this Section 11.

11.1.1 ICG will be required, at its own expense, to conduct a statewide investigation of criminal history records for each ICG employee being considered for work on the BellSouth Central Office, for the states/counties where the ICG employee has worked and lived for the past five years. Where state law does not permit statewide collection or reporting, an investigation of the applicable counties is acceptable.

11.1.2 ICG will be required to administer to their personnel assigned to the BellSouth Central Office security training either provided by BellSouth, or meeting criteria defined by BellSouth.

11.1.3 ICG shall not assign to the BellSouth Central Office any personnel with records of felony criminal convictions. ICG shall not assign to the BellSouth Central Office any personnel with records of misdemeanor convictions, excluding traffic and traffic related offenses, without advising BellSouth of the nature and gravity of the offense(s) to the extent the information is known by ICG. BellSouth reserves the right to refuse building access to any ICG personnel who have been identified to have misdemeanor criminal convictions.

11.1.4 For each ICG employee requiring access to a BellSouth Central Office pursuant to this agreement, ICG shall furnish BellSouth, prior to an employee gaining such access, a notarized affidavit certifying that the aforementioned background check and security training were completed. The affidavit will contain a statement certifying no felony convictions were found and certifying that the security training was completed by the employee. If the employee's criminal history includes misdemeanor convictions, excluding traffic and traffic related offenses, ICG will disclose, to the extent the information is known to ICG, the nature of the convictions to BellSouth at that time.

11.1.5 At BellSouth's request, ICG shall promptly remove from the BellSouth's premises any employee of ICG BellSouth does not wish to grant access to its premises pursuant to any investigation conducted by BellSouth Within 20 days of ICG's removal of its employee, the Parties shall discuss the circumstances leading to the removal and BellSouth, if necessary, will review its decision.

11.2 <u>Notification to BellSouth</u>. BST reserves the right to interview ICG's employees, agents, or contractors. ICG and its contractors shall cooperate fully with BellSouth's investigation into allegations of wrongdoing or criminal conduct committed by or involving ICG's employees, agents, or contractors. Additionally, BellSouth reserves the right to bill ICG for all costs associated with investigations involving its employees, agents, or contractors if it can be reasonably established that ICG's employees, agents, or contractors are responsible for the alleged act. BellSouth shall bill ICG for BellSouth property which is stolen or damaged where an investigation determines the culpability of ICG's employees, agents, or contractors. ICG shall notify BellSouth in writing immediately in the event that the CLEC discovers one of its employees already working on the BellSouth premises is a possible security risk. BellSouth

Version2Q99:06/08/99 <u>1110816 v1; NT4001!.DOC</u> <u>1110816 v1; NT4001!.DQC</u>

200

reserves the right to permanently remove from its premises any employee of ICG identified as posing a security risk to BellSouth or any other CLEC, or having violated BellSouth policies set forth in the BellSouth CLEC Security Training. ICG shall hold BellSouth harmless for any damages resulting from such removal of its personnel from BellSouth premises.

11.3 Use of Supplies and Equipment. Unauthorized use of telecommunications equipment or supplies by either Party, whether or not used routinely to provide telephone service (e.g. plug-in cards,) will be strictly prohibited and handled appropriately. Reasonable costs associated with such unauthorized use, including all associated investigative costs, may be charged to the offending Party if the investigation determines that the use of said telecommunications equipment or supplies was unauthorized.

11.4 <u>Use of Official Lines by ICG Employees</u>. Except for local calls necessary in the performance of their work, ICG employees shall not use the telephones on BellSouth Central Office. Charges for unauthorized telephone calls made by ICG's employees may be charged to ICG as may be all associated investigative costs. At BellSouth's request, ICG shall promptly and permanently remove from BellSouth's premises any employee of ICG found to be in violation of this rule.

11.5 <u>Accountability</u>. Full compliance with the Security requirements of this section shall in no way limit the accountability of any CLEC for the improper actions of its employees.

12. DESTRUCTION OF COLLOCATION SPACE

In the event a Collocation Space is wholly or partially damaged by fire. 12.1 windstorm, tornado, flood or by similar causes to such an extent as to be rendered wholly unsuitable for ICG's permitted use hereunder, then either party may elect within ten (10) days after such damage, to terminate this Attachment, and if either party shall so elect, by giving the other written notice of termination, both parties shall stand released of and from further liability under the terms hereof. If the Collocation Space shall suffer only minor damage and shall not be rendered wholly unsuitable for ICG's permitted use, or is damaged and the option to terminate is not exercised by either party, BellSouth covenants and agrees to proceed promptly without expense to ICG, except for improvements not the property of BellSouth, to repair the damage. BellSouth shall have a reasonable time within which to rebuild or make any repairs. and such rebuilding and repairing shall be subject to delays caused by storms, shortages of labor and materials, government regulations, strikes, walkouts, and causes beyond the control of BellSouth, which causes shall not be construed as limiting factors, but as exemplary only. ICG may, at its own expense, accelerate the rebuild of its collocated space and equipment provided however that a certified vendor is used and the necessary space preparation has been completed. Rebuild of equipment must be performed by a BellSouth Certified Vendor. IfICG's acceleration of the project increases the cost of the project, then those additional charges will be incurred by ICG. Where allowed and where practical, ICG may erect a temporary facility while BellSouth rebuilds or makes repairs. In all cases where the Collocation Space shall be rebuilt or repaired, ICG shall be entitled to an equitable abatement of rent and other charges, depending upon the unsuitability of the Collocation Space for ICG's permitted use, until such Collocation Space is fully repaired and restored and ICG's equipment installed therein (but in no event later than thirty (30) days after the Collocation Space is fully repaired and restored). Where ICG has placed an Adjacent Arrangement pursuant to section 3.4, ICG shall have the sole responsibility

Version2Q99:06/08/99 <u>1110816 v1; NT40011.DOC</u> <u>1110816 v1; NT40011.DQC</u> to repair or replace said Adjacent Arrangement provided herein. Pursuant to this section, BellSouth will restore the associated services to the Adjacent Arrangement.

13. EMINENT DOMAIN

13.1 If the whole of a Collocation Space or Adjacent Arrangement shall be taken by any public authority under the power of eminent domain, then this Attachment shall terminate as of the day possession shall be taken by such public authority and rent and other charges for the Collocation Space or Adjacent Arrangement shall be paid up to that day with proportionate refund by BellSouth of such rent and charges as may have been paid in advance for a period subsequent to the date of the taking. If any part of the Collocation Space or Adjacent Arrangement shall be taken under eminent domain, BellSouth and ICG shall each have the right to terminate this Attachment and declare the same null and void, by written notice of such intention to the other party within ten (10) days after such taking.

14. NONEXCLUSIVITY

14.1 ICG understands that this Attachment is not exclusive and that BellSouth may enter into similar agreements with other parties. Assignment of space pursuant to all such agreements shall be determined by space availability and made on a first come, first served basis.

EXHIBIT A: BELLSOUTH/ICG RATES - FLORIDA PHYSICAL COLLOCATION

Rate Element Description Recurring Rate Non-Recurring Unit USOC (RC) Rate (NRC) \$15.53 \$3,248.00 Per Request PE1BA Application Fee NA \$1600.00 Minimum Per Request Subsequent Application Fee PE1CA (Note 1) Space Preparation Fee (Note 2) PE1BB Mechanical / HVAC* Per ton \$2,400.00 (one ton minimum) Per Connection \$720.00 Ground Bar* \$1675.00 Project Management* Per arrangement Per arrangement, **JCB** Cable Racking / Fiber Duct square foot Frame / Aisle Lighting Per arrangement. **ICB** square foot Framework Ground Conductors Per arrangement **ICB** Per arrangement ICB Extraordinary Modifications Space Enclosure (Note 3) Requested Prior to 6/1/99 Per first 100 sq. Ft. \$41.99 PE1BW Wire Cage NA Gypsum Board Cage Per first 100 sq. Ft. \$84.10 PE1BC NA Fire Rated Cage PE1BF Per first 100 sq. Ft. \$99.73 NA Wire Cage Per add'l 50 sq. Ft. PE1CW \$4.14 NA Gypsum Board Cage PE1CC Per add'l 50 sq. Ft. \$9.35 NA PE1CF Fire Rated Cage Per add'l 50 sq. Ft. \$11.30 NA PE1PJ Floor Space Per sq. Ft. \$4.25 NA PE1BD Per Cable Cable Installation \$2.77 \$1.056.00 PE1PM Cable Support Structure \$22.94 NA

Rates marked with an asterisk (*) are interim and are subject to true-up

Version2Q99:06/08/99 <u>1110816 v1; NT4001!.DOC</u> <u>1110816 v1; NT4001!.DOC</u>

Contraction of

EXHIBIT A: BELLSOUTH/ICG RATES - FLORIDA PHYSICAL COLLOCATION (cont.)

USOC	Rate Element Description	Unit	Recurring Rate (RC)	Non-Recurring Rate (NRC)
PE1PL	Power			100
	-48V DC Power	Per amp	\$7.14	ICB
	120V AC Power single phase *	Per breaker amp	\$5.50	ICB
	240V AC Power single phase*	Per breaker amp	\$11.00	ICB
	120V AC Power three phase*	Per breaker amp	\$16.50	ICB
	277V AC Power three phase*	Per breaker amp	\$38.20	ICB
······································	Cross Connects (Note 4)	Per Cross Connect		
PE12C	2-wire		\$.0524	\$11.57
PE14C	4-wire		\$.0524	\$11.57
PE11S	DS-1/DCS		\$8.085	\$69.64
PE11X	DS-1/DSX		\$.4110	\$69.64
PE13S	DS-3/DCS		\$56.97	\$528.00
PE13X	DS-3/DSX		\$10.06	\$528.00
PE1F2	Optical Cross Connects		\$6.46	\$2,431.00
	Co-Carrier Cross-Connect (Note 5)			
PE1ES	Fiber Cable Support Structure, existing	Per linear foot	\$0.06	NA
PE1DS	Copper or Coaxial Cable Support Structure, existing	Per linear foot	\$0.03	NA
(TBD)	Cable Support Structure Construction, new	Per new construction	NA	ICB
PE1A2	Security Access System			· · · · · · · · · · · · · · · · · · ·
PEIAZ	Security System*	Per Central Office	\$95.00	
	New Access Card Activation*	Per request-5 cards	NA	\$85.12
	Administrative change, existing	Per Card		\$35.00
	card* Replace lost or stolen card*	Per Card		\$250.00
	Space Availability Report •	Per Central Office		\$550.00
		Requested		
	POT Bay (Note 6)		NA	NA
<u> </u>				

EXHIBIT A: BELLSOUTH/ICG RATES - FLORIDA PHYSICAL COLLOCATION (cont.)

USOC	Rate Element Description	Unit	Recurring Rate (RC)	Non-Recurring Rate (NRC)
AEH	Additional Engineering Fee (Note 7)	Per request, First half hour/Add'l half hour		First /Add'l Basic Time - \$31.00/\$22.00 Overtime - \$37.00/\$26.00
	Security Escort Basic Time Overtime Premium Time	Per ¼ hour Per ¼ hour Per ¼ hour	NA NA NA	\$10.89 \$13.64 \$16.40

Note(s):

- N/A refers to rate elements which do not have a negotiated rate.
- (1) Subsequent Application Fee: BellSouth requires the submission of an Application Fee for modifications to an existing arrangement. However, when the modifications do not require BellSouth to expend capital, BellSouth will assess the Subsequent Application Fee in lieu of the Application Fee. Proposed modifications that could result in assessment of a Subsequent Application Fee would cause BellSouth to analyze the following but are not limited to: floor loading changes, changes to HVAC requirements, power requirement changes which may result in a power plant upgrade, environmental or safety requirements, or equipment relocation. Should the Subsequent Application Fee not be included as part of this Attachment, ICG will be assessed the full Application Fee for all subsequent activity for completed arrangements.
- (2) Space Preparation Fee: The Space Preparation Fee is a one-time fee, assessed per arrangement, per location. It recovers costs associated with the shared physical collocation area within a Central Office, which include survey, engineering, design and modification costs for network, building and support systems. BellSouth will pro rate the total shared space preparation costs among the collocators at each location based on the amount of square footage occupied by each collocator. This charge may vary depending on the location and type of arrangement requested.
- (3) Space Enclosure Fee: For cages requested prior to June 1, 1999, the Space Enclosure Construction Fee is a monthly recurring fee, assessed per enclosure, per location with a one-hundred (100) square foot minimum enclosure. It recovers costs associated with providing an optional equipment arrangement enclosure, which include architectural and engineering fees, materials, and installation costs. The cost for additional square feet is applicable only when ordered with the first 100 square feet and must be requested in fifty (50) square foot increments. ICG may, at its option, arrange with a BellSouth certified contractor to construct the space enclosure in accordance with BellSouth's guidelines and specifications. In this event, the contractor shall directly bill ICG for the space enclosure, and this fee shall not be applicable.
- (4) Cross Connects: Rates shown are the equivalent per cross connect rates based on the Florida PSC Ordered rates as follows:

Cross Connects	Per Cross Connect	RC	NRC
2-wire	Per 100 X-Connects	\$5.24	\$1,157.00
4-wire	Per 100 X-Connects	\$5.24	\$1,157.00
DS-1/DCS	Per 28 X-Connects	\$226.39	\$1,950.00
DS-1/DSX	Per 28 X-Connects	\$11.51	\$1,950.00
DS-3/DCS	Per Cross Connect	\$56.97	\$ 528.00
DS-3/DSX	Per Cross Connect	\$10.06	\$528.00
Optical Cross Connects	Per Cross Connect	\$6.46	\$2,431.00

Version2Q99:06/08/99 1110816 v1; NT40011.DOC 1110816 v1; NT40011.DOC

EXHIBIT A: BELLSOUTH/ICG RATES - FLORIDA PHYSICAL COLLOCATION (cont.)

- (5) Co-Carrier Cross-Connect. As stated in Section 5 of the Collocation Attachment, ICG may connect to other CLECs within the designated Central Office in addition to, and not in lieu of, interconnection to BellSouth services and facilities. Where BellSouth must construct a cable rack structure to house the direct connection, construction charges will be applied on an individual case basis. BellSouth shall provide an estimate of these charges in the Application Response. Where an existing cable rack structure is in place and has sufficient capacity to accommodate the direct connection requested, the recurring charges as stated in this Exhibit A shall apply.
- (6) POT Bays: BellSouth's Florida specific rates were established in the Florida Public Service Commission Docket No. 960833. The Commission did not set permanent rates for <u>POT Bays</u>, given the assumption by the parties to the Proceeding that they will always provide their own POT Bays. It will be necessary for ICG to provide its own POT Bays per BellSouth specifications and provide the necessary information from which BellSouth can inventory.
- (7) Additional Engineering Fee: BellSouth's additional engineering, and other labor costs associated with handling ICG-requested modifications to requests in progress or augmentations to existing arrangements shall be recovered as Additional Engineering charges, under provisions in BellSouth's F.C.C. Number 1 Tariff, Sections 13.1 and 13.2. Should Additional Engineering rates not be included, ICG agrees not to make changes to collocation arrangement after a Bona Fide Firm Order is submitted.

Attachment 4 Page 27 EXHIBIT B Page 1 of 4

ENVIRONMENTAL AND SAFETY PRINCIPLES

The following principles provide basic guidance on environmental and safety issues when applying for and establishing Physical Collocation arrangements.

1. GENERAL PRINCIPLES

1.1 <u>Compliance with Applicable Law</u>. BellSouth and ICG agree to comply with applicable federal, state, and local environmental and safety laws and regulations including U.S. Environmental Protection Agency (USEPA) regulations issued under the Clean Air Act (CAA), Clean Water Act (CWA), Resource Conservation and Recovery Act (RCRA), Comprehensive Environmental Response, Compensation and Liability Act (CERCLA), Superfund Amendments and Reauthorization Act (SARA), the Toxic Substances Control Act (TSCA), and OSHA regulations issued under the Occupational Safety and Health Act of 1970, as amended and NFPA and National Electrical Codes (NEC) and the NESC ("Applicable Laws"). Each party shall notify the other if compliance inspections are conducted by regulatory agencies and/or citations are issued that relate to any aspect of this agreement.

1.2 <u>Notice</u>. BellSouth and ICG shall provide notice to the other, including Material Safety Data Sheets (MSDSs), of known and recognized physical hazards or Hazardous Chemicals existing on site or brought on site. Each party is required to provide specific notice for known potential Imminent Danger conditions. ICG should contact 1-800-743-6737 for BellSouth MSDS sheets.

1.3 <u>Practices/Procedures</u>. BellSouth may make available additional environmental control procedures for ICG to follow when working at a BellSouth Premises (See Section 2, below). These practices/procedures will represent the regular work practices required to be followed by the employees and contractors of BellSouth for environmental protection. ICG will require its contractors, agents and others accessing the BellSouth Premises to comply with these practices. Section 2 lists the Environmental categories where BST practices should be followed by CLEC when operating in the BellSouth Premises.

1.4 <u>Environmental and Safety Inspections</u>. BellSouth reserves the right to inspect the ICG space with proper notification. BellSouth reserves the right to stop any ICG work operation that imposes Imminent Danger to the environment, employees or other persons in the area or Facility.

1.5 <u>Hazardous Materials Brought On Site</u>. Any hazardous materials brought into, used, stored or abandoned at the BellSouth Premises by ICG are owned by ICG. ICG will indemnify BellSouth for claims, lawsuits or damages to persons or property caused by these materials. Without prior written BellSouth approval, no substantial new safety or environmental hazards can be created by ICG or different hazardous materials used by ICG at BellSouth Facility. ICG must demonstrate adequate emergency response capabilities for its materials used or remaining at the BellSouth Facility.

Version2Q99:06/08/99 1110816 v1; NT4001!.DOC 1110816 v1; NT4001!.DQC

> EXHIBIT B Page 2 of 4

1.6 Spills and Releases. When contamination is discovered at a BellSouth Premises, the party discovering the condition must notify BellSouth. All Spills or Releases of regulated materials will immediately be reported by ICG to BellSouth.

1.7 Coordinated Environmental Plans and Permits. BellSouth and ICG will coordinate plans, permits or information required to be submitted to government agencies, such as emergency response plans, spill prevention control and countermeasures (SPCC) plans and community reporting. If fees are associated with filing, BellSouth and ICG will develop a cost sharing procedure. If BellSouth's permit or EPA identification number must be used, ICG must comply with all of BellSouth's permit conditions and environmental processes, including environmental "best management practices (BMP)" (see Section 2, below) and/or selection of BST disposition vendors and disposal sites.

1.8 Environmental and Safety Indemnification. BellSouth and ICG shall indemnify, defend and hold harmless the other party from and against any claims (including, without limitation, third-party claims for personal injury or death or real or personal property damage), judgments, damages, (including direct and indirect damages, and punitive damages), penalties, fines, forfeitures, costs, liabilities, interest and losses arising in connection with the violation or alleged violation of any Applicable Law or contractual obligation or the presence or alleged presence of contamination arising out of the acts or omissions of the indemnifying party, its agents, contractors, or employees concerning its operations at the Facility.

2. CATEGORIES FOR CONSIDERATION OF ENVIRONMENTAL ISSUES

When performing functions that fall under the following Environmental categories on BellSouth's Premises, ICG agrees to comply with the applicable sections of the current issue of BellSouth's Environmental and Safety Methods and Procedures (M&Ps), incorporated herein by this reference. ICG further agrees to cooperate with BellSouth to ensure that ICG's employees, agents, and/or subcontractors are knowledgeable of and satisfy those provisions of BellSouth's Environmental M&Ps which apply to the specific Environmental function being performed by ICG, its employees, agents and/or subcontractors.

The most current version of reference documentation must be requested from BellSouth.

2. Categories for Consideration of Environmental Issues (cont.)

ENVIRONMENTAL CATEGORIES	ENVIRONMENTAL ISSUES	ADDRESSED BY THE FOLLOWING DOCUMENTATION
Disposal of hazardous material or other regulated material (e.g., batteries, fluorescent tubes, solvents & cleaning materials)	Pollution liability insurance EVET approval of contractor	Std T&C 450 GU-BTEN-001BT, Chapter 4 Std T&C 660-3 GU-BTEN-001BT, Chapter 10
Emergency response	Hazmat/waste release/spill firesafety emergency	GU-BTEN-001BT, Chapter Building Emergency Operations Plan (EOP) (specific to Premises)
Contract labor/outsourcing for services with environmental implications to be performed on BellSouth Premises (e.g., disposition of hazardous material/waste; maintenance of storage tanks)	Performance of services in accordance with BST's environmental M&Ps Insurance	Std T&C 450 Std T&C 450-B (Contact E/S or your DEC/LDEC for copy of appropriate E/S M&Ps.) Std T&C 660
Transportation of hazardous material	Pollution liability insurance EVET approval of contractor	Std T&C 450 GU-BTEN-001BT, Chapter 4 Std T&C 660-3 GU-BTEN-001BT, Chapter 10
Maintenance/operations work which may produce a waste Other maintenance work	Protection of BST employees and equipment	Std T&C 450 GU-BTEN-001BT, Chapter 10 29CFR 1910.147 29CFR 1910 Subpart O
Janitorial services	All waste removal and disposal must conform to all applicable federal, state and local regulations All HazMat & Waste Asbestos notification protection of BST employees and equipment	P&SM Manager - Procurement GU-BTEN-001BT, Chapter 4, GU-BTEN-001BT, Chapter 3 BSP 010-170-001BS (Hazcom)
Manhole cleaning	Pollution liability insurance Manhole entry requirements EVET approval of contractor	Std T&C 450 Std T&C 660-3 BSP 620-145-011PR Issue A, August 1996 GU-BTEN-001BT, Chapter 10 RL9706008BT
Removing or disturbing building materials that may contain asbestos	Asbestos work practices	GU-BTEN-001BT, Chapter 3

Attachment 4 Page 30 EXHIBIT B Page 4 of 4

3. **DEFINITIONS**

<u>Generator</u>. Under RCRA, the person whose act produces a Hazardous Waste, as defined in 40 CFR 261, or whose act first causes a Hazardous Waste to become subject to regulation. The Generator is legally responsible for the proper management and disposal of Hazardous Wastes in accordance with regulations.

<u>Hazardous Chemical</u>. As defined in the U.S. Occupational Safety and Health (OSHA) hazard communication standard (29 CFR 1910.1200), any chemical which is a health hazard or physical hazard.

Hazardous Waste. As defined in section 1004 of RCRA.

Imminent Danger. Any conditions or practices at a facility which are such that a danger exists which could reasonably be expected to cause immediate death or serious harm to people or immediate significant damage to the environment or natural resources.

Spill or Release. As defined in Section 101 of CERCLA.

4.

ACRONYMS

- <u>DEC/LDEC</u> Department Environmental Coordinator/Local Department Environmental Coordinator
- GU-BTEN-001BT BellSouth Environmental Methods and Procedures
- EVET Environmental Vendor Evaluation Team
- P&SM Property & Services Management
- Std. T&C Standard Terms & Conditions
- NESC National Electrical Safety Codes

Attachment 5

Access to Numbers and Number Portability

_^` ; .

Attachment 6

Ordering and Provisioning

) : -

TABLE OF CONTENTS

1.	Non-Discriminatory Access To Telephone Numbers	\$
2.	Number Portability Permanent Solution	ļ
3.	Service Provider Number Portability	ŀ
4.	SPNP Implementation	l
5.	Transition To Permanent Number Portability	7
6.	True-Up ERROR! BOOKMARK NOT DEFINED	•
7.	Operational Support System (OSS) Rates	7
Ra	tesExhibit A	

.» :

ACCESS TO NUMBERS AND NUMBER PORTABILITY

1. Non-Discriminatory Access to Telephone Numbers

All the negotiated rates, terms and conditions set forth in this Attachment pertain to the provisioning of local number portability.

- 1.1 During the term of this Agreement, ICG shall contact Lockheed Martin for the assignment of numbering resources. In order to be assigned a Central Office Code, ICG will be required to complete the Central Office Code (NXX) Assignment Request and Confirmation Form (Code Request Form) in accordance with Industry Numbering Committee's Central Office Code (NXX) Assignment Guidelines (INC 95-0407-008).
- 1.2 For the purposes of the resale of BellSouth's telecommunications services by ICG, BellSouth will provide ICG with on line access to telephone numbers for reservation on a first come first served basis. Such reservations of telephone numbers, on a preordering basis shall be for a period of nine (9) days. ICG acknowledges that there may be instances where there is a shortage of telephone numbers in a particular CLLIC and in such instances BellSouth may request that ICG cancel its reservations of numbers. ICG shall comply with such request.
- 1.3. Further, upon ICG request and for the purposes of the resale of BellSouth's telecommunications services by ICG, BellSouth will reserve up to 100 telephone numbers per Common Language Location Identifier Code (CLLIC), for ICG's sole use. Such telephone number reservations shall be transmitted to ICG via electronic file transfer. Such reservations shall be valid for ninety (90) days from the reservation date. ICG acknowledges that there may be instances where there is a shortage of telephone numbers in a particular CLLIC and in such instances BellSouth shall use its best efforts to reserve for a ninety (90) day period a sufficient quantity for ICG's reasonable need in that particular CLLIC.

2. Number Portability Permanent Solution

- 2.1 The FCC, the Commissions, and industry forums have developed and BellSouth is implementing a permanent approach to providing service provider number portability. Both Parties will implement a permanent approach as developed and approved by the Commission, the FCC and industry forums. Consistent with the requirements to move to Permanent Number Portability (PNP) as set forth in Section 5 of the Attachment, Interim Service Provider Number Portability (SPNP) may be available only until such permanent solution is implemented in an end office.
- 2.2 End User Line Charge. Recovery of charges associated with implementing PNP through a monthly charge assessed to end users has been authorized by the FCC.

This end user line charge will be as filed in FCC No. 1 and will be billed to ICG where ICG is a subscriber to local switching or where ICG is a reseller of BellSouth telecommunications services. This charge will not be discounted.

3. Service Provider Number Portability

- 3.1 <u>Definition</u>. Until the industry-wide permanent solution is implemented in an end office, BellSouth shall provide Service Provider Number Portability ("SPNP"). SPNP is an interim service arrangement whereby an end user who switches subscription of his local exchange service from BellSouth to a CLEC, or vice versa, is permitted to retain the use of his existing assigned telephone number, provided that the end user remains at the same location for his local exchange service or changes locations and service providers but stays within the same serving wire center of his existing number.
- 3.2 <u>Methods of Providing Number Portability</u>. SPNP is available through either remote call forwarding or direct inward dialing trunks, at the election of ICG. Remote call forwarding (SPNP-RCF) is an existing switch-based BellSouth service that redirects calls within the telephone network. Direct inward dialing trunks (SPNP-DID) allow calls to be routed over a dedicated facility to the ICG switch that serves the subscriber.
- 3.3 <u>Signaling Requirements</u>. SS7 Signaling is required for the provision of SPNP services. SPNP-DID is available from BellSouth on a per DS0, DS1, or DS3 basis. Where SPNP-DID is technically feasible and is provided on a DS1 or a DS3 basis, the applicable channelization rates are those specified in Section E6 in BellSouth's Intrastate Access Tariffs, incorporated herein by this reference. SPNP is available only for basic local exchange service.
- 3.4 <u>Rates</u>

Rates for SPNP are set out in Exhibit A to this Attachment. If no rate is identified in the contract, the rate for the specific service or function will be as set forth in applicable BellSouth tariff or as negotiated by the Parties upon request by either Party.

4. SPNP Implementation

4.1 SPNP is available only where a CLEC or BellSouth is currently providing, or will begin providing concurrent with provision of SPNP, basic local exchange service to the affected end user. SPNP for a particular telephone number is available only from the central office originally providing local exchange service to the end user. SPNP for a particular assigned telephone number will be disconnected when any end user, Commission, BellSouth, or CLEC initiated activity (*e.g.*, a change in exchange boundaries) would normally result in a telephone number change had the end user retained his initial local exchange service.

- 4.2 SPNP-RCF, as contemplated by this Agreement, is a telecommunications service whereby a call dialed to an SPNP-RCF equipped telephone number is automatically forwarded to an assigned seven- or ten- digit telephone number within the local calling area as defined in BellSouth's General Subscriber Services Tariff. The forwarded-to number shall be specified by the CLEC or BellSouth, as appropriate. The forwarding Party will provide identification of the originating telephone number, via SS7 signaling, to the receiving Party. Identification of the originating telephone number to the SPNP-RCF end user cannot be guaranteed, however. SPNP-RCF provides a single call path for the forwarding of no more than one simultaneous call to the receiving Party's specified forwarded-to number.
- 4.3 SPNP-DID service, as contemplated by this Agreement, provides trunk side access to end office switches for direct inward dialing to the other Party's premises equipment from the telecommunications network to lines associated with the other Party's switching equipment and must be provided on all trunks in a group arranged for inward service. A SPNP-DID trunk termination charge, provided with SS7 Signaling only, applies for each trunk voice grade equivalent. In addition, direct facilities are required from the end office where a ported number resides to the end office serving the ported end user customer. The rates for a switched local channel and switched dedicated transport apply as contained in BellSouth's Intrastate Access Services tariff. as said tariff is amended from time to time. Transport mileage will be calculated as the airline distance between the end office where the number is ported and the Point of Interface ("POI") using the V&H coordinate method. SPNP-DID must be established with a minimum configuration of two channels and one unassigned telephone number per switch, per arrangement for control purposes. Transport facilities arranged for SPNP-DID may not be mixed with any other type of trunk group, with no outgoing calls placed over said facilities. SPNP-DID will be provided only where such facilities are available and where the switching equipment of the ordering Party is properly equipped. Where SPNP-DID service is required from more than one wire center or from separate trunk groups within the same wire center, such service provided from each wire center or each trunk group within the same wire center shall be considered a separate service. Only customer-dialed sent-paid calls will be completed to the first number of a SPNP-DID number group; however, there are no restrictions on calls completed to other numbers of a SPNP-DID number group. Interface group arrangements provided for terminating the switched transport at the Party's terminal location are as set forth in of BellSouth's Intrastate Access Services Tariff, § E6.1.3.A as amended from time to time.
- 4.3.1 SPNP-DID Service requires ordering consecutive telephone numbers in blocks of twenty. To order non-consecutive telephone numbers or telephone numbers in less than blocks of twenty, the NBR process must be used. SS7 Signaling is required for the provision of either of these services.
- 4.4 The calling Party shall be responsible for payment of the applicable charges for sentpaid calls to the SPNP number. For collect, third-party, or other operator-assisted

non-sent paid calls to the ported telephone number, BellSouth or the CLEC shall be responsible for the payment of charges under the same terms and conditions for which the end user would have been liable for those charges. Either Party may request that the other block collect and third party non-sent paid calls to the SPNP-assigned telephone number. If a Party does not request blocking, the other Party will provide itemized local usage detail for the billing of non-sent paid calls on the monthly bill of usage charges provided at the individual end user account level. The detail will include itemization of all billable usage. Each Party shall have the option of receiving this usage data on a daily basis via a data file transfer arrangement. This arrangement will utilize the existing industry uniform standard, known as EMR standards, for exchange of billing data. Files of usage data will be created daily for the optional service. Usage originated and recorded in the sending BellSouth RAO will be provided in unrated or rated format, depending on processing system. CLEC usage originated elsewhere and delivered via CMDS to the sending BellSouth RAO shall be provided in rated format.

- 4.5 Each Party shall be responsible for obtaining authorization from the end user for the handling of the disconnection of the end user's service, the provision of new local service and the provision of SPNP services. Each Party shall be responsible for coordinating the provision of service with the other to assure that its switch is capable of accepting SPNP ported traffic. Each Party shall be responsible for providing equipment and facilities that are compatible with the other's service parameters. interfaces, equipment and facilities and shall be required to provide sufficient terminating facilities and services at the terminating end of an SPNP call to adequately handle all traffic to that location and shall be solely responsible to ensure that its facilities, equipment and services do not interfere with or impair any facility, equipment, or service of the other Party or any of its end users. In the event that either Party determines in its reasonable judgment that the other Party will likely impair or is impairing, or interfering with any equipment, facility or service or any of its end users, that Party may either refuse to provide SPNP service or may terminate SPNP service to the other Party after providing appropriate notice.
- 4.6 Each Party shall be responsible for providing an appropriate intercept announcement service for any telephone numbers subscribed to SPNP services for which it is not presently providing local exchange service or terminating to an end user. Where either Party chooses to disconnect or terminate any SPNP service, that Party shall be responsible for designating the preferred standard type of announcement to be provided.
- 4.7 Each Party shall be the other Party's single point of contact for all repair calls on behalf of each Party's end user. Each Party reserves the right to contact the other Party's customers if deemed necessary for maintenance purposes.
- 4.8 Neither Party shall be responsible for adverse effects on any service, facility or equipment from the use of SPNP services. End-to-end transmission characteristics may vary depending on the distance and routing necessary to complete calls over

SPNP facilities and the fact that another carrier is involved in the provisioning of service. Therefore, end-to-end transmission characteristics cannot be specified by either Party for such calls. Neither Party shall be responsible to the other if any necessary change in protection criteria or in any of the facilities, operation, or procedures of either renders any facilities provided by the other Party obsolete or renders necessary modification of the other Party's equipment.

4.9 For terminating IXC traffic ported to either Party which requires use of either Party's tandem switching, the tandem provider will bill the IXC tandem switching, the interconnection charge, and a portion of the transport, and the other Party will bill the IXC local switching, the carrier common line and a portion of the transport. If the tandem provider is unable to provide the necessary access records to permit the other Party to bill the IXC directly for terminating access to ported numbers, then the tandem provider will bill the IXC full terminating switched access charges at the tandem provider's rate and will compensate the other Party at the tandem Party's tariff rates via a process used by BellSouth to estimate the amount of ported switched access revenues due the other Party. If an intraLATA toll call is delivered, the delivering Party will pay terminating access rates to the other Party. This subsection does not apply in cases where SPNP-DID is utilized for number portability.

5. Transition to Permanent Number Portability

- 5.1 Once a PNP is implemented in an end office both Parties must withdraw their SPNP offerings. The transition from existing SPNP arrangements to PNP shall occur within one hundred twenty (120) days from the date PNP is implemented in the end office. Neither Party shall charge the other Party for conversion from SPNP to PNP. The Parties shall comply with any SPNP/PNP transition processes established by the FCC and State commissions and appropriate industry number portability work groups.
- 5.2 Notwithstanding the foregoing, the Parties acknowledge that the FCC has determined once LNP has been deployed pursuant to the FCC's orders, rules and regulations, that all local exchange carriers (LECs) have the duty to provide LNP. Therefore, either Party, at any time, may seek appropriate legal or regulatory relief concerning the transition from INP to LNP or other related issues.

7. Operational Support System (OSS) Rates

BellSouth has developed and made available the following mechanized systems by which ICG may submit LSRs electronically.

LENS	Local Exchange Navigation System	
EDI	Electronic Data Interface	
EDI-PC	Electronic Data Interface – Personal Computer	
TAG	Telecommunications Access Gateway	

1.42 March

LSRs submitted by means of one of these interactive interfaces will incur an OSS electronic ordering charge as specified in the table below. An individual LSR will be identified for billing purposes by its Purchase Order Number (PON). LSRs submitted by means other than one of these interactive interfaces (mail, fax, courier, etc.) will incur a manual order charge as specified in the table below:

OPERATIONAL SUPPORT SYSTEMS	FL
OSS LSR charge, per LSR received from the CLEC by one of the OSS interactive interfaces	\$3.50
	SOMEC
Incremental charge per LSR received from the CLEC by means other than one of the OSS interactive interfaces	\$19.99
	SOMAN

Note: In addition to the OSS charges, applicable discounted service order and related discounted charges apply per the tariff.

Denial/Restoral OSS Charge

In the event ICG provides a list of customers to be denied and restored, rather than an LSR, each location on the list will require a separate PON and, therefore will be billed as one LSR per location.

Cancellation OSS Charge

ICG will incur an OSS charge for an accepted LSR that is later canceled by ICG.

Note: Supplements or clarifications to a previously billed LSR will not incur another OSS charge.

Threshold Billing Plan

£

The Parties agree that ICG will incur the mechanized rate for all LSRs, both mechanized and manual, if the percentage of mechanized LSRs to total LSRs **meets or** exceeds the threshold percentages shown below:

Year	Ratio: Mechanized/Total LSRs
1999	70%
2000	80%
2001	90%

The threshold plan will be discontinued in 2002.

BellSouth will track the total LSR volume for each CLEC for each quarter. At the end of that time period, a Percent Electronic LSR calculation will be made for that quarter based on the LSR data tracked in the LCSC. If this percentage exceeds the threshold volume, all of that CLECs' future manual LSRs will be billed at the mechanized LSR rate. To allow time for obtaining and analyzing the data and updating the billing system, this billing change will take place on the first day of the second month following the end of the quarter (e.g. May 1 for 1Q, Aug 1 for 2Q, etc.). There will be no adjustments to the amount billed for previously billed LSRs.

.

114- HE

TABLE OF CONTENTS

1.	Quality of Ordering And Provisioning
2.	Access To Opérational Support Systems
3.	Miscellaneous Ordering And Provisioning Guidelines5

· ·

Attachment 6 Page 3

ORDERING AND PROVISIONING

1. Quality of Ordering and Provisioning

All the negotiated terms and conditions set forth in this Attachment pertain to ordering and provisioning.

- 1.1 BellSouth shall provide ordering and provisioning services to ICG that are equal to the ordering and provisioning services BellSouth provides to itself or any other CLEC, where technically feasible. Detailed guidelines for ordering and provisioning are set forth in BellSouth's Local Interconnection and Facility Based Ordering Guide and Resale Ordering Guide, as appropriate, and as they are amended from time to time during this Agreement.
- 1.2 BellSouth will perform provisioning services during the following normal hours of operation:

Monday - Friday: 8:00AM - 5:00PM location time (excluding holidays) (Resale/Network Element non coordinated, coordinated orders and order coordinated - Time Specific)

Saturday: 8:00 AM - 5:00 PM location time (excluding holidays) (Resale/Network Element non-coordinated orders)

Times are either Eastern or Central time based on the location of the work being performed.

1.3 All other ICG requests for provisioning and installation services are considered outside of the normal hours of operation and may be performed subject to the application of overtime billing charges.

2. Access to Operational Support Systems

- 2.1 BellSouth shall provide ICG access to several operations support systems. Access to these support systems is available through a variety of means, including electronic interfaces. BellSouth also provides the option of placing orders manually (e.g., via facsimile) through the Local Carrier Service Center. The operations support systems available are:
- 2.2 <u>Pre-Ordering</u>. BellSouth provides electronic access to the following pre-ordering functions: service address validation, telephone number selection, service and feature availability, due date information, and upon Commission approval of confidentiality protections, to customer record information. Access is provided through the Local

Version 3Q99:10/29/99

the second

Exchange Navigation System (LENS) and the Telecommunications Access Gateway (TAG). Customer record information includes Customer Record Information includes but is not limited to, customer specific information in CRIS and RSAG. In addition, ICG shall provide to BellSouth access to customer record information including electronic access where available. Otherwise, ICG shall provide paper copies of customer record information within a reasonable period of time upon request by BellSouth. Customer Record Information is equivalent to but not limited to the type of customer specific information contained in CRIS and RSAG. The parties agree not to view, copy, or otherwise obtain access to the customer record information of any customer without that customer's permission and further agrees that ICG and BellSouth will obtain access to customer record information only in strict compliance with applicable laws, rules, or regulations of the State in which the service is provided.

- 2.3 <u>Service Ordering and Provisioning</u>. BellSouth provides electronic options for the exchange of ordering and provisioning information. BellSouth provides an Electronic Data Interchange (EDI) arrangement for resale requests and certain network elements and other services. The EDI interface can be integrated with the TAG pre-ordering interface by ICG. As an alternative to the EDI arrangement, BellSouth also provides ordering and provisioning capability through TAG that can be integrated with the TAG preordering capability by ICG. Also, as an alternative, BellSouth provides integrated pre-ordering, ordering and provisioning capability through the LENS interface.
- 2.4 <u>Service Trouble Reporting and Repair</u>. Service trouble reporting and repair allows ICG to report and monitor service troubles and obtain repair services. BellSouth shall offer ICG service trouble reporting in a non-discriminatory manner that provides ICG the equivalent ability to report and monitor service troubles that BellSouth provides to itself. BellSouth also provides ICG an estimated time to repair, an appointment time or a commitment time, as appropriate, on trouble reports. BellSouth provides two options for electronic trouble reporting. For exchange services, BellSouth offers ICG access to the Trouble Analysis Facilitation Interface (TAFI). For individually designed services, BellSouth provides electronic trouble reporting through an electronic communications gateway. If ICG requests BellSouth to repair a trouble after normal working hours, ICG will be billed the appropriate overtime charges associated with this request pursuant to BellSouth's tariffs.
- 2.5 <u>Migration of ICG to New BellSouth Software Releases for National Standard</u> <u>Machine-to-Machine Electronic Interfaces.</u> BellSouth will issue new software releases for new national standards its national standard, machine-to-machine electronic interfaces as needed to improve operations and meet standards and regulatory requirements. When a new release of new national standards is implemented, BellSouth will continue to support both the new release (N) and the prior release (N-1). When BellSouth makes the next release (N+1), BellSouth will eliminate support for the (N-1) release and support the two newest releases (N and N+1). Thus, BellSouth will always support the two most current releases. BellSouth

will issue documents to ICG with sufficient notice to allow ICG to make the necessary changes to their systems and operations to migrate to the newest release in a timely fashion.

2.6 <u>Rates</u>. All costs incurred by BellSouth to develop and implement operational interfaces shall be recovered from the carriers who utilize the services. Charge for use of Operational Support Systems shall be as set forth in Attachments 1 and 2 of this Agreement.

3. Miscellaneous Ordering and Provisioning Guidelines

- 3.1 <u>Pending Orders</u>. To ensure the most efficient use of facilities and resources, orders placed in the hold or pending status by ICG will be held for a maximum of thirty (30) days from the date the order is placed on hold. After such time, if ICG wishes to reinstate an order, ICG may be required to submit a new service order.
- 3.2 Single Point of Contact. ICG will be the single point of contact with BellSouth for ordering activity for network elements and other services used by ICG to provide services to its end users, except that BellSouth may accept an order directly from another CLEC, or BellSouth, acting with authorization of the affected end user. ICG and BellSouth shall each execute a blanket letter of authorization with respect to customer orders. The Parties shall each be entitled to adopt their own internal processes for verification of customer authorization for orders, provided, however, that such processes shall comply with applicable state and federal law including, until superseded, the FCC guidelines and orders applicable to Presubscribed Interexchange Carrier (PIC) changes including Un-PIC. Pursuant to such an order, BellSouth may disconnect any network element associated with the service to be disconnected and being used by ICG to provide service to that end user and reuse such network elements or facilities to enable such other LEC to provide service to the end user. BellSouth will notify ICG that such an order has been processed, but will not be required to notify ICG in advance of such processing.
- 3.3 <u>Use of Facilities</u>. When a customer of a CLEC elects to discontinue service and transfer service to another local exchange carrier, including BellSouth, BellSouth shall have the right to reuse the facilities provided to CLEC by BellSouth for retail or resale service, loop and/or port for that customer. In addition, BellSouth may disconnect and reuse facilities when the facility is in a denied state and BellSouth has received an order to establish new service or transfer of service from a customer or a customer's CLEC at the same address served by the denied facility.
- 3.3.1 Upon receipt of a service order, BellSouth will do the following:
- 3.3.1.1 Process disconnect and reconnect orders to provision the service which shall be due dated using current interval guidelines.

温まい

- 3.3.1.2 Reuse the serving facility for the retail, resale service, or network element at the same location.
- 3.3.1.3 Notify ICG subsequent to the disconnect order being completed.
- 3.4 <u>Contact Numbers</u>. The Parties agree to provide one another with toll-free contact numbers for the purpose of ordering, provisioning and maintenance of services.
- 3.5 <u>Subscription Functions</u>. In cases where BellSouth performs subscription functions for an inter-exchange carrier (i.e. PIC and LPIC changes via Customer Account Record Exchange (CARE)), BellSouth will provide the affected inter-exchange carriers with the Operating Company Number (OCN) of the local provider for the purpose of obtaining end user billing account and other end user information required under subscription requirements.
- 3.6 <u>Cancellation Charges</u>. If ICG cancels an order for network elements or other services, any costs incurred by BellSouth in conjunction with the provisioning of that order will be recovered in accordance with FCC No. 1 Tariff, Section 5.4.

5

Attachment 7 Page 1

Attachment 7

Billing and Billing Accuracy Certification

.) {

TABLE OF CONTENTS

1.	Payment and Billing Arrangements	3
2.	Billing Accuracy Certification	5
3.	Billing Disputes	6
4.	RAO Hosting	7
5.	Optional Daily Usage File	10
6.	Access Daily Usage File	13
7.	Enhanced Optional Daily Usage File	16
Rat	tes	Exhibit A

.

.

.) {

BILLING AND BILLING ACCURACY CERTIFICATION

1. Payment and Billing Arrangements

All negotiated rates, terms and conditions set forth in this Attachment pertain to billing and billing accuracy certifications.

- 1.1 <u>Billing</u>. BellSouth agrees to provide billing through the Carrier Access Billing System (CABS) and through the Customer Records Information System (CRIS) depending on the particular service(s) that ICG requests. BellSouth will bill and record in accordance with this Agreement those charges ICG incurs as a result of ICG purchasing from BellSouth Network Elements and Other Services as set forth in this Agreement. BellSouth will format all bills in CBOS Standard or CLUB/EDI format, depending on the type of service ordered. For those services where standards have not yet been developed, BellSouth's billing format will change as necessary when standards are finalized by the industry forum.
- 1.1.1 For any service(s) BellSouth orders from ICG, ICG shall bill BellSouth in CABS format.
- 1.1.2 If either Party requests multiple billing media or additional copies of bills, the Billing Party will provide these at a reasonable cost.
- 1.2 <u>Master Account</u>. After receiving certification as a local exchange company from the appropriate regulatory agency, ICG will provide the appropriate BellSouth account manager the necessary documentation to enable BellSouth to establish a master account for Local Interconnection, Network Elements and Other Services, and/or resold services. Such documentation shall include the Application for Master Account, proof of authority to provide telecommunications services, an Operating Company Number ("OCN") assigned by the National Exchange Carriers Association ("NECA"), Carrier Identification Code (CIC), Group Access Code (GAC), Access Customer Name and Address (ACNA) and a tax exemption certificate, if applicable.
- 1.3 <u>Payment Responsibility</u>. Payment of all charges will be the responsibility of ICG. ICG shall make payment to BellSouth for all services billed. BellSouth is not responsible for payments not received by ICG from ICG's customer. BellSouth will not become involved in billing disputes that may arise between ICG and its customer. Payments made to BellSouth as payment on account will be credited to an accounts receivable master account and not to an end user's account.
- 1.4 <u>Payment Due</u>. The payment will be due by the next bill date (i.e., same date in the following month as the bill date) and is payable in immediately available funds. Payment is considered to have been made when received by BellSouth.

If the payment due date falls on a Sunday or on a Holiday which is observed on a Monday, the payment due date shall be the first non-Holiday day following such Sunday or Holiday. If the payment due date falls on a Saturday or on a Holiday which is observed on Tuesday, Wednesday, Thursday, or Friday, the payment due date shall be the last non-Holiday day preceding such Saturday or Holiday. If payment is not received by the payment due date, a late payment penalty, as set forth in Section 1.7, below, shall apply.

- 1.5 <u>Tax Exemption</u>. Upon proof of tax exempt certification from ICG, the total amount billed to ICG will not include those taxes or fees for which the CLEC is exempt. ICG will be solely responsible for the computation, tracking, reporting and payment of all taxes and like fees associated with the services provided to the end user of ICG.
- 1.6 Late Payment. If any portion of the payment is received by either Party after the payment due date as set forth preceding, or if any portion of the payment is received by either Party in funds that are not immediately available, then a late payment penalty shall be due. The late payment penalty shall be the portion of the payment not received by the payment due date times a late factor and will be applied on a per bill basis. The late factor shall be as set forth in Section A2 of the BellSouth General Subscriber Services Tariff, Section B2 of the BellSouth Private Line Service Tariff or Section E2 of the BellSouth Intrastate Access Tariff, whichever the Party determines is appropriate. A fee for all returned checks as set forth in Section A2 of the BellSouth General Subscriber Services Tariff or in applicable state law.
- 1.7 <u>Discontinuing Service to ICG</u>. The procedures for discontinuing service to ICG are as follows:
- 1.7.1 BellSouth reserves the right to suspend or terminate service for nonpayment or in the event of prohibited, unlawful or improper use of BellSouth facilities or service or any other violation or noncompliance by ICG of the rules and regulations contained in BellSouth's tariffs.
- 1.7.2 If payment of account is not received by the bill day in the month after the original bill day, BellSouth may provide written notice to ICG that additional applications for service will be refused and that any pending orders for service will not be completed if payment is not received by the fifteenth day following the date of the notice. In addition, BellSouth may, at the same time, give thirty days notice to ICG at the billing address to discontinue the provision of existing services to ICG at any time thereafter.
- 1.7.3 In the case of such discontinuance, all billed charges, as well as applicable termination charges, shall become due.
- 1.7.4 If BellSouth does not discontinue the provision of the services involved on the date specified in the thirty days notice and ICG's noncompliance continues, nothing

contained herein shall preclude BellSouth's right to discontinue the provision of the services to ICG without further notice.

- 1.7.5 If payment is not received or satisfactory arrangements made for payment by the date given in the written notification, ICG's services will be discontinued. Upon discontinuance of service on ICG's account, service to the ICG's end users will be denied. BellSouth will reestablish service at the request of the end user or ICG for BellSouth to reestablish service upon payment of the appropriate connection fee and subject to BellSouth's normal application procedures. ICG is solely responsible for notifying the end user of the proposed service disconnection. If within fifteen days after an end user's service has been denied and no arrangements to reestablish service have been made consistent with this subsection, the end user's service will be disconnected.
- Deposit Policy. When purchasing services from BellSouth, ICG will be required to 1.8 complete the BellSouth Credit Profile and provide information regarding credit worthiness. Based on the results of the credit analysis, the Company reserves the right to secure the account with a suitable form of security deposit. Such security deposit shall take the form of cash, an Irrevocable Letter of Credit (BellSouth form), Surety Bond (BellSouth form) or in its sole discretion some other form of security. Any such security deposit shall in no way release the customer from his obligation to make complete and timely payments of his bill. Such security shall be required prior to the inauguration of service. If, in the sole opinion of the Company, circumstances so warrant and/or gross monthly billing has increased beyond the level initially used to determine the level of security, the Company reserves the right to request additional security and/or file a Uniform Commercial Code (UCC1) security interest in ICG's "accounts receivables and proceeds." Interest on a security deposit, if provided in cash, shall accrue and be paid in accordance with the terms in the appropriate BellSouth tariff.
- 1.9 <u>Rates.</u> Rates for Optional Daily Usage File (ODUF), Enhanced Optional Daily Usage File (EODUF), Access Daily Usage File (ADUF), and Centralized Message Distribution Service (CMDS) are set out in Exhibit A to this Attachment. If no rate is identified in the contract, the rate for the specific service or function will be as set forth in applicable BellSouth tariff or as negotiated by the Parties upon request by either Party.

2. Billing Accuracy Certification

2.1 Upon request, BellSouth and ICG will agree upon a billing quality assurance program for all billing elements covered in this Agreement that will eliminate the need for post-billing reconciliation. Appropriate terms for access to any BellSouth documents, systems, records, and procedures for the recording and billing of charges will be part of that program.

- 2.2 As part of the billing quality assurance program, BellSouth and ICG will develop standards, measurements, and performance requirements for a local billing measurements process. On a regular basis BellSouth will provide ICG with mutually agreed upon performance measurement data that substantiates the accuracy, reliability, and integrity of the billing process for local billing. In return, ICG will pay all bills received from BellSouth in full by the payment due date.
- 2.3 Local billing discrepancies will be addressed in an orderly manner via a mutually agreed upon billing exemption process.
- 2.3.1 Each Party agrees to notify the other Party upon identifying a billing discrepancy. The Parties shall endeavor to resolve any billing discrepancy within sixty (60) calendar days of the notification date. A mutually agreed upon escalation process will be established for resolving local billing discrepancies as part of the billing quality assurance program.
- 2.3.2 Closure of a specific billing period will occur by joint agreement of the Parties whereby the Parties agree that such billing period is closed to any further analysis and financial transactions except those resulting from regulatory mandates. Closure will take place within a mutually agreed upon time interval from the Bill Date. The month being closed represents those charges that were billed or should have been billed by the designated Bill Date.

3. Billing Disputes

- 3.1 Where the Parties have not agreed upon a billing quality assurance program, billing disputes shall be handled pursuant to the terms of this section.
- 3.1.1 Each Party agrees to notify the other Party in writing upon the discovery of a billing dispute. In the event of a billing dispute, the Parties will endeavor to resolve the dispute within sixty (60) calendar days of the notification date.
- 3.2 If a Party disputes a charge and does not pay such charge by the payment due date, or if a payment or any portion of a payment is received by either Party after the payment due date, or if a payment or any portion of a payment is received in funds which are not immediately available to the other Party, then a late payment penalty shall be assessed. For bills rendered by either Party for payment, the late payment charge for both Parties shall be calculated based on the portion of the payment not received by the payment due date times the late factor as set forth in the following BellSouth tariffs: for services purchased from the General Subscribers Services Tariff for purposes of resale and for ports and non-designed loops, Section A2 of the General Subscriber Services Tariff; for services purchased from the Private Line Tariff for

purposes of resale, Section B2 of the Private Line Service Tariff; and for network elements and other services and local interconnection charges, Section E2 of the Access Service Tariff. In no event, however, shall interest be assessed by either Party on any previously assessed late payment charges. The Parties shall assess interest on previously assessed late payment charges only in a state where it has the authority pursuant to its tariffs.

4. RAO Hosting

- 4.1 RAO Hosting, Calling Card and Third Number Settlement System (CATS) and Non-Intercompany Settlement System (NICS) services provided to ICG by BellSouth will be in accordance with the methods and practices regularly adopted and applied by BellSouth to its own operations during the term of this Agreement, including such revisions as may be made from time to time by BellSouth.
- 4.2 ICG shall furnish all relevant information required by BellSouth for the provision of RAO Hosting, CATS and NICS.
- 4.3 Compensation amounts, if applicable, will be billed by BellSouth to ICG on a monthly basis in arrears. Amounts due from one Party to the other (excluding adjustments) are payable within thirty (30) days of receipt of the billing statement.
- 4.4 ICG must have its own unique hosted RAO code. Requests for establishment of RAO status where BellSouth is the selected Centralized Message Distribution System (CMDS) interfacing host, require written notification from ICG to the BellSouth RAO Hosting coordinator at least eight (8) weeks prior to the proposed effective date. The proposed effective date will be mutually agreed upon between the Parties with consideration given to time necessary for the completion of required Telcordia (formerly BellCore) functions. BellSouth will request the assignment of an RAO code from its connecting contractor, currently Telcordia (formerly BellCore), on behalf of ICG and will coordinate all associated conversion activities.
- 4.5 BellSouth will receive messages from ICG that are to be processed by BellSouth, another LEC or CLEC in the BellSouth region or a LEC outside the BellSouth region.
- 4.6 BellSouth will perform invoice sequence checking, standard EMI format editing, and balancing of message data with the EMI trailer record counts on all data received from ICG.
- 4.7 All data received from ICG that is to be processed or billed by another LEC or CLEC within the BellSouth region will be distributed to that LEC or CLEC in accordance with the Agreement(s) which may be in effect between BellSouth and the involved LEC or CLEC.

- 4.8 All data received from ICG that is to be placed on the CMDS network for distribution outside the BellSouth region will be handled in accordance with the agreement(s) which may be in effect between BellSouth and its connecting contractor (currently Telcordia (formerly BellCore)).
- 4.9 BellSouth will receive messages from the CMDS network that are destined to be processed by ICG and will forward them to ICG on a daily basis.
- 4.10 Transmission of message data between BellSouth and ICG will be via CONNECT: Direct.
- 4.11 All messages and related data exchanged between BellSouth and ICG will be formatted in accordance with accepted industry standards for EMI formatted records and packed between appropriate EMI header and trailer records, also in accordance with accepted industry standards.
- 4.12 ICG will ensure that the recorded message detail necessary to recreate files provided to BellSouth will be maintained for back-up purposes for a period of three (3) calendar months beyond the related message dates.
- 4.13 Should it become necessary for ICG to send data to BellSouth more than sixty (60) days past the message date(s), ICG will notify BellSouth in advance of the transmission of the data. If there will be impacts outside the BellSouth region, BellSouth will work with its connecting contractor and ICG to notify all affected Parties.
- 4.14 In the event that data to be exchanged between the two Parties should become lost or destroyed, both Parties will work together to determine the source of the problem. Once the cause of the problem has been jointly determined and the responsible Party (BellSouth or ICG) identified and agreed to, the company responsible for creating the data (BellSouth or ICG) will make every effort to have the affected data restored and retransmitted. If the data cannot be retrieved, the responsible Party will be liable to the other Party for any resulting lost revenue. Lost revenue may be a combination of revenues that could not be billed to the end users and associated access revenues. Both Parties will work together to estimate the revenue amount based upon historical data through a method mutually agreed upon. The resulting estimated revenue loss will be paid by the responsible Party to the other Party within three (3) calendar months of the date of problem resolution, or as mutually agreed upon by the Parties.
- 4.15 Should an error be detected by the EMI format edits performed by BellSouth on data received from ICG, the entire pack containing the affected data will not be processed by BellSouth. BellSouth will notify ICG of the error condition. ICG will correct the error(s) and will resend the entire pack to BellSouth for processing. In the event that an out-of-sequence condition occurs on subsequent packs, ICG will resend these

packs to BellSouth after the pack containing the error has been successfully reprocessed by BellSouth.

- 4.16 In association with message distribution service, BellSouth will provide ICG with associated intercompany settlements reports (CATS and NICS) as appropriate.
- 4.17 In no case shall either Party be liable to the other for any direct or consequential damages incurred as a result of the obligations set out in this Agreement.
- 4.18 RAO Compensation
- 4.18.1 Rates for message distribution service provided by BellSouth for ICG are as set forth in Exhibit A to this Attachment.
- 4.18.2 Rates for data transmission associated with message distribution service are as set forth in Exhibit A to this Attachment.
- 4.18.3 Data circuits (private line or dial-up) will be required between BellSouth and ICG for the purpose of data transmission. Where a dedicated line is required, ICG will be responsible for ordering the circuit, overseeing its installation and coordinating the installation with BellSouth. ICG will also be responsible for any charges associated with this line. Equipment required on the BellSouth end to attach the line to the mainframe computer and to transmit successfully ongoing will be negotiated on a case by case basis. Where a dial-up facility is required, dial circuits will be installed in the BellSouth data center by BellSouth and the associated charges assessed to ICG. Additionally, all message toll charges associated with the use of the dial circuit by ICG will be the responsibility of ICG. Associated equipment on the BellSouth end, including a modem, will be negotiated on a case by case basis between the Parties.
- 4.18.4 All equipment, including moderns and software, that is required on the ICG end for the purpose of data transmission will be the responsibility of ICG.
- 4.19 Intercompany Settlements Messages
- 4.19.1 This Section addresses the settlement of revenues associated with traffic originated from or billed by ICG as a facilities based provider of local exchange telecommunications services outside the BellSouth region. Only traffic that originates in one Bell operating territory and bills in another Bell operating territory is included. Traffic that originates and bills within the same Bell operating territory will be settled on a local basis between ICG and the involved company(ies), unless that company is participating in NICS.
- 4.19.2 Both traffic that originates outside the BellSouth region by ICG and is billed within the BellSouth region, and traffic that originates within the BellSouth region and is billed outside the BellSouth region by ICG, is covered by this Agreement (CATS).

Also covered is traffic that either is originated by or billed by ICG, involves a company other than ICG, qualifies for inclusion in the CATS settlement, and is not originated or billed within the BellSouth region (NICS).

- 4.19.3 Once ICG is operating within the BellSouth territory, revenues associated with calls originated and billed within the BellSouth region will be settled via Telcordia (formerly BellCore)'s, its successor or assign, NICS system.
- 4.19.4 BellSouth will receive the monthly NICS reports from Telcordia (formerly BellCore), its successor or assign, on behalf of ICG. BellSouth will distribute copies of these reports to ICG on a monthly basis.
- 4.19.5 BellSouth will receive the monthly Calling Card and Third Number Settlement System (CATS) reports from Telcordia (formerly BellCore), its successor or assign, on behalf of ICG. BellSouth will distribute copies of these reports to ICG on a monthly basis.
- 4.19.6 BellSouth will collect the revenue earned by ICG from the Bell operating company in whose territory the messages are billed (CATS), less a per message billing and collection fee of five cents (\$0.05), on behalf of ICG. BellSouth will remit the revenue billed by ICG to the Bell operating company in whose territory the messages originated, less a per message billing and collection fee of five cents (\$0.05), on behalf on ICG. These two amounts will be netted together by BellSouth and the resulting charge or credit issued to ICG via a monthly Carrier Access Billing System (CABS) miscellaneous bill.
- 4.19.7 BellSouth will collect the revenue earned by ICG within the BellSouth territory from another CLEC also within the BellSouth territory (NICS) where the messages are billed, less a per message billing and collection fee of five cents (\$0.05), on behalf of ICG. BellSouth will remit the revenue billed by ICG within the BellSouth region to the CLEC also within the BellSouth region, where the messages originated, less a per message billing and collection fee of five cents (\$0.05). These two amounts will be netted together by BellSouth and the resulting charge or credit issued to ICG via a monthly Carrier Access Billing System (CABS) miscellaneous bill.

BellSouth and ICG agree that monthly netted amounts of less than fifty dollars (\$50.00) will not be settled.

5. Optional Daily Usage File

5.1 Upon written request from ICG, BellSouth will provide the Optional Daily Usage File (ODUF) service to ICG pursuant to the terms and conditions set forth in this section.

- 5.2 The ICG shall furnish all relevant information required by BellSouth for the provision of the Optional Daily Usage File.
- 5.3 The Optional Daily Usage Feed will contain billable messages that were carried over the BellSouth Network and processed in the BellSouth Billing System, but billed to an ICG customer.

Charges for delivery of the Optional Daily Usage File will appear on the ICGs' monthly bills. The charges are as set forth in Exhibit A to this Attachment.

- 5.4 The Optional Daily Usage Feed will contain both rated and unrated messages. All messages will be in the standard Alliance for Telecommunications Industry Solutions (ATIS) EMI record format.
- 5.5 Messages that error in the billing system of the ICG will be the responsibility of the ICG. If, however, the ICG should encounter significant volumes of errored messages that prevent processing by the ICG within its systems, BellSouth will work with the ICG to determine the source of the errors and the appropriate resolution.
- 5.6 The following specifications shall apply to the Optional Daily Usage Feed.
- 5.6.1 Usage To Be Transmitted
- 5.6.1.1 The following messages recorded by BellSouth will be transmitted to the ICG:
 - Message recording for per use/per activation type services (examples: Three Way Calling, Verify, Interrupt, Call Return, ETC.)
 - Measured billable Local
 - Directory Assistance messages
 - IntraLATA Toll
 - WATS & 800 Service
 - N11
 - Information Service Provider Messages
 - Operator Services Messages
 - Operator Services Message Attempted Calls (Network Element only)
 - Credit/Cancel Records
 - Usage for Voice Mail Message Service
- 5.6.1.2 Rated Incollects (originated in BellSouth and from other companies) can also be on Optional Daily Usage File. Rated Incollects will be intermingled with BellSouth recorded rated and unrated usage. Rated Incollects will not be packed separately.
- 5.6.1.3 BellSouth will perform duplicate record checks on records processed to Optional Daily Usage File. Any duplicate messages detected will be deleted and not sent to ICG.

5.6.1.4 In the event that ICG detects a duplicate on Optional Daily Usage File they receive from BellSouth, ICG will drop the duplicate message (ICG will not return the duplicate to BellSouth).

5.6.2 Physical File Characteristics

- 5.6.2.1 The Optional Daily Usage File will be distributed to ICG via an agreed medium with CONNECT: Direct being the preferred transport method. The Daily Usage Feed will be a variable block format (2476) with an LRECL of 2472. The data on the Daily Usage Feed will be in a non-compacted EMI format (175 byte format plus modules). It will be created on a daily basis (Monday through Friday except holidays). Details such as data set name and delivery schedule will be addressed during negotiations of the distribution medium. There will be a maximum of one data set per workday per OCN.
- 5.6.2.2 Data circuits (private line or dial-up) may be required between BellSouth and ICG for the purpose of data transmission. Where a dedicated line is required, ICG will be responsible for ordering the circuit, overseeing its installation and coordinating the installation with BellSouth. ICG will also be responsible for any charges associated with this line. Equipment required on the BellSouth end to attach the line to the mainframe computer and to transmit successfully ongoing will be negotiated on a case by case basis. Where a dial-up facility is required, dial circuits will be installed in the BellSouth data center by BellSouth and the associated charges assessed to ICG. Additionally, all message toll charges associated with the use of the dial circuit by ICG will be the responsibility of ICG. Associated equipment on the BellSouth end, including a modem, will be negotiated on a case by case basis between the Parties. All equipment, including modems and software, that is required on ICG end for the purpose of data transmission will be the responsibility of ICG.

5.6.3 Packing Specifications

- 5.6.3.1 A pack will contain a minimum of one message record or a maximum of 99,999 message records plus a pack header record and a pack trailer record. One transmission can contain a maximum of 99 packs and a minimum of one pack.
- 5.6.3.2 The OCN, From RAO, and Invoice Number will control the invoice sequencing. The From RAO will be used to identify to ICG which BellSouth RAO that is sending the message. BellSouth and ICG will use the invoice sequencing to control data exchange. BellSouth will be notified of sequence failures identified by ICG and resend the data as appropriate.

The data will be packed using ATIS EMI records.

5.6.4 Pack Rejection

5.6.4.1 ICG will notify BellSouth within one business day of rejected packs (via the mutually agreed medium). Packs could be rejected because of pack sequencing discrepancies or a critical edit failure on the Pack Header or Pack Trailer records (i.e. out-of-balance condition on grand totals, invalid data populated). Standard ATIS EMI Error Codes will be used. ICG will not be required to return the actual rejected data to BellSouth. Rejected packs will be corrected and retransmitted to ICG by BellSouth.

5.6.5 <u>Control Data</u>

ICG will send one confirmation record per pack that is received from BellSouth. This confirmation record will indicate ICG received the pack and the acceptance or rejection of the pack. Pack Status Code(s) will be populated using standard ATIS EMI error codes for packs that were rejected by ICG for reasons stated in the above section.

- 5.6.6 <u>Testing</u>
- 5.6.6.1 Upon request from ICG, BellSouth shall send test files to ICG for the Optional Daily Usage File. The Parties agree to review and discuss the file's content and/or format. For testing of usage results, BellSouth shall request that ICG set up a production (LIVE) file. The live test may consist of ICG's employees making test calls for the types of services ICG requests on the Optional Daily Usage File. These test calls are logged by ICG, and the logs are provided to BellSouth. These logs will be used to verify the files. Testing will be completed within 30 calendar days from the date on which the initial test file was sent.

6. Access Daily Usage File

- 6.1. Upon written request from ICG, BellSouth will provide the Access Daily Usage File (ADUF) service to ICG pursuant to the terms and conditions set forth in this section.
- 6.2 The ICG shall furnish all relevant information required by BellSouth for the provision of the Access Daily Usage File.
- 6.3 The Access Daily Usage Feed will contain access messages associated with a port that ICG has purchased from BellSouth
- 6.4 Charges for delivery of the Access Daily Usage File will appear on ICG's monthly bills. The charges are as set forth in Exhibit A to this Attachment. All messages will

be in the standard Alliance for Telecommunications Industry Solutions (ATIS) EMI record format.

- 6.5 Messages that error in the billing system of the ICG will be the responsibility of the ICG. If, however, the ICG should encounter significant volumes of errored messages that prevent processing by the ICG within its systems, BellSouth will work with the ICG to determine the source of the errors and the appropriate resolution.
- 6.6 Usage To Be Transmitted
- 6.6.1 The following messages recorded by BellSouth will be transmitted to ICG:

Interstate and intrastate access records associated with a port. Undetermined jurisdiction access records associated with a port.

6.6.2 When ICG purchases Network Element ports from BellSouth and calls are made using these ports, BellSouth will handle the calls as follows:

Originating from Network Element and carried by Interexchange Carrier:

BellSouth will bill network element to CLEC and send access record to ICG via ADUF

Originating from network element and carried by BellSouth (ICG is BellSouth's toll customer):

BellSouth will bill resale toll rates to ICG and send toll record for the end user toll billing purposes via ODUF. Access record will be sent to ICG via ADUF.

Terminating on network element and carried by Interexchange Carrier:

BellSouth will bill network element to ICG and send access record to ICG.

Terminating on network element and carried by BellSouth:

BellSouth will bill network element to ICG and send access record to ICG.

- 6.6.3 BellSouth will perform duplicate record checks on records processed to the Access Daily Usage File. Any duplicate messages detected will be dropped and not sent to ICG.
- 6.6.4 In the event that ICG detects a duplicate on the Access Daily Usage File they receive from BellSouth, ICG will drop the duplicate message (ICG will not return the duplicate to BellSouth.)

6.6.5 Physical File Characteristics

- 6.6.5.1 The Access Daily Usage File will be distributed to ICG via an agreed medium with CONNECT: Direct being the preferred transport method. The Daily Usage Feed will be a fixed block format (2476) with an LRECL of 2472. The data on the Daily Usage Feed will be in a non-compacted EMI format (210 byte format plus modules). It will be created on a daily basis (Monday through Friday except holidays). Details such as data set name and delivery schedule will be addressed during negotiations of the distribution medium. There will be a maximum of one data set per workday per OCN.
- 6.6.5.2 Data circuits (private line or dial-up) may be required between BellSouth and ICG for the purpose of data transmission. Where a dedicated line is required, ICG will be responsible for ordering the circuit, overseeing its installation and coordinating the installation with BellSouth. ICG will also be responsible for any charges associated with this line. Equipment required on the BellSouth end to attach the line to the mainframe computer and to transmit successfully ongoing will be negotiated on a case by case basis. Where a dial-up facility is required, dial circuits will be installed in the BellSouth data center by BellSouth and the associated charges assessed to ICG. Additionally, all message toll charges associated with the use of the dial circuit by ICG will be the responsibility of ICG. Associated equipment on the BellSouth end, including a modem, will be negotiated on a case by case basis between the Parties. All equipment, including modems and software, that is required on ICG end for the purpose of data transmission will be the responsibility of ICG.

6.6.6 Packing Specifications

- 6.6.6.1 A pack will contain a minimum of one message record or a maximum of 99,999 message records plus a pack header record and a pack trailer record. One transmission can contain a maximum of 99 packs and a minimum of one pack.
- 6.6.6.2 The OCN, From RAO, and Invoice Number will control the invoice sequencing. The From RAO will be used to identify to ICG which BellSouth RAO that is sending the message. BellSouth and ICG will use the invoice sequencing to control data exchange. BellSouth will be notified of sequence failures identified by ICG and resend the data as appropriate.

The data will be packed using ATIS EMI records.

6.6.7 Pack Rejection

6.6.7.1 ICG will notify BellSouth within one business day of rejected packs (via the mutually agreed medium). Packs could be rejected because of pack sequencing discrepancies or a critical edit failure on the Pack Header or Pack Trailer records (i.e. out-of-balance condition on grand totals, invalid data populated). Standard ATIS EMI Error Codes

will be used. ICG will not be required to return the actual rejected data to BellSouth. Rejected packs will be corrected and retransmitted to ICG by BellSouth.

6.6.8 <u>Control Data</u>

ICG will send one confirmation record per pack that is received from BellSouth. This confirmation record will indicate ICG received the pack and the acceptance or rejection of the pack. Pack Status Code(s) will be populated using standard ATIS EMI error codes for packs that were rejected by ICG for reasons stated in the above section.

- 6.6.9 <u>Testing</u>
- 6.6.9.1 Upon request from ICG, BellSouth shall send test files to ICG for the Access Daily Usage File. Testing shall consist of actual calls made from live accounts. A call log shall be supplied along with test request information. The Parties agree to review and discuss the file's content and/or format.

7. Enhanced Optional Daily Usage File

- 7.1 Upon written request from ICG, BellSouth will provide the Enhanced Optional Daily Usage File (EODUF) service to ICG pursuant to the terms and conditions set forth in this section. EODUF will only be sent to existing ODUF subscribers who request the EODUF option.
- 7.2 The ICG shall furnish all relevant information required by BellSouth for the provision of the Enhanced Optional Daily Usage File.
- 7.3 The Enhanced Optional Daily Usage File (EODUF) will provide usage data for local calls originating from resold Flat Rate Business and Residential Lines.

Charges for delivery of the Enhanced Optional Daily Usage File will appear on ICG's monthly bills. The charges are as set forth in Exhibit A to this Attachment.

- 7.4 All messages will be in the standard Alliance for Telecommunications Industry Solutions (ATIS) EMI record format.
- 7.5 Messages that error in the billing system of the ICG will be the responsibility of the ICG. If, however, the ICG should encounter significant volumes of errored messages that prevent processing by the ICG within its systems, BellSouth will work with the ICG to determine the source of the errors and the appropriate resolution.
- 7.6 The following specifications shall apply to the Optional Daily Usage Feed.

7.6.1 Usage To Be Transmitted

7.6.1.1 The following messages recorded by BellSouth will be transmitted to ICG:

Customer usage data for flat rated local call originating from CLEC end user lines (1FB or 1FR). The EODUF record for flat rate messages will include:

Date of Call From Number To Number Connect Time Conversation Time Method of Recording From RAO Rate Class Message Type Billing Indicators Bill to Number

- 7.6.1.2 BellSouth will perform duplicate record checks on EODUF records processed to Optional Daily Usage File. Any duplicate messages detected will be deleted and not sent to ICG.
- 7.6.1.3 In the event that ICG detects a duplicate on Enhanced Optional Daily Usage File they receive from BellSouth, ICG will drop the duplicate message (ICG will not return the duplicate to BellSouth).

7.6.2 <u>Physical File Characteristics</u>

- 7.6.2.1 The Enhanced Optional Daily Usage Feed will be distributed to ICG over their existing Optional Daily Usage File (ODUF) feed. The EODUF messages will be intermingled among ICG's Optional Daily Usage File (ODUF) messages. The EODUF will be a variable block format (2476) with an LRECL of 2472. The data on the EODUF will be in a non-compacted EMI format (175 byte format plus modules). It will be created on a daily basis (Monday through Friday except holidays).
- 7.6.2.2 Data circuits (private line or dial-up) may be required between BellSouth and ICG for the purpose of data transmission. Where a dedicated line is required, ICG will be responsible for ordering the circuit, overseeing its installation and coordinating the installation with BellSouth. ICG will also be responsible for any charges associated with this line. Equipment required on the BellSouth end to attach the line to the mainframe computer and to transmit successfully ongoing will be negotiated on a case by case basis. Where a dial-up facility is required, dial circuits will be installed in the BellSouth data center by BellSouth and the associated charges assessed to ICG.

Additionally, all message toll charges associated with the use of the dial circuit by ICG will be the responsibility of ICG. Associated equipment on the BellSouth end, including a modem, will be negotiated on a case by case basis between the Parties. All equipment, including moderns and software, that is required on ICG end for the purpose of data transmission will be the responsibility of ICG.

7.6.3 Packing Specifications

- 7.6.3.1 A pack will contain a minimum of one message record or a maximum of 99,999 message records plus a pack header record and a pack trailer record. One transmission can contain a maximum of 99 packs and a minimum of one pack.
- 7.6.3.2 The Operating Company Number (OCN), From Revenue Accounting Office (RAO), and Invoice Number will control the invoice sequencing. The From RAO will be used to identify to ICG which BellSouth RAO that is sending the message. BellSouth and ICG will use the invoice sequencing to control data exchange. BellSouth will be notified of sequence failures identified by ICG and resend the data as appropriate.

The data will be packed using ATIS EMI records.

ş

Attachment 7 Exhibit A Rates - Page 1

1

BELLSOUTH/ICG RATES ODUF/EDOUF/ADUF/CMDS

Rates		
DESCRIPTION	USOC	FL
COLUMN STREET, DESCRIPTION OF THE STREET, DESCRIPTION OF	1 0 1 1 A	
ODUF: Recording, per message	N/A	\$0.008
ODUF: Message Processing, per message	N/A	\$0.004
EODUF: Message Processing, per message	N/A	\$0.004
ADUF: Message Processing, per message	N/A	\$0.004
CMDS: Message Processing, per message	N/A	\$0.004
ODUF: Message Processing, per magnetic tape provisioned	N/A	\$54.95
EODUF: Message Processing, per magnetic tape provisioned	N/A	\$47.30
EUDUP: Message Processing, per magnetic tabe provisioned	N/A	\$54.95
ADUF: Message Processing, per magnetic tape provisioned	N/A	\$0.001
ODUF: Data Transmission (CONNECT:DIRECT), per message	N/A	\$0.0000364
EODUF: Data Transmission (CONNECT:DIRECT), per message	N/A	\$0.001
ADUF: Data Transmission (CONNECT:DIRECT), per message	N/A	\$0,001
CMDS: Data Transmission (CONNECT:DIRECT), per message		

NOTES:

.

.

If no rate is identified in the contract, the rate for the specific service or function will be as set forth in applicable BellSouth tanff or as negotiated by the Parties upon request of either Party.

Attachment 8 Page 1

Attachment 8

Rights-of-Way, Conduits and Pole Attachments

÷

· ···· ·· ··· ·

ر ډ -

Rights-of-Way, Conduits and Pole Attachments

BellSouth will provide nondiscriminatory access to any pole, duct, conduit, or right-of-way owned or controlled by BellSouth pursuant to 47 USC § 224, as amended by the Act, and pursuant to terms and conditions of a license agreement subsequently negotiated with BellSouth's Competitive Structure Provisioning Center.

ر :

Attachment 9 Page 1

Attachment 9

Performance Measurements

.

;

-

TABLE OF CONTENTS

Introduction	3
OMITTED	
PRE-ORDERING - OSS	
ORDERING	7
PROVISIONING	
MAINTENANCE & REPAIR	
BILLING	
OPERATOR SERVICES AND DIRECTORY ASSISTANCE	
E911	56
TRUNK GROUP PERFORMANCE	59
COLLOCATION	
APPENDIX A: REPORTING SCOPE*	
APPENDIX B: GLOSSARY OF ACRONYMS AND TERMS	66
APPENDIX C: BELLSOUTH'S AUDIT POLICY	

.

.....

,* ;

Attachment 9 Page 3

INTRODUCTION

OPEN PENDING ARBITRATION ISSUES 5 AND 19-26

.....

OMITTED

`

,* +

PRE-ORDERING - OSS

Report/Measurement :	
Average OSS Response Time and Response Intervi	
Definition:	
Average response time and response intervals are t	he average times and number of requests responded to within ed with appointment scheduling, service & feature availability, rs (TNs), and Customer Service Records (CSRs).
None	
Business Rules:	
summing the response times for all requests submit total number of legacy requests for that day X 100. TAG for CLECs and RNS for BST) submits a requ	order information from a given legacy system is determined by ted to the legacy during the reporting period and dividing by the The response interval starts when the client application (LENS or lest to the legacy system and ends when the appropriate response is gacy accesses during the reporting period, which take less than 2.3 econds are also captured.
Level of Disaggregation:	····
RSAG – Address (Regional Street Address Guide- customer addresses RSAG – TN (Regional Street Address Guide- Tele and telephone numbers working at a given address. ATLAS (Application for Telephone Number Load telephone numbers that are available for assignmen and reserve telephone numbers. COFFI (Central Office Feature File Interface) - sto DSAP (DOE Support Application) – provides due HAL (Hands-Off Assignment Logic) – a system us System (BOCRIS). It allows BST servers, includin P/SIMS (Product/Services Inventory Management service availability. OASIS (Obtain Available Services Information System	Administration and Selection) - acts as a warehouse for storing at by the system. It enables CLECs and BST service reps to select res information about product and service offerings and availability. date information. and to access the Business Office Customer Record Information
Calculation:	
the Reporting Period) X 100 Report Structure: Not CLEC Specific Not product/service specific	ime of Request to Legacy)] / (Number of Legacy Requests During
Regional Level:	
Data Retained Relating to CLEC Experience:	Data Retained Relating to BST Performance:
Report Month Legacy Contract (per reporting dimension) Response Interval Regional Scope	Report Month Legacy Contract (per reporting dimension) Response Interval Regional Scope
Retail Analog/Benchmark	
CLEC Average Response Intervals is compara	hie to RST Average Response Interval

ι

•

System	Contract	Data	< 2.3 sec	> 6 sec	Avg. Sec	# of Calls
RSAG	RSAG-TEN	Address	x	x	x	x
RSAG	RSAG-ADDR	Address	x	x	x	x
ATLAS	ATLAS-TN	TN	x	x	x	x
DSAP	DSAPDDI	Schedule	x	x	x	x
CRIS	CRSACCTS	CSR	x	x	x	X
OASIS	OASISBSN	Feature/Service	x	x	x	x
OASIS	OASISCAR	Feature/Service	x	x	x	x
ÖASIS	OASISLPC	Feature/Service	x	x	x	x
OASIS	OASISMTN	Feature/Service	x	x	x	x
OASIS	OASISBIG	Feature/Service	x	x	x	x
		1				

LEGACY SYSTEM ACCESS TIMES FOR RNS

LEGACY SYSTEM ACCESS TIMES FOR LENS

System	Contract	Data	< 2.3 sec	> 6 sec	Avg. Sec	# of Calls
RSAG	RSAG-TN	Address	x	x	x	x
RSAG	RSAG-ADDR	Address	x	x	x	x
ATLAS	ATLAS-TN	TN	x	x	x	x
DSAP	DSAPDDI	Schedule	x	x	x	x
HAL	HAL/CRIS	CSR	x	x	x	x
COFFI	COFFI/USOC	Feature/Service	x	x	x	x
P/SIMS	PSIMS/ORB	Feature/Service	x	x	x	x

LEGACY SYSTEM ACCESS TIMES FOR TAG

System	Contract	Data	< 2.3 sec	> 6 sec	Avg. Sec	# of Calls
RSAG	RSAG-TN	Address	x	x	x	x
RSAG	RSAG-ADDR	Address	x	x	x	x
ATLAS	ATLASTN	TN	x	x	x	x
DSAP	DSAPDDI	Schedule	x	x	x	x
HAL	HAL/CRIS	CSR	x	x	x	x
CRIS	CRSEINIT	CSR	x	x	x	x
CRIS	CRSECSR	CSR	x	x	x	x

.

2

PRE-ORDERING - OSS

Report/Measurement:	
OSS Interface Availability	
Definition:	na na tanan ang tang tang tang tang tang
Percent of time OSS interface is functionally availa percentages for CLEC interface systems and for all	ble compared to scheduled availability. Availability
Exclusions:	Legacy systems accessed by them are captured
None	
Business Rules:	
	ages for the BST systems, which are used by CLECs during s allow conclusions as to whether an equal opportunity exists perience.
Level of Disaggregation:	· · · · · · · · · · · · · · · · · · ·
Regional Level	
Calculation:	
(Functional Availability) / (Scheduled Availability)) X 100
Report Structure:	
Not CLEC Specific	
Not product/service specific	
Regional Level	
Data Retained Relating to CLEC Experience	Data Retained Relating to BST Experience
Report Month	Report Month
Legacy contract type (per reporting dimension)	Legacy contract type (per reporting dimension)
Regional Scope	Regional Scope
Retail Analog/Benchmark:	
CLEC OSS Interface Availability is comparabl	le to BST OSS Interface Availability

OSS Interface Availability

OSS Interface	% Availability
LENS	X
LEO Mainframe	x
LEO UNIX	x
LESOG	x
EDI	X
HAL	x
BOCRIS	x
ATLAS/COFFI	X
RSAG/DSAP	x
SOCS	x
TAG	x

.

•

ORDERING

Report/Measurement:
Percent Flow Through Service Requests (Summary)
Definition:
The percentage of Local Service Requests (LSR) submitted electronically via the CLEC mechanized ordering
process that flow through to SOCS without manual intervention
Exclusions:
Fatal Rejects
Auto Clarification
Manual Fallout
CLEC System Fallout
Supplements (subsequent versions) to cancel LSRs that are not LESOG eligible (Under development)
Business Rules:
The CLEC mechanized ordering process includes all LSRs, including supplements (subsequent versions) which submitted through one of the three gateway interfaces (TAG, EDI, and LENS), and flow through to SOCS withor manual intervention. These LSRs can be divided into two classes of service; Business and Residence, and three types of service; Resale and Unbundled Network Elements (UNE), and specials. The CLEC mechanized ordering process does not include LSRs, which are, submitted manually (e.g., fax, and courier), or are not designed to flow through, i.e., Manual Fallout.
Definitions:
Fatal Rejects: Errors that prevent an LSR, submitted by the CLEC, from being processed further. When an LSR
submitted by a CLEC, LEO will perform edit checks to ensure the data received is correctly formatted and
complete. For example, if the PON field contains an invalid character, LEO will reject the LSR and the CLEC w
receive a Fatal Reject.
Auto-Clarification: errors that occur due to invalid data within the LSR. LESOG will perform data validity check
to ensure the data within the LSR is correct and valid. For example, if the address on the LSR is not valid accord
to RSAG, the CLEC will receive an Auto-Clarification.
Manual Fallout: errors that occur by design. Certain LSRs are designed to fallout of the Mechanized Order Proce
due to their complexity. These LSRs are manually processed by the LCSC. When a CLEC submits an LSR, LES
will determine if the LSR should be forwarded to LCSC for manual handling. Following are the categories for Manual Fallout.
Complex services*
Expedites (requested by the CLEC)
Special pricing plans
Denials-restore and conversion, or disconnect and conversion orders
Partial migrations
Class of service invalid in certain states with some types of service
New telephone number not yet posted to BOCRIS
Low volume such as activity type "T" (move)
Pending order review required
More than 25 business lines
Restore or suspend for UNE combos
Transfer of calls option for the CLEC's end users
CSR inaccuracies such as invalid or missing CSR data in CRIS
* Attached is a list of services, including complex services, and whether LSRs issued for the services are eligible flow through.
The 10 sector Full at Former that are included in the the LOCO as determined in the the

<u>Total System Fallout</u>: Errors that require manual review by the LCSC to determine if the error is caused by the CLEC, or is due to system functionality. If it is determined the error is caused by the CLEC, the LSR will be sent back to the CLEC as clarification. If it is determined the error is BST caused, the LCSC representative will correct the error.

ORDERING - (Percent Flow Through Service Requests (Summary) - Continued)

Ca	lcu	la	tio	n:

Percent Flow Through Service Requests = Σ [(Total number of valid service requests that flow-through to SOCS)]/(Total number of valid service requests delivered to SOCS) X 100

Description:

Percent Flow Through = (The total number of LSRs that flow through LESOG to the SOCS) / (the number of LSRs passed from LEO to LESOG) – Σ [(the number of LSRs that fall out for manual processing) + (the number of LSRs that are returned to the CLEC for clarification) + (the number of LSRs that contain errors made by CLECs)] X 100.

CLEC Aggregate	
Region	
Level of Disaggregation:	
Geography	
> Region	
 Product (Under Development) 	
Residence	
Business	
> UNE	
Special	
DATA RETAINED RELATING TO CLEC	DATA RETAINED RELATING TO BST
EXPERIENCE	EXPERIENCE
Report month	Report month
 Total number of LSRs received, by interface, 	 Total number of errors by type:
by CLEC:	BST system error
≻ TAG	
≻ ÉDI	
> LENS	
 Total number of errors by type, by CLEC: 	
Fatal rejects	
Total fallout for manual processing	
Auto clarification	
CLEC caused system fallout	
 Total number of errors by error code 	
· · · · · · · · · · · · · · · · · · ·	
Retail Analog/Benchmark:	
CLEC Flow Through/benchmark comparison (Un	der Development)

ORDERING

	Measurement:
	t Flow Through Service Requests (Detail)
Definitio	
	iled list by CLEC of the percentage of Local Service Requests (LSR) submitted electronically via the CLEC
mecha	nized ordering process that flow through to SOCS without manual or human intervention.
Exclusio	ns:
• Fa	tal Rejects
	to Clarification
• M	anual Fallout
	EC System Fallout
	upplements (subsequent versions) to cancel LSRs that are not LESOG eligible (Under development)
Business	
	LEC mechanized ordering process includes all LSRs, including supplements (subsequent versions) which ar
submit manua types o proces	LEC mechanized ordering process includes all LSRs, including supplements (subsequent versions) which and ted through one of the three gateway interfaces (TAG, EDI, and LENS), and flow through to SOCS without I intervention. These LSRs can be divided into two classes of service; Business and Residence, and two of service; Resale and Unbundled Network Elements (UNE) and specials. The CLEC mechanized ordering s does not include LSRs, which are, submitted manually (e.g., fax, and courier), or are not designed to flow h, i.e., Manual Fallout.
	Rejects: Errors that prevent an LSR, submitted by the CLEC, from being processed further. When an LSR i
compl	tted by a CLEC, LEO will perform edit checks to ensure the data received is correctly formatted and ete. For example, if the PON field contains an invalid character, LEO will reject the LSR and the CLEC wil e a Fatal Reject.
to ensu	Clarification: errors that occur due to invalid data within the LSR. LESOG will perform data validity check ire the data within the LSR is correct and valid. For example, if the address on the LSR is not valid ling to RSAG, the CLEC will receive an Auto-Clarification.
Proces LSR, I catego	al Fallout: errors that occur by design. Certain LSRs are designed to fallout of the Mechanized Order s due to their complexity. These LSRs are manually processed by the LCSC. When a CLEC submits an LESOG will determine if the LSR should be forwarded to LCSC for manual handling. Following are the ries for Manual Fallout:
	omplex services*
	xpedites (requested by the CLEC)
	pecial pricing plans
	enials-restore and conversion, or disconnect and conversion orders
	artial migrations
	lass of service invalid in certain states with some types of service
	ew telephone number not yet posted to BOCRIS
	ow volume such as activity type "T" (move)
	ending order review required
	lore than 25 business lines
	estore or suspend for UNE combos
	ransfer of calls option for the CLEC's end users
13. C	SR inaccuracies such as invalid or missing CSR data in CRIS
flow	thed is a list of services, including complex services, and whether LSRs issued for the services are eligible t through. System Fallout: Errors that require manual review by the LCSC to determine if the error is caused by the
CLEC	, or is due to system functionality. If it is determined the error is caused by the CLEC, the LSR will be sent

CLEC, or is due to system functionality. If it is determined the error is caused by the CLEC, the LSR will be sent back to the CLEC as clarification. If it is determined the error is BST caused, the LCSC representative will correct the error.

٠

ORDERING - (Percent Flow Through Service Requests (Detail) - Continued)

Calculation:				
	mber of valid service requests that flow-through to SOCS)/			
(Total number of valid service requests delivered to				
Description:				
	that flow through LESOG to SOCS / (the number of LSRs			
passed from LEO to LESOG) – Σ (the number of L	SRs that fall out for manual processing + the number of LSRs			
that are returned to the CLEC for clarification + the	e number of LSRs that contain errors made by CLECs)] X 100.			
Report Structure:				
	CLEC (by alias designation) submitting LSRs through the CLEC			
mechanized ordering process. The report provide	des the following:			
 CLEC (by alias designation) 				
Number of fatal rejects				
Mechanized interface used				
Total mechanized LSRs				
Total manual fallout				
Number of auto clarifications returned to	o CLEC			
Number of validated LSRs				
Number of BST caused fallout				
Number of CLEC caused fallout				
Number of Service Orders Issued				
Base calculation				
CLEC error excluded calculation				
Level of Disaggregation:				
CLEC Specific (by alias designation to protect	CLEC specific proprietary data)			
Geographic:				
Region				
 Product (Under development) 				
Residence				
Business				
> UNE				
Special				
DATA RETAINED RELATING TO CLEC	DATA RETAINED RELATING TO BST			
EXPERIENCE	EXPERIENCE			
REPORT MONTH	REPORT MONTH			
• Total number of LSRs received, by interface,	Total number of errors by type:			
by CLEC	BST system error			
> TAG				
> EDI				
> LENS				
• Total number of errors by type, by CLEC				
 Fatal rejects 				
Total fallout for manual processing				
Auto clarification				
CLEC errors				
• Total number of errors by error code				
Retail Analog/Benchmark:				
CLEC Flow Through/benchmark comparison (Under	development)			

\$

. .

.

ORDERING

Report/Measurement:	
Flow Through Error Analysis	
Definition:	
An analysis of each error type (by error code) that y	was experienced by the LSRs that did not flow through to SOCS.
Exclusions:	
Each Error Analysis is error code specific; therefore	e exclusions are not applicable.
Business Rules:	
 submitted through one of the three gateway interface SOCS without manual intervention. These LSRs can Residence, and two types of service; Resale and Un 	Il LSRs, including supplements (subsequent versions) which are ces (TAG, EDI, and LENS), and flow through to provisioning an be divided into two classes of service; Business and bundled Network Elements (UNE). This measurement captures hanized ordering process does not include LSRs, which are,
Calculation:	
Σ Of errors by type.	
Report Structure:	
 Provides an analysis of each error type (by errocode and provides the following: Error Type (by error code) Count of each error type Percent of each error type Cumulative percent Error Description CLEC Caused Count of each error code Percent of aggregate by CLEC caused count Percent of CLEC by CLEC caused count BST Caused Count of each error code Percent of aggregate by BST caused count Percent of BST by BST caused count 	t
Region	
DATA RETAINED RELATING TO CLEC EXPERIENCE	DATA RETAINED RELATING TO BST EXPERIENCE
• Total number of LSRs received	REPORT MONTH
 Total number of errors by type (by error code) <u>></u> CLEC caused error 	 Total number of errors by type (by error code) > BST system error
Retail Analog/Benchmark:	
Not Applicable	

.

•

Attachment BellSouth Flow-through Analysis For CLECs LSRs placed via EDI or TAG

	BellSouth Service Offered to CLEC via	Flow-through if no BST or	Complex Service	Complex Order	Design Service	Can ordering this service cause fall out for a reason other than
	resale or UNE	CLEC Errors (Yes/No)	(Yes/No)	(Yes/No)	(Yes/No)	errors or complex? If so, what reason?
1	Flat Rate/Residence	Yes	No	No	no	
2	Flat Rate/Business	Yes	No	No	no	
3	Pay Phone Provider	No	No	No	no	
4	Measured Rate/Res.	Yes	No	No	no	
5	Measured Rate/Bus.	Yes	No	No	no	
6	Area Plus	Yes	No	No	no	
7	Package/Complete Choice and area plus	Yes	No	No	no	
8	Optional Calling Plan	Yes	No	No	no	
9	Ga. Community Calling	Yes	No	No	no	
10	Call Waiting Deluxe	Yes	No	No	no	
11	Call Waiting	Yes	No	No	no	
12	Caller ID	Yes	No	No	no	
13	Speed Calling	Yes	No	No	no	
14	3 Way Calling	Yes	No	No	no	
15	Call Forwarding- Variable	Yes	No	No	no	
16	Remote Access to CF	Yes	No	No	по	
17	Enhanced Caller ID	Yes	No	No	no	
18	Memory Call	Yes	No	No	no	
19	Memory Call Ans. Svc.	Yes	No	No	no	
20	MTS	Yes	No	No	no	
21	RCF	Yes	No	No	no	
22	Ringmaster	Yes	No	No	no	
23	Call Tracing	Yes	No	No	no	
24	Call Block	Yes	No	No	no	
25	Repeat Dialing	Yes	No	No	no	
26	Call Selector	Yes	No	No	no	
27	Call Return	Yes	No	No	no	
28	Preferred Call Forward	Yes	No	No	no	
29	Touchtone	Yes	No	No	no	
30	Visual Director	Yes	No	No	no	
31	INP (all types?)	Yes	UNE	No	no	
32	Unbundled Loop- Analog 2W, SL1, SL2	Yes	UNE	No	Yes- designed,	
					no-non- designed	
33	2 wire analog port	Yes	UNE	No	no	f
34	Local Number Portability (always?)	Yes	UNE	No	no	
35	Accupulse	No	Yes	Yes	yes	See note at bottom of matrix.
36	Basic Rate ISDN	No	Yes	Yes	yes	LSR electronically submitted; no flow through

.

•

	BellSouth Service	Flow-through	Complex	Complex	Design	Can ordering this service cause
	Offered to CLEC via	if no BST or	Service	Order	Service	fall out for a reason other than
	resale or UNE	CLEC Errors (Yes/No)	(Yes/No)	(Yes/No)	(Yes/No)	errors or complex? If so, what reason?
37	DID .	No*	Yes	Yes	Yes	* yes with OSS'99
38	Frame Relay	No	Yes	Yes	yes	
39	Megalink	No	Yes	Yes	yes	<u> </u>
40	Megalink-T1	No	Yes	Yes	yes	
40	Wicgainik-11		1.03	105	100	
41	Native Mode LAN Interconnection (NMLI)	No	Yes	Yes	yes	
42	Pathlink Primary Rate ISDN	No	Yes	Yes	yes	
43	Synchronet	No	Yes	Yes	yes	LSR electronically submitted; no flow through
44	PBX Trunks	No	Yes	Yes	Yes	LSR electronically submitted; no flow through
45	LightGate	No	Yes	Yes	yes	
46	Smartpath	No	Yes	Yes	yes	
47	Hunting	No	Yes	no	no	LSR electronically submitted; no flow through
48	CENTREX	No	Yes	Yes	no	
49	FLEXSERV	No	Yes	Yes	yes	
50	Multiserv	No	Yes	Yes	yes	
51	Off-Prem Stations	No	Yes	Yes	yes	
52	SmartRING	No	Yes	Yes	yes	
53	FX	No	Yes	Yes	yes	
54	Tie Lines	No	Yes	Yes	Yes	
55	WATS	No	Yes	Yes	yes	
56	4 wire analog voice grade loop	No	UNE	Yes	yes- designed, no-non- designed	
57	4 wire DS1 & PRI digital loop	No	UNE	Yes	yes	
58	2 wire ISDN digital loop	No	UNE	Yes	yes	
59	4 wire DS1 & PRI digital loop	No	UNE	Yes	yes	
60	ADSL	No*	UNE	Yes	yes	* yes as of OSS'99?
61	HDSL	No	UNE	Yes	yes	
62	2 wire analog DID trunk port	No	UNE	Yes	Yes	
63	2 wire ISDN digital line side port	No	UNE	Yes	yes	
64	4 wire ISDN DSI digital trunk ports	No	UNE	Yes	yes	
65	UNE Combinations	y-loop+port	ŪNE	Yes	yes	
66	Directory Listings (simple)	No*	UNE	Yes	no	* yes as of OSS'99

	BellSouth Service Offered to CLEC via resale or UNE	Flow-through if no BST or CLEC Errors (Yes/No)	Complex Service (Yes/No)	Complex Order (Yes/No)	Design Service (Yes/No)	Can ordering this service cause fall out for a reason other than errors or complex? If so, what reason?
67	Directory Listings (complex)	No*	UNE	yes	no	* yes as of OSS'99, captions and indentions
68	ESSX	No	Yes	Yes	no	

Note for last column: For all services that indicate 'No' for flow-through, the following reasons, in addition to errors or complex services, also prompt manual handling: Expedites from CLECs, special pricing plans, for denials – restore and conversion or disconnect and conversion both required, partial migrations (although conversions-as-is flow through), class of service invalid in certain states with some TOS – e.g. gov't, or cannot be changed when changing main TN on C activity, low volume – e.g. activity type T=move, pending order review required, more than 25 business lines, restore or suspend for UNE combos, transfer of calls option for CLEC end user – fixed with release 6.0, new TN not yet posted to BOCRIS. All but the last one are unique to the CLEC environment.

÷

ORDERING

Report/Measurement:				
Percent Rejected Service Requests				
Definition:				
	total Local Service Requests (LSRs) received which are			
rejected due to error or omission. An LSR is consid	dered valid when it is electronically submitted by the CLEC			
and passes LEO edit checks to insure the data receiption	ived is correctly formatted and complete.			
Exclusions:				
Service Requests canceled by the CLEC prior to be	eing rejected/clarified.			
Business Rules:				
edit checks in the ordering systems (EDI, TAG, LF of "Rejects" in the Mechanized category:	ed" when it is submitted electronically but does not pass LEO EO, LESOG) and is returned to the CLEC. There are two types to electronically submit an LSR but required fields are not			
populated correctly and the request is returned	to the CLEC before it is considered an LSR.			
• An Auto Clarification is a valid LSR, which is does not pass further edit checks for order acc	electronically submitted but rejected from LESOG because it uracy.			
Partially Mechanized: A valid LSR, which is electronically and "falls out" for manual back to the CLEC.	ctronically submitted (via EDI or TAG), but cannot be I handling. It is then put into "clarification" and (rejected) sent			
Total Mechnized: Combination of Fully Mechnize	d and Partially Mechanized LSRs.			
Non Mechanized: An LSR which is faxed or mailed to the LCSC for processing and is "clarified" (rejected) back to the CLEC by the BST service representative. LNP: Under Development				
Calculation				
Percent Rejected Service Requests = (Total Number of Rejected Service Requests) / (Total Number of Service				
Requests Received) X 100 during the month.				
Report Structure:				
 Fully Mechanized, Partially Mechanized, Tota 	al Mechanized, Non-Mechanized			
State and Region				
CLEC Specific				
CLEC Aggregate				
Level of Disaggregation:				
Resale Residence				
Resale Business				
Resale Specials				
• UNE				
UNE Loop with NP				
• Other				
• Trunks				
DATA RETAINED RELATING TO CLEC DATA RETAINED RELATING TO BST				
EXPERIENCE:	PERFORMANCE:			
Report Month	Report Month			
 Total number of LSRs 	 Total number of LSRs 			
 Total number of Rejects 	 Total number of Errors 			
• Total Number of Errors	 Adjusted Error Volume 			
State and Region	State and Region			
RETAIL ANALOG/BENCHMARK:				
BENCHMARK IS UNDER DEVELOPMENT.	RETAIL ANALOG ALSO UNDER DEVELOPMENT.			

.....

ORDERING

Report/Measurement:					
Reject Interval					
Definition:					
Reject Interval is the average reject time from rece	ipt of an LSR to the distribution of a Reject. An LSR is				
considered valid when it is electronically submitted	by the CLEC and passes LEO edit checks to insure the data				
received is correctly formatted and complete.					
Exclusions:					
Service Requests canceled by CLEC prior to being	rejected/clarified				
Business Rules:					
 Fully Mechanized: The elapsed time from rec LSR is rejected (date and time stamp of reject in the Fully Mechanized category. 	ceipt of a valid LSR (date and time stamp in EDI, TAG) until the in LEO). Fatal Rejects and Auto Clarifications are considered				
 Partially Mechanized: The elapsed time from 	receipt of a valid LSR (date and time stamp in EDI, TAG) until				
it falls out for manual handling. The stop time	on partially mechanized LSRs is when the LCSC Service				
Representative clarifies the LSR back to the C	LEC via LEO.				
Total Mechanized Combination of Fully Me	chanized and Partially Mechanized LSRs.				
Non-Mechanized: The elapsed time from reco	eipt of a valid LSR (date and time stamp from FAX stamp) until				
notice of the reject is returned to the CLEC via	LON.				
• LNP: Under development.					
Calculation:					
	uest Rejection) - (Date and Time of Service Request Receipt)] /				
(Number of Service Requests Rejected in Reportin					
Report Structure:	<u> </u>				
CLEC Specific					
•					
	CLEC Aggregate Data basis of Data Machanized New Machanized Trucks				
Fully Mechanized, Partially Mechanized, Total Mechanized, Non-Mechanized, Trunks					
Level of Disaggregation:					
 Product Reporting Levels Interconnection Trunks 	Product Reporting Levels				
 Resale - Residence Resale - Business 					
 Resale – Design UNE Design 					
 UNE Non- Design 					
 UNE Loop with and w/o NP 					
 Geographic Scope 					
 State, Region and further geographic dis 	aggregation as required by State Commission Order				
Mechanized: 0-4 minutes 4-8 minutes 8-12 n	ninutes 12-60 minutes 0-1 hour 1-8 hours, 8-24 hours, >24				
 Mechanized: 0-4 minutes, 4-8 minutes, 8-12 minutes, 12-60 minutes, 0-1 hour 1-8 hours, 8-24 hours, >24 hours. 					
 Non-mechanized: 0-1 hour, 1-4 hours, 4-8 hours, 8-12 hours, 12-16 hours, 16-20 hours, 20-24 hours >24 hours 					
 Average Interval in Days. 					
 Average interval in Days. Trunks 					
DATA RETAINED RELATING TO CLEC DATA RETAINED RELATING TO BST					
EXPERIENCE:	PERFORMANCE:				
Report Month	Report Month				
• Reject Interval	Reject Interval				
Total Number of LSRs	Total number of LSRs				
Total number of Errors	Total number of Errors				
State and Region	 State and Region 				
State and Region State and Region Retail Analog/Benchmark:					
Benchmark is under development. Retail Analog also under development.					
Deneminark is under development. Reall Analog also under development.					

teport/Measurement:	
Firm Order Confirmation Timeliness	
Definition:	
	(FOC Interval) is the average response time from receipt of vali
LSR to distribution of a firm order confirmation.	
xclusions:	
Rejected LSRs	
	Rs received and/or FOCd outside of normal business hours.
Business Rules:	
Mechanized - The elapsed time from receipt	of a valid electronically submitted LSR (date and time stamp in
LENS, EDI, TAG) until the LSR is processed	and appropriate service orders are generated in SOCS.
 Partially Mechanized – The elapsed time fro 	om receipt of a valid electronically submitted LSR which falls o
for manual handling by the LCSC personnel u	until appropriate service orders are issued by a BST service
	or Service Order Negotiation Generation System (SONGS) to
SOCS.	
Total Mechanized - Combination of Fully N	
Non-Mechanized - The elapsed time from re-	ceipt of a valid LSR (fax receive date and time stamp) until
	service representative via Direct Order Entry (DOE) or Service
Order Negotiation Generation System (SONC	JS) to SOCS.
• LNP – Under development.	
Calculation:	
	nd Time of Firm Order Confirmation) – (Date and Time of
Service Request Receipt)] / (Number of Service R	Lequests Confirmed in Reporting Period)
Report Structure:	
 Fully Mechanized, Partially Mechanized, Tot 	al Mechanized, Non-Mechanized
CLEC Specific	
CLEC Aggregate	
evel of Disaggregation:	
 Product Reporting Levels 	
Interconnection Trunks	
Resale – Residence	
Resale – Business	
Resale – Design	
UNE Design	
UNE Non- Design	
UNE Loop with and w/o NP	
> Trunks	
Geographic Scope	
	saggregation (MSA) as required by State Commission Order
 Mechanized: 0-15 minutes, 15-30 minutes, 30 120 240 minutes, 4 % hours, 8, 12 hours, 12 h 	0-45 minutes, 45-60 minutes, 60-90 minutes, 90-120 minutes, 16 hours 16-20 hours, 20-24 hours, 24-48 hours, > 48 hours.
120-240 minutes, 4-8 nours, 8-12 nours, 12-1	10 nours 10.16 hours, 20-24 nours, 24-46 nours, > 48 nours.
	hours, 12-16 hours, 16-20 hours, 20-24 hours, 24-48 hours, > 4
 hours. Trunks: 0-5 days, 6-8 days, 9-11 days, 12-14 	dave 15-17 dave 18-20 dave > 20 dave
 Trunks: 0-5 days, 0-8 days, 9-11 days, 12-14 <10 and > 10 Circuits/Lines 	uays, 10-17 uays, 10-20 uays, ~ 20 uays
 Average Interval in Days. 	
• Average Interval in Days. <u>DATA RETAINED RELATING TO CLEC</u>	DATA RETAINED RELATING TO BST
EXPERIENCE:	PERFORMANCE:
	Report Month
 Report Month Interval for FOC 	Interval for FOC
Total number of LSRs	Total Number of LSRs
State and Region	State and Region

Version 3Q99:10/29/99

ORDERING

Report/Measurement:	
Speed of Answer in Ordering Center	
Definition:	
Measures the average time a customer is in queue.	
Exclusions:	
None	
Business Rules:	
for UNE-LNP, etc.) and the call enters the queue for BST service representative in the LCSC answers the	ected (i.e. 1 for Resale Consumer, 2 for Resale Multiline, and 3 or that particular group in the LCSC. The clock stops when a ne call. The speed of answer is determined by measuring and
until the a service representative in BSTs Local Car	CLEC call into the BellSouth automatic call distributor (ACD) rrier Service Center (LCSC) answers the CLEC call.
Calculation:	No. 1
(Total time in seconds to reach the LCSC) / (Total	Number of Calls) in the Reporting Period.
Report Structure:	
development.)	e Service Center and Business Service Center data under
Level of Disaggregation:	
development.)	ervice Center and Business Service Center data under
DATA RETAINED RELATING TO CLEC	DATA RETAINED RELATING TO BST
EXPERIENCE:	PERFORMANCE:
 Mechanized tracking through LCSC Automatic Call Distributor 	 Mechanized tracking through BST Retail center support systems
Retail Analog/Benchmark:	
For CLEC, Speed of Answer in Ordering Center (LCS Offices.	SC) is comparable to Speed of Answer in BST Business

· ··· · ·· ·- · <u>--</u> __

•

> ;

PROVISIONING

Report/Mea	
	Id Order Interval & Distribution Intervals
Definition:	
	lays occur in completing CLEC orders, the average period that CLEC orders are held for BST reasons,
· · · · · · · · · · · · · · · · · · ·	a delayed completion, should be no worse for the CLEC when compared to BST delayed orders.
Exclusions:	
• Any	order canceled by the CLEC will be excluded from this measurement.
 Ord 	er Activities of BST associated with internal or administrative use of local services.
Business R	ules:
Mean H	eld Order Interval: This metric is computed at the close of each report period. The held order interval is
establish	ed by first identifying all orders, at the close of the reporting interval, that both have not been reported as
complete	ed in SOCS and have passed the currently committed due date for the order. For each such order, the number
	lar days between the committed due date and the close of the reporting period is established and represents the
	er interval for that particular order. The held order interval is accumulated by the standard groupings, unless
	e noted, and the reason for the order being held. The total number of days accumulated in a category is then
	by the number of held orders within the same category to produce the mean held order interval.
	pecific reporting is by type of held order (facilities, equipment, other), total number of orders held, and the tota
	age days.
	der Distribution Interval: This measure provides data to report total days held and identifies these in
	es of >15 days and > 90 days. (orders counted in >90 days are also included in >15 days).
Calculation	
	eld Order Interval:
	orting Period Close Date – Committed Order Due Date) / (Number of Orders Pending and Past The Committed
	e) for all orders pending and past the committed due date.
	rder Distribution Interval:
	rders Held for \Box 90 days) / (Total # of Orders Pending But Not Completed) X 100
	rders Held for \Box 15 days)/ (Total # of Orders Pending But Not Completed) X 100
Report Str	
	EC Specific
	EC Aggregate
	Γ Aggregate
	saggregation:
	duct Reporting Levels
Þ	POTS – Residence
\succ	POTS – Business
×	DESIGN
\triangleright	PBX
\triangleright	CENTREX
\triangleright	IŠDN
≻	UNE 2 Wire Loop with NP (Design and Non-Design)
≻	UNE 2 Wire Loop without NP (Design and Non-Design)
Þ	UNE Loop Other with NP (Design and Non-Design)
\triangleright	UNE Loop Other without NP (Design and Non-Design)
\succ	
\triangleright	
\triangleright	
\triangleright	••••••• (••••••• ••• •••• F ••••••
\triangleright	NP (Under development as separate category)
Þ	Local Interconnection Trunks
• Ger	ographic Scope
¥	State, Region, and further geographic disaggregation (MSA) as required by State Commission Order

DATA RETAINED RELATING TO CLEC	DATA RETAINED RELATING TO BST			
<u>EXPERIENCE</u>	EXPERIENCE			
 Report Month CLEC Order Number and PON (PON) Order Submission Date (TICKET_ID) Committed Due Date (DD) Service Type(CLASS_SVC_DESC) Hold Reason Total line/circuit count (under development) Geographic Scope NOTE: Code in parentheses is the corresponding header found in the raw data file. 	 Report Month BST Order Number Order Submission Date Committed Due Date Service Type Hold Reason Geographic Scope 			
Retail Analog/Benchmark:				
Retail Analog/Benchmark: CLEC Residence Resale / BST Residence Retail CLEC Business Resale / BST Business Retail CLEC Design / BST Design CLEC PBX, CENTREX, ISDN/ BST PBX, CENTREX, ISDN Interconnection Trunks-CLEC / Interconnection Trunks –BST UNEs-Retail Analog (under development at this time)				

,

PROVISIONING - (Mean Held Order Interval & Distribution Intervals - Continued)

•

्र इ

PROVISIONING

Report/Measurement:				
Average Jeopardy Notice Interval & Percentage of (Orders Given Jeonardy Notice			
Definition:				
	ted due date is in jeopardy, it will provide advance notice to the			
CLEC.				
Exclusions:				
• Any order canceled by the CLEC will be exclude	ded from this measurement			
Orders held for CLEC end user reasons				
 Orders submitted to BST through non-mechaniz 	zed methods			
Business Rules:				
When BST can determine in advance that a commit CLEC. The number of committed orders in a report	ted due date is in jeopardy it will provide advance notice to the t period is the number of orders that have a due date in the			
reporting period.				
Calculation: Average leaperdy Interval $=\sum_{i=1}^{n} f(D)$ and Time	of Scheduled Due Date on Service Order) - (Date and Time of			
o i i				
Jeopardy Notice)]/[Number of Orders Notified of Je	(Number of Orders Given Jeopardy Notices in Reporting Period)			
(Number of Orders Confirmed (due) in Reporting I				
Report Structure:				
CLEC Specific and CLEC Aggregate	= 1 + 1 + 1 + 1 + 1 + 1 + 1 + 1 + 1 + 1			
	mated release date of 8/15/99 for June reporting)			
Level of Disaggregation:				
Product Reporting Levels				
 POTS – Residence POTS – Business 				
> DESIGN				
 PBX CENTREX 				
> ISDN				
 UNE 2 Wire Loop with NP (Design and 	Non-Design)			
 UNE 2 Wire Loop with AT (Design and UNE 2 Wire Loop without NP (Design and 				
 UNE Loop Other with NP (Design and I 				
 UNE Loop Other with NY (Design and I UNE Loop Other without NP (Design and I 				
 UNE Other (Design and Non-Design) 	iu ron-Design)			
 Switching (Under development) 				
 Switching (Onder development) Local Transport (Under development) 				
 Combos (Under development) 				
> NP (Under development as separate cat	egory)			
Local Interconnection Trunks	-81)			
Geographic Scope				
+ • •	saggregation (MSA) as required by State Commission Order			
DATA RETAINED RELATING TO CLEC	DATA RETAINED RELATING TO BST			
EXPERIENCE	EXPERIENCE			
Report Month	Report Month			
CLEC Order Number and PON CLEC Order Number and PON				
Date and Time Jeopardy Notice sent Date and Time Jeopardy Notice sent				
Committed Due Date	Committed Due Date			
• Service Type	Service Type			
NOTE: Code in parentheses is the corresponding header found in the raw data file.	NOTE: Code in parentheses is the corresponding header found in the raw data file.			
Retail Analog/Benchmark:				
Retail Analog				

.

··· ------

•

PROVISIONING

Report/Me	isurement:
	lissed Installation Appointments
Definition:	
"Percent	nissed installation appointments" monitors the reliability of BST commitments with respect to
	due dates to assure that CLECs can reliably quote expected due dates to their retail customer as
compared	to BST.
Exclusions	
• Car	celed Service Orders
• Ord	er Activities of BST or the CLEC associated with internal or administrative use of local services
	ord Orders, Test Orders, etc.)
•	connect (D) & From (F) orders
Business R	
	issed Installation Appointments (MA) is the percentage of total orders processed for which BST is
unable to reasons w which me after stan	complete the service orders on the committed due dates. Missed Appointments caused by end-user ill be included and reported separately. A business day is any time period within the same date frame, ans there cannot be a cutoff time for commitments as certain types of orders are, requested to be worked lard business hours. Also, during Daylight Savings Time, field technicians are scheduled until 9PM in s and the customer is offered a greater range of intervals from which to select.
Calculatio	•
Percent N	lissed Installation Appointments = Σ (Number of Orders Not Complete by Committed Due Date in
	Period) / (Number of Orders Completed in Reporting Period) X 100
Report Str	
	CSpecific
CLE	-
• BST	C Aggregate Aggregate
 BST Report exp Here, Total percentage 	Aggregate Aggregate lanation: The difference between End User MA and Total MA is the result of BST caused misses. MA is the total % of orders missed either by BST or CLEC end user and End User MA represents the of orders missed by the end user.
• BST Report exp Here, Total percentage	Aggregate Aggregate Ianation: The difference between End User MA and Total MA is the result of BST caused misses. MA is the total % of orders missed either by BST or CLEC end user and End User MA represents the
BST Report exp Here, Total percentage Level of Di	Aggregate Aggregate lanation: The difference between End User MA and Total MA is the result of BST caused misses. MA is the total % of orders missed either by BST or CLEC end user and End User MA represents the of orders missed by the end user.
BST Report exp Here, Total percentage Level of D Rep	Aggregate Aggregate lanation: The difference between End User MA and Total MA is the result of BST caused misses. MA is the total % of orders missed either by BST or CLEC end user and End User MA represents the of orders missed by the end user. saggregation: orted in categories of <10 line/circuits; > 10 line/circuits
BST Report exp Here, Total percentage Level of Di Rep Dis	Aggregate Aggregate Ianation: The difference between End User MA and Total MA is the result of BST caused misses. MA is the total % of orders missed either by BST or CLEC end user and End User MA represents the of orders missed by the end user. saggregation: orted in categories of <10 line/circuits; > 10 line/circuits patch / No Dispatch
BST Report exp Here, Total percentage Level of Di Rep Dis Pro	Aggregate Aggregate lanation: The difference between End User MA and Total MA is the result of BST caused misses. MA is the total % of orders missed either by BST or CLEC end user and End User MA represents the of orders missed by the end user. saggregation: orted in categories of <10 line/circuits; > 10 line/circuits
 BST Report exp Here, Total bercentage Level of Dis Dis Pro > 	Aggregate Aggregate lanation: The difference between End User MA and Total MA is the result of BST caused misses. MA is the total % of orders missed either by BST or CLEC end user and End User MA represents the of orders missed by the end user. saggregation: orted in categories of <10 line/circuits; > 10 line/circuits patch / No Dispatch duct Reporting Levels
 BST Report exp Here, Total percentage Level of Dis Pro > > 	Aggregate Aggregate lanation: The difference between End User MA and Total MA is the result of BST caused misses. MA is the total % of orders missed either by BST or CLEC end user and End User MA represents the of orders missed by the end user. saggregation: orted in categories of <10 line/circuits; > 10 line/circuits patch / No Dispatch duct Reporting Levels POTS – Residence
 BST Report explicitly Here, Total bercentage Level of Dis Pro > ><!--</td--><td>Aggregate Aggregate lanation: The difference between End User MA and Total MA is the result of BST caused misses. MA is the total % of orders missed either by BST or CLEC end user and End User MA represents the of orders missed by the end user. saggregation: orted in categories of <10 line/circuits; > 10 line/circuits patch / No Dispatch duct Reporting Levels POTS – Residence POTS – Business</td>	Aggregate Aggregate lanation: The difference between End User MA and Total MA is the result of BST caused misses. MA is the total % of orders missed either by BST or CLEC end user and End User MA represents the of orders missed by the end user. saggregation: orted in categories of <10 line/circuits; > 10 line/circuits patch / No Dispatch duct Reporting Levels POTS – Residence POTS – Business
 BST Report exp Here, Total percentage Level of Dis Pro > > > 	Aggregate Aggregate lanation: The difference between End User MA and Total MA is the result of BST caused misses. MA is the total % of orders missed either by BST or CLEC end user and End User MA represents the of orders missed by the end user. saggregation: orted in categories of <10 line/circuits; > 10 line/circuits patch / No Dispatch duct Reporting Levels POTS – Residence POTS – Business DESIGN
BST Report exp Here, Total Dercentage Level of Di Dis Pro >	Aggregate Aggregate Ianation: The difference between End User MA and Total MA is the result of BST caused misses. MA is the total % of orders missed either by BST or CLEC end user and End User MA represents the of orders missed by the end user. saggregation: orted in categories of <10 line/circuits; > 10 line/circuits patch / No Dispatch duct Reporting Levels POTS - Residence POTS - Business DESIGN PBX
 BST Report exp Here, Total bercentage Level of Dis Pro > ><!--</td--><td>Aggregate Aggregate lanation: The difference between End User MA and Total MA is the result of BST caused misses. MA is the total % of orders missed either by BST or CLEC end user and End User MA represents the of orders missed by the end user. saggregation: orted in categories of <10 line/circuits; > 10 line/circuits patch / No Dispatch duct Reporting Levels POTS – Residence POTS – Business DESIGN PBX CENTREX</td>	Aggregate Aggregate lanation: The difference between End User MA and Total MA is the result of BST caused misses. MA is the total % of orders missed either by BST or CLEC end user and End User MA represents the of orders missed by the end user. saggregation: orted in categories of <10 line/circuits; > 10 line/circuits patch / No Dispatch duct Reporting Levels POTS – Residence POTS – Business DESIGN PBX CENTREX
 BST Report exp Here, Total bercentage Level of Dis Dis Pro > >	Aggregate Aggregate lanation: The difference between End User MA and Total MA is the result of BST caused misses. MA is the total % of orders missed either by BST or CLEC end user and End User MA represents the of orders missed by the end user. saggregation: orted in categories of <10 line/circuits; > 10 line/circuits patch / No Dispatch duct Reporting Levels POTS – Residence POTS – Business DESIGN PBX CENTREX IŚDN
 BST Report exp Here, Total percentage Level of Di Rep Dis Pro > 	Aggregate Aggregate lanation: The difference between End User MA and Total MA is the result of BST caused misses. MA is the total % of orders missed either by BST or CLEC end user and End User MA represents the of orders missed by the end user. saggregation: orted in categories of <10 line/circuits; > 10 line/circuits patch / No Dispatch duct Reporting Levels POTS – Residence POTS – Business DESIGN PBX CENTREX ISDN UNE 2 Wire Loop with NP (Design and Non-Design) UNE 2 Wire Loop without NP (Design and Non-Design) UNE Loop Other with NP (Design and Non-Design)
 BST Report exp Here, Total percentage Level of Di Rep Dis Pro > 	Aggregate Aggregate Ianation: The difference between End User MA and Total MA is the result of BST caused misses. MA is the total % of orders missed either by BST or CLEC end user and End User MA represents the of orders missed by the end user. saggregation: orted in categories of <10 line/circuits; > 10 line/circuits patch / No Dispatch duct Reporting Levels POTS – Residence POTS – Business DESIGN PBX CENTREX ISDN UNE 2 Wire Loop with NP (Design and Non-Design) UNE 2 Wire Loop without NP (Design and Non-Design)
 BST Report exp Here, Total percentage Level of Di Rep Dis Pro > 	Aggregate Aggregate lanation: The difference between End User MA and Total MA is the result of BST caused misses. MA is the total % of orders missed either by BST or CLEC end user and End User MA represents the of orders missed by the end user. saggregation: orted in categories of <10 line/circuits; > 10 line/circuits patch / No Dispatch duct Reporting Levels POTS – Residence POTS – Business DESIGN PBX CENTREX ISDN UNE 2 Wire Loop with NP (Design and Non-Design) UNE 2 Wire Loop without NP (Design and Non-Design) UNE Loop Other with NP (Design and Non-Design)
 BST Report exp Here, Total percentage Level of Dis Pro > ><!--</td--><td>Aggregate Aggregate Aggregate Anation: The difference between End User MA and Total MA is the result of BST caused misses. MA is the total % of orders missed either by BST or CLEC end user and End User MA represents the of orders missed by the end user. aggregation: orted in categories of <10 line/circuits; > 10 line/circuits patch / No Dispatch duct Reporting Levels POTS - Residence POTS - Business DESIGN PBX CENTREX ISDN UNE 2 Wire Loop with NP (Design and Non-Design) UNE Loop Other with NP (Design and Non-Design)</td>	Aggregate Aggregate Aggregate Anation: The difference between End User MA and Total MA is the result of BST caused misses. MA is the total % of orders missed either by BST or CLEC end user and End User MA represents the of orders missed by the end user. aggregation: orted in categories of <10 line/circuits; > 10 line/circuits patch / No Dispatch duct Reporting Levels POTS - Residence POTS - Business DESIGN PBX CENTREX ISDN UNE 2 Wire Loop with NP (Design and Non-Design) UNE Loop Other with NP (Design and Non-Design)
 BST Report exp Here, Total percentage Level of Dis Pro > ><!--</td--><td>Aggregate Aggregate lanation: The difference between End User MA and Total MA is the result of BST caused misses. MA is the total % of orders missed either by BST or CLEC end user and End User MA represents the of orders missed by the end user. saggregation: orted in categories of <10 line/circuits; > 10 line/circuits patch / No Dispatch duct Reporting Levels POTS – Residence POTS – Business DESIGN PBX CENTREX ISDN UNE 2 Wire Loop with NP (Design and Non-Design) UNE 2 Wire Loop without NP (Design and Non-Design) UNE Loop Other with NP (Design and Non-Design) UNE Loop Other with NP (Design and Non-Design) UNE Loop Other without NP (Design and Non-Design)</td>	Aggregate Aggregate lanation: The difference between End User MA and Total MA is the result of BST caused misses. MA is the total % of orders missed either by BST or CLEC end user and End User MA represents the of orders missed by the end user. saggregation: orted in categories of <10 line/circuits; > 10 line/circuits patch / No Dispatch duct Reporting Levels POTS – Residence POTS – Business DESIGN PBX CENTREX ISDN UNE 2 Wire Loop with NP (Design and Non-Design) UNE 2 Wire Loop without NP (Design and Non-Design) UNE Loop Other with NP (Design and Non-Design) UNE Loop Other with NP (Design and Non-Design) UNE Loop Other without NP (Design and Non-Design)
BST Report exp Here, Total percentage Level of Di Pro >	Aggregate Aggregate Aggregate Ianation: The difference between End User MA and Total MA is the result of BST caused misses. MA is the total % of orders missed either by BST or CLEC end user and End User MA represents the of orders missed by the end user. saggregation: orted in categories of <10 line/circuits; > 10 line/circuits patch / No Dispatch duct Reporting Levels POTS - Residence POTS - Residence POTS - Business DESIGN PBX CENTREX ISDN UNE 2 Wire Loop with NP (Design and Non-Design) UNE 2 Wire Loop without NP (Design and Non-Design) UNE Loop Other without NP (Design and Non-Design) UNE Cother (Design and Non-Design) UNE Cother (Design and Non-Design) Switching (Under development) Local Transport (Under development) Combos (Under development)
BST Report exp Here, Total percentage Level of Di Ois Pro >	Aggregate Aggregate Aggregate Anartion: The difference between End User MA and Total MA is the result of BST caused misses. MA is the total % of orders missed either by BST or CLEC end user and End User MA represents the of orders missed by the end user. saggregation: orted in categories of <10 line/circuits; > 10 line/circuits patch / No Dispatch duct Reporting Levels POTS – Residence POTS – Residence POTS – Business DESIGN PBX CENTREX ISDN UNE 2 Wire Loop with NP (Design and Non-Design) UNE 2 Wire Loop without NP (Design and Non-Design) UNE Loop Other with NP (Design and Non-Design) UNE Loop Other without NP (Design and Non-Design) UNE Cop Other without NP (Design and Non-Design) NP (Under development) Local Transport (Under development) NP (Under development as separate category)
BST Report exp Here, Total percentage Level of Di Ois Pro >	Aggregate Aggregate Aggregate Anartion: The difference between End User MA and Total MA is the result of BST caused misses. MA is the total % of orders missed either by BST or CLEC end user and End User MA represents the of orders missed by the end user. saggregation: orted in categories of <10 line/circuits; > 10 line/circuits patch / No Dispatch duct Reporting Levels POTS – Residence POTS – Residence POTS – Business DESIGN PBX CENTREX ISDN UNE 2 Wire Loop with NP (Design and Non-Design) UNE 2 Wire Loop without NP (Design and Non-Design) UNE Loop Other with NP (Design and Non-Design) UNE Loop Other with NP (Design and Non-Design) UNE Loop Other without NP (Design and Non-Design) UNE Cop Other without NP (Design and Non-Design) UNE Other (Design and Non-Design) Switching (Under development) Local Transport (Under development) NP (Under development as separate category) Local Interconnection Trunks
BST Report exp Here, Total percentage Level of Di Ois Pro >	Aggregate Aggregate Aggregate Anantion: The difference between End User MA and Total MA is the result of BST caused misses. MA is the total % of orders missed either by BST or CLEC end user and End User MA represents the of orders missed by the end user. saggregation: orted in categories of <10 line/circuits; > 10 line/circuits patch / No Dispatch duct Reporting Levels POTS – Residence POTS – Residence POTS – Business DESIGN PBX CENTREX ISDN UNE 2 Wire Loop with NP (Design and Non-Design) UNE 2 Wire Loop without NP (Design and Non-Design) UNE Loop Other with NP (Design and Non-Design) UNE Loop Other without NP (Design and Non-Design) UNE Cop Other without NP (Design and Non-Design) WNE Other (Design and Non-Design) Switching (Under development) Local Transport (Under development) Combos (Under development) NP (Under development as separate category)

PROVISIONING	(Percent	Missed	Installation	Appointments -	Continued)

DATA RETAINED RELATING TO CLEC EXPERIENCE	DATA RETAINED RELATING TO BST EXPERIENCE			
 Report Month CLEC Order Number and PON (PON) Committed Due Date (DD) Completion Date (CMPLTN DD) Status Type Status Notice Date Standard Order Activity Geographic Scope NOTE: Code in parentheses is the corresponding header found in the raw data file. 	 Report Month BST Order Number Committed Due Date Completion Date Status Type Status Notice Date Standard Order Activity Geographic Scope 			
Retail Analog/Benchmark:				
Retail Analog/Benchmark: CLEC Residence Resale / BST Residence Retail CLEC Business Resale / BST Business Retail CLEC Design / BST Design CLEC PBX, CENTREX, ISDN/ BST PBX, CENTREX, ISDN Interconnection Trunks-CLEC / Interconnection Trunks –BST UNEs-Retail Analog (under development at this time)				

;

PROVISIONING

	/Measurement :
	rage Completion Interval (OCI) & Order Completion Interval Distribution
Definit	
	"average completion interval" measure monitors the interval of time it takes BST to provide service for the CLEC
	s' own customers. The "Order Completion Interval Distribution" provides the percentage of orders completed
	in certain time periods.
Exclusi	
٠	Canceled Service Orders
٠	Order Activities of BST or the CLEC associated with internal or administrative use of local services
٠	(Record Orders, Test Orders, etc.)
٠	D (Disconnect) and F (From) orders. (From is disconnect side of a move order when the customer moves to a new
	address).
٠	"L" Appointment coded orders (where the customer has requested a later than offered interval)
	ss Rules:
	actual completion interval is determined for each order processed during the reporting period. The Completion
	val is the elapsed time from when the order is electronically entere into SOCS after the FOC on a CLEC order, or
	tate time stamp receipt into SOCS by BST on retail orders to the order completion date. The clock starts when a
	d order number is assigned by SOCS and stops when the technician or system completes the order in SOCS.
	used time for each order is accumulated for each reporting dimension. The accumulated time for each reporting ension is then divided by the associated total number of orders completed
Calcul:	
	e Completion Interval:
	(Completion Date & Time) - (Order Issue Date & Time)] / Σ (Count of Orders Completed in Reporting Period)
-	
	Completion Interval Distribution:
	Service Orders Completed in "X" days) / (Total Service Orders Completed in Reporting Period) X 100
	Structure:
•	CLEC Specific
•	CLEC Aggregate
•	BST Aggregate
	f Disaggregation:
•	Dispatch/No Dispatch categories applicable to all levels except trunks.
٠	Residence & Business reported in day intervals = $0,1,2,3,4,5,5+$
٠	UNE and Design reported in day intervals = 0-5, 5-10, 10-15, 15-20, 20-25, 25-30, 30+
•	All Levels are reported <10 line/circuits; >10 line/circuits
•	Product Reporting Levels
	> POTS - Residence
	 POTS – Business DESIGN
	> PBX > CENTREX
	> ISDN
	 UNE 2 Wire Loop with NP (Design and Non-Design)
	 UNE 2 Wire Loop without NP (Design and Non-Design) UNE 2 Wire Loop without NP (Design and Non-Design)
	 UNE Loop Other with NP (Design and Non-Design)
	> UNE Loop Other without NP (Design and Non-Design)
	UNE Other (Design and Non-Design)
	> Switching (Under development)
	 Local Transport (Under development)
	> Combos (Under development)
	> NP (Under development as separate category)
	Local Interconnection Trunks
	Geographic Scope
	> State, Region, and further geographic disaggregation (MSA) as required by State Commission Order

•

•

<u>PROVISIONING</u> -(Average Completion Interval (OCI) & Order Completion Interval Distribution - Continued)

DATA RETAINED RELATING TO CLEC	DATA RETAINED RELATING TO BST EXPERIENCE
EXPERIENCE	
 Report Month CLEC Company Name Order Number (PON) Submission Date & Time (TICKET_ID) Completion Date (CMPLTN_DT) Service Type (CLASS_SVC_DESC) Geographic Scope NOTE: Code in parentheses is the corresponding	 Report Month CLEC Order Number Order Submission Date & Time Order Completion Date & Time Service Type Geographic Scope
header found in the raw data file.	
RETAIL ANALOG/BENCHMARK	
CLEC Residence Resale / BST Residence Retail CLEC Business Resale / BST Business Retail CLEC Non-UNE Design / BST Design CLEC PBX, CENTREX, ISDN/ BST PBX, CENTI Interconnection Trunks-CLEC / Interconnection Tr UNEs-Retail Analog (under development at this tim	unks-BST

.

•

÷ ç

PROVISIONING

Average Completion Notice Interval Definition: The Completion Notice Interval is the elapsed time between the BST reported completion of work and the issuance of valid completion notice to the CLEC. Exclusions: • Non-mechanized Orders • Cancelled Service Orders • Order Activities of BST associated with internal or administrative use of local services • D & F orders Business Rules: Measurement of interval of completion date and time by a field technician on dispatched orders, and SPM on the ducdate for non-dispatched orders, to the release of a notice to the CLEC/BST of the completion status. The field technician notifies the CLEC by telephone the work was complete and then he enters the completion finantian and completion time in his computer. This information switches through to the SOCS systems either completing the orde or rejecting the order to the Work Management Center (WMC). If the completion is rejected, it is manually corrected and then completed by the WMC. The notice is returned on each individual order submitted and as the notice is sent electronically, it can only be switched to those orders that were submitted by the CLEC electronically. 2 (Date and Time of Notice of Completion) – (Date and Time of Work Completion) / (Number of Orders Completed Reporting Period) Report Structure: • CLEC Aggregate • BST Aggregate (in development-expected release date 08/15/99 reporting) • Product Reporting Levels • POTS – Residence > POTS – Residence<	Report/Mea	
The Completion Notice Interval is the elapsed time between the BST reported completion of work and the issuance of valid completion notice to the CLEC. Exclusions: • Non-mechanized Orders • Cancelled Service Orders • Order Activities of BST associated with internal or administrative use of local services • D & F orders Business Rules: Measurement of interval of completion date and time by a field technician on dispatched orders, and 5PM on the ducdate for non-dispatched orders; to the release of a notice to the CLEC/BST of the completion status. The field technician notifies the CLEC by telephone the work was complete and then he enters the completion information and completion time in his information switches through to the SOCS systems either completing the orde or rejecting the order to the Work Management Center (WMC). If the completion is rejected, it is manually corrected and then completed by the WMC. The notice is returned on each individual order submitted by the correct of and then of Notice of Completion) – (Date and Time of Work Completion) / (Number of Orders Completed Reporting Period) Exel Of Disaggregation: • CLEC Specific • CLEC Specific • CLEC Aggregate • BST Aggregation: • Reporting intervals in Hours: 0-1, 1-2, 2-4, 4-8, 8-12, 12-24, > 24, plus Overall Average Hour Interval • Reported in categories of <0 line/circuits; > 10 line/circuits • Product Reporting Intervals in Hours: 0-1, 1-2, 2-4, 4-8, 8-12, 12-24, > 24, plus Overall Average Hour Interval • Reported in categories of <0 line/circuits; > 10 line/circuits • POTS – Residence > POTS – Residence > POTS – Business > DESIGN > UNE 2 Wire Loop with NP (Design and Non-Design) > UNE 2 Wire Loop other without NP (Design and Non-Design) > UNE 2 Wire Loop other without NP (Design and Non-Design) > UNE 2 Wire Loop other without NP (Design and Non-Design) > UNE 1 Coop Other without NP (Design and Non-Design) > UNE 1 Coop Other without NP (Design and Non-Design) > UNE Loop Other without NP (Design and Non-Design) > UNE 1 Coop Other without NP (D	Average	Completion Notice Interval
valid completion notice to the CLEC. Exclusions: • Non-mechanized Orders • Order Activities of BST associated with internal or administrative use of local services • D & F orders Basiness Rules: Measurement of interval of completion date and time by a field technician on dispatched orders, and 5PM on the ductate for non-dispatched orders, to the release of a notice to the CLEC/BST of the completion information and completion time in his computer. This information switches through to the SOCS systems either completing the order to the Work Management Conter (WMC). If the completion is rejected, it is manually corrected and then completed by the WMC. The notice is returned on each individual order submitted and as the notice is sent electronically, it can only be switched to those orders that were submitted by the CLEC electronically. Calculation: ∑ (Date and Time of Notice of Completion) – (Date and Time of Work Completion) / (Number of Orders Completed Reporting Period) Reporting Period) Reporting thervals in Hours: 0-1, 1-2, 2-4, 4-8, 8-12, 12-24, > 24, plus Overall Average Hour Interval • Reporting intervals in Hours: 0-1, 1-2, 2-4, 4-8, 8-12, 12-24, > 24, plus Overall Average Hour Interval • Reporting intervals in Hours: 0-1, 1-2, 2-4, 4-8, 8-12, 12-24, > 24, plus Overall Average Hour Interval • Reporting intervals Forduct Reporting Levels > POTS – Residence > POTS – Residence > POTS – Business > DESIGN > EBSI ON > EBSI O	Definition:	
Exclusions: • Non-mechanized Orders • Cancelled Service Orders • Order Activities of BST associated with internal or administrative use of local services • D&F orders Business Rules: Measurement of interval of completion date and time by a field technician on dispatched orders, and SPM on the duc date for non-dispatched orders; to the release of a notice to the CLE/C/BST of the completion information and completion time in his computer. This information switches through to the SOCS systems either completing the orde or rejecting the order to the Work Management Center (WMC). If the completion information and completion time in his computer. This information switches through to the SOCS systems either completing the orde and then completed by the WMC. The notice is returned on each individual order submitted and as the notice is sent electronically, it can only be switched to those orders that were submitted by the CLEC electronically. Calculation: 2 (Date and Time of Notice of Completion) – (Date and Time of Work Completion) / (Number of Orders Completed Reporting Period) Report Structure: • CLEC Specific • CLEC Specific • CLEC Specific • CLEC Specific • Clest Reporting intervals in Hours: 0-1, 1-2, 2-4, 4-8, 8-12, 12-24, > 24, plus Overall Average Hour Interval • Reported in categories of <10 line/circuits; > 10 line/circuits > POTS – Residence > POTS – Residence > POTS – Business > DESIGN > BBX > DESIGN		
 Non-mechanized Orders Cancelled Service Orders Order Activities of BST associated with internal or administrative use of local services D & F orders Business Rules: Measurement of interval of completion date and time by a field technician on dispatched orders, and SPM on the duc date for non-dispatched orders; to the release of a notice to the CLEC/BST of the completion information and completion non-dispatched orders; to the release of a notice to the CLEC/BST of the completion information and completion time in his computer. This information switches through to the SOCS systems either completing the order or rejecting the order to the Work Management Center (WMC). If the completion is rejected, it is manually corrected and then completed by the WMC. The notice is returned on each individual order submitted and as the notice is sent electronically, it can only be switched to those orders that were submitted by the CLEC electronically. Calculation: 2 (Date and Time of Notice of Completion) – (Date and Time of Work Completion) / (Number of Orders Completed Reporting Period) Report Structure: CLEC Specific CLEC Specific CLEC Specific CLEC Specific CLEC Aggregate (in development-expected release date 08/15/99 reporting) Level of Disaggregation: Report Bructure: Product Reporting Levels POTS – Residence PDTS – Business DESIGN UNE 2 Wire Loop with NP (Design and Non-Design) UNE 2 Wire Loop with NP (Design and Non-Design) UNE 12 Wire Loop ther without NP (Design and Non-Design) Wine Cuer Other without NP (Design and Non-Design) Wine Compoter With NP (Design and Non-Design)	valid con	npletion notice to the CLEC.
 Cancelled Service Orders Order Activities of BST associated with internal or administrative use of local services D & F orders Business Rules: Measurement of interval of completion date and time by a field technician on dispatched orders, and 5PM on the ducdate for non-dispatched orders; to the release of a notice to the CLEC/BST of the completion status. The field technician notifies the CLEC by telephone the work was complete and then he enters the completion formation and completion time in his computer. This information switches through to the SOCS systems either completing the order or rejecting the order to the Work Management Center (WMC). If the completion is rejected, it is manually corrected and then completed by the WMC. The notice is returned on each individual order submitted and as the notice is sent electronically, it can only be switched to those orders that were submitted by the CLEC electronically. Calculation: 2 (Date and Time of Notice of Completion) – (Date and Time of Work Completion) / (Number of Orders Completed Reporting Period) Report Structure: CLEC Specific CLEC Aggregate BST Aggregate (in development-expected release date 08/15/99 reporting) Level of Disaggregation: Reporting intervals in Hours: 0-1, 1-2, 2-4, 4-8, 8-12, 12-24, >24, plus Overall Average Hour Interval Reporting intervals in Hours: 0-1, 1-2, 2-4, 4-8, 8-12, 12-24, >24, plus Overall Average Hour Interval POTS – Residence POTS – Residence POTS – Residence POTS – Residence POTS – Business DESIGN YBX CENTREX ISDN UNE 1 Wire Loop with NP (Design and Non-Design) UNE 1 Qor Other with NP (Design and Non-Design) UNE Loop Other with NP (Design and Non-Design) UNE Loop Other with NP (Exclusions:	
 Order Activities of BST associated with internal or administrative use of local services D & F orders Business Rules: Measurement of interval of completion date and time by a field technician on dispatched orders, and SPM on the ducdate for non-dispatched orders; to the release of a notice to the CLEC/BST of the completion status. The field technician notifies the CLEC by telephone the work was complete and then he enters the completion information and completion time in his computer. This information switches through to the SOCS systems either completing the orde or rejecting the order to the Work Management Center (WMC). If the completion is rejected, it is manually corrected and then completed by the WMC. The notice is returned on each individual order submitted and as the notice is sent electronically, it can only be switched to those orders that were submitted by the CLEC electronically. Calculation: ∑ (Date and Time of Notice of Completion) – (Date and Time of Work Completion) / (Number of Orders Completed Reporting Period) Report Structure: CLEC Specific CLEC Aggregate (in development-expected release date 08/15/99 reporting) Level of Disaggregation: Reporting intervals in Hours: 0-1, 1-2, 2-4, 4-8, 8-12, 12-24, > 24, plus Overall Average Hour Interval Reported in categories of <10 line/circuits; > 10 line/circuits POTS - Residence POTS - Residence POTS - Residence POTS - Residence PBX CENTREX ISDN UNE 2 Wire Loop with NP (Design and Non-Design) UNE 12 Wire Loop with NP (Design and Non-Design) UNE Loop Other with NP (Design and Non-Design) UNE Loop Other with NP (Design and Non-Design) UNE Loop Other with NP (Design and Non-Design) Wine Other development) Local Transport (• Non	-mechanized Orders
 D & Forders Business Rules: Measurement of interval of completion date and time by a field technician on dispatched orders, and 5PM on the duct date for non-dispatched orders; to the release of a notice to the CLEC/BST of the completion status. The field technician notifies the CLEC by telephone the work was complete and then he enters the completion information and completion time in his computer. This information switches through to the SOCS systems either completing the order to the Work Management Center (WMC). If the completion is rejected, it is manually corrected and then completed by the WMC. The notice is returned on each individual order submitted and as the notice is sent electronically, it can only be switched to those orders that were submitted by the CLEC electronically. Calculation: Σ (Date and Time of Notice of Completion) – (Date and Time of Work Completion) / (Number of Orders Completed Reporting Period) Report Structure: CLEC Specific CLEC Specific CLEC Specific CLEC Specific CLEC Specific Reporting intervals in Hours: 0-1, 1-2, 2-4, 4-8, 8-12, 12-24, > 24, plus Overall Average Hour Interval Reporting intervals in Hours: 0-1, 1-2, 2-4, 4-8, 8-12, 12-24, > 24, plus Overall Average Hour Interval Reporting intervals in Hours: 0-1, 1-2, 2-4, 4-8, 8-12, 12-24, > 24, plus Overall Average Hour Interval Reporting intervals in Hours: 0-1, 1-2, 2-4, 4-8, 8-12, 12-24, > 24, plus Overall Average Hour Interval Potts – Residence POTs – Residence POTs – Business DESIGN PBX CENTREX ISDN UNE 2 Wire Loop with NP (Design and Non-Design) UNE Loop Other with NP (Design and Non-Design) UNE Loop Other with NP (Design and Non-Design) UNE Loop Other with NP (Design and Non-Design)<td>• Can</td><td>celled Service Orders</td>	• Can	celled Service Orders
Business Rules: Measurement of interval of completion date and time by a field technician on dispatched orders, and SPM on the duc date for non-dispatched orders; to the release of a notice to the CLEC/BST of the completion status. The field technician notifies the CLEC by telephone the work was complete and then he enters the completion information and completion time in his computer. This information switches through to the SOCS systems either completing the order or rejecting the order to the Work Management Center (WMC). If the completion is rejected, it is manually corrected and then completed by the WMC. The notice is returned on each individual order submitted and as the notice is sent electronically, it can only be switched to those orders that were submitted by the CLEC electronically. Calculation: Σ (Date and Time of Notice of Completion) – (Date and Time of Work Completion) / (Number of Orders Completed Reporting Period) Report Structure: • CLEC Specific • CLEC Aggregate (in development-expected release date 08/15/99 reporting) Level of Disaggregation: • Reporting intervals in Hours: 0-1, 1-2, 2-4, 4-8, 8-12, 12-24, >24, plus Overall Average Hour Interval • Reported in categories of <10 line/circuits; > 10 line/circuits > POTS – Residence > POTS – Residence > POTS – Business > DESIGN > BSDN > UNE 2 Wire Loop with NP (Design and Non-Design) > UNE 2 Wire Loop with NP (Design and Non-Design) > UNE 2 Wire Loop with NP (Design and Non-Design) > UNE Loop Other with NP (Design and Non-Design) <	Orde	er Activities of BST associated with internal or administrative use of local services
Measurement of interval of completion date and time by a field technician on dispatched orders, and 5PM on the ducdate for non-dispatched orders; to the release of a notice to the CLEC/BST of the completion status. The field technician notifies the CLEC by telephone the work was complete and then he enters the completion information and completion time in his computer. This information switches through to the SOCS systems either completing the order or rejecting the order to the Work Management Center (WMC). If the completion is rejected, it is manually corrected and then completed by the WMC. The notice is returned on each individual order submitted and as the notice is sent electronically, it can only be switched to those orders that were submitted by the CLEC electronically. Calculation: ∑ (Date and Time of Notice of Completion) – (Date and Time of Work Completion) / (Number of Orders Completed Report Structure: • CLEC Specific • CLEC Aggregate • BST Aggregate (in development-expected release date 08/15/99 reporting) Level of Disaggregation: • Reporting intervals in Hours: 0-1, 1-2, 2-4, 4-8, 8-12, 12-24, > 24, plus Overall Average Hour Interval • Reporting intervals in Hours: 0-1, 1-2, 2-4, 4-8, 8-12, 12-24, > 24, plus Overall Average Hour Interval • Product Reporting Levels > POTS – Residence > POTS – Business > DESIGN > DESIGN > UNE 2 Wire Loop with NP (Design and Non-Design) > UNE 2 Wire Loop with NP (Design and Non-Design) > UNE 2 Wire Loop without NP (Design and Non-Design) > UNE Loop Other without NP (Design and Non-Design)	• D&	Forders
date for non-dispatched orders; to the release of a notice to the CLEC/BST of the completion status. The field technician notifies the CLEC by telephone the work was complete and then he enters the completion information and completion time in his computer. This information switches through to the SOCS systems either completing the orde or rejecting the order to the Work Management Center (WMC). If the completion is rejected, it is manually corrected and then completed by the WMC. The notice is returned on each individual order submitted and as the notice is sent electronically, it can only be switched to those orders that were submitted by the CLEC electronically. Calculation: Σ (Date and Time of Notice of Completion) – (Date and Time of Work Completion) / (Number of Orders Completed Reporting Period) Report Structure: • CLEC Specific • CLEC Specific • CLEC Aggregate • BST Aggregate (in development-expected release date 08/15/99 reporting) Level of Disaggregation: • Reporting intervals in Hours: 0-1, 1-2, 2-4, 4-8, 8-12, 12-24, > 24, plus Overall Average Hour Interval • Reported in categories of <10 line/circuits; > 10 line/circuits > POTS – Residence > POTS – Business > DESIGN > DESIGN > PBX > CENTREX > ISDN > UNE 2 Wire Loop with NP (Design and Non-Design) > UNE 2 Wire Loop without NP (Design and Non-Design) > UNE Loop Other with NP (Design and Non-Design) > UNE Coop other with NP (Design and Non-Design) > UNE Loop Other with NP		
Calculation: ∑ (Date and Time of Notice of Completion) – (Date and Time of Work Completion) / (Number of Orders Completed Reporting Period) Report Structure: • CLEC Specific • CLEC Aggregate • BST Aggregate (in development-expected release date 08/15/99 reporting) Level of Disaggregation: • Reporting intervals in Hours: 0-1, 1-2, 2-4, 4-8, 8-12, 12-24, > 24, plus Overall Average Hour Interval • Reported in categories of <10 line/circuits; > 10 line/circuits • Product Reporting Levels > POTS – Residence > POTS – Business > DESIGN > PBX > CENTREX > ISDN > UNE 2 Wire Loop with NP (Design and Non-Design) > UNE 2 Wire Loop without NP (Design and Non-Design) > UNE Loop Other with NP (Design and Non-Design) > UNE Loop Other with NP (Design and Non-Design) > UNE Loop Other without NP (Design and Non-Design) > UNE Loop Other without NP (Design and Non-Design) > UNE Loop Other without NP (Design and Non-Design) > UNE Loop Other without NP (Design and Non-Design) > UNE Loop Other without NP (Design and Non-Design) > UNE Loop Other without NP (Design and Non-Design) > UNE Local Transport (Under development)	date for r technicia completion or rejecti and then	non-dispatched orders; to the release of a notice to the CLEC/BST of the completion status. The field n notifies the CLEC by telephone the work was complete and then he enters the completion information and on time in his computer. This information switches through to the SOCS systems either completing the order ng the order to the Work Management Center (WMC). If the completion is rejected, it is manually corrected completed by the WMC. The notice is returned on each individual order submitted and as the notice is sent
 Σ (Date and Time of Notice of Completion) – (Date and Time of Work Completion) / (Number of Orders Completed Reporting Period) Report Structure: CLEC Specific CLEC Aggregate BST Aggregate (in development-expected release date 08/15/99 reporting) Level of Disaggregation: Reporting intervals in Hours: 0-1, 1-2, 2-4, 4-8, 8-12, 12-24, > 24, plus Overall Average Hour Interval Reported in categories of <10 line/circuits; > 10 line/circuits Product Reporting Levels > POTS – Residence > POTS – Business > DESIGN > PBX > CENTREX > ISDN > UNE 2 Wire Loop with NP (Design and Non-Design) > UNE 2 Wire Loop without NP (Design and Non-Design) > UNE Loop Other with NP (Design and Non-Design) > UNE Loop Other without NP (Design and Non-Design) > UNE Loop Other without NP (Design and Non-Design) > UNE Loop Other without NP (Design and Non-Design) > UNE Loop Other without NP (Design and Non-Design) > UNE Loop Other without NP (Design and Non-Design) > UNE Loop Other without NP (Design and Non-Design) > UNE Loop Other without NP (Design and Non-Design) > UNE Loop Other without NP (Design and Non-Design) > UNE Code (Under development) > Local Transport (Under development) > Combos (Under development) 		
Report Structure: • CLEC Specific • CLEC Aggregate • BST Aggregate (in development-expected release date 08/15/99 reporting) Level of Disaggregation: • Reporting intervals in Hours: 0-1, 1-2, 2-4, 4-8, 8-12, 12-24, > 24, plus Overall Average Hour Interval • Reported in categories of <10 line/circuits; > 10 line/circuits • Product Reporting Levels > POTS - Residence > POTS - Business > DESIGN > PBX > CENTREX > ISDN > UNE 2 Wire Loop with NP (Design and Non-Design) > UNE 2 Wire Loop without NP (Design and Non-Design) > UNE Loop Other with NP (Design and Non-Design) > UNE Loop Other without NP (Design and Non-Design) > UNE Loop Other without NP (Design and Non-Design) > UNE Loop Other without NP (Design and Non-Design) > UNE Loop Other without NP (Design and Non-Design) > UNE Loop Other without NP (Design and Non-Design) > UNE Loop Other without NP (Design and Non-Design) > UNE Loop Other without NP (Design and Non-Design) > UNE Loop Other without NP (Design and Non-Design) > UNE Loop Other development) > Local Transport (Under development) > Combos (Under development)		
Report Structure: • CLEC Specific • CLEC Aggregate • BST Aggregate (in development-expected release date 08/15/99 reporting) Level of Disaggregation: • Reporting intervals in Hours: 0-1, 1-2, 2-4, 4-8, 8-12, 12-24, > 24, plus Overall Average Hour Interval • Reported in categories of <10 line/circuits; > 10 line/circuits • Product Reporting Levels > POTS - Residence > POTS - Business > DESIGN > PBX > CENTREX > ISDN > UNE 2 Wire Loop with NP (Design and Non-Design) > UNE 2 Wire Loop without NP (Design and Non-Design) > UNE Loop Other with NP (Design and Non-Design) > UNE Loop Other with NP (Design and Non-Design) > UNE Loop Other with NP (Design and Non-Design) > UNE Loop Other with NP (Design and Non-Design) > UNE Loop Other with NP (Design and Non-Design) > UNE Loop Other without NP (Design and Non-Design) > UNE Loop Other without NP (Design and Non-Design) > UNE Loop Other without NP (Design and Non-Design) > UNE Cher (Design and Non-Design) > UNE Cher (Design and Non-Design) > UNE Cher (Design and Non-Design) > Local Transport (Under development) <t< td=""><td></td><td></td></t<>		
 CLEC Specific CLEC Aggregate BST Aggregate (in development-expected release date 08/15/99 reporting) Level of Disaggregation: Reporting intervals in Hours: 0-1, 1-2, 2-4, 4-8, 8-12, 12-24, > 24, plus Overall Average Hour Interval Reported in categories of <10 line/circuits; > 10 line/circuits Product Reporting Levels > POTS - Residence > POTS - Business > DESIGN > PBX > CENTREX > ISDN > UNE 2 Wire Loop with NP (Design and Non-Design) > UNE 2 Wire Loop without NP (Design and Non-Design) > UNE Loop Other with NP (Design and Non-Design) > UNE Loop Other with NP (Design and Non-Design) > UNE Loop Other with NP (Design and Non-Design) > UNE Loop Other with NP (Design and Non-Design) > UNE Loop Other with NP (Design and Non-Design) > UNE Loop Other with NP (Design and Non-Design) > UNE Loop Other with NP (Design and Non-Design) > UNE Loop Other with NP (Design and Non-Design) > UNE Loop Other with VP (Design and Non-Design) > UNE Loop Other with VP (Design and Non-Design) > UNE Loop Other with VP (Design and Non-Design) > UNE Comber (Under development) > Combos (Under development) 		
 CLEC Aggregate BST Aggregate (in development-expected release date 08/15/99 reporting) Level of Disaggregation: Reporting intervals in Hours: 0-1, 1-2, 2-4, 4-8, 8-12, 12-24, > 24, plus Overall Average Hour Interval Reported in categories of <10 line/circuits; > 10 line/circuits Product Reporting Levels POTS - Residence POTS - Business DESIGN PBX CENTREX ISDN UNE 2 Wire Loop with NP (Design and Non-Design) UNE 2 Wire Loop without NP (Design and Non-Design) UNE Loop Other with NP (Design and Non-Design) UNE Loop Other without NP (Design and Non-Design) UNE Composition (Under development) Local Transport (Under development) Combos (Under development) 	-	
 BST Aggregate (in development-expected release date 08/15/99 reporting) Level of Disaggregation: Reporting intervals in Hours: 0-1, 1-2, 2-4, 4-8, 8-12, 12-24, > 24, plus Overall Average Hour Interval Reported in categories of <10 line/circuits; > 10 line/circuits Product Reporting Levels POTS – Residence POTS – Business DESIGN PBX CENTREX ISDN UNE 2 Wire Loop with NP (Design and Non-Design) UNE 2 Wire Loop without NP (Design and Non-Design) UNE 2 Wire Loop other with NP (Design and Non-Design) UNE Loop Other with NP (Design and Non-Design) UNE Loop Other without NP (Design and Non-Design) UNE Loop Other without NP (Design and Non-Design) Switching (Under development) Local Transport (Under development) Combos (Under development) 		-
 Level of Disaggregation: Reporting intervals in Hours: 0-1, 1-2, 2-4, 4-8, 8-12, 12-24, > 24, plus Overall Average Hour Interval Reported in categories of <10 line/circuits; > 10 line/circuits Product Reporting Levels POTS - Residence POTS - Business DESIGN PBX CENTREX ISDN UNE 2 Wire Loop with NP (Design and Non-Design) UNE 2 Wire Loop without NP (Design and Non-Design) UNE 2 Wire Loop without NP (Design and Non-Design) UNE Loop Other without NP (Design and Non-Design) Switching (Under development) Local Transport (Under development) Combos (Under development) 		
 Reporting intervals in Hours: 0-1, 1-2, 2-4, 4-8, 8-12, 12-24, > 24, plus Overall Average Hour Interval Reported in categories of <10 line/circuits; > 10 line/circuits Product Reporting Levels POTS - Residence POTS - Business DESIGN PBX CENTREX ISDN UNE 2 Wire Loop with NP (Design and Non-Design) UNE 2 Wire Loop without NP (Design and Non-Design) UNE 2 Wire Loop without NP (Design and Non-Design) UNE Loop Other with NP (Design and Non-Design) Switching (Under development) Local Transport (Under development) Combos (Under development) 		
 Reported in categories of <10 line/circuits; > 10 line/circuits Product Reporting Levels POTS – Residence POTS – Business DESIGN PBX CENTREX ISDN UNE 2 Wire Loop with NP (Design and Non-Design) UNE 2 Wire Loop without NP (Design and Non-Design) UNE Loop Other with NP (Design and Non-Design) UNE Loop Other with NP (Design and Non-Design) UNE Loop Other without NP (Design and Non-Design) UNE Combot (Under development) Local Transport (Under development) Combos (Under development) 		
 Product Reporting Levels POTS - Residence POTS - Business DESIGN PBX CENTREX ISDN UNE 2 Wire Loop with NP (Design and Non-Design) UNE 2 Wire Loop without NP (Design and Non-Design) UNE Loop Other with NP (Design and Non-Design) UNE Loop Other without NP (Design and Non-Design) UNE Cother (Design and Non-Design) Switching (Under development) Local Transport (Under development) Combos (Under development) 		
 POTS - Residence POTS - Business DESIGN PBX CENTREX ISDN UNE 2 Wire Loop with NP (Design and Non-Design) UNE 2 Wire Loop without NP (Design and Non-Design) UNE Loop Other with NP (Design and Non-Design) UNE Loop Other without NP (Design and Non-Design) Switching (Under development) Local Transport (Under development) Combos (Under development) 	-	•
 POTS - Business DESIGN PBX CENTREX ISDN UNE 2 Wire Loop with NP (Design and Non-Design) UNE 2 Wire Loop without NP (Design and Non-Design) UNE Loop Other with NP (Design and Non-Design) UNE Loop Other without NP (Design and Non-Design) UNE Loop Other without NP (Design and Non-Design) Switching (Under development) Local Transport (Under development) Combos (Under development) 		
 DESIGN PBX CENTREX ISDN UNE 2 Wire Loop with NP (Design and Non-Design) UNE 2 Wire Loop without NP (Design and Non-Design) UNE Loop Other with NP (Design and Non-Design) UNE Loop Other without NP (Design and Non-Design) UNE Loop Other without NP (Design and Non-Design) Switching (Under development) Local Transport (Under development) Combos (Under development) 		
 PBX CENTREX ISDN UNE 2 Wire Loop with NP (Design and Non-Design) UNE 2 Wire Loop without NP (Design and Non-Design) UNE Loop Other with NP (Design and Non-Design) UNE Loop Other without NP (Design and Non-Design) UNE Loop Other without NP (Design and Non-Design) Switching (Under development) Local Transport (Under development) Combos (Under development) 		
 CENTREX ISDN UNE 2 Wire Loop with NP (Design and Non-Design) UNE 2 Wire Loop without NP (Design and Non-Design) UNE Loop Other with NP (Design and Non-Design) UNE Loop Other without NP (Design and Non-Design) UNE Loop Other (Design and Non-Design) UNE Other (Design and Non-Design) Switching (Under development) Local Transport (Under development) Combos (Under development) 		
 ISDN UNE 2 Wire Loop with NP (Design and Non-Design) UNE 2 Wire Loop without NP (Design and Non-Design) UNE Loop Other with NP (Design and Non-Design) UNE Loop Other without NP (Design and Non-Design) UNE Loop Other (Design and Non-Design) UNE Other (Design and Non-Design) Switching (Under development) Local Transport (Under development) Combos (Under development) 		
 UNE 2 Wire Loop with NP (Design and Non-Design) UNE 2 Wire Loop without NP (Design and Non-Design) UNE Loop Other with NP (Design and Non-Design) UNE Loop Other without NP (Design and Non-Design) UNE Other (Design and Non-Design) UNE Other (Design and Non-Design) Switching (Under development) Local Transport (Under development) Combos (Under development) 		
 UNE 2 Wire Loop without NP (Design and Non-Design) UNE Loop Other with NP (Design and Non-Design) UNE Loop Other without NP (Design and Non-Design) UNE Other (Design and Non-Design) Switching (Under development) Local Transport (Under development) Combos (Under development) 		
 UNE Loop Other with NP (Design and Non-Design) UNE Loop Other without NP (Design and Non-Design) UNE Other (Design and Non-Design) Switching (Under development) Local Transport (Under development) Combos (Under development) 		
 UNE Loop Other without NP (Design and Non-Design) UNE Other (Design and Non-Design) Switching (Under development) Local Transport (Under development) Combos (Under development) 		
 Switching (Under development) Local Transport (Under development) Combos (Under development) 	≻	
 Local Transport (Under development) Combos (Under development) 	\succ	
 Combos (Under development) 		
	-	
NP (Linder development as senarate category)		
Local Interconnection Trunks		
 Geographic Scope State, Region, and further geographic disaggregation (MSA) as required by State Commission Order 		

> State, Region, and further geographic disaggregation (MSA) as required by State Commission Order

.

PROVISIONING - (Average Completion Notice Interval- Continued)

DATA RETAINED RELATING TO CLEC EXPERIENCE	DATA RETAINED RELATING TO BST EXPERIENCE
 Report Month CLEC Order Number Work Completion Date Work Completion Time Completion Notice Availability Date Completion Notice Availability Time Service Type Activity Type Geographic Scope 	 Report Month Service Order Number Work Completion Date Work Completion Time Completion Notice Availability Date Completion Notice Availability Time Service Type Activity Type Geographic Scope
NOTE: Code in parentheses is the corresponding header found in the raw data file.	NOTE: Code in parentheses is the corresponding header found in the raw data file.
Retail Analog/Benchmark: Retail Analog	

1

. _ ..__

, ;

.

PROVISIONING

Coordinated Customer Conversions	
Definition:	
This category measures the average time it takes BST to	disconnect an unbundled loop from the BST switch and
cross connect it to a CLEC's equipment. This measurem	nent applies to service orders with and without NP, and
where the CLEC has requested BST to provide a coordin	nated cutover.
Exclusions:	
 Any order canceled by the CLEC will be excluded to 	
 Delays due to CLEC following disconnection of the 	
Unbundled Loops where there is no existing subscription	iber loop
Business Rules:	
Where the service order includes NP, the interval includ	es the total time for the cutover including the translation
time to place the line back in service on the ported line.	
the service order and then divided by items worked in th	at time to give the average per item interval for each
service order.	
Calculation:	
Σ [(Completion Date and Time for Cross Connection of	
an Unbundled Loop)] / Total Number of Unbundled Loo	op Items for the reporting period.
leport Structure:	
CLEC Specific	
CLEC Aggregate	
•	
evel of Disaggregation:	
 Reported in intervals <=5 minutes; >5,<15 minutes 	s; >15 minutes, plus Overall Average interval
 Product Reporting Levels 	
UNE Loops without NP	
UNE Loops with NP	
Geographic Scope	
 State, Region, and further geographic disaggree 	egation as required by State Commission Order
DATA RETAINED RELATING TO CLEC	DATA RETAINED RELATING TO BST
<u>EXPERIENCE</u>	EXPERIENCE
Report Month	 No BST Analog Exists
CLEC Order Number	
• Committed Due Date (DD)	
 Service Type (CLASS_SVC_DESC) 	
Cutover Start Time	
Cutover Completion time	
• Portability start and completion times (NP Orders)	
• Total Items	
NOTE: Code in parentheses is the corresponding header found in the raw data file.	
	the second se

Benchmark under development.

.,

PROVISIONING

Report/Me	
	sioning Troubles within 30 days of Service Order Activity
Definition:	
	Provisioning Troubles within 30 days of Installation measures the quality and accuracy of installation
activities	
Exclusions:	
	celed Service Orders
	er Activities of BST or the CLEC associated with internal or administrative use of local services (R
	ers, Test Orders, etc.)
	F orders
Business R	
Measure	s the quality and accuracy of completed orders. The first trouble report from a service order after
completi	on is counted in this measure. Subsequent trouble reports are measured in Repeat Report Rate. Reports
	lated searching in the prior report period for completed service orders and following 30 days after
	on for a trouble report. rders are excluded as there is no subsequent activity following a disconnect.
Calculation	
	sioning Troubles within 30 days of Service Order Activity = Σ (Trouble reports on all completed orders \Box
	following service order(s) completion) / (All Service Orders completed in the calendar month) X 100
Report Stru	
	EC Specific
	EC Aggregate
	C Aggregate
	saggregation:
	orted in categories of <10 line/circuits; > 10 line/circuits
•	patch / No Dispatch
	duct Reporting Levels
	POTS – Residence
	POTS – Business
	DESIGN
	PBX
	CENTREX
×	ISDN
>	UNE 2 Wire Loop with NP (Design and Non-Design)
>	UNE 2 Wire Loop without NP (Design and Non-Design)
>	UNE Loop Other with NP (Design and Non-Design)
	UNE Loop Other without NP (Design and Non-Design)
≻	UNE Other (Design and Non-Design)
\triangleright	Switching (Under development)
Þ	Local Transport (Under development)
Þ	Combos (Under development)
\triangleright	NP (Under development as separate category)
\triangleright	Local Interconnection Trunks
>	Geographic Scope
×	State, Region, and further geographic disaggregation (MSA) as required by State Commission Order

.

PROVISIONING - (% Provisioning Troubles within 30 days of Service Order Activity - Continued)

DATA RETAINED RELATING TO CLEC EXPERIENCE	DATA RETAINED RELATING TO BST EXPERIENCE
 Report Month CLEC Order Number and PON Order Submission Date(TICKET_ID) Order Submission Time (TICKET_ID) Status Type Status Notice Date Standard Order Activity Geographic Scope NOTE: Code in parentheses is the corresponding header found in the raw data file.	 Report Month BST Order Number Order Submission Date Order Submission Time Status Type Status Notice Date Standard Order Activity Geographic Scope
Retail Analog/Benchmark:	
CLEC Residence Resale / BST Residence Retail CLEC Business Resale / BST Business Retail CLEC Design / BST Design CLEC PBX, CENTREX, ISDN/ BST PBX, CENT Interconnection Trunks-CLEC / Interconnection Tr UNEs-Retail Analog (Under Development at this t	runks —BST

.

) {

PROVISIONING

Report/N	Aeasurement :
	Service Order Cycle Time (TSOCT) (under development 3Q99)
Definitio	
	s a new measurement under development to measure the total service order cycle time from receipt of a valid
	e order request to the completion of the service order.
Exclusio	
	Canceled Service Orders
-	Order Activities of BST or the CLEC associated with internal or administrative use of local services
	Record Orders, Test Orders, etc.)
	(Disconnect) and F (From) orders. (From is disconnect side of a move order when the customer moves to a
	ew address).
	L" Appointment coded orders (where the customer has requested a later than offered interval)
• 0	Orders with CLEC/Subscriber caused delays or CLEC/Subscriber requested due date changes.
Business	
	nterval is determined for each order processed during the reporting period. This measurement combines two
	s: FOC (Firm Order Confirmation) with Average Order Completion Interval.
This i	nterval starts with the receipt of a valid service order request and stops when the technician or system
comp	letes the order in SOCS. Elapsed time for each order is accumulated for each reporting dimension. The
accun	nulated time for each reporting dimension is then divided by the associated total number of orders completed
Calculat	
Total	Service Order Cycle Time
	r development)
Report S	Structure:
• (CLEC Specific
• (CLEC Aggregate
• E	BST Aggregate
Level of	Disaggregation:
• 1	SDN Orders included in Non Design - GA Only
• [Dispatch/No Dispatch categories applicable to all levels except trunks.
• I	ntervals under development
• F	Product Reporting Levels
	Interconnection Trunks
	POTS – Residence
	POTS – Business
	> DESIGN
	> PBX
	> CENTREX
	ISDN INFO Wind Long with NP (Design and New Design)
	UNE 2 Wire Loop with NP (Design and Non-Design) UNE 2 Wire Loop with out ND (Design and Non-Design)
	 UNE 2 Wire Loop without NP (Design and Non-Design) UNE Loop Other with NP (Design and Non-Design)
	 UNE Loop Other with NP (Design and Non-Design) UNE Loop Other without NP (Design and Non-Design)
	 UNE Other (Design and Non-Design) UNE Other (Design and Non-Design)
	Switching (Under development)
	 Local Transport (Under development)
	Combos (Under development)
	 NP (Under development as separate category)
	 Local Interconnection Trunks
\triangleright	Geographic Scope
	> State, Region and further geographic disaggregation as required by State Commission Order

PROVISIONING - (Total Service Order Cycle Time (TSOCT) - Continued

DATA RETAINED RELATING TO CLEC EXPERIENCE	DATA RETAINED RELATING TO BST EXPERIENCE
 Report Month Interval for FOC CLEC Company Name Order Number (PON) Submission Date & Time (TICKET_ID) Completion Date (CMPLTN_DT) Service Type (CLASS_SVC_DESC) Geographic Scope NOTE: Code in parentheses is the corresponding header found in the raw data file.	 Report Month CLEC Order Number Order Submission Date & Time Order Completion Date & Time -Service Type Geographic Scope
Retail Analog/Benchmark	
Under development (BST retail analog available at t	his time would be Average Completion Interval)

٠

L.

्र १

MAINTENANCE & REPAIR

Report/Measurement: Missed Repair Appointments		
Definition:		
The percent of trouble reports not cleared by the c	ommitted date and time	
Exclusions:		
Trouble tickets canceled at the CLEC request. DST trouble are and a with interval.		
BST trouble reports associated with internal of the second s		
Customer Provided Equipment (CPE) trouble	s or CLEC Equipment Trouble.	
Business Rules:	1. t. d. t	
the date and time that BST personnel clear the trou	lished when the repair report is received. The cleared time is uble and closes the trouble report in his Computer Access	
Terminal (CAT) or workstation. If this is after the	Commitment time, the report is flagged as a "Missed	
	hen the data for this measure is collected for BST and a CLEC,	
it can be used to compare the percentage of the tin	ne repair appointments are missed due to BST reasons. Note:	
	in the POTS environment. Specials and Trunk intervals are	
standard interval appointments of no greater than 2	24 hours.	
Calculation:		
Percentage of Missed Repair Appointments = Σ (C	Count of Customer Troubles Not Cleared by the	
Quoted Commitment Date and Time) / Σ (Total T	rouble reports closed in Reporting Period) X 100	
Report Structure:		
CLEC Specific		
CLEC Aggregate		
BST Aggregate		
Level of Disaggregation:		
ISDN Troubles included in Non-Design – GA C	DNLY	
Product Reporting Levels		
POTS – Residence, Business		
> Design		
PBX, CENTREX and ISDN	∧;)	
UNE 2 Wire Loop (Design and Non – D UNE Loop (Charles and Non – Design		
 UNE Loop Other (Design and Non Design) UNE Other (Design and Non – Design) 	gn)	
 Switching, Local Transport and Combos 	s (under development)	
 Switching, Eocal Transport and Combos Local Interconnection Trunks 	s (under development)	
 Dispatch/No Dispatch categories applicable to 	a all product levels	
 Geographic Scope 		
	saggregation as required by State Commission Order (e.g.	
Metropolitan Service Area - MSA)	subgregation as required by battle commission order (e.g.	
DATA RETAINED RELATING TO CLEC	DATA RETAINED RELATING TO BST	
EXPERIENCE	EXPERIENCE	
Report Month	Report Month	
CLEC Company Name	BST Company Code	
• Submission Date & Time (TICKET_ID)	Submission Date & Time	
Completion Date (CMPLTN_DT)	Completion Date	
• Service Type (CLASS_SVC_DESC)	• Service Type	
 Disposition and Cause (CAUSE_CD & 	Disposition and Cause (Non-Design /	
CAUSE_DESC)	Non-Special Only)	
Geographic Scope	Trouble Code (Design and Trunking Services)	
	Geographic Scope	
NOTE: Code in parentheses is the corresponding		
header found in the raw data file.		

•

MAINTENANCE & REPAIR - (Missed Repair Appointments - Continued)

Retail Analog/Benchmark

CLEC Residence-Resale / BST Residence-Retail

CLEC Business-Resale / BST Business-Retail

CLEC Design-Resale / BST Design-Retail

CLEC PBX, Centrex, and ISDN Resale/ BST PBX, Centrex, and ISDN Retail

CLEC Trunking-Resale / BST Trunking-Retail

UNEs - Retail Analog (under development at this time.)

> ;

MAINTENANCE & REPAIR

Report/Measurement: Customer Trouble Report Rate	
Definition:	
Initial and repeated customer direct or referred troubles rep	orted within a calendar month per 100 lines / airquite in
service.	orted within a calendar month per 100 mics/ circuits in
Exclusions:	······································
Trouble tickets canceled at the CLEC request.	
	vice
BST trouble reports associated with administrative served as a classical server (CDE) troubles on CLE.	
Customer provided Equipment (CPE) troubles or CLE Business Rules:	c equipment troubles.
	a the number of maintenance initial and reported
Customer Trouble Report Rate is computed by accumulatin trouble reports during the reporting period. The resulting nu	
"number of service" lines, ports or combination of existing	
report month.	to the CLEC's and BST respectively at the end of the
Calculation:	· · · · · · · · · · · · · · · · · · ·
Customer Trouble Report Rate = (Count of Initial and Report	exted Trouble Reports in the Current
Period) / (Number of Service Access Lines in service at En	
Report Structure:	
CLEC Specific	
CLEC Aggregate	
BST Aggregate.	
Level of Disaggregation:	· · · · · · · · · · · · · · · · · · ·
ISDN Troubles included in Non Design – GA Only	
 Product Reporting Levels 	
 POTS Residence and Business 	
 Design 	
PBX, CENTREX, and ISDN	
UNE 2 Wire Loop (Design and Non – Design)	
UNE Loop Other (Design and Non – Design)	
UNE Other (Design and Non – Design)	
Switching , Local Transport, and Combos (under	development)
Local Interconnection Trunks	1 /
• Dispatch/No Dispatch categories applicable to all prod	uct levels
Geographic Scope	
State, Region and further geographic disaggregat	ion as required by State Commission Order (e.g.
Metropolitan Service Area - MSA)	1
DATA RETAINED RELATING TO CLEC	DATA RETAINED RELATING TO BST
EXPERIENCE	EXPERIENCE
Report Month	Report Month
CLEC Company Name	BST Company Code
• Ticket Submission Date & Time (TICKET_ID)	 Ticket Submission Date & Time
Ticket Completion Date (CMPLTN DT)	Ticket Completion Date
Service Type (CLASS_SVC_DESC)	Service Type
 Disposition and Cause (CAUSE_CD & CAUSE_DESC) 	 Disposition and Cause (Non-Design / Non- Special Only)
• # Service Access Lines in Service at the end of period	Trouble Code (Design and Trunking Services)
Geographic Scope	 # Service Access Lines in Service at the end of period
NOTE: Code in parentheses is the corresponding header found in the raw data file.	Geographic Scope

.

-

MAINTENANCE & REPAIR - (Customer Trouble Report Rate - Continued)

Retail Analog/Benchmark:

1

CLEC Residence-Resale / BST Residence -Retail

CLEC Business-Resale / BST Business-Retail

CLEC Design-Resale / BST Design-Retail

CLEC PBX, Centrex and ISDN Resale/ BST PBX, Centrex, and ISDN Retail

CLEC Trunking-Resale / BST Trunking-Retail

UNEs - Retail Analog (under development at this time)

;

MAINTENANCE & REPAIR

Report/Mea	ance Average Duration
Definition:	
	rage duration of Customer Trouble Reports from the receipt of the Customer Trouble Report to the time
	le report is cleared.
Exclusions:	
	le reports canceled at the CLEC request
	rouble reports associated with administrative service
	mer Provided Equipment (CPE) troubles or CLEC Equipment Troubles.
	le reports greater than 10 days
Business Ri	
	rage Duration the clock starts on the date and time of the receipt of a correct repair request. The clock
stops on	the date and time the service is restored (when the technician completes the trouble ticket on his/her work system).
Calculation	· · · · · · · · · · · · · · · · · · ·
Mainten	ance Average Duration = Σ (Date and Time of Service Restoration) – (Date and Time Trouble Ticket was
	Σ (Total Closed Troubles in the reporting period)
Report Stru	
CLE	C Specific
	Aggregate
	C Aggregate
	aggregation:
	roubles included in Non Design – GA Only
	luct Reporting Levels
>	POTS-Residence and Business
×	Design
2	PBX, CENTREX, and ISDN
≻	UNE 2 Wire Loop (Design Non – Design)
\succ	UNE Loop Other (Design Non – Design)
\triangleright	UNE Other (Design Non – Design)
\triangleright	Switching, Local Transport and Combos (under development)
≻	Local Interconnection Trunks
 Dist 	patch/No Dispatch categories applicable to all product levels
	graphic Scope
>	State, Region and further geographic disaggregation as required by State Commission Order (e.g. Metropolitan Service Area – MSA)

•

÷

DATA RETAINED RELATING TO CLEC EXPERIENCE	DATA RETAINED RELATING TO BST EXPERIENCE
 Report Month Total Tickets (LINE_NBR) CLEC Company Name Ticket Submission Date & Time (TIME_ID) Ticket Completion Date (CMPLTN_DT Service Type (CLASS_SVC_DESC) Disposition and Cause (CAUSE_CD & CAUSE_DESC) Geographic Scope NOTE: Code in parentheses is the corresponding header found in the raw data file. 	 Report Month Total Tickets BST Company Code Ticket Submission Date Ticket submission Time Ticket completion Date Ticket Completion Time Total Duration Time Service Type Disposition and Cause (Non – Design / Non-Special Only) Trouble Code (Design and Trunking Services) Geographic Scope
Retail Analog/Benchmark: CLEC Residence-Resale / BST Residence-Resale CLEC Business-Resale / BST Business-Retail CLEC Design-Resale / BST Design-Retail CLEC PBX, Centrex and ISDN Resale / BST PB CLEC Trunking-Resale /BST Trunking-Retail UNEs - Retail Analog (under development at this	X, Centrex and ISDN Retail

ı

MAINTENANCE & REPAIR - (Maintenance Average Duration - Continued)

•

,` ;

MAINTENANCE & REPAIR

Report/Measurement:	
Percent Repeat Troubles within 30 Days	
Definition:	
Trouble reports on the same line/circuit as a previo	ous trouble report received within 30 calendar days as a percent
of total troubles reported.	
Exclusions:	
Trouble Reports canceled at the CLEC reques	st
BST Trouble Reports associated with adminis	
Customer Provided Equipment (CPE) Trouble	
Business Rules:	
Includes Customer trouble reports received within	30 days of an original Customer trouble report.
Calculation:	· · · · · · · · · · · · · · · · · · ·
Percentage of Missed Repair Appointments = (Co	unt of Customer Troubles where more than one trouble report
	inuous 30 days) / (Total Trouble Reports Closed in Reporting
Period) X 100	
Report Structure:	
CLEC Specific	· · · · · · · · · · · · · · · · · · ·
CLEC Aggregate	
BST Aggregate	
Level of Disaggregation:	
ISDN Troubles included in Non Design - GA	Dnly
Product Reporting Levels	v
POTS Residence and Business	
Design	
PBX, CENTREX and ISDN	
UNE 2 Wire Loop (Design and Non – D	Design)
UNE Loop Other (Design and Non – D	esign)
UNE Other (Design Non – Design)	
Switching, Local Transport and Combos	s (under development)
Local Interconnection Trunks	
 Dispatch/No Dispatch categories applicable to 	o all product levels
Geographic Scope	
	saggregation as required by State Commission Order (e.g.
Metropolitan Service Area - MSA)	
DATA RETAINED RELATING TO CLEC	DATA RETAINED RELATING TO BST
<u>EXPERIENCE</u>	EXPERIENCE
Report Month	Report Month
 Total Tickets (LINE_NBR) 	Total Tickets
CLEC Company Name	BST Company Code
 Ticket Submission Date & Time 	Ticket Submission Date
(TICKET_ID)	Ticket Submission Time
 Ticket Completion Date (CMPLTN_DT) 	Ticket Completion Date
Total and Percent Repeat Trouble Reports	Ticket Completion Time
within 30 Days (TOT_REPEAT)	Total and Percent Repeat Trouble Reports
• Service Type	within 30 Days
Disposition and Cause (CAUSE_CD &	Service Type
CAUSE_DESC)	 Disposition and Cause (Non – Design/
Geographic Scope	Non-Special only)
NOTE Cale manufactor to the P	Trouble Code (Design and
NOTE: Code parentheses is the corresponding header format found in the raw data file.	Trunking Services)
neauer tormat tound in the raw data file.	Geographic Scope

-

MAINTENANCE & REPAIR - (Percent Repeat Troubles within 30 Days - Continued)

Retail Analog/Benchmark:

CLEC Residence-Resale / BST Residence-Retail

CLEC Business- Resale / BST Business-Retail

CLEC Design-Resale / BST Design-Retail

CLEC PBX, Centrex and ISDN Resale / BST PBX, Centrex and ISDN Retail

CLEC Trunking-Resale / BST Trunking-Retail

UNEs - Retail Analog (under development at this time)

) 4

MANTENANCE & REPAIR

Report/Measurement: Out of Service (OOS) > 24 Hours	
Definition:	
	be called or cannot call out) the percentage of troubles cleared
in excess of 24 hours. (All design services are con	
Exclusions:	
	· · · · · · · · · · · · · · · · · · ·
Trouble Reports canceled at the CLEC reques	
BST Trouble Reports associated with adminis	
Customer Provided Equipment (CPE) Trouble	es or CLEC Equipment Troubles.
Business Rules:	to have the survey of 24 hours. The shall begins when the
trouble report is created in LMOS and the trouble	nd cleared in excess of 24 hours. The clock begins when the
Calculation:	is counted if the time exceeds 24 hours.
	as OOS > 24 Hours) / Total OOS Troubles in Reporting Baried)
X 100	es OOS > 24 Hours) / Total OOS Troubles in Reporting Period)
Report Structure:	
CLEC Specific	
BST Aggregate	
CLEC Aggregate.	
Level of Disaggregation:	
ISDN Troubles included in Non Design – GA (Dnly
 Product Reporting Levels 	
POTS Residence and Business	
Design	
PBX and CENTREX and ISDN	
UNE 2 Wire Loop (Design and Non – D	
UNE Loop Other (Design and Non - De	esign)
UNE Other (Design and Non – Design)	
Switching, Local Transport and Combos	s (under development)
Local Interconnection Trunks	-11
Dispatch/No Dispatch categories applicable to a	an product levels
 Geographic Scope State. Region and further geographic dis 	aggregation as required by State Commission Order (e.g.
Metropolitan Service Area - MSA)	saggregation as required by State Commission Order (e.g.
DATA RETAINED RELATING TO CLEC	DATA RETAINED RELATING TO BST
EXPERIENCE	EXPERIENCE
Report Month	Report Month
Total Tickets	Total Tickets
CLEC Company Name	BST Company Code
Ticket Submission Date & Time	Ticket Submission Date
(TICKET ID)	Ticket Submission Educ
Ticket Completion Date (CMPLTN_DT	Ticket Completion Date
 Percentage of Customer Troubles out of 	Ticket Completion Time
Service > 24 Hours (OOS>24_FLAG)	Percent of Customer Troubles out of
• Service type (CLASS_SVC_DESC)	Service > 24 Hours
• Disposition and Cause (CAUSE CD &	Service type
CAUSE-DESC)	 Disposition and Cause (Non – Design/
Geographic Scope	Non-Special only)
	Trouble Code (Design and
NOTE: Code in parentheses is the corresponding	Trunking Services)
header found in the raw data file.	Geographic Scope

MANTENANCE & REPAIR - (Out of Service (OOS) > 24 Hours - Continued)

Retail Analog/Benchmark:

- CLEC Residence-Resale / BST Residence- Retail
- CLEC Business- Resale / BST Business-Retail
- CLEC Design-Resale / BST Design-Retail
- CLEC PBX, Centrex and ISDN Resale / BST PBX, Centrex and ISDN Retail
- CLEC Trunking-Resale /BST Trunking- Retail
- UNEs Retail Analog (under development at this time.)

> ;

.

,

MAINTENANCE & REPAIR

Report/Measurement:	
OSS Interface Availability	
Definition:	
	ionally available compared to scheduled availability. terface systems and for the legacy systems accessed by them are
Exclusions:	
None	
Business Rules:	
This measure is designed to compare the OSS ava	ilability versus scheduled availability of BST's legacy systems.
Calculation:	
OSS Interface Availability = (Actual System Func	tional Availability) / (Actual planned System Availability) X
100	
Report Structure:	
CLEC Aggregate	
 BST Aggregate 	
BST/CLEC	
Level of Disaggregation:	
Region	
DATA RETAINED RELATING TO CLEC	DATA RETAINED RELATING TO BST
EXPERIENCE	EXPERIENCE
Availability of CLEC TAFI	Availability of BST TAFI
 Availability of LMOS HOST, MARCH 	 Availability of LMOS HOST, MARCH
and SOCS	and SOCS
 CRIS, PREDICTOR, LNP, and OSPCM 	
(under development at this time)	
Retail Analog/Benchmark:	
Parity by design; Retail Analog	

.`

-

MAINTENANCE & REPAIR

Report/Measurement:	
OSS Response Interval and Percentages	
Definition:	
interface until the response is received from the leg category are reported, along with the actual number	ing the time a request is received on the BST side of the gacy system. Percentages of requests falling into each interval er of requests falling into those categories.
Exclusions:	
Queries received during scheduled system mainter	nance time.
Business Rules:	
BST's legacy systems the information required to l	ired for the CLEC and BST interface system to obtain from handle maintenance and repair functions. The clock starts on the clock stops when the response has been transmitted
for Category "X") / (Number of Queries Submitted	nd Time for Category "X") - (Query Request Date and Time tin the Reporting Period) where "X" is $0.4 > 4$ to $10 > 10$
\geq 30 seconds.	- m me repering renedy where, A 13 6-4, 2 4 to 10, 2 rd,
230 seconds. Report Structure:	
\geq 30 seconds.	
230 seconds. Report Structure:	
 ≥ 30 seconds. Report Structure: CLEC BST Residence BST Business (BST Total is under development function as appropriate. 	ent at this time) by interface for each legacy system and
 ≥ 30 seconds. Report Structure: CLEC BST Residence BST Business (BST Total is under development function as appropriate. Level of Disaggregation: 	
 ≥ 30 seconds. Report Structure: CLEC BST Residence BST Business (BST Total is under development function as appropriate. Level of Disaggregation: Region 	ent at this time) by interface for each legacy system and
 ≥ 30 seconds. Report Structure: CLEC BST Residence BST Business (BST Total is under development function as appropriate. Level of Disaggregation: Region DATA RETAINED RELATING TO CLEC 	ont at this time) by interface for each legacy system and DATA RETAINED RELATING TO BST
 ≥ 30 seconds. Report Structure: CLEC BST Residence BST Business (BST Total is under development function as appropriate. Level of Disaggregation: Region DATA RETAINED RELATING TO CLEC EXPERIENCE 	ent at this time) by interface for each legacy system and
 ≥ 30 seconds. Report Structure: CLEC BST Residence BST Business (BST Total is under development function as appropriate. Level of Disaggregation: Region DATA RETAINED RELATING TO CLEC 	ont at this time) by interface for each legacy system and DATA RETAINED RELATING TO BST
 ≥ 30 seconds. Report Structure: CLEC BST Residence BST Business (BST Total is under development function as appropriate. Level of Disaggregation: Region DATA RETAINED RELATING TO CLEC EXPERIENCE 	ent at this time) by interface for each legacy system and DATA RETAINED RELATING TO BST EXPERIENCE • BST Business and Residence transaction

2

í

.

MAINTENANCE & REPAIR

Report/Measurement:	
Average Answer Time – Repair Centers	
Definition:	
This measure demonstrates an average response ti	me for the CLEC representative to contact a BST
representative. The average time a CLEC Rep is i	in queue waiting for the LCSC or UNE Center Rep to answer.
Exclusions:	
None	
Business Rules:	
This measure is designed to measure the time requ	ired for CLEC & BST from the time of the ACD choice to the
	e CLEC Rep makes a choice to be put in queue for the next
repair attendant and the clock stops when the repair	ir attendant answers the call.
Level of Disaggregation:	
Region. CLEC/BST Service Centers and BST Rep	pair Centers are regional.
Calculation:	
	= (Time BST Repair Attendant Answers Call) - (Time of entry
into queue until ACD Selection) / (Total number	of calls by reporting period)
Report Structure:	
CLEC Aggregate	
 BST/CLEC Aggregate 	
DATA RETAINED RELATING TO CLEC	DATA RETAINED RELATING TO BST
EXPERIENCE	EXPERIENCE
CLEC Average Answer Time	BST Average Answer Time
Retail Analog/Benchmark:	L
Retail Analog	
Audit Verification	

.? 4

BILLING

Invoice Accuracy	
Definition:	
This measure provides the percentage accuracy of	the billing invoices rendered to CLECs during the current
month.	
Exclusions:	
 Adjustments not related to billing errors (e.g., 	credits for service outage, special promotion credits,
adjustments to satisfy the customer).	6., <u>1</u>
Business Rules:	
The accuracy of billing invoices delivered by BST	to the CLEC must enable them to provide a degree of billing
	ail customers BST CLECs request adjustments on bills
determined to be incorrect. The BellSouth Billing	verification process includes manually analyzing a sample of
	ion process draws from a mix of different customer billing
	ss is performed for new products and services. Internal
measurements and controls are maintained on all b	pilling processes.
Calculation:	
	urrent month) - (Billing Related Adjustments during current
month) / Total Billed Revenues during current month	X 100
Report Structure:	
CLEC Specific	
CLEC Aggregate	
BST Aggregate	
Level of Disaggregation :	
Product / Invoice Type	
Resale	
> UNE	
Interconnection	
Geographic Scope	
> Region	
DATA RETAINED RELATING TO CLEC	DATA RETAINED RELATING TO BST
EXPERIENCE:	PERFORMANCE:
Report Month	Report Month
Invoice Type	Invoice Type
>	> CRIS
Total Billed Revenue	> CABS
 Billing Related Adjustments 	Total Billed Revenue
	 Billing Related Adjustments
Retail Analog/Benchmark	
Retail Analog	

.

-- -

BILLING

Report/Measurement:	
Mean Time to Deliver Invoices	
Definition:	
This measure provides the mean interval for billin	ig invoices
Exclusions:	
Any invoices rejected due to formatting or conten	t errors.
Business Rules:	
Measures the mean interval for timeliness of billing	ng records delivered to CLECs in an agreed upon format. CRIS-
based invoices are measured in business days, and	I CABS-based invoices in calendar days.
Calculation:	
Mean Time To Deliver Invoices = Σ [(Invoice 1 (Count of Invoices Transmitted in Reporting Perio	Transmission Date)- (Close Date of Scheduled Bill Cycle)] / od)
Report Structure:	
CLEC Specific	
CLEC Aggregate	
 BST Aggregate 	
Level of Disaggregation:	
Product / Invoice Type	
> Resale	
> UNE	
Interconnection	
Geographic Scope	
> Region	
DATA RETAINED RELATING TO CLEC EXPERIENCE:	DATA RETAINED RELATING TO BST PERFORMANCE:
Report Month	Report Month
Invoice Type	• Invoice Type
>	> CRIS
 Invoice Transmission Count 	> CABS
Date of Scheduled Bill Close	Invoice Transmission Count
	Date of Scheduled Bill Close
Retail Analog/Benchmark:	
CRIS-based invoices will be released for delivery CABS-based invoices will be released for delivery	

.

.

7

ş

BILLING

Report/Measurement:	
Usage Data Delivery Accuracy	
Definition:	
This measurement captures the percentage of reco	rded usage and recorded usage data packets transmitted error
tree and in an agreed upon format to the appropria	te CLEC, as well as a parity measurement against BST Data
Packet Transmission.	
Exclusions:	
None	
Business Rules:	
The accuracy of usage records delivered by BST to	o the CLEC must provide CLECs with the opportunity to
deliver bills at least as accurate as those delivered	by BST.
Calculations:	
Usage Data Delivery Accuracy = Σ [(Total number	er of usage data packs sent during current month) - (Total
	on during current month)] / (Total number of usage data packs
sent during current month) X 100	
Report Structure:	
CLEC Specific	
CLEC Aggregate	
BST Aggregate	
Level of Disaggregation:	
Product / Invoice Type	
> Resale	
> UNE	
Interconnection	
Geographic Scope	
> Region	
DATA RETAINED RELATING TO CLEC	DATA RETAINED RELATING TO BST
EXPERIENCE:	PERFORMANCE:
Report Month	Report Month
Record Type	Record Type
BellSouth Recorded	
Non BellSouth Recorded	
Retail Analog/Benchmark:	
Retail Analog	

s

Version 3Q99:10/29/99

•

.* *

建物 3 、

BILLING

Report/Measurement:	
Usage Data Delivery Completeness	
Definition:	
This measurement provides percentage of complete	e and accurately recorded usage data (usage recorded by
BellSouth and usage recorded by other companies	and sent to BST for biling) that is processed and transmitted to
the CLEC within thirty (30) days of the message re	ecording date. A parity measure is also provided showing
completeness of BST messages processed and tran	smitted via CMDS. BellSouth delivers its own retail usage
from recording location to billing location via CM	DS as well as delivering billing data to other companies.
Timeliness, Completeness and Mean Time to Deliv	ver Usage measures are reported on the same report.
Exclusions:	
None	
Business Rules:	
The purpose of these measurements is to demonstr	ate the level of quality of usage data delivered to the
appropriate CLEC. Method of delivery is at the opt	tion of the CLEC.
Calculation:	
	ber of Recorded usage records delivered during the current
month that are within thirty (30) days of the message	ge recording date) / Σ (Total number of Recorded usage records
delivered during the current month) X 100	
REPORT STRUCTURE	
CLEC Specific	
CLEC Aggregate	
BST Aggregate	
Level of Disaggregation:	
×	
Geographic Scope	
> Region	
DATA RETAINED RELATING TO CLEC	DATA RETAINED RELATING TO BST
EXPERIENCE:	PERFORMANCE:
Report Month	Report Monthly
Record Type	Record Type
BellSouth Recorded	
Non BellSouth Recorded	
Retail Analog/Benchmark:	
Retail Analog	

.

4

BILLING

Report/Measurement:	
Usage Data Delivery Timeliness	
Definition:	
other companies and sent to BST for billing) that i days from the receipt of the initial recording. A pa	l usage data (usage recorded by BST and usage recorded by is delivered to the appropriate CLEC within six (6) calendar rity measure is also provided showing timeliness of BST imeliness, Completeness and Mean Time to Deliver Usage
Exclusions:	
None	
Business Rules:	
data delivered to the appropriate CLEC. The usage data processing center once daily. The Timeliness	the level of timeliness for processing and transmission of usage data will be mechanically transmitted or mailed to the CLEC interval of usage recorded by other companies is measured from distributes to the CLEC. Method of delivery is at the option of
Calculation:	
Usage Data Delivery Timeliness = Σ (Total number	r of usage records sent within six (6) calendar days from initial
recording/receipt) / Σ (Total number of usage recor	
Report Structure:	
CLEC Aggregate	
CLEC Specific	
BST Aggregate	
Level of Disaggregation:	
• • Geographic Scope > Region	
DATA RETAINED RELATING TO CLEC	DATA RETAINED RELATING TO BST
EXPERIENCE:	PERFORMANCE:
Report Month	Report Monthly
Record Type	Record Type
BellSouth Recorded	
Non-BellSouth Recorded	
Retail Analog/Benchmark:	
Retail Analog	

.

4

BILLING

Report/Measurement:	
Mean Time to Deliver Usage	
Definition:	
This measurement provides the average time it tak	es to deliver Usage Records to a CLEC. A parity measure is
 also provided showing timeliness of BST messages 	s processed and transmitted via CMDS. Timeliness,
Completeness and Mean Time to Deliver Usage m	easures are reported on the same report.
Exclusions:	
None	
Business Rules:	
The purpose of this measurement is to demonstrate	the average number of days it takes to deliver Usage data to
the appropriate CLEC. Usage data is mechanically	y transmitted or mailed to the CLEC data processing center
once daily. Method of delivery is at the option of t	the CLEC.
Calculation:	
Mean Time to Deliver Usage = Σ (Record volume)	X estimated number of days to deliver the Usage Record) /
total record volume	
Report Structure:	
CLEC Aggregate	
CLEC Specific	
BST Aggregate	
Level of Disaggregation:	
•	
Geographic Scope	
> Region	
DATA RETAINED RELATING TO CLEC	DATA RETAINED RELATING TO BST
EXPERIENCE:	PERFORMANCE:
Report Month	Report Monthly
Record Type Dellocate D	Record Type
BellSouth Recorded	
Non-BellSouth Recorded	
Retail Analog/Benchmark:	
Retail Analog	

÷

.

OPERATOR SERVICES AND DIRECTORY ASSISTANCE

leport/Measurement:
Speed to Answer Performance/Average Speed to Answer - Toll
Definition:
Measurement of the average time in seconds calls wait before answered by a toll operator.
xclusions:
Calls abandoned by customers are not reflected in the average speed to answer but are reflected in the conversion tables where the percent answered within "X" seconds is determined.
tables where the percent answered within A seconds is determined.
The call waiting measurement scan starts when the customer enters the queue and ends when a BST representative
answers the call. The average speed to answer is determined by measuring and accumulating the seconds of wait time from the entry of a customer into the BST call management system queue until the customer is transferred to a BST representative. No distinction is made between CLEC customers and BST customers.
Calculation:
The Average Speed to Answer for toll is calculated by using data from monthly system measurement reports taken from the centralized call routing switches. The "total call waiting seconds" is a sub-component of this measure which BST systems calculate by monitoring the number of calls in queue throughout the day multiplied by the time (in seconds) between monitoring events. The "total calls served" is the other sub-component of this measure, which BST systems record as the total number of calls handled by Operator Services toll centers. Since calls abandoned are not reflected in the calculation, the percent answered within the required timeframe is determined by using conversion tables with input for the abandonment rate. Report Structure: Reported for the aggregate of BST and CLECs • State
evel of Disaggregation:
None
DATA RETAINED (ON AGGREGATE BASIS)
For the items below, BST's Performance Measurement Analysis Platform (PMAP) receives a final computation;
therefore, no raw data file is available in PMAP.
Month
Call Type (Toll)
• Average Speed of Answer
Retail Analog/Benchmark
Parity by Design

) ;

à

OPERATOR SERVICES AND DIRECTORY ASSISTANCE

Speed	to Answer Performance/Percent Answered within "X" Seconds - Toll
Definition	
repres	rement of the percent of toll calls that are answered in less than "X" seconds. The number of seconds ented by "X" is thirty, except where a different regulatory benchmark has been set against the Average to Answer by a State Commission.
Exclusion	18:
Calls a tables	abandoned by customers are not reflected in the average speed to answer but are reflected in the conversion where the percent answered within "X" seconds is determined.
Business	Rules:
repres	all waiting measurement scan starts when the customer enters the queue and ends when a BST entative answers the call. The average speed to answer is determined by measuring and accumulating the ds of wait time from the entry of a customer into the BST call management system queue until the customer insferred to a BST representative. No distinction is made between CLEC customers and BST customers.
Calculati	01:
Answ within	ercent Answered within "X" Seconds measurement for toll is derived by using the BellCore Statistical er Conversion Tables, to convert the Average Speed to Answer measure into a percent of calls answered n "X" seconds. The BellCore Conversion Tables are specific to the defined parameters of work time, er of operators, max queue size and call abandonment rates.
	tructure:
Repor	ted for the aggregate of BST and CLECs
• S	tate
Level of	Disaggregation:
None	
DAT	A RETAINED (ON AGGREGATE BASIS)
For th theref	te items below, BST's Performance Measurement Analysis Platform (PMAP) receives a final computation; fore, no raw data file is available in PMAP.
• N	fonth
• 0	Call Type (Toll)
	verage Speed of Answer
Retail A	nalog/Benchmark
	by Design

,

,* +

ĝ

OPERATOR SERVICES AND DIRECTORY ASSISTANCE

Report/Measurement:
Speed to Answer Performance/Average Speed to Answer - Directory Assistance (DA)
Definition:
Measurement of the average time in seconds calls wait before answer by a DA operator.
Exclusions:
Calls abandoned by customers are not reflected in the average speed to answer but are reflected in the conversion tables where the percent answered within "X" seconds is determined.
Business Rules:
The call waiting measurement scan starts when the customer enters the queue and ends when a BST representative answers the call. The average speed to answer is determined by measuring and accumulating the seconds of wait time from the entry of a customer into the BST call management system queue until the customer is transferred to a BST representative. No distinction is made between CLEC customers and BST customers.
Calculation:
The Average Speed to Answer for DA is calculated by using data from monthly system measurement reports taken from the centralized call routing switches. The "total call waiting seconds" is a sub-component of this measure which BST systems calculate by monitoring the number of calls in queue throughout the day multiplied by the time (in seconds) between monitoring events. The "total calls served" is the other sub-component of this measure, which BST systems record as the total number of calls handled by Operator Services DA centers. Since calls abandoned are not reflected in the calculation, the percent answered within the required timeframe is determined by using conversion tables with input for the abandonment rate.
Report Structure:
Reported for the aggregate of BST and CLECs State
Level of Disaggregation:
None
DATA RETAINED (ON AGGREGATE BASIS)
For the items below, BST's Performance Measurement Analysis Platform (PMAP) receives a final computation; therefore, no raw data file is available in PMAP.
 Month Call Type (DA)
Average Speed of Answer
Retail Analog/Benchmark
Parity by Design

.

> 4

4

OPERATOR SERVICES AND DIRECTORY ASSISTANCE

Report/Measurement:
Speed to Answer Performance/Percent Answered within "X" Seconds - Directory Assistance (DA)
Definition:
Measurement of the percent of DA calls that are answered in less than "X" seconds. The number of seconds
represented by "X" is twenty, except where a different regulatory benchmark has been set against the Average
Speed to Answer by a State Commission.
Exclusions:
Calls abandoned by customers are not reflected in the average speed to answer but are reflected in the conversion
tables where the percent answered within "X" seconds is determined.
Business Rules:
The call waiting measurement scan starts when the customer enters the queue and ends when a BST representative
answers the call. The average speed to answer is determined by measuring and accumulating the seconds of wait
time from the entry of a customer into the BST call management system queue until the customer is transferred to
BST representative. No distinction is made between CLEC customers and BST customers.
Calculation:
The Percent Answered within "X" Seconds measurement for DA is derived by using the BellCore Statistical
Answer Conversion Tables, to convert the Average Speed to Answer measure into a percent of calls answered within "X" seconds. The BellCore Conversion Tables are specific to the defined parameters of work time, number
of operators, max queue size and call abandonment rates.
Report Structure:
Reported for the aggregate of BST and CLECs
• State
Level of Disaggregation:
None
DATA RETAINED (ON AGGREGATE BASIS)
For the items below, BST's Performance Measurement Analysis Platform (PMAP) receives a final computation;
therefore, no raw data file is available in PMAP.
• Month
Call Type (DA)
Average Speed of Answer
Retail Analog/Benchmark
Parity by Design

.) 1

	leasurement:
E911/	Timeliness
Definition	
	ires the percentage of batch orders for E911 database updates (to CLEC resale and BST retail records)
proces	sed successfully within a 24-hour period.
Exclusion	
• A	ny resale order canceled by a CLEC
• Fa	acilities-based CLEC orders
Business	Rules:
the da vendo (SOCS	4-hour processing period is calculated based on the date and time processing starts on the batch orders and te and time processing stops on the batch orders. Mechanical processing starts when SCC (BST's E911 r) receives E911 files containing batch orders extracted from BST's Service Order Communication System S). Processing stops when SCC loads the individual records to the E911 database. No distinctions are made en CLEC resale records and BST retail records.
Calculati	on:
	Timeliness = Σ (Number of batch orders processed within 24 hours + Total number of batch orders
	tted) X 100
Report S	
-	ted for the aggregate of CLEC resale updates and BST retail updates
_	tate
	egion
	Disaggregation:
None	
	A RETAINED
• R	eport month
	ggregate data
Retail Ar	alog/Benchmark
Parity	y by Design

.

,7 5

•

,

<u>E911</u>

port/Measurement:
E911/Accuracy
finition:
Measures the individual E911 telephone number (TN) record updates (to CLEC resale and BST retail records) processed successfully for E911 with no errors.
clusions:
 Any resale order canceled by a CLEC Facilities-based CLEC orders
isiness Rules:
Accuracy is based on the number of records processed without error at the conclusion of the processing cycle. Mechanical processing starts when SCC (BST's E911 vendor) receives E911 files containing telephone number (TN) records extracted from BST's Service Order Communication System (SOCS). No distinctions are made between CLEC resale records and BST retail records.
lculation:
E911 Accuracy = Σ (Number of record individual updates processed with no errors + Total number of individual record updates) X 100
port Structure:
Reported for the aggregate of CLEC resale updates and BST retail updates
• State
• Region
evel of Disaggregation:
None
DATA RETAINED
Report month
Aggregate data
etail Analog/Benchmark
Parity by Design

.*` ;

ALC: NO.

<u>E911</u>

Report/M	easurement:
	Aean Interval
Definition	<u> </u>
Measur	res the mean interval processing of E911 batch orders (to update CLEC resale and BST retail records).
Exclusion	s:
• An	ny resale order canceled by a CLEC
• Fa	cilities-based CLEC orders
Business F	Rules:
and tim	occessing period is calculated based on the date and time processing starts on the batch orders and the date ne processing stops on the batch orders. Data is posted in 4-hour increments up to and beyond 24 hours. tinctions are made between CLEC resale records and BST retail records.
Calculatio)n:
	Mean Interval = (Date and time of batch order completion – Date and time of batch order submission) ÷ er of batch orders completed)
Report St	ructure:
Reporte	ed for the aggregate of CLEC resale updates and BST retail updates
• Sta	ate
• Re	egion
Level of D	Disaggregation:
None	
DATA	RETAINED (ON AGGREGATE BASIS)
• Re	port month
• Ag	agregate data
Retail An	alog/Benchmark
	by Design

.) ;

ALC: NO.

TRUNK GROUP PERFORMANCE

Report/Measurement:	
Trunk Group Service Report	
Definition:	
	ed Blocking Threshold (MBT) on all final trunk groups
between CLEC Points of Termination and BST end	d offices or tandems.
Exclusions:	
 Trunk groups for which valid traffic data is no 	t available
High use trunk groups	
Business Rules:	
Traffic trunking data measurements are validated a	nd processed by the Total Network Data System/Trunking
	lication, on an hourly basis for Average Business Days
	luding offered load and observed blocking ratio (calls blocked
	lay period, and the busy hour is selected. The busy hour
	eporting purposes. Although all trunk groups are available for
	with blocking greater than the Measured Blocking Threshold ports that the trunk group blocking has exceeded the MBT. The
MBT for CTTG is 2% and the MBT for all other to	
Calculation:	
Measured blocking = (Total number of blocked cal	lls) / (Total number of attempted calls) X 100
Report Structure:	
BST Aggregate	
> CTTG	
> Local	
CLEC Aggregate	
BST Administered CLEC Trunk	
CLEC Administered CLEC Trunk	
CLEC Specific	
BST Administered CLEC Trunk	
CLEC Administered CLEC Trunk	
Level of Disaggregation:	
State	
DATA RETAINED RELATING TO CLEC	DATA RETAINED RELATING TO BST
EXPERIENCE	EXPERIENCE
Report month	Report month
Total trunk groups	Total trunk groups
• Total trunk groups for which data is available	• Total trunk groups for which data is available
• Trunk groups with blocking greater than the	• Trunk groups with blocking greater than the MBT
MBT	• Percent of trunk groups with blocking greater than the
 Percent of trunk groups with blocking greater than the MBT 	MBT
Retail Analog/Benchmark:	
Retail Analog	

.

and the

TRUNK GROUP PERFORMANCE

Report/Measurement:	
Trunk Group Service Detail	
Definition:	
	EC Points of Presence and BST end offices or tandems, and the
actual blocking performance when the blocking exe	ceeds the Measured Blocking Threshold (MBT) for the trunk
groups.	
Exclusions:	
 Trunk groups for which valid traffic data is no 	t available
High use trunk groups	
Business Rules:	
(TNDS/TK), a Telcordia (Bellcore) supported appl	nd processed by the Total Network Data System/Trunking lication, on an hourly basis for Average Business Days (Monda
through Friday). The traffic load sets, including off	fered load and observed blocking ratio (calls blocked divided by
calls attempted), are averaged for a 20 day period, a	and the busy hour is selected. The busy hour average data for
 each trunk group is captured for reporting purposes 	s. Although all trunk groups are available for reporting, the
report highlight those trunk groups with blocking g	greater than the Measured Blocking Threshold (MBT) and the
	nk group blocking has exceeded the MBT. The MBT for CTTC
is 2% and the MBT for all other trunk groups is 3%	ó
Calculation:	
Measured Blocking = (Total number of blocked ca	lls) / (Total number of attempted calls) X 100
Report Structure:	
BST Specific	CLEC Specific
Traffic Identity	> Traffic Identity
> TGSN	> TGSN
> Tandem	> Tandem
End Office	> CLEC POT
Description	> Description
Observed Blocking	> Observed Blocking
Busy Hour	Busy Hour
Number Trunks	Number Trunks
Valid study days	Valid study days
Number reports	 Number reports Remarks
> Remarks	> Remarks
Level of Disaggregation:	······································
State	DATA RETAINED RELATING TO BST
DATA RETAINED RELATING TO CLEC EXPERIENCE	EXPERIENCE
	Report month
Report month Total truck groups	
 Total trunk groups Total trunk groups for which data is available 	
	 Total trunk groups for which data is available Trunk groups with blocking greater than the MBT
 I runk groups with blocking greater than the MBT 	
	 Percent of trunk groups with blocking greater than the MBT
 Percent of trunk groups with blocking greater than the MBT 	
	 Traffic identity, TGSN, end points, description, busy hour, valid study days, number reports
• Traffic identity, TGSN, end points,	nour, vand study days, number reports
description, busy hour, valid study days,	
number reports Retail Analog/Benchmark:	
The second state of the state of the second st	

.

A

COLLOCATION

	easurement:
Colloca	tion/Average Response Time
Definition	
Measur	es the average time (counted in business days) from the receipt of a complete and accurate collocation
applica	tion (including receipt of application fees) to the date BellSouth responds in writing.
Exclusion	St
• Re	quests to augment previously completed arrangements
• An	y application cancelled by the CLEC
Business I	
The clo	ock starts on the date that BST receives a complete and accurate collocation application accompanied by the riate application fee. The clock stops on the date that BST returns a response. The clock will restart upon
	of changes to the original application request.
Calculatio	
	e Response Time = Σ (Request Response Date) – (Request Submission Date) / Count of Responses
	ed within Reporting Period.
Report St	
	lividual CLEC (alias) aggregate
	gregate of all CLECs
	lisaggregation:
	ate, Region and further geographic disaggregation as required by State Commission Order
	rtual
• Ph	vsical
	RETAINED:
	port period
	ggregate data
	alog/Benchmark:
	development

.

2

ş

COLLOCATION

	Measurement:
Definiti	
Mea	sures the average time (counted in business days) from the receipt of a complete and accurate Bona Fide firm (including receipt of appropriate fee) to the date BST completes the collocation arrangement.
Exclusi	Dins:
•	Any Bona Fide firm order cancelled by the CLEC
	Bona Fide firm orders to augment previously completed arrangements
	Time for BST to obtain permits
	Time during which the collocation contract is being negotiated
Busines	s Rules:
appr	clock starts on the date that BST receives a complete and accurate Bona Fide firm order accompanied by the opriate fee. The clock stops upon submission of the permit request and
	rts upon receipt of the approved permit. Changes (affecting the provisioning interval or capital expenditures)
that	are submitted while provisioning is in progress may alter the completion date. The clock stops on the date BST completes the collocation arrangement.
Calcula	tion:
Ave Arra	rage Arrangement Time = Σ (Date Collocation Arrangement is Complete) – (Date Order for Collocation ngement Submitted) / Total Number of Collocation Arrangements Completed during Reporting Period.
	Structure:
•	Individual CLEC (alias) aggregate
•	Aggregate of all CLECs
Level o	f Disaggregation:
•	State, Region and further geographic disaggregation as required by State Commission Order
•	Virtual
•	Physical
	TA RETAINED:
•	Report period
٠	Aggregate data
Retail /	Analog/Benchmark:
Und	er development

· · · -

,

) 1

COLLOCATION

	easurement:
Colloca	ation/Percent of Due Dates Missed
Definition	
Measur	es the percent of missed due dates for collocation arrangements.
Exclusion	
• An	y Bona Fide firm order cancelled by the CLEC
• Bo	na Fide firm orders to augment previously completed arrangements
• Ti	me for BST to obtain permits
• Tir	ne during which the collocation contract is being negotiated
Business H	
The clo	ock starts on the date that BST receives a complete and accurate Bona Fide firm order accompanied by the
approp	riate fee. The clock stops on the date that BST completes the collocation arrangement.
Calculatio	
% of D	The Dates Missed = Σ (Number of Orders not completed w/i ILEC Committed Due Date during Reporting
Period)) / Number of Orders Completed in Reporting Period) X 100
Report St	ructure:
• Inc	dividual CLEC (alias) aggregate
• Ag	gregate of all CLECs
	Disaggregation:
Sta	ate, Region and further geographic disaggregation as required by State Commission Order
• Vi	rtual
• Ph	ysical
DATA RE	CTAINED:
• Re	port period
• Ag	ggregate data
Retail An	alog/Benchmark:
Under	development

.

. _

2

ţ

- with a second

APPENDIX A: REPORTING SCOPE*

....

Standard Service Groupings	Pre-Order, Ordering
	Resale Residence
	Resale Business
	Resale Special
	Local Interconnection Trunks
	• UNE
	UNE - Loops w/LNP
	Provisioning
	UNE Non-Design
	• UNE Design
	UNE Loops w/LNP
	Local Interconnection Trunks
	Resale Residence
	Resale Business
	Resale Design
	BST Trunks
	BST Residence Retail
	BST Business Retail
	Maintenance and Repair
	Local Interconnection Trunks
	UNE Non-Design
	UNE Design
	Resale Residence
	Resale Business
	BST Interconnection Trunks
	BST Residence Retail
×	BST Business Retail
÷	Local Interconnection Trunk Group Blockage
	BST CTTG Trunk Groups
	CLEC Trunk Groups

.

The States

Appendix A: Reporting Scope

Standard Service Order Activities These are the generic BST/CLEC service order activities which are included in the Pre-Ordering, Ordering, and Provisioning sections of this document. It is not meant to indicate specific reporting categories.	 New Service Installations Service Migrations Without Changes Service Migrations With Changes Move and Change Activities Service Disconnects (Unless noted otherwise)
Pre-Ordering Query Types: Maintenance Query Types:	 Address Telephone Number Appointment Scheduling Customer Service Record Feature Availability
Report Levels	 CLEC RESH CLEC MSA CLEC State CLEC Region Aggregate CLEC State Aggregate CLEC Region BST State BST Region

* Scope is report, data source and system dependent, and, therefore, will differ with each report.

;

ł

APPENDIX B: GLOSSARY OF ACRONYMS AND TERMS

A	ACD	Automatic Call Distributor - A service that provides status monitoring of agents
Δ	ACD	in a call center and routes high volume incoming telephone calls to available
	-	agents while collecting management information on both callers and attendants.
		aBours wine concerned management and
		Sum total of all items in like category, e.g. CLEC aggregate equals the sum total
	AGGREGATE	of all CLECs' data for a given reporting level.
	noonLonn	
		Access Service Request - A request for access service terminating delivery of
	ASR	carrier traffic into a Local Exchange Carrier's network.
		Application for Telephone Number Load Administration System - The BellSouth
	ATLAS	Operations System used to administer the pool of available telephone numbers
		and to reserve selected numbers from the pool for use on pending service
		requests/service orders.
		ATLAS software contract for Telephone Number
	ATLASTN	The number of LSRs that were electronically rejected from LESOG and
	AUTO	electronically returned to the CLEC for correction.
	CLARIFICATION	electronically retained to the CLEC for correction.
B	BILLING	The process and functions by which billing data is collected and by which
	DIELEN	account information is processed in order to render accurate and timely billing.
		Business Office Customer Record Information System - A front-end presentation
	BOCRIS	manager used by BellSouth organizations to access the CRIS database.
ļ)	Business Repair Center – The BellSouth Business Systems trouble receipt center
		which serves large business and CLEC customers.
	BRC	
		BellSouth Telecommunications, Inc.
	BST	
- <u>c</u>	CKTID	A unique identifier for elements combined in a service configuration
	CKIID	A unque identifier for elements comonicu in a service configuration
	CLEC	Competitive Local Exchange Carrier
	CMDS	Centralized Message Distribution System - BellCore administered national
1		system used to transfer specially formatted messages among companies.
		Central Office Feature File Interface - A BellSouth Operations System database
ł	COFFI	which maintains Universal Service Order Code (USOC) information based on
		current tariffs.
	1	

1. 5 . 0. e

•
<u> </u>
der
ent,
n a line
n
m used ilSouth
ıd
and/or
cks to
C nual or
that the ate.

.

Appendix B: Glossary of Acronyms and Terms - Continued

G		
Н	HAL	"Hands Off" Assignment Logic - Front end access and error resolution logic used
	-	in interfacing BellSouth Operations Systems such as ATLAS, BOCRIS, LMOS,
		PSIMS, RSAG and SOCS.
	HAT CDIS	HAL software contract for CSR information
	HALCRIS	Integrated Services Digital Network
I K	ISDN	Integrated Services Digital Preteriora
	LCSC	Local Carrier Service Center - The BellSouth center which is dedicated to handling
LI.		CLEC LSRs, ASRs, and Preordering transactions along with associated expedite
		requests and escalations.
	1	
	LEGACY SYSTEM	Term used to refer to BellSouth Operations Support Systems (see OSS)
ļ	LENS	Local Exchange Negotiation System - The BellSouth LAN/web server/OS
		application developed to provide both preordering and ordering electronic interface
1		functions for CLECs.
Į	LEO	Local Exchange Ordering - A BellSouth system which accepts the output of EDI,
		applies edit and formatting checks, and reformats the Local Service Requests in
		BellSouth Service Order format.
ł	1	
	LESOG	Local Exchange Service Order Generator - A BellSouth system which accepts the
ł		service order output of LEO and enters the Service Order into the Service Order
1		Control System using terminal emulation technology.
	LMOS	Loop Maintenance Operations System - A BellSouth Operations System that stores
	LINDS	the assignment and selected account information for use by downstream OSS and
		BellSouth personnel during provisioning and maintenance activities.
ł		
]	LMOS HOST	LMOS host computer
	LMOSupd	LMOS updates
1		
	LNP	Local Number Portability - In the context of this document, the capability for a
		subscriber to retain his current telephone number as he transfers to a different local service provider.
1		Service provider.
1	LOOPS	Transmission paths from the central office to the customer premises.
[1	
	LSR	Local Service Request – A request for local resale service or unbundled network
		elements from a CLEC.
M	MAINTENANCE &	The process and function by which trouble reports are passed to BellSouth and by
	REPAIR	which the related service problems are resolved.
1	MARCH	A BellSouth Operations System which accepts service orders, interprets the coding
Į		contained in the service order image, and constructs the specific switching system
		Recent Change command messages for input into end office switches.
1		

.

Sales

Appendix B: Glossary of Acronyms and Terms – Continued
--

N	NC	"No Circuits" - All circuits busy announcement
0	OASIS	Obtain Availability Services Information System - A BellSouth front-end
-		processor, which acts as an interface between COFFI and RNS. This system takes
		the USOCs in COFFI and translates them to English for display in RNS.
	OASISBSN	OASIS software contract for feature/service
	OASISCAR	OASIS software contract for feature/service
	OASISLPC	OASIS software contract for feature/service
	OASISMTN	OASIS software contract for feature/service
	OASISNET	OASIS software contract for feature/service
	OASISOCP	OASIS software contract for feature/service
		The process and functions by which resale services or unbundled network
	ORDERING	elements are ordered from BellSouth as well as the process by which an LSR or
		ASR is placed with BellSouth.
]		ASK is placed with Densouth.
	OSPCM	Outside Plant Contract Management System - Provides Scheduling Information.
		Operations Support System - A support system or database which is used to
j –	oss	mechanize the flow or performance of work. The term is used to refer to the
		overall system consisting of hardware complex, computer operating system(s),
		and application which is used to provide the support functions.
ļ		Customer has no dial tone and cannot call out.
<u> </u>	OUT OF SERVICE	Diain Old Telephone Servine
P	OUT OF SERVICE	Plain Old Telephone Service
P	POTS	
P		The BellSouth Operations system which is used to administer proactive
Р	POTS	The BellSouth Operations system which is used to administer proactive maintenance and rehabilitation activities on outside plant facilities, provide access
Р	POTS	The BellSouth Operations system which is used to administer proactive maintenance and rehabilitation activities on outside plant facilities, provide access to selected work groups (e.g. RRC & BRC) to Mechanized Loop Testing and
P	POTS	The BellSouth Operations system which is used to administer proactive maintenance and rehabilitation activities on outside plant facilities, provide access to selected work groups (e.g. RRC & BRC) to Mechanized Loop Testing and switching system I/O ports, and provide certain information regarding the
P	POTS	The BellSouth Operations system which is used to administer proactive maintenance and rehabilitation activities on outside plant facilities, provide access to selected work groups (e.g. RRC & BRC) to Mechanized Loop Testing and
P	POTS	The BellSouth Operations system which is used to administer proactive maintenance and rehabilitation activities on outside plant facilities, provide access to selected work groups (e.g. RRC & BRC) to Mechanized Loop Testing and switching system I/O ports, and provide certain information regarding the
P	POTS	The BellSouth Operations system which is used to administer proactive maintenance and rehabilitation activities on outside plant facilities, provide access to selected work groups (e.g. RRC & BRC) to Mechanized Loop Testing and switching system I/O ports, and provide certain information regarding the attributes and capabilities of outside plant facilities.
P	POTS PREDICTOR	The BellSouth Operations system which is used to administer proactive maintenance and rehabilitation activities on outside plant facilities, provide access to selected work groups (e.g. RRC & BRC) to Mechanized Loop Testing and switching system I/O ports, and provide certain information regarding the attributes and capabilities of outside plant facilities. The process and functions by which vital information is obtained, verified, or validated prior to placing a service request.
P	POTS PREDICTOR PREORDERING	 The BellSouth Operations system which is used to administer proactive maintenance and rehabilitation activities on outside plant facilities, provide access to selected work groups (e.g. RRC & BRC) to Mechanized Loop Testing and switching system I/O ports, and provide certain information regarding the attributes and capabilities of outside plant facilities. The process and functions by which vital information is obtained, verified, or validated prior to placing a service request. The process and functions by which necessary work is performed to activate a
P	POTS PREDICTOR	 The BellSouth Operations system which is used to administer proactive maintenance and rehabilitation activities on outside plant facilities, provide access to selected work groups (e.g. RRC & BRC) to Mechanized Loop Testing and switching system I/O ports, and provide certain information regarding the attributes and capabilities of outside plant facilities. The process and functions by which vital information is obtained, verified, or validated prior to placing a service request. The process and functions by which necessary work is performed to activate a service requested via an LSR or ASR and to initiate the proper billing and
P	POTS PREDICTOR PREORDERING	 The BellSouth Operations system which is used to administer proactive maintenance and rehabilitation activities on outside plant facilities, provide access to selected work groups (e.g. RRC & BRC) to Mechanized Loop Testing and switching system I/O ports, and provide certain information regarding the attributes and capabilities of outside plant facilities. The process and functions by which vital information is obtained, verified, or validated prior to placing a service request. The process and functions by which necessary work is performed to activate a
Р	POTS PREDICTOR PREORDERING	 The BellSouth Operations system which is used to administer proactive maintenance and rehabilitation activities on outside plant facilities, provide access to selected work groups (e.g. RRC & BRC) to Mechanized Loop Testing and switching system I/O ports, and provide certain information regarding the attributes and capabilities of outside plant facilities. The process and functions by which vital information is obtained, verified, or validated prior to placing a service request. The process and functions by which necessary work is performed to activate a service requested via an LSR or ASR and to initiate the proper billing and accounting functions.
Р	POTS PREDICTOR PREORDERING PROVISIONING	 The BellSouth Operations system which is used to administer proactive maintenance and rehabilitation activities on outside plant facilities, provide access to selected work groups (e.g. RRC & BRC) to Mechanized Loop Testing and switching system I/O ports, and provide certain information regarding the attributes and capabilities of outside plant facilities. The process and functions by which vital information is obtained, verified, or validated prior to placing a service request. The process and functions by which necessary work is performed to activate a service requested via an LSR or ASR and to initiate the proper billing and accounting functions. Product/Service Inventory Management System - A BellSouth database
P	POTS PREDICTOR PREORDERING	 The BellSouth Operations system which is used to administer proactive maintenance and rehabilitation activities on outside plant facilities, provide access to selected work groups (e.g. RRC & BRC) to Mechanized Loop Testing and switching system I/O ports, and provide certain information regarding the attributes and capabilities of outside plant facilities. The process and functions by which vital information is obtained, verified, or validated prior to placing a service request. The process and functions by which necessary work is performed to activate a service requested via an LSR or ASR and to initiate the proper billing and accounting functions. Product/Service Inventory Management System - A BellSouth database Operations System which contains availability information on switching system
P	POTS PREDICTOR PREORDERING PROVISIONING	 The BellSouth Operations system which is used to administer proactive maintenance and rehabilitation activities on outside plant facilities, provide access to selected work groups (e.g. RRC & BRC) to Mechanized Loop Testing and switching system I/O ports, and provide certain information regarding the attributes and capabilities of outside plant facilities. The process and functions by which vital information is obtained, verified, or validated prior to placing a service request. The process and functions by which necessary work is performed to activate a service requested via an LSR or ASR and to initiate the proper billing and accounting functions. Product/Service Inventory Management System - A BellSouth database Operations System which contains availability information on switching system features and capabilities and on BellSouth service availability. This database is
P	POTS PREDICTOR PREORDERING PROVISIONING	 The BellSouth Operations system which is used to administer proactive maintenance and rehabilitation activities on outside plant facilities, provide access to selected work groups (e.g. RRC & BRC) to Mechanized Loop Testing and switching system I/O ports, and provide certain information regarding the attributes and capabilities of outside plant facilities. The process and functions by which vital information is obtained, verified, or validated prior to placing a service request. The process and functions by which necessary work is performed to activate a service requested via an LSR or ASR and to initiate the proper billing and accounting functions. Product/Service Inventory Management System - A BellSouth database Operations System which contains availability information on switching system features and capabilities and on BellSouth service availability. This database is used to verify the availability of a feature or service in an NXX prior to making a
P	POTS PREDICTOR PREORDERING PROVISIONING	 The BellSouth Operations system which is used to administer proactive maintenance and rehabilitation activities on outside plant facilities, provide access to selected work groups (e.g. RRC & BRC) to Mechanized Loop Testing and switching system I/O ports, and provide certain information regarding the attributes and capabilities of outside plant facilities. The process and functions by which vital information is obtained, verified, or validated prior to placing a service request. The process and functions by which necessary work is performed to activate a service requested via an LSR or ASR and to initiate the proper billing and accounting functions. Product/Service Inventory Management System - A BellSouth database Operations System which contains availability information on switching system features and capabilities and on BellSouth service availability. This database is
P	POTS PREDICTOR PREORDERING PROVISIONING	 The BellSouth Operations system which is used to administer proactive maintenance and rehabilitation activities on outside plant facilities, provide access to selected work groups (e.g. RRC & BRC) to Mechanized Loop Testing and switching system I/O ports, and provide certain information regarding the attributes and capabilities of outside plant facilities. The process and functions by which vital information is obtained, verified, or validated prior to placing a service request. The process and functions by which necessary work is performed to activate a service requested via an LSR or ASR and to initiate the proper billing and accounting functions. Product/Service Inventory Management System - A BellSouth database Operations System which contains availability information on switching system features and capabilities and on BellSouth service availability. This database is used to verify the availability of a feature or service in an NXX prior to making a commitment to the customer.
P	POTS PREDICTOR PREORDERING PROVISIONING	 The BellSouth Operations system which is used to administer proactive maintenance and rehabilitation activities on outside plant facilities, provide access to selected work groups (e.g. RRC & BRC) to Mechanized Loop Testing and switching system I/O ports, and provide certain information regarding the attributes and capabilities of outside plant facilities. The process and functions by which vital information is obtained, verified, or validated prior to placing a service request. The process and functions by which necessary work is performed to activate a service requested via an LSR or ASR and to initiate the proper billing and accounting functions. Product/Service Inventory Management System - A BellSouth database Operations System which contains availability information on switching system features and capabilities and on BellSouth service availability. This database is used to verify the availability of a feature or service in an NXX prior to making a

٠

ţ.

Q		
R	RNS	Regional Negotiation System - An internal BellSouth service order entry system used by BellSouth Consumer Services to input service orders in BellSouth format.
	RRC	Residence Repair Center - The BellSouth Consumer Services trouble receipt center which serves residential customers.
	RSAG	Regional Street Address Guide - The BellSouth database, which contains street addresses validated to be accurate with state and local governments.
	RSAGADDR	RSAG software contract for address search
	RSAGTN	RSAG software contract for telephone number search
S	SOCS	Service Order Control System - The BellSouth Operations System which routes service order images among BellSouth drop points and BellSouth Operations Systems during the service provisioning process.
	SOIR	Service Order Interface Record - any change effecting activity to a customer account by service order that impacts 911/E911.
Т	TAFI	Trouble Analysis Facilitation Interface - The BellSouth Operations System that supports trouble receipt center personnel in taking and handling customer trouble reports.
	TAG	Telecommunications Access Gateway – TAG was designed to provide an electronic interface, or machine-to-machine interface for the bi-directional flow of information between BellSouth's OSSs and participating CLECs.
	TN	Telephone Number
	TOTAL MANUAL FALLOUT	The number of LSRs which are entered electronically but require manual entering into a service order generator.
<u> </u>	UNE	Unbundled Network Element
V	+	
W	WTN	A unique identifier for elements combined in a service configuration
X		
Y	,	
<u>Z</u>	<u> </u>	
Σ	;	Sum of:

.

Appendix B: Glossary of Acronyms and Terms - Continued

APPENDIX C: BELLSOUTH'S AUDIT POLICY

BELLSOUTH'S AUDIT POLICY:

BellSouth currently provides many CLECs with audit rights as a part of their individual interconnection agreements. However, it is not reasonable for BellSouth to undergo an audit for every CLEC with which it has a contract. As of June 1999, that would equate to over 732 audits per year and that number is continually growing. BellSouth developed a proposed Audit Plan for use by the parties to an audit. If requested by a Public Service Commission, BellSouth will agree to undergo a comprehensive audit of the aggregate level reports for both BellSouth and the CLECs for each of the next five (5) years (2001-2005), to be conducted by an independent third party. The results of that audit will be made available to all the parties subject to proper safeguards to protect proprietary information. This aggregate level audit includes the following specifications:

- 1. The cost shall be borne 50% by BellSouth and 50% by the CLECs.
- 2. The independent third party auditor shall be selected with input from BellSouth, the PSC, if applicable, and the CLEC(s).
- 3. BellSouth, the PSC and the CLECs shall jointly determine the scope of the audit.

BellSouth reserves the right to make changes to this audit policy as growth and changes in the industry dictate.

ş