WILLIAMS & JACOBS, LLC

ATTORNEYS AT LAW 1720 S. GADSDEN ST. MS. 14 TALLAHASSEE, FL 32301 MOSES WILLIAMS, ESQ. E. LEON JACOBS, JR., ESQ.

July 15, 2009

Ann Cole Director, Office of the Commission Clerk Florida Public Service Commission 2540 Shumard Oak Blvd Tallahassee, Florida 32399-0850

COMMISSION

RE: Docket No. 090009-EI In Re: Nuclear Cost Recovery

Dear Ms. Cole:

On behalf of the Southern Alliance for Clean Energy, I have enclosed for filing are the originals and fifteen (15) copies of the direct testimony of Mark Cooper and of Arnold Gundersen in the above-stated dockets. I thank you for your attention to this matter.

Sincerely E. Leon Jacob Jr. Attorney for Interven

Enclosures



0 7 1 5 7 JUL 15 8 FPSC-COMMISSION CLERK

BEFORE THE FLORIDA PUBLIC SERVICE COMMISSION

)

)

)

In re: Nuclear Plant Cost Recovery Clause

DOCKET NO. 090009-EI FILED: July 15, 2009

DIRECT TESTIMONY OF DR. MARK COOPER

ON BEHALF OF SOUTHERN ALLIANCE FOR CLEAN ENERGY (SACE)

E. LEON JACOBS, JR. Florida Bar No. 0714682 WILLIAMS & JACOBS, LLC 1720 S. Gadsden Street MS 14 Suite 201 Tallahassee, FL 32301 Tel: (850) 222-1246 Fax: (850) 599-9079 Email: ljacobs50@comcast.net GARY A. DAVIS N.C. Bar No. 25976 JAMES S. WHITLOCK N.C. Bar. No. 34304 GARY A. DAVIS & ASSOCIATES PO Box 649 Hot Springs, NC 28779 Tel: (828) 622-0044 Fax: (828) 622-7610 Email:gadavis@enviroattorney.com jwhitlock@enviroattorney.com (Qualified Representative Requests Pending)

> DOCUMENT NUMBER-DATE 07157 JUL 158 FPSC-COMMISSION CLERK

1	IN RE: NUCLEAR PLANT COST RECOVERY CLAUSE
2	BY THE SOUTHERN ALLIANCE FOR CLEAN ENERGY
3	FPSC DOCKET NO. 090009-EI
4	DIRECT TESTIMONY OF
5	DR. MARK COOPER
6	
7	Introduction and Qualifications
8	Q. Please state you name and address.
9	A. My name is Dr. Mark Cooper. I reside at 504 Highgate Terrace, Silver Spring,
10	Maryland.
11	
12	Q. Briefly describe your qualifications
13	A. I have a Ph.D. from Yale University and have been providing economic and
14	policy analysis for energy and telecom for almost thirty years. I have been the Director
15	of Energy and the Director of Research at the Consumer Federation of America for 27
16	years, although the opinions I express in this testimony are my personal opinions and not
17	those of the Consumer Federation. I am a Fellow at various universities on specific
18	issues, including the Institute for Energy and the Environment at Vermont Law School.
19	I have testified over 100 times before public utility commissions in 44 jurisdictions in the
20	U.S. and Canada on energy and telecommunications issues and about twice as many
21	times before federal agencies and Congress on a variety of issues, including energy and

1	electricity.	A copy of my	resume with	n energy relate	ed activities is	s attached as	Appendix
2	А.						

3 **Purpose and Summary of Testimony**

4 Q. What is the Purpose of your testimony?

A. I have been asked by the Southern Alliance for Clean Energy ("SACE") to examine
the long-term feasibility of Florida Power & Light's ("FPL") Turkey Point 6 & 7
Reactors ("Turkey Point") and Progress Energy Florida's ("PEF" or "Progress") Levy
Nuclear Reactors ("Levy") (collectively "reactors" or "projects") as required by F.A.C.

9 Rule 25-6.0423(5)(c)5.

10

11 Q. Please summarize your findings.

12 A. I have identified dramatically changed circumstances since affirmative

13 determinations of need were made by this Commission for these reactors and present in

14 my testimony evidence on the current marketplace, regulatory, technological, and

15 financial risks of these reactors proposed for construction in Florida by Progress and FPL.

16 These changed circumstances and resulting risks lead me to conclude that completion of

17 the Turkey Point and Levy reactors is no longer feasible in the long term and that

18 incurring additional costs on these reactors would not be prudent.

19 The decisions by Progress and FPL to build these nuclear reactors were based on four

20 important assumptions that have been called into question in the time since the evidence

21 was filed in their petitions for determination of need ("Need Docket").

22 (1) They assumed a high rate of demand growth.

1	(2) They downplayed the co	ntribution that efficiency and renewables can make to
2	meet the need for electri	city.
3	(3) They assumed high price	es for fossil fuels based on both commodity prices and the
4	belief that public policy	would put a high price on carbon.
5	(4) They used a low estimat	e of the cost of nuclear reactors.
6	The impact of the change	ed factors on these assumptions that have developed since
7	the Need Docket can be summar	rized as follows:
8		
9	Market Factors	
10	Declining Demand	Eliminates need for large quantity of new generation
11	Falling price of natural gas	Makes natural gas more attractive
12	Regulatory Factors	
13	Efficiency/renewable standards	Reduces need for non-renewable generation
14	Carbon cost reduction	Makes low carbon resources less attractive
15	Technological Factors	
16	Nuclear cost uncertainties	Raises prospects of cost overruns
17 18 19	Growing confidence in cost and availability of alternatives	Makes alternatives more attractive
20	Financial Factors	
21	Tight Financial markets	Makes finance more difficult
22 23 24	Increasing concerns on Wall Street about Nuclear reactors	Makes finance more expensive

Any of these changed factors alone could demonstrate that completion of these reactors is not feasible in the long term Taken together, these factors thoroughly undermine the case that the companies have tried to make to demonstrate the long-term feasibility of these nuclear reactors at this time. The evidence presented by the companies to the Commission does not take these changed factors fully into account and does not reflect the highly uncertain future that nuclear reactors face.

7 If the Commission were to merely conclude that the changes in conditions make 8 the future highly uncertain, that conclusion alone would argue strongly against continuing 9 with these reactors. In an uncertain environment, the assets a prudent person acquires 10 should be flexible, have short lead times, come in small increments and not involve the 11 sinking of large capital costs. The characteristics of nuclear reactors are the antithesis of 12 those best suited to an uncertain environment. They are large, "lumpy" investments that 13 require extremely long lead times and sink massive amounts of capital. Therefore, it 14 would be imprudent to allow the companies to incur any more expenses or recover those 15 costs from ratepayers at this time because the companies have failed to demonstrate the 16 long-term feasibility of completing the reactors.

There are other factors that will be documented by other witnesses that reinforce the conclusion that the reactors are no longer feasible in the long-term, including the failure of some of the projects to obtain regulatory approvals, which were being counted on to stay on schedule and uncertainties and delays in the Nuclear Regulatory Commission ("NRC") licensing process. While one can point to some positive developments in the policy space, such as the possibility of the creation by the U.S.

Congress of a Clean Energy Development Authority, these are vastly outweighed by the
 negative developments.

3

4 Q. How is your testimony organized?

5 A. First, I set forth how I approach the analysis of the long-term feasibility of these 6 proposed nuclear reactors. Next, I define the conditions that have developed since the 7 Need Dockets that have changed the terrain of nuclear reactors and describe in qualitative 8 terms how these conditions impact the long-term feasibility of the nuclear reactors. Then 9 I provide quantitative evidence to support my conclusions. The bulk of my analysis 10 focuses on the FPL evidence because FPL has presented a recent recalculation of its need 11 analysis. I also raise some concerns that the changes in the economic landscape highlight 12 some aspects of the methodology that FPL has developed specifically to evaluate nuclear 13 reactor economics that may be distorting the picture presented to the Commission. 14 In contrast, Progress has presented little tangible evidence that it is actually 15 conducting any ongoing analysis, other than the statement of its witnesses that they are 16 thinking about the relevant issues. However, all of the concerns raised about the 17 proposed FPL reactors apply with even greater force to the Progress reactors. The case 18 for building reactors was weaker in the case of Progress than FPL. Progress had higher 19 reserve margins, a more diverse fuel mix, and higher costs for the Levy nuclear reactors, 20 because it is a site that does not have an existing reactor. While all of the changes I have 21 discussed in the case of FPL also affect Progress, Progress has suffered a unique setback, 22 having been forced to shift its schedule by 20 months and renegotiate its EPC contract 23 with the vendor.

1		
2	Q. Are	e you sponsoring any exhibits to your testimony?
3	A. Yes	, I am sponsoring the following exhibits:
4		MNC-1:Impact Of Declining Demand On Summer Peak Load
5		MNC-2: Natural Gas Wellhead, Henry Hub And Futures Prices
6		MNC-3: Projected Natural Gas Prices Compared To Nymex Futures Prices
7		MNC-4: Projections Of Carbon Compliance Costs
8		MNC-5: Estimates Of Potential Mid-Term Efficiency Savings: By State
9		MNC-6: Estimates Of Costs Of Alternatives To Meet Electricity Needs
10		MNC-7: Impact Of Climate Policy On Peak Load: FPL
11		MNC-8: Impact Of Climate Policy On Peak Load: Progress
12		MNC-9: Estimates Of Nuclear Reactor Overnight, Costs: 2001-2009
13		MNC-10: Nuclear Operators, Reactor Cancellations And Moody's Downgrades
14		MNC-11: Standard And Poor's Credit Profile Considerations
15		MNC-12: Diversity Of Resource Under Various Technology Scenarios
16		MNC-13: The \$1/Kw Cost Factor
17		MNC-14: The Narrow Margin In FPL's Breakeven Analysis
18		
19	ANALY	YZING THE RISK FACTORS
20	Appro	pach
21	Q.	How do you approach the analysis of the long-term feasibility of the nuclear
22	reacto	rs?

1	A. The rule adopted by the Commission requires an assessment of the long-term
2	feasibility of the projects. I believe a thorough review of the projects is vital to protect
3	the public interest. In a competitive marketplace firms must constantly review whether
4	their investment decisions continue to be economically viable and justified in light of the
5	changing market, technological, financial and regulatory conditions. For utility services
6	that are offered under franchise monopoly conditions subject to regulatory oversight, the
7	commission is charged with protecting the public from imprudent actions by the utility.
8	It must ensure that utilities exercise the same vigilance with respect to the prudence of
9	their actions as firms in a competitive market.
10	This regular review of the long-term feasibility of a project is particularly
11	important in the case of nuclear reactors, which are, by their nature, extremely vulnerable
12	to these four types of risk. As very large investments that take a long time to construct,
13	and produce large quantities of electricity, they represent a huge quantity of inflexible,
14	sunk costs. These investments are incapable of responding to change. They are
15	inherently "go-no-go" decisions that should be made before costs are incurred. Because
16	of their size and nature, the Commission needs to address the long-term feasibility of the
17	projects before additional, substantial costs have been incurred.
18	The companies are well aware that this proceeding requires an affirmative
19	showing of the long-term feasibility of completing these reactors. FPL has redone its
20	breakeven analysis under new sets of assumptions. Progress states that it is considering a
21	wide range of factors that affect the decision to proceed. However, Progress has
22	presented no "detailed analysis" as required by Rule 25-6.0423(5)(c)5 demonstrating the
23	long-term feasibility of completing the Levy project.

1	The factors that FPL has reanalyzed are appropriate for a decision on whether
2	these projects should proceed, and these are the factors that the Commission should be
3	looking at as the ultimate arbiter of prudence and long-term feasibility. Exercising this
4	judgment before money is spent is infinitely preferable to arguing about it after the
5	money has been spent. Both companies assert that, having reviewed recent changes in
6	the factors that affect the decision to build these reactors, it is prudent to continue and
7	that the completion of the reactors is feasible. However, the companies' review of the
8	changes now faced by these reactors is cursory and insufficient to justify that conclusion.
9	
10	MARKETPLACE CONDITIONS
11	Demand
12	Q. Have there been changes in the marketplace that affect the long-term
12 13	Q. Have there been changes in the marketplace that affect the long-term feasibility of these nuclear reactors?
13	feasibility of these nuclear reactors?
13 14	feasibility of these nuclear reactors?A. Yes. There has been a dramatic change in the marketplace since the companies
13 14 15	feasibility of these nuclear reactors?A. Yes. There has been a dramatic change in the marketplace since the companies prepared their need analyses in the respective need dockets. The nation has plunged into
13 14 15 16	feasibility of these nuclear reactors?A. Yes. There has been a dramatic change in the marketplace since the companies prepared their need analyses in the respective need dockets. The nation has plunged into the worst recession since the Great Depression. Some even call it a depression.
13 14 15 16 17	 feasibility of these nuclear reactors? A. Yes. There has been a dramatic change in the marketplace since the companies prepared their need analyses in the respective need dockets. The nation has plunged into the worst recession since the Great Depression. Some even call it a depression. Moreover, there is a growing recognition that this change is not simply a severe dip in the
13 14 15 16 17 18	 feasibility of these nuclear reactors? A. Yes. There has been a dramatic change in the marketplace since the companies prepared their need analyses in the respective need dockets. The nation has plunged into the worst recession since the Great Depression. Some even call it a depression. Moreover, there is a growing recognition that this change is not simply a severe dip in the business cycle, but rather a major shift in the economy. The spending binge on which the
 13 14 15 16 17 18 19 	 feasibility of these nuclear reactors? A. Yes. There has been a dramatic change in the marketplace since the companies prepared their need analyses in the respective need dockets. The nation has plunged into the worst recession since the Great Depression. Some even call it a depression. Moreover, there is a growing recognition that this change is not simply a severe dip in the business cycle, but rather a major shift in the economy. The spending binge on which the U.S. embarked for a decade, in which households and business became highly leveraged,

1	Ironically, the decade on which the projections were based in the need docket
2	coincided almost exactly with the decade in which the housing and consumption bubbles
3	were pumped up by excessive leverage. That level of growth was unsustainable. It is my
4	opinion that the shift in consumption is permanent and signals slower growth in the
5	future. However, even if this were just a severe downturn in the business cycle, it would
6	affect the demand for electricity sufficiently to raise questions about the long-term
7	feasibility of these new nuclear reactors.

9 FPL

10 Q. Is there evidence that load growth has changed in the FPL service territory? Yes there is strong evidence of a dramatic reduction in consumption that 11 A. 12 should sharply reduce projected load growth. FPL provides sufficient detail to examine 13 closely the problem of excess capacity created by the nuclear reactors, as shown in 14 Exhibit MNC-1, page 1. The reduction in peak demand between the 2008 and 2009 15 feasibility analysis is striking. In 2017, which is a crucial year in the 2008 analysis because that was the year the reserve margin hit the limit of 20 percent, the 2009-16 projected peak is 11 percent lower than the peak projected in 2008. Under the 2009 17 projection, the FPL does not reach the 2017 peak projected in 2008 until 2022, five years 18 19 later. By 2040, the projected peak is 20 percent lower. 20

Q. Is this dramatic shift in demand fully reflected in the 2009 Economic
Analysis?

1	A. With a dramatic decline in demand, averaging between 10 and 11 percent in the
2	decade between 2010 and 2020, all else equal, one would expect to see an equally
3	dramatic increase in FPL's reserve margins. That is not the case. With a drop in the
4	summer peak of more than 10 percent in 2017, FPL shows only a 1 percent increase in
5	reserve margin. In order to achieve that level, it must use the flexibility of natural gas
6	plants to react to the decline of projected peak demand. Comparing Schedule 8 in the
7	2008 and 2009 10-year plans, we can see natural gas plants moved back a year or two,
8	reduction of inactive reserves and elimination of some additions altogether, while making
9	room for the Turkey Point reactors. Thus in contrast to the ten year time horizon needed
10	for nuclear reactors, the short time frame for deploying gas alternatives is much more
11	flexible for dealing with the uncertainties in demand.

13 Progress Energy

14 Q. Is the Progress demand projection similar to that of FPL?

15 Α. The demand reduction projected by Progress is substantial, but much lower than 16 that projected by FPL, as shown in Exhibit MNC-1, page 2. From the peak in 2007 to the 17 trough in 2010, Progress shows a 2.5 percent decline in peak, compared to FPL, which 18 shows a 6.2 percent decline. FPL assumes a more vigorous growth of peak from 2010 19 forward, but the depth of the decline in the recession still leaves it with a projected peaks 20 in 2017 that is almost 10 percent lower than in the 2008 10-yer plan. For Progress, the 21 reduction in the projected peak for 2017 is only about 2.6 percent lower. 22 To put these declines in demand into perspective, I note that taken together, the 23 reduction in projected peak summer demand between the 2008 and 2009 10-year plans is

1 almost 3500 MW, which exceeds the combined capacity of three of the four reactors.

Since these utilities represent just under three quarters of the total statewide peak summer
demand, and assuming the other utilities in the state have suffered similar reductions in
demand, the lowering of the peak statewide in the past year would exceed the capacity of
all four plants being considered in this docket.

6 There are two important implications from this change in demand. First, a lack of 7 demand can undermine the long-term feasibility of the reactor. This played a critical role 8 in the cancellation and abandonment of nuclear reactors in the 1970s and 1980s. Back 9 then, it was oil price shocks and rate shock that undermined demand. Today it is the 10 great recession and, as I describe below, climate policy, that can undermine demand, but 11 the historical experience teaches us that inadequate demand can definitely render nuclear 12 reactors infeasible in the long term. Second, hoping to sell pieces of the plant – either 13 with off system sales at wholesale or equity stakes – in an attempt to salvage failing 14 economics brought on by declining demand may not be feasible with a state-wide 15 reduction in demand.

16

17 NATURAL GAS PRICES

18 Q. Are there other market changes that the Commission should consider?

A. Yes, the price of gas, which plays a central role in Florida, bears close scrutiny.
Natural gas was the best alternative to nuclear in the economic analysis of the FPL Need
Docket, and FPL has focused on gas in this proceeding. In that Need Docket analysis,
the variable cost of gas accounts for 90 percent of the difference between the nuclear

scenario and the gas scenario, and the cost of natural gas is the single largest determinant
 of the variable cost by far.

3 In this proceeding, FPL concludes that the prospects for nuclear reactors have 4 actually brightened because of rising fossil prices – both commodity prices and carbon 5 compliance costs. "The primary reasons for the projected general increase in the 6 economic advantage of the Turkey Point 6 & 7 project, compared to the 2007 Need 7 Determination filing, are: (i) currently projected higher natural gas costs, particularly in 8 the early years; and (ii) higher projected environmental compliance costs." (Florida 9 Power & Light Company, Docket No. 0900009-EI, Responses to Staff's Second Set of 10 Interrogatories, Interrogatory No. 45, page 1 of 1).

11 This conclusion does not comport with the emerging reality. As shown in Exhibit 12 MNC-2, page 1, the price of natural gas has not only tumbled, but it has separated from 13 the price of oil. There are a number of reasons that natural gas might not continue to 14 track oil as closely in the future as it has in the past. It is much more of a regional market 15 than oil. There is increasing optimism about natural gas resources. There are efficiency 16 programs targeted at natural gas consumption in the climate change legislation moving 17 through Congress, which may free up supply and put downward pressures on price. 18 Finally, there is considerable evidence that a significant part of the volatility in the 19 natural gas market over the past decade was caused by excessive speculation brought on 20 by excessive deregulation. The rise in prices and volatility was coincident with the 21 creation of what is known as the Enron loophole and the entry of index traders into the 22 market. There are strong regulatory and legislative measures being put into place to

prevent excessive speculation from again afflicting energy markets. In short, the past
 decade should be the exception, rather than the rule in natural gas markets.

3

4 **FPL**

5 Q. Please provide empirical evidence to support your concerns about the 6 natural gas projections employed by FPL.

7 A. The evidence relies on futures prices. As shown in Exhibit MNC-2, page 2, the 8 Henry Hub futures price, which is the standard base for natural gas pricing, is a near 9 perfect predictor of natural gas wellhead prices. As shown in Exhibit MNC-2, page 3, the 10 Henry Hub price is a near perfect predictor of Florida prices for gas for electric utilities. 11 Exhibit MNC-3, page 1 shows that the dramatic change in natural gas prices is not 12 reflected in the FPL's analysis. The price of natural gas shown in FPL's "Key Assumption" analysis, is a cross between the mid and the high estimates from the Need 13 14 Docket. These very high price projections stand in sharp contrast to the prices that 15 prevail in the natural gas futures market. Exhibit MNC-3-page 1 shows the August futures price for Nymex Henry Hub natural gas, in years matching those used in the need 16 17 docket. On average, the natural gas price in the "Key Assumption" page is about 50 18 percent higher than the Nymex price. 19 Needless to say, overestimating the single most important factor in the economic

analysis can have a huge impact on the economic calculation made by the company.

- 21 The Nymex futures prices are a lot closer to the low gas cost scenario from the FPL 2007
- 22 Need Docket than they are to the "Key Assumptions" prices used by the company in this

1 feasibility assessment. In the Need Docket, two of the three nuclear cost scenarios had

- 2 higher overnight costs than the break even capital cost point in the low gas case.
- 3

4 **PROGRESS ENERGY**

5 Q. Do Progress Energy's natural gas prices raise similar concerns?

6 Α. Yes. The assumed natural gas prices used by Progress suggest a dramatic shift in 7 the relationship between the price of natural gas for utilities in Florida and the futures 8 price of gas, as shown in Exhibit MNC-3, page 2. For most of the past decade, the price 9 of gas for electric utilities in Florida tracked the futures price closely, but in the past three 10 years the gap between Florida utility gas prices and futures prices grew, then declined. 11 Compared to Nymex futures prices, the natural gas prices used by Progress suggest a gap 12 between Florida prices and futures prices of \$2 to 3\$ per mmbtu greater than the 13 historical pattern. The differences represent 20 to 30 percent of the assumed price. 14 Did the low gas cost scenario also have low environmental costs? 15 **O**. Yes it did and I will examine the issue of compliance cost in the analysis of 16 Α. 17 regulatory conditions. 18 19 **REGULATORY CONDITIONS** Should regulatory conditions enter into the Commission's evaluation of the 20 **Q**. 21 long-term feasibility of these reactors? Yes. The companies' Need Docket analyses were driven by assumptions about 22 A. 23 federal regulatory policy. The companies have put a high price on carbon in their

economic analyses. Without the high price on carbon, the economics of nuclear reactors
 would look very different. To my knowledge, the state of Florida has not put a price on
 carbon, nor is it contemplating doing so. Thus, the companies have decided to pursue
 these projects and the Commission has allowed cost recovery based, in part, on
 assumptions about federal climate change policy.

6

Q. Are you suggesting that the Commission should not take future climate
change policy into account when considering the long-term feasibility of these
reactors?

10 A. Quite the contrary. I believe the Commission should take federal policy into 11 account when considering the long-term feasibility of these reactors, since that is a major 12 source of regulatory risk to state decisions. However, I believe the Commission must take the entirety of federal policy into account. The prospect of federal climate change 13 14 legislation is growing. The idea of putting a price on carbon is only a part of the 15 legislation that is moving through the Congress. H.R. 2454, the American Clean Energy 16 and Security Act, the first piece of climate change policy legislation to pass a house of 17 Congress, does not simply put a price on carbon directly. Rather, it establishes an 18 elaborate scheme of allowances to emit carbon, which will indirectly set a price on 19 carbon. Moreover, policies other than putting a price on carbon, particularly policies to 20 promote efficiency and renewables, play a large role as well.

21

Q. Please describe the full suite of federal policies that affect the long-term
feasibility of these nuclear reactors.

1 A. On the supply-side, the legislation has a renewable energy standard that would 2 require utilities to meet an increasing part of their load with renewables. Within a 3 decade, they would be required to get 20 percent of their generation from renewables, 4 with as much as 8 percent of that total coming from efficiency. At the same time, the 5 legislation includes a number of provisions that have sharply lowered projections of the 6 cost of carbon credits, such as efficiency and renewable mandates, subsidies for carbon 7 control technologies and domestic and international offsets. All of these lower the 8 demand for allowances and therefore the price. This means that the assumed compliance 9 costs of fossil fuels are lower than projected by the companies in prior proceedings and 10 this proceeding.

11 On the demand side, there is a substantial mandate for energy efficiency. This is 12 embodied, in part, in the ability to meet 40 percent of the renewable resource standard 13 with efficiency and, in part, in dramatic improvements in building codes and appliance 14 standards. Mandates to improve the energy efficiency of new buildings by 30 percent in 15 the near term and 50 percent in the longer term will have a substantial impact on energy 16 demand over the life of the reactors being considered in this proceeding. Funds from 17 certain allowances are set-aside to improved efficiency, particularly for natural gas. 18 Similarly, the American Recovery and Reinvestment Act of 2009 includes a huge 19 increase in funding to improve the energy efficiency of existing buildings. As the 20 efficiency of buildings and appliances improves, the demand for electricity and natural 21 gas declines.

These regulatory factors – increased renewables, lower demand through
 efficiency, and a lower price on carbon – must be considered in the evaluation of

1	alternative scenarios for future supply of electricity. Extracting only the price of carbon
2	from the policy landscape and inserting it in the economic analysis, while ignoring the
3	other aspects of policy, distorts the picture being presented to the Commission. These
4	other policies would further undercut the claim that nuclear reactors are feasible in the
5	long-term. Many of these other aspects have been part of the climate change policy
6	debate for quite some time. Taken together, these changes on the demand side, as well as
7	the renewable standard, will have a substantial impact on the need for new non-renewable
8	generation and undermine the long-term feasibility of building these reactors.
9	
10	FPL
11	Q. Would the cost of compliance of fossil fuels be affected as a result of these
11 12	Q. Would the cost of compliance of fossil fuels be affected as a result of these policies?
12	policies?
12 13	policies?A. One would expect that it would. Decreasing demand for allowances due to the
12 13 14	policies?A. One would expect that it would. Decreasing demand for allowances due to the efficiency and renewable policies and access to low cost offsets would depress the price.
12 13 14 15	policies?A. One would expect that it would. Decreasing demand for allowances due to the efficiency and renewable policies and access to low cost offsets would depress the price. In its "Key Assumptions" FPL has increased the price of carbon compliance above the
12 13 14 15 16	 policies? A. One would expect that it would. Decreasing demand for allowances due to the efficiency and renewable policies and access to low cost offsets would depress the price. In its "Key Assumptions" FPL has increased the price of carbon compliance above the highest level from the 2007 analysis. As Exhibit MNC–4, page 1 shows, the long run
12 13 14 15 16 17	 policies? A. One would expect that it would. Decreasing demand for allowances due to the efficiency and renewable policies and access to low cost offsets would depress the price. In its "Key Assumptions" FPL has increased the price of carbon compliance above the highest level from the 2007 analysis. As Exhibit MNC-4, page 1 shows, the long run price under all the environmental scenarios has more than doubled. As Exhibit MNC-4,
12 13 14 15 16 17 18	 policies? A. One would expect that it would. Decreasing demand for allowances due to the efficiency and renewable policies and access to low cost offsets would depress the price. In its "Key Assumptions" FPL has increased the price of carbon compliance above the highest level from the 2007 analysis. As Exhibit MNC-4, page 1 shows, the long run price under all the environmental scenarios has more than doubled. As Exhibit MNC-4, page 2 shows, the "Key Assumption price" is roughly equal to the Env II price. In 2040

1 **Progress**

2 Q. Does the compliance cost assumption of Progress suffer from similar 3 problems?

A. Yes. As shown in Exhibit MNC-4, page 3, the EPA compliance costs associated with HR 2454 are slightly lower than those listed in the Progress prudency filing. The high cost scenarios are way above the most recent projections. Focusing attention on the low range of estimates dramatically alters the perspective the Commission should take on the proposed reactors. In the case of Progress, the reactors were as likely to fail the economic test as pass it with carbon compliance costs in the low range.

11 Q. Would the cost of natural gas be affected by the suite of federal policies?

A. Yes. The EPA analysis indicates a 20 percent reduction in the cost of gas in 2025.
The delivered cost of gas for electricity in 2025 is lower that the Henry Hub futures price
in 2021.

15

16 **TECHNOLOGICAL CONDITIONS**

17 Efficiency and Renewables

Q. Should changing technological conditions factor into the analysis of the long term feasibility of these reactors?

20 A. Yes. While climate policy is seen as giving a direct advantage to reactors by

21 putting a price on carbon, that policy does much the same for other technologies. In fact,

22 there are ways in which the alternative technologies are likely to receive an even larger

23 boost. There are also many programs targeted at various technologies that are in earlier

1 stages of development that may enjoy larger cost reductions as the science advances and 2 the scale of production ramps up.

3 I believe there are three technological developments that are shifting the terrain in 4 ways that disfavor nuclear reactors – the availability and cost of conserved energy, the 5 availability and cost of renewables, and the availability and cost of nuclear reactors.

6

7

Q. Please describe the emerging terrain for efficiency technologies.

8 A. There is a growing consensus that the cost of many alternatives is lower than that 9 of nuclear reactors. For efficiency, the change in the terrain is largely a matter of 10 increasing confidence that substantial increases in efficiency are achievable at relatively 11 low cost. The detailed analysis of potential measures and the success of some states at 12 reducing demand through energy policies have increased the confidence that efficiency is 13 a reliable option for meeting future needs for electricity by lowering demand, as shown in 14 Exhibit MNC-5.

15 I believe that the technology of efficiency has come into much sharper focus in 16 the past year. Numerous studies of the potential for and cost of improvements in 17 efficiency in the residential, commercial and industrial sectors have shown that large 18 quantities of energy can be saved at relatively low cost, as summarized in Exhibit MNC-19 5. One study was done specifically for Florida, which found that aggressive policies to 20 reduce energy consumption could lower demand by 20 percent at a cost of less than 3.5 21 cents per kWh.

22 Thus, independently of any regulatory mandate, as the technology of efficiency is 23 proven out, the Commission should consider greater reliance on it as part of the least cost approach to meeting the need for electricity. The combination of regulatory and
 technological changes will drive efficiency into the electricity sector, undermining the
 long-term feasibility of the reactors.

- 4
- 5

Q. Please describe the emerging terrain of renewables.

A. The concern with climate change has sharpened the focus on the cost and
availability of renewable technologies. For renewables, the change is in strong cost
reductions that are expected as new technologies ramp up production. As shown in
Exhibit MNC-6, paged 1 and 2, in half a dozen studies the cost of alternatives that
included renewables and/or efficiency, every analyst found several non-fossil resources
less costly than nuclear.

The only two technologies on which there is a wide difference of opinion about cost are solar photovoltaics and nuclear, as shown in Exhibit MNC-6, page 3. The other technologies included in recent studies there is much better agreement. The combination of regulatory and technological changes will drive renewables into the electricity sector, undermining the long-term feasibility of the reactors.

17

18 Q. How do the regulatory and technology changes alter the context for assessing
19 the long-term feasibility of these reactors?

A. They dramatically alter the context. HR 2454 intends to lower demand for
nonrenewable generation resources. It could do so significantly. The renewable energy
standard ("RES") builds to 20 percent by 2022. Improvements in the building codes start
quickly with a 30 percent reduction in consumption from new buildings by 2010 and

1	build to a 50 percent reduction by 2014 for residential building and 2015 for commercial
2	buildings. Additional improvements of 5 percent are called for every three years after
3	2017/2018. Revenue for retrofitting of existing buildings would begin when the
4	allowances go into force. Appliance efficiency standards will unfold over time. Studies
5	by the American Council for an Energy Efficient Economy suggest that the building
6	codes, appliance standards and retrofitting of existing buildings could lower demand by
7	as much as 7 percent. The renewable energy standard would be on top of the building
8	code, appliance standards and retrofit impacts, pushing the theoretical total reduction of
9	demand for nonrenewable generation past 25 percent, but there are a number of
10	mechanisms that would lower that impact. In particular, states that cannot or choose not
11	to expand renewables can make alternative compliance payments of \$25 per MWh to
12	states that exceed the combined efficiency renewable energy standard.
13	On a national average basis, the EPA projects a 10 percent reduction in demand
14	and growth in renewables equal to 1.1 percent of demand.' An earlier analysis suggests
15	the weatherization program in the American Recovery and Reinvestment Act would
16	lower demand by 1.4 percent. ² The impact varies from state-to-state, however. The
17	American Council for an Energy Efficient Economy estimated the impact of the
18	improvement in building codes and appliance standards in Florida would be 20 percent

¹ EPA Analysis of toe American Clean Energy and Security Act of 2009 H.R. 2454 in the 111th Congress, 6/23/09, p. 26

² Contrast EPA Analysis of toe American Clean Energy and Security Act of 2009 H.R. 2454 in the 111th Congress, 6/23/09, p. 26, with EPA Preliminary Analysis of toe Waxman Markey Discussion Draft: American Clean Energy and Security Act of 2009 H.R. 2454 in the 111th Congress, 4/20/09, p. 23. the former includes the effect of the ARRA in the reference case, the latter does not. I attribute the difference to the ARRA

1	above the national average. ³ In a state where so much efficiency is available at less than
2	2.5 cents per KWh, it would make sense to petition for the maximum efficiency
3	contribution to the RES (8 percent) and develop as much renewable energy as is
4	economic, before sending money to California, Washington, Minnesota and
5	Massachusetts. Combining these factors, a reasonable range for the impact on Florida
6	would be a 10 to 20 percent reduction in the demand for non-renewable generation. ⁴
7	
8	FPL
9	Q. What impact does including the efficiency and renewable policies in HR 2454
10	have on FPL's projections for load growth and demand for nonrenewable resources
10 11	have on FPL's projections for load growth and demand for nonrenewable resources such as nuclear reactors?
11	such as nuclear reactors?
11 12	such as nuclear reactors?A. They would have a major impact. The 20 percent scenario is described in Exhibit
11 12 13	such as nuclear reactors?A. They would have a major impact. The 20 percent scenario is described in ExhibitMNC-7, page 1. Under this scenario, FPL does not reach the peak for 2017 projected in
11 12 13 14	 such as nuclear reactors? A. They would have a major impact. The 20 percent scenario is described in Exhibit MNC-7, page 1. Under this scenario, FPL does not reach the peak for 2017 projected in the Need Docket until 2036. Exhibit MNC-7, page 2 presents the 10 percent scenario,
11 12 13 14 15	 such as nuclear reactors? A. They would have a major impact. The 20 percent scenario is described in Exhibit MNC-7, page 1. Under this scenario, FPL does not reach the peak for 2017 projected in the Need Docket until 2036. Exhibit MNC-7, page 2 presents the 10 percent scenario, and under this scenario, FPL does not reach the peak projected in the Need docket for

³ Energy Savings from Codes and Standards Count Towards EERS Savings Goals, available at <u>http://www.aceee.org/energy/national/EERScssavings.pdf</u>

⁴ The American Council for and Energy Efficient Economy puts the savings from Title I and Title II of HR2454 at 5.4 quds in 2020 and 12.2 quads in 2030. These savings work out to 12.2 percent of the energy consumed in the electricity sector and in 2020 and 25.6 percent of the energy consumed in 2030 (see HR. 2454 Addresses Climate Change Through a Wide Variety of Energy Efficiency Measures, available at http://www.aceee.org/energy/national/HR2454 Estimate06-01.pdf)

shift and the first thing they should do is take the least flexible projects out of the queue,
 such as new nuclear reactors.

Progress

5	Q. What is the impact of including the efficiency and renewables scenarios on
6	Progress Energy's load growth and demand for nonrenewable resources?
7	A. It is in the same direction, but smaller because the company assumes a
8	smaller near term impact of the recession on the growth of demand, as shown in Exhibit
9	MNC-8. The peak load for 2017 projected in the 2008 10-year plan does not occur unti
10	2034 under the 20 percent scenario (Exhibit MNC-8, page 1) and 2026 under the 10
11	percent scenario (Exhibit MNC-8, page 2). Moreover, the 2017 peak has considerable
12	excess capacity above the reserve margin requirement of 20 percent, which adds several
13	years to a projection of when generation resources become constrained.
14	
15	Q Do the analyses presented to the Commission by the companies reflect these
16	developments?
17	A. It does not appear to. The demand projections appear to reflect the effects of the
18	"great recession" to differing degrees, but not the aggressive efficiency policy embodied
19	in the legislation that passed the House of Representatives. There is no hint of a
20	renewable energy standard of 12 to 20 percent.
21	
22	NUCLEAR REACTOR COSTS
23	O. Pleases describe the uncertainties about the cost of nuclear reactors.

1	A. For nuclear reactor costs, the evidence on technology points in the opposite				
2	direction. Early in this decade vendors and contractors at the Department of Energy				
3	produced very low estimates of the cost of nuclear reactors, claiming that things have				
4	changed since the first generation of reactors. In the eight years since those initial,				
5	promotional studies were released, the estimate of the cost of nuclear reactors has				
6	increased dramatically, especially among Wall Street and independent analysts. As long				
7	as the costs placed before the Commission are "non-binding," the Commission must be				
8	aware of the growing uncertainty about the cost of nuclear reactors. As long as they are				
9	"non-binding," the prospect of cost escalation places ratepayers at risk, especially where				
10	costs for construction work in progress is being granted.				
11	In fact, the extreme uncertainty about nuclear reactor costs has caused FPL to				
12	create a whole new framework for evaluating options. As FPL put it in the Need Docket:				
13	The second difference in the economic analysis approach step that				
14	developed the CPVRR costs for the resource plans is that no generation or				
15	transmission capital costs associated with Turkey Point 6 & 7 were				
16	included in the analysis. The reason for this is that FPL does not believe it				
17	is currently possible to develop a precise projection of the capital cost				
18	associated with new nuclear units with in-service dates of 2018-on.				
19	Consequently, FPL's economic analysis approach normally used to				
20	evaluate generation options has been modified to include a second				
21	economic analysis step." ("Need Study for Electrical Power, Docket No.				
22	07-0650-EI, Florida Power and Light Company, October 16, 2007, pp.				
23	104-105, emphasis added).				

In the 21 months since that statement was made, there have been dozens of
 studies of the projected costs of nuclear reactors. The cost in 2008 \$ have ranged from a
 low of just under \$2400/kW to a high of just over \$10,000/kW, as shown in Exhibit
 MNC-9.

As described in the FPL need study, FPL's cost estimate was derived from an early low estimate for a different type of reactor and its current estimates remain in the low range of projections. Each of FPL's estimates (low, middle and high) is in the bottom quarter of the comparable estimates. The wide range of cost scenarios considered within each of the studies attests to the uncertainty that afflicts all of the studies and to which FPL has testified.

11 The two conclusions I would draw from this analysis are (1) the range of costs 12 considered by FPL is narrow and too low and (2) the uncertainty is huge. This only 13 reinforces my opinion that the prudent course would be to avoid rigid, expensive choices, 14 especially if there is time to let the uncertainties diminish before decisions must be made. 15

16 **FINANCIAL CONDITIONS**

Q. What financial factors are affecting the long-term feasibility of these reactors?

A. There are two categories of factors – the general financial environment and the
specific plant finance. The general environment for raising large sums of money has
clearly deteriorated. Money is tight. How long that will last and the nature of the longterm environment remains to be seen.

In a sense, the marketplace, regulatory and technological risks combine with the
 nature of nuclear reactors to create the severe financial risk that nuclear reactors face.
 The financing of the construction of large nuclear reactors has also come under greater
 scrutiny by Wall Street.

5 A recent special comment by Moody's underscores the challenges that these huge 6 projects pose. Moody's identifies the developments in the project and regulatory areas 7 that are positives for nuclear reactor construction, but still concludes that the negatives 8 are a great concern and declares that it "is considering taking a more negative view for 9 those issuers seeking to build new nuclear power plants" (p. 1) because "We view nuclear 10 generation plans as a "bet the farm" endeavor for most companies, due to the size of the 11 investment and length of time needed to build a nuclear power facility." (p. 4). 12 Moody's goes on to outline the complex factors affecting nuclear reactor

13 construction and operation.

Project risks are somewhat more clear today than during the last build
cycle, in the 1970s, since we now have a track record that measures
nuclear power's operating performance; strong plant economics due to
low fuel cost; proven efficient and safe operating capabilities; new and
refined regulatory procedures; and more certainty over reactor designs
before construction begins. (p. 2)
Much has changed since the last major nuclear-generation construction

cycle (1965-1995). The industry has learned from experience, including
 up-front regulatory oversight of development and investment; streamlined

1	federal NRC approval procedures; and enhanced construction cycles and
2	techniques.
3	In addition, new environmental regulations, specifically those aimed at
4	reducing carbon dioxide emissions; appear well positioned for near-term
5	implementation. These environmental developments should otherwise
6	bolster the case for new nuclear generation, as it is viewed as one of the
7	only large-scale generation technology with a no-carbon footprint. (p. 7)
8	On the other side, there are a host of issues and challenges in Moody's view that
9	weigh in the opposite direction. In each of the important areas of risk, uncertainties and
10	challenges abound.
11	The inherent nature of the projects continues to be a challenge and creates
12	marketplace and technological risk.
13	The sheer size, cost and complexity of new nuclear construction projects
13	The sheer size, cost and complexity of new nuclear construction projects
13 14	The sheer size, cost and complexity of new nuclear construction projects will increase a utility's or power company's business and operating risk
13 14 15	The sheer size, cost and complexity of new nuclear construction projects will increase a utility's or power company's business and operating risk profile, leading to downward rating pressure. The length of a nuclear
13 14 15 16	The sheer size, cost and complexity of new nuclear construction projects will increase a utility's or power company's business and operating risk profile, leading to downward rating pressure. The length of a nuclear construction effort also entails lengthy regulatory reviews and potential
13 14 15 16 17	The sheer size, cost and complexity of new nuclear construction projects will increase a utility's or power company's business and operating risk profile, leading to downward rating pressure. The length of a nuclear construction effort also entails lengthy regulatory reviews and potential delays in recovering investments, changing market conditions, shifting
13 14 15 16 17 18	The sheer size, cost and complexity of new nuclear construction projects will increase a utility's or power company's business and operating risk profile, leading to downward rating pressure. The length of a nuclear construction effort also entails lengthy regulatory reviews and potential delays in recovering investments, changing market conditions, shifting political and policy agendas, and technological developments on both the
13 14 15 16 17 18 19	The sheer size, cost and complexity of new nuclear construction projects will increase a utility's or power company's business and operating risk profile, leading to downward rating pressure. The length of a nuclear construction effort also entails lengthy regulatory reviews and potential delays in recovering investments, changing market conditions, shifting political and policy agendas, and technological developments on both the supply and demand side. (p. 5)

1	While a constructive regulatory relationship will help mitigate near-term
2	credit pressures, we will remain on guard for potential construction delays
3	and cost overruns that could lead to future rate shock and/or disallowances
4	of cost recovery. Given the lengthy construction time needed for nuclear
5	projects, there is no guarantee that tomorrow's regulatory, political, or fuel
6	environments will be as supportive to nuclear power as today's. (p. 7)
7	Less clear today is the effect that energy efficiency programs and national
8	renewable standards might have on the demand for new nuclear
9	generation. National energy policy has also begun eyeing lower carbon
10	emissions as a key desire for energy production—theoretically a huge
11	benefit for new nuclear generation-but the price tags associated with
12	these development efforts are daunting, especially in light of today's
13	economic turmoil. It isn't clear what effect such shifts, or changes in
14	technology, will have for new nuclear power facilities. (p. 2)
15	The result of these market, regulatory and technological uncertainties and risks is
16	to create financial pressure on projects, pressures that are reflected by project specific
17	concerns and the general turmoil in the credit markets.
18	Given these long-term risks, a company's financial policy becomes
19	especially critical to its overall credit profile during construction. In
20	general, we believe a company should prepare for the higher risk
21	associated with construction by maintaining, if not strengthening, its
22	balance sheet, and by maintaining robust levels of available liquidity
23	capacity. (p. 5)
	<u> </u>

1	Credit conditions are yet another question. Few, if any, of the issuers		
2	aspiring to build new nuclear power have meaningfully strengthened their		
3	balance sheets, and for several companies, key financial credit ratios have		
4	actually declined. Moreover, recent broad market turmoil calls into		
5	question whether new liquidity is even available to support such capital-		
6	intensive projects. (p. 2)		
7	Moody's continues to see execution risk in these projects and points to the history		
8	of the financial difficulties that utilities building reactors in the 1970s and 1980s as		
9	instructive for evaluating current projects.		
10	Moody's is considering applying a more negative view for issuers that are		
11	actively pursuing new nuclear generation. History gives us reason to be		
12	concerned about possible significant balance-sheet challenges, the lack of		
13	tangible efforts today to defend the existing ratings, and the substantial		
14	execution risk involved in building new nuclear power facilities. (p. 2)		
15	Q. Do these concerns apply to the nuclear reactors proposed by FPL and		
16	Progress?		
17	A. Yes. As I have shown above these marketplace, regulatory and technology risks		
18	weigh heavily on the proposed Florida reactors. The execution risk remains a serious		
19	concern as well. In the case of Florida, where both of these reactors before the		
20	commission are still awaiting approval for the 16 th and 17 th revision in its "standard"		
21	design, where the NRC has determined that one utility could not proceed under a Limited		
22	Work Authorization ("LWA") and therefore has been forced to delay the project and		
23	renegotiate its EPC contract, paying fees just to stand in line, and where the developer of 29		

the prototype has shelved its plans to make its project the "model," Moody's concerns
 seem well founded and the assumption that execution risk has been solved deserves to be
 questioned.

4 The downgrades of utility ratings cut to the heart of the problems encountered by the industry during "the last major nuclear-generation construction cycle (1965-1995)." 5 6 As shown in Exhibit MNC-10, I have identified 68 firms that engaged in the construction 7 or operation of nuclear reactors in the U.S. Of those 68 firms, three quarters endured 8 cancellation of at least one plant and half suffered a ratings downgrade. Both of the 9 utilities involved in this proceeding suffered downgrades. Cancellations are the ultimate 10 proof of that reactors can become infeasible and financial risk plays a key role in 11 triggering the cancellation.

12 Moody's is not the only Wall Street firm to recognize the challenges facing 13 nuclear reactors, as shown in Exhibit MNC-11. Even at a promotional conference, 14 Standard and Poor's noted that "challenges for the industry participants abound" (p. 18). 15 Even recognizing that there are positive aspects of the current environment, as Moody's 16 did, Standard and Poor's identifies more aspects of the current situation that are negative. 17 Interestingly, even with a loan guarantee, Standard and Poor's sees significant financial 18 issues. The utilities proposing the reactors in Florida are not on the list for the first round 19 of loan guarantees, so the challenges facing these projects are even greater. 20 Thus, the Commission needs to be sensitive to the potential financial risks of 21 these plants. Credit downgrades raise the cost of capital and can have a significant impact

22 on the cost of electricity and undermine not only the long-term feasibility of the reactors,

23 but also the viability of the utility.

Let me stress again that the importance of uncertainty is a key fact for the Commission to take into account and the importance of demand projections. One of the key factors contributing to the bust of the nuclear boom of the 1970s was the inability or unwillingness of utilities that had become committed to nuclear construction to cope with reduced demand growth. The oil price shocks of the 1970s and the rate shock of the 1980s destroyed the demand that the nuclear reactors were intended to supply.

7 Today we have a similar demand shock created by the great recession and the 8 pending climate change policy. It is highly unlikely that demand will reach the levels 9 predicted in the Need Dockets for decades. Between the two utilities, FPL and Progress 10 have lowered their projection of peak demand for 2017 by almost 3700 MW. That is 11 equivalent to the capacity of three of the four units they are planning to build. Climate 12 change policy could reduce the need for nonrenewable capacity by another 3300 to 6600 13 MW in their service territories in the next two decades. The chance that Florida will 14 actually need these four reactors should climate change legislation be enacted along the 15 line of HR 2454 is virtually zero. If climate change legislation were not enacted now or 16 in the future, the carbon compliance prices assumed by the companies would not come to 17 pass. In that case, the reactors could not be justified on economic grounds. Either way, 18 these reactors are not feasible in the long-term.

19

20 DIVERSITY

Q. Do the other goals the Florida legislature has set for the electricity sector
alter you conclusion?

A. Not at all. The goal of promoting diversity of resources to lower vulnerability to a
 variety of threats argues for efficiency and renewables just as much as nuclear.

Efficiency is the most reliable form of meeting needs because it is always on. Lowering
demand lowers the reliance on all other forms of energy. Renewables also provide
diversity.

6 To evaluate the effect of alternatives on the diversity of sources, I have calculated 7 an index known as the HHI index. The index is used frequently in economics to evaluate 8 the concentration of markets. In fact, the Merger Guidelines of the Department of Justice 9 and the Federal Trade Commission are written in terms of the HHI. The index is 10 calculated by taking the share of each entity making up the market (in this case the share 11 of the resource in the total) squaring it, summing the squares and multiplying by 10,000 12 to clear the fraction. A monopoly or utility reliant on a single source would have an HHI of 10,000 [(1 * 1) *10,000]. 13

Exhibit MNC-12 shows the HHI for three scenarios for both FPL and Progress. It has the nuclear and gas scenarios from the Need Docket and contrasts this to an

16 efficiency and renewables scenario in which HR 2454 induced efficiency and renewables

17 are at 15 percent (half way between the 10 and 20 percent scenarios discussed above).

18 Efficiency is assumed to be 12 percent of the total resource, while incremental

19 renewables are set at 3 percent. In both cases, the efficiency and renewable mix is more

20 diverse than either the nuclear or the gas scenarios, when one counts efficiency as a

21 "resource."

22

23 ECONOMIC ANALYSIS

1 FPL's Breakeven Analysis

2	Q.	Is the breakeven analysis the common approach to making the comparison			
3	between alternatives?				
4 5	A.	No. Because FPL is unsure of the cost of nuclear reactors it has created a new			
6	methodology to evaluate one option, whether or not to build nuclear reactors.				
7	The ty	pical methodology is a levelized cost comparison of the different alternatives.			
8					
9	Q.	Are there aspects of the break-even analysis that bear close scrutiny in light			
10	of the	changed conditions you have identified?			
11	A.	Yes there are several aspects. At a general level, the breakeven analysis			
12	impro	perly narrows the scope of the review. Generally, analysts calculate the projected			
13	cost p	er kilowatt-hour. Each alternative would be considered on its merits. In the			
14	break	even analysis, FPL compares two or three large-scale alternatives. It does not ask			
15	wheth	er other alternatives would be less costly.			
16		More specifically, there are two aspects of the breakeven framework that FPL has			
17	devel	oped which should be examined carefully in light of the changing conditions I have			
18	identi	fied. These aspects are escalation and excess capacity.			
19					
20	Q.	Please describe your concerns about escalation.			
21	A.	The wide variation in the projected costs of power from nuclear reactors stems			
22	from	a difference of opinion over the overnight costs and escalation of construction costs.			
23	In the	FPL analysis cost escalation is equal to one-quarter of the overnight costs and it is			

treated separately form overnight costs. FPL assumes a zero real cost escalation. That is,
 the rate of increase in the cost of construction equals the rate of inflation. Many other
 studies assume significant, real cost escalation.

4 FPL calculated a fixed cost recovery factor, which is the cumulative present value 5 of the revenue requirement per \$1/kW of overnight capacity (the \$1/kW factor). It is not 6 clear to me how the escalation of construction costs is included in the calculation of the 7 revenue requirement. It could have been embedded in the stream of costs as a percentage 8 of the construction cost. If one wants to test an alternative escalation rate, one would 9 have to modify the calculation of the \$1/kW recovery factor. The \$1/kW factor has 10 changed significantly between 2007 and 2009, as shown in Exhibit MNC-13. The 11 decline in the implicit \$1/kW factor accounts for between one-tenth and one-quarter of 12 the increase in the breakeven capital figure.

13

14 Q. Please describe your concerns about excess capacity.

A. The breakeven analysis essentially calculates how much nuclear capacity can be
purchased with the variable cost savings from building new nuclear reactors. Over 90
percent of the savings comes from variable costs, largely fuel costs. In other words,
nuclear capacity is paid for with fuel cost savings. The analysis proceeds in two steps.
First, the system costs are calculated with and without nuclear capital costs, then the cost
of building nuclear reactors is compared to the amount of money available from the
savings.

The operating cost estimates should not include excess production and the
variable costs associated with that production. If capacity is idled because of excess, then

the carrying cost of that excess should be subtracted from the savings. These are costs that would not be incurred if the system were "right" sized. Because nuclear reactors come in larger units and have higher capital costs, while natural gas units are small, lower in capital cost and have higher operating costs, ensuring that the model takes these differences into account become more important when demand declines and excess capacity increases.

Absorbing excess capacity with "off-system" sales raises two issues. First, to the
extent that off-system sales are claimed, the net costs of production and net revenues
should be deducted from the system cost total for purposes of the breakeven analysis.
Second, in an environment where demand is slackening and reserve margins are rising all
around, the assumption that off-system sales can take place should be examined.

12 The cost of operating the system is driven by assumptions about plant capacity, 13 capacity factors and heat rates. The 20 percent reserve margin creates a circumstance in which the implicitly capacity factor (80 percent) is lower than the assumed capacity 14 15 factors for the major alternatives being compared. The reserve margin is the insurance 16 premium that Floridians pay to ensure that the lights stay on. Reserves in excess of the 17 reserve margin are excessive. Over a long time horizon, the ability to match supply and 18 demand (plus the reserve margin requirement) should be rewarded. If excess capacity is 19 used to make off-system sales, those revenues should be subtracted from the system costs 20 in the break-even analysis.

While the excess capacity is a few percentage points spread over a number of years, it can make a difference if it is handled properly. The economic advantage claimed for nuclear is actually quite small, when compared to the total costs of the

1	system. As shown in Exhibit MNC-14, using the high capital costs and the 2007 \$1/kW
2	factor, but leaving all other assumptions alone, the cost advantage of nuclear is less than
3	five percent in eight of the nine cost cases. The handling of excess capacity in the
4	context of such a small difference between system costs with and without nuclear
5	reactors could be quite important.

6

7 Progress

8 Q. Does the economic analysis offered by Progress raise similar concerns?

9 A. Yes. While Progress has pursued a more traditional approach to assessing the 10 economics of nuclear reactors compared to other options, its analysis raises concerns that 11 are similar to those I have expressed for FPL. The excess capacity question is important 12 in the case of Progress because its base case already has a large excess above the reserve 13 margin requirements and the large project creates even greater excess.

This is particularly important in the case of Progress because it has argued that the 14 construction periods of the two reactors must be kept close together to achieve cost 15 savings. Since the economic analysis is done at the average cost of the two reactors and 16 the link between them in time is so tight, this project is not really two 1100 MW reactors, 17 it is one 2200 MW project. If the decision were made to drop the second reactor, the cost 18 of the first reactor would rise and the Commission would have to redo the whole 19 20 economic analysis at a much higher cost. Slackening demand growth drives a time wedge between the first and second units, as it takes more time for demand growth to 21 reduce the excess capacity resulting from the addition of large units. Progress does not 22

36

need the second units as quickly and capturing the cost economies of the rapid build
 creates excess capacity that last longer.

This obviously ties directly to the cost escalation issue. Progress used a single point estimate for cost, which was between FPL's mid and high point, but the cost is nonbinding from the Commission's point of view and is being renegotiated in light of the long slippage in schedule. The Commission is being asked to allow the recovery of hundreds of millions of dollars of costs from a project, whose total cost, and therefore long run feasibility, are unknown in the context of an industry that suffered severe cost overruns in the past and is exhibiting a rapid run up in cost projections.

1 Q. Please summarize your conclusions.

2	A. The small cost advantages claimed for these nuclear units in the future
3	underscores how important all of the changing conditions I have identified are. The
4	Florida legislature has created an environment that provides incentives for nuclear
5	reactors, but it has not written a blank check nor created a blindfold. The utilities and the
6	Commission must act prudently within the confines of the incentive structure the
7	legislature has established. In this prudence review the utilities ask for cost recovery for
8	these proposed nuclear reactors by constructing an economic analysis that gives nuclear a
9	slight, or 4-5 percent, cost advantage. However, that analysis rests on a series of
10	assumptions that are no longer consistent with reality, if they ever were – high demand
11	growth, very little contribution from efficiency and renewables, high fossil fuel costs, and
12	low nuclear reactor costs.
13	My testimony has identified seven factors that are moving strongly against
14	nuclear reactors. Any one of the seven could reverse the conclusion reached by the
15	utilities that nuclear reactors are less expensive.
16	(1) Slowing demand growth due to a major shift in the economy
17	(2) Moderating natural gas prices
18	(3) Federal policies to require a growing role of efficiency and renewables
19	(4) Moderating CO2 compliance costs
20	(5) Improving technology and cost of efficiency
21	(6) Improving technology and cost of renewables
22	(7) Escalating nuclear reactor costs.

1	Given that all seven of these factors are moving strongly against nuclear reactors,
2	it is highly likely that the reactors will cost consumers much more than the alternatives.
3	And, given that relatively little has been spent on the proposed reactors now, this is the
4	moment for the Commission to take the required hard look at the long-term feasibility of
5	the completion of these reactors. Spending more on nuclear reactors and allowing the
6	utilities to recover those costs from ratepayers would be imprudent.

7

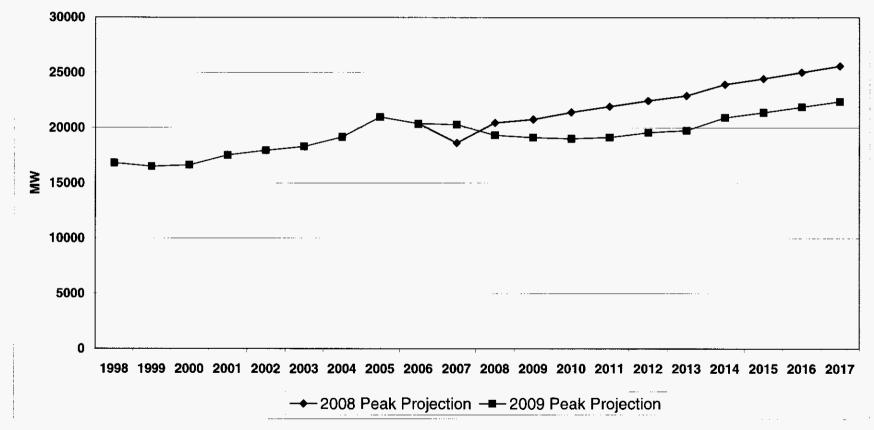
8 Q. Does this conclude your testimony?

9 A. Yes it does.

EXHIBITS ACCOMPANYING DIRECT TESTMONY OF MARK N. COOPER

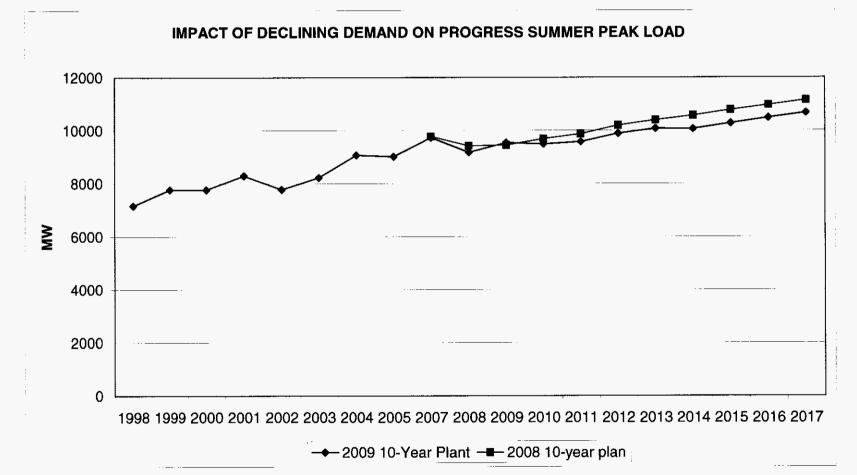
Docket No. 090009-EI Exhibit MNC-1 Page 1 of 2 IMPACT OF DECLINING DEMAND ON SUMMER PEAK LOAD

THE IMPACT OF DECLINING DEMAND ON FPL SUMMER PEAK LOAD



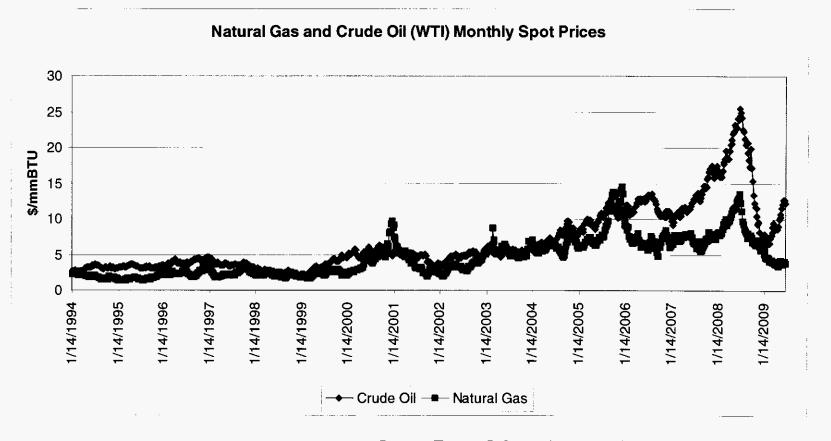
Source: 2008 10-year plan, p. 40; 2009 10-year plan, p. 45.

Docket No. 090009-EI Docket No. 090009-EI Exhibit MNC-1 Page 2 of 2 IMPACT OF DECLINING DEMAND ON SUMMER PEAK LOAD



Source: 2008 10-year plan, p. 2-7; 2009 10-year plan, p. 2-6.

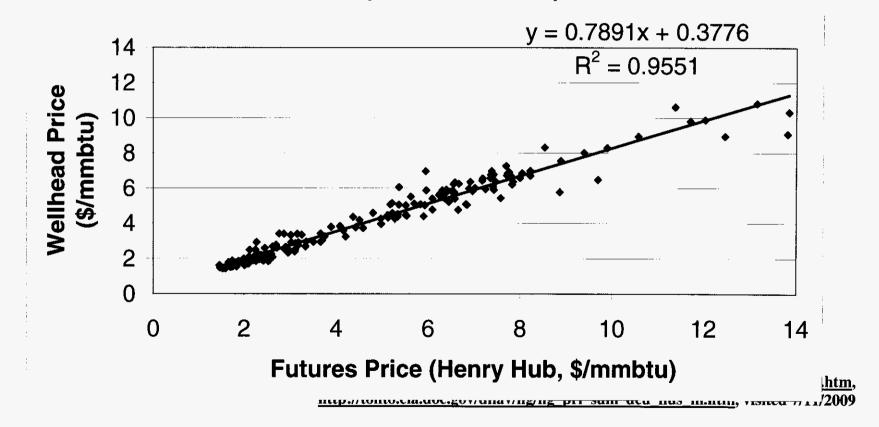
Docket No. 090009-EI Exhibit MNC-2 Page 1 of 3 NATURAL GAS WELLHEAD, HENRY HUB AND FUTURES PRICES



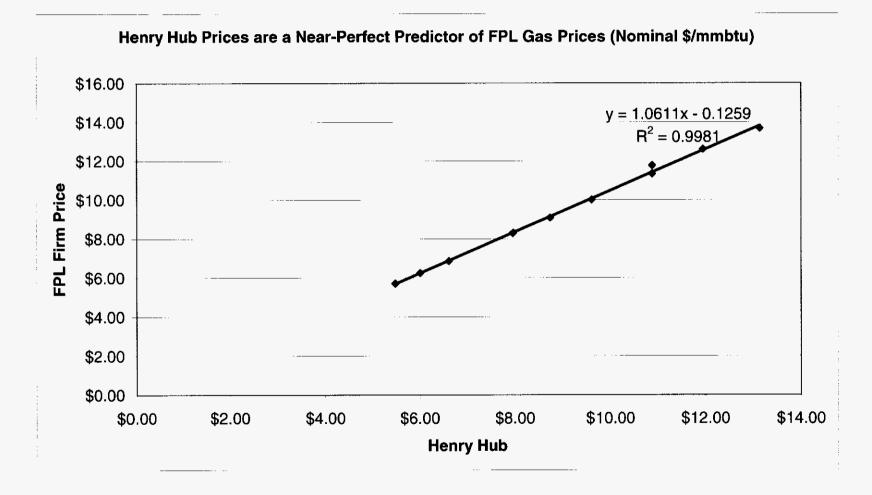
Source: Energy Information Administration, Petroleum Spot Prices, <u>http://tonto.eia.doe.gov/dnav/pet/xls/PET_PRI_SPT_S1_M.xls</u> Natural Gas Future Prices, Contract 1: <u>http://tonto.eia.doe.gov/dnav/ng/xls/NG_PRI_FUT_S1_M.xls</u>



Futures Prices are a Near-Perfect Predictor of Wellhead Prices (Nominal Dollars)




Docket No. 090009-EI Exhibit MNC-2 Page 3 of 3 NATURAL GAS WELLHEAD, HENRY HUB AND FUTURES PRICES

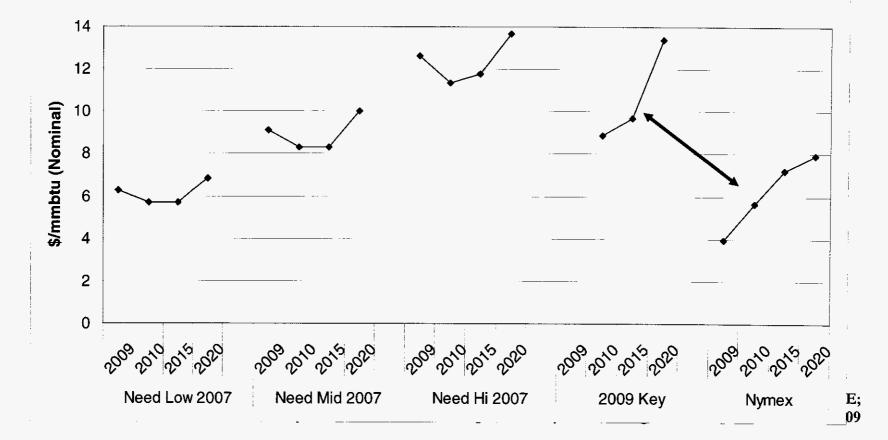


Source: FPL Need Study for electrical Power Docket No. 07-0650, Appendix E

45

Docket No. 090009-EI Exhibit MNC-3 Page 1 of 2 PROJECTED NATURAL GAS PRICES COMPARED TO NYMEX FUTURES PRICES

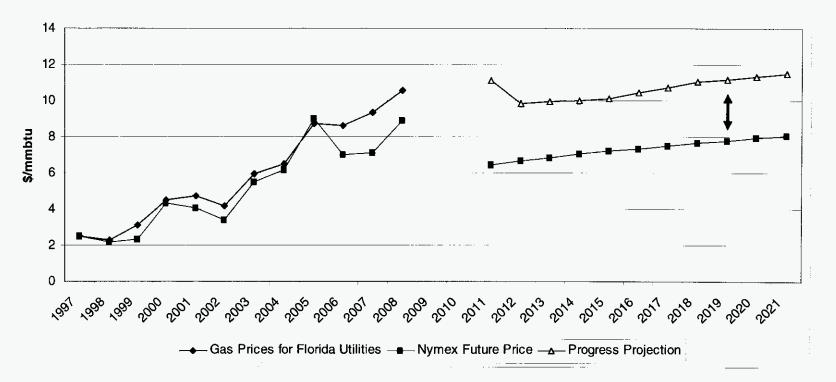




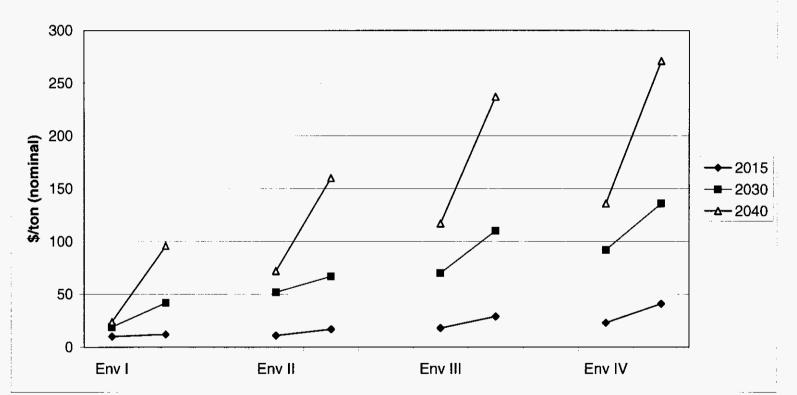
46

Docket No. 090009-EI Exhibit MNC-3 Page 2 of 2 PROJECTED NATURAL GAS PRICES COMPARED TO NYMEX FUTURES PRICES

Nymex Gas Futures v. Gas Delivered to FLA Utilities



Source: Testimony of Garry Miller, Docket No. 090009, May 1, 2009, Exhibit GM-1, page 2of 2; Energy Information Administration, Annual Natural Gas Futures Contract 1, <u>http://tonto.eia.doe.gov/dnav/ng/xls/NG PRI_FUT_S1_M.xls</u> Annual Florida Gas Price Sold to Electric Power Companies; *http://tonto.eia.doe.gov/dnav/ng/hist/n3045fl3a.htm*; FPL Need Study for electrical Power Docket No. 07-0650, Appendix E; Nymex Futures Contract, <u>http://www.nymex.com/ng_fut_csf.aspx</u>, visited 7/11/2009



FPL's Increase in Carbon Compliance Cost, Need Docket v. 2009

Source: Florida Power and Light, Need Study for Electrical Power, Docket No. 070650-EI, Appendix F, page 3 of 4; Florida Power and Light Docket No. 090009 EI, OPC's Third Set of Interrogatories, Question No. 47, p 1 of 2.

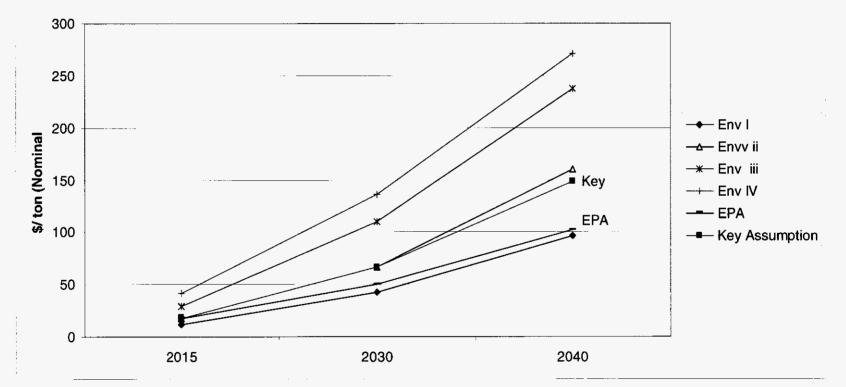
Docket No. 090009-EI

PROJECTIONS OF CARBON COMPLIANCE COSTS

Exhibit MNC-4 Page 1 of 3

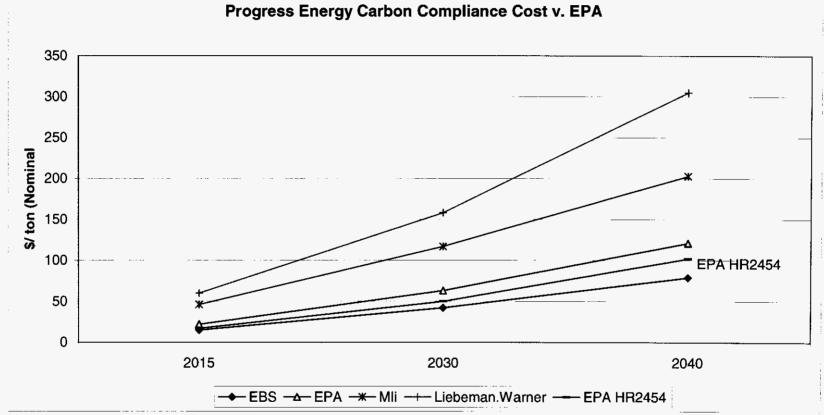
Docket No. 090009-EI Exhibit MNC-4 Page 2 of 3 PROJECTIONS OF CARBON COMPLIANCE COSTS

FPL Carbon Compliance Cost v. EPA



Source: Florida Power and Light, Docket No. 090009 EI, OPC's Third Set of Interrogatories, Question No. 47, p 1 of 2; EPA Analysis of toe American Clean Energy and Security Act of 2009 H.R. 2454 in the 111th Congress, 6/23/09, p. 14, using the highest price and converting real to nominal dollars at the 2.5% rate of inflation assumed by FPL

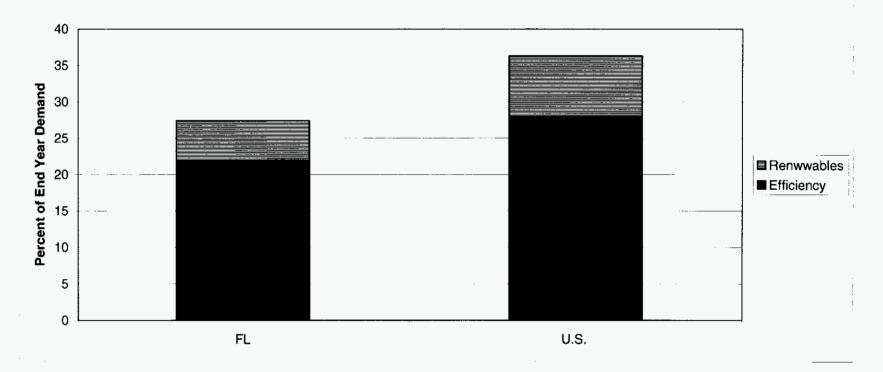
Docket No. 090009-EI Exhibit MNC-4 Page 3 of 3 PROJECTIONS OF CARBON COMPLIANCE COSTS



Source: Testimony of Garry Miller, Docket No. 090009, May 1, 2009, Exhibit GM-1, page 1 of 1; EPA Analysis of toe American Clean Energy and Security Act of 2009 H.R. 2454 in the 111th Congress, 6/23/09, p. 14, using the highest price and converting real to nominal dollars at the 2.5% rate of inflation assumed by FPL

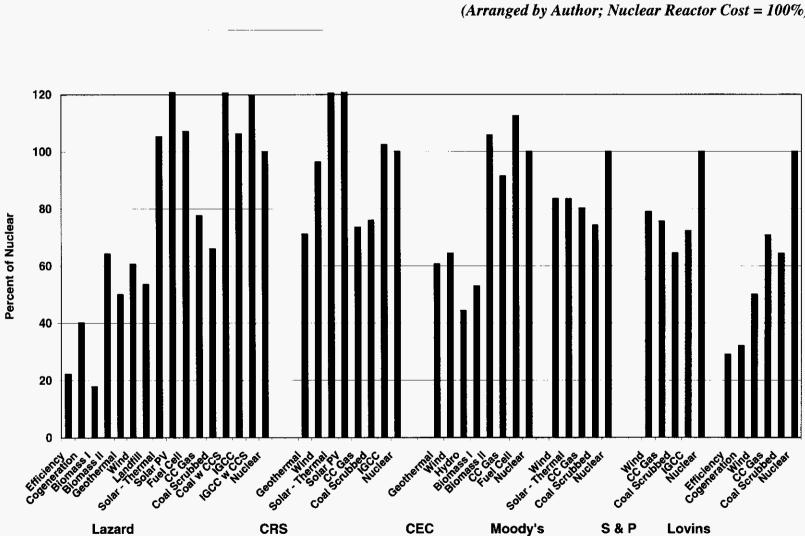
Docket No. 090009-EI Exhibit MNC-5 Page 1 of 2. ESTIMATES OF POTENTIAL MID-TERM EFFICIENCY SAVINGS

Potential Contribution of Efficiency and Renewables (10-20 years)



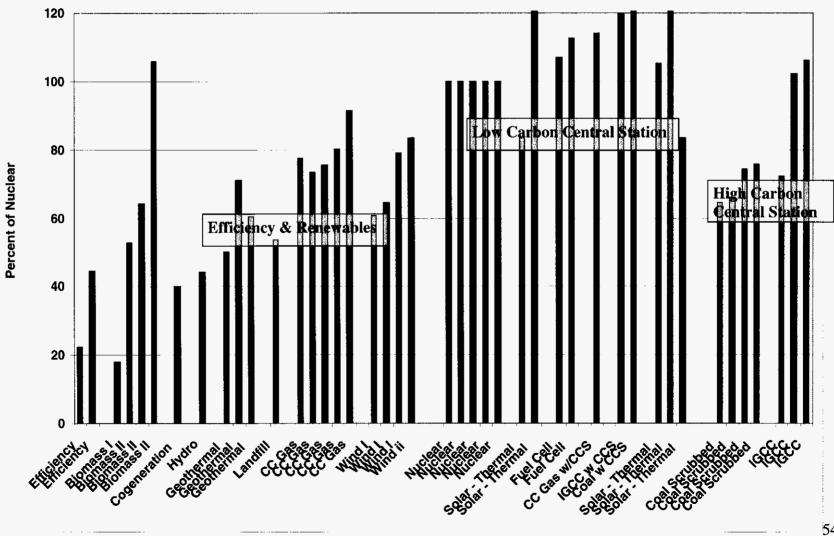
Docket No. 090009-EI Exhibit MNC-5 Page 2 of 2. ESTIMATES OF POTENTIAL MID-TERM EFFICIENCY SAVINGS

Source: Florida is from Elliott, R. Neal, et al. Potential for Energy Efficiency and Renewable Energy to Meet Florida's Growing Energy Demands, American Council for an Energy Efficient Economy, June 2007, p. 9, 12. The national average is the simple average individual state studies in the following. American Council of an Energy-Efficient Economy, et al., 2009, Shaping Ohio's Energy Future, March 2009, p.13, 15, 17. American Council of an Energy-Efficient Economy, et al., 2008, Energizing Virginia: Efficiency First, September 2008, p. 14, 16, 18. American Council for an Energy-Efficient Economy, 2007, Howard Geller, et al., Utah Energy Efficiency Strategy: Policy Options, November 2007. American Council for an Energy- Efficient Economy, 2007, Energizing Virginia: Efficiency First," September 2008. Beck, Frederic, et al. 2002, Powering the South: A Clean & Affordable Energy Plan for the Southern United States, REPP, January 2002. Ecotope, Inc., American Council for an Energy-Efficient Economy, Tellus Institute, Inc., 2003, Energy Efficiency and Conservation Measure Resource Assessment, (Energy Trust of Oregon Inc., January 2003. Elliott, R. Neal, et al., 2007, Potential for Energy Efficiency, Demand Response and Onsite Renewable Energy to Meet Texas' Growing Electricity Needs, American Council for an Energy-Efficient Economy, March 2007. Laitner, John "Skip," Maggie Eldridge, and R. Neal Elliot, 2007, The Economic Benefits of an Energy Efficiency and Onsite Renewable Energy Strategy to Meet Growing Electricity Needs in Texas," American Council for an Energy-Efficient Economy, September 2007. Optimal Energy Inc, et al., 2003, Energy Efficiency and Renewable Energy Resource Development Potential in New York State, August 2003. Prindle, William, R. Rooney, Tom, et al., 2004, Estimating the Potential for Cost Effective Electric and Peak Demand Savings in Connecticut, 2004 ACEEE Summer Study on Energy Efficiency in Buildings, 2004. Southwest Energy Efficiency Project, The New Mother Lode: The Potential for More Efficient Electricity Use in the Southwest, November 2002, p. 3-13. Stoft, Steven, The Economics of Conserved-Energy "Supply" Curves, Program on Workable Energy Regulation, April 1995. Wyandotte Municipal Services Optimization Plan, Michigan Public Service Commission, Case No. U-18558, p. 6.



Docket No. 090009-EI Exhibit MNC-6 Page 1 of 4. ESTIMATES OF COSTS OF ALTERNATIVES TO MEET ELECTRICITY NEEDS (Arranged by Author; Nuclear Reactor Cost = 100%)

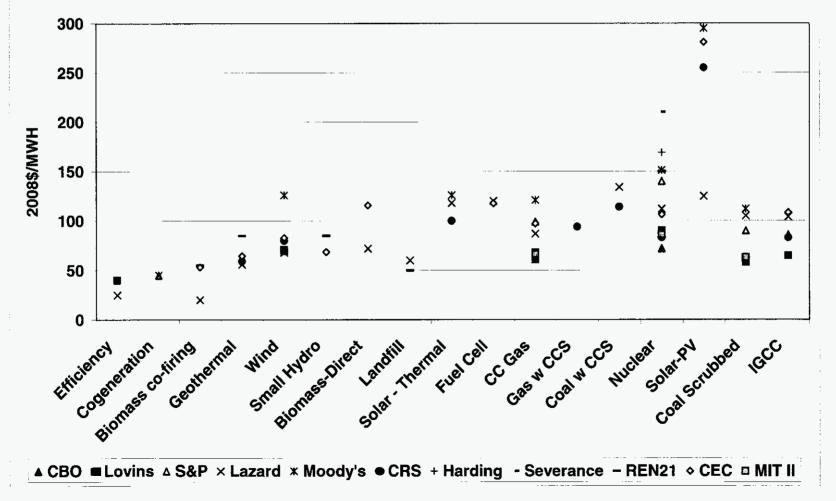
Docket No. 090009-EI **Exhibit MNC-6** Page 2 of 3. ESTIMATES OF COSTS OF ALTERNATIVES TO MEET ELECTRICITY NEEDS (Arranged by Technology; Nuclear Reactor Costs = 100%)



54

Docket No. 090009-EI Exhibit MNC-6 Page 3 of 4 ESTIMATES OF COSTS OF ALTERNATIVES TO MEET ELECTRICITY NEEDS

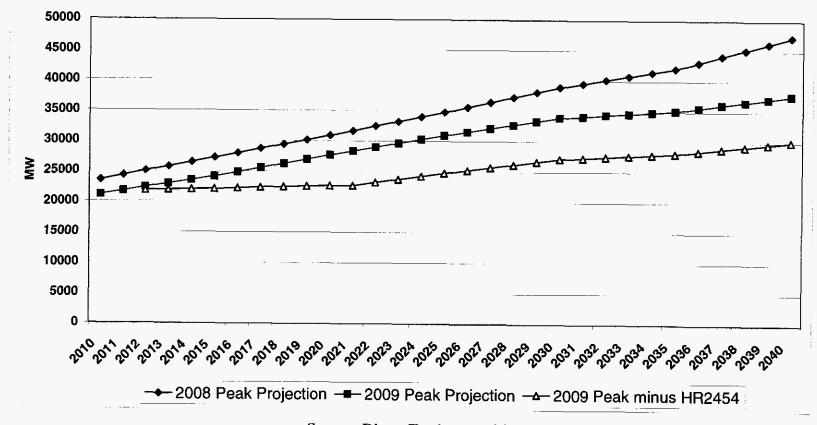
Busbar costs of Alertnatives to Meet electricity Needs



Docket No. 090009-EI Exhibit MNC-6 Page 4 of 4 ESTIMATES OF COSTS OF ALTERNATIVES TO MEET ELECTRICITY NEEDS

Sources: Congressional Budget Office, 2008, Nuclear Power's Role in Generating Electricity, May 2008, p.13; Kaplan, Stan, 2008, Power Plants: Characteristics and Costs, Congressional Research Service, November 13, 2008, Appendix B; Deutch, John, M. et al., 2009, Update of the MIT 2003 Future of Nuclear Power, MIT Energy Initiative, 2009; p. 6; Du Yangbo and John E. Parsons, 2009, Update on the Cost of Nuclear Power, Center for Energy and Environmental Policy Research, May 2009, MIT II; Joel Klein, 2007, Comparative Costs of California Central Station Electricity Generation Technologies Cost of Generation Model, ISO Stakeholders Meeting Interim Capacity Procurement Mechanisms, October 15, 2007, p. 14; Lazard, 2008, Levelized Cost of Energy Analysis—Version 2.0, June 2008, p. 10; Lovins Amory, and Imran Shiekh, and Alex Markevich, 2008b, Nuclear Power: Climate Fix or Folly?, December 31, 2008.Draft, p. 2; Moody's, 2008, New Nuclear Generating Capacity: Potential Credit Implications for U.S. Investor Owned Utilities, May 2008, p. 15; Renewable Energy Policy Network for the 21st century, 2008, Renewables 2007: Global Status Report, 2008; Severance, Craig A. 2009, Business Risks and Costs of New Nuclear Power, 2008; Standard and Poors, 2008b, Assessing the Credit Risk of Competing Technologies for New U.S. Nuclear Power Plants, August 13, 2008, p. 11.

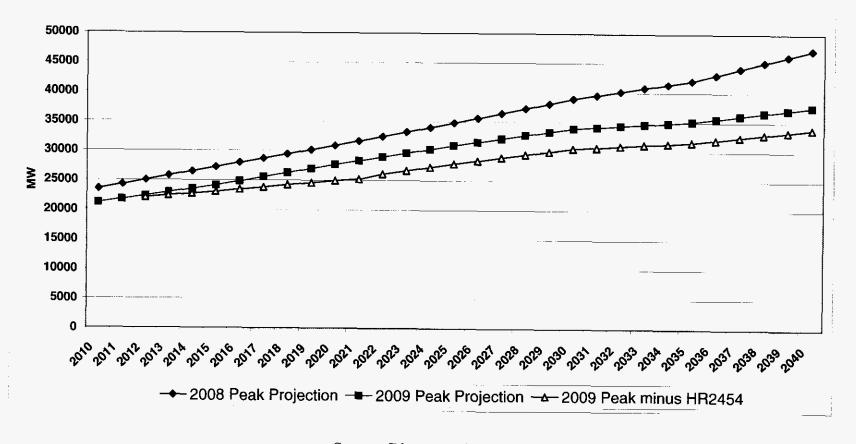
Docket No. 090009-EI Exhibit MNC-7 Page 1 of 1 IMPACT OF CLIMATE POLICY ON PEAK LOAD: FPL



EFFECT OF DECLINING DEMAND AND HR2454 ON FPL PEAK LOAD 20% CASE

Source: Direct Testimony of Steven R. Sims, Docket No. 090009-EI, SRS-1; linear interpolation of five-year interval data. H.R. 2454 is set at 20% below 2009 Peak Projection

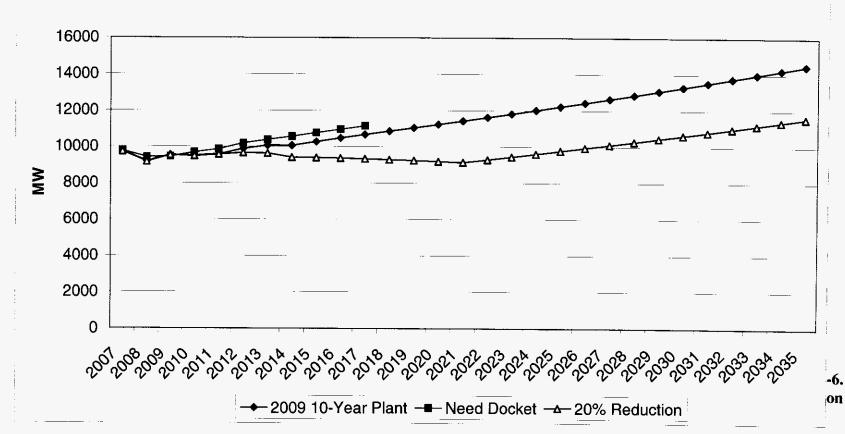
Docket No. 090009-EI Exhibit MNC-7 Page 2 of 2 IMPACT OF CLIMATE POLICY ON PEAK LOAD: FPL



EFFECT OF DECLINING DEMAND AND HR2454 ON FPL PEAK LOAD 10% CASE

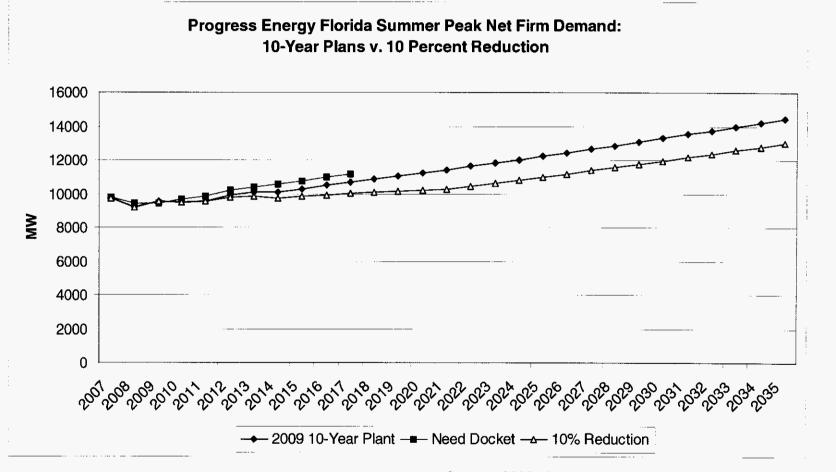
Source: Direct Testimony of Steven R. Sims, Docket No. 090009-EI, SRS-1; linear interpolation of five-year interval data. H.R. 2454 is set at 20% below 2009 Peak Projection

Docket No. 090009-EI Exhibit MNC-8 Page 1 of 2 IMPACT OF CLIMATE POLICY ON PEAK LOAD: PROGRESS



Progress Energy Florida Summer Peak Net Firm Demand: 10-Year Plans v. 20 Percent Reduction

Docket No. 090009-EI Exhibit MNC-8 Page 2 of 2 IMPACT OF CLIMATE POLICY ON PEAK LOAD: PROGRESS



Source: 2008 10-year plan, p. 2-7; 2009 10-year plan, p. 2-6. H.R. 2454 set at 20% of projection

Docket No. 090009-EI Exhibit MNC-9 Page 1 of 2 ESTIMATES OF NUCLEAR REACTOR OVERNIGHT, COSTS: 2001-20089 (2008\$ derived with the GDP deflator)

Original			Overnight		
Estimate	Estimate	Estimate	Cost kW		
			Low	Mid	High
SAIC		U of C	2300	2300	2300
SAIC		U of C	1840	1840	1840
SAIC		U of C	1570	1570	1570
SAIC		U of C	1295	1295	1295
Scully		U of C	1434	1434	1674
Sandia		U of C	2131	2131	2131
EIA	2003	U of C	215	2015	2217
EIA	2003	U of C	1241	1563	1784
MIT	2003	MIT	1175	2350	
U of C	2004	U of C	1380	1725	2070
TVA	▶ 2005	TVA		1853	
CEC	2007	CEC		3021	
Keystone	2007	Keystone	3018		3018
Harding	2007	Harding		3329	
South Texas 3&4	2007	CRS	2931	3214	3754
Turkey Point 3&4	▶ 2007	FPL	3179	3678	4644
Calvert 3	2007	CRS		5778	
Levy 1&2	2008	CRS		4260	
Summer 2&3	2008	CRS		4387	
Vogtle	2008	GA PUC		4381	
Callaway 1	2008			4250	
Duke	2008	Lovins		4800	
S&P	2008	S & P		4100	
EIA	2008	EIA		3400	
CRS	2008	CRS		3900	
СВО	2008	СВО		2358	
Lazard	2008	Lazard	3750		5250
Moody's	2008	Moody's		6250	
Severance	2008	Severance	3596	4070	
MIT II		МІТ		4092	
Bell Bend	2009	PPL			9375
Harding -		Harding	5524	7263	9217
Medium		09			
Harding - High	2009	Harding 09	6189	8184	10383

Docket No. 090009-EI Exhibit MNC-12 Page 2 of 2

ESTIMATES OF NUCLEAR REACTOR OVERNIGHT, COSTS: 2001-20089

Sources: Congressional Budget Office, 2008, Nuclear Power's Role in Generating Electricity, May 2008, p.13; Deutch, John, M. et al., 2009, Update of the MIT 2003 Future of Nuclear Power, MIT Energy Initiative, 2009; p. 6; Du Yangbo and John E. Parsons, 2009, Update on the Cost of Nuclear Power, Center for Energy and Environmental Policy Research, May 2009. Energy Information Administration, 2009, "Electricity Market Module," Annual Energy Outlook, March 2009, p. 89. Harding, Jim, 2007, "Economics of Nuclear Power and Proliferation Risks in a Carbon-constrained World," Public Utilities Fortnightly, December 2007, p. 71; Harding, Jim, 2009, Economics of Nuclear Reactors and Alternatives. Carnegie/NPEC Conference, February 2009; p. 7; Joskow, Paul, 2006, Prospects for Nuclear Power a U.S. Perspective, May 19, 2006; Kaplan, Stan, 2008, Power Plants: Characteristics and Costs, Congressional Research Service, November 13, 2008, Appendix B.; Keystone Center, 2007, Nuclear Power Joint Fact-Finding, June 2007, p. 42; Joel Klein, 2007, Comparative Costs of California Central Station Electricity Generation Technologies Cost of Generation Model, ISO Stakeholders Meeting Interim Capacity Procurement Mechanisms, October 15, 2007, p. 14; Lazard, 2008, Levelized Cost of Energy Analysis—Version 2.0, June 2008, p. 10; Lovins Amory, and Imran Shiekh, and Alex Markevich, 2008b, Nuclear Power: Climate Fix or Folly?, December 31, 2008, Draft, p. 2; MIT, 2003 The Future of Nuclear Power, 2003, p. 42; Moody's, 2008, New Nuclear Generating Capacity: Potential Credit Implications for U.S. Investor Owned Utilities, May 2008, p. 15; Schlissel, David and Bruce Biewald, 2008, Nuclear Power Plant Construction Costs, Synapse, July 2008, p. 2; Severance, Craig A. 2009, Business Risks and Costs of New Nuclear Power, January 2, 2009; Standard and Poors, 2008b, Assessing the Credit Risk of Competing Technologies for New U.S. Nuclear Power Plants, August 13, 2008, p. 11; Tennessee Valley Authority, 2005, ABWR Cost/Schedule/COL Project at TVA's Bellafonte Site, August 2005, p. I-7; University of Chicago, 2004, The Economic Future of Nuclear Power: A Study Conducted at the University of Chicago, August 2004.

Docket No. 090009-EI Exhibit MNC-10 Page 1 of 3

Page 1 of 3 NUCLEAR OPERATORS, REACTOR CANCELLATIONS AND MOODY'S DOWNGRADES

Operator	Current			Period	Highest	Lowest	Ranks
	Operator	Plant	Downgrade		Grade	Grade	Moved
Alabama Power & Light		1	1	1975-1987	A2 FMB	Baa3	4
Amerern/Union electric	1						
Indiana Michigan/AEP	1		1	1973-1979	A2 FMB	Baa2	3
Arizona Public Service Co.	1	1	1	1981-1993	a2 FMB	Baa3	4
Baltimore Gas & Electric Co./Constellation	1	1	1	1 974-1979	A2 FMB	A2	
Boston Edison Co.		1					
Carolina Power & Light Co.	1	1					
Central Maine Power		1					
Cincinnati Gas & Electric Co.		1					
Cleveland Electric Illuminating. Co./First Energy	1	1	1	1981-1993	Aa2 FMB	Baa3	7
Commonwealth Edison Co./Exelon	1		1	1968-1990	Aa2 FMB	Baa1	5
Connect. Power & Light		1		1972-1978	Aa2 FMB	A2	3
Consolidated Edison Co.		1	1	1 972-1978	A2 FMB	Baa2	3
Consumers Power Co.		1	1	1 969 -1 974	Aaa FMB	Aa2	2
Delmarva Power & Light Co.		1					
<u>Detroit Edison Co.</u>	1	1	1	1985-1992	Baa1 SS	Baa2	1
<u>Duke Power Co.</u>	1	1					
Duquesne Power			1	1974-1988	Aa2 FMB	Baa2	6
<u>Florida Power & Light Co.</u>	1	1	1	1972-1984	Aa2 FMB	A2	3
Florida Power Corp.		1					
Georgia Power Co./Southern Company	1	1	1	1 975 -1 990	Baa2 FMB	Baa2	
Gulf States Utilities Co./Entergy		1		1980-1988	A2 FMB	Ba3	7

				4007 4004			
Houston Lighting & Power Co.		1	1	1987-1994	A2 FMB	A3	1
Illinois Power Co/Amergen	1	1	1	1984-1989	A2 FMB	Baa3	4
lowa Power & Light Co.		1		1973-1977	Aa2 FMB	Baa2	6
Jersey Central Power & Light Co./First End	ergy	1	1	1968-1980	A2 FMB	Ba2	6
Kansas City G & E				1982-1986	Baa2 FMB	Baa3	1
Long Island Lighting Co.		1	1	1972-1990	Aa2 FMB	B2	12
Metropolitan Edison/Amergen	1		1	1973-1984	A2 FMB	B2	9
Louisiana Power & Light/Entergy	1	1	1	1983-1988	Baa3 FMB	Ba2	2
New England Power Co.		1	1	1971-1992	Aa2 FMB	A1	2
Niagara Mohawk			1	1 968-1988	Aaa FMB	Baa2	8
New York State Electric & Gas		1					
Northeast Nuclear Energy Co.		1	1				
Northern Indiana Public Service Co.		1		1973-1985	Aa2 FMB	Baa2	6
Northern States Power Co.		1		1970-1976	Aa2 FMB	Aa2	
Nuclear Management Company	1						
Ohio Edison Co./First Energy	1	1	1				
Pacific Gas & Electric Co.	1	1	1	1983-1988	A1 FMB	A1	
Philadelphia Electric Co.		1	1	1973-1991	Aaa FMB	Baa3	9
PPL	1			1982-1986	Aa2 FMB	A2	3
Portland General Electric Co.		1					
Potomac Electric Power Co.		1					
Power Authority of the State of New York		1		1075 4004		40	
Progress FLA	1			1975-1981	A2 FMB	A2	
Progress Carolina	1			1970-1987	Aa2 FMB	Baa2	6
Public Service Colorado			1	1976-1990	Aa2 FMB	A3	4
Public Service Co. of New Hampshire		1	1	1980-1991	Baa2 FMB	Caa2	9
Public Service Company of Oklahoma		1					
Public Service Electric & Gas Co.	1	1	1	1973-1987	Aa2 FMB	Aa3	1
Public Service of Indiana		1					
Puerto Rico Water Resources Authority		1					

Puget Sound Power & Light Co.		1	1	1978-1986	Baa2 FMB	A3	2
Rochester Gas & Electric Corp.		1	1	1969-1975	Aa2 FMB	A2	3
San Diego Gas & Electric Co.		1					
SC Electric & Gas			1	1979-1985	A2 FMB	A1	1
Southern Company	1						
Southern California Edison Co.	1	1	1	1979-1985	Aa2 FMB	Aa2	
System Energy Resources Inc.		1					
Tennessee Valley Authority		1					
<u>TXU</u>	1						
<u>Toledo Edison Co./First Energy</u>	1	1	1				
Union Electric Co.		1	1				
Virginia Electric & Power Co./dominion	1	1	1				
Wisconsin Electric Power Co.		1	1				
Woolf	1						
Total Unique	22	50	35				

Source: Moody's "New Nuclear Generation: Ratings Pressure Increasing," Special Comment, June 2009; pp. 11-12; Cancelled plants are from http://clonemaster.homestead.com/files/cancel.htm; Current owners from <u>http://www.nei.org/resourcesandstats/documentlibrary/reliableandaffordableenergy/graphicsandcharts/usnuclearpowerpla</u> <u>ntownersoperatorsandholdingcompanies/</u>; as Moody's only rated investor owned utility reactors owned or cancelled by rural co-ops of munis are not included.

Docket No. 090009-EI Exhibit MNC-11 STANDARD AND POOR'S CREDIT PROFILE CONSIDERATIONS

Business risk profile

New Technology Risk 1 Construction Risk 1 How much risk is mitigated by EPC contract? 1 Nuclear operating exposure will increase 1 Regulatory framework for recovery of investment 1 Financial risk Profile Debt imputation: 25% for projects vs. 50% for regulated utilities 1 Even with DOE guarantee, debt loads can increase significantly 1 80/20 vs. 60/40 capital structure 1 Despite DOE guarantee, debt service will be fully accounted for 1 Ability to recover cash return on work in progress

> Source: Dimitri Mikas, "Financing New Nuclear Construction & Implications for Credit Quality," Is there a Nuclear Renaissance, p. 20 Standard and Poor's May 28, 2009, arrows point in the direction of the impact on risk

Docket No. 090009-EI Exhibit MNC-12 Page 1 of 1 DIVERSITY OF RESOURCE UNDER VARIOUS TECHNOLOGY SCENARIOS

Resource	FPL No Nuclear	Gas	Efficiency	PEF No Nuclear	Gas	Efficiency
	% of total	% of total	% of total	% of total	% of total	% of total
Coal	6.95	6.95	5.91	24	20	20.4
Gas	73.70	70.00	62.65	56	36	47.6
Oil	1.75	1.95	1.49	5	3	4.25
Nuclear	17.30	20.80	14.71	12	38	10.2
Other	0.30	0.30	7.00	3	3	8
Efficiency			8.00			9
нні	5782	5385	4290	3890	3158	2949

Source: FPL, average of scenarios at FPL Need Study for electrical Power Docket No. 07-0650, p. 117, PEF: Testimony of John Benjamin Crisp, Docket No. 080148-EI, JBC-8, page 1 of 1;

Docket No. 090009-EI Exhibit MNC-13 Page 1 of 1 THE \$1/KW COST FACTOR

Break	Implicit		Break	Implicit		
Total Cost Even	\$1/kW	Total Cost	Even	\$1/kW	2009 Breakeven	Factor Change
Diff. Cost	Factor	Diff.	Cost	Factor	@2007 Factor	as % of
2007 2007	2007	2009	2009	2009		Break even
						change
6325	3206 1.972863	9909	5234	1.893198	5022.649	10.42165
8965 4	4543 1.973366	11943	6308	1.89331	6052.097	14.49876
9994 (5065 1.973149	12892	6810	1.893098	6533.718	15.83277
10512	5327 1.973343	14352	7581	1.893154	7272.936	13.66743
11207 5	5680 1.973063	15334	8099	1.89332	7771.671	13.53157
12148 6	6157 1.973039	13981	7385	5 1.893162	7086.024	24.3466
13222 6	6701 1.973138	14965	7905	5 1.893106	7584.364	26.63087
13711 (6949 1.97309	16377	8650	1.893295	8300.18	20.56553
14367	7281 1.973218	17415	9199	1.893141	8825.685	19.46377

Source: Testimony of Steven R. Sims, Docket No. 070650-EI, Exhibits SRS-7 and SRS-8; Direct Testimony of Steven R. Sims, Docket No. 090009-EI, Table 45

Docket No. 090009-EI Exhibit MNC-14 Page 1 of 1 THE NARROW MARGIN IN FPL'S BREAKEVEN ANALYSIS

Nuclear w/o Capital	Capital Cost (Case A)	No Nuclear Gas	Nuclear advantage % of Gas
122528	131940	132437	0.4
143521	152933	155464	1.6
153171	162583	166063	2.1
168265	177677	182617	2.7
164719	174131	190583	8.6
175249	184661	178700	-3.3
174367	183779	189332	2.9
189638	199050	206015	3.4
196670	206082	214085	3.7

Source: Direct Testimony of Steven R. Sims, Docket No. 090009-EI, Table 45; Capital costs calculated as Case A multiplied by \$1/kW cost factor.

APPENDIX A

CV OF DR. MARK COOPER WITH ENERGY RELATED ACTIVITIES

MARK N. COOPER

504 HIGHGATE TERRACE SILVER SPRING, MD 20904

(301) 384-2204

markcooper@aol.com

EDUCATION:

Yale University, Ph.D., 1978, Sociology University of Maryland, M.A., 1974, Sociology City College of New York, B.A., 1968, English

PROFESSIONAL EXPERIENCE:

President, Citizens Research, 1983 - present Senior Fellow for Economic Analysis, Institute for Energy and the Environment, Vermont Law School - Present Research Director, Consumer Federation of America, 1983 - present Fellow, Stanford Center on Internet and Society, 2000 - Present Fellow, Donald McGannon Communications Research Center, Fordham University, 200 5present Director, Digital Society Project, Consumer Federation of America, 2002 - Present Associated Fellow, Columbia Institute on Tele-Information, 2003-2006 Principle Investigator, Consumer Energy Council of America, Electricity Forum, 1985-1994 Director of Energy, Consumer Federation of America, 1984-1986 Director of Research, Consumer Energy Council of America, 1980-1983 Consultant, Office of Policy Planning and Evaluation, Food and Nutrition Service, United States Department of Agriculture, 1981-1984 Consultant, Advanced Technology, Inc., 1981 Technical Manager, Economic Analysis and Social Experimentation Division, Applied Management Sciences, 1979

Research Associate, American Research Center in Egypt, 1976-1977 Research Fellow, American University in Cairo, 1976 Staff Associate, Checchi and Company, Washington, D.C., 1974-1976 Consultant, Division of Architectural Research, National Bureau of Standards, 1974 Consultant, Voice of America, 1974 Research Assistant, University of Maryland, 1972-1974

TEACHING EXPERIENCE:

- Lecturer, Washington College of Law, American University, Spring, 1984 1986, Seminar in Public Utility Regulation
- Guest Lecturer, University of Maryland, 1981-82, Energy and the Consumer, American University, 1982, Energy Policy Analysis
- Assistant Professor, Northeastern University, Department of Sociology, 1978-1979, Sociology of Business and Industry, Political Economy of Underdevelopment, Introductory Sociology, Contemporary Sociological Theory; College of Business Administration, 1979, Business and Society
- Assistant Instructor, Yale University, Department of Sociology, 1977, Class, Status and Power
- Teaching Assistant, Yale University, Department of Sociology, 1975-1976, Methods of Sociological Research, The Individual and Society
- Instructor, University of Maryland, Department of Sociology, 1974, Social Change and Modernization, Ethnic Minorities
- Instructor, U.S. Army Interrogator/Linguist Training School, Fort Hood, Texas, 1970-1971

PROFESSIONAL ACTIVITIES:

Member, Advisory Committee on Appliance Efficiency Standards, U.S. Department of Energy, 1996 - 1998

Member, Energy Conservation Advisory Panel, Office of Technology Assessment, 1990-1991

- Fellow, Council on Economic Regulation, 1989-1990
- Member, Increased Competition in the Electric Power Industry Advisory Panel, Office of Technology Assessment, 1989
- Participant, National Regulatory Conference, The Duty to Serve in a Changing Regulatory Environment, William and Mary, May 26, 1988
- Member, Subcommittee on Finance, Tennessee Valley Authority Advisory Panel of the Southern States Energy Board, 1986-1987

- Member, Electric Utility Generation Technology Advisory Panel, Office of Technology Assessment, 1984 - 1985
- Member, Natural Gas Availability Advisor Panel, Office of Technology Assessment, 1983-1984
- Participant, Workshop on Energy and the Consumer, University of Virginia, November 1983
- Participant, Workshop on Unconventional Natural Gas, Office of Technology Assessment, July 1983
- Participant, Seminar on Alaskan Oil Exports, Congressional Research Service, June 1983
- Member, Thermal Insulation Subcommittee, National Institute of Building Sciences, 1981-1982
- Round Table Discussion Leader, The Energy Situation: An Open Field For Sociological Analysis, 51st Annual Meeting of the Eastern Sociological Society, New York, March, 1981
- Member, Building Energy Performance Standards Project Committee, Implementation Regulations Subcommittee, National Institute of Building Sciences, 1980-1981
- Participant, Summer Study on Energy Efficient Buildings, American Council for an Energy Efficient Economy, August 1980
- Member, University Committee on International Student Policy, Northeastern University, 1978-1979
- Chairman, Session on Dissent and Societal Reaction, 45th Annual Meeting of the Eastern Sociological Society, April, 1975
- Member, Papers Committee, 45th Annual Meeting of the Eastern Sociological Society, 1975
- Student Representative, Programs, Curricula and Courses Committee, Division of Behavioral and Social Sciences, University of Maryland, 1973-1974
- President, Graduate Student Organization, Department of Sociology, University of Maryland, 1973-1974

HONORS AND AWARDS:

American Sociological Association, Travel Grant, Uppsala, Sweden, 1978
Fulbright-Hayes Doctoral Research Abroad Fellowship, Egypt, 1976-1977
Council on West European Studies Fellowship, University of Grenoble, France, 1975
Yale University Fellowship, 1974-1978
Alpha Kappa Delta, Sociological Honorary Society, 1973
Phi Delta Kappa, International Honorary Society, 1973
Graduate Student Paper Award, District of Columbia Sociological Society, 1973

Science Fiction Short Story Award, University of Maryland, 1973

Maxwell D. Taylor Award for Academic Excellence, Arabic, United States Defense Language Institute, 1971

Theodore Goodman Memorial Award for Creative Writing, City College of New York, 1968

New York State Regents Scholarship, 1963-1968

National Merit Scholarship, Honorable Mention, 1963

PUBLICATIONS:

ENERGY

Books and Chapters

- "Recognizing the Limits of Markets, Rediscovering Public Interest in Utilities," in Robert E. Willett (ed), <u>Electric and Natural Gas Business: Understanding It!</u> (2003 and Beyond) (Houston: Financial Communications: 2003)
- "Protecting the Public Interest in the Transition to Competition in New York Industries," <u>The</u> <u>Electric Utility Industry in Transition</u> (Public Utilities Reports, Inc. & the New York State Energy Research and Development Authority, 1994)
- "The Seven Percent Solution: Energy Prices, Energy Policy and the Economic Collapse of the 1970s," in <u>Energy Concerns and American Families in the 1980s</u> (Washington, D.C.: The American Association of University Women Educational Foundation, 1983)
- "Natural Gas Policy Analysis," in Edward Mitchell (Ed.), <u>Natural Gas Pricing Policy</u> (Washington, D.C.: American Enterprise Institute, 1983)
- Equity and Energy: Rising Energy Prices and the Living Standard of Lower Income Americans (Boulder, Colorado: Westview Press, 1983)

Articles and Papers:

- "The Failure of Federal Authorities to Protect American Energy Consumers From Market Power and Other Abusive Practices," *Loyola Consumer Law Review*, 19:4 (2007)
- "Too Much Deregulation or Not Enough," Natural Gas and Electricity, June 2005
- "Real Energy Crisis is \$200 Billion Natural Gas Price Increase," <u>Natural Gas and Electricity</u>, August 2004
- "Regulators Should Regain Control to Prevent Abuses During Scarcity," <u>Natural Gas</u>, August 2003
- "Economics of Power: Heading for the Exits, Deregulated Electricity Markets Not Working Well," *Natural Gas*, 19:5, December 2002
- "Let's Go Back," Public Power, November-December 2002

- "Conceptualizing and Measuring the Burden of High Energy Prices," in Hans Landsberg (Ed.), <u>High Energy Costs: Assessing the Burden</u> (Washington, D.C.: Resources For the Future, 1982)
- "Energy Efficiency Investments in Single Family Residences: A Conceptualization of Market Inhibitors," in Jeffrey Harris and Jack Hollander (Eds.), <u>Improving Energy Efficiency</u> <u>in Buildings: Progress and Problems</u> (American Council for An Energy Efficient Economy, 1982)
- "Policy Packaging for Energy Conservation: Creating and Assessing Policy Packages," in Jeffrey Harris and Jack Hollander (Eds.), <u>Improving Energy Efficiency in Buildings:</u> <u>Progress and Problems</u> (American Council for An Energy Efficient Economy, 1982)
- "The Role of Consumer Assurance in the Adoption of Solar Technologies," <u>International</u> <u>Conference on Consumer Behavior and Energy Policy</u>, August, 1982
- "Energy and the Poor," <u>Third International Forum on the Human Side of Energy</u>, August, 1982
- "Energy Price Policy and the Elderly," <u>Annual Conference, National Council on the Aging</u>, April, 1982
- "Energy and Jobs: The Conservation Path to Fuller Employment," <u>Conference on Energy and</u> Jobs conducted by the Industrial Union Department of the AFL-CIO, May 1980

Research Reports

- A Consumer Analysis of the Adoption of the California Clean Cars Program in Other States: Florida, Consumer Federation of America, November 2008
- <u>Climate Change and the Electricity Consumer: Background Analysis to Support a Policy</u> <u>Dialogue</u>, Consumer Federation of America, June 2008
- Ending America's Oil Addiction: A Quarterly Report on Consumption, Prices and Imports, Consumer Federation of America, April 2008
- A Consumer Analysis of the Adoption of the California Clean Cars Program in Other States: Arizona, Consumer Federation of America, March 2008
- A Step Toward A Brighter Energy Future, Consumer Federation of America, December 2007
- A Consumer Analysis of the Adoption of the California Clean Cars Program in Other States: New Mexico, Consumer Federation of America, November 2007
- Not time to Waste: America's Energy Situation Is Dangerous, But Congress Can Adopt New Policies to Secure Our Future, Consumer Federation of America, October 2007

Technology, Cost and Timing, Consumer Federation of America, July 2007

Florida's Stake in the Fuel Economy Battle, July 2007

Big Oil v. Ethanol, Consumer Federation of America, July 2007

Too Little, Too Late: Why the Auto Industry Proposal To Go Low and Slow on Fuel Economy Improvements Is Not in the Consumer or National Interest, Consumer Federation of America, July 2007

- <u>The Senate Commerce Committee Bill Is Much Better For Consumers and The Nation Than</u> <u>the Automobile Industry Proposal, Consumer Federation of America, June</u> 2007
- Rural Households Benefit More From Increases In Fuel Economy, Consumer Federation of America, June 207
- <u>A Consumer Pocketbook And National Cost-Benefit Analysis of "10 in10", Consumer</u> <u>Federation of America, June</u> 2007
- Time to Change the Record on Oil Policy, Consumer Federation of America, August 2006
- 50 by 2030: Why \$3.00 Gasoline Makes the 50-Miles Per Gallon Car Feasible, Affordable and Economic, Consumer Federation of America, (May 2006)
- <u>The Role of Supply, Demand, Industry Behavior and Financial Markets in the Gasoline Price</u> <u>Spiral (Prepared for Wisconsin Attorney General Peggy A. Lautenslager, May 2006)</u>
- Debunking Oil Industry Myths and Deception: The \$100 Billion Consumer Rip-Off (Consumer Federation of America and Consumers Union, May 3, 2006)
- <u>The Role of Supply, Demand and Financial Markets in the Natural Gas Price Spiral (prepared</u> for the Midwest Attorneys General Natural Gas Working Group: Illinois, Iowa, Missouri, Wisconsin, March 2006)
- <u>The Impact of Rising Prices on Household Gasoline Expenditures</u> (Consumer Federation of America, September 2005)
- <u>Responding to Turmoil in Natural Gas Markets: The Consumer Case for Aggressive Policies</u> to Balance Supply and Demand (consumer Federation of America, December 2004)
- Record Prices, Record Oil Company Profits: The Failure Of Antitrust Enforcement To Protect <u>American Energy Consumers</u> (Consumer Federation of America, Consumers Union, September 2004)
- <u>Fueling Profits: Industry Consolidation, Excess Profits, & Federal Neglect: Domestic Causes</u> of Recent Gasoline and Natural Gas Price Shocks (Consumer Federation of America and Consumers Union, May 2004)
- Spring Break in the U.S. Oil Industry: Price Spikes, Excess Profits and Excuses (Consumer Federation of America, October 2003)
- How Electricity Deregulation Puts Pressure On The Transmission Network And Increases It's <u>Cost</u> (Consumer Federation of America, Consumers Union and U.S. PIRG, August 2003)
- <u>A Discouraging Word (or Two, or Three, or Four) About Electricity Restructuring in Texas,</u> <u>Pennsylvania, New England and Elsewhere</u> Consumer Federation of America, U.S. Public Interest Research Group and Consumers Union, March 2003)
- <u>All Pain, No Gain: Restructuring and Deregulation in the Interstate Electricity Market</u> (Consumer Federation of America, September 2002)

- U.S. Capitalism and the Public Interest: Restoring the Balance in Electricity and Telecommunications Markets (Consumer Federation of America, August 2002)
- <u>Electricity Deregulation and Consumers: Lesson from a Hot Spring and a Cool Summer</u> (Consumer Federation of America, August 30, 2001)
- Ending the Gasoline Price Spiral: Market Fundamentals for Consumer-Friendly Policies to Stop the Wild Ride (Consumer Federation of America, July 2001)
- Analysis of Economic Justifications and Implications of Taxing Windfall Profits in the California Wholesale Electricity Market (Consumer Federation of America and Consumers Union, June 13, 2001)
- Behind The Headlines Of Electricity Restructuring A Story Of Greed, Irresponsibility And <u>Mismanagement Of A Vital Service In A Vulnerable Market</u> (Consumer Federation of America, March 20, 2001)
- <u>Reconsidering Electricity Restructuring: Do Market Problems Indicate a Short Circuit or a</u> <u>Total Blackout?</u> (Consumer Federation of America, November 30. 2000)
- Mergers and Open Access to Transmission in the Restructuring Electric Industry (Consumer Federation of America, April 2000)
- <u>Electricity Restructuring and the Price Spikes of 1998</u> (Consumer Federation of America and Consumers Union, June 1999)
- <u>The Residential Ratepayer Economics of Electric Utility Restructuring</u> (Consumer Federation of America, July 1998)
- Consumer Issues in Electric Utility Restructuring (Consumer Federation of America, February 12, 1998)
- <u>A Consumer Issue Paper on Electric Utility Restructuring</u> (American Association of Retired Persons and the Consumer Federation of America, January, 1997)
- Transportation, Energy, and the Environment: Balancing Goals and Identifying Policies, August 1995
- A Residential Consumer View of Bypass of Natural Gas Local Distribution Companies, February 1988
- <u>The National Energy Security Policy Debate After the Collapse of Cartel Pricing: A</u> <u>Consumer Perspective</u>, January 1987
- The Energy, Economic and Tax Effects of Oil Import Fees, October 25, 1985
- The Bigger the Better: The Public Interest in Building a Larger Strategic Petroleum Reserve, June 12, 1984
- The Consumer Economics of CWIP: A Short Circuit for American Pocketbooks, April, 1984
- Public Preference in Hydro Power Relicensing: The Consumer Interest in Competition, April 1984
- Concept Paper for a Non-profit, Community-based, Energy Services Company, November 1983

The Consumer and Energy Impacts of Oil Exports, April 1983

- Up Against the Consumption Wall: The Impact of Rising Energy Prices on Lower Income Consumers, March 1983
- A Decade of Despair: Rising Energy Prices and the Living Standards of Lower Income Americans, September 1982
- The Impact of Rising Energy Prices on the Delivery of Public Service by Local Governments, August 1982
- The Impact of Rising Energy Prices on the Low Income Population of the Nation, the South, and the Gulf Cost Region, July, 1982
- A Comprehensive Analysis of the Impact of a Crude Oil Import Fee: Dismantling a Trojan Horse, April 1982
- <u>The Past as Prologue II: The Macroeconomic Impacts of Rising Energy prices, A Comparison</u> of Crude Oil Decontrol and Natural Gas Deregulation, March, 1982
- The Past as Prologue I: The Underestimation of Price Increases in the Decontrol Debate, A Comparison of Oil and Natural Gas, February 1982
- Oil Price Decontrol and the Poor: A Social Policy Failure, February 1982
- Natural Gas Decontrol: A Case of Trickle-Up Economics, January 1982
- A Comprehensive Analysis of the Costs and Benefits of Low Income Weatherization and Its Potential Relationship to Low Income Energy Assistance, June 1981
- Summary of Market Inhibitors, February 1981
- Program Models and Program Management Procedures for the Department of Energy's Solar Consumer Assurance Network Project: A Rapid Feedback Evaluation, February 1981
- An Analysis of the Economics of Fuel Switching Versus Conservation for the Residential Heating Oil Consumer, October 1980
- Energy Conservation in New Buildings: A Critique and Alternative Approach to the Department of Energy's Building Energy Performance Standards, April, 1980
- <u>The Basics of BEPS: A Descriptive Summary of the Major Elements of the Department of</u> <u>Energy's Building Energy Performance Standards</u>, February, 1980

TESTIMONY:

FEDERAL AGENCIES AND COURTS

"Initial Comments of the Consumer Federation of America," Remedying Undue Discrimination through Open Access Transmission Service and Standard Electricity market Design, Federal Energy Regulatory Commission, Docket No. RM-01-12-000, October 15, 2002

- "An Economic Explanation of Why the West and South Want to Avoid Being Infected by FERC's SMD and Why Market Monitoring is Not an Effective Cure for the Disease," SMD Market Metrics Conference, Federal Energy Regulatory Commission, October 2, 2002
- "Motion To Intervene And Request For Rehearing Of The Consumer Federation Of America," before the Federal Energy Regulatory Commission, San Diego Gas & Electric Company, Complaint, v. All Sellers of Energy and Ancillary Services Into Markets Operated by the California Independent System Operator and the California Power Exchange, Docket Nos. EL00-95-000 et al,
- "Reply Comments of the Consumer Federation Of America," before the Federal Energy Regulatory Commission, San Diego Gas & Electric Company, Complaint, v. All Sellers of Energy and Ancillary Services Into Markets Operated by the California Independent System Operator and the California Power Exchange, Docket Nos. EL00-95-000 et al,
- "Consumer Federation Of America, Request For Reconsideration Regional Transmission Organizations," Federal Energy Regulatory Commission, Docket No. RM99-2-000; Order No. 2000, January 20, 2000
- "Comments of the Consumer Energy Council of America Research Foundation," before the Environmental Protection Agency, 40 CFR Part 73, July 5, 1991
- "Joint Comments of the Consumer Federation of America and the Environmental Action Foundation," Federal Energy Regulatory Commission, Dockets Nos. RM88-4, 5,6-000, July 18, 1988
- "Comments of the Consumer Federation of America on the Initiation of National Security Investigations of Imports of Crude Oil and Refined Petroleum Products," Notice of Investigation Under Section 232 of the Trade Expansion Act of 1962, U.S. Department of Commerce, January 28, 1988
- "Comments of the Consumer Federation of America on the Department of Energy's Study of the Impact of Falling Oil Prices on Crude Oil Production and Refining Capacity in the United States, U.S. Department of Energy, November 30, 1986
- "Comments of the Consumer Federation of America on the Notice of Proposed Rule making Issued May 30, 1985," before the Federal Energy Regulatory Commission, Docket No. RM85-1-000 (Part A-D), July 15, 1985
- "Utility Fuels, Inc. v. Burlington Northern Railroad Co., Fort Worth and Denver Ry. Co, and Atchison, Topeka and Santa Fe Ry. Co, before the Interstate Commerce Commission, Docket No. 39002, December 16. 1983, on Behalf of Utility Fuels, Inc.
- "In the Matter of Coal Rate Guidelines -- Nationwide, ExParte No. 347 (Sub No. 1)," before the Interstate Commerce Commission, July 28, 1983
- "Federal Energy Conservation Programs," before the United States Environmental Protection Agency, July 14, 1981
- "Building Energy Performance Standards," before the Department of Energy, March 27, 1980

"Comment on the Incremental Pricing Provisions of the Natural Gas Policy Act," before the Federal Energy Regulatory Commission, Docket No. RM 80-10

FEDERAL CONGRESSIONAL

"Excessive Speculation In Energy Commodities," Agriculture Committee, United States House of Representatives, July 10, 2008

- "Oversight of Energy Markets and Oil Futures Contract," <u>Joint Hearing of the Senate</u> <u>Appropriations Subcommittee on Financial Services and General Government and The</u> <u>and the Committee on Agriculture, Nutrition and Forestry United States Seante,</u> June 17, 2008
- "Energy Market Manipulation and Federal Enforcement Regimes," <u>Committee On</u> <u>Commerce, Science And Transportation, United States Senate</u>, June 3, 2008
- "Consumer Effects of Retail Gas Prices," before the <u>Judiciary Committee Antitrust Task</u> Force, United States House of Representatives, May 7, 2008
- "Pumping up Prices: The Strategic Petroleum Reserve and Record Gas Prices," Select <u>Subcommittee on Energy Independence and Global Warming</u>, United States House of Representative, April 24, 2008
- "Prices at the Pump: Market Failure and the Oil Industry," <u>House Judiciary Committee, May</u> <u>16, 2007</u>
- "Price Gouging," <u>Senate Committee on Commerce, Science and Transportation</u>, May 23, 2006
- "Gasoline: Supply, Price and Specifications," <u>House Committee on Energy and Commerce</u>, May 10, 2006
- "Antitrust Should Promote Competition on Top of Well Regulated Infrastructure Platforms," <u>Antitrust Modernization Commission</u>, December 5, 2005
- "Testimony of Mark Cooper on behalf or The Consumer Federation of America and Consumers Union on the Status of the U.S. Refining Industry," <u>Subcommittee on</u> <u>Energy and Air Quality, Committee on Energy, U.S. House of Representatives, July</u> <u>15, 2004</u>
- "Testimony of Dr. Mark N. Cooper on Behalf of the Consumer Federation of American and Consumers Union on Environment Regulation in Oil Refining," <u>Environment and</u> <u>Public Works Committee</u>, May 12, 2004
- "Testimony Of Dr. Mark Cooper, On Behalf Of Consumer Federation Of America And Consumers Union On Crude Oil: The Source Of Higher Prices? Before The <u>Senate</u> <u>Judiciary Committee</u>, Antitrust, Competition Policy And Consumer Rights <u>Subcommittee</u>, April 7, 2004
- "Testimony Of Dr. Mark Cooper, Director Of Research On Gasoline Price Volatility," <u>Senate</u> <u>Commerce Committee</u>, October 9, 2003

- "Statement of Dr. Mark Cooper on Behalf of the Consumer Federation of America and Consumers Union on The Federal Response to the 2003 Blackout: Time to Put the Public Interest First," <u>Subcommittee on Oversight of Government Management, The</u> <u>Federal Workforce and the District of Columbia, Committee on Government Affairs,</u> <u>United States Senate, September 10, 2003</u>
- "Statement Of Dr. Mark Cooper on Electricity Markets: California," Subcommittee On Energy And Air Quality House Energy And Commerce Committee's Subcommittee, March 22, 2001
- "Testimony of Dr. Mark N. Cooper on behalf of the Consumer Federation of America and Consumers Union," <u>Electricity Restructuring at the Federal Level</u>, Subcommittee on Energy and Power, U.S. House of Representatives, October 6, 1999
- "Testimony of Dr. Mark N. Cooper on Electricity Competition: Consumer Protection Issues," before the <u>Subcommittee on Energy and Power, Energy and Commerce Committee</u>, <u>United States House of Representatives</u>, May 26, 1999
- "Testimony of Dr. Mark N. Cooper on The Regulation of Public Utility Holding Companies," <u>Committee on Banking, Housing, and Urban Affairs, United States Senate</u>, April 29, 1997
- "Testimony of Dr. Mark N. Cooper on Behalf of the Consumer Federation of America and the Environmental Action Foundation on Exempting Registered Holding Companies from the Public Utility Holding Company Act for Diversification into Telecommunications," <u>Committee on Energy and Commerce, United States House of</u> <u>Representatives</u>, July 29, 1994
- "Testimony of Dr. Mark N. Cooper on Regulatory Reform in the Electric Utility Industry," before the <u>Committee on Energy and Natural Resources</u>, U.S. Senate, March 14, 1991
- "Testimony of Mark Cooper and Scott Hempling on Electric Utility Policies of the Federal Energy Regulatory Commission," before the <u>Subcommittee on Environment, Energy</u> and Natural Resources of the Government Operations Committee, U.S. House of <u>Representatives</u>, October 11, 1990
- "Testimony of Dr. Mark N. Cooper on Independent Power Producers and the Public Utility Holding Company Act of 1935" <u>Subcommittee on Energy and Power, Committee on</u> <u>Energy and Commerce, United States House of Representatives</u>, September 14, 1989
- "Testimony of Dr. Mark N. Cooper on Acid Rain Legislation, <u>Subcommittee on Energy and</u> <u>Power, Committee on Energy and Commerce, United States House of Representatives,</u> September 7, 1989
- "Joint Testimony of the Consumer Federation of American and the Citizen Labor Energy Coalition on Bypass of Natural Gas Local Distribution Companies," before the <u>Subcommittee on Energy Regulation and Conservation, Committee, on Energy and</u> <u>Natural Resources, United States House of Representatives</u>, September 29, 1988
- "Independent Power Producers and the Public Utility Holding Company Act of 1935, Subcommittee on Energy and Power of the Energy and Commerce Committee, U.S. House of Representatives, September 14, 1988

- "Joint Testimony of the Consumer Federation of American and the Citizen Labor Energy Coalition on Bypass of Natural Gas Local Distribution Companies," before the <u>Subcommittee on Energy and Power, Energy and Commerce Committee, United</u> <u>States House of Representatives, May 25, 1988</u>
- "Administrative Modifications in the Implementation of the Public Utility Regulatory Act of 1978," before the <u>Committee on Energy and Natural Resources</u>, U.S. Senate, February 2, 1988
- "Excess Deferred Taxes," before the <u>Subcommittee on Select Revenue Measures, Ways and</u> <u>Means Committee</u>, U.S. House of Representatives, December 14, 1987
- "Electric Utility Regulation," <u>Testimony before the Subcommittee on Energy and Power of</u> <u>the Energy and Commerce Committee</u>, U.S. House of Representatives, September 23, 1987
- "Oil Industry Taxes," before the Committee on Finance, U.S. Senate, June 5, 1987
- "Comprehensive Natural Gas Legislation," before the <u>Subcommittee on Regulation</u>, <u>Committee on Energy and Natural Resources</u>, U.S. Senate, May 20, 1987
- "Comprehensive Natural Gas Legislation," before the <u>Subcommittee on Regulation, Energy</u> <u>and Natural Resources Committee</u>, U.S. Senate, May 20, 1986
- "Electric Utility Regulation," before the <u>Subcommittee on Energy Conservation and Power</u>, <u>Energy and Commerce Committee</u>, U.S. House of Representatives, March 20, 1986
- "Oil Import Fees," <u>Committee on Energy and Natural Resources</u>, U.S. Senate, March 20, 1986
- "Recent Developments in the Natural Gas Industry," before the <u>Subcommittee on Energy</u> <u>Regulation and Conservation of the Energy and Natural Resource Committee</u>, U.S. Senate, July 11, 1985
- "The World Energy Outlook," before the <u>Subcommittee on Environment, Energy and Natural</u> <u>Resources of the Government Operations Committee</u>, United States House of Representatives, April 1, 1985
- "Legislative Proposals Governing Construction Work In Progress," before the <u>Subcommittee</u> on Energy Regulation of the Energy and Natural Resources Committee, United States Senate, April 12, 1984
- "Legislation Affecting Oil Company Mergers," before the <u>Subcommittee on Energy and</u> <u>Mineral Resources of the Committee on Energy and Natural Resources</u>, United States Senate, April 10, 1984
- "Review of Federal Policies Affecting Energy Conservation and Housing," before the Subcommittee on Housing and Community Development of the Committee on Banking, Finance and Urban Affairs, United States House of Representatives, March 21, 1984
- "The Export of Alaskan Crude Oil," before the <u>Subcommittee on East Asian and Pacific</u> <u>Affairs of the Committee on Foreign Relations</u>, United States Senate, July 19, 1984

- "Economics of Natural Gas Deregulation," before the <u>Joint Economic Committee</u>, United States Congress, April 15, 1983
- "Bills to Amend the Export Administration Act," before the <u>Subcommittee on International</u> <u>Finance and Monetary Policy of the Committee on Banking, Housing and Urban</u> <u>Affairs</u>, United States Senate, April 14, 1983
- "Reauthorization of the Export Administration Act," before the <u>Subcommittee on</u> <u>International Economic Policy and Trade of the Committee on Foreign Affairs</u>, United States House of Representatives, April 12, 1983
- "Pending Natural Gas Legislation," before the <u>Subcommittee on Fossil and Synthetic Fuels of</u> <u>the Committee on Energy and Commerce</u>, United States House of Representatives, March 22, 1983
- "Energy Conservation and Jobs," before the <u>Subcommittee on Energy Conservation and</u> <u>Power of the Committee on Energy and Commerce</u>, United States House of Representatives, March 15, 1983
- "Natural Gas Hearings," before the <u>Committee on Energy and Natural Resources</u>, United States Senate, March 10, 1983
- "The Impacts of Various Energy Tax Options," before the <u>Subcommittee on Fossil and</u> <u>Synthetic Fuels of the Committee on Energy and Commerce</u>, June 15, 1982
- "Various Energy Tax Options," before the <u>Subcommittee on Energy and Agricultural</u> <u>Taxation of the Committee on Finance</u>, United States Senate, June 9, 1982
- "Natural Gas Policy and Regulatory Issues," before the <u>Committee on Energy and Natural</u> <u>Resources</u>, United States Senate, March 23, 1982
- "The Economic Implications of Natural Gas Deregulation," before the <u>Subcommittee on</u> <u>International Trade, Finance and Security Economics of the Joint Economic</u> <u>Committee</u>, United States Congress, February 18, 1982
- "The Implementation of Title I of the Natural Gas Policy Act of 1978," before the <u>Committee</u> on <u>Energy and Natural Resources</u>, United States Senate, November 5, 1981
- "The National Home Weatherization Act of 1981," before the <u>Subcommittee on Energy</u> <u>Conservation and Supply of the Committee on Energy and Natural Resources</u>, United States Senate, July 15, 1981
- "An Alternative Energy Budget," before the <u>Subcommittee on Energy Conservation and</u> <u>Power of the Energy and Commerce Committee</u>, United States House of Representatives, February 27, 1981
- "Institutional Analysis of Policy Options to Promote Energy Conservation in New Buildings," before the <u>Subcommittee on Energy Development and Applications of the Committee</u> <u>on Science and Technology</u>, United States House of Representatives, September 25, 1980
- "Building Energy Performance Standards," before the <u>Subcommittee on Energy Regulation of</u> <u>the Committee on Energy and Natural Resources</u>, United States Senate, June 26, 1980

"Analysis of No. 2 Distillate Prices and Margins with Special Focus on the Department of Energy's Methodology," before the <u>Subcommittee on Environment, Energy and</u> <u>Natural Resources of the Government Operations Committee</u>, United States House of Representatives, February 12, 1980

STATE AND PROVINCE

- "Prefiled Testimony Of Dr. Mark N. Cooper On Behalf Of The Virginia Citizen Consumers Council," <u>In The Matter Of Application Of Virginia Electric And Power Company For</u> <u>Approval Of A Functional Separation Plan</u>, Virginia State Corporation Commission, Case No. Pue000584, August 24, 2001
- "Direct Testimony Of Dr. Mark N. Cooper On Behalf Of The Attorney General Of Oklahoma, <u>Before The Oklahoma Corporation Commission</u> Application Of Ernest G. Johnson, Director Of The Public Utility Division, Oklahoma Corporation Commission, To Require Public Service Company of Oklahoma To Inform The Commission Regarding Planning Of Energy Procurement Practices And Risk Management Strategies And For A Determination As To Appropriate Methods To Lessen The Impact Of Energy Price Volatility Upon Consumers, Cause No. Pud 2001-00096, May 18, 2001
- "Direct Testimony Of Dr. Mark N. Cooper On Behalf Of The Attorney General Of Oklahoma, <u>Before The Oklahoma Corporation Commission</u> Application Of Ernest G. Johnson, Director Of The Public Utility Division, Oklahoma Corporation Commission, To Require Oklahoma Gas and Electric Company To Inform The Commission Regarding Planning Of Energy Procurement Practices And Risk Management Strategies And For A Determination As To Appropriate Methods To Lessen The Impact Of Energy Price Volatility Upon Consumers, Cause No. Pud 2001-00095, May 18, 2001
- "Direct Testimony Of Dr. Mark N. Cooper On Behalf Of The Attorney General Of Oklahoma, <u>Before The Oklahoma Corporation Commission</u> Application Of Ernest G. Johnson, Director Of The Public Utility Division, Oklahoma Corporation Commission, To Require Arkla, A Division of Reliant Energy Resources Corporation To Inform The Commission Regarding Planning Of Energy Procurement Practices And Risk Management Strategies And For A Determination As To Appropriate Methods To Lessen The Impact Of Energy Price Volatility Upon Consumers, Cause No. Pud 2001-00094, May 18, 2001
- "Direct Testimony Of Dr. Mark N. Cooper On Behalf Of The Attorney General Of Oklahoma, <u>Before The Oklahoma Corporation Commission</u> Application Of Ernest G. Johnson, Director Of The Public Utility Division, Oklahoma Corporation Commission, To Require Oklahoma Natural Gas Company To Inform The Commission Regarding Planning Of Energy Procurement Practices And Risk Management Strategies And For A Determination As To Appropriate Methods To Lessen The Impact Of Energy Price Volatility Upon Consumers, Cause No. Pud 2001-00097, May 14, 2001

- "Statement of Dr. Mark N. Cooper before the Governor's Task on Electricity Restructuring," Las Vegas Nevada, November 30, 2000
- "Testimony of Dr. Mark N. Cooper on Behalf of the Arizona Consumers Council," <u>In the</u> <u>Matter of the Competition in the Provision of Electric Services Throughout the State</u> <u>of Arizona</u>, The Arizona Corporation Commission, January 21, 1998
- "Direct Testimony of Dr. Mark N. Cooper on Behalf of the Virginia Citizens Consumers Council," <u>Virginia Electric Power Company, Application of Approval of Alternative</u> <u>Regulatory Plan</u>, State Corporation Commission of Virginia, December 15, 1997
- "Electric Industry Restructuring: Who Wins? Who Loses? Who Cares?" <u>Hearing on Electric</u> <u>Utility Deregulation, National Association of Attorneys General</u>, November 18, 1997
- "Direct Testimony of Dr. Mark N. Cooper in Response to the Petition of Enron Energy Services Power, Inc., for Approval of an Electric Competition and Customer Choice Plan and for Authority Pursuant to Section 2801 (E)(3) of the Public Utility Code to Service as the Provider of Last Resort in the Service Territory of PECO Energy Company on Behalf of the American Association of Retired Persons," <u>Pennsylvania</u> <u>Public Utility Commission v. PECO</u>, Docket No. R-00973953, November 7, 1997.
- "Policies to Promote Universal Service and Consumer Protection in the Transition to Competition in the Electric Utility Industry," <u>Regulatory Flexibility Committee</u>, <u>Indiana General Assembly</u>, September 9, 1997
- "Testimony of Dr. Mark N. Cooper on Behalf of the American Association of Retired Persons," <u>Application of Pennsylvania Power and Light Company for Approval of its</u> <u>Restructuring Plan Under Section 2806 of the Public Utility Code</u>, Pennsylvania Public Utility Commission, Docket No. R-00973954, July 2, 1997
- "Testimony of Dr. Mark N. Cooper on Behalf of the American Association of Retired Persons," <u>Application of PECO Company for Approval of its Restructuring Plan</u> <u>Under Section 2806 of the Public Utility Code</u>, Pennsylvania Public Utility Commission, June 20, 1997
- "Statement of Dr Mark N. Cooper," <u>Project on Industry Restructuring, Public Utility</u> <u>Commission of Texas</u>, Project No. 15000, May 28, 1996
- "Direct Testimony of Dr. Mark N. Cooper Submitted on behalf of The American Association of Retired Persons, before the Public Service Commission, State of New York, In the <u>Matter of Competitive Opportunities Case 94-E-0952 New York State Electric and Gas Co. 96-E-0891; Rochester Gas and Electric Corp. 96-E-0898 Consolidated</u> Edison Company of New York, Inc. 96-E-0897
- "Statement of Dr. Mark N. Cooper to the System Benefits Workshop," <u>Project on Industry</u> <u>Restructuring</u>, Project No. 15000, before the Public Utility Commission of Texas, May 28, 1996
- "Statement of Dr. Mark N. Cooper, Joint Hearing on the Public Utility Holding Company Act of 1935," <u>Committees on Finance and Technology and Electricity, National</u> <u>Association of Regulatory Utility Commissioners</u>, February 28, 1989

- "On Behalf of the Evelyn Soloman, Proceeding on Motion of the Commission as to the Rates, Charges and Regulations of Niagara Mohawk Power Corporation, Case Nos. 29670 and 29671," before the <u>State of New York Public Service Commission</u>, February 16, 1988
- "On Behalf of Mississippi Legal Services Coalition in the Matter of the Citation to Show Cause Why the Mississippi Power and Light Company and Middle South Energy Should not Adhere to the Representation Relied Upon by the Mississippi Public Service Commission in Determining the Need and Economic Justification for Additional Generating Capacity in the Form of A Rehearing on Certification of the Grand Gulf Nuclear Project," <u>Before the Mississippi Public Service Commission</u>, Docket No. U-4387, August 13, 1984
- "The Impact of Rising Energy Prices on the Low Income Population of the Nation, the South, and the Gulf Coast Region," before the <u>Mississippi Public Service Commission</u>, Docket No. U4224, November 1982
- "The Impact of Rising Utility Rates on he Budgets of Low Income Households in the Region of the United States Served by the Mississippi Power Company and South Central Bell Telephone Company," before the <u>Chancery Court of Forrest County</u>, <u>Mississippi</u>, October 6, 1982
- "The Impact of Rising Energy Prices on the Low Income Population of the Nation, the South and the Gulf Coast Region," before the <u>Mississippi Public Service Commission</u>, Docket No. U-4190, August 1982